

# Salons

DESIGN MEDIA PUBLISHING LIMITED

DESIGN MEDIA PUBLISHING LIMITED

2....

# Contents

Foreword	6	Produce NARUSE
Bundy Bundy	8	Imai Colore
Granny. M	14	4 Zoom Salon
AVEDA Hair Salon	20	Hair Salon Kasbah
Salon Gallerie	26	Tierra
Erics Paris Salon – Beijing Kerry Centre	32	Hair Salon in Golden Hall
Colour Bar Hairdressers	38	C-Style
Hair Culture	42	Suave Hair
La Guardia Salon	48	Philippe Venoux
Han Salon de Visage	54	Arrojo Cutler Salon
West Hertfordshire Hair Academy	60	Hair salon in Kolonaki
Cristiano Cora Salon	64	Produce Hashimoto
Carmen Font Madrid Hairdresser's	70	Cesare Ragazzi
Scissor Hands	76	Tan Bella Hair and Tanning Salon
Bergman Beauty Clinics MediSpa	82	Suite
Tiara	88	Vasken Demirjian Salon
Haarwerk	94	Hairstyling Nafi

100	Hairu Hair Treatment	204
106	Sense Spa	210
112	Blythe	216
118	Studio 1452	220
122	Jenny House Beauty Salon	224
130	kilico.	228
138	Hair Salon at Peter Mark College	234
144	Salon Salon Beaute	240
150	Tribeca Aoyama	246
156	Showhair Salon	252
160	Cure Salon Monsieur	258
166	Style Club	264
174	Index	270
180		
186		
192		
198		



osáida Mosaño

Beauty Salons and Spatial Designs

In modern days, beauty salons are expected to be more than just a place to get a haircut.

it was a place that had somewhat a sense of is universal. tension. However, nowadays, beauty salons are considered not merely as a place to "become I will give you examples from my past works. An beauty", beauty salons also provide nail cares special day every time she comes to my salon." are required in one space.

from a place to "become begutiful" to a place to imagine about their honeymoons. to "get refreshed (healed)", the tone of spatial designs have switched from avant-garde and In another salon, "Produce NARUSE", the owner's tense to a warming one, using wood and plastering materials. In order to realise the idea of

"total beauty", designers use various techniques to create a space that is suitable for each function, meaning that multiple elements are combined in one space.

Beauty salons used to be just a place to "become" What I emphasise most in the midst of this change beautiful" and hairdressers' role was only to is the "philosophy" of the owners. The standard provide hairstyles that made the customers of "beauty" varies in accordance with personal look better. Therefore, the space of a beauty tastes and it alters with time as well. However, in salon was designed to be avant-garde and my point of view, the" philosophy" of the owners

pretty" but also as a place to "get refreshed" owner of a beauty salon named "Tiara" said to (healed)". Many beauty salons have developed me as below. "Tiara is a jewelry that a bride wears new menus such as head spa, head treatment on her head. 'The wedding day' is the day that a and scalp massage to heal the customer from woman looks most beautiful and I want to provide inside. Moreover, under the idea of "a total a service that a woman can feel as same as that and eyelash extensions to cover everything In order to express the owner's "philosophy", here concerning "beauty", and thus various functions is what I did in the design of the salon: above each seat lies a ceiling, which you can say is a head of the space. On that ceiling, I put "islands" Based on this stream of beauty salons changing instead of "Tiaras" so that the customers are able

"philosophy" was to make their new shop into

I also believe that the "lighting" is the most important factor that we must consider when Beauty salons will keep on developing, but at actually designing a space. In a beauty salon, the the same time, spatial designs will continue to illuminance of a haircutting space requires to be advance as well. more than 1,000 lx, which is almost equal to the colour temperature of the daytime sunlight. The Masahiro Yoshida illuminance for sections of nail care and evelash Representative Executive, KAMITOPEN Inc. extension needs to be around 700 lx to 800 lx, while make-up space requires approximately 600 Ix and they use an incandescent lamp (orange light) to make the colour of the customer's face look better. Since shampooing section doesn't have to be bright at all, indirect illuminations are used to prevent the lights from getting into the customers' eyes directory and make them feel more relaxed.





something that would link to the historical city it is By securing just enough level of illuminance well as the façade as parts of one picture. That the lights. is to say, when looking at them separately, the partitions are just regular partitions, but when As stated above, beauty salons need to fulfill one big picture that would blend into the city.

located in. Every beauty salon has "partitions" to in each section, the space will necessarily be separate the space according to use (haircutting divided into various atmospheres, from "tense" space, waiting room, reception, shampooing to "relaxing". We can create a space that is both space and dispensary). I used the partition as functional and well-designed merely by changing

looking the shop from outside, it is designed to be many conditions, but the most precious thing is the "philosophy" of the owner and there are limitless ways to respond to their needs.



# **Bundy Bundy**

**Location:** Vienna Austria

**Designer:** BWM Architekten und Partner

Photographer: Rupert Steiner

**Completion date:** 2006

Bundy Bundy is the largest hairstyling firm in the high-quality segment in Austria. This internationally oriented flagship salon is a jewel in Vienna's crown. The objective is to accommodate the high art of hairstyling in a salon that cleverly combines many years of Bundy Bundy's expertise with the latest demands in the ambience and design, while featuring all elements of timeless classic.

The key focus of the concept is the customer, who will to be made to feel like guests in a fivestar hotel. The concept was strongly influenced by the colour palette: each room has its own individual accent. The spectrum runs from soft light beige and strong mauve through bright magenta and lustrous mother-of-pearl all the way to relaxing mint. Sophisticated lighting design intensifies the ambience and gives each room its very own personality. Reception and lobby area with an open fireplace, bar and prominent artistic delights in a soft light brown. The lounge provides first-class treatments and indulgent experiences for the customer in a cozy atmosphere with strong mauve. The Mirror Hall is a place of transformation and an



The reception and lobby area are in a soft light brown
 Large graphic pattern of bird on the wall
 Transition area
 Mirror-surfaced closets with set-in approximate.


- screens 5. The Mirror Hall is in exciting bright

- 6. The unique-designed light fixtures

impressive backdrop for exciting new looks with bright magenta. The Crystal Hall's styling scenery like a sumptuous baroque table with a sparkling crystal waterfall and walls dipped in lustrous mother-of-pearl. The hair spa is an oasis of relaxation with washing facilities complete with massage function and soft laser applications, dominated by calming mint-green including a view of the verdant courtyard.



Entrance
 Reception
 Dressing room
 Lounge
 Mirror Hall
 Crystal Hall
 Toilet
 Lounge spa
 Hair spa
 Waiting area









## Granny. M

**Location:** Toyokawa Japan


**Designer:** Hiroyuki Miyake

Photographer: Nacasa & Partners Inc.

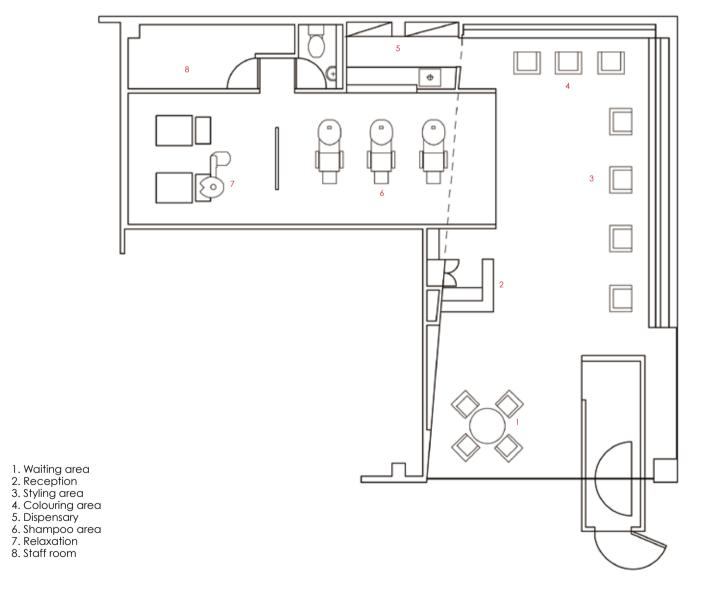
**Completion date:** 2005

The designer tried to make a fictional scenery but something nostalgic, like a location of fairy-tale. Two huts were put together without thinking about where was the outside or the inside. The small one which runs through the front window is an approach from outside to inside, namely from reality to unreality. The healing/relaxing factors like shampoo, headspa are in another hut to emphasise the interior.

The designer hopes this space tempt people to submerge themselves, because a salon should be the place for people not only to have hair cut but also to escape from their ordinary life. The requirements and the restrictions have been carefully analysed to express the space as pure as possible and make a landscapefactor in the space. The whole surface of the huts was put up of mosaic tiles with designed striped pattern, because of attempting to describe obvious space. The stripe makes directional and continual in the space. The plan was very definite, so the way of lighting was divided clearly between two huts and the other space. The illumination and the colour temperature in the huts are much lower than the outside of the huts.



Two huts were put together
 The walls of the hut were put up of mosaic tiles
 The salon provides a place for people to escape from their ordinary life, like a world of fairytale
 The inside-out effect
 The illumination and the colour temperature are simple











## **AVEDA Hair Salon**

**Location:** Tokyo Japan

**Designer:** CURIOSITY Inc.

Photographer: CURIOSITY Inc.

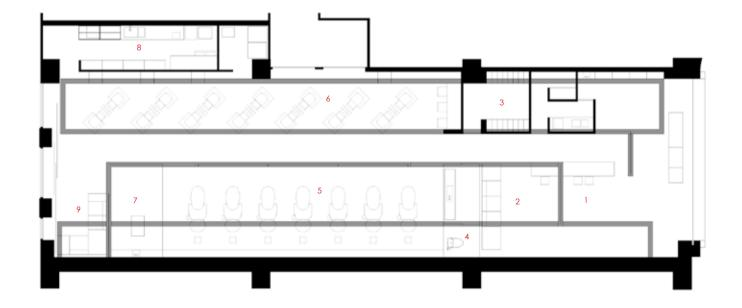
Completion date: 2007

In the AVEDA Hair Salon, power and energy of nature are translated into architecture. The guests would feel like walking through a forest, surrounded by high trees. The dynamic of the space is a reminiscence of the power of nature, a series of sequences, a journey through different scene each with as specific function, a seamless space where the architecture seems suspended from above. A subtle game of transparency and reflections trigger the sensitivity and senses of the customer, to bring them closer to themselves and the essence of AVEDA.

The random of the facets is a sharp contrast with the environment, it reminds of the freedom of nature, while large wood walls structure the space into a spatial composition the reveals unexpected views and perspective as you walk through. The space seems to be created with three basic elements: water (glass), stone (concrete floor) and wood (walls). The palette of materials was kept to the minimal, the natural feel of the concrete floor, is a sharp contrast with the graphical wood structure, the light wood colour gives a fresh and natural feel gradually enlighted with linear undirect lighting.



The power and energy of nature were translated into architecture
 Terraced wood stand
 The cutting area combines three basic elements: water, stone and wood
 The relaxing area is quite comfortable
 The lighting express a sense of relaxing
 The chairs in the cutting area



Reception
 Counselling centre
 Locker room
 Toilet
 Shampoo area
 Cutting area
 Head spa
 Lab
 Relaxation









## Salon Gallerie

Location: Omaha USA

**Designer:** Randy Brown

Photographer: Assassi Productions

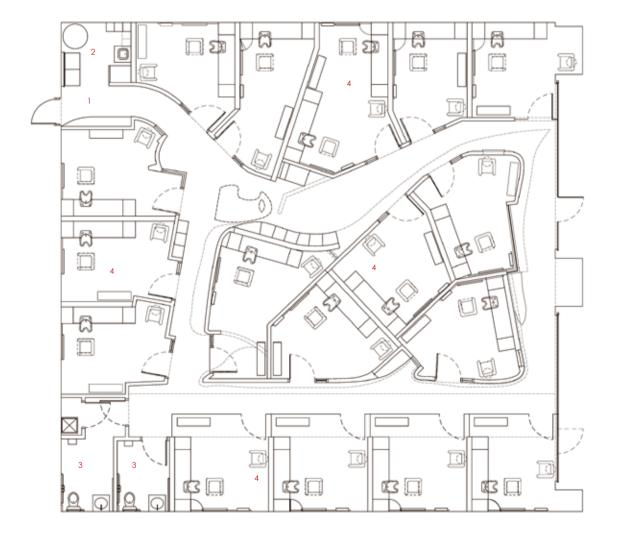
Completion date: 2007

The project was to design a series of individual rooms to be rented out to independent entrepreneurial hair stylists. The great hair stylists are artists. They work from pictures, which clients bring in of potential hairstyles and then use their hand-eye coordination to sculpt hair into artistic compositions that complement the clients facial and body features. A great hair cut and colour transforms body and soul.

The architects decided to create the salon architecture using the hair stylist's creative process. The client gave the architects a picture of a colourful painting as the inspiration for the salon. The architects then transformed the painting into a floor plan and abruptly left the office to become the builders. Just as the hairstylist looks at a picture and then creates, sculpting as they cut, the architects began building and sculpting space based on the colourful painting. The fluid geometry of the painting was hand crafted. The transparency of the painting was sculpted from glass, perforated metal and back-lit polycarbonate. The architects took rebar and sculpted it with their hands to create sculptures for the space, abstracting hair styles and accessories. The result of this process was a space that could not have been conceived on paper. Design was created during the act of making. The architects just as the hairstylists designed with hands and eyes.



 The project consists a series of individual rooms
 An individual room viewed from the corridor
 Long corridor
 Rebar sculptures
 Interior view of an individual room



0

1. Entrance 2. Reception 3. Toilet 4. Individual styling rooms









## ERIC Paris Salon – Beijing Kerry Centre

Location: Beijing China

Designer: GRAFT

**Photographer:** Yang Di

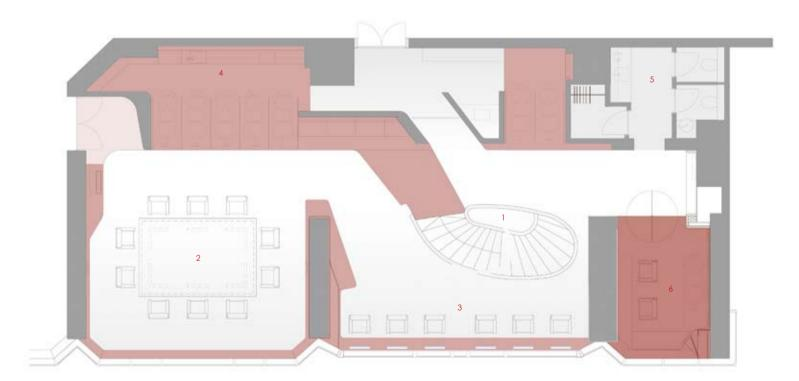
Completion date: 2008

The remodel of ERIC Paris Salon started with the need for a connection between the newly acquired second floor space, which will house the hair cutting stations in the future, to the existing salon entrance, retail space and reception located on the ground floor.


GRAFT introduced a continuous fluid staircase, linking these two spaces together and creating a vertical "cat walk". This main vertical circulation becomes the central spine which branches off and connects the different functional areas throughout the salon. As the stair ascends, it morphs from staircase, to wall panel, until it loops over to become a fully enclosed corridor before it spills out onto the second floor. The sculptural stair is accentuated on the inside by cladding of colourful metal panels, mimicking the salons shiny and sensuous, bold, fingernail colours, while the polished stainless steel on the outside will provide customers with distorted reflections of themselves after their beauty treatment. The manicure and pedicure stations are set off as galleries for clients to admire the other roaming customers; hidden beauty rooms contain custom-designed massage tables and leather wall patterns.




 Brightly lighted display area
 Main cutting area was arranged around a large table
 The hidden beauty room contains leather wall patterns
 Overlooking the reception and entrance from the fluid staircase
 The separate styling room provides full-services to VIP guests
 The manicure stations
 The waiting area and corridor




Staircase
 Cutting area
 Manicure stations
 Shampoo area
 Toilet
 Separate styling room



34 - 35







## **Colour Bar Hairdressers**

**Location:** Prospect Australia

**Designer:** Studio Nine

Photographer: Sarah Long Photography

**Completion date:** 2007

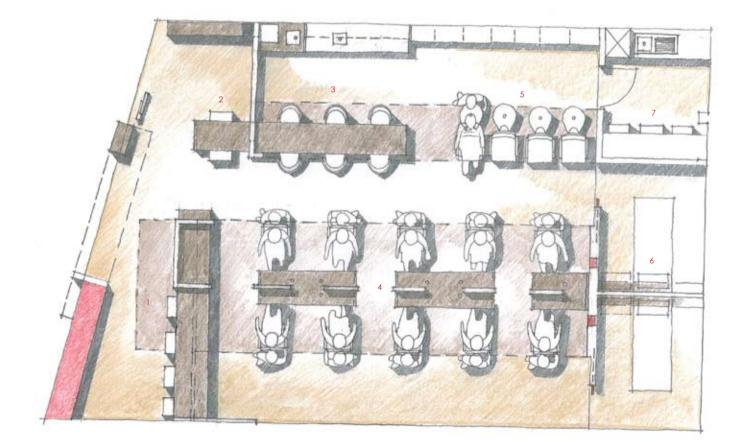
Colour Bar Hairdressers was to engage the idea of the shop as a "place" rather than a traditional "shop". This shop is an unique "Colour Bar" experience but not just a "hair cut". This was achieved by creating a colourful and dynamic space, which was filled with light, sound, the aroma of coffee, colour, cutting, style and service. The shop invents a new and exciting retail image and store concept for the emerging Colour Bar hair dressing chain. The fitout was derived from a carefully formulated "Kit of Parts" that was unique to the Colour Bar Salon. This design strategy has been followed through in two later Colour Bar Stores. They all form distinctive "working zones" with a memorable "Retail Image" for the chain.

These unique devices include the idea of a coffee bar as a waiting area and attracting passing by clientele; the integration of a colour lab as an internal working feature and an area of interaction; the use of music and visual elements with colourful dynamic bulkheads and innovative lighting. Other shop parts include a Colour Waiting Area, feature Cutting Stations, window waiting bench seating, Nails table amongst others.



E

A general view of the storefront
 The reception with tall stolls
 The red lanterns will catch passers-by's eyes
 The cutting area and shampoo area were combined together



Reception
 Manicure station
 Waiting area
 Cutting area
 Shampoo area
 Beauty rooms
 Staff kitchen





# Hair Culture

Location: Taipei China

Designer: CJ STUDIO

Photographer: Marc Gerritsen

**Completion date:** 2007

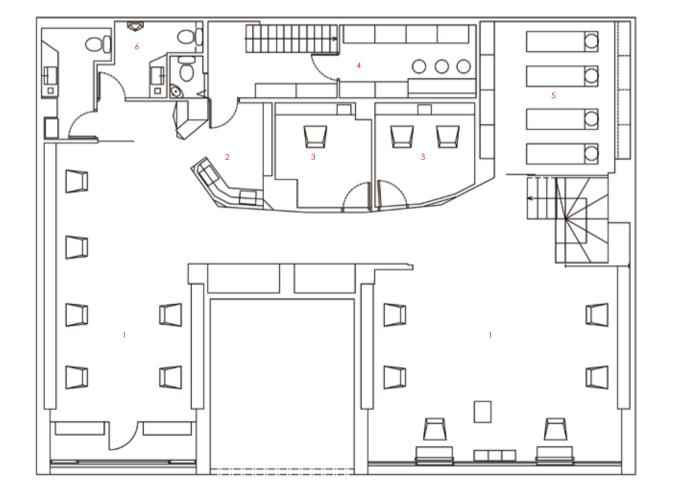
Situated in the alley lane, Hair Culture is a salon which has combined with fashion elements to provide individual expert hair care and design. Using the dark brown laser-perforated metallic net to engrave the pattern of waves, it was created to bring a variety of layers and shading effects within the space. At the same time, it is a metaphor of foams and bubbles, which formed during hair washing, and emphasis the figure of water. As such, a façade of a glowing black diamond being surrounded by metallic foams can somewhat be seen from far.

The premises were divided into two floors. The core space for both the first and second floor was the mineral modules which were sculpted by black mirror glasses. Hiding behind the mineral modules, there are VIP rooms and other functional sections such as the washing area, the staff room and etc. Within the white painted space, the multilateral geometrical cut was employed on the ceilings, with the addition of brown epoxy floor, reinforcing the image of natural mineral rocks. Besides, chairs and sofas placed in the cutting and waiting area are all designed by CJ Studio. The warm gray leather of the chairs cleverly complements the white wall and the brown floor, preventing the atmosphere being overly stiff.




The custom-designed chair is aesthetic and comfortable
 A façade of a glowing black

A façade of a glowing black diamond
 The shampoo area uses indirect lighting
 The lighting in cutting area and shampoo area contrast each other
 VIP room is private
 The perforated metallic brings a variety of layers and shading effects within the space
 Viewing the salon through coloured glass in the staircase




Cutting area
 Colour bar
 VIP room
 Staff room
 Shampoo area
 Toilet











## La Guardia Salon

Location: West Village USA


**Designer:** Z-A and Cheng+Snyder

Photographer: Danny Bright

**Completion date:** 2007

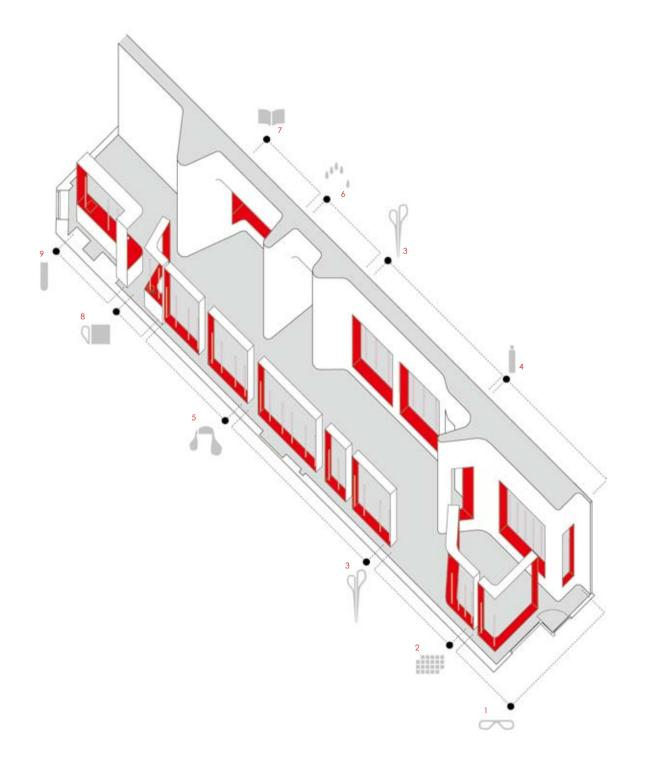
Heightening the experience of sensory attentiveness provided the conceptual basis for the design. All of the major salon components doubly function as programme and frame. These frames, outlined in red, draw your attention to specific views, whether it is the sight of yourself in a mirror or of the receptionist through the frame of the reception desk. The waiting area, cutting stations, storage units, colour bar, espresso bar and lounge are likewise all defined in a series of frames. The adjacencies and overlaps between the frames animate the space.

On the one side the exposed brick wall was treated as a found object, where all the items that run along the wall are seen as graphic elements. The pipes and electric conduits are exposed lines that fit the red outlined frames between them. On the other side of the salon, white sheetrock wall was treated as a pliable material where the wall itself was bent and stretched, and the red frames were carved into the wall. Extending the sheetrock wall to merge with the ceiling and the brick wall to merge with the floor created an atypical configuration of the surfaces. The lighting



 The frames create layered effect
 The red frames with mirrors will contain customers images
 A separate cutting station in the A separate coning station in the corner
 View from the entrance
 The frames of different sizes
 The reception and display area
 The whole space has a red tone

scheme of vertical fluorescent lights, serve as an additional graphic system that outlines the individual spaces within the red frames. On the brick wall the fluorescents were surface mounted to highlight the texture of the wall. On the sheetrock wall lights were located within the carved frames to wash the white walls with the reflected red light.















# Han Salon de Visage

**Location:** Tokyo Japan

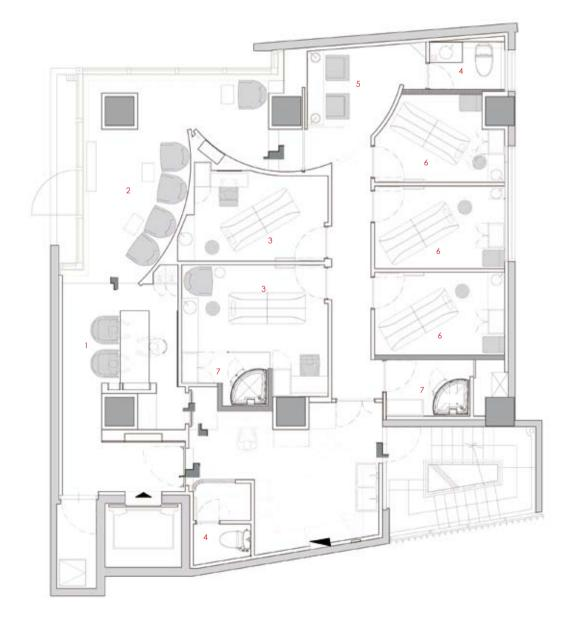
**Designer:** ICHIRO NISHIWAKI

**Completion date:** 2007


Han Salon de Visage is in 3rd floor of building located at residential district in Aoyama, Tokyo, where is very famous for many brand shop exists. This esthetic salon is franchise shop of famous esthetician in Korea. Treatment using many kinds of potent stone is this shop's character. The designers remove the sentiments of the general public from entrance space and create a luxury space. Conductor to private room is sharp, so it reminds customer of guest room in luxury hotel. Regarding the waiting room, the designers construct tenderness and high quality space with combination of gorgeous touch of carpet and fringe curtain.



Indirect lighting creates an intimate space
 The salon is a place full of luxury
 The purple velvet sheet shines slightly in the obscure lighting
 A luxurious crystal chandelier in the corridor
 White beam-screen in the corridor



Reception
 Waiting area
 VIP treatment room
 Toilet
 Make-up corner
 Treatment room
 Shower booth









# West Hertfordshire Hair Academy

**Location:** Hertfordshire UK

**Designer:** Tony Kerby and John Carrabin

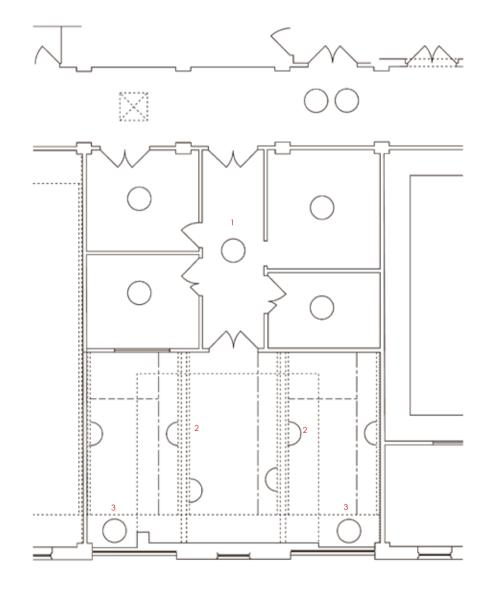
**Completion date:** 2005

The designers were commissioned to convert an existing storage area into a state-ofthe-art hair academy at West Hertfordshire College of Further Education. This re-branding of the facility on a more prominent part of the campus created a "real world" salon environment for the students, whilst being more friendly for them, staff and visitors. The design was organised around a reception hub area, with students progressing through the space to the final "aspiration area". The atmosphere of the academy is contemporary but with softer tones of colour, wooden flooring and better quality lighting.






 View from the street
 Chairs arranged in a line
 The circle reception with circle ceiling
 The black chairs are highlighted in white background



1. Reception 2. Styling area 3. Shampoo area





### Cristiano Cora Salon

Location: New York City USA

**Designer:** Avi Oster Studio

**Completion date:** 2008

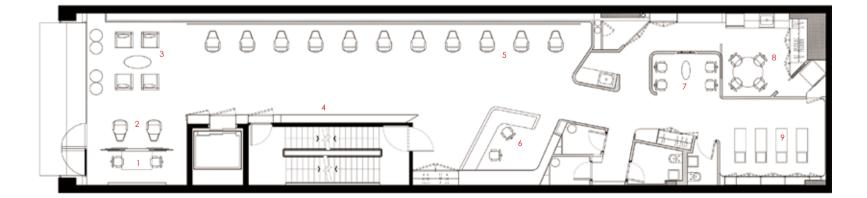
The goal was to create a new essence of salon environment that captures the balance between modern architecture and the needs of the hair dressing industry. The fluid movement of the Cristiano Cora Salon truly captures the elements of simple modern design while the functionality of the design enables a smoother process of hair dressing.

The vision for this project evolved gradually. The designer's aim was to create a space that would be distinctly appealing to women; something slightly curved, clean and stylish, but at the same time comforting and being transformational. The designer tried to keep everything clean and to eliminate as much information or distraction besides the experience of the client and the stylist. For instance, there is a separate wet and dry room for laundry services which is kept discreet by a hidden door. The designer also designed the floor to curve upwards to enable easy sweeping of the hair to the vacuum system's nozzles at the edge of the floor.

The experience of the client is one of transformation. At Cristiano, the simplicity of the design encourages the client's focus to be on the inspiring experience of becoming transformed. In this salon, the designer wanted to create the sensation for a woman to enter a protected space and emerge transformed; they would feel purified, indulged, comforted and relaxed.




It is a space of pure white
 High-fashion chairs in the waiting area
 The red shampoo chairs add colour to the white space
 View from the entrance
 The reception is merged in the floor and wall
 View from the inner part of the salon



Office
 Styling room 1
 Waiting area
 Display area
 Styling room 2
 Reception
 Dry room
 Staff room
 Shampoo area









# **Carmen Font Madrid Hairdresser's**

Location: Madrid Spain

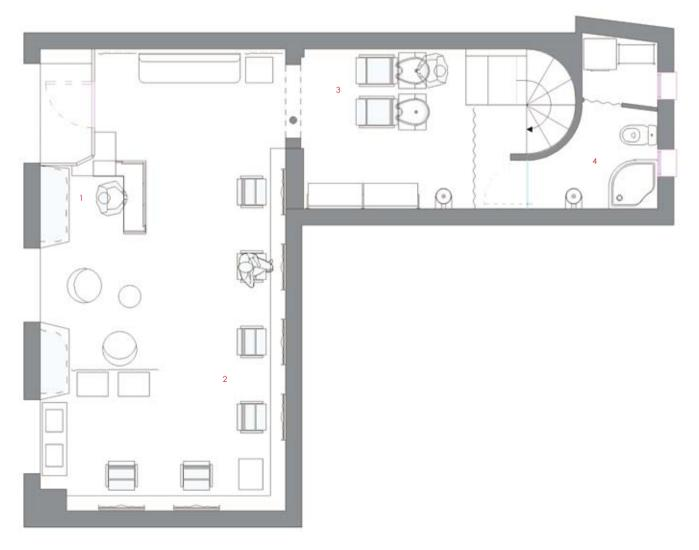
**Designer:** Diego & Pedro Serrano (innova:: designers studio)

**Completion date:** 2008


The own charm of the space, located in the historical zone of the opera, in Madrid, made us to be respectful. That's why the designers get the hairdresser's ready to have an unforgettable night at the opera: the interior design is reminiscent of a sophisticated and avant-garde suit or dress, black for men and with transparents clothes for women (the walls and the mirrors). The designers also made a previous hair implant on the walls, which resembles the glamous hairstyle appropriated to the circumstances. In this hairdresser's, there is glamour and glamour.




The storefront has a retro look
 The interior lighting creates a glamorous effect
 The waiting area is extremely ancient with its stone walls
 Black walls with hair implant
 The transparent glass mirror frame
 The entrance and waiting area



1. Reception 2. Cutting area 3. Shampoo area 4. Toilet









# **Scissor Hands**

Location: Istanbul Turkey

Designer: Nagehan Acimuz

**Completion date:** 2006

Scissor Hands was designed as a dynamic and energetic hairdresser that offers women and men hairstyles together. The space already had a warm effect and had all the right conditions to turn itself into a cosy home like atmosphere. The hairdresser was divided into three sections. The ground floor space was designed for men, the first floor was designed for women and the basement section used for serving and office spaces.

At the linear and horizontal surfaces, mosaic, natural stone, timber, glass and certainly the mirrors and their relations with each other had been used in a balanced way. The designers have selected special motifs, pictures and words and used them as sticker on the walls that turns some parts of the space into a romantic atmosphere.


As the owner did not want the inside to be seen much, the designers have created a façade much, the designers have created a taçade that would satisfy their needs, at the same time, designed huge glass walls in the entrance part, so that the huge motif on the wall can be seen from outside giving clues about the function of the space. Outside becomes in, inside becomes out. Lighting armatures and lighting levels were very important because of the function of the space, and soft lighting combines with natural materials to create a warm, welcoming feel.




Wood floor in cutting area creates a relaxing atmosphere
 There is a pair of large eyes on the wall behind the reception
 Waiting room is provided with TV and coffee bar
 The lighting in cutting area is warm and soft
 A overall view of the lower floor salon
 Shampoo chairs are very comfortable
 Along staircase, there are fashion wallpapers



Reception
 Waiting room
 VIP styling room
 Shampoo area
 Styling area









ge is in books' written pages um fools and from sages a boox it's true



# Bergman Beauty Clinics MediSpa

Location:

Amsterdam the Netherlands

**Designer:** Concrete Architectural Associates

Completion date: 2008

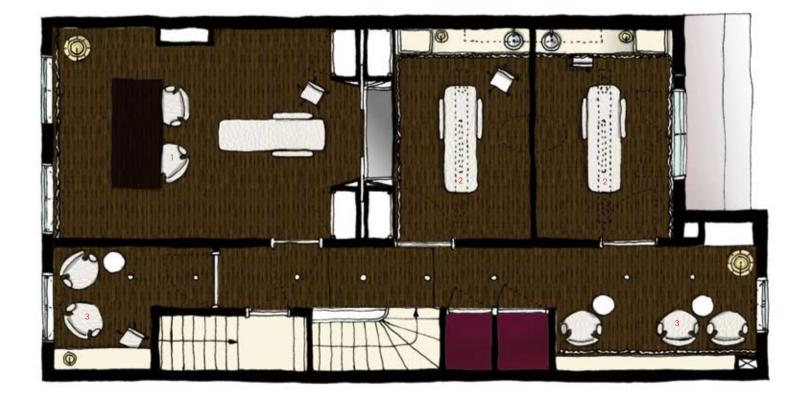
Bergman is all about beauty. The best item to express beauty is a mirror and therefore this is the centre theme of the MediSpa. These mirrors are used in the three areas of the MediSpa: the shop, the treatment rooms and the main surgery room. It enlarges the rooms and creates a spacious feeling.

When clients enter the MediSpa they are invited to take a seat in the heart of the shop: an island made of corian and smooth white leather surrounded by Bergman's beauty products and magazines. Floating white corian cabinets, filled with and coloured by Bergman's beauty products give costumers the opportunity to try the products such as crèmes and make-up. Inside the four treatment rooms, located on both floors, a spacious and cosy environment is waiting for their clients. Full-length mirrors create the impression of an even more spacious room. White corian cabinets and semi-transparent curtains give the room a smooth and clean appearance. In the surgery room consumers encounter an open atmosphere. Cabinets of stainless steel, filled with bottles of alcohol give visitors the suggestion of being in a laboratory. A big surgical light is hanging above the white treatment chair.






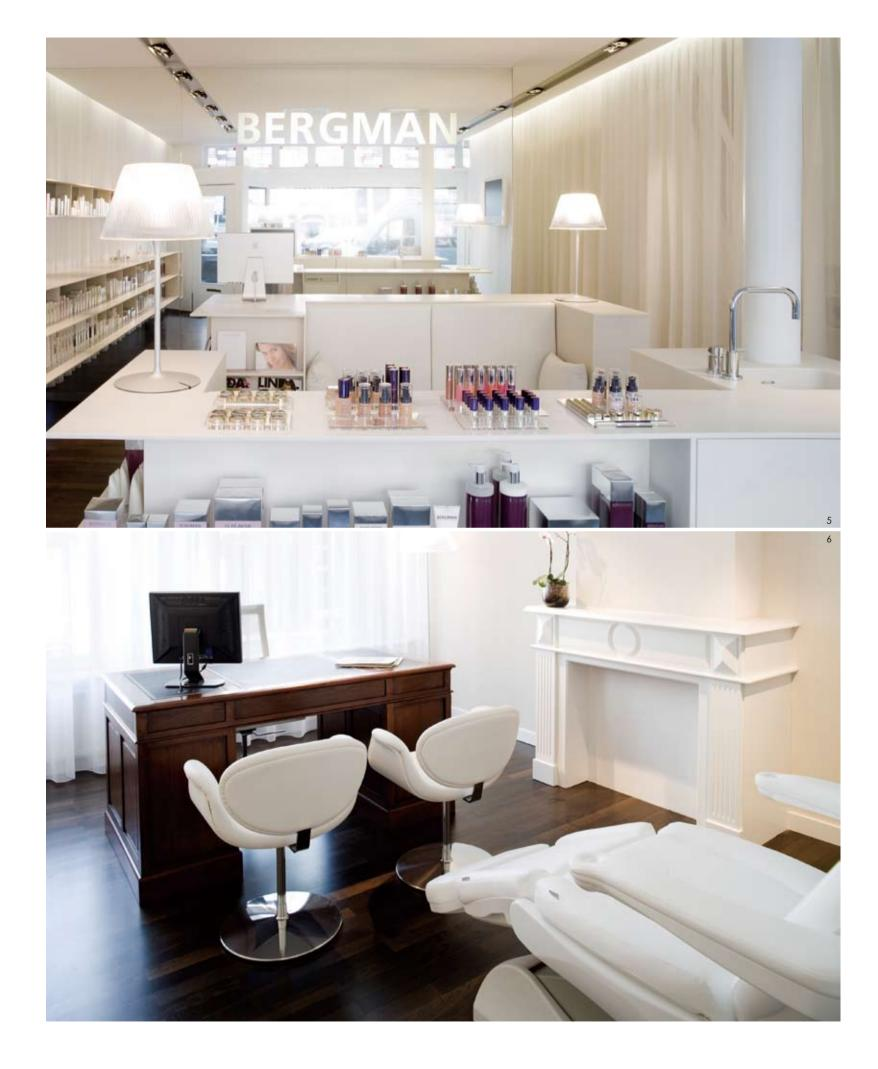
A mirror wall with the brand's logo enlarges the whole space.
 The treatment room has a spacious and cosy environment.
 Customers can either read magazines or watching TV in the waiting area
 The main surgery room
 An island made of corian and smooth white leather surrounded by Bergman's beauty products and magazines
 The doctor's office was combined with the surgery room



Main surgery room
 Treatment room
 Waiting area









## Tiara

#### **Location:** Sendai Japan

**Designer:** KAMITOPEN Inc./Masahiro Yoshida

**Photographer:** Keisuke Miyamoto

**Completion date:** 2009

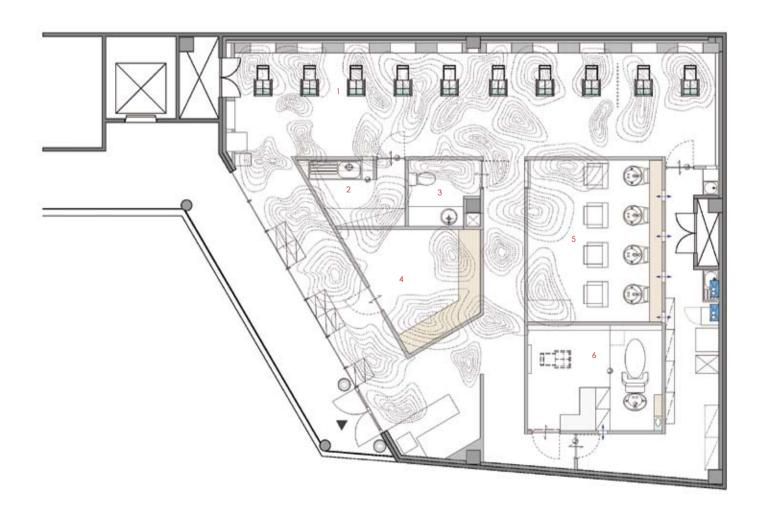
Tiara is a motif of accessories that brides wear. The hair salon's concept is "wedding day and the women's beautiful moment". The hair salon is located at retail area in Aoba-ku, Sendai. The interior design represents high quality for the high end customers and shows the owner's high fashion concepts.

People consciously make barriers to the outside and make their own territory at anytime and anyplace. Therefore, the designer designed floating island ceiling, which was changed by reflecting chairs' shape to make customers feel vague and invisible barriers at this salon. Each island floats in the air like customers' own island. And those islands can help people sitting on the chair can recognise their own place.

Practically, this island works as board reflector, all light falling onto the floor from this island. In addition, this falling light was specially designed. The light, which is falling onto the pathway from entrance to setting place, is soft amber light in order to represent "sunset". The light, which falling onto the setting area, is white flesh light in order to represent "sunsite". In result, those lights create rainbows at shampoo booth through illuminating doublelayered ceilings at shampoo booth and create prismatic effect through triangle glass pole that was placed at shampoo booth entrance.



The VIP room has brown and white leather wall, showing a sense of luxury
 Above each seat floats an island
 The reception
 Comfortable shampoo beds
 The make-up room looks like a wonderland
 The corridor to the main salon




Cutting area
 Lab
 Toilet
 Make-up room
 Shampoo room
 VIP styling room



90 - 91







#### Haarwerk

Location: Cologne Germany

**Designer:** Hackenbroich Architekten

Photographer: Hackenbroich Architekten

**Completion date:** 2008

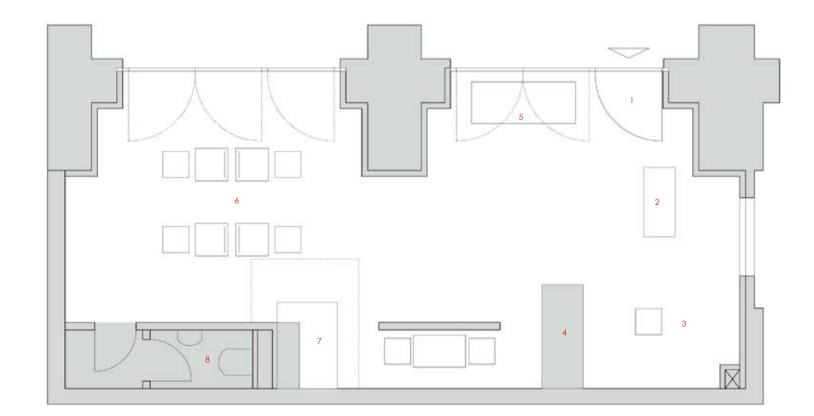
For the hairdresser shop Haarwerk in Cologne, Germany the light installation has become a main spatial feature. Seventy-five lamps emerge from a central point of the space and reach out into the room. A cloud of lights expands through the store. With the visible wires they form a spatial texture like a distorted chandelier. The lights can be controlled and dimmed in five circles to allow a smooth transition of various illuminated conditions.

The overall organisation of the store was challenged by the spatial limitation of the old factory building. To maintain a coherent spatial experience while accommodating all functional areas, the designers decided to "extrude" the enclosed functional areas from the back-wall. The surface of the wall "remained" on the volumes/furniture while the other surfaces "merged" with the floor.

The materials fluctuate between a refined and rough appearance. While the wallpaper has a subtle elegance the lamps have an industrial quality. The colours articulate the volumetric logic by continuing the dark gray of the floor or the ginger marking the sidewalls of the store. The lights, when partially dimmed, combine the white of the wallpaper, the ginger of the wall and the dark gray of the floor.




A general view from the entrance
 The light installation has become a main spatial feature
 The white of the wallpaper, the ginger of the wall and the dark gray of the floor are combined together
 All the cabinets are either white or dark gray
 The space with natural light
 The wallpaper has a subtle elegance



Entrance
 Reception
 Shampoo area
 Wardrobe/storage
 Waiting area
 Work places
 Kitchen
 Toilet









# Produce NARUSE

**Location:** Machida Japan

**Designer:** KAMITOPEN Inc./Masahiro Yoshida

**Photographer:** Keisuke Miyamoto

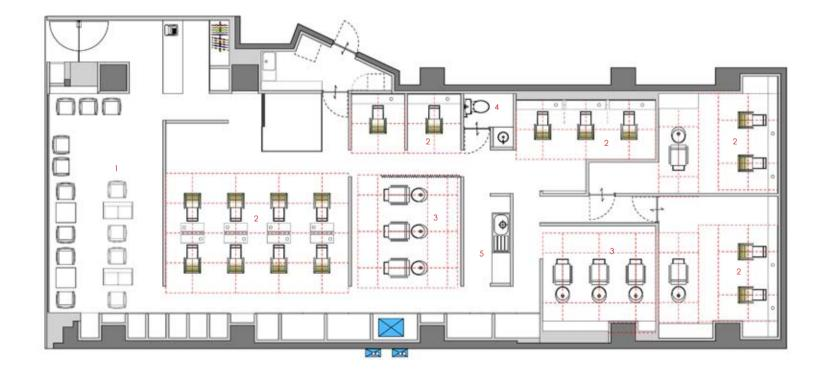
**Completion date:** 2008

Located in residential streets, this salon opens on road, however it has more than tripled depth than openings width. The concept of this project is "Sense of Vision" to enhance to keep the relationship between outside and inside and impact each other by using necessary elements for salon.


Today, method of divideing individual spaces by partition, is frequently used in order to keep customers' privacy at interior design, especially this kind of retail shops. This method can make individual spaces rich and special. Moreover, the technique can spoils fascination as total space. This salon consists of 5 partitions: Outside Wall, which is dividing outside and inside; Partition 2, which is dividing waiting area and cut area; Partition 3, which is dividing cut area and shampoo area; Partition 4, which is dividing shampoo area and exclusive cut area; Partition 5, which is dividing shampoo area and space for colour dispensers. Those 5 partitions are normal partitions when customers see one by one. The Partitions can be turn to one picture when customers look at distance.




Partitions divide individual spaces, and that is the main feature
 The exclusive cutting area uses crack-style indirect lighting in the ceiling
 The lighting in shampoo area is dimmed
 The pure white shampoo area
 The main cutting area
 Viewing from the street, the partitions turn to one picture



1. Inner styling room 2. Styling area 3. Shampoo area 4. Toilet 5. Lab







104 - 105



# Imai Colore

**Location:** Tokyo Japan

**Designer:** Edward Suzuki


**Photographer:** Yasuhiro Nukamura

Completion date: 2007

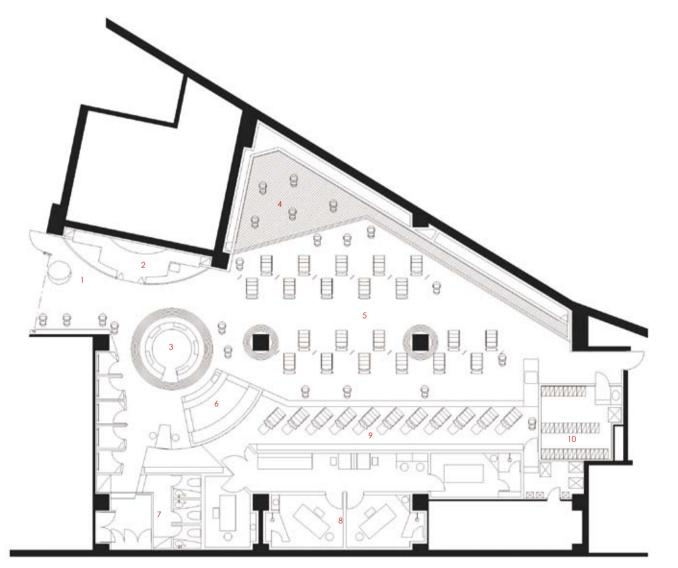
This beauty parlor is located in the basement of the newly completed "Omote-Sando Hills" complex in posh Harajuku district of Tokyo. "Imai Colore" is a "total beauty salon" boasting 424 square metres of floor space and is one of the largest shops in the new commercial complex. It features basically hair colouring (Colore), facial and body care (Suite), and a flower shop (Odette) by the entrance.

"Relaxation" was the key design concept. To achieve this objective a gently falling waterfall of three metres tall, twenty metres long with a pool of reflective water was planned as a highlighting feature. The water "wall" consists of corrugated glass backlit to provide a warm, indirect lighting effect. Customers can sit in front of the pool to enjoy the beauty and the serenity of the atmosphere, watching and/or listening to the sound of the gentle waterfall. Mirrors of polished stainless steel were erected as free-standing plates that almost disappear in the man-made landscape.

Lighting was deliberately kept minimal only to shine on the customers' faces and heads as well as to highlight certain attractions such as the water and the green planted in and out of the pool. Attracted into the shop by the scent of flowers by the entrance, customers once inside cannot help but sense a feeling of being in a Zen garden of tranquility, serenity and harmony, only to come out totally relaxed and refreshed.




The sweet smell of flowers make a sense of relaxation
 Customers will face the pool while enjoying hairdressing services
 The face & body treatment room
 The shampoo area
 The round reception is back-lit
 The water wall provides a warm, indirect lighting effect



- Entrance
   Flower shop
   Reception
   Pond
   Colour and blow area
   Waiting area
   Toilet
   Face & body treatment
   Shampoo area
   Staff room







110 - 111



## 4 Zoom Salon

Location: Taipei China

**Designer:** M. Design/Stephen Kuo

**Photographer:** Kyle Yu

Completion date: 2008

Vision and circulation guide trend of space. Independent ladder is used with pure white ceiling and terrace, echoing with modern keynote. White terrace at the entrance was integrated in space. Main visual axis with L-shape framework collocating with shape wraparound demarcation, exposing architecture body and dragging out of infinite tension of space.

At the entrance, bar counter which is like wooden box sets off the wood grain ceiling and terrace more naturally through leaning narrow angle and oblique angle, which gives prominence to unique charm of dark black beam column. Dying and perming area keeps the rounded hollow-out, which is near the window, and it is the best position for viewing landscape. Natural light is brought into interior space, which makes this area integrate with outdoor green colour, so as to make people enjoy joyful and comfortable atmosphere.

Behind bar counter, there is a haircutting area organised by some wooden boxes. At the end part, bar code style mirror faces with unsymmetrical cuttings enfold and stand side by side, which reflect corresponding relationship of spatial texture and create an order.

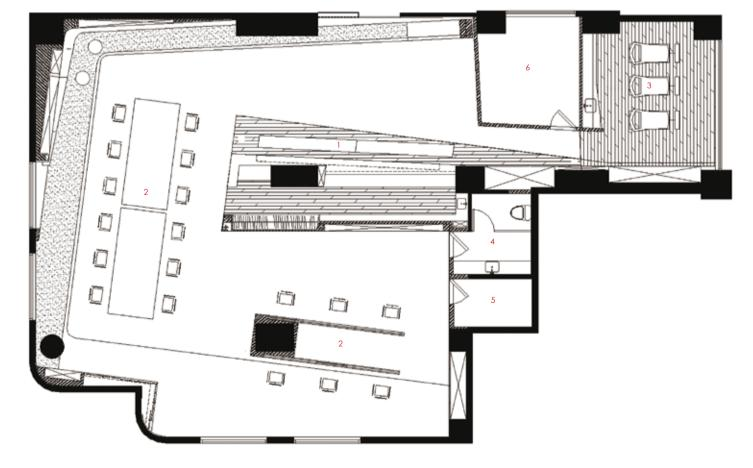


NAME OF ALL

A general view of the salon
 The reception is designed like a bar
 Customers can have a outdoor view through the mirror
 The rounded windows provide natural light for the interior
 The bar's leaning narrow angle gives prominence to unique charm of dark black beam column
 The cutting area consists of wooden shelves

shelves

STIEIVES 7. At the end of the salon is bar code style mirror faces with unsymmetrical cuttings



Reception
 Styling area
 Shampoo room
 Toilet
 SPA room
 Staff room











# Hair Salon Kasbah

**Location:** Nagano Japan


**Designer:** no.555 – Tsuchida Takuya

**Photographer:** Torimura Koichi

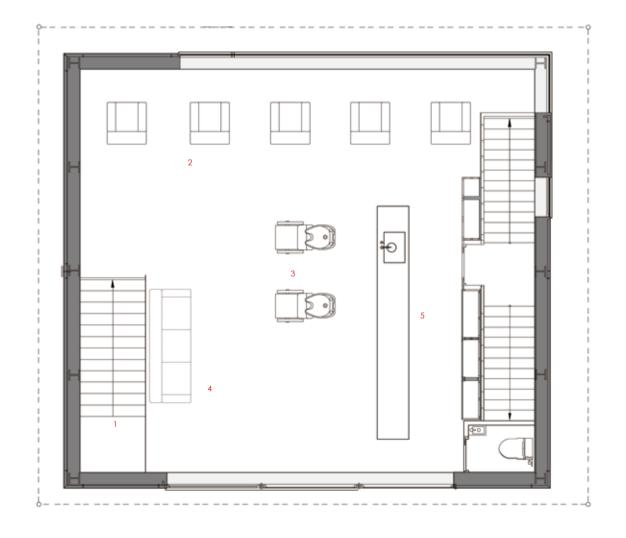
**Completion date:** 2007

The site is located in a business district where unplaned land lines up in the heartland of Nagano Prefecture. The house with the hair salon was planned here. First of all, walls were planned around the site to guard the site from the neighbourings. The functional area is inserted deeply in the second and the third floor to secure the lighting and ventilation.

The hair salon is located on the first floor. Since the salon is targeted to the middle-age, the building looks sealed to give the brand image of "the customer is covered and secured". The building is designed to secure residential comfort and salon brand at same time to endure the surrounding change in the future.



 The salon is an open space
 There's a void between the envelope and the window wall
 A general view of the salon
 The French windows provide natural light



1. Staircase 2. Cutting area 3. Shampoo area 4. Waiting area 5. Lab





# Tierra

**Location:** Tokyo Japan

**Designer:** Ryo Matsui Architects

**Photographer:** T. Hiraga

Completion date: 2008

This hair salon is located in the Tokyo city center. It is a salon which consists of haircut area, shampoo area, head-spa room, arrangement area and VIP rooms to treat peoples' hair comprehensively. The client wanted the space with tranquility and spirituality in a restricted basement level.

Large number of mirrors, whose quantities unfamiliar in an ordinary architectural space, are indispensable inside the salon. Focusing on this particular condition and treating the "mirror" as one of the major component in the space formulation, the designers have attempted to deal with the function as a material instead of the space being dominated by the function. Moreover, this notion will ensure users the dramatic experience of space, including the transition of space from outside, by perceiving this context positively. Mirror, which the original intention was to reflect people has disappeared, newly became as an architectural portion to reflect the space itself. People will see themselves reflected in the space and also enable to reflect on oneself instead of just seeing oneself reflected in the mirror.



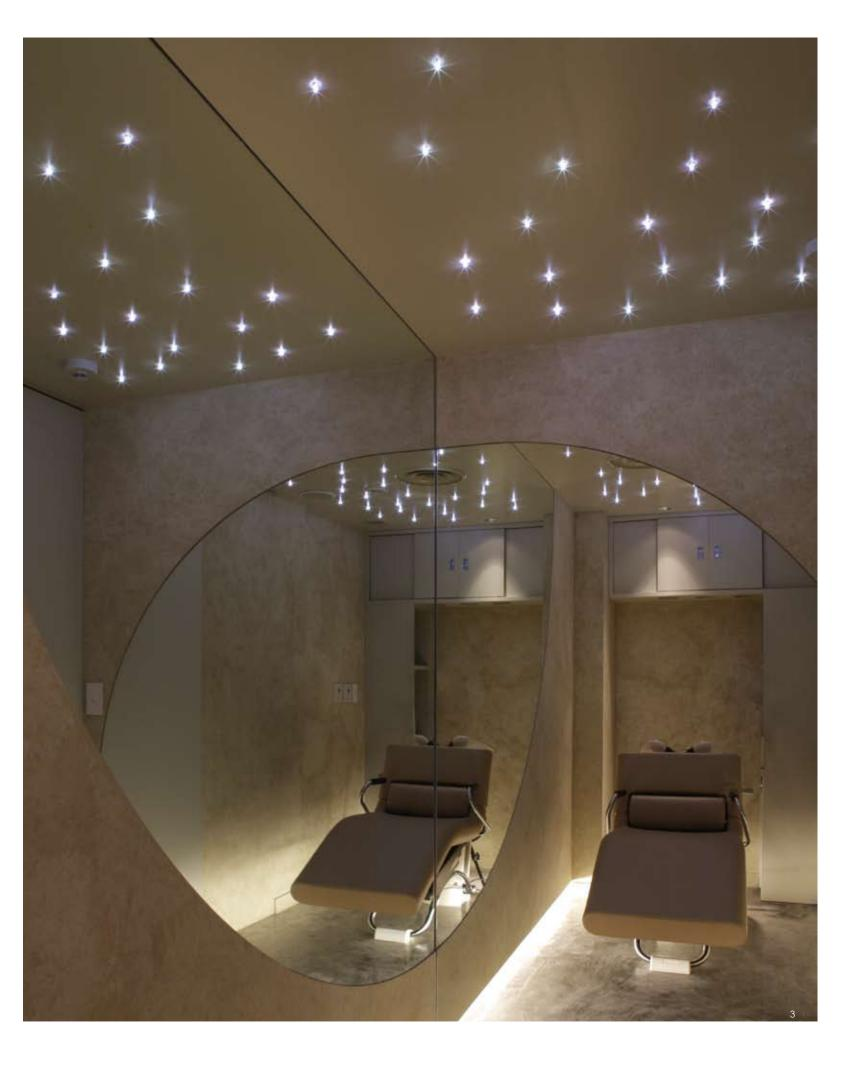
 The arches remind people of an European palace
 The space has a warm colour tone
 In head spa room, the lighting in the ceiling looks like stars
 The open space has a generous and relaxing effect
 The reception
 The lighting design is both aesthetic and functional
 The entrance to the salon 7. The entrance to the salon8. Mirrors have a magical effect in the salon design

The designers have also done trial calculations on lighting to allocate both appropriate quality and quantity of lighting equipment, not only from the aesthetician's functional point of view, but for the users comfort in this space. The material covering the wall and ceiling were finished by the craftsman with the special coating containing soil and aggregate. Delicate uneven texture that contradicts with the mirror that accentuates the silhouette of the arch. the arch.




- 1. Entrance 2. Reception 3. Cloak room 4. Head SPA room
- 5. VIP room
- Stampoo area
   Arrangement area
   Cutting area
   Staff room
   Waiting area
   Toilet

- 12. Preparation room for hair arrangement








126 - 127





128 - 129



# Hair salon in Golden Hall

Location: Athens Greece

**Designer:** Gfra Architecture

Photographer: Fotis Traganoudakis

Completion date: 2009

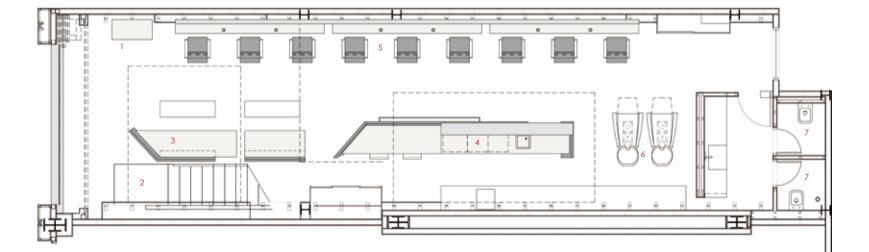
The hair salon is situated in the Golden Hall Shopping Centre in Marousi, Athens, next to the Olympic Stadium. The space was divided vertically into two areas. On the ground floor the welcome and service desk is located parallel to the linearly positioned hair-dressing tables. The mezzanine is used for more private functions such as manicure, pedicure and the massage area.

The overall space is designed combining two elements: the existing shell, with an industrial character, referring to the construction phase, and the new shell, using free forms and more refined materials to address the function of the shop. Therefore, the materials and colours chosen to support this concept are concretelike cement plaster on the walls, industrial cement flooring and visible metal structures for the new walls made of gypsum board and unpainted sheet metal for the service and bar desk. The minimal stair, with triangular visible metal steps leads to the metal mezzanine construction. The floor of the mezzanine is also covered with untreated metal sheets.


The rough industrial character of these materials is contrasted by a choice of more refined materials suitable for a hairdressing environment. Thus parts of the walls and ceilings were covered with vinyl wallpaper; the hair-dressing desks and the sinks were shaped out of Corian, and completed with a wide use of mirrors, both for functional and decorative reason.





- The hair-dressing tables were arranged in a line
   The space has an industrial atmosphere
   The reception parallels with the hair-dressing tables
   Black and white contrast each other
   The mezzanine is used for manicure, pedicure and the massage area
   The floor of the mezzanine is covered with untreated metal sheets
   The washing room
   View from the entrance
   View from the back of the mezzanine 10. Comfortable and simple-designed shampoo chairs





Entrance
 Stair to mezzanine
 Waiting area
 Reception
 Cutting area
 Shampoo area
 Toilet













# **C-Style**

#### **Location:** Saitama Japan

**Designer:** KAMITOPEN Inc./Masahiro Yoshida

**Photographer:** Keisuke Miyamoto

**Completion date:** 2009

The C-Style Salon's concepts are "Clean, Care and Colour" and its hair colouring membership system is one of their unique business point. The salon is located at station high street in Saitama. The main customer targets are the local people and the local commuters. The salon was designed and concentrated on that fitting into the local environment.

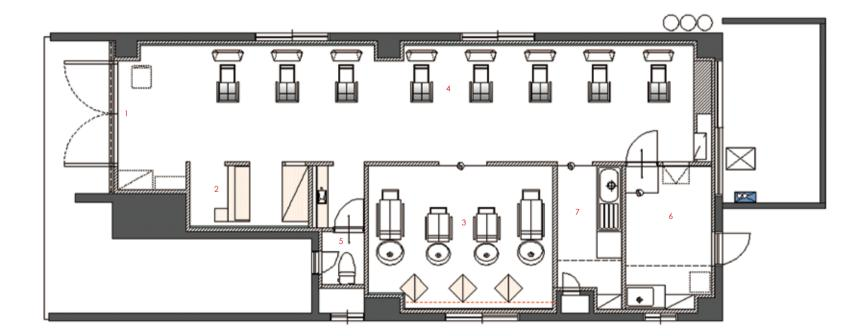
Mirrors are needed at all hair salons, and only hair stylists turn on their skills at work through freely traveling back and forth between the real world and the reflected world. The designers hope to create the space where customers can recognise their changing to beautiful in the mirror by utilising characteristic of mirror. The mirror reflects two surfaces all the time by setting all furniture away from the mirror and angled forty-five degrees.

By those devices, customer can see two different images, direct and reflected, which figure is same but different atmosphere. In addition, gradationally coloured floor and ceiling can connect the real world and the reflected world. In our ordinal life, the mirror exists naturally, and we never pay attention. However, there are two worlds in front of us.







 It is a long and narrow space
 The ceiling was designed with fortyfive-degree angle
 The storefront at night
 The shampoo area is dimly lighted
 Mirrors make a atmosphere be combined with reality and illusion
 The space is simple but fashionable



1. Entrance 2. Reception 3. Shampoo room 4. Cutting area 5. Toilet 6. Staff room 7. Lab











## Suave Hair

**Location:** Ibaraki Japan

**Designer:** Kayo Hayakawa

Photographer: Nacasa & Partners Inc.

**Completion date:** 2006

This building has sharp geometric polyhedron by special shape of the site to be a symbol of this region. It makes this building characteristic.

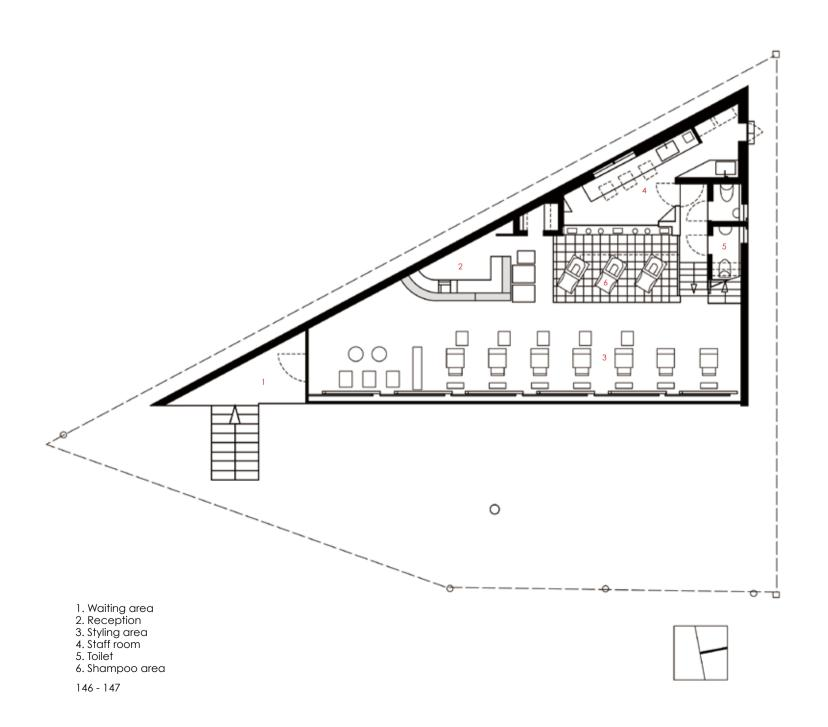
Customers can see the beautiful scenery of plentiful trees avoiding pedestrians' eyes or people's look who is driving a car by lifting the floor 1.5 meters up from land level. While the dynamic shape, the furniture are lined up systematically, and the difference makes the atmosphere soft. To get free opening of the façade, the designers made the slanting pillar line up unequally as quake-proof wall. And because of the long span beams, there is no pillar and no partition inside to make the space flexible to use. There are several different levels inside which is made the best use of the shape, so customers can feel a wider space.


This structure which has rational function of bringing strength express both the character of symbol of the town by the outside and the inside space which is softly connected with the scenery of trees.



This building has a sharp geometric polyhedron
 There are several different levels inside, so customers can feel a wider

inside, so customers can feel a wider space
3. Customers can see the beautiful scenery of plentiful trees through the windows
4. There is no pillar and no partition inside to make the space flexible to use
5. The chair is simple-designed
6. The slanting pillar is a design feature
7. A general view of the salon















#### Philippe Venoux

**Location:** Barcelona Spain

**Designer:** Francesc Rifé

**Completion date:** 2008

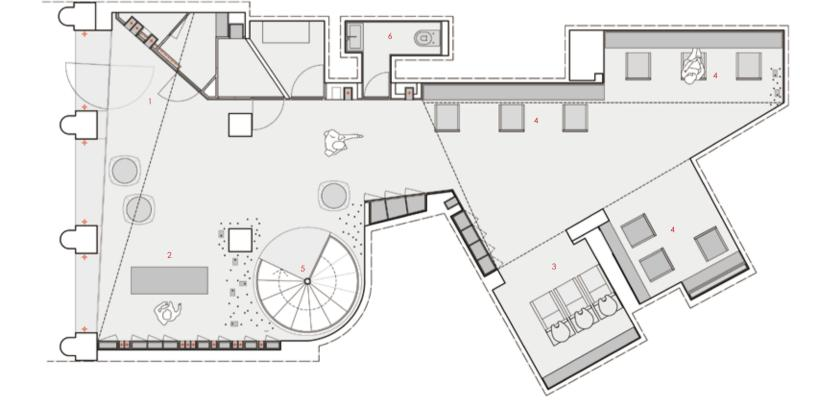
Located on the ground floor of a former rehabilitated building in the heart of the high zone of Barcelona, Philippe Venoux has renewed its emblematic hair dressing salon, obtaining a modern and sober image. It's a space of approximately 85 square meters distributed in two areas – reception and zone of work – on a plant with irregular structure.

There's a great glazed façade that integrates the main entrance, creating a completely permeable space of transition between the exterior and the interior. The lighting is originated from the ground, accentuating the columns that distribute the space in three big openings and that allow a total vision of the space from the street: on the right, the reception, showcase and integrated built-in cupboards, and on the left, a great hanging of mirror that integrates the labelling of Philippe Venoux. Thanks to this hanging of mirror, there has been obtained an effect of geometriccubic symmetry, saving the difficulties of the triangular structure of the plant.


The main colour of the space is white, in contraposition to the dark tone of the hair. Different elements and volumes in the project follow the same language: pavement of resins in white colour with sheen finished, specific furniture in black. This game of contrasts is presented in different areas to provide the client an intimate atmosphere.




 View from the entrance
 There's a great glazed façade at the main entrance
 The exit of the staircase is surrounded by poles
 White floor and walls contrast with black furniture



Entrance
 Reception
 Shampoo area
 Cutting area
 Staircase
 Toilet







#### Arrojo Cutler Salon

Location: New York, USA

**Designer:** Messana O'Rorke Architects

Photographer: Elizabeth Felicella

Completion date: 2006

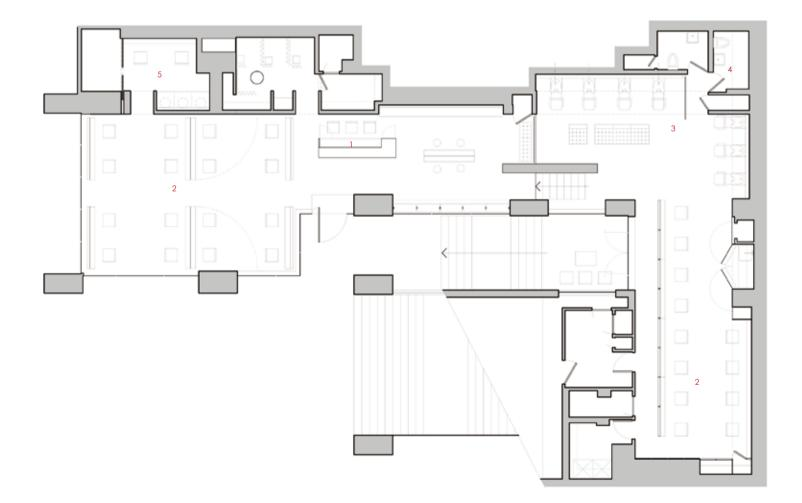
The programme for the salon was extremely simple; the designers were to provide optimum capacity for the three basic functions of the salon: hair cutting, hair colouring and product retail, and also the possibility of utilising some of the space for teaching seminars.

The form of the gutted space and the two functional elements of the programme, hair cutting and colouring, generated the design for the project. These elemental functional areas were interconnected and linked together by an axial wall. The entrance and the Aveda retail area all occur at the con joinment of these two spaces and straddle a change in level.

Long horizontal backlit stainless steel shelves, for retail products are the only elements that inhabit the monolithic brown coloured wall. Clients pass through this wall to access dressing rooms, hair wash sinks, toilets etc. The fixtures further exaggerate the horizontal aspect of the design and break down into two categories of design format. The first category of fixtures inhabits the edge of the space between the interior and the external glass. These fixtures include the window display, retail shelves and the colour wall, all incorporate floor to ceiling



 The salon's logo was printed on the windows
 Metal elements were displayed everywhere in the design
 The reception
 The salon can be converted into a classroom metal columns from which shelves, mirrors, panels, work surfaces and display vitrine are suspended. The second group of fixtures inhabits the open space; these are long narrow tables with billboard mirrors. These elements can be swung or rolled out of the way to create open space for demonstration seminars.









## Hair salon in Kolonaki

Location: Athens Greece

**Designer:** gfra architecture


Photographer: Fotis Traganoudakis

Completion date: 2008

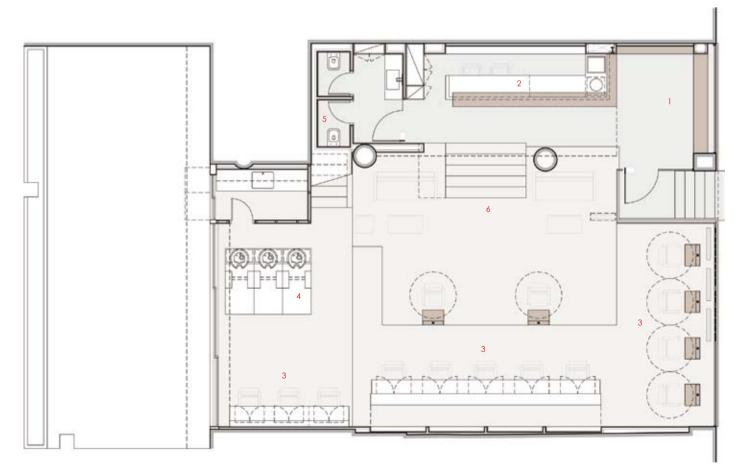
The hair salon is situated in the heart of the Kolonaki area of downtown Athens. This is the area where most fashionable shops are situated. One enters the hair salon in a lower part, where one encounters the reception desk and the toilets. In the elevated level are the hairdressing and hair washing areas. Finally a more separated mezzanine houses supplementary functions such as pedicure and manicure spaces.

An atmosphere of designed contradiction was created: a clear monolithic space with a characteristic glittery plaster, encloses many elements of a decorative nature: lights, furniture, accessories etc. The shop is partly "overdesigned" to emphasise luxury, and partly left as it was found, such as the cracked terrazzo cement floor and the "bleached" wenge wooden furniture, to create less formality.

The ceiling participates by combining the functional light and ventilation with the decorative lighting fixtures, again on a background of black glitter plaster. This attitude of relaxed luxury continues in the toilets, which are cladded with gold wallpapers, protected by glass, again in combination with the existing cement floor. This environment makes the clients feel relaxed and comfortable when they are doing the hair dressing.





Exterior view of the salon
 The chandelier was decorated with feathers
 It's a home-like space
 A general view of the salon
 Different areas have different lighting fixtures
 A separate hair-dressing table



Entrance, window shop
 Reception
 Cutting area
 Shampoo area
 Toilet
 Auxiliary SPAce









#### **Produce Hashimoto**

**Location:** Kanagawa Japan

**Designer:** KAMITOPEN Inc./Masahiro Yoshida

**Photographer:** Keisuke Miyamoto

**Completion date:** 2007

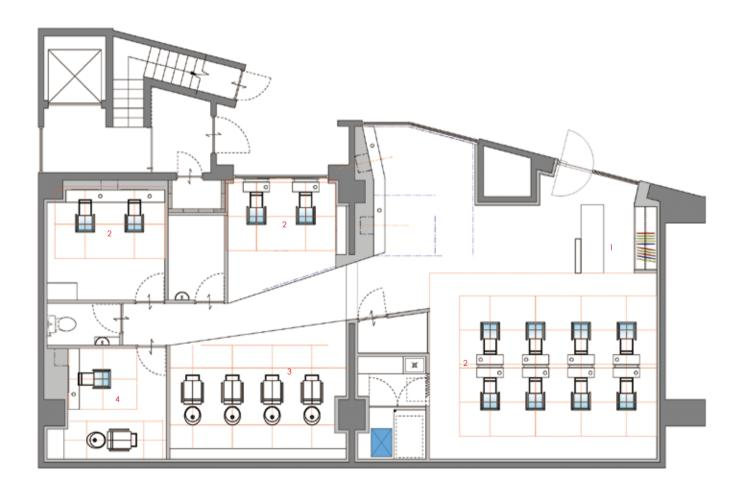
The "Produce" salon's concept is the customer transforms oneself. The salon transforms styles, time and feelings of the customers and renew themselves. The interior design was recreated with the concept of "transformation". Produce Hashimoto is located at a main commuting street in private residential area, just off from Hashimoto station. The design is targeting family.

Ripples are "patterns drawn by waves on the surface of water", "influence on other people or things" and "shape that looks like a wave". Light spreads with interfering each other like ripples. As ripples cause ripples, influences infinitely keep larger and larger. Those effects create the space with being beyond the meaning of "light". Simple action and influence, cutting hairs, infinitely spreads to customers' daily lives, life and community like stones thrown to the water.




 Ripple patterns were repeated in the salon design
 The warm lighting creates a comfortable effect
 The storefront at night
 VIP styling room
 White furniture contrasts with black for White furniture contrasts with black floor
 Dark brown leather wall with grids looks luxury
 Even the stools look like ripples
 Shampoo area is warm and cosy








1. Reception 2. Cutting area 3. Shampoo area 4. VIP styling room













## Cesare Ragazzi

Location: Zurich Switzerland

**Designer:** Rossetti + Wyss Architekten

**Photographer:** Juerg Zimmermann

Completion date: 2008

The Hairdresser Cesare Ragazzi is located at Puls 5 Shopping Mall in Zurich. Six main guide walls divide the interior space in zones of various dimensions. Around the concrete core in the centre of the shop results a wide and neutral hallway, guided by the main walls. The ambiance lighting was set into the guide walls and provides the illumination of the space. The floor is the main reflector of the indirect light concept. The large sized glass boards carry natural and artificial light to the surrounding working spaces and ensure the requested privacy, although with a lack of any hermetic separation.

The overall design gives people neat lines of the structure and bright impression. The work presents a modern and elegantly simple design style. The green roof adds a pure natural feeling into the interior, but also the pure and fresh colour embrace the client. Simple and high quality feeling of the seat assembly is located in space. It makes the environment comfortable so that the clients have easy feeling.


The partitions look like crystal wall in the rain, which the texture looks quite natural and beautiful. They are not only clearly divided into the boundaries of the region, but also make room brightness, the light soft and the space comfy and cosy.




 Simple and high quality seats are arranged in a line
 The green roof adds a pure natural feeling into the interior
 The partitions look like crystal wall in the rain
 The reception
 A hairdressing table



Reception
 Cutting area
 VIP room
 Waiting area
 Shampoo area
 Staff room









## Tan Bella Hair and Tanning Salon

**Location:** San Francisco USA

**Designer:** Natoma Architects Inc.

**Photographer:** Rien van Rijthoven

Completion date: 2007

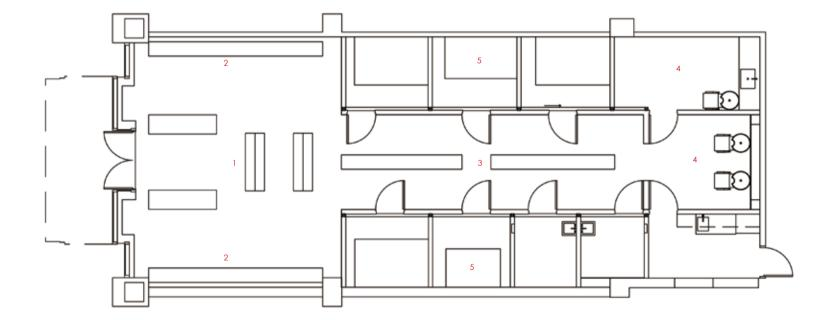
Tan Bella is a luxurious tanning salon located in San Francisco, California. The interior design, an elegant interior with unique wall pattern, combined perfectly with latest technology will give customers a completely different tanning experience.

Tan Bella is all covered in hairy three form paneling. The problem of cut hair falling on the floor and messing the stylish look is eliminated. The space comprises a main area with a central reception desk and cutting stations on both sides. Behind, a series of cubicles with tanning machines are arranged along a hallway. Dividing the hallway is a long and low product display table. At the end are the shampoo stations, the colouring area and restrooms.


The ambience is clubby and dark, with spotlights beaming on the patrons, and violet light radiating from the tanning cubicles along the hallway.




 View from the entrance
 A series of cubicles with tanning machines are arranged along a hallway
 The reception
 The storefront at night
 Cutting stations
 The walls were decorated with hairs




1. Reception 2. Hair salon 3. Hallway 4. Shampoo area 5. Tanning cubicles









## Suite

**Location:** Fukuoka Japan


**Designer:** Koichi Futatsumata

Photographer: Hiroshi Mizusaki

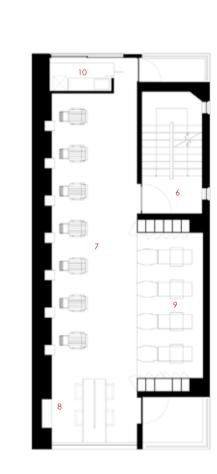
**Completion date:** 2008

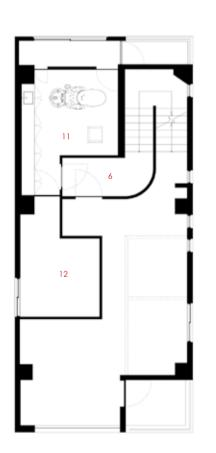
This hair salon in Fukuoka City, Japan, is a "hommage to the existing tiles". Converted from an old four-story office building, the salon is on the first to third floors, the residence is on the fourth floor. In nowaday Japan, the opinion on the trend of "scrap and build" has just started to change. The most important subject is how to redesign old buildings and create street scenes with our creativity.

The problem was how to work with the white tiled exterior which was the only character of the building and definitely not fascinating at all. Either remove all of the tiles or make good use of them. The designers tried to make a new concept using these tiles as a proof of the history of the building. The designers finally started to build the interior with other tiles and to adore these exterior white tiles. The designers used different colours and luster of tiles for the floors and the walls in the salon. The gradation of the tiles formed the character of the salon.




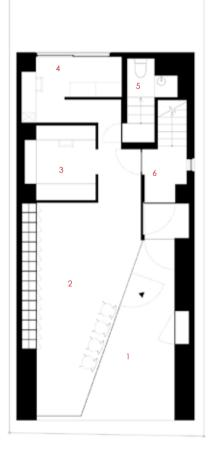
 The storefront at night
 The gradation of the tiles formed the character of the salon
 A comfortable shampoo chair
 A general view of the salon
 The tiles link the interior and exterior spaces 6. Wood floor adds warmth to the space







Entrance
 Reception/waiting area
 Setting area
 Staff room
 Toilet
 Staircase
 Cutting area
 Waiting area
 Shampoo area
 Office
 Head SPA room
 Storage











## Vasken Demirjian Salon

Location: New York USA

**Designer:** MSK Design Group

Photographer: Stan Wan

**Completion date:** 2009


This is a highly conceptual boutique salon. The crisp white environment is a clear background, a clean palette, which accurately showcases the colour and the hair design. Sharp, clean and glossy surfaces, along with ambient soft lighting give the space a very flattering glow.

The layout in the salon is very cohesive and harmonious among the colour and styling departments which allows for effortless circulation for both staffs and customers and increases productivity. All the furniture was custom designed and built from white and red Corian, including the custom built styling "Cubes" that serve as compact and mobile storage units as well as work stations for the stylists. Dashes of red and glossy geometric shapes punctuate the interior and showcase the architecturally renowned "floating ceiling" that is composed of an intricate blanket of white cylinders that allow for a glowing diffusion of soft, ambient light perfect for hair colour.




The white space was decorated with colourful products
 The floating ceiling was composed of an intricate blanket of white cylinders
 Cutting stations and waiting area
 There is a bar for customers to wait
 The interior is basically in two colours: white and red
 The shampoo area

 $\geq$ A 6 **L**A a 8 Ø Ο Reception
 Waiting area
 Closet
 Changing room
 Toilet
 Coffee bar
 Manicure/pedicure room
 Colour bar
 Shampoo area
 Laundry
 Kitchen
 Toilet
 Cutting area









# Hairstyling Nafi

#### Location:

Basel Switzerland
Designer:

ZMIK in collaboration with SÜDQUAI patente.unikate.

Photographer: Eik Frenzel

Completion date: 2009

The most important element of Hairstyling Nafi's refurbishment is that it's the entrance of the salon has been wallpapered with photocopies from Vogue magazine.

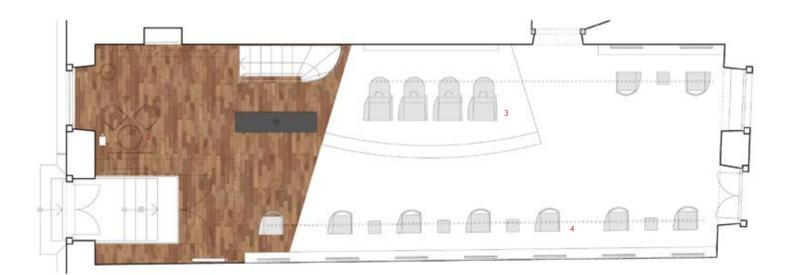
The space is subdivided into two zones, which are being separated by a sharp border. The two areas strongly contrast in their function as well as in their spatial atmosphere. The ceiling and the walls of the entry zone are seamlessly covered with photocopies on packaging paper made from Vogue magazines from the 1920s until today. Opulently furnished and bathed in warm light, the entry is an invitation for a rest, for purchasing products and for discussing the newest styling trends. This butts abruptly into the second segment, designed for working – it's brightly lit and bare. In the white working area nothing distracts the work of the hair stylist. The ideal light for working, the bright and glossy surfaces and the reduced furnishing put the newly cut hairstyles into the centre of attention.








 A general view of the salon
 The space is subdivided into two zones by a sharp border
 Opulently furnished and bathed in warm light, the entry zone makes customers feel comfortable
 The reception











### Hairu Hair Treatment

Location: Jakarta Indonesia


**Designer:** Chrystalline Artchitect

Photographer: William Sebastian

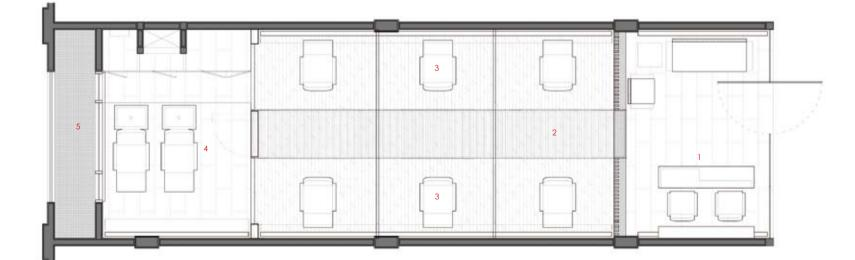
Completion date: 2009

The idea is to create a space within an existing space. The entrance is the dark colour wooden louver on both sides. Once you enter the gate, there are six treatment areas which covered by black and white fabric to define a private treatment area for each customer. The soft material is acting as a divider that could be moved to get along with the other. And the hard material, black cotton, is acting as a permanent divider from the main corridor. The ribbon mirrors on the both side wall are carried through the view of all the space with private sight just for the client without eyes contact with the therapist. Andesit stone was applied as wall treatment. It is randomised between rough and flat side to create a distraction from a shipshape form of the design. There is continuous light above it and the mirror below is aim to give a floating image from the floor.

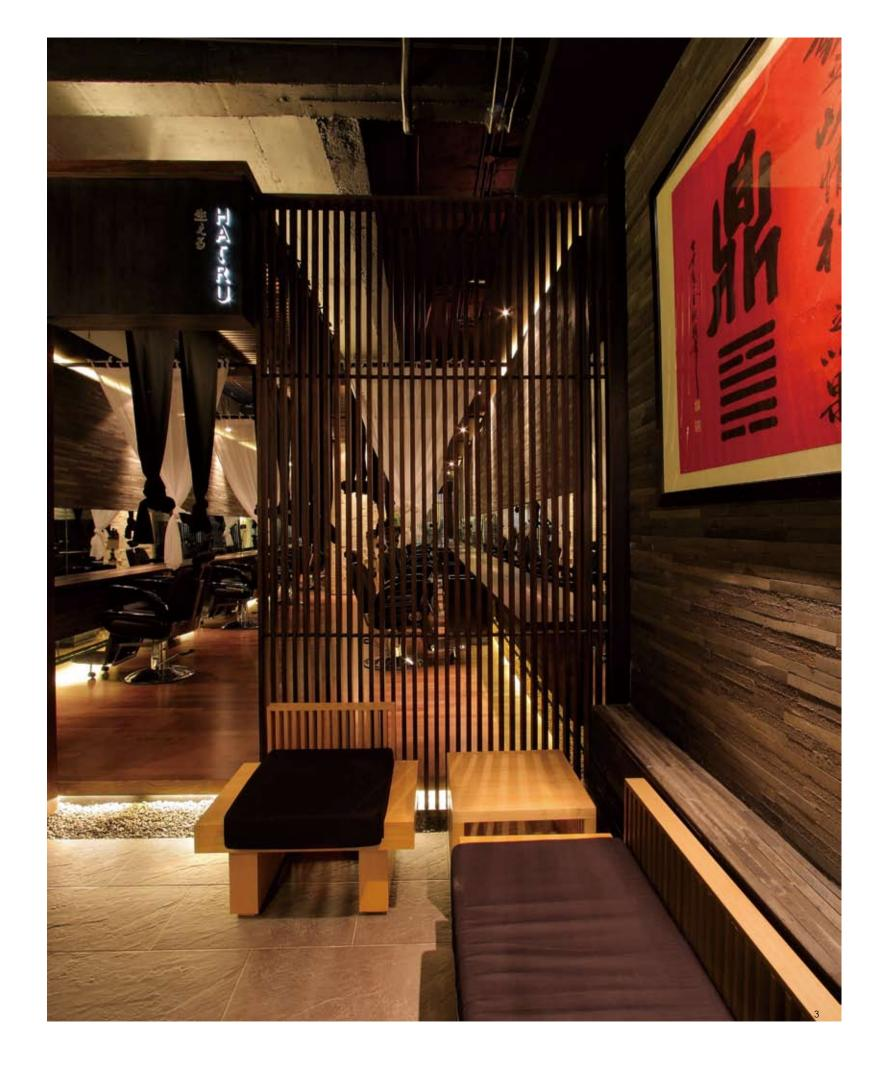
Semi-outdoor experience also appears in floor finishing which is a natural texture ceramic in the waiting area and staging dark colour parquets in the treatment area that is surrounded by coral stone as the border. The only ceiling treatment is a wooden louver with continuous lights, which acts as general lighting, along the main corridor, and the rest is black out open ceiling.

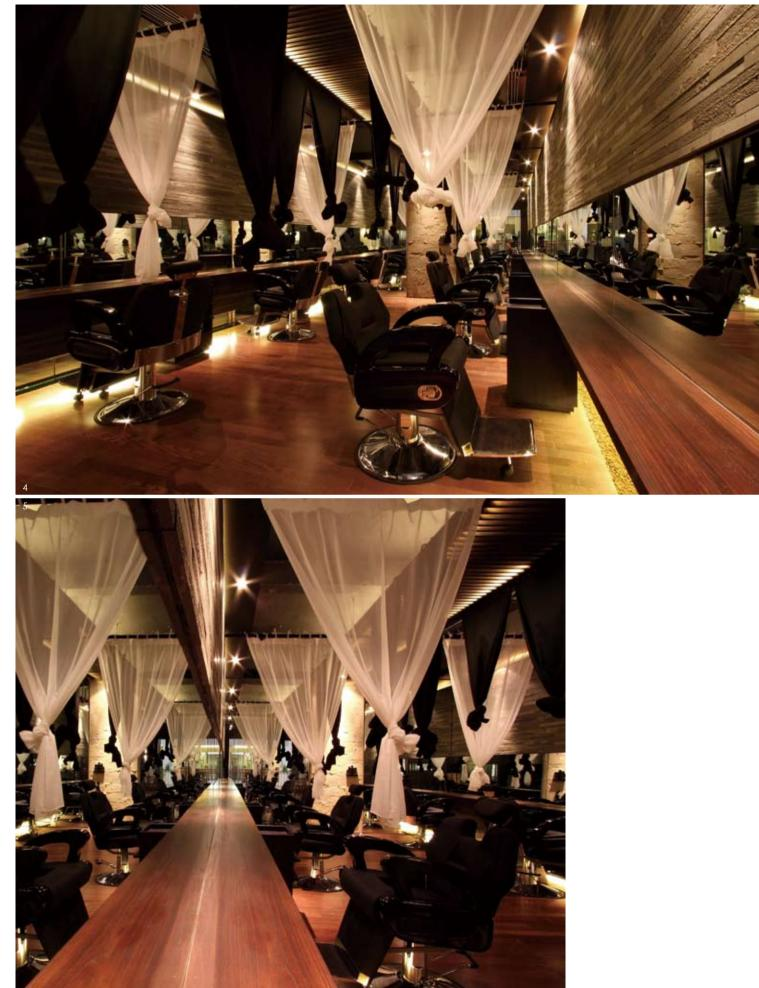



The space was designed along a corridor
 The dark colour wooden louver on the both sides of the entrance
 The waiting area at the entrance
 The interior lighting is soft and dim
 Mirrors enlarge the space visually
 The black curtain divides the individual treatment space from the main corridor



1. Reception 2. Corridor 3. Hair treatment 4. Shampoo area 5. Balcony









### Sense Spa

Location: New York USA

Designer: MARKZEFF

Photographer: Eric Laignel

Completion date: 2008

Sense Spa is a spa salon in Carlyle Hotel. The designers' impressive challenge with Sense was to create a space that would reflect the Art Deco style and elegance that is a trademark of the Carlyle Hotel and simultaneously combine it with the most advanced technology in the skincare and beauty industries. Faced with limited space and a landmarked New York City institution, the designers' solution was to create an incredible oasis that bridged the dramatic Busby Berkeley-esque glamour of 1940s Hollywood with clean and modern lines. This approach resulted in a jewel-like haven that is sophisticated, elegant and exudes subdued charm.

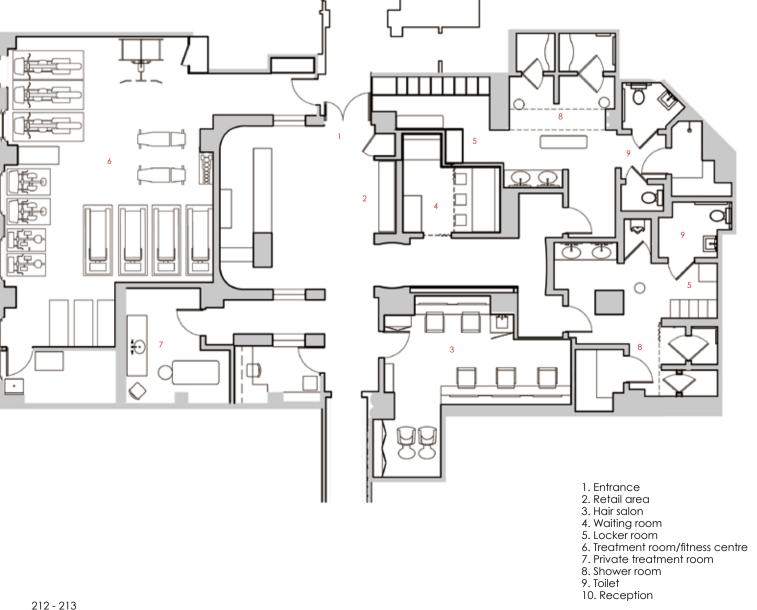
The atmosphere by design is equally glamorous and supremely relaxing. A dramatic black and gray colour scheme is highlighted with luminous lacquered wall panels, deep charcoal faux leather floors and English chandeliers. A spectacular barrel-vaulted stairwell finished in naturally shimmering platinum mosaic tiles leads to the treatment rooms. In the women's locker room as well as in the Yves Durif salon, the dark wood of the treatment rooms was contrasted with an all white design and white Carrara marble to enhance the glamour quotient. Lush patterned wool carpets and rich lacquered wood paneling and molding lend the Sense Spa a timeless, classic style.




Chandeliers in the reception area look like stars
 The hair salon is a space of black and white


3. The golden staircase looks gorgeous
4. Black and white are always classical
5. In the women's locker room, white Carrare marble enhances the glamour

Carrara marble enhances the glamour quotient
6. Lush patterned wool carpets and rich lacquered wood paneling and molding lend the space a timeless, classic style
7. A treatment room











# Blythe

**Location:** Kyoto Japan

**Designer:** YASUO IMAZU/ninkipen! Architect office

**Photographer:** Hiroki Kawata

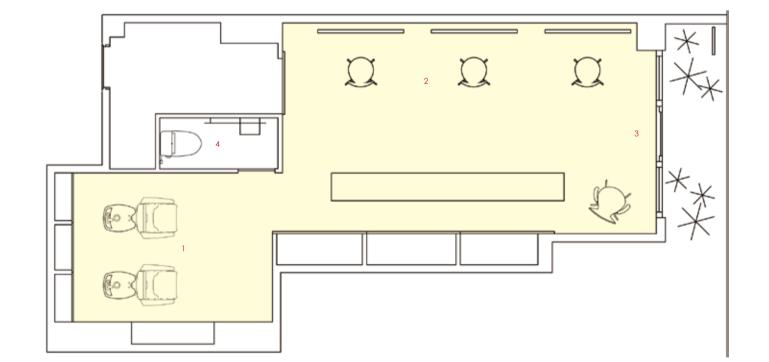
**Completion date:** 2008

Blythe is a Boudoir-Style salon. From shabby chic to gothic and over the top, opulent glamour is the key to this style of salon design. Black chairs and white walls, the main colour of the whole salon contrast with each other, which will supply more inspirations to the hairdressers. Customers can sit and witness the whole progress of their hair changed in such clean and comfortable environment, making it's an enjoyable experience.

When a person reflects in a large mirror, a blank increases because the area in which a person reflects doesn't change. In addition, when the mirror is inclined by five degrees and the area of ceiling in it will increase, the customer can obtain a sense of freedom. Next, a shampoo space was divided from a cut space by twisting the whole. Then, two spaces should be originally optimised in sound and lighting environment.




 Chairs of different styles make the space Boudoir-Style
 Customers can sit and witness the whole progress of their hair changed
 The whole space has a clean and comfortable sense





1. Shampoo area 2. Cutting area 3. Entrance 4. Toilet





## Studio 1452

**Location:** Santa Monica USA

**Designer:** Narduli Studio

Photographer: Art Gray, Hinerfeld Ward

**Completion date:** 2009

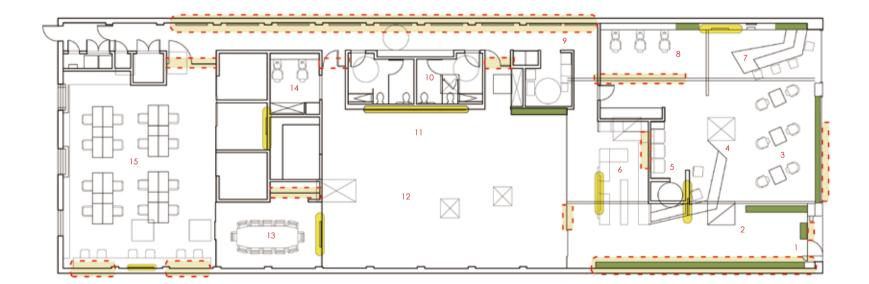
Studio 1452 – the West Coast headquarters for the KMS and Goldwell hair care brands – is a project about beauty, creation and perception. It is the launch site for a new business model that brings together three functions in one space: Hair Salon, Training Academy and Corporate Offices.

The project is located in a 1920s masonry structure within a busy retail district of Santa Monica. The designers stripped the building down to its original brick and wood truss shell. Within this industrial framework, the spaces are designed to function as discrete elements or to open up into larger interconnected zones of activity.


The street view into the building focuses on the salon. A folded white surface defines the space within the darker brick and concrete volume. This folded plane becomes reception desk, perimeter wall, colour bar, work station, retail and graphic display, storage and seating. Transparency and connection between spaces was important to the client. Glass walls and operable panels slide open to create larger rooms for events and shows.




The salon is an open space
 Large screens with fashion hair styles
 The salon has an industrial style
 Large French windows provide natural light for the interior



- Entrance
   Retail area
   Salon
   Reception
   Changing room
   Open lounge
   Color bar
   Shampoo area
   Breakroom
   Toilet
   Modular stage
   Academy space
   Conference room
   Model shampoo
   Open office







## Jenny House Beauty Salon

Location: Seoul Korea

**Designer:** Di Cesare Design

**Photographer:** Zhang Yan

**Completion date:** 2010

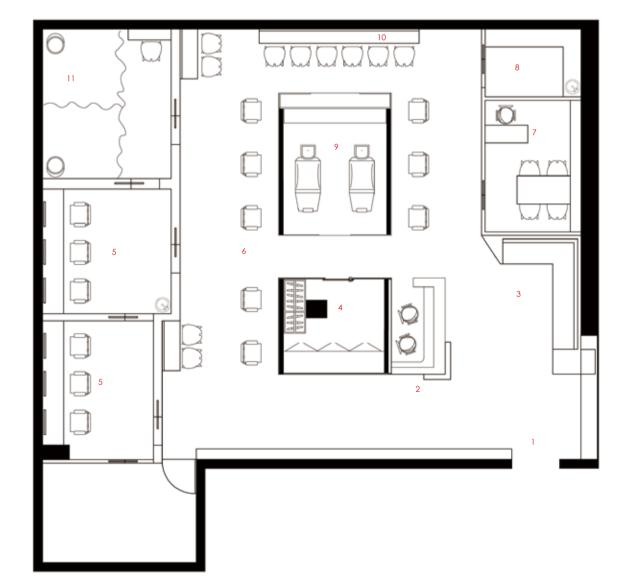
Jenny House is a VIP luxury beauty salon sited in Seoul, Korea. The beauty salon is developed on two floors with an additional floor for the offices and the terrace on the roof, for private parties and special events. For the beauty salon, one floor is mostly dedicated to the wedding services – hair styling, make-up, dressing room, meeting room; the other is dedicated to the standard services – hair styling, nail design, head and foot spa. Each floor has a huge space for waiting and enjoy a drink watching television or reading magazines.

The concept was based on the myth of Narcissus, the legendary guy whose beauty was acknowledge everywhere in the ancient Greece. Narcissus used to look at himself reflected on the water of the lake in the forest. Here starts the salon's story: a beautiful face built by MDF panels laser-cut. The face is reflected on the opposite black mirror, like a dark water pool in the forest. And all around is the forest that the designers recreated with organic shapes that hold the mirrors. A big waving tree in the middle that is functionally used as a sitting area. The white, the smooth shaped metal ribbons, the reflections on mirrors and the general atmosphere is the one of a wonderland.

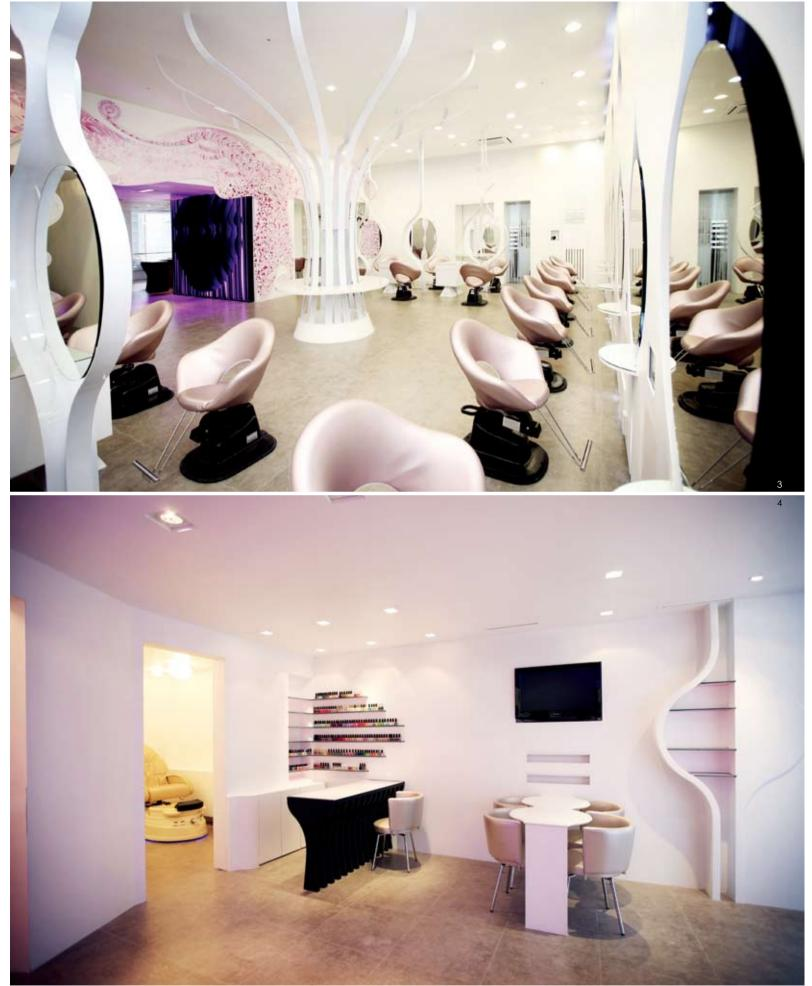



There is a beautiful face at the entrance
 The chairs with pearl luster look

Ine chairs with peak loster look luxury
 In the middle of the hair salon, there is a big waving tree
 Manicure area and meeting room



Entrance
 Reception
 Waiting area
 Dressing room
 Make-up room
 Hair style room
 Hair style room
 Shampoo room
 Toilet
 Hair drying area
 Wedding room







## kilico.

**Location:** Tokyo Japan

**Designer:** Makoto Yamaguchi Design Inc.

**Photographer:** Ken'ichi Suzuki

Completion date: 2009

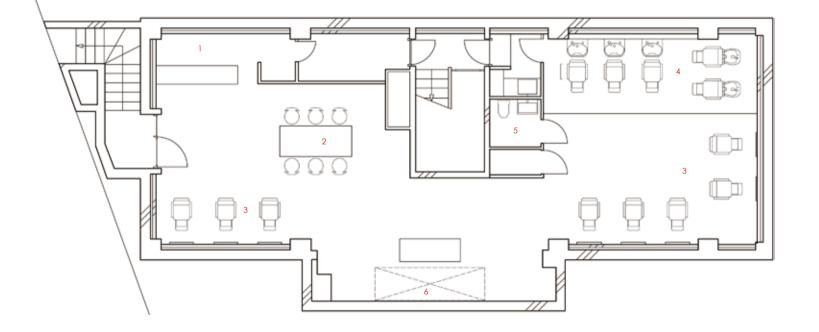
Located in Daikanyama, one of Tokyo's trendiest areas, "kilico." is a hair salon housed in an attractive space in the basement of a commercial building with a skylight built in 1983 that has seen many prior tenants. The site was in an extremely stripped-down state. Even though the interior layout had basically remained the same, there were many traces left behind by previous occupants on the floor and walls – a flat mortar wall next to an unfinished concrete block wall, and a whole host of dents and depressions of various sizes in the coarse concrete floor. The designers decided to leave these textural details intact and incorporate them into the design for the new salon, so they painted the walls over in white and filled the depressions of various sizes with mortar.

Looking at the white wall that extends downwards from the ceiling until the floor, for example, you can see an entire gradient of different textures: the surface of a concrete block gradually changes into a surface riddled with holes that probably appeared when it was dismantled, which then segues into a panel with a completely flat and even finish, ending up as a fairly flat surface at the very bottom.


After the designers had filled the depressions in the floor with mortar in order to make it flat, a map-like pattern emerged that they call a "time map". The design of "kilico." is based on these vestiges of past "time" – traces of previous incarnations of this building that have been given a new lease of life.




The white wall that extends downwards from the ceiling until the floor
 There are magazines for customers to read while they are waiting
 The textural details of previous occupants are kept intact
 There is a map-like pattern on the concrete floor
 It is a space of pure white
 Different areas have different lightings



Reception
 Waiting area
 Cutting area
 Shampoo area
 Toilet
 Skylight









## Hair Salon at Peter Mark College

**Location:** Dublin Ireland

**Designer:** Garry Cohn for Douglas Wallace

**Photographer:** Conor Horgan

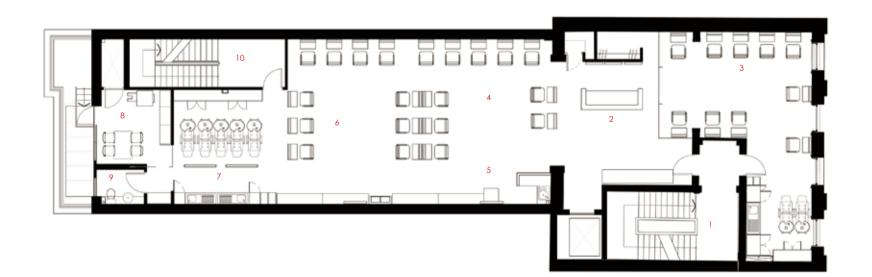
Completion date: 2008

The hair salon studios at Peter Mark College is a creation of modern elegance. You know that you are in the height of fashion and design once you enter this high end salon. The challenge was not to overwhelm with the interior design but instead to let the space inspire new hair styling creations.


This European salon interior is clean, minimal with sophisticated architectural details throughout. The salon was also designed to have natural light enhance each studio through placement of skylight built into the ceiling of the new building addition. The open plan design predominant colours are in graceful tones white and beautiful soft grays. In contrast bright colours and patterns adorn the ceilings helping defining the different studios. All free standing styling stations are mobile and can be moved aside for fashions shows and other events that are commonly taking place on the premises.




The styling area
 Bright colours and patterns adorn the ceilings
 The colourful hair products and wall painting complements mutually
 There is a wall painting of half scissors in staircase
 The reception
 The shampoo area



- Entrance staircase
   Reception
   Senior training salon
   Training studio a
   Training studio b
   Coffee bar & waiting area
   Shampoo area
   Teachers' room
   Toilet
   Fire exist staircase









### Salon Salon Beaute

Location: Guaynabo Puerto Rico

**Designer:** Ramirez Buxeda Arquitectos

**Photographer:** Robin Planas Casado, Miguel Maldonado

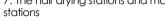
Completion date: 2008

The designers were instructed to maximise all work areas so as to accommodate as many clients as possible and to minimise waiting areas. Work areas for client services include spaces for ten cutting and hair preparation stations, four hair washing stations, seven hair colour stations, three manicure and pedicure stations, a massage and esthetics room, bathroom, changing room and two stations for receptionists. Other back-of-house spaces included the laboratory for the preparation of hair dyes, administrative office, laundry, storage and electrical rooms.

The materials colours and textures used on all volumes and surfaces were selected to complement the soothing, calming effect and the atmosphere of tranquility created by the lighting. A simple palette of contrasting colours and textures was used to achieve this, the cold, hard, matte surfaces of the exposed concrete fixed furniture juxtaposed against the warm tones and textures of the zebra wood veneer of the dividing boxes and against the soft cowhide and microfibre cushions. The polished, semi-reflective background provided by the grey concrete floor against the light, floating gypsum board ceiling. The translucent glass that lets light pass through, providing functions as a visual space divider and as product display background. The colours and textures also serve as visual references, the wooden boxes, the red modules, the exposed concrete benches identify the different spaces defined and created by and within them.





The reception and display area
 Detail of the manicure stations
 The hairdressing stations are slender, up to the ceiling
 The salon has a dark colour tone
 Detail of the precast concrete pedicure stations
 The waiting area bench is covered with cowhide, the contrast in textures and colours is one of the main themes of the salon
 The hair drying stations and manicure stations





- Entrance/lobby
   Waiting area
   Pedicure
   Office
   Change room
   Massage room
   Manicure
   Colour area
   Colour lab
   Storage/laundry
   Closet
   Shampoo area
   Cutting and styling area















### Tribeca Aoyama

**Location:** Tokyo Japan

Designer: CURIOSITY Inc.

Photographer: Nacasa & Partners

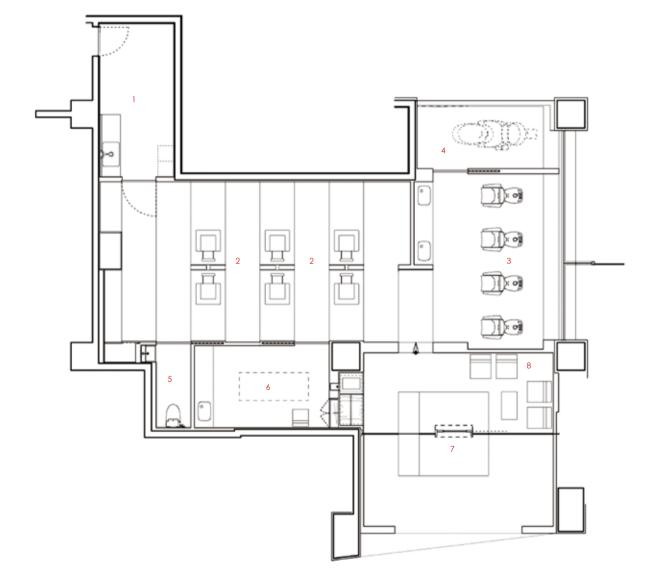
**Completion date:** 2006

The men's esthete salon Tribecca was designed as a place to escape from Tokyo disconnected environment and work style. The place is a gallery of mirrors and deep black walls, the precise layout of the interior create a visual effect so when you are sitting the reflection and reality can be confusing: people entering the shop suddenly disappear from the mirror, it was only an illusion, to reappear later, the mind become confused.

With strong graphical elements, wood wall panels that extend on the floor was reflected by the mirrors, and create a rhythm and define the location for the customers sitting. The original leather chairs designed with angles give a visual twist within the linear interior. The shampoo area is in totally black, and the ceiling has only one light that is used to check the colours of the hairs during colourations, otherwise nothing is visible and you can enjoy the pleasure of massage and shampoo that are always very long in Japan. It is all about the experience, which is part of the service provided to customers, and a hair salon in this case is also an unique sensorial experience.




The storefront at night
 The place is a gallery of mirrors and deep black walls
 Wood and black contrast each other
 The reception
 The shampoo area is in totally black
 The interior design elements have hard lines, expressing a masculine feeling



Office
 Cutting area
 Shampoo area
 Head SPA room
 Toilet
 Beauty room
 Entrance hall
 Waiting area









#### **Showhair Salon**

**Location:** Shanghai China

**Designer:** Song Weijian, Guo Chun/VJian Design Office


Photographer: Song Weijian

Completion date: 2009

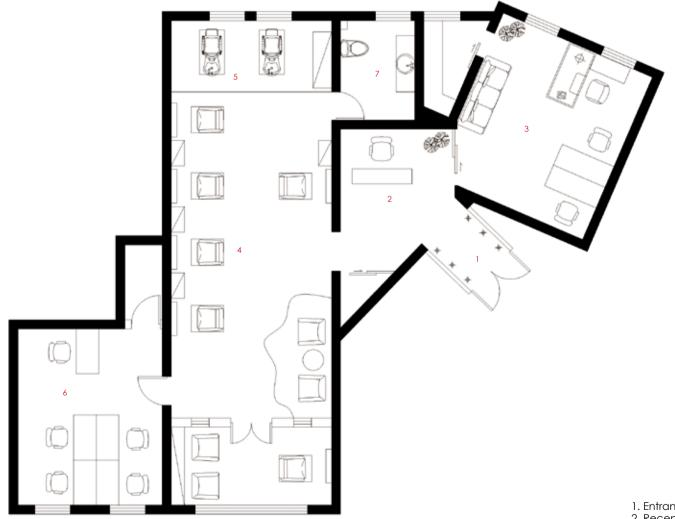
The salon is located in a 100-year-old Spain-style building, in West Nanjing Road, Shanghai. The designers wished to keep the historical footprints in the interior design. In order to realise this idea, the designers kept the integrity of the inner structure and only made changes in the plan for functional needs. The designers used two kinds of materials: one is modern and fashionable; the other is traditional and elegant. The aim is to launch a strong contrast between modern fashion and historical footprints.

The use of large amount of PMMC is one of the main design highlights. Windows, cabinets, lampshades, curtain boxes were all made of twelve-millimeter-thickness PMMC, so the old structures and frames were exposed well. Besides, as a fashion texture, matching up with appropriate lighting, the whole atmosphere resembles the feel of a beauty, whose both brilliant in appearance and elegant in itself.


As a VIP private hair salon, mirrors also play an important role in the whole design. The designers got inspiration from the bronze mirrors, a kind of polished bronze that ancient Chinese ladies used for making up and dressing. In order to soften the harshness in the space, the designers also applied some fur in the design, making the female customers more comfortable and showing dignity and grace.




 A general view of the salon
 The designers got inspiration from the bronze mirrors that ancient Chinese ladies used
 Fur elements make the female customers more comfortable and showing dignity and grace
 The reception
 Even the washing room expresses a luxurious European style



Entrance
 Reception
 Waiting area
 Cutting area
 Shampoo area
 Compartment
 Toilet









### **Cure Salon Monsieur**

**Location:** Tokyo Japan

**Designer:** upsetters architects

**Photographer:** Yusuke Wakabayashi

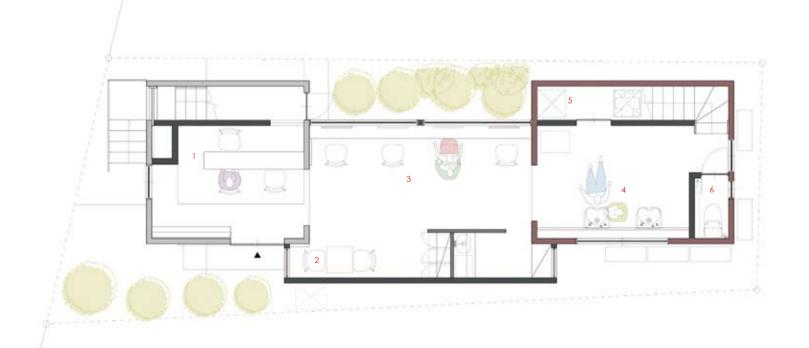
**Completion date:** 2009

A complex site of a beauty salon and a café, has a narrow frontage. The site is a little way off the main shopping street and on a lane. In addition, it is narrow and deep, which the Japanese call "unagino-nedoko", meaning "a bed for an eel". The client desired it to be a space for retreating. So the designers focused on utilising the depth of the site that sandwiched between two buildings and creating an interior space in which people can feel light. Thus they divided the building into three parts and slightly shifted them each other. Additionally, the designers used different materials for each part and alternate their roof pitches so that people can feel it extending far back. Furthermore, the designers put its entrance on the side and people just feel what is happening inside. This should make people want to peep into the room.


The space for hair dressing is located in the middle and has the other two parts of exterior walls as its interior wall. Moreover, it is facing the small garden and the customers will see it over the mirrors. Consequently, they can enjoy being hair-dressed inside the building just like outdoors.

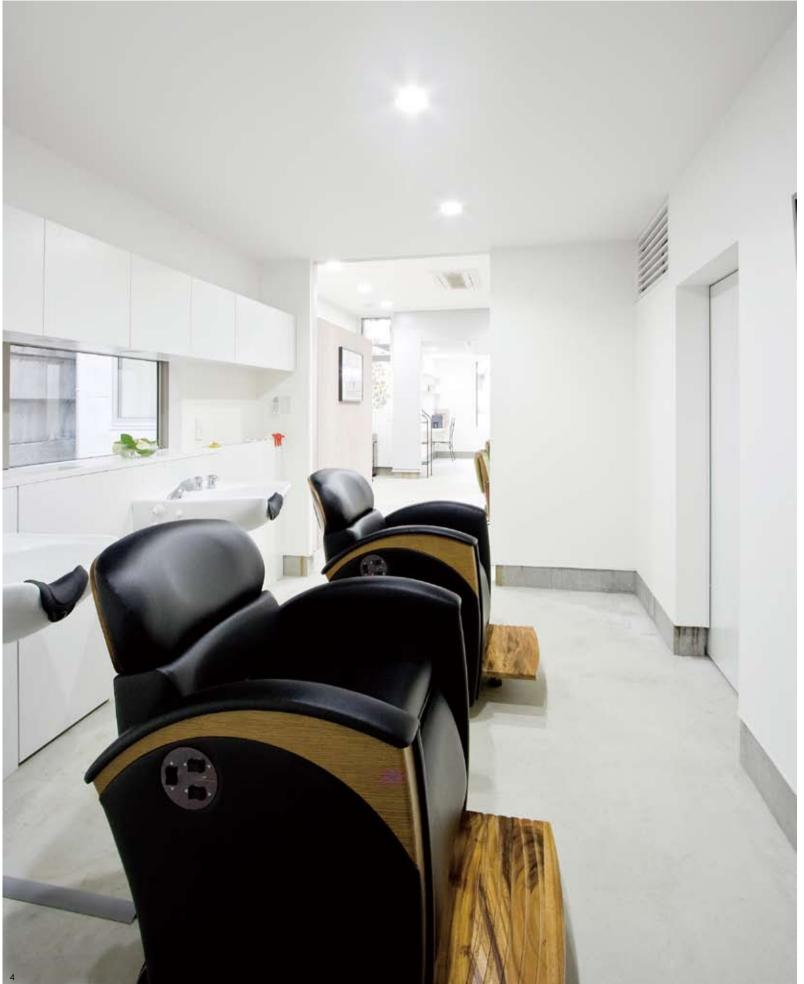



 Hairdressing tables are facing the windows, so customers can enjoy the outdoor view
 The spatial design is clean and simple
 The wood furniture has a low-profile burger 5. The wood furniture has a low-profile luxury
4. The shampoo area
5. The salon has a masculine colour tone
6. A general view of the salon from the reception



Reception
 Nail corner
 Cutting area
 Shampoo area
 Staff room
 Toilet









# Style Club

**Location:** Dublin Ireland

**Designer:** Garry Cohn for Douglas Wallace

**Photographer:** Conor Horgan

Completion date: 2008

The design is not minimal. Less is not more in this space – more is more and fun at the same time. Entering the traditional building you know that there is something special going on before you set foot into the space. From the street you see a wild linticular (3-dimensional graphics) ceiling in a crazy pattern with vibrant salmon coloured walls and bright white traditional moldings.

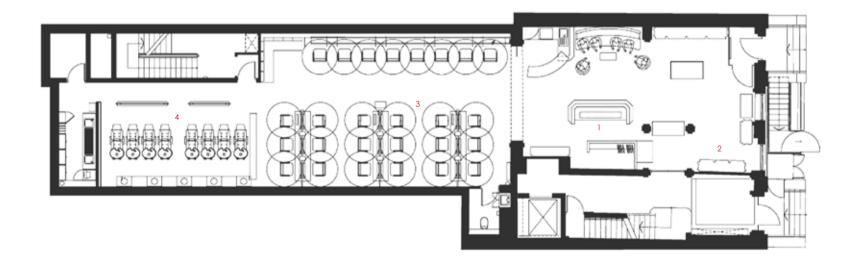
Entering the salon feels like falling into Alice in Wonderland. The design is clever with its wall of convex mirrors against a stripe patterned wall that sits next to, yes, a tartan wall – next to blue stylised clouds. This is all off set by a pink giraffeskin printed ceiling and completed with pink giraffe-skin marshmallow shapes.

The styling stations in the middle of the room are wonderful with their candy colours and chunky geometric shapes. The shampoo area is fun. Set towards the back of the salon it was completed with five pedestals adorned with five random gold objects: a coffee cup, a baby, crayons, roller skates and a 1970s instamatic camera. And if that's not enough you will get a black and white polka dotted




The reception area has retained classical details
 Entering the salon feels like falling into Alice in Wonderland
 The shampoo area is complete with 5 pedestals adorned with 5 random gold objects
 Bright colours fulfill the space
 The styling stations look like Lego bricks
 There is a "cow" in the restroom


ceiling to focus on while your hair is being treated. The reception area has retained classical details but these are contradicted by a white shiny tufted ceiling of buttoned fabric panels, with a red modern glass chandelier. There is a coffee bar that looks like it was in a time capsule that came right out of the 1980s. Furthermore there is a luxurious over-sized red velvet sofa with a large round painting of three ladies with "big hair" above. It's mad and it really works. There is nothing boring going on here. here.



1. Reception 2. Retail area 3. Salon 4. Shampoo area







#### Index

Avi Oster Studio www.avioster.com Cristiano Cora Salon 64

**BWM Architekten und Partner** www.bwm.at Bundy Bundy 8

**Chrystalline Artchitect** Hairu Hair Treatment 204

CJ STUDIO Hair Culture 42

Concrete Architectural Associates Bergman Beauty Clinics MediSpa 82

CURIOSITY Inc. AVEDA Hair Salon 20 Tribeca Aoyama 246

Di Cesare Design Jenny House Beauty Salon 224

Diego & Pedro Serrano (innova::designers studio) www.innovadesigners.com Carmen Font Madrid Hairdresser's 70

Edward Suzuki Imai Colore 106

Francesc Rifé Philippe Venoux 150

Garry Cohn for Douglas Wallace Hair Salon at Peter Mark College 234

Garry Cohn for Douglas Wallace Style Club 264

gfra architecture Hair Salon in Golden Hall 130 Hair salon in Kolonaki 160

GRAFT Erics Paris Salon – Beijing Kerry Centre 32

Hackenbroich Architekten Haarwerk 94

Hiroyuki Miyake Granny. M 14

ICHIRO NISHIWAKI Han Salon de Visage 54

KAMITOPEN Inc./Masahiro Yoshida Tiara 88 Produce NARUSE 100 C-Style 138 Produce Hashimoto 166

Kayo Hayakawa Suave Hair 144

Koichi Futatsumata Suite 186

M. Design/Stephen Kuo 4 Zoom Salon 112

Makoto Yamaguchi Design Inc. kilico, 228

MARKZEFF Sense Spa 210

Messana O'Rorke Architects Arrojo Cutler Salon 156

MSK Design Group Vasken Demirjian Salon 192

Nagehan Acimuz Scissor Hands 76

Narduli Studio Studio 1452 220 no.555 – Tsuchida Takuya Hair Salon Kasbah 118

Ramirez Buxeda Arauitectos Salon Salon Beaute 240 **Randy Brown** Salon Gallerie 26

Rossetti + Wyss Architekten Cesare Ragazzi 174

Ryo Matsui Architects Tierra 122

Song Weijian, Guo Chun/VJian Design Office Showhair Salon 252

Stanley Saitowitz | Natoma Architect Tan Bella Hair and Tanning Salon 180

**Studio Nine** Colour Bar Hairdressers 38

Tony Kerby and John Carrabin West Hertfordshire Hair Academy 60

upsetters architects Cure Salon Monsieur 258

YASUO IMAZU/ninkipen! Architect office Blythe 216

Z-A and Cheng+Snyder La Guardia Salon 48

ZMIK in collaboration with SÜDQUAI patente.unikate. Hairstyling Nafi 198