CLAUDE BOILEAU HUYNH-DINH KHUONG THOMAS A. YOUNG

## ENCYCLOPAEDIA MILITARY MODELS

1/72













AIRCRAFT · MISSILES · SCIENCE-FICTION
VEHICLES · ARTILLERY · FIGURES · WARSHIPS



# ENCYCLOPAEDIA MILITARY MODELS

1/72

AIRCRAFT · MISSILES · SCIENCE-FICTION
VEHICLES · ARTILLERY · FIGURES · WARSHIPS



## CONTENTS

Introduction
Aircraft
Missiles and Science Fiction 86
Vehicles, Artillery, Figures 92
Warships 94
History and Acknowledgements 97
How to Obtain Rare Model Kits 99
1/72 Scale Model Manufacturers 102
List of Manufacturers 103
List of Models 118
Aircraft
Missiles
Science Fiction 192
Accessories
Ships

## INTRODUCTION

The definition of the word "model" in some dictionaries reads like this: "a miniature representation of some existing object, such as a machine or a theatre scenery, which is accurate in its proportion and aspect". More generally, it can be said that the expression is used to cover all three dimensional reduction of an object.

The idea of creating a reduced version of reality stems from manifold aspirations. Architecture makes use of models, and so does shipbuilding for hydrodynamic tests. Models are again used in the field of aeronautics for aerodynamic research but, apart from technical or industrial requirements, private reasons for building models do exist.

A good model is rather like a work of art that amateurs handle with care or indeed content themselves with inspecting it from all angles. It can be said to be real in its presence and unreal insofar as it conjures up different places or periods. Models can represent any subject, be it a historical event or the brainchild of fiction; technical or human feats, passions, wars or even fancy rank among those multiple subjects that can be conjured up by models.

Modellers will often devote a lot of time to making models of what they like and what they may never be able to afford. That accounts for the universal and growing appeal of modelling.


Broadly speaking there are three ways of building a model:

- Straight from the box. The assembly of such a model can be very quick and some of them will look quite satisfactory, even with simplified assembly and painting.
- Using a kit as a basis, with improved or modified parts, or even conversions, to achieve greater realism.
- Scratchbuilding, using the best available documents and "raw materials" ranging from plastic card to copper wire.

These procedures should enable a modeller to assemble all the aeroplanes of an aerobatic team in a day or, in the case of the opposite extreme, to spend months or even years to portray that prototype whose rakish lines took his fancy.

Experienced modellers will not content themselves with assembling their models properly, they will try to analyse kits and to understand the "whys" and "hows". They will not hesitate to leave aside a poor model and build up their own masterpiece from scratch, so as to evoke the history of the original as accurately as possible.





1\* AVRO CF-100 Mk IV Canuck

2 B.A.C. Lightning F-6 3\* ADER Eole

4\* AERMACCHI M.B.326

5 AICHI M6Al Seiran 6\*BELL X-1

7 AGUSTA-BELL AB-205

8 B.A.C. TSR-2 9 ANTONOV An 2 Colt

10 AVRO Vulcan

(Frog)
(Brifaut)
(Cunarmodel)
(Aoshima)
(Airvac)
(Esci)
(Contrail)
(VEB)
(Rareplane)

(Aurora)

#### ADER Eole - Brifaut

The French name "Avion", meaning a heavier-than-air machine fitted with wings and designed for flight, was invented by Clément Ader in 1890 who made his childhood dream come true that year, when he built his "Avion I", better known as Eole That flying machine was probably the first to actually leave the ground under its own power. Witness accounts are not unequivocal but Charles Dollfus, a historian and flyer who personally knew Ader, wrote the following lines in the spring 1974 issue of Icare magazine (No. 68) devoted entirely to Ader.

"On October 9th, 1890, Clément Ader clearly demonstrated the possibility of leaving a flat surface, and making a progress of 50 yards in a straight line, no more, for lack of power and stability." That is one of the reasons why any mention

of the *Eole* will raise the greatest interest among a group of modellers. Produced more than 20 years ago by **Brifaut**, the *Eole* plastic kit was one of the first to bear the "Made in France" label. In spite of its age it remains one of the best models of old aircraft in the 1/72 scale series.

Pierre Brifaut aimed at several objectives when he designed his kits:

he wanted his boxes to look better than
the others and had the box arts painted by
Bernard Brenet, a famous pre-war artist,
 he wanted to improve the culture of those
who purchased his models, that is the reason
why he added a historical account of the

Eole and a biography of Ader,

— he wanted his models as accurate as possible and the Eole must have been the first plastic model to be supplied with a template, fabric, nylon thread and liquid cement for covering and rigging, this new

method made assembly much more difficult. So as to encourage the average modeller to succeed in spite of the difficulties, Brifaut included two Eole models in each box. Pierre Brifaut planned to make no less than 100 models of French aeroplanes to 1/72 scale. That scheme was a way for him to convey his views by telling the history of aeroplanes, their manufacturers and their pilots. He hoped thus to urge modellers to go beyond their normal abilities. Unfortunately, he died before his schemes could materialise. He was buried at Presles, a pretty village in the Val d'Oise near Paris. A tribute in his memory is a must, should you happen to go there.

#### AVRO CF-100 - Aurora

This kit was eagerly sought after by Canadian modellers, although the packaging contains a slightly oversized model whose moulding quality is not up to present-day standards, but was reasonable when it was released. Purists may prefer to work out a CF-100 from the Hosey Craft model, which is a more accurate kit and still available.

#### AERMACCHI M.B. 326 — Cunarmodel

The Gualdoni brothers mainly manufacture desk-models for Aermacchi at Cunardo, near Varese, Italy. On request of local modellers, they develop very unique aircraft kits to 1/12 and 1/100 scale for them. These planes, released in small batches under the Cunarmodel label, are eagerly sought after throughout the world.

BELL XS-1 - Air Vac

On October 14th, 1947, Captain Charles E. Yeager was the very first in the world to break, the sound barrier with his Bell XS-I named "Glamorous Glennis" to honour his wife. After an outstanding service, this aircraft performed his 59th and last flight on May 12th, 1950. On that day, Charles Yeager flew it again in spurious Soviet markings, for the shooting of a short sequence of the Jet Plot film.

Retired Brigadier General Charles E. Yeager appeared recently in the film *The Right Stuff*, not as himself (Sam **Shepard** did), but as Fred, the bartender at Pancho's bar, the only meeting-place in the Mojave desert for all those famous test pilots who were pioneering supersonic flight.

The XS-1 number one is now displayed in the National Air and Space Museum in Washington DC. The Air Vac vacuformed kit is very crisply made and enables the building of an excellent model, even if decals are not included. However, a very fine Microscale decal sheet is provided with the X-1E made by the same manufacturer. The assembly instruction sheet provides a good plan and quotes the source references used for the design of the kit, particularly the remarkable book Supersonic Flight written by Richard P. Hallion. Congratulations to Air Vac for the choice of this plane and their good results.




ADER Eole — Didier Palix

#### ADER Eole - Didier Palix

The Eole is difficult to cover with fabric, following the procedure recommended by Pierre Brifaut, because of its flexible structure. Indeed, after gluing, the fabric has a tendency to blistering. One of the tip developed for covering this kit consists of inserting this sheets of plastic cards tailored to the proper dimensions between the rose, and wrap and glue the whole with Reswal Aero-Skin François Portier, a member of the friendly MKSB (Model Kit Static Bouchasse) used carbon paper protection sheets in replace the Aero-Skin.





- AICHI E13A1 lake AVRO Triplane Mkl
- AERO COMMANDER Jet Commander
- 4° BEDE BD-5 BAC Canberra PR7
- BELL AH-IS Tow Cobra
- AVRO Canada CF-100
- AERO L 29 Delfin
- BRISTOL 138A BAC Jet Provost Mk 3

(Kovozavody) BERIEV Be.6 Madge (VEB) (Frog) (Airfix)

(Renwal)

(Aurora) (299 Models)

(Triang)

(Fujimi)

(Alpha)

#### AICHI E13A1 Jake — Hasegawa

Ross Abare owns one of the finest collections of models in the world. He moulded hundreds of Japanese catapults for the sheer pleasure of improving his dioramas of Japanese aircraft. Some of those catapults were sold for \$3 each by Unique Scale Accessories from Springfield, Massachusetts, USA. Hasegawa eventually bought up the mould and now includes Ross Abare's catapult in the Aichi Jake and Kawanishi Alf kits, thereby increasing their price and making a handsome profit.

#### AERO COMMANDER Jet Commander -Aurora

No Aurora Jet Commander will ever be reissued. As a matter of fact, Rick Waldorf, the Marketing and Sales Manager of Monogram

Inc., has confirmed that the mould (bought from Aurora) was broken up when the train that was carrying it, derailed.

#### BEDE BD-5 - 299 Models

The BD-5 is the smallest existing 1/72 scale aircraft kit. This one is made by Terry Elmore, a dynamic American who successfully used a press whose injection load limit does not exceed 1/4 oz. The bagged kit shown here is of the first release and only offers the jet-powered version, but, with some modifications, may also be worked-out into a prop-driven version. The last release of the BD-5I includes a decal

#### AVRO CANADA CF-100 - Alpha

André Longchamps is an orthopaedistpodologist in Liege, Belgrium. Fortunately, he is also a modeller. When one of his models is particularly well-made, he moulds it and installs the mould on the machine he currently uses for vacuforming the prothesis of his patients.

The result lies before your eyes one must confess that this pair of Alpha prothesis will not help you if you are suffering from sore feet, but surely you'll jump with pleasure if you love the *CF-100*.



AIRSPEED AS 51 Horsa - Jacques Niot

The military transport glider Horsa was built during WWII. It was designed as a troop-carrier and a freighter. Two versions were made: the Horsa I (AS 51) which accommodated from 20 to 25 troops and the Horsa II (AS 58) with a hinged nose for the loading of vehicles and heavy equipment. Roughly 3700 Horsa were built.

This Italiaeri kit depicts the Horsa I version.

No criticism can be formulated about this model.



AMIOT 143 - Jacques Niot

#### AMIOT 143 - Jacques Niot

The all-metal Amiot 143 was a Recon/Bomber. Its double-deck fuselage was its most characteristic feature. The Heller kit is to be ranked in the NTB (not too bad . . ) category as the shortcomings can be corrected without any major difficulty. As a matter of fact, Jacques Niot modified the vertical fin, engine cowlings and propellers of his Amiot 143. Markangs are those of aircraft No. 112, 35th Bomber Wing, 4th

aircraft No. 112, 35th Bomber Wing, 4th Flight, of the French Air Force. When he assembled his model Jacques had no vacuform machine to mould the transparencies. That is why he used to sand those provided in the box with finer and finer grain sandpaper and then polished them with some kind of car wax.



ARMSTRONG-WHITWORTH Siskin — Paul Goujon

The A.W. Siskin was selected by the British Air Ministry as a day fighter in 1926. It was produced by Gloster, Blackburn, Bristol and the parent company — Armstrong-Whitworth Over 350 arcraft of the type were delivered until 1931.

The Matchbox kit is well moulded, easy to

The Matchbox kit is well moulded, easy to assemble and offers scope for intricate rigging. The checkerboard markings of No. 43 Squadron come from a Modeldecal sheet. Aucraft of the RAF (Putnam) is a useful indeed indispensable — reference for lovers of British military aircraft.



#### RELL XP-77 — Claude Boileau

Compared to its contemporaries, this prototype fighter was rather tiny (the P-47 was three times heavier). Its simplified construction and wooden structure would have made it possible for the USA to mass-produce it with lower costs and a quicker rate of delivery than were required for conventional fighters.

Moreover, from an operational point of view, the reduced size and weight of the XP-77 would have bestowed upon it a higher manoeuvrability and superiority over its opponents. These hopes were unfortunately

dashed. Two XP-77s were built (SN 43-34915 and 916). The first flight (915) took place on April 1st, 1944. 916 crashed on October 2nd, 1944 following a spin but the pilot successfully baled out and escaped unscathed. The performances of the XP-77, particularly its climbing speeding and its service ceiling turned out to be lower than the Bell Company estimated and the programme was shelved in December 1944. The Airframe model is generally accurate but the fuselage section is about 3mm too

narrow at the bottom. The 3 view drawing

included in the kit is good though slightly over-scale. The canopy was vacuformed with a Mattel machine. The landing-gear was almost entirely made from copper wire, aluminium tubes and foil. Painting was carried out with Liqu'a Plate. Microscale decals were used. A very detailed account of the XP-77 with about 20 photographs and a 3 view plan can be found in AAHS Journal (Winter 1981). Air Pictorial and Le Fanatique de l'Aviation have also published short articles on the same subject with three or four photographs along with a plan, respectively in April 1960 and March 1971. Finally, Bob Archer described the assembly of the Airframe model and added photographs of the prototype and of his model in Scale Aircraft Modeler, Summer 1975 and January 1979.



1	2	3
4	5	6
7	8	9

- BELL AH-16 Huev Cobra
- 2 BACHEM Ba 349A Natter
- 3 ANTOINETTE Monoplan 1908
- 4 BRISTOL 170 Superfreighter Mk.31

  - 5\* BELL X-5
    - ALBATROS D.V (Renwal)
    - AVRO Lancaster « Dam Buster » (Revell)
  - 8 AUSTER Antarctic (Airfix)
    - (Heller)

(Monogram)

(Heller)

(Brifaut)

(Dragon)

(Airfix)

#### NORTHROP X-4 and BELL X-5 - Dragon Model Works

US prototypes of the fifties and sixties are fascinating, yet no plastic injection kit manufacturer shows any real interest in these planes at present Dragon Model Works had the good idea to provide us with a Northrop X-4 and a Bell X-5 on the same plastic sheet.

#### CANADAIR CL. 215 - Heller

This model was widely acclaimed by modellers and aircraft modelling magazines when it was released. Heller is to be congratulated for this handsome achievement.







- 1 ARMSTRONG-WHITWORTH Whitley (Frog) 2 BELL XV-3 (Eagles
- collection P. Legrand
  3 BREWSTER Buffalo F2A
- 4 BEDE BD-5/BD5-J collection D. Palix 5\* DASSAULT Mystère IVA
- 6 DASSAULT Mystere IVA 6 DASSAULT Mirage F.IC 7 AVRO Vulcan B.2
- y (Frog) (Eagles Talon)
  - (Aoshima)
  - (Rudel) (Hasegawa) (Airfix)

#### DASSAULT Mystère IV - Bernard Rudel

Already at the age of 12. Bernard Rudel had started making models carved from wood. Three years later, his collection included no less than 50 models built to 1/50 scale. But, probably like many other collectors, he got worried about the lack of space. Finally he decided to carry on making models to the less cumbersome 1/72 scale. Soon his new collection grew to 300 models but, in spite of that, Bernard Rudel could not find his favourite aeroplanes in hobby shops. In 1968, he discovered Rareplanes vacuforms and a small machine for producing vacuum formed objects, sold as a toy by Mattel, all these at the Camouflage Air Club, a society no longer existing today but almost every member now belongs to IPMS France. He started on a few conversions with the Mattel

machine but the latter showed its limitations. So Bernard Rudel decided to invest is savings, amounting to some \$350, in a new machine he built himself from an old gas cooker, an electric resistor, three empty bottles of camping gas, a small vacuum pump, a pressure switch, an electric valve, some elbow grease and . . . sweat. His first efforts produced crude models but nowadays, thanks to the experience he gained by producing some twenty different kits, Rudel's vaculorms have become products that are appreciated by those modellers who wish to get off the beaten track

Bernard Rudel is thus the father of French vacuform and, in 1984, he was still the only exponent of the technique in France.





- 1 AVRO Shackleton Mk 3 collection P. Legrand
- 2 AERO L 39 Albatros
- 3 AIRSPEED Oxford 4\* BEECHCRAFT Bonanza
- 4\* BEECHCRAFT Bona: 5 BLOCH M.B. 152
- 6\* ARSENAL VG.33
- 7 BRISTOL F2B
- 8 BEAGLE B.206 Basset 9 BOEING P-26A Peashooter
- 10 BOEING B-17F Flying Fortress

#### (Frog)

(Kovozavody) (Frog) (Eidai) (Heller) (K.P.L.) (Renwal)

(Renwal) (Airfix) (Revell) (Hasegawa)

#### BEECHCRAFT Bonanza — Eidai

The line of Eidai civil lightplanes is of such high standards that it is an absolute must for modellers who like Flying-Clubs. It is really a pity that manufacturers show so little interest for that category of aeroplanes.

#### ARSENAL VG.33 - K.P.L.

Bernard Rudel, the French pioneer in vacuformed kits, and Ken Lasala, the founder of K.P.L Models, have both focused their interests on the Arsenal VG.33. The American model shown above is very crude and its accuracy is questionable, but at least it is easily available. The French model is better, but can only interest collectors as it has not been re-issued.





- 1º CAPRONI Campini
- 2° CONVAIR XF-92A 3 CESSNA O-1 Bird Dog
- 4° CESSNA Skymaster
  - 5 CESSNA 172 (With Floats) BOEING B-52 Stratofortress

(Delta) (Hawk) (Airfix) (Aurora)

(Grip) (Monogram)

#### CAPRONI-Campini N.1 - Delta

Delta kits mean tidings of joy: they conjure up historical achievements and on top of the usual instruction and decal sheets, each box includes a well-produced colour booklet about the aircraft. Curiously enough, some mouldings of the Caproni-Campini N.1 are pistachio green.

#### CESSNA 337 Skymaster — Aurora

Thanks to a KCI (Kit Collectors International) interview published in their Vintage Plastic bulletin, we all know that the mould of this Cessna Skymaster by Aurora was destroyed at the same time as that of the Jet Commander.

Although it was not broken when the train derailed, it sunk into the marshes of Upstate NY, where the accident occurred.

#### CONVAIR XF-92A - Hawk

The box is not upside down — the aircraft is in inverted flight! This model of 1966 vintage includes no landing gear, but oddly enough offers four US Navy Sparrow I missiles, although the XF-92A was an experimental US Air Force aircraft that carried no armament.





- 1 BLERIOT XI
- 2 BOEING B-737
- 3° BLOHM UND VOSS BV 141
- 4 BOEING P-12E
- 5 BOEING B-47E Stratojet
- 6 BELL XP-83

(Brifaut) (Monogram) (Airfix) (Matchbox) (Hasegawa)

#### BLOHM UND VOSS BV. 141A - Airfix

This observation aircraft featured an extraordinary asymmetrical layout that was meant to provide the crew with excellent visibility. It first flew in 1938 but never achieved mass production status. Jacques Niot, who specialises in WWII German aircraft, claims that the Airfix offering is quite accurate but unfortunately marred by the poor quality of the transparencies.

Good references about the various versions of the BV.141 are to be found in the July and August 1964 issues of Flying Review International

## BLOHM UND VOSS BV. 138MS — Jacques Niot

This **Supermodel** moulding is rather crude and the fit of the parts is inferior to today's standards. However, the general outline is quite accurate.

This MS version (Minensuche, ie, minesearcher), fitted with a large magnetic field generator hoop, was nicknamed, literally, "mouse-catcher" (Mausi Flugzeuge).





- 1 CONSOLIDATED PB4Y Privateer
- 2 BELL P-63 Kingcobra 3 BLACKBURN Buccaneer S2B
- 4\* CONVAIR B-58 Hustler collection B. Macaire
- 5 BLOHM UND VOSS BV. 138
- 6 BELL P-59 B Airacomet 7 BEECHCRAFT 17 8 BOEING Vertol 107
- (Matchbox) (Aoshima) (Frog) (Aurora)
  - (Supermodel) (Rarejets) (Rareplane) (Airfix)



#### CONVAIR B-58 Hustler - Aurora

Until the release of the Italaeri Convair B-58, this Aurora Hustler was much sought after. Being the only plastic injection moulded kit close to 1/72, it allowed the non-specialists of vacuforms to build-up a satisfactory model of this well-known bomber.





BOEING B-29 Superfortress

2 BELL P-39Q Airacobra 3° GENERAL DYNAMICS F-16XL (Monogram) 4 BLOHM UND VOSS BV40 5° BUGATTI 100 Racer

6\* DASSAULT Mirage IIIC BLACKBURN Shark

(Airfix) (Airfix) (VP Canada) (Projekts) (Central)

(Frog) BOEING KC-97G Stratocruiser (Rareplane)

GENERAL DYNAMICS F-16XL — Monogram In spite of some minor imperfections, this Monogram F-16XL is an interesting kit, since it portrays the brightly coloured first prototype built by General Dynamics from the fifth F-16A. This model is one of the few (among others such as Hasegawa's Lockheed S-3A Viking, PZW Siedlce's SZD Jantar Standard, Monogram's B-1B and F-16 Thunderbirds Team) to include a tinted canopy. This is not a novelty, since 20 years ago, Aurora for instance, already supplied a green-tinted canopy for its quarter-inch scale Lockheed XFV-1

#### BUGATTI 100 Racer - Projekts Model Company

Who on earth was original enough to produce a Bugatti Model 100 (a French racer that did not even fly, and was the brainchild of Louis De Monge under an Air Ministry contract to try to win the 1938 Deutsch de la

Meurthe Cup)? You guessed! That was the American Matt Hargreaves. This Projekts Model Company kit was introduced for the first time at the IPMS National Convention in Salt Lake City, Autumn 1979, 600 kits - all of them numbered - were issued. Collectors still have a chance, if . . .

#### DASSAULT Mirage IIIC - Central

Trying to show off a model to its best advantage with top-quality box-art is a praiseworthy practice, but depicting it with accessories that are not included in the box can be misleading. Thus Heller saw it fit to represent their lavelin (box reference No. 346) or their Lansen (box reference No. 343) with an external fuel tank without including those parts in the kits.

Conversely, why did Central fail to picture the Matra R.530 missile on their box-art. since it is supplied with their model?











- 1\* CONSOLIDATED PBY-6A Catalina (Revell)
- 2 CESSNA 172
- 3 CURTISS BF2C-1 Goshawk
- 4 CURTISS P-36 A
- 5 CESSNA O-2A 6 CONVAIR B-36 Peacemaker
- (Gunze Sangyo) (Monogram)
- (Airfix) (Monogram)

CONSOLIDATED Catalina Cousteau — Revell

We have chosen to show the Catalina in its Calypso packaging to honour the memory of Philippe Cousteau who was killed while flying this aeroplane over Portugal for the shooting of a film dealing with marine life. No one will ever forget those wonderful moments spent watching him and his PBY-6A on TV. Thanks to the Cousteau team, the deltas of Costa Rica, the jungles of Nicaragua, and the rivers of Senegal seem so

Nicaragua, and the rivers of Senegal seem much closer to us.

The Cousteau kit includes two frogmen, a fine "Zodiac" dinghy and beautiful decals picturing the nymph Calypso.

Revell moulded their Catalina in three versions: the PBY-6 liying boat with detachable undercarriage, the PBY-6A amphibian with retractable landing gear and PBY-6A amphibian with retractable landing decays.

gear, taller fin and rudder and modified

At least two documents will facilitate the task for those modellers who wish to assemble a Catalina:

— PBY Catalina in Action published by Squadron/Signal.

— Scale Aircraft Modeler Volume 2, No. 6, Spring 1974 that includes good drawings and some black and white photographs.



### BOEING B-737 — Jean-Frédéric Boullier

1/72 scale airliners are such a rarity that Aurora's *B-737* is eagerly sought after by civil airplanes patrons.

Jean-Frédéric **Boullier** told us about his method of applying **ABT's** Argental powder on the metal panels, when we took this picture:

— He cleaned all surfaces thoroughly with washing up liquid and told us it was essential to avoid touching the model with one's bare hands. If it was absolutely necessary to handle the model, cotton gloves (similar to those that are used by photographers to hold negatives or prints) had to be worn.

— Then he applied the powder with a cotton or paper pad and buffed it up with a compact drill fitted with a felt pad revolving at high speed to force the metallic powder

into the plastic.

— Then he applied more powder with a cloth and polished it with another cloth until a satisfactory finish was obtained.

Jean-Frédéric resorts to this technique for all his models now and considers it as second to

The tail assembly of this **Royal Air Maroc** *B-737* shows off the result to perfection. The metallic glint which is so typical of new

airliners can also be found on the same modeller's Air France Constellation.

#### BREGUET XIV - Francis Nicole

Francis Nicole built this Breguet XIV from Bernard Rudel's vacuformed kit and was awarded a silver medal, an IPMS first prize and the President's prize at a contest held during the 4th modelling exhibition which took place in the "Palais du CNIT" at Paris-La Defense from April 2nd to 10th, 1983. The Breguet XIV was used mainly as a postal aircraft. An interpreter often flew with the pilot. This was quite useful in case of a forced landing in the desert among the Moors.

Francis Nicole carried out extensive research to build his model and consulted







CONSOLIDATED PBY-5A Catalina (Aurora)

CONSOLIDATED PBY-5A Catalina (Toho) 3º CAUDRON R 11

(Cramer)

4 CONSOLIDATED PBY-5A Catalina (Airfix) CONSOLIDATED PBY-5A Catalina (Revell)

6 CONSOLIDATED PBY-5 Catalina (Revell)

the pioneers who made the first commercial flights.

He thus benefited from the knowledge and advice of Marcel More, the author of I' ai vécu l'épopeè de l'Aéropostale (My life with Airmail).

Among the solutions put forward for the reproduction of the wheel spokes of these "old crates" one can use the following techniques

- stretched sprue.
- nylon or metal wires,
- transparent disks on which the spokes are engraved and painted,
- printed circuits (photograph etching). Francis had his own technique, which was to use his hair for exquisite detailing of rigging and spoke wheels.

#### CAUDRON R.11 - Cramer

Ken Cramer is one of those manufacturers who specialise in vacuformed kits. It is only thanks to people like him that the R.11 in particular can be part of the Encyclopedia of Models.

A three-seater biplane, the R.11 deserves to be better known, as it proved to be an excellent fighting machine. Its two engines gave it very good performances for the period, but unfortunately, it came into service late, towards the end of 1917. The model portrayed here bears the following mention: "Kit No. 2013".





- 1 CONVAIR F-106 Delta Dart
- 2 CURTISS SBC-4 Helldiver 3 CANT Z 1007 Alcione Bideriva
- 3 CANT Z 1007 Alcion
- 4\* CONVAIR XP-81 5 CURTISS P-6E
- 6 CHANCE VOUGHT F4U-ID 7 CANT Z 501

(Hasegawa) (Matchbox) (Supermodel) (K.R.)

(Monogram) (Hasegawa) (Italaeri)

#### CONVAIR XP-81 - K.R.

Kenneth Rymal has sworn to make up a 1/72 scale collection of all USAF fighters. From the Curtiss  $P{-}1B$  to the very latest, not forgetting prototypes, even those that clidn't even fly. Some would have balked at the fact that many aircraft do not exist in kit form, but Ken took the challenge and produced the

missing links himself. This **Convair** XP-81 is one of his astonishing products. Ken's vacuforms are characterised by an extreme accuracy in shape and dimensions and bear only light engravings on their surface, exactly as the connoisseurs of vacuforms like them to be

#### CANT Z.501 Gabbiano - Jacques Niot

This Italian Seagull belongs to the 148th Squadriglia Recognizione Maritima. About 200 of the type were operational when Italy started the hostilities in 1940. The Italaeri model is excellent and hardly needs any modifications at all.





## ▲ CANADAIR CL-215 — Jean-Frédéric Boullier

As the photograph shows, these two flying boats sport different finishes.

That is because the colour schemes of Protection Civile Canadair are not quite the same when the aircraft is new as when it has been overhauled.

#### CONSOLIDATED Privateer — Didier Palix

Matchbox seldom come up with very fine kits but they offer very interesting models from time to time, as is the case with this *Privateer*.





#### CONVAIR F-102 - Claude Boileau

This snow-covered scene shows a Convair F-102 Delta Dagger sporting the colours of the 573rd FIS "Black Knights" based at Keflavik, Iceland

The Hasegawa model is excellent in spite of its age and only a few improvements were made: the windscreen and canopy were

vacuformed with a Mattel machine and the cockpit was completed with the help of drawings published in Replica in Scale Volume

1, No. 2, November 1972,

the doors and missile wells (containing 6 Falcon AIM-4G) were reworked according to the pictures published in Koku Fan No. 51 and Interavia (March 1961).

- the main landing gear was modified and landing lights made from fake diamonds were

added

the Pitot boom was made from an aluminium tube and copper wire and a thin stripe of black decal was wrapped around to save a troublesome paint job

Paint was then sprayed on the model with a Badger 200 or 100 XF airbrush and the decals came from Microscale sheet No. 72-108 and

Modeldecal sheet No. 11

The diorama was built on a 300 x 270 x 22mm plywood base. The snow is made of plaster whitened with gouache. The Jeep is from

Hasegawa with its steering wheel replaced by a finer one and its headlights vacuformed on a pin-head. The ground power unit was scratchbuilt, using the wheels of an Airfix Sea King. The ground team came from modified Preiser

This diorama has already been described in more detail in Volume 1, No. 5, 1977 of La Vitrine du Maquettiste (VDM is the magazine of IMPS France).

#### CURTISS C-46 Commando — Didier Palix

This Curtiss C-46 Commando — the least successful offering of the small Williams Brothers Company - is shown here in the version that was used for "flying the hump", ie. the Himalayas, hence its well worn and weathered aspect. The technique used for this effect is the following

 — dull the paint with the application of mud that can be brushed off when it is dry. - overspray the structure lines with a thin dark film of paint,

pick out the same panel lines with dark

pastel drawing pencil.

spray exhaust stains behind the engines, - sparingly apply paint chips along the leading edges and the panel joint lines,

paint mud stains behind the wheels. Weathering paints available from model shops can also be used. Whatever technique will be used, one should strive for a realistic aspect and not overdo the weathering effects - an operational aircraft hardly looks like a wreck ready for the scrapyard.

CURTISS C-46 Commando





CURTISS P-40E Kittyhawk — Bernard Macaire's collection

This Cruver Curtiss Kittyhawk was a recognition model made of hard nubber and delivered already assembled. The date of origin of the first models was shown by figures, while later models bore letters to indicate the month when they were produced. The Kittyhawk on this photograph was produced in September 1942.

#### DASSAULT Mirage F.1 — Philippe Legrand

This Mirage F.1 was made by Philippe Legrand from the Heller model, which is more accurate than the Airfix F.1. However, the nose gear and the main wheels were cannibalised from the Airfix model. The airbrakes and spoilers were drilled out and



DORNIER Do. 24 (Italaeri) Jacques Niot.

the exhaust nozzle improved. All the navigation and anti-collision lights were made from tinted transparent plastic. Philippe also improved the section of the air intakes which are rounded on the fuselage side and do not have the sharp angles as on the Heller model. Those who want to add armament are advised by Philippe to use the Matra 630 missile from the Heller F.8 Crusader and to borrow the Magnc 550 missiles as well as the pylons from the Airfix kit.

However, **Hasegawa's** F.1 is finer and easier to assemble than **Heller's**; moreover, it captures the outline of the real F.1 far better.







- DASSAULT Super mystère B2 DE HAVILLAND DH 1 1910
- CURTISS C-46 Commando DE HAVILLAND Comet Racer
- CURTISS SB2C Helldiver COUZINET Arc-en-ciel
- CURTISS XP-55 Ascender DASSAULT Falcon 20H

(M.A.F.) (Entex) (Williams Brothers) (Triang) (Lindberg)

(Heller) (Airmodel)

(M.E.E)

DASSAULT Super Mystère B2 - M.A.F. This extremely rare M.A.F.-made SM-B2 kit consists of two main parts to be assembled along a fuselage frame, thus leaving no horizontal gap (M.A.F. stands for Maguettes Aériennes Françaises, yet another company founded by Pierre Brifaut). The construction technique described above saves some puttying and sanding operations and makes for extra-quick assembly. Unfortunately, the technique requires the use of very expensive multiple-drawer moulds, so very few massproduced models are designed along these lines. Indeed, before being distributed on a commercial basis, this Super Mystère was made to order for Marcel Dassault. These models were delivered all-assembled and chromium-plated, with the plane fixed on a sheet of green felt and presented in a clear box.

#### COUZINET Arc-en-ciel - Heller

Heller's Arc-en-ciel is no match for Brifaut's on the score of quality.

Unfortunately only a few test shots of the Brifaut model exist and only a dozen or so were distributed. What if Heller recovers the Brifaut moulds and put out again a good Arc-en-ciel?

#### DASSAULT Falcon 20 — M.E.E.

M.E.E. or "La Maquette d'Etude et d'Exposition" formerly known as Etex chiefly makes deskmodels. Yet, ever since Jean-Claude

Hasquenoph convinced Jean Kerjouan to sell his models to a wider public, the company has made a substantial effort and now offers 5 models to 1/72 scale, most of them original subjects. The models are made of polystyrene, rigid polyurethane foam, metacrylate (for the transparencies) and are sold "straight from the mould" without any landing gear or stand-base,



in a polyethylene bag. The prices of M.E.E. 1/72 models are so attractive that the decal sheets, printed in small series, are actually more expensive than the unfinished models.

### DE HAVILLAND Vampire FB.5. — Claude Boileau

This model was assembled from the Frog kit long before the far superior Heller model was available. The Heller far outstripped its predecessor for its ease of assembly and fine detail. The model photographed here depicts the Vampire FB.5 flown by the Commanding Officer of No. 112 Squadron based at Fassburg, Germany, in 1931. According to Richard L. Ward — the manufacturer of those excellent Modeldecal transfers — that colour-scheme,



DORNIER 217 N-1 (Italaeri)
Jacques Niot

which is offered on sheet No. 14 (initially released in 1971) was used on the aircraft for about a month (in October 1951). Later, when No. 112 Squadron was sent back to Britain, the red shark's-mouth emblem was replaced by a smaller black one, with the teeth remaining white, but with a red outline. The newer No. 14 Modeldecal sheet now offers the black shark's-mouth, probably so as not to duplicate the red one adopted by Heller. This Vampire model had been made for a meeting of the Tate Camoullage Air Club whose proposed subject for that day was aircraft sporting shark's-mouths!

#### DEWOITINE 510 — Didier Palix

Heller's Dewoitine 510 is a highly satisfactory model for various reasons. The subject is interesting in itself, the surface detailing is fine and the proportions are correct. All this makes the kit particularly attractive, even for the most demanding modeller.



DEWOITINE 51





- DOUGLAS DC-9
- CURTISS P-40E DE HAVILLAND DH-110
- DORNIER Do. 24 DE HAVILLAND Sea Venom
- DE HAVILLAND CANADA Beaver (Airfix)
- DASSAULT Mystère IV
- DE HAVILLAND Heron 8 DORNIER DO 335
- 10 DASSAULT Mirage IVA

(Aurora) (Polistil) (Frog) (Italaeri) (Frog)

(New-Maguettes) (Airfix)

(Lindberg) (Heller)

#### DOUGLAS DC-9 - Aurora

Aurora's DC-9 must surely rank among one of the much sought-after kits of that company. in spite of the crude moulding. Many modellers who have become used to the excellent Italian and Japanese models. wrongly blame kits that include few parts and details. In fact, a good kit is above all one whose dimensions are proportional in every point to the real plane. This basic requirement fulfilled, the model can be made of any rigid material and will serve as a working-base for the modeller who may be able to correct the possible errors, improve the trailing edges, mould new transparencies, scratchbuild landing gears,

scribe in panels and, more generally, add surface details . . .

Connoisseurs do appreciate the quality of modern kits obtained from electrically-milled moulds, but they also show interest in such models as the DC-9 they hope to find again one day. Airliner buffs have always been highly enthusiastic and attached to the DC-9. and often buy several models for possible conversion, as so many different versions and liveries of that aircraft exist.

#### DASSAULT Mystère IV - New-Maquettes

The first modelling materials were wood and metal. Then came cardboard, hard rubber, bakelite and finally polystyrene. The latter material was originally cheap and was easy to manufacture. It was therefore widely adopted and has made it possible for models to appear in every home. Nowadays however, the rising costs of tooling, the oil crisis and the lack of originality shown by manufacturers throughout the world, have raised questions about the future of polystyrene.

Those are the main reasons why Aficionados "blow" their own kits from ABS plastic card or use polyester resins, rigid polyurethane foam or epoxy-coated glass fibres. New methods for cutting costs and speeding up production are now being tested. Tomorrow's models will probably look the same as present ones but they will not be made from the same materials and will certainly cause no end of surprise to

French forerunners such as New-Maquettes offered the very first decals with their metal and wooden parts, some of which had been made with a lathe. Oddly enough, the canopy was represented by a mere metal wire, when older French models already offered rhodoïd canopies. All this sounds terribly obsolete but, in those days, when everything was so crude, these kits were quite popular.

#### DOUGLAS F3D Skyknight — Bernard Macaire's collection

The recognition models (or identification models) are officially provided by governments to military schools in charge of courses on aircraft identification. As an example, the first recognition models of the US Navy were produced by the workshops of the Bureau of Aeronautics, Special Devices Division. These models are wellsuited to their function as they are correct in shape but lack details. These details are usually unknown on enemy aircraft, and anyway are useless for their training purpose. The designers of recognition models often work from pictures of aircraft in flight, and sometimes refer to the head of pilots for scaling the dimensions of the enemy planes. When manufactured, recognition models are identified by a serial number and sometimes an index containing updated information obtained on the type of aircraft. Any army of importance has its recognition models, but the largest range is deemed to be manufactured by the specialised concerns of the K.G.B. The model shown on the right was made by Setco

#### ETRICH Taube - François Portier

Famous Professor Etrich's dove-like Taube is one of the first aircraft used for military purposes.

An Italian Taube dropped a few light bombs on a Turkish camp in 1911, causing little or

DOUGLAS F3D Skyknight



ETRICH Taube (Airframe) François Portier

no damage but raising very strong protests from the Turkish government. It has to be said that the Taube was the most common German and Austrian aircraft before

In August 1914, a Taube dropped a few bombs on Paris and another aircraft of the same type helped the Germans to win a resounding victory against the Russians at

When it became obsolete as a fighting machine, the Taube was used as a trainer until about 1916.

Indeed several manufacturers produced different types of that plane (e.g. Rumpler, Jeannin, Gotha and others), but Airframe chose to represent the original Etrich Taube. François Portier built this vacuformed kit and added a scratch-built engine and undercarriage assembly, as well as all the kingposts and numerous rigging wires. Pins and other metal parts were used to strengthen the structure, and Krazy Glue proved necessary to join those different materials together. The model was finished to represent a Taube of the Imperial German Military Aviation in 1914.







- 1\* DOUGLAS A2D-1 Skyshark
- 2 FIAT AERITALIA G.91Y 3 FAIRCHILD C-119G Flying Boxcar
- 4\* FAIREY FD.2 Delta
- 5 DE HAVILLAND DH 89
- 6\* DOUGLAS A-IH Skyraider
- 7 FIAT CR32 8\* FIAT G91R1
- 9 DOUGLAS C-47 Skytrain

(Rareplane) (Matchbox) (Aurora) (Novo) (Heller) (Fujimi) (Supermodel) (Airmec) (Italaeri)

\_\_\_\_\_

#### DOUGLAS XA2D-1 Skyshark — Rareplanes

Most frequent criticisms against vacuforms concern the delicate and tedious cutting of components from the moulded sheets and often their difficult assembly as well as the lack of accuracy of small parts such as landing gears. This latter drawback has been overcome by a few manufacturers by adding a tree of injection-moulded parts, as it can be seen from Rareplane's Skyshark.

#### FAIREY FD.2 Delta - Frog

The Fairey Delta 2 was the first jet with a drooping nose. It is best known for the part it played in the development of Concorde and for the fact that it broke the world absolute speed record in March 1986 at 1132 mph thus exceeding the former record by 38%. No other aircraft since has been able to

improve the record of its predecessor by such an extent.

This Fairey Delta, made in USSR by Novo from a former Frog mould, is quite a bargain and can introduce a modeller to the techniques of metallic finishes such as:

 the application of silver paint in aerosol spray-can similar to Testor (silver paint brushing should be avoided, except in the case of very small parts),

- the spraying of an extra fine metal finish

(e.g. Liqu'a Plate),

— the use of metal foil panels stuck on with Microscale's "Micro Metal Foil Adhesive" (as a rule, self-adhesive foils may unstick themselves and so, are not recommended),—the application of a metallised paste (e.g.

Rub'n Buff),

 the polishing of light painted bases with an ABT metal powder called "Argental",

or finally, the application of silver





- DE HAVILLAND DH 110
- 2 DOUGLAS F4D-1 Skyray
- 3\* DOUGLAS A-4E Skyhawk 4 DOUGLAS XB-42 Mixmaster
- 5 DEWOITINE D 520
- 6 DOUGLAS A-26 Invader
- 7 DORNIER Do 217 KI 8 DORNIER Do 335 A

(Frog) (Hawk) (Esci) (Boleslav) (Heller)

(Airfix)

(Italaeri) (Revell)

coloured or metallised panels. Each one of these techniques has its advantages and disadvantages but the final choice rests on the way a modeller sees the various shades of metal on the actual aircraft, which are very difficult to guess from the study of mere photographs.

#### DOUGLAS A-1H Skyraider - Fujimi

This is a very attractive box art but the kit inside is not to 1/72 scale although it is mentioned by the manufacturer.

#### FIAT G.91R - Coma-Aermec

In spite of its old moulding, this Coma-Aermec Fiat G.91 is the only model which makes the reproduction of the G.91R as flown by the "Frecce Tricolori" aerobatic team possible.

#### DOUGLAS A-4E Skyhawk - Esci

This A-4 from Esci is surely among the best 1/72 scale model available of this aircraft.





- ENGLISH ELECTRIC P. IA

- FAIREY Barracuda II FAIREY Gannet AS-4

(Gunze Sangyo) (Triang)

(Monogram) (Rudel) (Airfix)

(Frog) (UPC) (Renwal)

(Italaeri) (Airfix)





#### FOKKER D. VIII - Didier Palix

Vagn Espensen, a London-based photographer, got jaded with his job. He left the capital and settled at Wiveliscombe, a pleasant village near Taunton, Somerset, along with his wife Pam and his daughter Samantha. He then started producing Veeday Models, short-run injection-moulded aircraft kits. Production was limited to 500 or 1000 of each type.

This Fokker D. VIII produced in 1979 was Vagn's third kit, and remains a worthwhile

#### FOKKER Dr.I - Gunze Sangvo

Japan, the country from which the best an obsolete technique hardly seems justified and the stamped duraluminium parts of

Gunze Sangvo models cannot match plastic for the faithful reproduction of the third metal is its brightness, so Gunze's birds, rather like kitsch trinkets parodying flying





- 1º FISHER P-75A Eagle
- FOCKE WULF To 152H
- 5 FOCKE WULF 190A8 / F3
- 8 FOCKE-WULF FW.200
- FAIREY Firefly Mk I
- (Revell) (Frog) (Airfix)

(Rareplanes) (Eidai)

(Revell) (Trucker's Mate)

(Heller) (Airfix) (Hasegawa)

#### FISHER P-75 Eagle - Rareplanes

Once upon a time there was a young English boy called Gordon Stevens. He liked to cut out small aeroplanes from cardboard sheets when he was at school and he used to sell them for sixpence during the breaks. When he was 15 - during the war - he cut out aeroplanes, but this time from sheets of balsa. He traded them for preserves, chocolate bars and cigarettes with American Officers from the Bomber Command based

at Wycombe. As he tells us in an interview published in Scale Aircraft Modelling — December 1978 issue - he found out in 1969, as he was looking at a chocolate box and its divider tray, that he could produce kits from vacuformed sheets of plastic. He gave up his job in advertising and devoted himself to his new business.

Now Gordon Stevens has been at the head of Rareplanes for 15 years and also of Rarejets, Rarebits, Raretanks and Warbirds. He does everything on his own, aided only by his immediate family for administrative tasks. He works about 15 hours a day. Like almost every model of the Rareplanes line, this Fisher P-75A Eagle sets new would be at pain to emulate. Thanks to his proficiency, his dynamism and Stevens will surely be remembered as the greatest vacu-artist of all time.





- GRANVILLE Gee Bee
- 2 GRUMMAN E-2A Hawkey 3\* GOTHA Go 229V3 Horten
- 4 GRUMMAN HU-16B
- 5 GRUMMAN F9F-8 Cougar 6\* GENERAL DYNAMICS F-111
- 7 GRUMMAN OV-IB Mohawk
- 8 GLOSTER FAW.9 Javelin

(Airframe) (Fujimi) (Boleslav) (Monogram) (Hasegawa) (Revell) (Frog)

#### GOTHA Co.229V3 Horten — Boleslav

A. Matejka from Mlada Boleslav produces exotic vacuforms in exciting colours such as red, blue or green. This flying wing is perhaps the best model of the Gotha 229 money can buy — though the expression "the best" is an exaggeration in a way, for there are no very precise references concerning this aircraft, so far as we know.

#### GENERAL DYNAMICS F-111 - Revell

Revell is currently the only manufacturer to offer the short-nosed, long-span F-111B version of the Aardvark. It is possible to build the A version by combining parts from the Revell and Airfix kits, following the advice given by Jim Rotramel in Bert Kinsey's F-111 in detail and scale. Revell is unquestionably the biggest model

manufacturer in the world, with five-hundred million kits sold over the years, a collection of 1000 moulds valued at over \$50 million and an annual turnover estimated to be double that of Monogram or Airfix.

The founder of the company, Lewis G. Glaser had started off in 1951 with a series of car models, the first of which were the 1913 Maxwell and the Ford T. The success of the series encouraged Revell to develop new lines — aeroplanes, ships, missiles and spacecraft, military vehicles and guns, model soldiers, animals, cars and aero engines. They even tried tapestry craft (a technique that could dispense with needles) for ladies

Lewis Glaser died in 1971 and his wife Royle G. Lasky took over the management of the group. She completely re-organised the firm. Revell offered an extensive range of models, but unfortunately, most of them were in differing scales adapted, of all things, to the standard size of the boxes.

Royle G. Lasky then evinced the ideal of reissuing old moulds with attractive new features, for example, electric motors or even electronic devices to produce light or sound effects. Some aeropiane models were thus modified to represent machines that starred in some TV serials such as Baa Baa Black Sheep. These would-be "new kits" proved quite successful, unlike such "gadgets" as the Whip and Fly series. The latter kits were supplied with putty ballast, a piece of string and a handle, for the owner of the models to fly them aerobatically around his head.

If it had not been for that basic error of adapting the scale of the models to the size of the boxes, Revell would have probably been unassailable. The firm really had valuable assets, among which were an excellent and appropriate choice of subjects, good quality and good value for money. Moreover, the distribution network was outstanding.

outstanding.

Nowadays, Revell boasts no less than six factories and five branches abroad, namely in West Germany, Great Britain, Canada, Australia, Hong-Kong, the United States, Japan, Mexico, Brasil, New Zealand and Spain. Revell moulds have been produced in Venice and California since 1971 and they are conveyed to the various factories in accordance with their industrial capacity and the commercial strategy of the group. An interesting anecdote will round off this account. Although Revell does remain one of the "Big Box" specialists with its 1/32 scale series and tis 1/48 B-1 Bomber, the firm has

also printed its tradename on the smallest aircraft models in the world. The boxes are about an inch long and contain two plastic parts to be assembled by the **Ken** and **Barbie** dolls!

#### GENERAL DYNAMICS F-16 - Gérard Cabot

General Dynamics had been unfortunate in its early attempts at combining various stateof-the-art features on a single aircraft, for the outcome was often a complex, costly and unreliable aeroplane that was already obsolescent even before it was tuned up. G.D. learned from past experience and introduced advanced technology in their F-16, but avoided excessive sophistication. Their choice turned out to be a winner. The YF-16 which had been designed as a flying testbed has become an outstanding combat aircraft whose performance outstrips all those of its competitors or potential adversaries. The F-16 was dubbed "Fighting Falcon" following its impact on the European market and has been continuously updated ever since. Various versions have already appeared of this highly successful fighter whose career is unlikely to end until the early 21st century.

This F-16 model is marketed by **Hasegawa**. It is among the best on the market along with the **Italaeri**, **Esci** and **Fujimi** offerings.







- 1 FOUGA CM 170 Magister 2 GRUMMAN F6F-5 Helicat 3 GRUMMAN F11F-1 Tiger 4 GRUMMAN E-2C Hawkeye
- 5 GRUMMAN E-2C Hawkeye
  5 GRUMMAN G-21 Coose
  6\* GLOSTER G-40 Whittle
  7\* GRUMMAN F8F-18 Bearcat
- 7\* GRUMMAN F8F-1B Bearcat 8 GRUMMAN F-14A Tomcat 9 GRUMMAN TBF Avenger

(Heller) (Lindberg) (Hasegawa) (Fujimi)

(Arne Andersson) (Frog)

(Frog) (Frog) (Hasegawa)

GRUMMAN TBF Avenger (Airfix)
GENERAL DYNAMICS F-16A/B (Italaeri)

GLOSTER G.40 (E.28/39) — Frog

HEINKEL He 178 August 24th, 1939 Germany GLOSTER G.40 Whittle E.28/39

BELL XP-59 Airacomet

May 15th, 1941 **UK** 

DELIE M. OF MINICONNE

October 1st, 1942 USA

NAKAJIMA J8N1 Kikka

August 7th, 1945 Japan SUD-OUEST S.O.6000 Triton

SAAB-21R I.Ae. 27 Pulgúi November 11th, 1946 France March 10th, 1947 Sweden August 9th, 1947 Argentina

This is, to our knowledge, the chronological registration of the first flights of jet-propelled aircraft.

Designed by George Carter's team and fitted with a Whittle W.1 engine, the Gloster E.28/39 "Pioneer" was the first British jet to

take off. This was done almost two years after the He 178 flight

Two aircraft were built of which only one survived: the first one, serial number

WWW.J.G. (the "G" suffix to the serial deno.

W4041/G (the "G" suffix to the serial denoting that the prototype had to be guarded). This aurcraft is still in perfect condition today and you can admire it, hanging from the roof of the London Science Museum, located in the heart of the City.

The second one, serial number W4046/G, crashed on July 30th, 1943 when its ailerons jammed.

Let us remark that the Caproni-Campini NI which flew for the first time on August 27th, 1940 is not mentioned here. In fact, its engine cannot be considered as a turbojet.



GOTHA Go 244 Bl (Italaeri)

▼ GRUMMAN F9F-2 Panther (Hasegawa)



GRUMMAN F8F-1B Bearcat - Frog

Frog's Bearcat is less crisp than Monogram's, but it is much sought-after in France for the decals of the GC1/21 "Artois" a unit that fought in Indo-China in 1952.





- GRUMMAN F7F-3 Tigercat
- 2 KYUSHU J7W1 Shinden 3\* HEINKEL He-178
- 4 JUNKERS Ju 87B/R Stuka
- 4 JUNKERS Ju 87B/R Sti 5\* IKARUS Ik 2
- 6 KAWANISHI N1K2-J George
  - HEINKEL He. 112B-0/1 HENSCHEL Hs. 126A-1/B-1
- 9 HANDLEY PAGE Hampden 10 HEINKEL He 177A-5 Greif

(Monogram) (Tamiya) (Wings 72) (Airfix) (Guano) (Hasegawa)

(Hasegawa (Heller) (Italaeri) (Airfix)

(Airfix) (Airfix)

#### HEINKEL He 178 - Wings 72

Wings 72 produces vacuforms with very good surface detailing. The models which have been released by this company are always off the beaten track, as Donald H. Bratt, the founder of Wings, is one of the most prominent model collectors and experts round the world. Don is also the Vice-President of Stevens Inc. (a film production and advertising agency), and all this enables him to reach markets commonly considered as unapproachable. The idea is to sell topquality vacuforms depicting models specially designed to capture high-demanding markets. For instance, in order to consolidate quickly his position in Japan, Wings has had the masters of Japanese planes produced by Czechoslovakians. The Czech modellers' teams are already used to resin handmoulding techniques and can produce

models in a short time at attractive prices. Instead of using the regular commercial outlets of wholesalers or retailers, Wings markets its vacuforms mainly through nonprofit making organisations. Of course, club members do appreciate the possibility of ordering models which are otherwise difficult to obtain through other channels, but only on the condition that these models can be bought at reasonable prices. On the other hand, people who are not affiliated to any such societies may be sorry not to find Wings products from their usual dealer. And last, let us remember that the Heinkel 178 was the world's first aircraft which took off powered solely by a turbojet.

#### IKARUS IK-2 - Guano

When Yugoslavia entered the war in 1941, it could only muster a few warplanes among

which there were eight locally built IK-2s. In spite of this, the Ikarus fighters put up a brave fight. Wesley F. Moore was so impressed by this episode of the war that he decided to make the IK-2 better known by producing a replica in 1/72 scale. He gathered Greg Reynolds, Terry Elmore, Matt Hargreaves, Bill Hawkins, et al, all from IPMS-Seattle (Washington, USA) around the scheme and together they built the first IK-2 in 1972. These models were made from resin

and could only be produced at the rate of one a day, because the stuff took such a long time to harden. Wesley decided to resort to injection techniques in 1976 and to this end, bought a Ouick Shooter sold by The Haygeman Machine Company for \$250. The Ouick Shooter consisted of a 9 inch-long cylinder surrounded by a resistor whose temperature could be set by a rheostat. The end of the cylinder had a drilled 4 mm injection hole. The capacity of the machine was limited to 20 g of polystyrene. Wesley had his Quick Shooter fitted to the bench of his drillingmachine and used the lever of the mounting to drive the piston by hand. The mould was held into place by a vice and the injection runner was simply aligned with the end of the cylinder. Contrary to ordinary moulds which are bored out from special steel alloys, Wesley's moulds were cast in Furane 8067 around a copper alloy master (Furane 8067 is an epoxy resin compounded with aluminium powder and is able to withstand heavy pressures and high temperatures) The first trials resulted in small, ill-smelling molten dungs, hence the name given by Wesley to his budding company - Guano Aeroplane and Zeppelin Works. Production was then increased to a rate of one model an hour, but snags still had to be ironed out, e.g. the cooling of the mould, which had to be improved if production was to be stepped up, and the mechanical resistance of the mounting-bench and the vice. Wesley also found it extremely difficult to obtain polystyrene pellets in small quantities and sometimes had to break up small plastic spoons of different colours in order to be able to feed his machine. One should not therefore be surprised to find strangely iridescent parts as one opens the Ikarus kit. The first Projekts Model and 299 Models kits were also built thanks to Wesley's machine.

Since that time, and thanks to Ron Downey's

tools and his new machine can take up to 85

help, Wesley has extensively modified his

g of plastic. He will have several other

machines and, so as to follow up his new

productions, he has also obtained a decal

printing press for an investment of \$3000. Having started from his first idea - the Ikarus project - Wesley has been able to establish one of the first home-built injection workshops producing 1/72 scale models. His disciples and himself have brilliantly succeeded in transforming what was originally a hobby into a small business. whose efforts are widely appreciated.



JUNKERS Ju. 86D-1 (Italaeri)

HAWKER Tempest II - Bernard Macaire



HAWKER Tempest II

The Tempest Mk II was powered by an aircooled 18-cylinder radial engine - a Centaurus V or VI - while the only version of the Tempest to be flown before the end of the hostilities, the Mk V, was equipped with a liquid-cooled Napier Sabre II which was a 24 cylinder H-type engine. The Mk II version had been designed for use against the Japanese but it was phased-in in November 1945, just too late. This recognition model was produced by

Cruver





- 1 Mc DONNELL AV-8B Harrier II (Italaeri)
- 2 FOCKE-WULF FW.189 A Uhu (Aoshima) collection D. Palix
- 3 HAWKER-SIDDELEY Harrier T.4 (Heller Bobcat)
- 4 GRUMMAN F6F-5 Hellcat (Airflash) 5 HAWKER-SIDDELEY AV 8A (Fujimi)
- 5 HAWKER-SIDDELEY AV.8A (Fujimi) 6 FAIRCHILD A-10A (Hasegawa)
  - GLOSTER Gauntlet (Pegasus)
- 8\* HANDLEY PAGE Victor K2 (Matchbox)

#### HANDLEY-PAGE Victor K.2 — Matchbox

The Victor was originally designed as a part of Britain's deterrent force and was to become a flying tanker in its K2 version. The crescent wing of the aircraft has a most unusual aspect which the box art fails to show as the Victor is not portrayed at its best angle. The moulded parts enables one to produce the B2 version although it has to be deplored that no thought was given to the Blue Steel missile and its cradle. In spite of these reservations, it has to be said that Matchbox gave a lot of satisfaction to modellers by offering this long-overdue model at the right time.

#### McDONNELL AV-8B Harrier - Italaeri

Most aircraft designers evinced interest in STOL (Short Take Off and Landing) and VTOL (Vertical Take Off and Landing) technology, particularly in the 50s and 60s (Convair engineer and test-pilot C. E. Myers' article in the No. 1, 1958, issue of *Interavia*, summarises all the research work of the period). Yet in spite of all the research effort, only the design developed in the Hawker P. 112T Kestrel project has survived. Thus its Harrier derivative is the only operational VTOL aircraft at present. It is used in Great Britain as well as in the United States, where the US Marine Corps has adopted the AV-SB version licensed-built by McDonnell Douglas





- HEINKEL He-100 D
- KAMAN YSH-2E Lamps
- 5° HAWKER-SIDDELEY Gnat T-1 6 KAWANISHI E15K2 Norm (Siun) (Aoshima)
- HAWKER Typhoon 1B ILYUSHIN IL 28 Beagle
- 10° IUNKERS Ju 88A-4 HAWKER Hurricane IID KAWANISHI H8K2 Emily
- (Air Lines) (Lindberg) (Warbirds) (Fuiimi) (Matchbox) (Frog)
- (Airfix) (Airfix) (Aoshima) (Frog)

# HAWKER-SIDDELEY Gnat T-1 - Matchbox

What happens when two kits of the same type of an aeroplane are on sale? How does the buyer make his choice? In fact, there is not a single category of purchaser but, at least two: those who are more attracted by the price and the box-art, and those who are more interested in the quality of the mouldings and what the box actually contains. Thanks to their policy of selling at lowest prices well-decorated boxes containing brightly-coloured kits, Matchbox captures the favour of the young modeller who is for instance more sensitive to the shades of his Hawker-Siddeley Gnat T-1 than its crude moulding Conversely, by offering a better quality

Messerschmitt 163B Komet than their rival Airfix and adding a tractor and a cradle into the box, Heller has won the approval of all

confirmed modellers, in spite of the higher price.

Congratulations for Matchbox and Heller's product managers who were both right. On the other hand, Airfix have proved unable to foresee the reactions of the market in the face of competition for these two particular planes. At last the design of a hobby kit depends on the targeted market; as the motivations of each category of purchaser are quite different, any compromise will inevitably lead to poor sales.

Who produced this model whose box top bears no trademark or other indication?





- 1 HANSA 320 Hansajet
- HANDLEY PAGE Dart Herald
- HEINKEL He 162A Salamander 4\* HILLER X-18
- 5 GRUMMAN S2F-1 Tracker
- 6 HAWKER-SIDDELEY HS 125
- 7 HANDLEY-PAGE letstream
- 8 HAWKER Hunter F6
- 9 GRUMMAN F6F-3 Hellcat
- 10 HEINKEL He 219A Uhu
- (Airmodel)
- (Triang) (Revell) (Comet)
- (Hasegawa) (Airfix)
- (Airfix) (Central)
- (Matchbox) (Lindberg)

# HILLER X-18 - Comet

Helicopters are unrivalled when it comes to vertical take-off and landing but their performances are strictly limited: reduced speed, high fuel consumption along with a low ceiling and payload. Conventional aircraft are of a simpler construction and offer much better performances but they lack manoeuvrability at low speed. In the fifties it was thought that a combination of the aeroplane and the helicopter basic concepts would allow better in-flight characteristics and performances. To achieve this, two types of research and experimental aircraft were built : compoundplanes and convertiplanes. Compoundplanes use rotary wings for take off and landing and one or several engines for propulsion in horizontal flight. A typical example is that of the Fairey Rotodyne, the Airfix model previously shown in this book.

Comet's Hiller X-18, displayed above, is a convertiplane: the engines supply the power both for lift and propulsion as the wings can be tilted. In theory, convertiplanes are far more efficient and promising than compoundplanes, but advanced technology and higher piloting skills are required, particularly for the transitional phases of

The X-18 was built as a test-bed. According to Jay Miller, the author of the very comprehensive book about the X-series of American aircraft prototypes, The X-Planes, it was made up of parts cannibalised from other aircraft in order to avoid undue expenses. The engines and propellers were those of the Lockheed XFV-1 and the Convair XFY-1, the tail assembly and the nose came from a Fairchild C-123, the fuselage was that of the Chase YC-122 and



many other parts came from existing types. among which was the Convair R3Y-2 Tradewind flying boat. The Hiller "patchwork aircraft" took off for the first time on November 24th, 1959 as a conventional aircraft and transitions between horizontal and vertical flight were tested until 1961. The programme was terminated before the entire series of VTOL flights could be tested. It is more than 20 years since Comet was bold enough to offer this little-known aircraft. The unique kit is finely moulded and is eagerly sought-after nowadays. When Comet was written off, their moulds were bought up by Aurora who also went bankrupt in 1977. Former Comet productions then re-appeared under the Monogram and Addar tradenames, but the X-18 moulds disappeared unaccountably.

# GRUMMAN F11F-1 Tiger — Ousmane Diagne

This Hasegawa model was eagerly awaited by US Navy jet enthusiasts. The Tiger suffered from teething troubles, its armament proving particularly troublesome. During a light test, the engine ingested a shell case fired by one of the four cannons which made up the armament of the aircraft. The pilot. Tom Attridge, crash-landed the aircraft and

JUNKERS Ju. 52/3m (Italaeri) Jacques Niot

managed to make his getaway before it caught fire. A splendid F11F-1 Tiger bearing the colours of the Blue Angels aerobatic team is exhibited in the Pima Air Museum, Arizona. The model shown here was awarded the IPMS 1st prize in the first French national championships, in 1982. The decals originate from Microscale sheet No. 255.



GRUMMAN FIIF-I Tiger





- 1\* HAWKER Hart
- 2 JUNKERS Ju.52 (Airfix) 3 GENERAL AIRCRAFT Hotspur II (Frog)
- 4 HAWKER Hunter
- 5 HAWKER Hurricane Mk IIC 6\* JUNKERS Ju.88
- 7 HEINKEL He 111H-6 (8\* HUGHES OH-6A Cavuse
- 9 JUNKERS Ju 86-D1 (Italaeri)

(Skybirds) (Airfix) (Frog) (Triang) (Keil Kraft)

(Keil Kraft) (Air Lines) (Italaeri) (UDC)

# HAWKER Hart - Skybirds

Among the men who played an important part in the history of modelling, James Hay Stevens deserves our particular attention as the creator of Skybirds models.

Skybirds are universally acknowledged as the first genuine models in the world. That is so because no one knows any older models sold in kit form and designed to a constant scale. At least 120 different 1/72 scale kits were available and the Hawker Hart shown here is the 20th of the line. It dates back to August 23rd, 1935. Inside the box wings and a fuselage made of finely carved wood can be found, along with vulcanised rubber tail and fin assembly, small parts made of moulded or stamped metal, a piece of sandpaper and a small bag containing brass wires and wheels moulded in lead. Skybirds

were sold in paper envelopes during the war. The first model of theirs was a Cierva C-24 Autogyro and the last a Mig 3 produced at the end of the war. James Hay Stevens was not only the also founded the "Skybirds League" to associate enthusiasts. Four were enough to get assistance from the London-based Skybirds League Headquarters to create a Skybirds club. Club members would then receive badges, pamphlets giving advice and tips for better modelling and magazines with articles dealing with aviation subjects. Obviously Skybirds products were advertised as well as hangars and dioramas accessories, Durofix cement, paint or filler. All these activities have contributed to the creation of numerous clubs and enabled modellers to establish the International



Plastic Modellers Society in 1963. But contrary to the Skybirds League, the IPMS is ruled by its members, for its members, and owes nothing whatsoever to any manufacturer. This independence has no doubt encouraged its expansion and its perenniality.

# JUNKERS Ju. 88A-4 — Air Lines

As was the case with the "unknown" kit - in fact from AMT - which has already been mentioned, this Junkers Ju.88A-4 from Air Lines originates from a modified Frog mould. Manufacturers often market the same product - with or without modifications under various tradenames and can confuse even experts.

The Ju.88 model had been designed as a toy with moving parts and a retractable undercarriage. That aircraft was quite common during World War II when it was used as a light bomber, day and night fighter and reconnaissance aircraft. It was even used as a flying bomb at the end of the war. This version was known as Mistel and consisted of a combination of a Ju. 88A-4 and a Messerschmitt Bf. 109F. The pilot of the Bf. 109F, whose aircraft was fixed to the back of the Ju.88, controlled the compound machine which was thus propelled by three

engines and could carry up to four tons of

explosives.

JUNKERS Ju. 188E-1 Jacques Niot

#### HUGHES 500 Cavuse - UDC

The Hughes H-500D Cavuse is a well-known type of helicopter that was built in many different versions and is to be found practically everywhere. However, anyone wishing to model this rotorcraft to 1/72 scale will have to resort to several kits of different origins as none of the kits on offer is quite accurate.

UDC, a Hong-Kong based company that specialises in metal toys certainly captured the broad outlines of the airframe successfully but paid no proper attention at all to the rotor. On the contrary, Games from Italy faithfully reproduced the rotor blades and the tail but their fuselage is inaccurate. Their H-500D is a snap-together kit wrongly advertised as a 1/144 scale model. So long as no serious manufacturer offers a proper Cavuse, modellers will have to content themselves with combining vacuformed parts from Italy and China Those who are really in a hurry to include that model in their collection and do not care too much for absolute faithfulness to 1/72 scale will be able to buy Pilen's Cayuse in Spain. The model is sold already assembled. It is rather crude but costs very little





- HANDLEY PAGE Halifax
- KAWASAKI KI 48 Lilv 3\* LOCKHEED F-104 Starfighter
- LETOV S 328 5\* HANSA-BRANDENBURG D.I.
- 6 MARTIN A-30 Baltimore
  - 7\* HAWKER-SIDDELEY Nimrod 8 LOCKHEED II-2A /B/C

(Matchbox) (Hasegawa) (Compass Models) (Kovozavody) (Edison)

(Frog) (Formaplane)

(Rareplanes)

#### LOCKHEED F-104 Starfighter — Compass Models

Most desk models are sold ready assembled and painted. The opposite extreme can be found in the case of the Compass Models Lockheed F-104 Starfighter where all the parts have to be carved, for the box contains a piece of wood, a few sheets of balsa, a vacuformed canopy and a plan. The British manufacturer obviously did not burden himself with many difficulties.

# HANSA-BRANDENBURG D.I Edison

Manufacturers sometimes try to boost their sales with small gifts and sales incentives. For example, the Spanish-based Commando Jemsa Company offers a chewing-gum with its F-7U1 Cutlass (a model derived from the original Aurora mould). ATO offers an 48

ashtrav as a stand for the model. Meanwhile Edison tries to win customers with two fine stamps, one in colour and the other in black and white. The idea is for modellers to keep the coloured stamp and return the other one to Edison to become members of the Edison Air Club. Club members not only receive a colour brochure on the models they bought but are also allowed to take part in raffles every four months and win many prizes. Edison's plastic and die-cast models are solo assembled, painted and displayed in a transparent box. Decals are replaced by stickers. The Hansa-Brandenburg D.I. designed by Heinkel, was also produced by Phonix in Austria. This aircraft suffered from very weak lateral stability but in spite of this drawback, Austro-Hungarian Air Ace Julius Arigi scored 5 victories when he flew it over the northern Italian front, all during April and



# HAWKER-SIDDELEY Nimrod — Formaplane

The Nimrod vacuforms were not among the best-sellers, but since the Falklands conflict, they have sold like hot cakes.

# LEDUC 022 — Didier Palix

The Fabulon Leduc (release-1) is a resin model of high quality; nevertheless it requires significant work specially for the cockpit and for the internal part of the ramjet hozzle. The plane is very heavy, and a cavity should be carved in the nose area in order to locate some ballast. The resin can be filed easily, and sealing of joints is obtained with epoxy filling.

LEDUC 022





- 1 LTV A-7A Corsair II
- 2\* LEDUC 022
- LAI Kfir-C2 HENSCHEL Hs 129B-3/R2
- LOCKHEED L-749 Constellation (Heller)
- 6 KAWASAKI Ki 61 Tony (Hien) 7 HAWKER-SIDDELEY Sea Harrier(Matchbox)
- 8 MARTIN 404 Mainliner

(Hasegawa) (Fabulon) (Hasegawa)

(Lindberg) (Revell)

(Airtec)

#### LEDUC 022 - Fabulon

Resin models mainly evoke individual ventures, but they also challenge the lack of imagination of traditional manufacturers. This Fabulon Leduc 022 is the first model released as a file, which contains 29 accurately carved resin parts. Also included in the file (release-2) are a monography of 1/72 plans, a cutaway view of the aircraft, a stereophoto in colour of the cockpit and detail B & W and about 20 detail colour pictures as well as the copies of the original drawings of the Leduc at 1/5 scale. The design of this model required hundreds of working hours, A few "pirated" copies of Fabulon Leduc have been spotted in Czechoslovakia, in the USA and in France The copies can be recognised from the genuine ones by their significantly poorer quality and accuracy and they have no documentation nor packaging.

The Leduc 022 appeared too early in a world which was not prepared to welcome it. It was designed at a time when prop-driven fighters were still in activity, but this interstellar-shaped prototype of an interceptor embodied a lot of advanced technical solutions: its wings were milled in a block of metal (first in the world); the air intake was encircled by boundary layer bleed holes; it was the first time titanium was used on an aircraft in France. The pilot was lying as on a lounge-chair in an all transparent escapable cockpit module; he could see ahead through a periscopic prism. The 022 took off with an Atar 101D-3 turbojet, then accelerated while climbing and cruising powered by the ramjet, designed - like the frame — by René Leduc.

Contrary to the turbojet, the ramjet does not include any moving parts. The air sucked in by the air-intake of the ramjet is compressed



only under the effect of the aircraft's speed; then it is brought to high temperature as the fuel burns in the combustion chamber; then it expands producing the necessary thrust. The faster the aircraft, the higher the pressure rate is and the stronger the ramjet thrust. The only limit for this type of aircraft seemed to be its fuel cells capacity and the heat barrier. But the fate of the Leduc 022 was to be different; it died from bureaucratic incompetence and shortsightedness. The

Fabulon Leduc 022 resin models are produced in two short series. The second Fabulon releases include a cockpit moulded out of clear polyester resin - the aircraft has more parts and is made-up of a hollowed vacuum-moulded body in resin.

LOCKHEED Constellation — Jean-Frédéric Boullier

This Constellation was flown by Conifair Aviation Inc. of Canada, specialists in cropspraying. Two of the type were still being used in 1984 along with three Douglas DC-6 and four Douglas DC-4. This model has been built from the Heller

buy Stephen Piercy's book, Sky Truck, which contains magnificent colour photographs, five of which depict "Conifair Connies



LOCKHEED Constellation — Jean-Frédéric Boullier

The Constellation shows that not all Heller products are of equal standards. To be fair, this model had been expected for such a long time that airliner buffs rushed to scrutinise every little bit. Their criticism can be summed up as follows:

— the model is a blend of the L.049 and L.749 versions, as is Francis Bergese's box art which represents L.049 F-BAZB and not L.749 F-BAZT.

— the number of portholes is not suitable for the L.749 and their diameter is about 25% too large, \*

 the engine nacelles should be shaped again with plastic card,

— finally, the decals for the fuselage stripes are not correct.

The shade of light blue is too pale and the stripe in the middle that runs across the portholes should be white instead of blue. All that goes to show that photographs of the original aircraft are indispensable. That is true of every model but even more so in the case of Heller's Constellation. Among the

reference material that should be obtained by all "Connie" lovers are:

— The Lockheed Constellation by Terry

Morgan
— Air Enthusiast Volume 14

— Lockheed C-121 Constellation by Steve Ginter

— L'Encyclopédie Illustrée de l'Aviation No. 113

\*For the purists, we checked the porthole's diameter on the LT49 displayed in the Musée de l'Air at Le Bourget (this LT49 few as the Air France F:BAZR, then as the F:ZVMV of the French Flight Test Center). As a matter of fact, we found 365 mm corresponding to 5.1 mm, whereas 6.3 mm were measured on the Heller model.

LOCKHEED C-60 Lodestar — Bernard Macaire's collection

Recognition models were sometimes decorated with decals, but they never bore any inscriptions.

The "Grandpappy" lettering on the nose of this CRUVER LOCKHEED Lodestar is therefore apocryphal.



This aggressive sting belongs to the bee of US Navy VA-113 Squadron. The A-7E version of this Corsair II, based on the aircraft carrier USS Ranger has been assembled from the Hasegawa model, with Microscale decals from sheet No. 82.

# LTV Corsair II - Gérard Cabot

This Lockheed Hudson was made in England by E.B.B. as a recognition model for spotters. Wood and bakelite were used for its construction. The figure 52 written on the wing is the number of the military order for the model and 306 is its stocklist reference

LOCKHEED A-29 Hudson - Bernard

Macaire's collection









- 1 KAWASAKI Ki 100-II Goshikisen (Aoshima)
- 2 MACCHI C 202 Folgore
- 3 LOCKHEED P-38 J/L Lightning 4 MITSUBISHI A5M4 Claude
  - 5 LOCKHEED P-2V7 Neptune 6 LOCKHEED P-3A/B/C
- 7 LOCKHEED T2V-1 Seastar 8 MILES Magister
- 9\* MESSERSCHMITT Bf 109G

(Supermodel) (Frog) (Nichimo)

(Hasegawa) (Hasegawa) (Griffin)

(Frog) (Airfix)

#### MESSERSCHMITT Bf. 109G - Airfix Snap

Packi-packi, clica-clac, snap-tite, snaptogether, snap-fit, snap'n glue, . . . all those names from all over the world refer to the same thing, i.e., rather crude models designed for snap-together assembly. This Airfix Bf. 109G is an example of this mercantile trend to persuade young beginners to botch up sub-standard or shoddy articles, when it would be better to accustom them to fine workmanship gradually, thanks to helpful advice, clear assembly instructions and a good model, even though such learning process will induce difficulties at the beginning. It is obviously in the manufacturer's interest to make assembly easier so as not to put off beginners, but this should not be done at the expense of quality, the true "raison d'être" of a model. What is true of models is true of

any hobby: one cannot improve one's standards by working with poor products. The only way is to learn with the best tools and techniques, by trial and error if necessary. The art of fine modelling lies in choosing the best available kit and using good methods of assembly and finishing, that have nothing in common with "snapping together".





- 1 LOCKHEED SR-71A Blackbird (Hasegawa) 2 LOCKHEED C-130E Hercules (Airfix) 3\* LOCKHEED C-141A Starlifter (Nova)

# LOCKHEED C-141 Starlifter - Nova

Nova specialises in large-size vacuforms, but this Starlifter is not the largest of this make.

The main parts of the landing gear are made of metal, while the beautiful decal sheet is from Microscale.







- LOCKHEED AH-56A Chevenne
- collection P. Legrand
- LAVOCHKIN LA-5 3 LIORE ET OLIVIER Léo 451
- 4° MAX HOLSTE Super-Broussard
- 5 LOCKHEED F-80 Shooting Star 6 Mc Donnell F2H Banshee
- MITSUBISHI MU-2
- 10 MITSUBISHI A7M2 Sam (Reppu)

#### HOLSTE Super-Broussard — Heller

This box top reads: "1/50 scale". Did we make a mistake in presenting this Max Holste Super-Broussard on that picture? Not so, in fact this is an error of the manufacturer since this model is to 1/75 scale.

The 1/48 (or 1/50) buffs who rely on the scale mentioned on the box will be fairly disappointed when discovering the parts' size which is inconsistent with this assertion. at first sight . . .

However let us notice that the 1977 Heller's catalogue mentions the right scale.

#### McDONNELL F3H-2 Demon -Jean-Pierre Balas

The nose and the air intakes of this aircraft are particularly tormented in shape and have necessitated a complete modification of Airmodel's crude basis. Few reliable documents on the Demon are available, but an excellent article by Stephane Nicolaou with many colour and black and white photographs plus a three-view plan deserves notice. It was published in the January and February 1983 issues of Air Fan No. 51

(Aurora)

(Italaeri)

(Heller)

(Heller)

(Airfix)

(Airfix)

(Otaki) (AHM) (Rudel)

(Aoshima)



Control of Control Research











- 1 MITSUBISHI MU-2S
- 2 LOCKHEED P-38F/VL Lightning
- 3\* NAMC YS-11
- 4 NORD 262 Frégate 5 MARTIN SP-5B
- 5 MARTIN SP-5B 6 NORD 2501 Noratlas

(Hasegawa) (Hasegawa) (Bandai) (Réducta) (Hasegawa) (Heller)

#### NAMC YS-11 - Imai

This **Bandai** box of the *YS-11* also contains an aircraft tractor and splendid decals of top quality.

#### NORD 262 Frégate - Reducta

Behind the railings of an old suburban house called "La Broussaille" (The Brushwood) at Vaucresson, west of Paris, a narrow alley leads to the former Etablissements Lenoël, now a dusty workshop. The rain that seeps in from the roof in some places makes large stains on the big crates piled up haphazardly on top of rusty machinery. A mouldy smell prevails but the place is fraught with magic as the very first French models were born there soon after the war. Reducta models produced by Henri Lenoël came out in numerous varieties. The models in kit form

were sold in navy blue boxes. The aircraft (to 1/60 scale) was made up with about 15 wooden parts, all of which were carved and painted. The smaller parts were made of copper, aluminium, clear plastic and celluloid. The roundels were made of coloured paper with glue on the back. A small bag full of putty and a three-view drawing were also supplied to the models, used for wind tunnel tests by Breguet, Nord-Aviation, Bloch. . . . were

made of hard wood, often hornbeam. Like models dating back from the period that immediately preceded — or followed — the war, these models bear crossed stripes on their surface. This is due to the use of layers of different species of wood assembled cross-wise so as to prevent possible distortion and to facilitate repairs. Finally, exhibition models should be



mentioned. They are sold fully assembled on their stand in brown wrapping cardboard. The scales vary between 1/10 and 1/250. Contrary to most exhibition models, Reducta models are quite accurate because they are built from original manufacturers' plans Polystyrene, wood, ebonite, brass, aluminium and steel are used (aluminium is moulded in sand moulds). More than 200 different models have been produced by Reducta but only one is made of plastic and to 1/75 scale. This, the Nord 262 Frégate, is particularly interesting as it is the only model of the aircraft available and is quite accurate and compatible with Heller's Max Holste Super-Broussard. Moreover, it is easy to convert the Reducta model with the Nord 262 used by serget the standard version of the Nord 262 used by serget the standard provided version of the Nord 262 used by serget the standard provided version of the Nord 262 used by serget the standard provided version of the Nord 262 used by serget the standard provided version of the Nord 262 used by serget the standard provided version of the Nord 262 used by serget the standard provided version of the Nord 262 used by serget the standard provided version of the Nord 262 used by serget the standard provided version of the Nord 262 used by serget the standard provided version of the Nord 262 used by serget the standard provided version of the Nord 262 used by serget the standard provided version of the Nord 262 used by serget the standard provided version of the Nord 262 used by serget the standard provided version of the Nord 262 used by serget the standard provided version of the Nord 262 used by serget the standard provided version of the Nord 262 used by serget the standard provided provided version of the Nord 262 used by serget the standard provided version of the Nord 262 used by serget the standard provided p

NORD 262 Frégate (Réducta) lean-Frédéric Boullier



NORD 2501 Noratlas (Heller) Jean-Frédéric Boullet





- MACCHI MC 205
  MESSERSCHMITT Me 163 Komet
- MESSERSCHM

  MITSUBISHI F-
- MITSUBISHI A6M3 Hamp
- 5 MC DONNELL F3H-2 Demon 6 MESSERSCHMITT Bf 109K-4
- 7\* Mc DONNELL F-15A/B Eagle
- 8 MILES Master III 9 MORANE-SAULNIER N
- 10 PANAVIA Tornado
- (Supermodel) (Heller) (Hasegawa)
- (Tamiya) (Intermodell) (Heller)
- (Heller) (Airfix) (Frog)
- (Frog) (Revell) (Esci)

# McDONNELL F-15 Eagle — Airfix

Although Airfix has an unfortunate propensity to foist the "new" label on re-issued models, this McDonnell Douglas F-18 Eagle is really new. The great advantage of Airfix over their rivals is their efficient distribution and their ability to offer a wide range of reasonably good kits with a graded price range. This made it possible to distribute Airfix kits to all children of the world and many top modellers now acknowledge that they owe their proficiency to their first attempts with one of the Series 1 models from that famous tradename.







- 1 Mc DONNELL F-4G/E/F 2 MACCHI MC 72 Castoldi
- 3° Mc DONNELL XP-67 Bat
- 4 MARTIN XB-51 Panther 5 MITSUBISHI Ki 46-III Dinah
- 6 NORTH AMERICAN B-25C Mitchell 7 Mc DONNELL F-18 Hornet

(Italaeri) (Delta)

(Private venture) (Execuform)

(Execuform) (L.S.) (Frog)

(Frog) (Esci)

# McDONNELL XP-67 Bat - Private Venture

Silicon moulds make it possible for one person only to produce models in limited series (a few dozen kits) using basic tooling. Now small groups of enthusiasts can at last give vent to their talent and creativity. This model of the McDonnell XP-67 Bat has been produced by the Klub Plastikovych Modelaru of Prague in Czechoslovakia. About twenty people the world over have issued more than 150 different resin-moulded kits to 1/72 scale. They are mostly to be found in Eastern bloc countries, but the organisation of this production, from plan drawing to final product marketing, is rather relevant to the West - or even the Far-West. The pioneering make which appeared in France is Fabulon.



McDONNELL DOUGLAS F-15 Eagle -Gérard Cabot

The McDonnell Douglas F-15 Eagle is currently one of the world's best interceptors. It has been chosen for the air defence of the North American continent. On top of its many qualities, the Eagle is powered by engines able to provide it with a formidable acceleration. That would have enabled it to outclimb the famous Saturn V booster up to the altitude of 15,000 m if it had been available then (the Saturn V made it possible for Neil Armstrong and Buzz Aldrin to land on the moon in July 1969). However, the F-15 is not merely an air superiority fighter. It also happens to be the first satellite-killing aircraft. In order to fulfil that mission, the Eagle receives during its flight, data provided by United States Space Defense Operation Command computers, that enable it to follow a flight path vector in synchronisation with the satellite trajectory. The on-board computer then gives the best interception profile to the pilot and when the F-15 has reached an altitude of 70,000 feet, the computer warns the pilot to fire the Vought Asat, a two-stage compact missile carried under the belly of the aircraft. The Asat missile, which is guided by a gyro-laser system, then homes in on the satellite, tracks it down with opto-electronic sensors and

manoeuvres with its 56 small rocket-engines to collide with its target. The speed at the moment of the impact is 12 m/s, which releases enough energy to blast the satellite. That method of interception, i.e., the F-15 plus the Asat missile, even makes it possible to shoot down satellites during their climbing phase and is much more efficient and flexible a method than the former technique which consisted of launching a heavy booster from the ground. This former technique sometimes made it necessary to wait for 24 hours until the earth's rotation could place the intercepting missile on the course of the satellite. The booster was then fired which placed an intercepting craft on an orbit crossing that of the target. Several revolutions were necessary before it could home in on the hostile satellite. When it was within range, the intercepting craft exploded and riddled the satellite with shrapnel The F-15 in the photograph comes from a Hasegawa kit. No Eagle is sold with the Asat

missile vet.



1	2
3	5
4	

- 1 Mc DONNELL RF-101 C Voodoo
- 2 MITSUBISHI G4M2 Betty 3 MESSERSCHMITT Me 262 A/BIA
- 4 MITSUBISHI Ki. 109B 5\* MARTIN P6M2 Seamaster

(Frog) (Lindberg) (Jo-Han) (L.S.) (Airmodel)

# MARTIN P6M2 Seamaster - Airmodel

Franz Schädler, the founder of Airmodel, unfortunately died in 1980. He left an abundant and original production, part of which is still sold by Richard Frank (Frank-Modellbau). The questionable accuracy of Airmodel vacuformed kits has often come in for criticism and it has to be said that for Airmodel, quantity mattered more than quality. However, it should also be pointed out that the quality of these models was unequal because they were not the brainchild of a single progenitor. About 40 Czech models were used as "masters" for the production of Airmodel kits. This Martin P6M2 Seamaster is nevertheless an original creation and represents one of the best achievements of the make. That aeroplane was the only jet-powered flying boat bomber to have flown in the West.





- 1 NAKAJIMA C6N1 Myrt
- NAKAJIMA Ki 43-II Oscar
   MITSUBISHI A6M5 Zero
- 4\* MITSUBISHI Ki 15 Kamikaze 5 KAWASAKI Type 93
- 6 MARTIN B-26B Marauder 7 MYASISHCHEV Mva 4 Bison

(Aoshima) (Fujimi)

(Jo-Han) (Mania)

(Gunze Sangyo) (Airfix)

(Contrail)

#### MITSUBISHI Ki-15 Kamikaze — Mania

Mania models are unbelievably fine and all the minutest details are faithfully reproduced. This Japanese manufacturer pays particular attention to cockpit interiors and actually reproduces, for instance, oxygen bottles. It should be noted that Mania moulds are now at Hasequavi's plant.

# MARTIN 404 — Jean-Frédéric Boullier

This short and medium haul airliner was almost exclusively produced for Eastern and TWA airlines which operated a total of about a hundred in all. A few Martin 404s were still flying in 1984 although they were first introduced in the fifties. This photograph shows that it is not always necessary to resort to complicated techniques to

represent the transparencies of civilian aircraft. The cockpit and cabin windows on this solid-resin **Airtec** model have just been painted on and the result seems quite satisfactory.





#### MIKOYAN-GUREVICH MIG 21 - Serge P. Lunazzi

Serge P. Lunazzi who, as a French Army Reserve Captain, is in charge of recognition courses for Officers of the Reserve in the 3rd Military Region, has tried to portray all the known versions of the MIG 21, showing the various countries that fly that aircraft as much

Will modellers-spotters be able to identify at a glance the version, the nationality and the make of the models shown here?

- (Fuselage Matchbox + Tell Airfix)
- Egypt

- (Matchbox)



(Pasolage Airfix + Tail Matchbox + conversion





(Cap Croix du Sud) (Aermec) (Novo Export) (Kovozavody) (Kovozavody) (Kovozavody) (Kovozavody) (Central) (IMC)

(Matchbox)

(Airfix) (Hasegawa) (Hasegawa)

### MIKOYAN-GUREVICH MiG 25 - Hasegawa

For the layman, Soviet aeroplanes mean MIGs. This is due to the fact that the aeroplanes designed by Mikoyan and Gurevich have often hit the headlines and proved their worth when pitted against the according to so-called "disclosures", in fact, fakes and photo-montages, released by the Associated Press Agency in 1951.

The MIG-19 produced by Aurora (1/48). Bachman (1/200) and Lindberg (1/48) are great Soviet modelling company called MCCNE, the Moscow-based National Consortium for the production and faithfully copied the Lindberg mould of the faked MIG 19 (however leaving out the producing a faked MIG 19 in the USSR itself And the story does not end here, for that

represents a MIG 15... and not a MIG 17 as some so-called specialists have claimed it to be.

Fortunately, 1/72 scale models of MIGs are somewhat more realistic and, in this field, the case of Hasegawa is indeed admirable. This company was still somewhat obscure as long as its main activity consisted of subcontracting Frog moulds. But since 1970, the company has become distinguished in three fields, i.e., modern US aircraft (many of which had never been produced in kit form before), original Japanese aircraft and appealing types like the MIG 25 Foxbat. The MIG 25 was one of the best kept secret aeroplanes in the Soviet Union. It had chiefly been used for "reconnaissance" flights and had on various occasions shown a clean pair (Phantom and Mirage) sent to intercept over Israel and Europe. On September 6th. 1976. Lieutenant Viktor Belenko defected to the West and landed his Foxbat at Hakodate, Japan, thus giving Hasegawa the opportunity for a resounding scoop. Before the officials of the base had had enough time to cover up the aircraft, Hasegawa had it already inspected by its 'informers' that took video films of all the details of the MIG. Five

months later — quite a feat since it normally takes 18 months to produce a new model — millions of 1/72 scale models of this top secret aircraft were selling like hot cakes. Hasegawa is nowadays one of the most credible and promising manufacturers in the world. They boast high-grade moulding technicians, an admirable design department and a management with a flair for commercial opportunities and a policy of making long-lasting products. The only flaw is that Hasegawa models, however affordable they may be in Japan, are so expensive in the West.

# MITSUBISHI Ki 109 — Didier Palix

This photograph shows an example of spray painted camoullage colours. It is worth noting that the surface detailing is etched in spite of the age of this L.S. kit. Transparent parts such as one of the fuselage halves and the cowling panels are offered in the box so as to enable the modeller to show off the interior which is unfortunately too sparsely furnished.







- NAKAIIMA Ki 44-II Tojo
- 2 NAKAJIMA Ki 43-II Oscar
- 3 NAKAJIMA G8N1 Rita 4 PIPER Cherokee 180 C
- 5\* NIEUPORT N 17 6 MITSUBISHI Ki 15-11 Babs
- 7 NORTHROP F-SE Tiger II 8 NORTH AMERICAN XB-70
- (Hasegawa) (Aurora) (Plastiques Dermatt) (L.S.)
- (Italaeri) (Contrail)

(L.S.)

# NIEUPORT N.17 — Plastiques Dermatt

Sometimes models are sold as gifts or sales incentives with other products. The Italian publisher Fratelli Fabri thus offered Revell and Airfix remoulded kits along with their magazines — Storia Dell Awizzione. Another example could be found in the USA where RCA once gave Park Plastics models of the Boeing 707 to whoever bought a "His Master's Voice" TV set (oddly enough, the same model was sold in France in the sixties under the Pegapan label). Many other models were given away to

boost the sales of powdered chocolate, toothpaste, mopeds, Camembert cheese, petrol and detergent, etc. . . Perhaps the most comical example was that of "Father Grap"

On this Nieuport 17 kit Father Grap's partly toothless arch smile invites you to taste his

wine. The caption overleaf reads:

"Start a collection of Father Grap's old crates
— twelve models for you to assemble. Cut
out the tab on each bottle of wine and paste
it on the card. When your card has been
completed your vintner will give you a kit of
a trail-blazing old crate".

144 litres of wine had to be drunk if one wanted to have the entire collection of twelve models! Some amateurs took to swigging plonk, but the stuff was so diabolical that they soon had to give it up, so that few people have actually seen any of Father Grap's models. Yet there were some foolhardy aficionados who plucked up the courage to buy 144 litres — and sometimes even more — in their effort to obtain those twelve old crates. But however much they drank, the same six models always turned

In fact, Grap had ordered four moulds for



four aeroplanes each, only four of which were to 1/72 scale. Only one of the four was apparently distributed by Grap. The three others (along with the one that was distributed by Grap) were finally sold under the foy label.

Collectors generally say that a model is rare when it has been produced in a small series. That is often true but not always. Millions of models produced and offered as sales incentives can become unobtainable in a short time because their life expectancy is so short. Children play with them and a few hours later they end up in the dustbin. One can say that the rarity of a model depends on many factors such as its age, the number of kits produced, the type of distribution, the customers aimed at, the pricing, etc..... Individual talents are necessary for the acquisition of a rare model, e.g., the

POTEZ 540 (Heller) Jacques Niot

knowledge of the channels of transactions or the ability to make light of linguistic or geographic barriers. When a model accumulates those difficulties (or when the collector's abilities are limited), the hope of finding it wanes proportionately. That is the reason why the image of an armchair collector is completely mistaken. In fact, a collector's life has a smell of adventure the homeburds will never know.





- NORTH AMERICAN F-108 A
- NORTH AMERICAN X-15 NORTH AMERICAN T-28 NORTH AMERICAN F-86 E
- NORTH AMERICAN F-86 D 6 NORTH AMERICAN P-51 B
  - 7 NORTH AMERICAN F-82 8 NORTH AMERICAN P-51 B
- 9 NORTH AMERICAN P-51 D 10 NORTH AMERICAN RA-5C
- (K.R.) (Miyauchi) (Heller) (PMS) (Airfix)
- (Lindberg) (Monogram)
- (Monogram) (Hasegawa) (Airfix)

### NORTH AMERICAN X-15 - Miyauchi

This kit is so rare and little known that most journalists who write for modelling magazines are unaware of its existence. The North American X-15 has been offered by several makers to different scales, but the Miyauchi kit is unquestionably the finest and most accurate portrayal of the aircraft. It is finer than the Revell X-15 and better insofar as it is very close to 1/72 scale. Its compatibility with the Monogram B-52 and the vacuformed cradle supplied by Frank-Modellbau, make it all the more interesting. Predictably though, the Miyauchi model is

collectors in the world The X-15 was the outcome of a joint programme funded by NASA, the US Air Force and the US Navy. It was designed to explore the range of speeds in excess of

eagerly-sought after by the keenest

The X-15 made use of many advanced

- The airframe was designed to withstand the high temperatures generated by the friction of air and embodied elements that were made from a new, highly resistant alloy called Inconel X, chiefly nickel and

The main undercarriage consisted of two skids that retracted into the rear of the fuselage. They were lowered by gravity and aerodynamic effect.

The flight controls comprised three sncks a conventional one for low speed flight

proved unnecessary and was removed · a mini-stick on the right console for highacceleration phases of flight.

 a second mini-stick, placed on the console, was designed to ensure

controllability when the aircraft was performing a ballistic flight in a rarefied atmosphere. This was achieved thanks to

several jet controls.

- The nose boom equipped with angle of attack and side slip sensors was ultimately replaced by the so-called "hot nose", shaped like the tip of a ball-point pen. The sphere was pierced with holes for pressure measurement and was servoed to the airflow direction. It played the same role as traditional aerodynamic sensors, the latter being unusable during hypersonic flight. In spite of the reluctance of the Air Force that favoured an escape module concept, North American developed a rocket propelled ejection seat which could operate at speeds stretching from 90 kts to Mach 4. The engine of the X-15, the XLR-99, was the first to allow for a thrust adjustment from 40% to 100% of the maximum thrust. Restarting of this engine was also possible in

The X-15 generated many new technological developments that cannot be listed here but the reader will find further information on this aircraft in the following

books and magazines:

 L'Enthousiaste No. 27 and 28: a very thorough article by Jay Miller (translated in French by J. Cuny)

 Air Enthusiast No. 6 and Flight (23rd December 1978): the history of the X-15.

 X-15: an account of Scott Crossfield's involvement with the X-15 programme. Scott is a former North American test pilot.

 The X-Planes: Jay Miller's description of the X-15 and its developed version, the X-15A-2, in chapters 20 and 21. A complete and chronological list of all the flights is also included. The same author's article in Aerophile Volume 1 No. 2 is also noteworthy.

North American built three X-15s No. 1 was the first to fly. On June 8th 1959, Scott Crossfield performed a gliding flight at Mach. 79. Nine years later, on October 24th, 1968, No. 1 flew for the last time and was then exhibited in the National Air and Space Museum in Washington

Museum in Washington. No 2 was rebuilt after an accident and stretched by .74 m. It was then called X-15A-2. It was on this aircraft that the first, partially successful tests of a new ablative coating designed to protect the airframe from the heat, were performed. On October 3rd, 1987, the A-2 broke all the speed records of the period, reaching the 6-72 Mach number (7270 km/h). It had been fitted with impressive jettisonable propellant tanks (supplied with the Frank-Modellbau kit). That proved to be the last flight of the X-15A-2. Once it was stripped of its half-burnt ablative coating, it was sent to the US Air Force Museum at Dayton, Ohio.

X-15 No. 3 crashed when its airframe broke up as the aircraft was re-entering the atmosphere. Control had been lost. Major Adams was killed on that occasion, on November 15th, 1967. The report of the accident has been published in Aviation Week (August 12th and 26th, 1968). The X-15 programme, one of the most outstanding in the history of aeronautics, hac lasted for over ten years.

A few weeks after the last flight of the A-2,

NORTH AMERICAN F-82 (Monogram)







1 NORTH AMERICAN B-45 C 2\* NORTH AMERICAN F-100 D

3 NORTH AMERICAN T-39
4 NORTH AMERICAN F-86

5 NORTH AMERICAN F-86F 6 NORTH AMERICAN OV-10A 7 NORTH AMERICAN F-100C (Aeroform) (Esci) (Airtec) (Heller) (Heller) (Revell)

(Revell) (Airfix) (IMC)

NORTH AMERICAN F-100D Super Sabre — Esci

Esci, a newcomer on the market place, are highly appreciated for their beautiful mouldings sold at very attractive prices. Their fine decals come from Cartograf. Collectors who are interested in the box shown on the picture are urged to get it, as the mention "with the French Air Force roundels" is no longer affixed.

#### NORTH AMERICAN F-100 Super Sabre — Didier Palix

Assembling the Esci F-100 is a treat but the same can hardly be said for painting it. The main source of trouble is the weathering of the panels covering the afterburner section. The following painting technique was used on the Super Sabre:

- a first coat of aluminium finish was applied,
   then a second coat of gold paint.
- a third coat of thinned down ochre
- seven dark brown streaks were painted,

— a shade of metallised blue was added to the last three streaks.

 a final coat of thinned yellow ochre was sprayed on at the end.
 All these operations were performed with an

airbrush.

Alfred E. Harke suggests, in *Scale Aucraft Modelling* Volume 4, No. 8, to use the "egg shell" technique:

— boil water in a pan and add three egg

shells,
— let the water simmer and add the number

of aluminium panels you need, then leave the whole to bubble away.

The greater the number of egg shells, the shorter the boiling time but, as a rule, three shells will give the aluminium shades similar those on the rear of an F-100, after about 20 minutes. Then the foil should be applied down on the aircraft model's surface with Micro

Metal Foil Adhesive from Microscale



REPUBLIC F-84 (Airfix) Jean-Pierre Balas

NORTH AMERICAN F-100 Super Sabre







- NORTHROP P-61 Black Widow (Frog)
- NORTHROP T-38 Talon
- NOORDUYN UC-64A Norseman (Matchbox) NAKAJIMA Ki-44 Tojo Shoki
- NORTHROP N-9M
- 7° NORTHROP YB-49 8 PIPER Aztec
- 9 PZL P-23 A Karas

(Hasegawa)

(Veeday)

- (Williams Brothers)
- (Tamiya)
- (Private Venture) (Airmodel) (Aurora) (Ruch)

#### NORTHROP YB-49 - Airmodel

Flying wings have always fascinated people. Already in 1914 the Dunne, a flying wing with a swept back biplane planform, caused wonder and astonishment wherever it appeared. Between 1930 and 1950 J. K. Northrop introduced new developments. The sleek, streamlined shape of his flying wings was so impressive and futuristic-looking that a film producer included shots of the YB-49 in flight in his Science Fiction film War of the Worlds. The YB-49 was the largest jet powered flying wing ever to have flown. Flying wings probably represent the most rational and advanced technique in the field of aeronautics as they offer the best compromise as far as structure and performances are concerned. Compared to its contemporaries of the same dimensions, the YB-49 was the aircraft with the smallest

turning radius, the highest speed, the longest range and the heaviest payload. Unfortunately, flying wings proved to be highly unstable under certain conditions and this probably caused the accident that occurred to the second aircraft, killing Captain Glen Edwards and his crew on June 5th, 1948. The flying wing has been abandoned since, but the name of Edwards was given to the famous Muroc experimental base in California, USA. The introduction of the "Control Configured

Vehicle" concept (CCV) has given rise to new hopes for the flying wings. The small main cross section and aerodynamic cleanness of flying wings will prove to be valuable assets for designing new supersonic intruders that will be almost invisible to



Will flying wings find their true place in the world of aeronautics 70 years after its

If, in any case, you are interested in the YB-49 there is no point in going around the museums for a chance to admire it, as all the aircraft of the type were scrapped in 1958 to the grief of museum curators.

The documentation describing those remarkable machines is very sparse but, however, let us mention the following.

The Flying Wings of Northrop by Leo J. Kohn,

- Northrop Flying Wings by Edward T. Maloney

Winged Wonders by E. T. Wooldridge, Air Classics Volume 3, No. 5, May 1967. - Aeroplane Monthly Volume 2, No. 2,

Le Fanatique de l'Aviation No. 29, 30 31 (January, February, March 1972).

SUD AVIATION SE 117 Voltigeur - Bernard Macaire collection

competition that pitted it against the Dassault flight during a high speed test in January

This Reducta model is built from very fine wooden parts. The transparencies are solid





- 1 REPUBLIC F-105A Thunderchief
- 2 LOCKHEED F-104G/S Starfighte
- collection F. Portier
- 4 MESSERSCHMITT M
- collection D Palix
- 6 Mc DONNELL F-4E/F Phantom II (Esci) 7\* ROCKWELL B-1B (Mono
- (Heller / Revell) (Esci) (Mikro)
- (Huma)
- (PZD Siedlce)
  - (Esci) (Monogram)

# ROCKWELL B-1B - Monogram

A building without any windows, lost in a northern suburb of Chicago sports the name of Monogram on its blank façade, followed by . . . three dots. Three silos full of polystyrene grains stand nearby. The place is 8601, Waukegan Road, Morton Grove, Illinois, USA, and once you are inside, it becomes obvious that this is the home of one of the best manufacturers in the world. About 40 models are proudly displayed in the showroom, each one having been produced to more than one million copies, — e.g., the Mustang (P-51 B and D), the F4U Corsair, the P-40 Warhawk, the F-86 Sabre, the MIG 15.

Monogram came into being in 1945 with Bob Reder, producing the balsa flying models, then wooden kits to which plastic parts were gradually added for better details. Plastic definitely took over from March 1984 onwards for static models. The first plastic kit was the PC-1 Midget Racer, produced to be offered as a gift to purchasers of Kellog's breakfast cereals. Flying models also included more and more plastic parts until expanded polystyrene entirely took over from balsa in 1977.

Monogram owes it longevity to a choice of kits appearing on the market at the right time and also to higher standards of engineering and moulding than its American competitors. Moreover, the firm does not lack humour as some of their products show, — e.g., the US Air "Farce" Flap Jack those mad Funny Cars and the Shogun Warriors rather Goldorak-like, half-way between monstrous robots and spacecraft. Other examples include the Head Litte, a phosphorescent skull with flashing eyes and snapping jaws, and the Missile Mobile



(clouds and missiles to be fixed to the ceiling)... Since 1983 Monogram has become more serious, and they now concentrate on large 1/72 (and sometimes 1/48) scale, a field in which it has gained a good reputation.

# SHORT Empire — Bernard Macaire's collection

This model of the Short Empire is extremely rare. It is one of a set of 1000 delivered ready assembled to Imperial Airways Ltd. by Frog Penguin in 1939. That airline used 33 flying boats of the type. The model was also available with a complete interior arrangement and a small battery powered lighting. One of the fuselage halves could be removed to display the passenger seats, the galleys and the carpeting as well as other equipment Frog Penguin models were extremely accurate, thanks to careful design and the use of Reed-Prentice machine tools for the injection of ebonite bakelite and

acetate, and celluloid for transparencies. Those materials were not exempt from faults—the parts cracked too easily and the transparencies yellowed with time—however, they were a substantial improvement on wood. Frog Penguin models were pricy and cost the equivalent of ten of today's models. The Short Empire with the inside fitted out, cost the equivalent of three weeks' average pay, when it was ready assembled. That accounts for the fact that collectors who had to stint themselves to buy those models treasure them as they treasure their Rolls.

Frog Penguin also produced hangars, searchlights for AA defences, cannons, sound detectors, ambulances, wheeled or tracked vehicles, all to 1/72 scale. Flying models made from aluminium foil were available in a larger scale from 1930 onwards. They were the origin of the Frog tradename which stands for 'Fly Right Off the Ground'.





- 1 SNCASO 6000/6001 Tritor
- 3 SUPERMARINE Swift F-4
- 5 SZD 41 Jantar Standard
- collection J.C. Hasquenoph 6: RYAN M. I. Mailrilane
- 6' RYAN M-1 Mailplane
  7 RYAN Spirit of St. Louis
- 8 SIKORSKY CH-54A Skycra.
- 8 SIKORSKY CH-54A Skycrane 9 SHINMEIWA PS-1/SS-2

#### (Greenbank Castle) (Novo) (Aurora) (Hasegawa)

(Rudel) (Supermodel) (Hawk)

## SUPERMARINE Swift F.4 - Hawk

Hawk is one of the earliest kit manufacturers, since its origin goes back to 1928. At that time, the company produced recognition models for the US Government and these models were carved in plain wood. In 1959 Hawk released this Swift which has been the only injection moulding of this aircraft so far.

## RYAN M. I Mailplane - Greenbank Castle

This model of the well-known Ryan M-1 Mailplane can be built in two versions, either with a radial or with an in-line engine. Less than 3000 copies of it were produced in 1972 by a group of modellers from Coupeville, Washington, USA Unfortunately odds were against the designers, since shortly after the model was marked by Scalecraft Model Imports, the Greenbank Castle vanished. Today, this kit has become extremely rare and difficult to find.



1	2	3
4	5	6
		7
8	9	10

#### 1 REPUBLIC F-105D Thunderchief (Hasegawa) 2 REPUBLIC P-47 D Thunderbolt (Jo-Han)

3 REPUBLIC F-84G Thunderjet (Heller)
4 REPUBLIC XF-91 Thunderceptor (Private Venture)

4 REPUBLIC XF-91 Thunderceptor (Private Ventur 5\* REPUBLIC XF-103 BEDUBLIC E 84E Thunderstream (Airfix)

6 REPUBLIC F 84F Thunderstreak (Airfix)
7\* REPUBLIC F-84F Thunderstreak (Hawk)
8 REPUBLIC RF-84F Thunderflash (Italaeri)

9 REPUBLIC P-47D Thunderbolt (Hasegawa) 10 REPUBLIC F-105D Thunderbuel (IMC)

## REPUBLIC YF-96 Thunderstreak — Hawk

Hawk's F-84F has been superseded by newer and better offerings, but has aroused new interest since the release of Monogram's B-36. This is due to the fact that the Hawk model does not really portray the F-84F, but its YF-96 prototype. It is thus possible to represent the Ficon (Fighter-Conveyor) parasite fighter by cannibalising Hawks F-84F with K.R.'s vacuformed YF-96 and mate it with the Monogram's B-36.

#### REPUBLIC XF-103 — K.R.

The XF-103, which the Dayton Daily News dubbed "the 100 Million Dollar Mystery Jet", is one of those extraordinary projects which never came to fruition owing to a shortage of funds. Yet this interceptor was optimised for speeds exceeding Mach 3 and featured new techniques such as a titanium structure and a mixed propulsion system combining a mysteric and a ramiet.

Maybe some day a 1/72 replica will be available of the French Nord 1500 Griffon II which was powered by a similar powerplant system and which flew, thanks to André Turcat, at a speed close to Mach 2.2 in October 1959.





- 1\* SAAB J 35 2 SAUNDERS-ROE S R 53
- 3 SAAB J 27 A
- 4 SAAB J.37 Viggen 5 SAAB J.29 Tunnan
- 6 SAAB 91 Safir 7 SAAB J 32 Lansen
  - 8 SAAB 105 9 SAVOIA MARCHETTI S M 81
- (Heller) (Heller) (Heller) (Heller) (Heller) (Arne Andersson) (Supermodel)

(Heller) (Airfix)

## SAAB J.35 Draken — Heller

The Republic Corporation alone has inspired at least 25 kit manufacturers in many countries (a few makes of Republic aircraft are shown on the preceding page). Conversely, Heller moulded no less than six models from the same Swedish aircraft manufacturer SAAB in a short period. Was it mandatory for Heller to do so?





- 1 SIEBEL Si 204E
- 2 SUPERMARINE Spitfire 3\* SIKORSKY S 58 Wessex Mk 3
- 4 SIKORSKY S.55 Whirlwind 5 WESTLAND S.58 Wessex
- 5 WESTLAND S 58 Wessex 6\* SUPERMARINE Spitfire II
- 7 SHORT Skyvan 8 SAVOIA MARCHETTI S 55X
  - CHETTI S 55X (Delta)
- (Frog) (Frog) (Airfix) (Delta) (Airfix)

(Kovozavody)

(Scalecraft)

(Heller)

(Airfix)

## SIKORSKY S.58 Wessex Mk 3 — Scalecraft

Some specialised writers seem to think that this **Scalecraft** model was built to 1/48 scale which shows that they never bothered to open the box. It is in fact a 1/72 scale model.

#### SUPERMARINE Spitfire II - Frog

Some manufacturers contend that they have discovered a new policy for the sale of model kits, offering in the same box an easy to assemble model along with paints and a brush. In fact, Frog already made the same experiment 18 years back, with its Inside Story kits. This Frog Inside Story model of the Spitfire II was sold as a book and contained a rather crude model in twenty parts along with a fine colour brochure on the Spit, a historical account, a plan and a culaway drawing. To this, Frog had added cement, paints, a paint brush, assembly

instructions with a painting guide and a set of decals Moreover, Inside Story kits offered a sales incentive in the guise of 10 "Gold Tokens" that could be exchanged for other kits, flying models or Frog books. These efforts to find new customers for their production have unfortunately not saved Frog from its fate, and the tradename disappeared.

Now Bobcat's venture seems questionable, as their only innovations consist of water-soluble paints and cement. One may wonder whether the real motivation of young modellers from 10 to 14 really consists of assembling models and taking them to pieces again several times. Will these young modellers still opt for Bobcat when the same model is available in other makes elsewhere, but better engineered, better boxed and sold at half price?





- SIKORSKY HH-3 Jolly Green Giant (Lindberg) (Airfix)

- 7 SIKORSKY HH-53C Super I G G

(Tov) (Heller) (Boleslav) (V.E.B.) (Airfix) (Airfix) (Frog)

SOPWITH Camel F-1 - Joy

Manufacturers of yogurt often sell their products in packs of three or six. This technique has been adopted by model manufacturers in the guise of "gift sets". Their idea is to try and find a plausible reason for offering as many models as possible in the same box

For instance, Hasegawa strives to sell old kits in a series devoted to the Thunderbirds aerobatic team. Airfix bundles together a tank, two aircraft and a ship model in the same box to initiate youngsters to the art of modelling, a praiseworthy intention. Joy for their own part make use of an historical argument to sell off their "Old Crates" in sets of 12. Children are always happy to be presented with so many aircraft in the same box. That is the way a collection of models sometimes gets started. Modellers will

always remember the day when they took their first steps, but they never can tell when they will take the last. This Joy set is extremely rare and little-known, even among the specialists and will surely keep gift sets lovers or collectors of "Old Crates" very

#### SUPERMARINE Scimitar - Frog

The Scimitar was the last fighter produced by Supermarine and came into service in 1958 as the first supersonic shipboard fighter of the British Royal Navy. The Frog model is the cockpit area betrays the age of the model. The Scimitar is one of the most sought-after Frog kits and will remain an inaccessible dream to most English modellers for a long time to come. It is to be noted that the kits moulded in vivid red plastic by Triang are the most highly prized.





- 1" YOKOSUKA D4Y2 Judy
- VOUGHT F7U-1 Cutlass VOUGHT OS2U-3 Kingfisher
- 4 YAKOVLEV Yak 1 / 1M 5\* YOKOSUKA D4Y2 Judy
- WESTLAND Wyvern
- WESTLAND Lynx AH I
- 8 YOKOSUKA K5Y Willow 9 WESTLAND Lynx
- 10 WRIGHT Flyer 1903

(LS.) (Aurora) (Lindberg) (Mikro) (L.S.)

(Frog) (Airfix) (L.S.)

(Airfix) (Renwal) (Airtec)

## YOKOSUKA D4Y2 Judy - L.S.

Some models die and are born again, only uglier. Others are improved for their second lease of life. This L.S. model of the Judy started as a 1/75 model, but was later lengthened and re-issued in 1/72 scale. L.S. is to be congratulated for this


## VICKERS Viscount 700 - Airtec

New materials can offer new answers to old problems. Fibre-glass coated with epoxy resin is cheap and rigid enough to make the production of 1/72 scale airliners possible without expensive tooling. Models of the Viscount 700 have thus been produced in Miami, Florida, USA for Airtec.



YAKOVLEV Yak 3 (Cruver) Collection Bernard Macaire





- SPAD XIII
- WESTLAND Lysander WSK MIELEC TS-11 Iskra VICKERS Wellesley
- 5 VICKERS Vimv 6° VOISIN-FARMAN 1908
- TUPOLEV Tu 2 Bat RAF BEZC
- SUPERMARINE Attacker FB.2 11 TUPOLEV Tu 2 Bat
- VICKERS Wellington
- (Triang) (V.E.B.) (Airfix) 13 SCOTTISH AVIATION Bulldog (Airfix)

(Renwal)

(Matchbox)

(Triang)

(Renwal) (1 & L)

(Veeday)

(Frog)

(Frog) (Ruch)

## VOISIN-FARMAN 1908 - Renwal

Following up on the trail blazed by Brifaut models. Renwal released a line of "Old Crates", now with a paper representation of the aircraft's fabric skin. Their process, known as Aero-Skin, later inspired many decal manufacturers, including France's famed and late Max Abt. The moulding of Renwal models is just as crisp as the earlier Brifaut ones but the pros and cons of paper or fabric skins have yet to be reconciled. Some other material and method will have to be found anyway, since a perfect reproduction of fabric skins is not to be discovered but still to be invented.





- YAKOVLEV Yak 23 Flora YAKOVLEV Yak 3
- 5 VULTEE Vengeance Mk.2
- 7 TUPOLEV Tu 22 Blinder
- 8 ZMC-2

(Airmodel) (Kovozavody)

(Heller) (Airfix) (Frog)

(Private Venture)

(Nova) (Airmodel)

#### VULTEE XP-54 Swoose Goose -Private Venture

Kits made of polymethane resin can have unexpected colours such as vellow, pink, black or pearl. This is due to the mineral and colouring additives they contain. Resin is heavier, harder and more brittle than polystyrene and more difficult to work with. However it can easily be softened by heating. If a fault is detected it can be rectified with the help of a hair drier. Cementing is carried out with epoxy glue (e.g., Araldite) or cyanoacrylates (e.g., Cyanolit). Unorthodox and rare models like this XP-54 Swoose Goose make resin kits attractive and should encourage everybody to learn the construction techniques.



WACO CG-4A Hadrian (Italaeri) lacques Niot





- 1+ VOUCUE Familia II
- 2 SOVIET Guideline SA-2
- 3 RYAN Firebee II BQM-3-
- 4 ROCKWELL Space Shutt 5 DOUGLAS Thor-Able

(Revell) (Airfix) (Private Venture)

(Revell)

VOUGHT Regulus II — Revell
Vought SSM-N-9 Regulus II was a
submanne-launched cruise missile but it
could only be launched on the surface of the
sea with Aerojet or Rocketdyne J.A.T.O.
rockets of respectively 115,000 and 135,000
pounds thrust. On account of this, the
Lockheed UGM-27A Polaria A-1 was chosen
instead as it was a much faster ballistic
missile and could be launched from a
submerged submarine.

The Regulus II was designed to replace the subsonic Regulus I cruise missile and could reach more than twice the speed of its predecessor, thanks to its advanced aerodynamic design and the use of the best jet engine available then. The missile came out in two versions.

The Revell model displayed here in its original packaging, represented the prototype version of the KD2U drone propelled by a Wright J-65 engine and remotely controlled by radio. The ordnance was replaced by a landing gear and a drag chute so that the missile could take off and land like a conventional unmanned aircraft. The Revell box art shows a Regulus II taking off from Edwards AFB in May 1956. The Monogram model portrays the RCM-15A version on its Fruehauf trailer that allowed for the launching of the craft from a naval base, an aircraft carrier or a cruiser. The RGM-15A missile was controlled by an inertial guidance system and carried a nuclear warhead. It was powered by a General Electric J-79-3A engine of 15,000

pounds thrust that enabled it to exceed Mach 2. A total of \$4 operational Regulus IIs were produced over a period of three months. They carried out 132 flights, suffering only two losses that were not due to missile malfunction.

It was probably wrong to replace Regulus II with Polaris missiles in 1959, for even though Polaris-type weapons have kept or improved their qualities nowadays, they will become more and more vulnerable because the trajectory of a ballistic missile can be predicted after launch. The enemy will thus try to intercept them with anti-missile missiles, laser-armed satellities, particle-beam cannons or hyper velocity projectiles thrown by electromagnetic pulses. On the other hand cruise missiles offer significant advantages as long as technology progresses. They are as flexible and agile as manned aircraft and are protected by the atmosphere from space-based beam weapons. Airframes and engines have become so compact that it is now possible to

fire missiles from submerged submannes. The so-called "mosaic" terminal quidance system, which merges optical and electronic sensors, has given cruise missiles a homing accuracy improved in a magnitude of 100 compared to ballistic missiles. These already considerable breakthroughs will be furthered with the introduction of "stealth" technology, damage-resistant airframes, hypersonic integrated scrampet engines as well as guidance activated by "expert systems" able to automatically reprogramme the missile in order to take new situations or threats into account. Fault-tolerant flight controls will enable the missile to complete its mission even if half a wing is torn off while fail-safe and auto-adaptative electronic counter-measures and defences will generate surgical responses to attacks. In spite of all this, the 1985 version of the cruise missile is still slower than the Regulus II and if one feels the urge to build a model of that missile, one should know that Revell offers it again in its History Makers II series.



BOEING AGM-86B Cruise Missile — Claude Boileau

This model was built from the Projekts Model Company bagged kit. It does represent the first production missile as displayed in November, 1981, at the rollout ceremony which took place at the new manufacturing plant of the Boeing Aerospace Company installed in Kent (south of Seattle), Washington.

ACM-86B is typically a B-82 and B-1 weapon. The Monogram Rockwell B-1 is provided with 17 cruise missiles but they are moulded in a stored configuration, i.e., with their wings, fins and vertical stabiliser folded along the fuselage.

The Airfix B-1 is also provided with cruise missiles in a stored configuration.





- I FRITZ X
  - BRISTOL Bloodhound
- 4\* PHILCO-FORD Sidewinder
- 5 VOUGHT Regulus II
- 6 GERMAN V2
- 7 GERMAN V2
- 8 DOUGLAS Thor SM-7

(Guano) (Airfix) (Frog) (SMDC) (Monogram) (Revell) (Grip) (Aurora)

## PHILCO/FORD Sidewinder — SMDC

Ron Downey, an engineer working for McDonnell Douglas, had noticed that missiles sold with 1/12 scale model aircraft were often inaccurate. Then it occurred to him that it might be a good idea to offer a set of air-to-air missiles under the SMDC (Scale Model Development Company) tradename. Unfortunately, Ron only had a home-built injection press and the final product looked somewhat disappointing, all the more so as the parts were so small. However, it has to be said that the original idea, when it was taken up by Hasegwaw with industrial means, gave off far better results.

Yet SMDC deserves to be better known and appreciated. Apart from his aur-to-air and aur-to-ground missiles, Ron has produced an excellent JB-2 Loon (a forerunner of cruise missiles and one of the first to be fired from

a submarine) and a Fieseler Fi 103A-1. The latter was the unmanned version, without any ailerons whereas Heller's Fi. 103 is the Reichenberg IV version, a manned aircraft with a cockpit, ailerons and a different nose assembly. SMDC V1 is sold with its trailer and, contrary to what has formerly been written about it in France, its price is quite competitive when matched against comparable products. Frog's VI (in fact Frog produced two slightly different moulds) is so hard to come by these days that SMDC's choice has to be congratulated. It can only be hoped that Ron will have the success he deserves. Those who are interested in small series injected models will be interested to know that Ron is the first basement producer to number the parts of his models and to use so-called "pins" to extract his mouldings.





- 1 GERMAN LEOPOLD Railway cun
- 2 GERMAN Air/Ground Crew (35-45)
- 3 US AIRCRAFT Seat Belt & Harness Buckles

(Hasegawa)

(Preiser)

(Polistil)

(Polistil)

(Polistil)

(MPC)

(Esci) (Polistil)

(Waldron)

(Hasegawa)

(Hasegawa) (Preiser)

- 4 PZ. Kw.VI Tiger tank 5 TOYOTA GB Starter Truck
- 6 WILLYS Light Truck with 37 m/m gun
- 7 GERMAN Oil Drums and Accessories 8 T.34 Tank
- 9 RED GUARDS Figures
- 10 MATILDA Mk II Tank 11 FIAT-ANSALDO M 13/40 Tank
  - RESCUE AT DUNKIRK Diorama

## RESCUE AT DUNKIRK Diorama - MPC

Arrangement of various models, figures and equipment in a scene of action, make up a diorama. Creating dioramas is an art which combines freedom with conventions. Modellers are free to use their own sensitivity to invent scenes or situations but must be careful to avoid any error that might dispel the illusion. They try to involve the spectator in the action presented by the diorama. The spectator should accept a "suspension of disbelief". He should try to understand what the modeller wanted to show and why he chose to capture the most pathetic, the most moving or simply, the most outstanding moment, just like a paniner.



FIAT ANSALDO 75 MM (Polistil/Esci) Montage Didier Palix



PANHARD AMD 178 - Jean-Louis Couston

This light armoured-car was built from a polyurethane resin kit produced by Alain Laffarque.

The process — used for the first time in France — implements a technique of vacuum-moulding in silicon rubber moulds. However, in spite of its limited basement-production capabilities, the quality is very close to the result obtained by better manufacturers of injection moulded kits. Alain Laffargue offers now some 50 vehicles (or convergence) and alone to irrece be first.

(or conversions) and plans to issue his first aircraft, an improved version of the Fokker D.XXI Frog model.

In 1980, kits other than injection moulded were virtually unknown. Nowadays, they set up a new category sometimes dealing with odd subjects.

Among them we find the biggest 1/72 scale kit ever produced (an almost 5 m long model of the nuclear powered aircraft-carrier USS Nimitz) and the smallest flying object ever reproduced, that is the Canadair CL-227 "Flying Peanut", a battlefield surveillance RPV (Remotely Piloted Vehicle).

JEEP (Hasegawa) Figures (Preiser) A
Claude Boileau



PANHARD AMD 178