

**title:** The Complete Idiot's Guide to Hypnosis

author: Temes, Roberta.

publisher:Penguinisbn10 | asin:0028636600print isbn13:9780028636603ebook isbn13:9780585243788

language: English

**subject** Hypnosis--Handbooks, manuals, etc, Autogenic training,

Hypnosis--Therapeutic use--Popular works.

publication date: 2000

**Icc:** RC495.T46 2000eb

**ddc:** 615.8512

**subject:** Hypnosis--Handbooks, manuals, etc, Autogenic training,

Hypnosis--Therapeutic use--Popular works.

cover next page >

Page aa

#### **DEAR READER**

#### Dear Reader:

You're invited to peek inside my office and observe some hypnosis sessions. Hypnosis is the original mind/body medicine.

Hypnosis is a marvelous technique, yet for all its advantages, it's terribly underused. I wrote this book so you'd know what hypnosis is all about, and that it's not necessarily what you see on television or in the movies. I wrote this book so you can use hypnosis to have a better life.

Did you ever blush after someone said something that embarrassed you? Have you ever trembled after hearing shocking news? What happens to your body when you think about someone you're very attracted to? Yes, your body changes—turns red, shakes, perspires—without your permission, without your even wanting it to respond. Your body reacts to words and to thoughts.


The right words, spoken at the right time, help your mind control your body. Hypnosis uses the power of words to create a change. You can change a habit, change an attitude, change a physical symptom. Throughout the hypnotic experience you are in control of yourself; you are in charge of yourself.

This book explains hypnosis to you and prepares you to be an informed consumer of hypnosis services. I tell you how to choose a reliable hypnotist and how to spot a phony.

Reach your goals with hypnosis-it's safe, it's easy, and it works!

Roberta Temes

Vodele Tener



**title:** The Complete Idiot's Guide to Hypnosis

author: Temes, Roberta.

publisher:Penguinisbn10 | asin:0028636600print isbn13:9780028636603ebook isbn13:9780585243788

language: English

**subject** Hypnosis--Handbooks, manuals, etc, Autogenic training,

Hypnosis--Therapeutic use--Popular works.

publication date: 2000

**Icc:** RC495.T46 2000eb


**ddc:** 615.8512

**subject:** Hypnosis--Handbooks, manuals, etc, Autogenic training,


Hypnosis--Therapeutic use--Popular works.

cover next page >


#### THE COMPLETE IDIOT'S REFERENCE CARD



Page ac



Page i



Hypnosis

by Roberta Temes, Ph.D.

# alpha books

Macmillan USA, Inc. 201 West 103rd Street Indianapolis, IN 46290 A Pearson Education Company

Page ii

Copyright ã 2000 by Roberta Temes, Ph. D.

All rights reserved. No part of this book shall be reproduced, stored in a retrieval system, or transmitted by any means, electronic, mechanical, photocopying, recording, or otherwise, without written permission from the publisher. No patent liability is assumed with respect to the use of the information contained herein. Although every precaution has been taken in the preparation of this book, the publisher and author assume no responsibility for errors or omissions. Neither is any liability assumed for damages resulting from the use of information contained herein. For information, address Alpha Books, 201 West 103rd Street, Indianapolis, IN 46290.

THE COMPLETE IDIOT'S GUIDE TO & Design are registered trademarks of Macmillan USA, Inc.

International Standard Book Number: 0-02-863660-0

Library of Congress Catalog Card Number: Available upon request.

03 02 01 00 4 3 2 1

Interpretation of the printing code: the rightmost number of the first series of numbers is the year of the book's printing; the rightmost number of the second series of numbers is the number of the book's printing. For example, a printing code of 00-1 shows that the first printing occurred in 2000.

Printed in the United States of America

Note: This publication contains the opinions and ideas of its author. It is intended to provide helpful and informative material on the subject matter covered. It is sold with the understanding that the author and publisher are not engaged in rendering professional services in the book. If the reader requires personal assistance or advice, a competent professional should be consulted.

The author and publisher specifically disclaim any responsibility for any liability, loss or risk, personal or otherwise, which is incurred as a consequence, directly or indirectly, of the use and application of any of the contents of this book.

< previous page

page\_ii

next page >

Page iii

Alpha Development Team

Publisher *Marie Butler-Knight* 

Editorial Director *Gary M. Krebs* 

Associate Managing Editor Cari Shaw Fischer

Acquisitions Editor Jessica Faust

Development Editors Phil Kitchel Amy Zavatto

Assistant Editor *Georgette Blau* 

**Production Team** 

Development Editor Doris Cross

Production Editors Robyn Burnett Michael Thomas

Copy Editor Susan Aufheimer

Cover Designer *Mike Freeland* 

Photo Editor *Richard H. Fox* 

Illustrator *Jody P. Schaeffer* 

Book Designers Scott Cook and Amy Adams of DesignLab

Indexer *Chris Wilcox* 

Layout/Proofreading John Etchison Gloria Schurick

## CONTENTS AT A GLANCE

Part 1: What Is Hypnosis?	1
1 Mind over Matter What hypnosis can do for you, and how to tell if you've already experienced hypnosis without knowing it.	3
2 You Are in a Trance Everything you always wanted to know about hypnosis but were too mesmerized to ask.	17
3 Look into My Eyes A complete hypnotic session from beginning to end.	27
4 Strange Things Are Happening Interesting experiences you can have while in a hypnotic trance.	41
5 Magnetism and Mesmerism The history of hypnosis from ancient times until today.	53
Part 2: The Healthy You	67
6 You Are Feeling Sleepy How to use hypnosis to fall asleep, stay asleep, and awaken replenished at just the right time.	69
7 You Don't Want Dessert Hypnosis to control your food intake and change your eating habits once and for all.	83
8 A Trance a Day Keeps Cigarettes Away How to finally quit smoking for good, and how a hypnotist can tell if you're using nicotine as medicine.	97
9 Hypnosis to Stop Drinking and Drugging Using hypnosis to overcome addictions to drugs and alcohol.	111
10 Nail-Biting and Other Nasty Habits How hypnosis can help you get rid of bad habits and develop good new habits.	127
Part 3: The New You	143
11	
Learning to Spell While Under the Spell  How to identify your learning style and how to use hypnosis to master new subjects, stay calm before and during tests, and talk to teachers.	145

12
Wide-Ey
Han to

Wide-Eyed at Work

How to use hypnosis to smooth out the rough spots in your workplace, and how ad agencies use hypnosis.

159

### 13

Having Fun Automatically

How to improve your social life and determine if your shyness needs medical attention or can be eased with hypnosis.

173

### 14

Becoming Game at Your Game

Improving athletic performance with hypnosis, and an interview with football great *Jim Taylor*.

187

### 15

Throw Out the Viagra

Using hypnosis to have more fun in bed, and an interview with sex educator Dr. Beverly Whipple.

199

## 16

Children and Hypnosis

Hypnotic techniques that are perfect for helping your child face the challenges of growing up.

211

### Part 4: Get Well Soon

225

# 17

Hypnosis and Patient Care

How to make hypnosis your ally in the doctor's office and in the hospital.

227

#### 18

Pregnancy and Childbirth

How hypnosis can help you from conception through your first days home from the hospital with your baby, plus a detailed script to use during delivery.

241

## 19

In the Operating Room

How to relax before surgery, begin healing during your operation, and have a rapid, pain-free recovery.

255

#### 20

Open Wide

Using hypnosis for dental work, including the treatment of tooth grinding and clenching.

267

#### 21

Hypnosis and Pain Control

Hypnotic methods of reducing and eliminating pain.

281

#### Part 5: Another Side of Hypnosis

295

#### 22

Quack Like a Duck

Hypnosis as entertainment in nightclubs and on television, and hypnosis as depicted in the movies.

297

### 23

You Once Were a Duck

The dangers of using hypnosis to recover your hidden memories and to look for your

< previous page

page\_v

next page >

< previous page	page_vi	ne	xt page >
			Page vi
Part 6: You're on Your Own		325	
24 Do-It-Yourself Inductions Step-by-step instructions to put ye	ourself into a hypnotic trance.	327	
25 Do-It-Yourself Scripts What to say to yourself when you	're in a trance.	341	
26 Locating a Trustworthy Hypnotis Where to look for a hypnotist, and	t d what to look for when you find one.	357	
Appendixes			
A Your Prescription for a Stress-Fre	ee Day	369	
B Hypnosis on the Web		371	
C Further Reading		373	
D Finding a Hypnotist		375	
E Glossary		379	
Index		383	

page\_vi

next page >

< previous page

13

17

_		 	~
(1)	ON	7 1	тс
		 7. I N	1.7

Take This Quiz

2 You Are in a Trance

Part1: What Is Hypnosis?	1
1 Mind over Matter	3
	4
Why Would I Want to Be Hypnotized?	-
What Exactly Is Hypnosis, Anyway?	5
	5
Hypnosis Is Not Meditation	
Hypnosis Is Not Psychotherapy	6
	6
Hypnosis Is Not Relaxation	
Hypnosis Is Not Sleep	6
71	7
Hypnosis Is a Tool	
Can I Be Hypnotized?	7
	9
Still Unsure If You Can Be Hypnotized?	
Who Cares How Hypnotizable I Am?	10
who cares now hyphotizable 17th.	11
How Does Hypnosis Work?	
	12
Reframing: Making Old Pictures New	

What Does It Feel Like to Be Hypnotized?	1/
	19
Vanity, Vanity	20
What Will I Look Like While I'm "Under"?	
What Will I Say While I'm "Under"?	20
What Whi I bay While I'm Chaci .	21
What Will I Do While I'm "Under"?	22
What If I Get Stuck in a Trance?	22
	22
How Long Do Suggestions Last?	23
How Often Will I Be Tempted to Resume This Behavior?	
How Often Will Others Tempt Me to Resume This Behavior?	23
The World Will Guides Tempt Me to Resume This Benavior	23
Is Your Hypnotist a Good Communicator?	24
Is Your Hypnotist Using the Right Technique for You?	<i>2</i> <del>4</del>
	25
How Will I Know If It Took?	
Look into My Eyes	27
Welcome to Hypnosis	27
	28
You Are Going Under	

< previous page	page_viii		next page >
			Page viii
Staying Under		30	
		31	
Coming Out of It		22	
The Hypnosis Session		32	
		32	
Interview		33	
Writing the Script		33	
T. 1		33	
Induction		35	
Deepening			
Hallucinations		35	
		37	
Reading the Script		38	
Familiar Words		30	
		39	
Forced Choice		39	
Posthypnotic Suggestions			
Reawakening		40	
4			
Strange Things Are Happening		41 41	
Seeing the Future			
Examining the Past		44	
Examining the Last		45	

	Undoing Trauma	
		46
	Remembering Forgotten Feelings	48
	Crossing the Affect Bridge	48
		48
	Here and There	49
	Hallucinations	
	It's What Time?	50
		50
	Freeze!	51
	Finger Talking	
	No Feelings	52
5 M	agnetism and Mesmerism	53
1016	agnetism and iviesmensm	53
	Long Ago	<b>5</b> 4
	Touch	54
		54
	Magnets	55
	Heavenly Bodies	
	Father Johann Joseph Gassner	55
		56
	Franz Mesmer	56
	Mesmer's Ideas	-
	Mesmer Moves to Paris	57
		58

Franz Mesmer's Legacy	
	59
Hypnosis in France in the Early 1800s	
	60

Hypnosis in England in the 1800s

< previous page	page_viii	next page >
-----------------	-----------	-------------

Davyn's Early Light	75
Dawn's Early Light	75
What About Exercise?	
Can Food Help or Hurt?	76
Hypnosis to the Rescue	76
Tryphosis to the Research	76
Visualizations	77
Establishing a Bedtime Ritual	
Suggestions	78
	78
Literally Speaking	78
Imagery	79
Hypnosis for Nightmares	1)
Creating Your Personalized Sleep Script	80
7 You Don't Want Dessert	83
	83
You and Your Genes	86
The Skinny on Fat	00
Habits, Habits	88
Habit Pairs	90
	90
Eating When You Are Not Hungry	91
Think Like a Thin Person	

< previous page	page_x		next page >
			Page x
		92	
Getting with the Program		93	
Portion Control			
Estina Libra Thin Dansan		93	
Eating Like a Thin Person		94	
Your Personalized Weight-Loss Script			
Alta-marka Audioridia		94	
Alternate Activities		95	
Make a List			
What About Exercise?		95	
what About Exercise?		95	
Visualizations			
8 A Trance a Day Keeps Cigarettes Away		97	
		97	
You and Your Nicotine		99	
Self-Medication			
		101	
Getting Ready to Quit		101	
Gradually Cutting Down			
Tarakina Wasa Carakina		102	
Tracking Your Smoking		103	
Cold Turkey			
Districtions		104	
Distractions		105	

	The Patch	
		105
	Acupuncture	
	Aversion	106
		106
	Your Plan	
	Writing a Soriet Just for You	107
	Writing a Script Just for You	109
	Almost There	
9 Hy	ypnosis to Stop Drinking and Drugging	111
		111
	Fred and Carol, Anthony and Tina	110
	Fred	112
		114
	Carol	
	Anthony	114
		115
	Tina	
	Triggers	117
	IIIggeis	118
	Hypnotic Techniques for Substance Abusers	
	Audio Tapes	118
	Audio Tapes	118
	Age Regression	
	Symbolo	119
	Symbols	120
	Age Progression	
		120

The Power of Alcohol

< previous page page\_x next page >

< previous page	page_xi	next page >
		Page xi
		123
Higher Powers and Powerful Hires: A	A and Hypnosis	
Hypnosis for Addiction Prevention		124
10		
Nail-Biting and Other Nasty Habits		127
TT 1 % TT 1 % TT 1 %		128
Habits, Habits, Habits		128
The Worry Habit		120
·		130
Your Worry Pathway		
		131
The Phobia Habit		105
Hair-Pulling		135
Tium Tuming		136
Nail-Biting		
		137
Literally Speaking		
		138
More Habits		138
Developing the Exercise Habit		136
		138
Indirect Suggestions		
		139
Habit Pair		
Writing Vour Personal Habit Corint		139
Writing Your Personal Habit Script Part 3: The New You		143
11		
Learning to Spell While Under the Spell		145
		145

How Do You Learn?	
	148
Hypnotic Suggestions for Your Learning Style	
The Kinesthetic Learner	148
The Kinesthette Learner	149
The Visual Learner	
	149
The Linguistic Learner	149
Tests	117
	150
Studying	150
Staying Calm	150
	152
Classmates	
Who Took the Grater?	152
	153
Stop That Teasing!	
Take a Hike	154
Take a Tilke	155
The Unspeakable	
	157
Talking to Teachers 12	
Wide-Eyed at Work	159
Getting the Job	159
	162
Keeping the Job	

Page xii   164   Public Speaking   165   Enjoying Yourself at Work   166   Writer's Block   167   Dancer's Droop   169   Hypnosis and Your Toothpaste   170   Getting Along with Your Coworkers   13   Having Fun Automatically   173   173   173   174   Making Friends   174   Making Friends   178   Keeping Friends   180   Social Situations   180   Intimate Gatherings   181   Large Crowds   182   Serious Shyness   185   Hypnotic Suggestions to Enjoy Socializing   14   Becoming Game at Your Game   187	< previous page	page_xii	n	ext page >
Public Speaking       165         Enjoying Yourself at Work       166         Writer's Block       167         Dancer's Droop       169         Hypnosis and Your Toothpuste       170         Getting Along with Your Coworkers       173         Having Fun Automatically       173         Friendships       174         Making Friends       178         Keeping Friends       180         Social Situations       180         Intimate Gatherings       181         Large Crowds       182         Serious Shyness       185         Hypnotic Suggestions to Enjoy Socializing       184         Becoming Game at Your Game       187				Page xii
Enjoying Yourself at Work  166 Writer's Block 167 Dancer's Droop 169 Hypnosis and Your Toothpaste 170 Getting Along with Your Coworkers 13 Having Fun Automatically 173 Friendships 174 Making Friends 178 Keeping Friends 180 Social Situations 180 Intimate Gatherings 181 Large Crowds 182 Serious Shyness 185 Hypnotic Suggestions to Enjoy Socializing 14 Becoming Game at Your Game 187			164	
Enjoying Yourself at Work   166  Writer's Block   167  Dancer's Droop   169  Hypnosis and Your Toothpaste   170  Getting Along with Your Coworkers   13  Having Fun Automatically   173  Friendships   174  Making Friends   178  Keeping Friends   180  Social Situations   180  Intimate Gatherings   181  Large Crowds   182  Serious Shyness   185  Hypnotic Suggestions to Enjoy Socializing   14  Becoming Game at Your Game   187	Public Speaking		165	
166   Writer's Block	Enjoying Yourself at Work		103	
167   Dancer's Droop			166	
Dancer's Droop	Writer's Block			
169   Hypnosis and Your Toothpaste			167	
Hypnosis and Your Toothpaste  Getting Along with Your Coworkers  13 Having Fun Automatically 173 Friendships 174 Making Friends 178 Keeping Friends 180 Social Situations 180 Intimate Gatherings 181 Large Crowds 182 Serious Shyness 185 Hypnotic Suggestions to Enjoy Socializing 14 Becoming Game at Your Game 187	Dancer's Droop		169	
Getting Along with Your Coworkers         13         Having Fun Automatically       173         Friendships       174         Making Friends       178         Keeping Friends       180         Social Situations       180         Intimate Gatherings       181         Large Crowds       181         Serious Shyness       182         Hypnotic Suggestions to Enjoy Socializing       145         Hypnotic Suggestions to Enjoy Socializing       14         Becoming Game at Your Game       187	Hypnosis and Your Toothpaste		107	
13			170	
Having Fun Automatically 173 173 Friendships 174 Making Friends 178 Keeping Friends 180 Social Situations 180 Intimate Gatherings 181 Large Crowds 182 Serious Shyness 185 Hypnotic Suggestions to Enjoy Socializing 14 Becoming Game at Your Game 187				
Friendships  174  Making Friends  178  Keeping Friends  180  Social Situations  180  Intimate Gatherings  181  Large Crowds  182  Serious Shyness  185  Hypnotic Suggestions to Enjoy Socializing  14  Becoming Game at Your Game  187			173	
Making Friends  178  Keeping Friends  180  Social Situations  180  Intimate Gatherings  181  Large Crowds  182  Serious Shyness  185  Hypnotic Suggestions to Enjoy Socializing  14  Becoming Game at Your Game  187			173	
Making Friends  Keeping Friends  180  Social Situations  180  Intimate Gatherings  181  Large Crowds  182  Serious Shyness  185  Hypnotic Suggestions to Enjoy Socializing  14  Becoming Game at Your Game  178	Friendships		174	
Keeping Friends  180 Social Situations  180 Intimate Gatherings  181 Large Crowds  182 Serious Shyness  185 Hypnotic Suggestions to Enjoy Socializing  14 Becoming Game at Your Game  187	Making Friends		1/4	
Social Situations  180  Intimate Gatherings  181  Large Crowds  182  Serious Shyness  185  Hypnotic Suggestions to Enjoy Socializing  14  Becoming Game at Your Game  187	<u>G</u>		178	
Social Situations  180  Intimate Gatherings  181  Large Crowds  182  Serious Shyness  185  Hypnotic Suggestions to Enjoy Socializing  14  Becoming Game at Your Game  187	Keeping Friends			
Intimate Gatherings  181  Large Crowds  182  Serious Shyness  185  Hypnotic Suggestions to Enjoy Socializing  14  Becoming Game at Your Game  187	G : 1 G''		180	
Intimate Gatherings  181  Large Crowds  182  Serious Shyness  185  Hypnotic Suggestions to Enjoy Socializing  14  Becoming Game at Your Game  187	Social Situations		180	
Large Crowds  182 Serious Shyness  185 Hypnotic Suggestions to Enjoy Socializing  14 Becoming Game at Your Game  187	Intimate Gatherings			
Serious Shyness  185  Hypnotic Suggestions to Enjoy Socializing  14  Becoming Game at Your Game  187			181	
Serious Shyness  185  Hypnotic Suggestions to Enjoy Socializing  14  Becoming Game at Your Game  187	Large Crowds		100	
Hypnotic Suggestions to Enjoy Socializing  14 Becoming Game at Your Game  185  187	Serious Shyness		182	
14 Becoming Game at Your Game 187	23223 23 22-3		185	
Becoming Game at Your Game 187	Hypnotic Suggestions to Enjoy Socializin	g		
			187	
	-		187	
Hypnosis on the Field	Hypnosis on the Field			

	189
Visualizations	190
Hypnotic Suggestions for Your Game	
	192
Peak Performance	
	193
Football	
GL.::	194
Skiing	195
Golf	175
	196
Gymnastics	
	197
Weightlifting	
Indoor Comes	197
Indoor Games	198
Jeopardy!	170
15	
Throw Out the Viagra	199
Mixed Messages	199
Mined Messages	201
Improving Your Sex Life	
	205
Expanding Your Options	
	208
Too Much of a Good Thing	200
Dr. Whipple Speaks	208
21. The openio	210
Suggestions for a Better Sex Life	

Page xi  16 Children and Hypnosis  211 Imagination  212 Saying No to "Yes, Master"  212 Parents and Hypnosis  212 Hypnotic Communications  213 Parents in the Hypnotist's Office	ii
Children and Hypnosis  211  Imagination  212  Saying No to "Yes, Master"  212  Parents and Hypnosis  212  Hypnotic Communications  213  Parents in the Hypnotist's Office	
Imagination  212 Saying No to "Yes, Master"  212 Parents and Hypnosis  212 Hypnotic Communications  213 Parents in the Hypnotist's Office	
Saying No to "Yes, Master"  212 Parents and Hypnosis  212 Hypnotic Communications  213 Parents in the Hypnotist's Office	
Saying No to "Yes, Master"  212 Parents and Hypnosis  212 Hypnotic Communications  213 Parents in the Hypnotist's Office	
Parents and Hypnosis  212  Hypnotic Communications  213  Parents in the Hypnotist's Office	
Hypnotic Communications  212  Parents in the Hypnotist's Office	
Hypnotic Communications  213  Parents in the Hypnotist's Office	
Parents in the Hypnotist's Office	
Parents in the Hypnotist's Office	
214	
Kids in the Hypnotist's Office	
214	
Groups of Kids 215	
Children One at a Time	
217	
Confusion and Distraction	
Inductions for Children	
221	
Security Blankets	
222	
Child, Heal Yourself Part 4: Get Well Soon 225	
17	
Hypnosis and Patient Care 227	
Procedures and Programs	
228	
Trouble with Your Lungs?	
228	

	Trouble with Your Stomach?	
		229
	Need an MRI?	
	Emergency Medicine	230
	Emergency Medicine	232
	Nurses	
		235
	Burns	
	Warts	236
	waits	236
	Rehabilitation	
		237
	Musical Script	
	Mental Rehearsal	237
	Wiental Renearsal	237
	Using Hypnosis in Cancer Treatment	
18 Pre	egnancy and Childbirth	241
	g	241
	Getting Pregnant	
		242
	How Can Hypnosis Help You Get Pregnant?	243
	Congratulations, You're Pregnant	243
		243
	No More Nausea	
		244
	No More Premature Babies	245
	No More High Blood Pressure	<b>4</b> <del>1</del> J
		245
	No More Extra Weight	

< previous page	page_xiv		next page >
			Page xiv
		245	
Childbirth		245	
Hypnotic Preparation			
		248	
Learning How to Deliver		249	
The Late Baby		249	
		250	
Scripts		252	
Home with Baby		252	
19		255	
In the Operating Room		255 255	
Your Thoughts Can Affect Your Body			
		256	
Relax Before Surgery		257	
Relax During Surgery		23 /	
		257	
Going Home		257	
Communicating with Your Surgeon		231	
		260	
Every Word Counts		260	
Communicating in the Operating Room		260	
		262	
Hypnotic Suggestions			
More Presurgical Suggestions		263	
		263	

	Relief from Anxiety	
	·	264
	Relief from Bad Memories	
		264
	Benefits of Hypnosis	
		266
	Home from the Hospital	
20 Ope	en Wide	267
		267
	Scared of the Dentist?	
		268
	Name Your Fear	260
	Dan Goes Kayaking	269
	Dan Goes Rayaking	270
	Carolyn Goes Numb	
		272
	Rapid Inductions	
		273
	In the Dentist's Chair	
	Children in the Dentists Chain	274
	Children in the Dentist's Chair	275
	Try This and Amaze Your Dentist	213
		275
	Do You Grind Your Teeth?	
		277
	Suggestions	
		278
	Do You Know Your Dental Specialist?	
21 Hy <sub>1</sub>	pnosis and Pain Control	281
		281
	The Mysteries of Hypnosis	
		282

Pain and Suffering

< previous page

page\_xiv

next page >

## Placebo for Pain Control

	293
Placebo for Prostate Problems	
Part 5: Another Side of Hypnosis	295
22 Dugals Lilsa a Dugls	207
Quack Like a Duck	297
Un on the Stage	298
Up on the Stage	200
Companing the Audience	299
Screening the Audience	200
Arm Levitation	299
Arm Levitation	200
Eva Ball Evansia	300
Eye-Roll Exercise	200
Evalid Chia	300
Eyelid Glue	200
Embedded Commands	300
Embedded Commands	201
Enthusiastic Volunteers	301
Entitusiastic volunteers	301
Watch Outl I Was a Store Volunteer	301
Watch Out! I Was a Stage Volunteer	301
Cladus Sings a Song	301
Gladys Sings a Song	302
Ellen Is Puzzled	302
Elleli is i uzzieu	302
Stuie Crawls, Hops, and Whistles	302
Stule Clawls, Hops, and Winsties	303
Lois Reacts to a Pinch	303
Lois Reacts to a Finch	304
The Dangers of Stage Hypnosis	304
The Dangers of Stage Hypnosis	205
A Lawsuit	305
A Lawbuit	205
Hypnotizing a Group	305
Hypnotizing a Group	

307

Are They Faking?

308

Hypnosis on the Big Screen

< previous page

page\_xv

< previous page	page_xvi	next page >
		Page xvi
23 You Once Were a Duck	3	11
	3	11
How Many Lives Have You Lived?		
Age Regression	3	13
Age Regression	3	14
Remembering Too Much		
	3	15
Can You Create Memories?	_	
I Saw It, I Know I Saw It	3	17
1 Saw It, 1 Know 1 Saw It	3	17
After the Fact		
	3	18
Recovering Hidden Memories	2	10
Are There Any Dangers in Hypnosis?	3	19
7 6 71	3	19
When the Unbelievable Is Believed		
	3	20
The Ingram Family	3	21
What Really Happened?	3	21
	3	22
How Could This Happen?		
Hymnosis and the Leave	3	23
Hypnosis and the Law Part 6: You're on Your Own	3	25
24	3	<i></i>
Do-It-Yourself Inductions		27
Why Do It Yourself?	3	27
my Do R Tourseit.	3	28

328
329
329
329
329
330
331
331
331
332
332
332
332
332
333
333
334

	335
Beginning the Induction	
	336
Were You Hypnotized?	
<b>71</b>	
	336
Awakening	

< previous page	page_xvi	next page >

# Scripts

	347
What's Your Problem?	2.47
Steps to the Solution	347
Visualizing	347
Visualizing	348
Details, Details	349
Reawakening	317
Your Turn	349
	351
Stories	352
A Metaphoric Story	353
What About Tapes?	333
Making Your Own Tape	354
Training Tour Own Tape	355
The Value of Self-Hypnosis	
26 Locating a Trustworthy Hypnotist	357
Psychologists, Psychiatrists, Psychotherapists	357
Provide and the second	358
Psychiatrists	358
Psychologists	250
Social Workers	358
Psychotherapists and Other Hypnosis Professionals	359
1 Sychomorapists and Other Hyphosis Horessionals	359

What Kind of Treatment Do You Need?

360
Hypnosis or Hypnotherapy?

361
Case Studies

362
The Politics of Hypnosis

< previous page

page\_xvii

< previous page	page_xviii	next page >
		Page xviii
	363	
Lay Hypnotists	2.64	
How Does a Hypnotist Learn to Hypnotize?	364	
How Boes a Hyphotist Leath to Hyphotize:	364	
Academic Societies		
	365	
Training Schools		
	365	
Membership Organizations		
How Do I Find a Hypnotist?	366	
How Do I Find a Hypnotist?	367	
Dangers		
	368	
The Last Word		
Appendixes		
A Your Prescription for a Stress-Free Day	369	1
В		
Hypnosis on the Web	371	
C Further Reading	373	
D Finding a Hypnotist	375	
E		
Glossary	379	
Index	383	
< previous page	page_xviii	next page >

Page xix

#### **FOREWORD**

Hypnosis: It happens to us all, young and old, in everyday life and on special occasions. It is a state of being fully absorbed and attentive to such a degree that occurrences in the outside world become less important. It feels good to be in hypnosis. Besides, hypnosis can be used successfully to reduce fears, anxieties, and pain; to overcome undesirable habits; and to pursue self-set goals. Hypnosis provides the means to accept the stresses of the modern world more easily.

Dr. Temes has accomplished an admirable task: explaining in easily understood terms the nature, uses, and potential benefits of hypnosis. Beyond that, there are gems for those experienced in hypnosis; useful hints and wordings for the healthcare professional who applies hypnosis; and for the consumer, guidance in avoiding mishaps in the exploration of the hypnotic state and selecting the appropriate professional to apply the process.

She also explains the difference between therapeutic hypnosis and what stage hypnotists do to entertain an audience, and contrasts the many dark images of hypnosis in movies with hypnosis that helps people improve their lives.

The book is easy to understand, using enlightening stories about resolution of clients' problems, and all in plain English. I found the reading of this book to be relaxing, instructive, inspiring, and absorbingin a word, hypnotic.

ELVIRA V. LANG, M.D.

Elvira V. Lang, M.D., is Associate Professor of Radiology and Medicine, Harvard Medical School and Director of Cardiovascular and Interventional Radiology, Beth Israel Deaconess Medical Center, Boston.

< previous page

page\_xix

Page xx

#### INTRODUCTION

Hypnosis is amazing. For centuries hypnosis has gone in and out of vogue. Now, at the Millennium, there's finally sufficient scientific evidence, real hard data, that proves its effectiveness. So, at last, it's here to stay. I've seen my clients use hypnosis successfully for everything from conquering stage fright, to having a painless tooth extraction, to winning a tennis match. There's even some recent research that suggests that hypnosis may strengthen your immune system. Please use this book to discover all the ways that hypnosis can enhance your life.

## How to Use This Book

Are you curious about hypnosis? Read Part 1, "What Is Hypnosis?" to find out what hypnosis really isand is not. Your questions will be answered. You'll find out what it feels like to be "under," and why you cannot get stuck in a trance. Part 1 also includes the history of hypnosis.

Part 2, "The Healthy You," tells you how hypnosis can help you quit smoking, stop biting your nails, and get rid of other unwanted habits and phobias. You'll learn how to use hypnosis to get a good night's sleep and to stop drinking, drugging, or overeating. Yes, hypnosis can get you to lose weight, too!

If you're looking for self-improvement see Part 3, "The New You." Hypnosis can help you improve your golf game, your sex life, your social life, and more. You'll never again be nervous before taking a test or making a speech. Do you have children? You'll be amazed when you read the chapter on kids and hypnosis.

Don't even think of having an operation, or any other medical procedure, before reading Part 4, "Get Well Soon." It brings you up-to-the-minute medical information from the research labs. You'll learn how to use hypnosis to heal yourself.

Part 5, "Another Side of Hypnosis," reveals the secrets of the hypnotists you see on TV, and also explains how hypnosis is used to dig up old memories.

Part 6, "You're on Your Own," teaches you how to hypnotize yourself and how to locate a trustworthy hypnotist in your area.

I know you'll benefit from reading this book. Good luck.

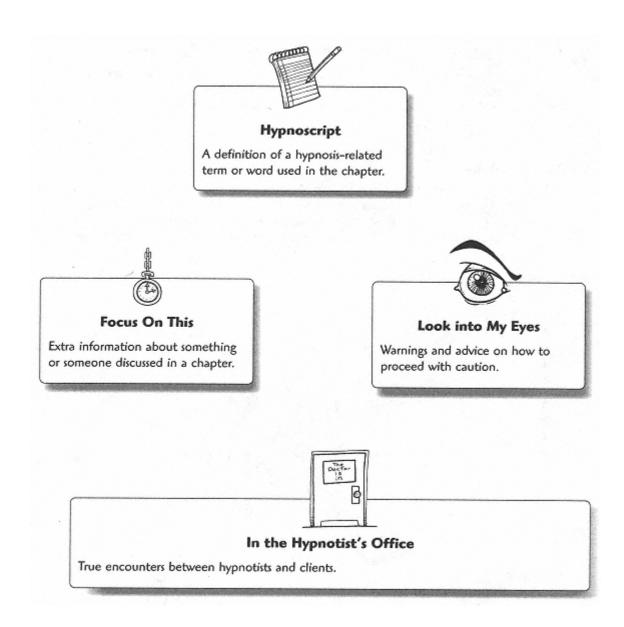
#### Extras

Hypnosis is fascinating and, well, it's mesmerizing, too. You'll discover even more about hypnosis when you read the sidebars. Every chapter has many, many sidebars, and you'll see four different types:

< previous page

page\_xx

Page xxi



## Acknowledgments

Special thanks and appreciation to (in alphabetical order) Sheree Bykofsky, my agent; Doris Cross, my development editor; Melvin Gravitz, Ph.D., hypnosis scholar and historian; David Lyons, husband extraordinaire; Ellen Newman, movie maven; Terry O'Brien, second movie maven; Samuel Perlman, D.D.S., technical reviewer and dentist/hypnotist; Eli Spielman, wordsmith.

Page xxii

Special Thanks to the Technical Reviewer

The Complete Idiot's Guide to Hypnosis was reviewed by an expert who double-checked the accuracy of what you'll learn here, to help us ensure that this book gives you everything you need to know about hypnosis. Special thanks are extended to Samuel Perlman, D.D.S.

#### **Trademarks**

All terms mentioned in this book that are known to be or are suspected of being trademarks or service marks have been appropriately capitalized. Alpha Books and Macmillan USA, Inc. cannot attest to the accuracy of this information. Use of a term in this book should not be regarded as affecting the validity of any trademark or service mark.

< previous page


page\_xxii

# PART 1 WHAT IS HYPNOSIS?

Curious about hypnosis? Scared of hypnosis? Want to know what it's all about? These chapters are for you.

You'll find out exactly what goes on in a hypnosis sessionwhat it feels like, what you do, and what the hypnotist does. The mysteries of the hypnotic process are revealed and completely explained.


Also in Part 1, you'll meet the forerunners of modern hypnotists, including Mr. Mesmer!



< previous page

page\_1

Chapter 1 Mind over Matter



## In This Chapter

- Reaching your goals with hypnosis
- Hypnosis as mind/body medicine
- Can you be hypnotized?
- Understanding how hypnosis works
- Find out how hypnotizable you are

Fifty years ago hypnotists were entertainers who persuaded your Uncle Bill to quack like a duck in a night club. One hundred years ago hypnotists were called charlatans, and during the Middle Ages a hypnotist was considered a witch.

Today's hypnotist is likely to be a physician, a psychologist, a university researcher, or a nurse, and to be employed in the emergency room of Jefferson Hospital in Louisiana, at the figure skating pavilion in the Olympics, or at the local weight-control center. Today, hypnosis is a respected technique.

While it's a serious therapeutic technique, hypnosis is also a pleasant and calming experience, and you'll be delighted when you realize that it can help you transform yourself.

Why Would I Want to Be Hypnotized?

Hypnosis can help you reach your goals.

- "In your personal life. Perhaps you want to stop smoking, or maybe you need motivation to start exercising?
- "In your work life. Thinking about making a dynamic sales presentation, or do you need help so you won't arrive late at meetings?
- "In your family life. Perhaps you want to have more patience for Suzy, or do you want to remember to take out the trash every night?
- "In your recreational life. Do you want to improve your golf game or concentrate better at bridge?

Hypnosis can help you have better health.

Hypnosis is often the treatment of choice for certain health and emotional problems because it is noninvasive (nothing gets inserted into your body), it is not a drug (therefore no side effects), and it is relatively inexpensive since one or two sessions can usually do the trick. Health maintenance organizations and other managed care groups are finally getting the idea that hypnosis should be the first treatment to try, not the last.



#### Focus On This

Dr. Gerard Sunnen of the New York University School of Medicine calls hypnosis "the most potent nonpharmacological relaxing agent known to science." He will prescribe hypnosis before prescribing a tranquilizer!

Hypnosis is the original mind/body medicine. During hypnosis a health professional suggests that you experience particular changes in your ideas or your future actions. The suggestions that are spoken to you are called hypnotic suggestions.

A dentist may use hypnosis to calm a fearful patient, ease dental surgery, and stop nighttime tooth grinding. I use hypnosis in my psychotherapy practice when a client wants to stop an unwanted habit. Smoking and nail biting are the two habits I'm most often asked to eradicate, but eating too much junk food comes in as a close third. Clients also request hypnosis to fall asleep easily or have peak performance during an athletic competition.

I'll discuss all these situations, and more, in later chapters of this book.

Clinical hypnosis helps you to regulate your behavior, alter your thoughts, and use your mind to control your body. Try it to treat your stress, or phobia, or painyou'll wish you had tried it earlier. Clinical hypnosis is a much-underutilized therapeutic tool.



## In the Hypnotist's Office

Last week was a typical week in my office. I hypnotized the following people: a pregnant woman to help her get through childbirth; a businessman who was nervous about delivering a sales presentation; a teenager who was afraid of elevators; and an attorney who wanted to improve her concentration and memory. All these uses of hypnosis fall under the category of clinical hypnosis, which is a procedure practiced by a health professional, using words only, to encourage a patient to make a specific change in behavior or attitude.

## What Exactly Is Hypnosis, Anyway?

Now that you know how wonderful it is, you'd like to know what it is and how it works, right? You are not alone.

Researchers at the National Institutes of Health (NIH) in Washington, D.C., are conducting studies to figure out how and why hypnosis works, and exactly what it is. There are many theories and, as in other areas of human research, some theories contradict others. No one really knows what hypnosis is. But we do know what it is not.

#### Hypnosis Is Not Meditation

Here is a list showing the differences between meditation and hypnosis.

	Meditation	Hypnosis
1.	To focus on yourself	To focus on some thing outside yourself
Motivation		
2. Goal	No goal	To enjoy having to change your behavior
3. Process	Enter an altered state and then focus on	Enter an altered state and then receive
	yourself	suggestions

In hypnosis you get to the meditative state and then go ahead to do some work on yourself by changing a thought, idea, or behavior. In meditation you simply stay in that meditative state.

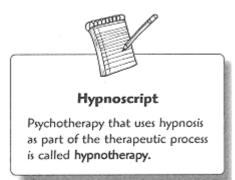
< previous page

page\_5

## Hypnosis Is Not Psychotherapy

Hypnosis is a techniqueit is not a therapy. *Hypnotherapy* is psychotherapy that uses hypnosis as part of its treatment in an effort to uncover events from your past that may be influencing your present thoughts. Hypnosis is not hypnotherapy.

Hypnosis Is Not Relaxation



Contrary to popular belief, it is not necessary for you to be relaxed during hypnosis. Although most clients like to feel rested and comfortable during their sessions, occasionally someone comes in for hypnosis who warns me, "I hate to relax. Don't ask me to slow down." I then stay away from all words having to do with relaxation, and instead talk about the adventure of hypnosis and the fun of going places and having new experiences. It's easier for the hypnotist if you're calm, but hypnosis can be ac-complished quite successfully while you're tense, upset, or unhappy.

## Hypnosis Is Not Sleep

*Hypnos* is the Greek word for sleep, so we know that centuries ago hypnosis was thought to be a sleep state. The differences and similarities between sleep and hypnosis are shown in the following chart.

Sleep Hypnosis

Eyes closed Eyes may be closed, but can remain open Body relaxed Body usually relaxed, but can be instructed to

become tense

No attention paid to surrounding

No attention paid to surrounding environment

environment

Will not hear conversations

Will hear hypnotist's voice

Usually move around Remain still; too much effort to move No ability to concentrate Extremely high ability to concentrate

EEG studies show brain waves of sleep EEG studies show brain waves have high alpha

have little alpha activity activity, indicative of alertness

During sleep you drift off, while during hypnosis you are alert and interested in the mental adventure you are having. Hypnosis may look like sleep because you might be told to concentrate on an image in your mind and it is easier to do that if you close

your eyes. But, even though your eyes are closed and you may sit motionless on the chair, you are actually extremely alertthe opposite of sleep!

Positron emission tomography (PET) scans of the brain show that hypnosis produces a very specific pattern of brain activity. A PET scan is a medical imaging technique that measures cellular activity in the brain. It is different from a CAT scan, which takes pictures of tissues from different angles for diagnostic purposes. Brain waves are classified into beta, alpha, theta, and delta waves.

- "Beta waves: While you are reading this book you are in beta. Beta means you are alert and awake and aware of your surroundings.
- "Alpha waves: You are in alpha when you are meditating, listening to music, or otherwise slowed down. You are in alpha at the very beginning of sleep.
- "Theta waves: Do you know those few moments before you actually enter sleep? Or those few moments when you are awakening, but not quite with it? You are in theta at those moments. It is the theta brain waves that are apparent when you are hypnotized.
- " Delta waves: Delta is deep sleep. While in delta you will dream and you will replenish yourself.

Hypnosis Is a Tool



#### Focus On This

Frankenstein was right! The brain does need electricity. In Mary Shelley's story, Dr. Frankenstein took parts from dead people to create a body, and then used electricity to charge the brain, bringing the body to life. Today we know that your brain continuously gives off electrical impulses called brain waves, which can be recorded with a device called an electroencephalograph, better known as an EEG machine.

We may not know what the neurology of hypnosis is, but we do know that it is a powerful tool. Just as a surgeon's scalpel may save your life or kill you depending upon the skill of the surgeon, so the hypnotic process is only as good as the ability of the particular hypnotist you've chosen. I'll explain how to check out your hypnotist later on in Chapter 26, "Locating a Trustworthy Hypnotist."

## Can I Be Hypnotized?

You're convincedhypnosis is wonderful. But, you may be thinking:

- " I'm a control freak.
- "I have a strong mind.
- " I'm stubborn.

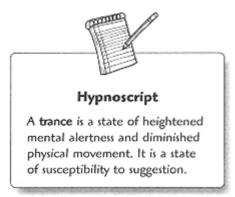
Do you suspect you'll never be able to go under? I have a surprise for youyou've probably already been hypnotized! You may have inadvertently hypnotized yourself.

Most people do. Have you ever:

- "Been engrossed in a book to the extent that when someone called your name you did not hear him or her? And then when you did hear, the voice seemed so far away, so unimportant, so irrelevant to the world you were in the world of the book) that you had to be called many times before you responded. You were focused intently, ignoring the outside world, and thoroughly absorbed in what you were visualizingthat is hypnosis!
- "Driven to your destination and then wondered how you got there? You put your driving on automatic while you paid attention to your inner world. You were oblivious to your surroundingsyou were hypnotized!
- "Concentrated on a project with such focus that you didn't hear the doorbell or the telephone? The project may have been at your desk, or in your workshop, on the computer or at your easel. You were simply doing your thing, and when it was over you were incredulous. You might say, "It can't be six o'clock already. That would mean I was working for four hours; I thought I was there for 20 minutes." Deep absorption in the task at hand and time distortion are both indications of hypnosis.
- "Watched television with such intensity that you felt part of the action? Earlier, I mentioned that relaxation is not absolutely necessary for hypnosis to occur. You are probably not relaxed when watching the Super Bowl, but you might be hypnotized if you're glued to the screen and oblivious to everything around you.

The essence of hypnosis is your intense concentration on one small thing to the exclusion of everything else. When the one thing is your hypnotist's voice giving you useful instructions, then hypnosis becomes a powerful, beneficial experience.

The hypnotist helps you get into an altered state of consciousness, or *trance*, just like when you're intensely watching television, reading, or driving. You are more able to absorb suggestions when you are in that state of deep concentration.



There is another form of inadvertent hypnosis, and that is the hypnosis that occurs when you overhear someone else's hypnotic session. Nine-year-old Jennifer came to my office for hypnosis to help her cope with the kids in her class who teased her. Her mom was with her and wanted to observe the session. Within five minutes both Jennifer and her mom were in a trance.

Years ago there was a popular TV show called *Marcus Welby*, *M.D.*, starring Robert Young as Dr. Welby. On one episode Dr. Welby hypnotized a patient as part of

her medical treatment. When the show ended the NBC switchboard was flooded with calls. "Help, my husband is stuck in a trance," and "What should I do, my daughter is on the couch staring at the television screen?" were typical of the viewers' alarming reports. Of course, no one had any need to worry. All the family member had to do was say, "Wake up now, open your eyes and come out of it. Time to get back to normal." Just a nudge, or a suggestion to become alert, would have been sufficient to rouse the easily hypnotizable folks who responded to Dr. Welby's suggestions for hypnosis.



#### Focus On This

Hypnotizability is the inborn talent you have for hypnosis that determines how deeply you go into an altered state of consciousness during the hypnosis process. How hypnotizable are you? Some researchers suspect that people who are passionate and emotional can achieve deeper states of hypnosis than people who are analytical and critical.

The scriptwriters would have been well advised to include the conclusion of the hypnotic sessionthe part where the doctor instructs the patient to awaken. Uninformed people caught up in the mystique of hypnosis believe it's a very mysterious process and that there's no room for common sense. That's why the viewers panicked, instead of simply telling their hypnotized family members to get up.

## Still Unsure If You Can Be Hypnotized?

There's only one way to find out, and that's to try. The ability to be hypnotized correlates with nothing; it's an aptitude in and of itself. It doesn't matter if you're strong willed or very gullible, smart or slow. You're simply born with a talent for hypnosis. How talented are you? You may be like the 15 to 20 percent of the population born with exceptional talent for hypnosis. If you are in that lucky group, then a hypnotist's voice is the only anesthetic you'll need during surgery. If your talent is minimal, like the 15 to 20 percent of the population at the other end of the scale, you'll be able to use hypnosis to get rid of a bad habit, or to increase your self-confidence. But when you're about to have an operation, be sure there'll be anesthetic dripping into your vein.

Until you try hypnosis you won't know the extent of the talent you were born with. It's a little like playing the piano. You might need only one lesson to be on your way to Carnegie Hall, or you might struggle with years of weekly lessons and daily practicing and remain mediocre. Until you sit on the piano bench and begin to play, you'll have no clue about your potential. After one session of hypnosis, you'll know whether you're like the majority of people, somewhere in the middle, or you have very great or very little hypnosis talent.

For you to be hypnotized you must be smart enough to achieve concentration, and clever enough to know what's good for you. Your unconscious mind will not permit the

acceptance of suggestions that are dangerous. Except in the rarest of circumstanceswhich are discussed in Chapter 22, "Quack Like a Duck," and Chapter 23, "You Once *Were* a Duck"you will do only what is consistent with your belief system. If there's a suggestion that is alien to you and against your values, you'll either get up from the trance or simply not hear that suggestionyour mind will block it out. Throughout the hypnotic procedure you are a willing participant being guided into and through a safe section of your mind.

Although there is no particular personality type that becomes deeply hypnotized, some researchers believe there is a way to predict your hypnotizability. They've identified a biological markersomething about your physical self that remains the same in all circumstances that they believe can predict your ability to go into a trance. The fixed biological marker is the white of your eyes! Experiments indicate that if you can roll your eyes way back into your head so that only the whites are visible, you'll turn out to be very susceptible to hypnosis. The more white in view, the more likely that you'll become deeply hypnotized.

Who Cares How Hypnotizable I Am?



#### Look into My Eyes

If a hypnotist tells you that you need not know the suggestions in advance, and that you should simply trust him or her, gather your coat and walk out the door. No matter how many degrees a professional may have, that person still must earn your trust. Do not assume that the hypnotist will say the right thing to you if he or she is unwilling to go over it ahead of time.

Scientists need to know how hypnotizable their subjects are in order to evaluate their research results. Hypnosis researchers use tests called susceptibility scales to determine the extent to which a person can be hypnotized. The people who agree to participate in the research studies are called subjects. Good subjects are those people who can achieve very deep hypnosis. Hypnosis research is conducted to determine the usefulness of hypnosis for pain control, appetite suppression, and every other behavior mentioned in this book. Claims can be made for the effectiveness of hypnosis only after proper scientific study.

Do you have a very strong mind? Good. It will make it easy for you to accomplish your goal under hypnosis. Hypnosis is a cooperative endeavor. It is not adversarial. Larry blustered into my office saying that he might never "go under" because he's too stubborn. We talked a while, and Larry realized that he and I both wanted the same thingwe both wanted him to remember to carry his inhalator with him so that he could avoid trips to the emergency room brought on by acute asthma attacks. He finally realized that his strong mind could work to his advantage. He is in charge of determining where he wants to go in hypnosis, and I am his coach helping him to get there. His willingness and consent are necessary for the procedure.

## How Does Hypnosis Work?

During hypnosis you are given suggestions that will change your life. Before we do the actual hypnosis, I work with my patients to develop a list of suggestions that we agree will be helpful. When you choose the suggestions that you want the hypnotist to say to you, you are more likely to choose to respond. I like to think of myself as a coach who is gently guiding the patient.

Hypnosis manages to change the way your brain interprets experiences. Hypnosis can change your perceptions, your thoughts, your behaviors, and your feelings. When Larry left my office he wanted to know that his inhalator was near him. He developed a need to have it in his pocket or his briefcase or next to him in the car. How did that happen? Scientists are not really sure. Somehow, the words I said to him while he was in an altered state of consciousness changed his way of thinking about asthma, or about inhalators, or about himself and his responsibility for maintaining his health. Larry would not have accepted my suggestion if he truly wanted to remain ill, or if he had no interest in taking responsibility for his care.

When you're in the hypnotic state you're in a state of deep concentration. You are extremely focused and paying attention to the hypnotist's words while ignoring everything else going on around you.

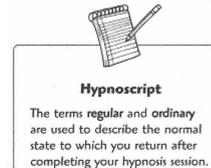


#### In the Hypnotist's Office

H.K., the owner of a small lamp factory, consulted me when he had trouble learning a new computer system. "I'm the boss," he wailed, "I should be able to do what my employees are doing, but whenever I sit in front of the computer I feel nervous. When my company trainer came to give me a lesson I was so tense that I never heard a word she said." I gave Mr. K. the hypnotic suggestion: At his next computer lesson the trainer's words would be easy to follow, and he would be motivated to spend one hour each day comfortably fooling around with his computer. One week later Mr. K. called to thank me—he was doing spreadsheets with ease.

After the hypnotist has used words to help you enter hypnosis you become extremely suggestible. It is at this point that the hypnotist introduces new ideas to you. Those ideas are absorbed by your unconscious mind and become part of your thinking. While you are in that suggestible, absorbable state your guard is down. Ideas you might ordinarily object to are easily transmitted into your mind. It's as if your intellectual, critical censor is turned off, and it becomes easy for you to say "yes." You will

not reject new information, information that you might ordinarily be wary of. Your conscious mind likes to analyze and criticize. Your conscious mind can judge and reject. But now your conscious mind is out to lunch and your hypnotized mind wants to absorb information without questioning it.



Reframing means looking at a situation from a new viewpoint. Hypnotic suggestions reframe by helping you see things in a fresh

and positive way.

After the new ideas are implanted and you've had a chance to visualize them, the hypnotist will gently guide you back to your *regular* state, and the hypnosis session will be over.

Throughout the hypnotic experience you are totally in control of yourself. You can speak, you can hear, you can move, and you can come back to your *ordinary* state of being whenever you wish. It is not possible to remain hypnotized any longer than you want to be.

## Reframing: Making Old Pictures New

You may think that the old oil painting in the black picture frame that's hanging on mom's living room wall is dreary. But, when that same painting is reframed in yellow, you begin to see the yellow in the backgroundit was always there but you never before noticed it and then the entire scene suddenly appears more lively. Hypnosis gives you a new frame for:

- "Your thoughts about yourself.
- " Your ideas.
- " Your attitudes.

Hypnosis can give new meaning to an old situationyes, you really can develop a strong desire to exercise, to stop midnight snacking, or to fall asleep promptly.

Sometimes it's too difficult to *reframe* a situation by yourself. That's when you need a boost from hypnosis. After one session, you can change your perception of a situation as one of hardship to one of pleasure. Hypnosis gives you the advantage of looking at a particular experience from a new perspective.

Imagine that you're on a trip across the desert and your car breaks down. You're very hot, you become irritable, and when help finally arrives after 35 minutes, you're in a bad mood that lasts for hours. Now, imagine that you're on a wonderful vacation. You're at a Caribbean beach resort and waiting for your friend to join you on the sand. You have to wait in the hot, hot, sun for 35 minutes. You are thrilled to be in Martinique; your good mood lasts for hours after your friend arrives. Why can you tolerate the heat in one situation and not the other? When you tell yourself a story that reframes an event from the negative"the car broke down"to the positive "I'm finally in Martinique," you are changing your attitude by using words.



A mother and her son are worrying because the child is experiencing pains throughout his body. The mother anxiously awaits the pediatrician's evaluation. Finally, the pediatrician enters saying, "All the blood work is normal. Paul is having 'growing pains.' They won't last much longer." Paul is happy to have growing pains; he is hoping to gain a few inches before seventh grade. Mom is relieved. The doctor reframed the situation with words. The pain is still there but mother and child are no longer upset. In fact, Paul hardly notices the pain anymore. Mother and son did not need formal hypnosis; the pediatrician reframed the situation for them quickly and easily.

A hypnotist reframes situations for you that you are unable to reframe for yourself. Hypnosis can get you to believe that broccoli is delicious, that tomorrow's math test is nothing to be nervous about, and that becoming stuck in rush hour traffic is fun. You are in charge of deciding what it is you want to accomplish during your hypnosis session.

You will be amazed at all you can achieve with hypnosis.

## Take This Quiz

Some researchers say that certain personality characteristics help determine your hypnotizability. Those researchers would ask you to take this quiz to see if you are extremely hypnotizable, slightly hypnotizable, or somewhere in the middle. There are other scientists, though, who say that the answers to these questions make no differenceit's just the whites of your eyes that matter. And then there's me: I think with a good hypnotist you'll do just fine, no matter what.

Let's have some fun, anyway. Answer "yes" or "no" to the questions in this quiz, and then see the scoring instructions following it.

How Hypnotizable Are You?

- 1. Do you often feel extremely emotional about a book or a movie? \_\_Yes \_\_No
- 2. Do you often daydream? Yes No
- 3. Do you believe most everything your dentist tells you? \_\_Yes \_\_No

continues

continued

- 4. Do you, or are you tempted to, take in stray animals? \_\_Yes \_\_No
- 5. When you return from a trip you enjoyed do you try to persuade those you love to take the same trip? \_\_Yes \_\_No
- 6. When you see a child crying do you feel your own tears coming on? \_\_Yes \_\_No
- 7. Do you sometimes wonder how you drove to a particular place? \_\_Yes\_\_No
- 8. Would you say that you enjoy most days of your life, without excessive worrying about the future? \_\_Yes \_\_No
- 9. Are you a good list maker? \_\_Yes \_\_No
- 10. Would you say that you enjoy most days of your life, without excessive worrying about the past? \_\_Yes \_\_No
- 11. Are you a good card player? \_\_Yes \_\_No
- 12. Does your mind wander when you sit down to read? \_\_Yes \_\_No
- 13. Do you become deeply absorbed in TV shows? \_\_Yes \_\_No
- 14. Are you very well organized? \_\_Yes \_\_No
- 15. Are you good at games requiring memory skills? \_\_Yes \_\_No
- 16. Do you often doubt your car mechanic? \_\_Yes \_\_No
- 17. Do you usually know what you'll be doing two weeks from Sunday? \_\_Yes \_\_No
- 18. Do you enjoy debating ideas? \_\_Yes \_\_No
- 19. Would you say you are reasonable and steady in life? \_\_Yes \_\_No
- 20. When things go wrong do you easily panic? \_\_Yes \_\_No

Scoring Instructions:

Give yourself 5 points for a "yes" to questions 1, 2, 3, 4, 5, 6, 7, 8, 10, 11, 13, 15, and 20.

Give yourself 1 point for a "yes" to questions 9, 12, 14, 16, 17, 18, and 19.

No points for "no" answers.

How did you do?

50 or more points: Watch out, you are so very hypnotizable you might go "under" from overhearing someone else's hypnosis session.

3049 points: You are a good hypnotic subject and will go under easily.

2029 points: You will enjoy hypnosis, but the hypnotist may have to work to get you there.

1019 points: You can be hypnotized to some extentenough to stop smoking, but not enough to have root canal work done with no anesthesia.

09 points: A good hypnotist will get you there; a mediocre hypnotist will succeed only if you are very motivated. You'll do well by practicing self-hypnosis, which we discuss in Chapter 24, "Do-It-Yourself Inductions," and Chapter 25, "Do-It-Yourself Scripts."

Now that you know you have some talent for hypnosis, go to the next chapter to learn what it feels like to be under the spell.

## The Least You Need to Know

- Hypnosis can help you improve your life.
- > You were born with a talent-maybe great, maybe less so-for being hypnotized.
- ➤ Hypnosis is not meditation, psychotherapy, relaxation, or sleep.
- Hypnosis is a safe experience.
- Hypnosis helps you to see situations in a new way.

< previous page

page\_15

Chapter 2 You Are in a Trance



## In This Chapter

- What it feels like to be hypnotized
- What you look like when you're hypnotized
- How suggestion works
- ➤ Will I quack like a duck?
- ➤ How will I know I was under?

Some movies and television programs have depicted hypnosis as a weird, eerie experience conducted by a strange figure on an unwilling victim. It's not surprising that you may have some concerns about getting stuck in a trance or obeying a cruel master. Read on and be reassured. Real hypnosis is not the stuff of the screen.

You'll actually feel good during and after hypnosis. You won't do anything to embarrass yourself or say anything to humiliate yourself. In fact, you'll enjoy the experience so much that you'll probably want to do it again.

What Does It Feel Like to Be Hypnotized?

You may feel as if you're in an isolation booth because you'll be concentrating on the hypnotist's voice so intently that you'll pay no attention to your environment.

When you're not hypnotized you're aware of everything your senses report to you. You know if you're warm or chilly, if you're in the mood for ice cream or thirsty for a drink.

You know if you're hearing music, if you're smelling pizza, visiting the zoo and looking at a monkey, or at a hospital facing a nurse. When you're hypnotized you willingly shut off all feedback from your senses. With no distractions from your senses you can focus more precisely on the words and images provided by the hypnotist.



#### Focus On This

A quiet room is not necessary for hypnosis. For two months there was noisy construction outside my office—bulldozers, jackhammers, and loud-talking workmen—and clients continued to respond as if my voice was all they could hear.

Paying attention only to the voice you hear and the suggestions offered to you, you may experience the voice as if it's coming from far away. Paying no attention to extraneous, irrelevant stimuli, you become particularly cooperative and mellow. You have no interest in arguing, and no energy to put up a fight.

Most people feel physically relaxed and mentally alert while hypnotized. Some say it feels like meditation, others say it's similar to the high feeling induced by certain drugs.

During hypnosis you may have a distorted perception of time. Some clients assume a few minutes have passed when it's really much longer; others think they were hypnotized for hours when it was only minutes.

Your body may feel weighted down and heavy, or light, as if you're floating. Some people feel warm, and many feel tingling throughout their bodies.

When your hypnotist suggests that you experience certain feelingsperhaps relaxation or comfortyou'll readily comply. The suggested reality will seem more real to you than what you're actually feeling.

Every person experiences hypnosis in a unique, individualized fashion. Listen to these comments, made by my last 12 clients, just a few minutes after they opened their eyes at the conclusion of a hypnosis session:

- "I feel like I just got up from a long, deep sleep.
- "I was under for only 10 minutes? Can't be. I was out for hours.
- "I feel like I do after a massage.
- "This is weird.
- "When can I come back again?
- "Sorry, Doc, I wasn't hypnotized.
- " Are you sure this is going to work?
- "I am so groggy.
- "My headache is gone, but I never even told you I had a headache. How did that happen?
- "This was hypnosis?

- " I want to go back to that calm scene on the lake.
- " I can't wait to see if I'll skip dessert tonight.

Although some of my clients may feel quite ordinary during hypnosis, I know that they are hypnotized. How do I know?

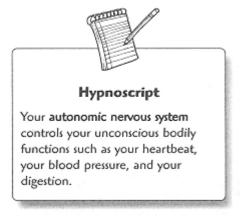
I do a six-month follow-up of clients who have come to my office to stop smoking. I send them a form asking if they are still smoking or smoking again, when they had their last cigarette, and what comments they may have about their office visits for hypnosis. A typical reply card contains a version of the following:

## Dear Doctor,

You were a nice lady so please don't be insulted when I tell you that I don't think I was hypnotized that day in your office. I know you tried hard, but I was aware of every noise and every movement during my session. I didn't feel spacey, and I drove home with no problem. By the way, coincidentally, that evening I decided, on my own, to give up my two-pack-a-day habit. I guess I didn't need hypnosis after all.

Sincerely,

Unhypnotizable



Hypnosis can change muscle tension, heart rate, oxygen consumption, blood flow, and skin temperature. When you're hypnotized you usually receive suggestions to put yourself into a tranquil state, and you usually obey. Your blood pressure drops, your heart rhythm slows down a bit and becomes very regular, and all your muscles relax. Your heart, your muscles, your glands, and your blood pressure are all regulated by your *autonomic nervous system*. It's interesting to scientists to note that words have an effect on this systema system that is supposed to function automatically. Hypnosis uses your mind to control your body.

## Vanity, Vanity

It's human nature to be skeptical of any situation that seems strange. It's normal to be hesitant about entering unfamiliar territory. As you read on and learn more about a hypnosis session you'll become more comfortable with the idea of hypnosis.



Some years ago my dad had a serious heart attack and was in the ICU, attached to many machines, and fading in and out of consciousness. The cardiologist said hope was dim. A particular life-saving drug couldn't be given to Dad until his blood pressure dropped back to normal, and that seemed unlikely. The nurses and doctors agreed that Dad could not hear. Nevertheless, I began speaking directly into his ear, telling him that he was walking down a garden path and when he reached the yellow flowers he would pause, his body would relax, and his blood pressure would become normal. Within five minutes his blood pressure lowered and stabilized. He is fine today.

#### What Will I Look Like While I'm "Under"?

You'll appear extremely relaxed, as if your body is dead weight. Your muscles will relax so much that your mouth may hang open, with your bottom jaw sagging because it seems like too much trouble for you to hold it up. Some people find their mouths so relaxed that they drool a bit. Don't worry, it happens to the fanciest of clients; I simply keep a box of tissues handy.

Your breathing rate will be noticeably slowed down. Your eyes will close and your eyelids may flutter. Some clients get teary eyed (another use for those tissues). The tears are not because of a sad or sentimental journey they're taking in their minds. Tears are released because of the relaxation of the tear ducts during hypnosis.

Most people are motionless. Hypnosis encourages voluntary cessation of all activity, but occasional involuntary, jerky little shudders do occur. This is not true for children. Children tend to become deeply hypnotized but, throughout the session, wiggle and squiggle and open and shut their eyes. (See Chapter 16, "Children and Hypnosis.")

What Will I Say While I'm "Under"?

"Will I be forced to speak the truth? Will I confess my sins?"

In most hypnotic sessions there's little reason for the client to say anything at all. It's the hypnotist who does all the talking. If you're having hypnosis for habit control or to change a specific behavior your sins are quite irrelevant anyway.

If you speak at all, it will be in a monotone, almost robotlike response, in slow motion. Most people, though, prefer not to speak. Talking breaks their perfect state of rest and seems like too much effort.

However, if you have a hypnotherapy session (discussed in Chapter 1, "Mind over Matter") as opposed to a hypnosis session, and its purpose is to explore your inner attitudes, you might wind up talking and reveal some private thoughts. That's the point of hypnotherapy.

What Will I Do While I'm "Under"?



#### Look into My Eyes

Before you agree to be hypnotized, be certain you and the hypnotist have the same agenda. Clarify whether or not you will be prompted to speak. Discuss, ahead of time, the aim of the session—is it hypnosis or hypnotherapy?

"I don't want to embarrass myself and hop like a rabbit or quack like a duck."

You might embarrass yourself if you go to a stage hypnotist. (More about them in Chapter 22, "Quack Like a Duck.") Stage hypnotists are entertainers as well as hypnotists. Their job is to give the audience a good time. My job, and the job of other health professionals who practice hypnosis, is to help you change a behavior or an idea. That leaves you no opportunity to embarrass yourself, unless, of course, your purpose in going for hypnosis is to improve your hopping or refine your quacking!

Can hypnosis force you to do something against your will? The answer is no. In very, very, very, rare circumstances, *if* you're among the segment of the population that is extremely hypnotizable, *and* you happen to go to a hypnotist who is dishonest, unscrupulous, and a charlatan, then *maybe* you *might* respond to a suggestion that is not in your best interest. Even then, what you learn in this book will prevent that from ever happening to you.

For almost everyone, a suggestion works only if it's something that you believe in. Motivation counts. If you're ambivalent about stopping smoking, your success is less likely than if you strongly want to quit. If you're certain that you absolutely do not want to give up your cigarettes, I will not be able to hypnotize you to quit. During hypnosis you always have the option of rejecting suggestions that encourage you to do something that goes against your value system. You won't harm someone, commit an illegal act, or do something outrageous.

The exception to this is if an unethical hypnotist has increased your suggestibility by starving you, prohibiting you from sleeping, and has employed other brainwashing techniques, as well. Of course, this does not occur in your everyday hypnosis session, but might occur if you are kidnapped by a terrorist.

At any time during the trance you can return to your regular state. Hypnosis makes it easy for you to absorb a suggestion, but it does not force you to accept that suggestion. (See Chapter 1 for more on trances and suggestions.)

#### What If I Get Stuck in a Trance?

Impossible. When the session is over the hypnotist will tell you to open your eyes. Presumably, the hypnotist has a day's work to do and is not interested in having a person in a trance hanging out in the office. To end the session your hypnotist will simply instruct you to leave hypnosis and come back to "ordinary."



#### Focus On This

If you know you should change a habit (maybe you're always late to work), but you're not sure you really want to (maybe you hate your boss), schedule two hypnosis sessions—the first to hypnotize you to overlook your boss's mean personality, and the second to encourage you to arrive on time. Sometimes the first hypnotic session gets you ready to succeed during the second.

"What if my hypnotist drops dead or has a stroke or gets paralyzed vocal cords before he or she gets to the part about me coming back to ordinary?"

Don't worry. You'll get the idea, all by yourself, that you should open your eyes and return to regular. It may take you a few minutes but it will happen. You will become bored when you have no voice to listen to.

"What if there's an emergencysay, a firewhile I'm under?"

You'll respond in your customary way. You probably won't wait for your hypnotist to say something to you, but will open your eyes and get going on your own. Don't forget, you're not sleeping and you're not in a coma. You're conscious of everything around you, and awake and alert. Your autonomic responses may be slowed during hypnosis, but your mental awareness is acute.

Trance is a pleasurable state and you'll prefer staying in one to responding to Aunt Ellen when she calls your name; but if Aunt Ellen calls your name to announce a fire, you'll immediately break your trance.

How Long Do Suggestions Last?

"Will I need to return to the hypnotist's office every few days?"

The lasting effect of hypnosis depends upon the:

- " Particular behavior you want to change.
- "Environment you live, work, and play in.
- "Words the hypnotist uses."
- "Rapport the hypnotist establishes.

Most of the time, for most people, the suggestions last beyond their expectations.

How Often Will I Be Tempted to Resume This Behavior?

Some behaviors are easier to eradicate than others. It's easier to get rid of a smoking habit than an overeating habit. Once you stop smoking you need not touch a cigarette ever again. Food, however, needs to be consumed several times each day, so, over time, a "no more overeating" suggestion might wear down and need a repeat session.

How Often Will Others Tempt Me to Resume This Behavior?

Your environment has an influence on how long your suggestions last. If an ex-smoker is married to a smoker and works in an office with smokers it's possible that, over time, those environments will erode the effect of the hypnosis, and an occasional follow-up session might be in order.



## In the Hypnotist's Office

I invite my clients to bring a tape recorder into their sessions with me so they can reexperience their sessions anytime they want, without paying for another office visit. Most often, though, the tape is unnecessary. A client will feel nice and secure having it, but, in fact, will rarely need to use it. If it is used, though, it's a pleasure to become hypnotized in the privacy of your own home, and not have to schedule an appointment in advance and then travel to the hypnotist's office. There are hypnosis audio tapes for sale in many bookstores, too. Although those tapes are not individualized, many of them are useful.

## Is Your Hypnotist a Good Communicator?

Here is where the skill of the hypnotist really makes a difference. An excellent hypnotist decides which words to select to say to you based upon your particular personality and life experiences, and your vocabulary and speech patterns. The words and phrases used will make or break the success of your session and influence how long the suggestions will last.

I once had two clients come to my office on the same day with the same problem. Gregory, an artist whose name is often in the newspaper because of the famous people who buy his paintings, asked for help with his fear of public speaking. His agent insists that he accept invitations to dinner parties at the homes of people who have

< previous page

page\_23

his paintings hanging on their walls. Once there, he's expected to be witty and charming. He prefers to be silent. He would rather be home in his loft painting.

Debbie, a high school basketball coach, led her team to victory and now must give the obligatory interviews to newspaper, radio, and television journalists. She is frightened and would rather be home in her backyard shooting baskets.

I hypnotized Gregory; I hypnotized Debbie. Can you figure out which of the following sentences I used with each client? In the following list check off under each name the ones you believe I used.

	Gregory	Debbie
1. You will see yourself speaking clearly.		
2. You will notice how good your eye contact is.		
3. You will move right along to the next topic.		
4. You will jump in with just the right comment.		
5. Your speech will be full of bright sayings.		
6. When you get a good idea you will run with it.		

Gregory, the artist, of course is a visual person. He sees clearly (sentence 1); makes eye contact (sentence 2); and notices brightness (sentence 5). Debbie, the athlete, moves around (sentence 3); jumps (sentence 4); and runs (sentence 6).

Before beginning the hypnosis part of the session, your hypnotist should spend enough time talking to you to perceive your particular ways of relating to the world. If the hypnotist's words feel right for you, if they're comfortable and familiar, you'll more readily respond to the suggestions.

Is Your Hypnotist Using the Right Technique for You?

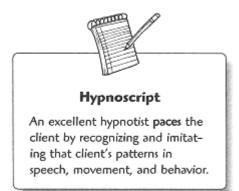
A hypnotist establishes rapport by matching behaviors; if you speak slowly, so should your hypnotist. Your unconscious mind will become engaged with your hypnotist's unconscious mind if you're both nodding, blinking, motioning, breathing, and speaking at the same pace. This hypnotic technique is called *pacing*. The good hypnotist will cross his or her arms if your arms are crossed, take a deep breath when you do, and clear his or her throat after you clear yours. Once you're in synch with each other, you'll follow the suggestions you receive easily.

Some hypnotists are particularly skilled at couching their suggestions in just the right way, and their suggestions have been known to last a lifetime. Dr. Milton Erickson, a famous psychiatrist and hypnotist, once hypnotized a college student to help him solve a problem. The young man wanted tangible evidence that he was in a trance, so Dr. Erickson gave him the additional hypnotic suggestion that whenever they would

< previous page

page\_24

meet each other the young man would feel the need to tug at his earhis own ear, that is, not the good doctor's. Sure enough, the young man found that whenever he encountered Dr. Erickson on campus, his hand would automatically fly up to his ear lobe. Many years passed, and one day at a professional conference he noticed Dr. Erickson's name on the list of speakers. Soon he had a chance to reintroduce himself, and, to his amazement, watch his own hand rise up and tug at his ear.



"Will I have to stare at a swinging pocket watch?"

No, not necessarily. That idea is popular because it's easy to become hypnotized by staring at something. And a repetitive motion, such as swinging, is monotonous enough to lull anyone into relaxation. You may be asked to stare at something in the office or to close your eyes and visualize a particular scene in your mind.



### Focus On This

Milton H. Erickson (1901–1980) was a physician who championed the use of hypnosis in the United States. He formed scholarly hypnosis societies, mentored many hypnotists, and was an astounding presence in a purple cape, curing patient after patient with his unique hypnotic approach. Today, Ericksonian hypnosis is taught throughout the world.

I suggest that my clients stare at the desk drawer handle facing them when they sit opposite me. For those clients who prefer to be hypnotized lying down, I ask them to stare at a spot on the painting in front of them as they recline on the couch. Although I begin my sessions in that manner, most people do end up closing their eyes within five minutes.

### How Will I Know If It Took?

After the session, how will you know if you were really under? Your success is your proof. If you accomplish your goal, then you were hypnotized. If you don't reach your goal, but almost get there, try a second or third session with the hypnotist. A partial response indicates that you are somewhat receptive to hypnosis and may just need some more practice. As with playing the piano, practice makes perfect.

You will remember the sessionunless you ask the hypnotist to give you the deliberate suggestion for amnesia. There are no side effects to hypnosis other than feeling more relaxed than usual. Many people report that they fall asleep immediately and enjoy a long and restful sleep on the night of their session. The only other changes

you'll see in yourself are the changes that you came to the session to achieve.

< previous page

page\_25



### In the Hypnotist's Office

Suzanne is very hypnotizable and enjoys the feeling of being hypnotized. She comes in for a session even when nothing is bothering her, sometimes telling me that if I were not available she would have gone for a massage to get that same relaxation effect. When Suzanne walks into my office she invariably says, "Oh, I suddenly feel so sleepy," then she sits, closes her eyes, and puts herself into trance—with no help from me! I once gave her the suggestion that she would begin feeling hypnotized as soon as she walked into my office, and so she does!

Now that you know what it feels like to be hypnotized, let's proceed to the next chapter. You'll learn exactly what happens in the hypnotist's office, from the moment you enter until you leave.

### The Least You Need to Know

- You can be hypnotized and not feel particularly "under."
- Hypnosis can help you use your mind to control your body.
- ➤ The skill of the hypnotist can determine the effectiveness of your session.
- You're in control of yourself during the session; you will not do anything against your will.

< previous page

page\_26

Chapter 3 Look into My Eyes



## In This Chapter

- Becoming hypnotized
- Staying hypnotized
- Enjoying the process
- > Coming out of it

There are as many ways to hypnotize folks as there are hypnotists. The best hypnotists know several methods of helping a client go "under," and then several methods of conveying suggestions, and, afterward, many different ways of reawakening the client. You'll learn about many of these techniques in this chapter.

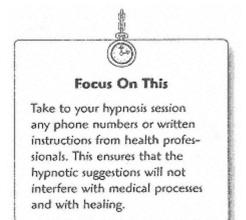
You'll eavesdrop on an actual hypnotic session, listen to the hypnotist (me!), greet the client, and learn about her life. You'll witness the interaction as I establish rapport, explain the process, and then go ahead and hypnotize her.

## Welcome to Hypnosis

Judy is seated on a comfortable chair opposite me. We've exchanged pleasantries, and now I ask her why she's here.

Judy: My physical therapist thought you might be able to help me since nothing else has worked. I had knee surgery, and after the surgery I could not walk stairs. Now, my knee has healed and, according to the x-rays, I should be able to walk down a step. My problem is that

every time I'm about to make that move, my knee stiffens and just won't go there.



RT: Oh, no. How awful for you. Before we proceed, please allow me to speak to your physical therapist and orthopedist.

Judy's orthopedist gives me precise information about the muscle groups that need to be put into play. The physical therapist tells me that Judy must learn to bend her injured knee immediately after her other foot begins to go down to the next step.

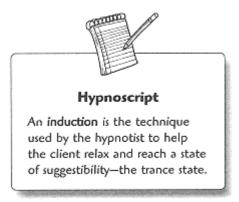
After I get clearance from Judy's health team, she and I write three sentences specifying exactly what her knee must do. Then, we chat about her lifeher family, her activity level prior to surgery, her future plans. She's a bit nervous, so I find topics that are easy for her to talk about, such as her new home and her son in junior high, and stay away from topics that seem to unsettle her: her husband, her inability to continue ice skating. Remember, Judy did not come to me for advice or counseling or psychotherapy. In about 10 minutes she seems much more relaxed, so I proceed as follows:

RT: I know you must be curious about hypnosis, so I'll explain the procedure to you and tell you what you can expect. Please feel free to ask any questions.

(I use the word "curious" instead of "scared" to reframe Judy's feeling in a positive way. Judy leans back in her chair; I mirror her, and lean back, too.)

After we chat I begin the *induction*, which will get Judy into a receptive state so that my suggestions will "take."

You Are Going Under



I prepare Judy to be alert by using the word "interesting." I tell her that by doing a simple task which I know she can dofocusing her eyeseverything will go smoothly. I remind her that she and I are working together toward a common goal, by saying "we'll" proceed.

RT: Hypnosis is an interesting experience. If you'll find something to focus your eyes on while I speak now,

we'll proceed very smoothly. Most people like to stare at this drawer pull.

Now I speak to Judy in a slow, quiet voice and explain the information that you already know:

< previous page

page\_28

- "That she is in charge of herself during hypnosis
- "That she cannot get stuck in a trance
- "And most importantly for her, that her mind can control her body



Next, I give Judy suggestions for relaxing her body and her mind. I talk about the "slowing down" of her muscles. I use the words "comfortable," "calm," and "tranquil" several times during the one minute of soothing phrases that I speak to her. Each time I say these words, I change my tone of voice and slow down my pace. I am not directly telling Judy how to feel. I am not commanding her to: Relax! Calm Down! Get comfortable! Instead, there are suggestions *embedded* in my sentences. Some of my embedded sentences are:

- " It feels good to make yourself comfortable.
- "Have you noticed how tranquil the ocean is today? (We can see the Atlantic Ocean from my office window.)
- " Some people feel calmed when they look at the ocean.
- "I'm glad the phone stopped ringing in the waiting room. It is nice when things slow down.



I notice that Judy's breaths are irregular, perhaps because of her anticipation of this new experience, so I mention that she might want to relax her breathing. I tell her that many people experience heaviness throughout their bodies, particularly their hands and feet, during hypnosis. I wonder, aloud, whether she'll notice her hands becoming heavier than her feet, or her feet becoming heavier than her hands.

An induction is the process used to guide the client from the ordinary state of consciousness into the trance state. The combination of my rhythmic voice, her staring at one spot, and the relaxation suggestions, induces hypnosis.

Judy seems to be concentrating on that drawer pull with great intensity. She is not moving, she is staring, although I notice her eyes blinking. I pace her by timing my words to the blinks of her eyelids. She blinks; I

< previous page

page\_29

to my words. At this point I remind her that we are about to accomplish something extremely beneficial for her, and then I say:

RT: Please close your eyes when you're ready to begin.

Judy's eyes close after about a 30-second delay. She is now somewhat hypnotized and I can begin the next part of the session, which is to give her the suggestions about her knee that she and I developed. However, I decide to deepen her hypnotic state. Deepening will:

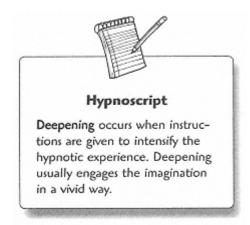
- " Increase her depth of hypnosis.
- "Increase the probability of her unconscious mind absorbing the sentences I will read to her.
- " Provide her with a more deeply felt experience.
- " Provide her with a more interesting experience.

## Staying Under

One of many possible deepening exercises involves a staircase. Since stairs are part of Judy's problem, and therefore solution, I use the staircase deepening device and instruct Judy as follows:

RT: Please visualize a staircase. It can be a staircase from your imagination or from a movie or book, or it may be a staircase you know very well. Maybe it's outdoors and old and rickety, maybe it's inside your home. When you see that staircase, please see yourself standing on the bottom step. When you can clearly see yourself and the stairs please nod your head.

In about 20 seconds Judy's head begins to nod ever so slightly. Her eyes are tightly shut, her breathing is slowed down, and her face is starting to sag. I continue



RT: Please see yourself walking up that staircase. With each step you take you will go deeper and deeper into the hypnotic state. When you reach the top of the stairs you will be deeply hypnotized and ready to respond to the suggestions I offer you. The suggestions are for your good health, for your good life. Please walk up slowly. We have plenty of time. Just nod your head when you reach the top. Thank you.

While Judy is walking up that staircase in her mind, I am repeating, in a slow, drawn-out rhythm:

RT: More and more hypnotized more and more hypnotized

When she nods her head I read the script, the three sentences that we had prepared. I read them slowly

and clearly, pausing after each. Then, I ask her to visualize herself walking down one step. She frowns, and starts to whimper. I repeat one sentence, the sentence that tells her exactly how to hold her foot and knee while walking down a stair. I ask her to watch herself as she follows those instructions. I speak very slowly. I ask her to repeat the stepping several times in her mind and nod her head when she feels she has mastered it. I wait about three minutes before I see the nod.

RT: Good for you. You did it. Congratulations. Each staircase you walk down will be easier for you than the previous. Soon you'll be walking stairs effort lessly and swiftly.

# Coming Out of It



## Focus On This

During hypnosis it's a good idea to receive oral instructions and then to have an opportunity to visualize what is said. The more the senses are engaged, the more likely a lasting result will be achieved.



### Hypnoscript

The suggestions and other words said to the client during the time she is "under" comprise the hypnotic script. Scripts should be prepared ahead of time, with input from both the hypnotist and the client.

Judy did a good job and now I'll be getting her to return from hypnosis to her regular state.

RT: Now it's time to leave hypnosis for today. Please see yourself walking down the staircase. And with each step you take you will be leaving hypnosis. When you reach the bottom step you will be finished with hypnosis for today. You will return your mind and your body to their regular ways. Please take your time. We have plenty of time. Whenever you're ready you'll reach the bottom of the staircase.

Everything you accomplished today will stay with you. Anytime you need to hear my words they will come to you. My voice alone will be enough to remind you of everything you mastered here today. Anytime you hear my voicein person, on the phone, on a tape, or on voicemail, you will immediately feel just like you feel right now. Please take your time. When you are ready, at your own pace, you will open your eyes and come back to ordinary. Take your time.

I wait about three minutes, which seems like an eternity in a silent room. Judy starts to fidget. Her eyes remain shut. She stretches out, moves her legs, and clenches and unclenches her fists. Her eyes are still shut.

RT: You will know just when to open your eyes.

Judy opens her eyes, appears a little dazed and sleepy, and smiles. She says nothing, but sits there contentedly.

< previous page

page\_31



#### Focus On This

It's a good idea for the hypnotist to incorporate any background noise into the induction. If there's a dog barking, the hypnotist can say that every time the dog barks the client will move into a deeper state of hypnosis. That way, noises can become assets and are not distractions.

RT: I hope you enjoyed this. Please call me next week to tell me how you're doing with stairs. I expect you'll be walking them with no problem, so it is not necessary to make another appointment.

Judy makes no effort to get up. She is mellow, sitting in my office as if it's her living room, so relaxed and unhurried. I hear my next client in the waiting room chatting with Jeanne, my secretary. Judy has settled in.

I tell Judy that most people feel very comfortable after hypnosis and wish they could prolong the experience. "However," I add, "it is necessary to leave the office now." I suggest she wait in the waiting room for 10 minutes. By that time any grogginess will have lifted. Judy reluctantly leaves my office. She calls in two weeks to announce that she is almost back to normal on stairs.

## The Hypnosis Session

You observed a full session that consisted of:


- 1. An interview
- 2. Writing the script (also called suggestions).
- 3. Doing the induction.
- 4. Deepening.
- 5. Reading the script.
- 6. Coming out of the trance.
- 7. Encouraging the client to leave (only kidding).

Now that Judy has finally left the office, we can go over the parts of a session in detail.

## Interview

The interview is your opportunity to tell the hypnotist who you are.

I like to find out about a client's interests in music, or work, or books, or family. Everything I learn about the person helps me select the right words for the induction and the script.



### In the Hypnotist's Office

For an induction, I suggested that a client imagine he was walking in the woods. I encouraged him to see the sky and the trees, smell the flowers, hear the birds, and become engrossed in the scene. Suddenly, his eyes got all red and teary, his nose started twitching, and then the sneezing began. He had a vivid imagination. I hadn't asked the right questions during the interview, and the poor guy was having a serious allergy attack in my office because of the flowers, trees, and grasses in his mind.

## Writing the Script

My clients work with me to write their scripts, and during hypnosis, I simply read the very words that they have selected. That way there are no surprises.

#### Induction

An induction can take 30 seconds to do, or 30 minutes, depending upon the talent of the client and the skill of the hypnotist. Hard-to-hypnotize clients need more time, while some very hypnotizable clients (remember Suzanne in Chapter 2, "You Are in a Trance"?) just sit in the chair and they're out. All inductions are presented in a slow, soothing voice. I use only my voice for the induction, no bells or whistles or clapping or booms.

The induction I did for Judy is an eye-fixation induction. Other eye-fixation inductions include staring at a pendulum or crystal ball, or any handy object.

Sometimes an induction involves simply asking the person to recall a favorite place, a place of comfort and pleasure, and then requesting that the person see the scene in his or her mind's eye. I encourage the visualization of detail and the involvement of all the senses, so I ask:

- "What do you see there? Look all around.
- "What sounds do you hear?
- "Take a deep breath and tell me about the aromas you smell."
- "What is the weather? Are you warm or cool?

Another induction method that I often use, particularly with children, is called the coin drop. You can actually try this yourself when you want to experience the trance state.

Hold a coin between your thumb and index finger, with your arm out in front of you, your fingers facing downward. Focus on your hand, notice your skin, your nails, and

just keep staring and staring at your hand. Tell yourself that when you're ready for a trance, your fingers will relax and the coin will drop. Your hand will go to your lap. When the coin drops, that's your signal that your eyes will automatically close and you'll enter trance. Tell yourself that your suggestion will be that you will relax, and then open your eyes and come back to regular.



#### Focus On This

When a client has something to visualize, the mind has a place to go and something to do, so it will be too busy to reject suggestions.

Sometimes, for an induction, I request that clients fold their hands in their laps and stare and stare at them. After some relaxation suggestions and slow talking, I give the suggestion that glue is all over their fingers and they will be unable to pull their hands apart. When I see them trying hard, but unable to separate their hands, I know they're in deep trance and ready to respond to the script.

Progressive muscle relaxation is another popular induction. I go through the body, bottom to top, announcing that relaxation is occurring in each body part as I name it. I tell the client that soon after we get to their head, their eyes will close, signaling that they are ready to enter trance. Read more about progressive relaxation in Chapter 24, "Do-It-Yourself Inductions."

Some people go into an immediate trance if asked to picture a repetitive motion. I'll set up a scene for them in which they're swinging in a swing, or rowing a boat, or sweeping a broom across the floor. I choose the appropriate motion based upon the information I gathered in the interview. Then I encourage them to see the scene clearly in their minds while I repeat the words, "back and forth, back and forth, back and forth" perhaps for several minutes.




## In the Hypnotist's Office

Hypnotist Ann Damsbro happened to be seated next to a fearful passenger on a crosscountry flight. Ann asked if he would be interested in hypnosis to help calm down. He said yes, and she proceeded to induce a trance by having him stare at the "Fasten Your Seat Belt" sign. She then gave him the suggestion that whenever the sign was lit he would be extremely calm and sleepy. Ann had a good trip; her seat mate slept all the way home.

Imagine if you entered my office and I told you to

Close the door, then open the door, then open the window, then close the window, take the orange out of the refrigerator, put the orange in the stove, now turn around, look for a grapefruit and sit down.



If I went on and on for four or five minutes giving you instructions that made absolutely no sense, what would you do? Probably, stop trying to make sense out of them and give up. That's what happens when hypnotists use the *confusion induction*. Some clients are so rigid and analytic that the best way to induce hypnosis is to get them to stop thinking so much.

A client, Herbert, was the analytic type. He kept interrupting my induction by asking, "what if?" and "why?" and "how?" His intellectual approach would not move out of the way to make room for an induction, so I deliberately confused him with rapid-fire talk that made no sense. Finally, he stopped struggling to understand the process and just relaxed. At that point I easily induced hypnosis.

### Deepening

Imagining a staircase as Judy did is but one of many deepening techniques. I may be the only hypnotist who uses the top of the staircase as the place of deepest trance. Most hypnotists say "deep" means "bottom," and they have their clients visualize themselves walking down to become hypnotized. When clients are in suggestible states they will suspend disbelief and go along with the program. My clients are just fine climbing *up* to go deeper *down*.

Sometimes I use silence as a deepening technique. I suggest that the client enjoy the quiet experience of hypnosis, while silently going more deeply into the state.

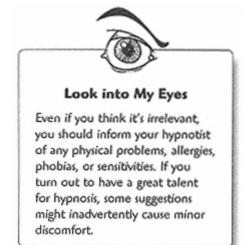
Other times I help clients go deeper by increasing their sensory awareness. I encourage them to use all their senses while experiencing whatever they are visualizing in their mind. Or, I suggest they follow my instructions for hallucinations to stimulate their imagination.

### **Hallucinations**

Hypnosis can help you experience alterations in all your senses. When you see or feel or hear or taste or smell something that is actually not there, you are hallucinating. Hallucinating under hypnosis is appropriate and expected. To help you hallucinate I stimulate your imagination by altering your senses.

Usually I select one or two from the following list; some folks benefit from going through all of the items:

- "Room temperature. I suggest either a very hot or very cold room. Good subjects will begin to either perspire or shudder. (Remember our discussion on good subjects in Chapter 1, "Mind over Matter"? They're the ones who are easily hypnotizable.)
- "Eating. I suggest you imagine yourself sucking on a lemon. This is another reason why, during the interview, I may inquire about food likes or dislikes and about allergies. Good subjects begin to pucker their mouths as soon as they get this suggestion. Are you doing that now while you're reading this?
- "Change in skin temperature. I suggest that there's an ice cube sliding down your arm. You may respond by feeling changes in your skin. Is the hair on your arm bristling? Is your skin getting red? Do you want to wipe up some drips you're feeling?
- "Visualize beauty. Imagine walking through a beautiful garden in springtime. Smell the fragrances, see the bright colors, feel the warmth of the sun. Does your heart rate slow down? Are you smiling?
- "Be in the audience. Depending upon your lifestyle and special interests I will suggest that you're watching either a ballet, a World Series game, or your child's school play. Are you apprehensive? Excited? What's your facial expression? The idea is for you to become absorbed in the performance.
- "Music. Some people are easily transported by music. If during our interview you mention that you're a Metallica fan I'll give you a different suggestion from the one I'd give if you're a classical pianist. Most people are capable, while hypnotized, of creating music in their minds that sounds absolutely real to them.



I once gave a client a deepening suggestion that involved basking in the sun while on a raft on a lake. Did I know that she was water phobic? Or that her father had drowned in a boating accident on a lake? No, I did not. She awakened out of trance to inform me that the lake was not a good idea, and I immediately chose other images. During the interview I asked if she enjoyed going to the country, and since she had a tan I assumed she liked sunning herself. I should have questioned her about the lake since I was planning to use it in her suggestion.


## Reading the Script

This is the most important component of the entire hypnosis procedure. Here is where you'll accomplish what you came for. Now you will receive the suggestions.

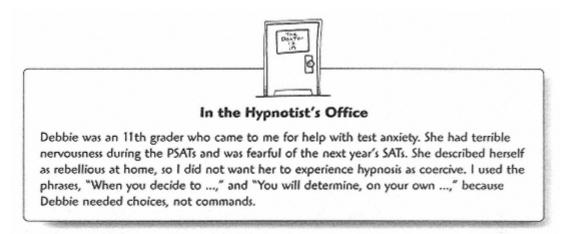
The script you helped prepare will be read to you, perhaps several times, and then you may be asked to visualize everything that was said. During the interview I silently determine if you would respond best to commands or choices depending on what you say and how you say it. I figure out if you tend to react to group pressure or to your own internal values. My observations help me choose the best words for your script.

When I hypnotized Judy I told her that most people sitting in her seat stared at the drawer pull. I did not command her to stare at that spot; instead, I gave her an *indirect suggestion*.

Some other indirect suggestions are:



- "Many people want to read this book.
- "Won't you be happy when you finish this book?
- "Reading this book will change your life.
- "I wonder when you'll buy this book.



I'm not commanding you to run to the bookstore or immediately click onto Amazon.com, but you get the idea.

People who do best with indirect suggestions are those who are skeptical of hypnosis, or unwilling or unable to respond to direct suggestions.

A direct suggestion is a simple goal-directed command. "Please close your eyes," is a direct suggestion. "Buy this book," is a direct suggestion.

Charles, a 40-year-old plumbing contractor, was a client to whom I said, "Close your eyes," and got absolutely no response. His eyes remained open. It is possible to do hypnosis with open eyes, but it is a much better experience for the client if his eyes are shut. After one or two "Please close your eyes" statements I knew I had to say something else to Charles. I tried the following indirect suggestions, interspersing each of them with comments about the weather and other unimportant observations:

- "I wonder if you'll be able to close your eyes.
- "People who get good results with hypnosis usually close their eyes within a few minutes of sitting down.
- "Sometimes its enjoyable to close your eyes for a while right in the middle of the day."
- " It will be interesting to notice when your eyelids will decide to shut.

Similar to the indirect approach is the permissive approach. This is an Ericksonian technique that offers the client possible alternatives. Dr. Milton Erickson, the famous physician/hypnotist, used permissive, indirect suggestions. Some permissive suggestions are:

- "You may decide to allow yourself to close your eyes.
- "You may give yourself permission to figure out how to enjoy closing your eyes.
- "I don't know if your eyes will close now, or in 30 seconds, or in two minutes.
- "I wonder if you know that when you close your eyes you'll have a more worthwhile experience."
- "When the time is right you'll probably want to close your eyes.

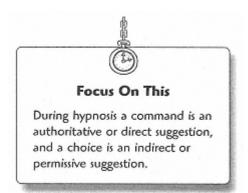
Maybe you think it would be fun to be a hypnotist. It is, but as you can see, hypnotists need a lot of patience.

### Familiar Words

Clients do best when they feel understood by the hypnotist. Part of that understanding is knowing the vocabulary and speaking style of the client.

Bill, a police officer, came in for help a few weeks after a violent encounter. He was still upset and jumpy. When I wrote his script I was sure to incorporate the words "team" and "protect" and "partner" into his script. I knew he'd feel comfortable with words that reminded him of his daily work. Your hypnotist's choice of words is extremely important.

### Forced Choice



Sometimes, parents who are at their wit's end with their child's eating habits present a choice: You may eat either the spaghetti or the ravioli; it's up to you. Presumably, the child feels in control; he or she has a choice. Actually, the parents feel victorious because either choice is good for them and for their child.

Giving a hypnosis client a forced choice can be a winning idea. One of my favorites is:

You may go into a very deep hypnotic state, or you may go into a moderately deep hypnotic state. The choice is yours.

## Posthypnotic Suggestions

Most clients come to hypnosis to learn a new behavior. It is mandatory that the hypnotist help the new behavior become a reality, not only in the client's mind and during the hypnosis session, but for eternity. Well, maybe that's pushing it; if not eternity, at least the next few weeks, or months, or years.

*Posthypnotic suggestions* accomplish the carrying out of the new behavior. They are usually in the form of: When A occurs, you will do B. Here's a list of examples.

A B
When you are hungry You will eat vegetables
When you are driving You will observe the speed limit
When you feel scared You will do deep breathing
When you want a cigarette You will drink water

I use props with some of my posthypnotic suggestions, such as

"Bottled water. I give bottles of water to certain clients when they leave the office. They're the ones who get the posthypnotic suggestion that, when they drink bottled water, their urge (to drink alcohol, use drugs, overeat, whatever it may be that they came to hypnosis for) will disappear. Never mind that Vinnie at the A&P checkout counter thinks I have a very thirsty family.

"Red pen. I buy shiny red pens in bulk, and use them as part of certain suggestions. Clients are told that if they see the pen, have it near them, or use it, it will reinforce everything that was said at our session. It's particularly useful as an antianxiety tool. These clients are told that the pen will calm them. An actor kept it in his pocket while he was on stage, and a mother once took it to the hospital to hold during her daughter's appendectomy.

## Reawakening



Posthypnotic suggestions are given to clients while they're in a trance. The purpose of the posthypnotic suggestions is to extend the suggestions to future behavior.

After the induction, the script, and the posthypnotic suggestions, it is time to come out of the trance. Like Judy, most people don't want to come back to reality. The pleasantness of hypnosis is soothing and seductive, but, alas, all good things must come to an end.

You've probably seen an entertainment hypnotist who snaps his fingers and the person promptly comes out of the trance. I don't recommend that approach. I prefer to use wordsno sound effects, no harsh commands. I announce that it's time to leave the scene in your mind; I encourage you to come back to regular; I instruct you to open your eyes whenever you feel ready to do so. Of course, I could tell you that when you hear me snap my fingers you'll immediately leave the hypnotic state and open your eyes. That would work, but I think it's too abrupt. I prefer gentleness. I prefer that my clients come back from hypnosis gradually, at their own pace. Of course, my method takes a while, and would be much too boring for a segment on 60 Minutes

You are now practically an expert on hypnosis, but there's even more to this fascinating endeavor. The next chapter is about special hypnotic phenomena.

#### The Least You Need to Know

- Hypnosis begins with some talk between you and the hypnotist.
- An induction gets you into hypnosis.
- While in hypnosis you receive suggestions.
- > You are entitled to have input into those suggestions.
- Hypnosis is an enjoyable state, but you cannot stay in it forever.
- If done properly, your posthypnotic suggestions may last as long as you do.

Chapter 4 Strange Things Are Happening



# In This Chapter

- Using hypnosis to see your future and examine your past
- Being here and there at the same time
- Healing from past traumas
- Overcoming unwanted habits
- ➤ Moving automatically

During hypnosis your mind can do interesting things. If you and your hypnotist decide to explore some tricks of the trade you may find yourself acting like a baby, talking like an old man, imagining you're at a ball game, thinking it's yesterday or tomorrow, and wiggling your little finger instead of speaking. These events will happen only if you tell your hypnotist you want them to, and only if they will help you accomplish your goal. Yes, there is a purpose to each of these hypnotic phenomena. You can use any one of these techniques to become happier and healthier.

Think there's no way your pinkie can contribute to a new way of life? Read on and change your mind.

### Seeing the Future

Marie's doctor wanted her to follow a low-salt diet. Marie was feeling fine. She said, "It's only my blood test that's abnormal, not me. Why do I need to torture myself?"

I spoke to her physician, who assured me that if Marie did not change her eating habits she would soon be terribly ill.



#### Focus On This

Health professionals agree that hypnotists should be consulted earlier in the health chain, but no one has figured out a way to make hypnosis less scary and more accessible. Any ideas? Tell your doctor.

Marie's doctor spoke to her, Marie's husband tried convincing her. Her children, her sister, her neighbors, and her coworkers all attempted to knock some sense into Marie. Nothing worked. As usual, hypnosis was the last resort. It was actually a threat, as in, "If you don't shape up we'll take you to a hypnotist."

Marie did not shape up; the family followed through with their threat, and now she's in my office saying:

Marie: I thought a hypnotist couldn't make me do something I don't want to do, so why am I here?

RT: Good question. You are here because there is a possibility that you can encourage yourself to want to do this, to want to make this change in your life, to want to eat in this new way.

Marie: I doubt it. If I wanted to, I would have already. I'm a strong person, you know; if I want to do something, I do it.

RT: Have you ever changed your mind about something? Sometimes people get new ideas and new viewpoints. Sometimes these new ideas and new viewpoints begin during hypnosis.



## Look into My Eyes

Insist that your hypnotist take the time to learn about you and your lifestyle. Even if the hypnotic induction is excellent, a rushed session may not be useful. The more the hypnotist knows about your daily life, the more relevant the script will be.

We talked, and I learned that Marie is a wonderful cook and an accomplished baker. She likes to dance, and is in a weekly tennis game. She wasn't kidding when she said she feels fine. She has no sign of the impending kidney disease evident from her blood tests, blood tests that were repeated several times with the thought that there might be a lab error. No errorthere is a problem.

Marie has a married daughter and a son who is engaged to be married. She didn't like her son-in-law at first, but now is very fond of him. I asked how she got herself to change her mind, and she said she saw that he tried

hard to please her daughter, and he agreed to change his hairstyle (from ponytail to short) just to please Marie. Also, he really appreciates Marie's Sunday cooking.

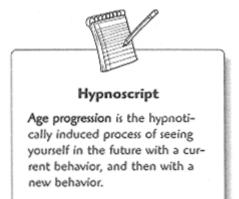
Marie appears to be comfortable now. She no longer has her arms crossed in front of her chest, and she agrees to give "this crazy thing a chance."

To my delight, Marie has a great talent for hypnosis, and in a few minutes is deeply involved in a scene in

< previous page

page\_42

her mind. And that is when I introduce the idea of seeing the future, and we begin the process known as *age progression*.



RT: You are such a good visualizer that I wonder if you can see yourself and your husband playing doubles with your daughter and her husband. Please nod when you do. (Marie nods.) Good, now watch what good moves you make. Enjoy watching yourself play a great game. Let me know when you stop playing.

Marie's eyes are shut and seem to be rapidly moving, probably following the ball. She nods, even though, this time, I had not specified how she should communicate to me.

RT: Now, I would like you to see yourself on the tennis court in a couple of years. Maybe your daughter and son-in-law have a baby in a stroller on the side of the court. Watch yourself playing, and, oh, just remember that your doctor said you may have some trouble in a couple of years. Nod, please, when you're finished watching the game.

Marie does not nod. Instead, after one or two minutes, tears stream down her cheeks.

RT: I see that you're unhappy. Before we talk about your unhappiness please leave the tennis court for a moment, and use your good imagination to see yourself dancing at your son's wedding a year and a half from now. Listen to the music, see all the guests, see the bride and groom, and now see yourself and your husband dancing. And, please remember that your doctor said you might be in for some trouble at about that time. Enjoy the wedding, and when you finish watching yourself dancing, please nod.



### Focus On This

Some people get teary eyed from the relaxation that is part of the hypnotic process. Tears from visualizing something sad always come from both eyes and are usually a steady stream. Tears from relaxation of tear ducts are sparse and may be from only one eye.

Marie is crying now; her eyes are shut; she has a strained look on her face. I talk to her about feeling sad, and ask if she's sad because she sees herself ill and somewhat incapacitated. She nods. I ask if she would like to change the future. She nods, and I proceed.

RT: You have imagined your life in the future, with your current eating habits. Now, let us say that you just happen to decide to eliminate salt from your food. Let us say that you begin this new food habit sometime soon,

perhaps in a few days, or one day next week. Now, knowing that you'll soon start eating differently, please visualize your daughter and son-in-law with their new baby. Look how happy they are. They are walking toward you and your husband; you're waiting for them on the tennis court. Please watch how they attend to the baby,

< previous page

page\_43

who is sleeping, and then come onto the court to greet you and then play tennis with you. Please watch yourself playing. Remember, you started a new food habit more than a year before this tennis match. Enjoy your game. Please nod when you are finished.

Marie's eyes dart around, she smiles, she's having a good time. No evidence of tears. After about three minutes, she nods. (I told you hypnotists need patience.)

RT: Now let's go to your son's wedding and get out on the dance floor. Listen to the music and watch yourself go. You are a terrific dancer. It was a good idea that you started that new food habit a couple of years ago. You're having a wonderful time. How youthful you look, how vigorously you're dancing. Good for you. Let me know when this dance is over, please.

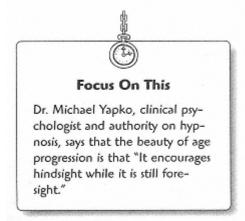
Marie nods. She is smiling, and she is still deeply hypnotized. Now I continue with the idea of seeing the future, and I suggest:

RT: Please visualize yourself 10 years from now. See yourself very clearly on a TV screen in your mind. Now, split the screen in half. On the other side please see yourself as you are now. The older you is looking at the present you, you as you are right now. If you listen carefully, you will hear the older you speaking to the current you. I think she may be thanking you.

Again, I must be patient. Two or three minutes pass. When Marie nods (without my having told her to), I ask if her older self was appreciative of her current self. She nods again, and I suggest that she must be very proud of herself. She smiles. I speak to her about her son-in-law and how she likes him now, and then, slowly we begin to disengage from hypnosis. In 10 minutes Marie is awake and her age progression is finished.

Marie's husband is in the waiting room, and when she joins him, he asks her how it went. I overhear her answer: "It was great, but the only thing is, I have to wait until Saturday to begin the no-salt diet."

I did not command Marie to begin her new food program on a particular day. She has resisted coercion in the past, so I hinted that she would soon find the right time to begin. I never mentioned Saturday, but she must have planned it as her start date while hypnotized.



You'll benefit from age progression because it gives you positive expectations and optimism about your accomplishments. Also, it's fun to see yourself at future events and family celebrations.

### Examining the Past

Hypnosis can help you go back in time. Why would you want to? There are two main reasons:

- 1. To undo a trauma
- 2. To remember forgotten feelings

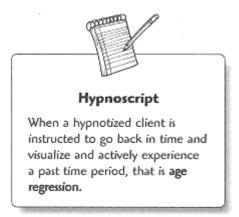
This is all accomplished through the process of *age regression*. In age regression, the hypnotist guides you back in time and helps you picture events in your past. There are hypnotists who will guide you way back to a time before you were born. (Read about hypnotists who believe in past life regression in Chapter 23, "You Once *Were* a Duck.") I don't do that. I'm content that my clients go back to childhoodgoing back to the womb, or to colonial times, is not necessary.

You probably have done age regression on yourself. Have you ever:

- "Looked into a box of old photos and immersed yourself in memories?
- "Heard songs from years back, and suddenly felt younger and more energetic?
- "Smelled an aroma from years agoperhaps Aunt Clara's perfume, or your mother's vegetable soup, or the smell of the atticand then thought about childhood?
- "Tasted a food that transported you back to a particular time and place?

When your senses are stimulated it is easier to remember past experiences.

### **Undoing Trauma**



Age regression can take you back to your past, to a terrible, traumatic event, and help you finally get over it.

Before you begin visualizing the event, you and the hypnotist decide how you will be protected. Maybe:

- "You will be an observer and not a participant.
- "You will have a weapon with you.
- "You will say something you were not able to say at the time."
- "You will take a certain course of action that will change the outcome of the event.

Once you're feeling safe and secure your hypnotist will hypnotize you and then you'll prepare for going back in time by

- 1. Visualizing yourself a month ago, then a year ago, and finally, right before the time of the traumatic event.
- 2. Reminding yourself of how safe you are, sitting in a cozy office with a protective hypnotist.
- 3. Using the agreed-upon technique to help you visualize the trauma.

4. Talking to your hypnotist about the new way that you're seeing the traumatic situation. You may accomplish this both in and out of trance.

Age regression is useful in hypnotherapy when the therapist wants you to work through the feelings and memories you have of a traumatic occurrence. During age regression you relive a part of your past, not as a memory, but as if you were there again, in the original context.


Remember our old friend, reframing? Age regression provides an opportunity to reframe.

Phil came to my office very upset. He cannot forget the day, following his divorce some years ago, that he moved out of the family home. His son was very angry and agitated, and Phil has since been unable to forgive himself for the divorce and the rupture of the family. He and his ex-wife are both remarried, and the boy seems to be doing fine. But Phil is awakened at night by the anguish of reliving that departure scene in his dreams.

When he revisits that scene during age regression, I tell him that his son's response is normal and appropriate. I reframe the agitation and anger by saying that the boy's strong feelings demonstrate the strong attachment feelings he has for his dad. Phil accepts that suggestion, awakens relieved, and calls to thank me some weeks later. He reports that his sleep has returned and his son has thanked him for "being easier to hang out with, lately."

# Remembering Forgotten Feelings


During age regression you can access the feelings you had at an earlier time. Sylvia was suffering from serious depression and was feeling hopeless now that her medication had stopped working. She did not want to try a new antidepressant, saying, "What's the use? I never was content, I never will be."



During age regression Sylvia was able to recall just how content she had been some years back. She gave herself ample proof that she's capable of joyful moments and depression-free days. She relived all the feelings of a particularly happy weekend. She remembered everything, all details. Sylvia's intense recall while hypnotized is called *hypermnesia*.

Sometimes clients want to recall a very early memory. I help them do that by asking them, when they're in a trance, to recall:

- "Their birthday parties, starting at an older age and working down."
- "The first day of school of each school year.
- "Significant family events: births, deaths, moves to new neighborhoods.



Some hypnotists report that when they age regress adult clients who were born in another country, or come from families that did not speak English at home when they were children, the clients will begin to speak in their original family language, not English. My client Tim wanted to recall several childhood events and during hypnosis he was age regressed and clearly visualized himself seated at the kitchen table in the family home in Hungary. When I asked who was sitting with him he answered—in Hungarian! I told him that when he awakened he'd remember everything he said in Hungarian and translate it for me. He did.

Sometimes adult clients will regress to childhood, and if they're very good subjects, will be completely immersed in their earlier lives.

Joan was such a client. She wanted to explore the circumstances of her dad's death in a car crash. She was six years old when it happened. Joan decided beforehand that she would speak during her trance; she had particular questions that she wanted me to ask her when she was regressed. I began by establishing her whereabouts:

RT: What is your name?

J: Joanie Koff. (She utters her childhood nickname and her maiden name in a soft, babyish voice.)

RT: Where are you now?

J: In Granny's house.

RT: Why are you there?

J: I don't know. Mamma had to go somewhere. The police called our house and Mamma brought me right over here. Mamma was crying, and now I want to cry, too.

RT: *It is permitted.* 

J: (Starts to weep.) Are you sure it's OK?

Joan spoke and behaved as if she were six years old the entire time she was in a trance. Her posture changed, her voice changed, her vocabulary changed. When she awakened, she promptly resumed her adult voice and demeanor.

Joan was able to clarify the events of that fateful day, so many decades ago, and recall that her grandmother forbade her to cry. In her adult life Joan has had difficulty crying and to her dismay she gets very angry at her children when they cry. She reported

to me, several months after her age regression, that her attitude about tears was now remarkably different.

During an age regression to a time of trauma I sometimes use the following indirect suggestions:

- "You might decide it's no longer necessary to think about this memory.
- "You might decide to talk about this memory one more time and then be finished with it.
- "Maybe tomorrow, maybe next week, you'll put this incident behind you.

There is no coercion to quickly get over the trauma. The implicit assumption is that when the time is right it will be a part of the past that is rarely, if ever, revisited.

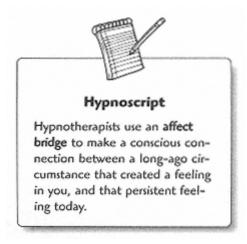
Crossing the Affect Bridge

Do you ever feel uneasy or uncomfortable, and you can't figure out why? Do you have a persistent feeling of fear or dread that doesn't go away? Sometimes age regression can help.

The affect, or feeling, you have now might have started a long time ago. In hypnosis, you may be able to recall the first time you had this feeling. When you connect the feeling you have now to the incident that provoked it for the first time, that connection, or bridge, is called an *affect bridge*. The affect bridge is a useful tool in hypnotherapy. It was during an age regression exercise that Toni realized that her aversion to ketchup had started when she was at summer camp, and some bunkmates had put ketchup on her bed sheets as a joke.

Toni was having hypnosis to remember that summer more clearly. It was the summer her sister was born, but the ketchup incident had popped right up; she had not thought of it since the day it had happened. She left my office and went straight to McDonald's for a burger with lots of ketchup.

Here and There



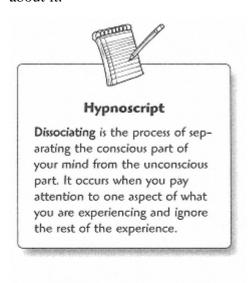
Do you sometimes get hypnotized while driving? You know, that feeling of not paying attention consciously, but still arriving at your destination? It's as if you're having two simultaneous experiences and are aware of one, but not the other. At the same time, you're "here," and you're "there."

When certain aspects of thoughts or behavior operate independently and don't seem related to the other aspects of your personality, you have *dissociated*.

Geena Davis, the actress, interviewed Helen Hunt, the actress, about winning an Oscar. Davis asked Hunt, "Did you have the same experience I did, that when they called your name you went, like, out of body?"

Geena Davis was thrilled, and part of her mind was so absorbed in the excitement of the moment that she suspended her usual awareness of the surrounding world. Geena Davis dissociated.

Dissociation helps you reach your goals in hypnosis. Some hypnotists believe that when you're dissociated you have a little observer inside you, called the *hidden observer*, that is always aware of what's going on. That hidden observer registers information, processes it, and stores it in your brainwithout your knowing a thing about it.





### Focus On This

Dr. Ernest Hilgard coined the term hidden observer to describe the part of your personality that maintains an objective grasp on reality while you're completely engrossed in an experience all your own.

#### Hallucinations

You know all about the ways in which a hypnotist can deepen your hypnotic induction by stimulating your senses. Remember smelling flowers, sucking a lemon, hearing music? All those suggestions can enhance your hypnotic experience.

I can also use hallucinations to give clients a very deep, rich, spiritual experience.

When Mark came to my office to stop smoking he told me that his father had died of lung cancer, and on his death bed had begged Mark, his only child, to give up the habit.

Mark went into trance, and I did my usual stop smoking script. (See Chapter 8, "A Trance a Day Keeps Cigarettes Away.") But then I added an hallucination. I asked Mark to visualize his father coming back to life to deliver a message to his beloved son. I suggested that he listen carefully, and hear very meaningful words. I suggested that he look around in his mind's eye, because you never know where a deceased relative will appear.

Mark was profoundly shaken. It was many minutes before he gave me our prearranged response, a thumb's up,

to let me know his dad had left. When Mark awakened, he said, "Pop said it like it is. He told me he'll beat my brains in if I don't stop today. And then Pop said he loved me; he held me, and he slowly disappeared."

< previous page

page\_49

The hallucinations that work best for my clients are seeing and hearing:

- " A deceased relative.
- " A religious figure.
- "A rock star or famous actor (particularly good for teens).
- " A baseball player (particularly good for kids).
- " A former teacher.
- " A former coach.

Impressive people make good impressions on the hypnotized mind.

#### It's What Time?

In real life, outside of hypnosis, when you're with someone you love, time flies; when you're on a blind date with Aunt Margaret's next-door neighbor who just got divorced, time drags.

During hypnosis your sense of time becomes distorted without any help from the hypnotist. Just the process of closing your eyes and concentrating on your own thoughts will make it difficult for you to guess how much time has passed. If you receive suggestions about time slowing down or speeding up, you surely will experience an altered time clock.

Brian is an actor who performs regularly on Broadway. This season he's in a musical where he sings and dances six evenings and three afternoons a week. Wednesday matinee gets to him, and by Wednesday evening he's exhausted, and often feels he cannot go on. I checked with his doctor, who assured me that Brian's health was excellent, before I began hypnosis. I wanted to know that the fatigue was normal (Who wouldn't be fatigued working with that schedule?) and not because of an underlying health problem.



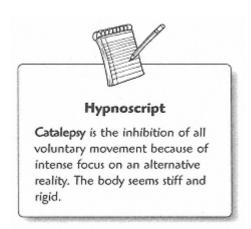
#### Look into My Eyes

One way most people know they have truly been "under" is that once they leave their hypnotist's office, they have no clue what time it is. Be sure to wear a watch to your appointment.

Brian does very well with time distortion. He comes to my office on Wednesdays, after the matinee. I give him the hypnotic suggestion that every minute he spends in hypnosis will replenish his body as if it is one hour of sleep. He stays hypnotized for eight minutes, and awakens refreshed and ready to perform.

## Freeze!

When I was growing up we played a game in our neighborhood where all us kids would run around, and then someone would say, "Freeze!" and we would have to pretend to be statues.



The first to move was out of the game, and we would then play another round, until there was only one person leftthe winner.

Hypnotized people would do well playing statue. When most people enter hypnosis, all their bodily functions slow down. By the time they're well into their session, they are so slowed down that they may drool, because it's just too much effort to swallow their saliva. They may also find it too difficult to think of moving, even one inch.

At the time they enter hypnosis, some people may happen to have an arm or leg, or maybe their head, in an unusual position. And because hypnotized people tend not to move once they're under, these are the folks who awaken saying, "Boy, do I have a stiff neck. I was uncomfortable all through that session." When I ask why they didn't adjust their position, they look at me strangely. Movement is simply not an option, because during the trance they are cataleptic. *Catalepsy*, another hypnotic phenomenon, makes voluntary movement impossible.

Suggestions for catalepsy are good for skeptical clients because it gives them proof that they really did experience hypnosis. When they awaken they note their contorted position, or comment on the fact that they could not swallow. Suggestions for catalepsy deepen the hypnotic state.

# Finger Talking

How can your pinkie, or any other finger, help you in hypnosis? Your finger can do your talking when you are too deeply hypnotized to want to be bothered with words.

Sometimes, without any help from you, your body reacts to words you hear or things you see. Sometimes your body reacts in ways you wish it would not, ways beyond your conscious control. Have you ever blushed? Have you ever been physically attracted to someone? Those automatic bodily reactions are called ideodynamic responses. During hypnosis, hypnotists are interested in a particular type of ideodynamic response, called an *ideomotor response*. Ideomotor movements are subtle muscle movements that occur when a person is thinking or visualizing.

I encourage my clients to use ideomotor signals in trance. They help me to know what's going on, and assure me that the patient is listening to me. We often agree ahead of time that we'll use a finger signal:


- "Raising the index finger means "yes."
- "Raising the pinkie means "no."
- " A thumbs-up sign means "yes." (Youngsters usually prefer this.)

The ideomotor response is an automatic response to an internal experience. It's the body's answer to a thought or an idea. One client will automatically nod her head (remember Marie?), another may blink his eyes, and still others may alter their breathing rates. The response is so slow and studied that it seems mechanical.

# No Feelings

During hypnosis you can believe that you have no pain in a particular body part; that is called analgesia. Or you can be hypnotized to believe that you have no feelings or sensations anywhere in your body; that is called anesthesia. People who are extremely hypnotizable are capable of having surgery with hypnosis as their only anesthetic.

Chapter 21, "Hypnosis and Pain Control," covers the many techniques for pain control available through hypnosis. For now, though, just remember that hypnosis gives you the opportunity to change your feelings in your body so that you have more self-control. Hypnosis permits you to stop being a victim of forces you cannot control.



An ideomotor response is a subtle muscle movement that you do not control. It simply happens automatically, in response to a thought or a feeling.



#### Focus On This

Imagine taking 10 seconds to lift your finger. Try it now. That's what a finger ideomotor response looks like. It's a robotlike action.

Now you know about all the interesting hypnotic phenomena. Most interesting is that none of this is new. Hypnosis is probably as old as mankind. The next chapter is about hypnosis from ancient times until the early 1900s. You'll meet the famous Dr. Mesmer whose name you've heard in the term "mesmerize." Today, many people say they're mesmerized when they're concentrating intently, and thoroughly absorbed. In fact, they're hypnotized.

### The Least You Need to Know

- Age progression under hypnosis can help you change behavior.
- Age regression can help you get over a trauma, even if it was a long time ago.
- If you don't wish to speak while in a trance, you can communicate nonverbally with your hypnotist.
- Hypnosis helps you deal with forces you cannot control.

Chapter 5 Magnetism and Mesmerism



# In This Chapter

- ➤ The olden days
- > Franz Mesmer
- > Hypnosis in Europe in the 1800s
- Hypnosis in early America

Mind/body connections are all the rage now. Wherever you look you can find natural solutions to health problems. Major pharmaceutical companies are touting herbs, the malls have health food stores, and best-selling books tell us how to expand our minds. This all seems so appropriate for the year 2000 and the beginning of the new millennium.

Would you believe this is old hat? It may have been out of favor for a century or so, but way back when, hundreds of years ago, and thousands of years ago, folks were wondering about the natural effects of herbs, and trying out nonmedication cures for their ills. Hypnosis, although called by other names, was alive and well before any of us were born.

## Long Ago

Since the beginning of time, mothers have sung soothing lullabies while rocking babies in their arms. The repetitious melody and continuous motion are calming and, wellhypnotic. Today we mechanize the process with rocking chairs, for mom and

for baby, as well as cribs on wheels, bassinets that scoot, and infant seats that simultaneously incline and play the "Barney" song.



#### Focus On This

Hippocrates (460–377 B.C.E.), the Greek physician considered the "Father of Medicine" and whose oath all graduating physicians must take, may have been referring to hypnosis when he said, "The affliction suffered by the body, the soul sees quite well with the eyes shut."


According to hypnosis historian Dr. Melvin Gravitz, it was more than 4,000 years ago that the founder of Chinese medicine, Wang Tai, used words to accomplish healing; and 3,000 years ago the Egyptians also practiced healing methods utilizing words and touch. Egyptian physicians effected cures by placing their hands on the patients' heads while speaking strange, supposedly remedial, utterances. Priests did the same in sleep temples that originated in Egypt and spread throughout Greece, Rome, and Asia Minor.

These techniques were similar to our present-day hypnosis. You may think you're on to something new when you bravely want to try hypnosis, but, probably, hypnosis was used in a situation just like yours thousands of years ago.

#### **Touch**

The mother who sings to her baby knows that patting him works well, too. The Old Testament talks about the laying on of hands, and some Roman emperors were gifted healers who could cure people by touching them, hence the term *royal touch*. In the 1600s a healer, Valentine Greatrakes, stroked the limbs of hundreds of sick people in England and Ireland, believing that he could move their illnesses to their hands and feet, and then out of their bodies. In our age of litigation and scary stories about sexual misconduct, a hypnotist dare not touch a client, so those who need the comfort and relief of a hands-on approach go to a chiropractor or a massage therapist.

### Magnets



If you've watched late-night television lately you might have caught some ads for magnetic healing devices. In several catalogs, too, I spotted a wraparound magnetic band to envelop a pained limb, and small magnetic discs to press next to painful areas anywhere on the body. It all seems so modern, so new. Dr. Gravitz writes that "In

the fifteenth century, Petrus Ponmponatius believed that illness could be cured by magnetic emanations. He applied metallic magnets to parts of the body where a disorder was considered to reside."

< previous page

page\_54

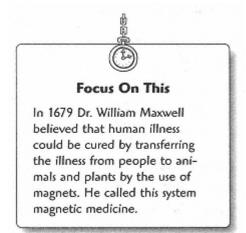
In the sixteenth century Paracelsus, a Swiss physician and philosopher, believed that magnetic radiation from the earth had an impact on health. He believed that a patient's thoughts and belief system were crucial to healing, too. In the seventeenth century William Maxwell, the personal physician of King Charles I of England, advocated "magnetic medicine," yet another system of using magnets to cure disease. Maxwell added that a vital spirit lived in all living things and served as a connection between humans and the plant and animal kingdoms. When you water your plants do you talk to them? Maxwell would approve.

Today's hypnosis, although using neither magnets nor touch, does use the philosophy prevalent centuries agothe philosophy that expectation, motivation, and belief are important components in trying to change a condition.

### Heavenly Bodies

When you're up late watching infomercials about magnets you might also catch some ads for astrologers. Have you had your chart done? Are you cautious when there's a full moon? Do you know the birth signs of your friends? In the 1600s, Robert Fludd wrote that human habits are caused by the configuration of the sun and stars. Dr. Gravitz reports that during this time, "Astrology was considered high science and there was a strong belief that planetary forces affected human behavior." In 1704, Richard Mead, a prominent English physician, maintained that planetary forces changed air pressure, which changed the health of human beings. Sound far fetched? What about allergy season? What about seasonal affective disorder (SAD), the winter depression caused by not getting enough sunlight?

## Father Johann Joseph Gassner



Father Gassner (17271779) was a Catholic priest who believed that there were two types of illnesses: natural, to be cured by a physician; and preternatural, or spiritual, to be cured by the clergy. Father Gassner believed the devil was responsible for spiritual illnesses, and that exorcisms were the appropriate therapy. He invited physicians to watch him perform his cureand perform he did!

Wearing a long, purple flowing cape, holding a huge crucifix high in the air in front of him, he would dash on to the stage to treat the sufferer. Gathered around were spectators: Medical students, the patient's family members, and curious parishioners. Prior to Father Gassner's appearance, the patient was instructed:

- "When you are touched with the crucifix, fall to the floor.
- "While on the floor you will "die."
- "You will be examined by a physician to be sure you have no pulse and no heart sounds, and then you will be declared "dead."
- "During your period of "death" Father Gassner will perform his exorcism and order the demons to leave your body.
- "You will soon revive, and when you stand you will be completely cured.

And they were cured; it worked! Among the attendees at several of Father Gassner's religious rituals was a medical student, Franz Mesmer.

#### Franz Mesmer



#### Look into My Eyes

Mesmer's salon had all the accouterments still used by spiritual healers today—music, mirrors, sparkling lights. But don't be fooled by tricks. When you go to a hypnotist all you need for a fine session are the right words and the right attitude. Everything else is fluff.

Franz Anton Mesmer (17341815) graduated from the prestigious Medical School of Vienna in 1776. He merged ideas about the atmosphere with speculation about magnets, and called his theory "animal magnetism." He hypothesized that there were tides within the human body that were affected by the tides of the ocean and by the movement of the planets. He said that during illness, symptoms fluctuated according to the phases of the moon. He brewed a potion that contained iron, and asked some patients to ingest it, after which he induced what he called an "artificial tide" within them by attaching magnets to their limbs and abdomens. He believed that the magnets were a conduit that transferred his fluid magnetism to the body of the patientinvisibly, of course.

Mesmer married a wealthy woman and lived the life of a socialite. He was a patron of the arts and particularly favored Wolfgang Amadeus Mozart, who, in gratitude, dedicated a one-act opera, *Bastien et Bastienne* to him.

### Mesmer's Ideas

Mesmer's main ideas were that:

- " A magnetic fluid connects every element of the universe, including all people.
- "When there is an unequal distribution of this magnetic fluid, disease develops.
- "This magnetic fluid can be transmitted from person to person.
- "When the magnetic fluid enters the sick person a dramatic crisis occurs, and then a cure follows."

Mesmer encouraged his patients to go through a "crisis" while they were being magnetized. Have you ever suffered while working through a personal problem? You know, really thought about it, remembering incidents from the past and becoming very upset and very emotional? Today we know that, for some people, in certain situations, a strong emotional response is necessary in order to move forward and heal.

A patient of Mesmer's, 18-year-old Maria Therese Paradis, was a well-known, talented musician and singer, a protégée of the empress. She had been blind since the age of four, and no doctor had been able to cure her. The story goes that Mesmer did cure her with magnets, but her parents were upset that she was no longer eligible for a pension; other doctors were upset that their methods had failed while such a bizarre method had succeeded; her mother and father argued; their daughter's blindness returned; and Mesmer's professional reputation suffered. He quickly left Vienna for Paris.

### Mesmer Moves to Paris

Mesmer did well in Parismany elite families appreciated his unorthodox practices. Today's medical mavericks, too, tend to attract attention from celebrities. However, in addition to treating the upper-class nobility, Mesmer dedicated one day each week to poor villagers, traveling to distant areas to treat them. Our concepts of low-cost health care and satellite clinics in outlying neighborhoods can be traced to Franz Mesmer!


In Paris Mesmer got the idea that some patients could be taught to hypnotize themselves. We can thank him for originating the concept of self-hypnosis, which he did in 1779.

In 1784 Mesmer was castigated for suggesting that women need not suffer through childbirth. Pain was, in those days, considered necessary and healthful, but Mesmer persisted in his position, and moms flocked to him for hypnosis-assisted childbirth. Medical trends come and go. Decades ago, when I gave birth, moms were given ether and other general anesthetics. In fact, movie stars gave birth by appointment, with C-sections. When my daughter and daughter-in-law gave birth in the 1980s and 1990s natural childbirth was the only option, Lamaze classes were mandatory, and doctors who advocated C-sections were picketed!

Have you been in group therapy? In a healing circle? In a self-help group? Mesmer assembled groups of patients for the purpose of spreading magnetic energy, and got some good healing results. Maybe it was the power of the group and group support; maybe it was those magnets. Mesmer filled large oaken tubs, called *baquets*, with his mass-produced curewater poured over iron filings and ground broken glass, which he called magnetized water. Iron and glass rods protruded from the surface, and 20 patients at a time grasped those rods while sitting in a circle. The patients were loosely connected to one another by a silken cord that circled the group. The magnetic energy was supposed to leave the baquet through the rods, and then travel into each person. The cord kept it a closed system, literally, supposedly so no energy could escape.

< previous page

page\_57



Mesmer emphasized that *animal magnetism* "must in the first place be transmitted through feeling." He knew the importance of a good emotional connection and good communication, and the term "rapport" became associated with his work. In the 1800s in France, rapport was defined as, "A state in which mesmeric action can be exercised by one person on another."

Charismatic, unconventional people with new ideas are not always embraced by their professional community. Today the NIH (National Institutes of Health) has set up panels of experts to investigate claims of doctors who advocate the use of massage, biofeedback, yoga, acupuncture, spirituality, St. John's Wort, support groups, music, ginkgo biloba, and other alternative health techniques. This type of investigation is not new. In 1784 King Louis XVI established commissions to investigate Mesmer. Ben Franklin, who was then in Paris as an American diplomat, headed one of the commissions. Franklin concluded that magnetic fluid did not exist and that mesmerism worked by imagination. Mesmer soon left France.

Franz Mesmer's Legacy



### Focus On This

Benjamin Franklin's report about Franz Mesmer included the following: "There are persons who are never in health because they are fond of medicines and always taking them, whereby they derange their constitution. If these people can be persuaded to forbear their drugs, in expectation of being cured by an iron rod pointing at them, they may find good effects, though they mistake the cause."

- "He taught the importance of deep emotional connections. When we are entranced by someone or concentrating on something we say we are mesmerized.
- "He encouraged self-reliance, and readily taught self-hypnosis skills. Today, self-hypnosis is a recognized procedure.
- "He understood the healing nature of support groups. Today such groups are flourishing."
- "He pioneered in the advocacy of pain-free childbirth.

"He was willing to give health care to those unable to pay, inspiring what became our clinic system. He initiated the concept of the mobile medical service.


"He knew the importance of a cathartic experience, the emotional purge that gets rid of old obstacles.

< previous page

page\_58

"He knew that the sun and moon and tides had an effect on human biology. Today's scientist studying *circadian rhythms* knows that in a 24-hour cycle the body goes through natural changes. Some times of day are better than others for taking medication, or doing creative work, for example.

"He believed that magnets helped cure disease. The jury is still out on this one. Mesmer was on to something but we're still not certain what. Today, more than 200 years after Mesmer's research and writings, health agencies around the world are conducting tests to determine the effectiveness of magnets in curing certain diseases.



Today, when we are entranced by something or someone we say we are mesmerized.

Hypnosis in France in the Early 1800s

There was a dissenter on Benjamin Franklin's committee. Laurent de Jussieu, a botanist, was interested in the idea that imagination caused the cures in Mesmer's patients. He thought that imagination could be a valid therapeutic modality. Today, we continue to study the placebo effect and the hypnosis effect. Just how much can suggestion accomplish? If it can cure you, isn't that grand!

One of Mesmer's disciples was the Marquis de Puysegur (17511825). He put his patients into what we would call a hypnotic trance and then asked them questions to help them talk out a problem. Sounds like hypnotherapy to me! He was right on the money when he talked about the importance of a strong emotional relationship between the patient and the magnetizer. (A magnetizer is what he called the person we would call a therapist.) But he seems to have been off the mark when he talked about magnetizing trees!

Puysegur's patients depended upon him. He established deep, therapeutic relationships with them and it troubled him and his patients when it was necessary for him to be away. Then he thought of a wonderful solution! He knew how much they needed him and his magnetic presence, so he decided to transfer some of that magnetism. Puysegur proceeded to magnetize certain trees in the countryside. He identified those trees to his patients and they were instructed to touch them while he was away in order to feel as if they had been in contact with the great man himself. The interesting thing about this is: It worked. The other interesting thing about this is: Your hypnotist may do something very similar!



#### Focus On This

Every form of treatment has a built-in placebo effect. It is the effectiveness that comes from the belief that the treatment is powerful. The person is not imagining a cure; a cure really does occur. Although there is nothing intrinsic in the placebo to effect a cure, it occurs because the belief in the cure changes something in the person's physiology.

In Chapter 2, "You Are in a Trance," I explain that one of the ways in which I help my clients succeed in getting rid of a bad habit is by giving them the hypnotic suggestion that they will no longer have a desire for that behavior. To strengthen that suggestion I give certain clients a red pen. I hypnotize them to convince themselves that when they have the pen with them they will feel a strong connection to me and to the words of our session. The pen reinforces everything that went on in our session. It prevents them from resuming their habit. The pen is their magnetized tree!

In France in the early 1800s, a Portuguese priest, Abbe Jose de Faria, practiced a form of hypnotism that he called lucid sleep. He was the first to suggest that the patient stare at a stationary object. Today we call this the fixed-gaze technique. After staring, his patients were in a suggestible mode. At that point he would command them to stop feeling their symptoms. Most of the time this process worked, and people sought him out and trusted him because of his religious credentials. Once, though, he offered a demonstration and got a bit carried away, saying that he would mesmerize a canary and command it to die! Apparently he, the Abbe, went into a trance while conducting the session, but the bird did not. An onlooker commented, "It seemed that the canary was willing him [the Abbe] to die instead."

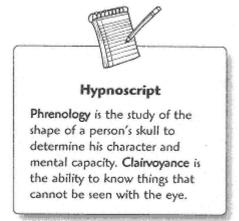
With innovative thinkers, extravagant claims tend to run rampant. If they would settle for less flamboyance they wouldn't offend the conservative medical community, and their more rational ideas might be considered.

Etienne de Cuvillers did not accept Mesmer's classical animal magnetism theory of transferable fluid. He suspected that a mental force, the imagination, caused many illnesses. He might have been right about that, but soon he went too far. In 1840, he went on to say that a magnetizer could go into a trance and then see inside a patient's body to get an accurate diagnosis and come up with a cure!

### Hypnosis in England in the 1800s

John Elliotson was a surgeon interested in animal magnetism, and he invited French animal magnetists to London in the 1830s and '40s. Dr. Elliotson had a good reputation; he'd introduced the stethoscope to the English medical community and he was a protester against the common practice of bloodletting. However, his interest in

magnetism was too extreme for the British medical establishment and they refused to publish any of his papers in the respected medical journals of the day. Elliotson's interests then expanded to include *phrenology* and *clairvoyance*. It wasn't long before he lost his credibility. Soon, he was openly hostile to the medical hierarchy, and they responded in kind.



James Braid was a prestigious surgeon from Manchester, England, who was at first skeptical of animal magnetism, but after watching a visiting mesmerist from France in 1841, became convinced that there was something to be said for the process. Braid did not use it to cure disease, but to perform pain-free surgery. As chloroform was used less and hypnosis more, fatalities during surgery were dramatically reduced.

Dr. Braid gave up using the term "mesmerism" and popularized the term "hypnosis"; it was a wise move. After that, he had a much easier time introducing his ideas to the medical community. He believed that it was not a magnetic fluid that created the cure in patients, but rather the muscles of the eye. Braid convinced his colleagues that the mind and body influenced each other.

Nowadays, we no longer believe in the curative power of eye muscles, but we do know that looking into someone's eyes makes for better communication. Medical students today are taught the importance of making eye contact with patients, and talking *to* them, not *at* them.

James Esdaile was a Scottish surgeon working in India who, beginning in 1846, used mesmerism in more than 300 major operations, including amputations and tumor removals. He made the discovery that when he mesmerized a patient to get rid of pain, the redness, swelling, and local heat disappeared, too.

In the late 1800s in England, hypnosis fell into disrepute because of the "lunatic fringe," the folks who counted bumps on the head, those who communicated with the dead, and those who could see inside another person's blood stream. They scared away many people who otherwise might have tried hypnosis. The practice of hypnosis declined, also, because the pharmaceutical industry was beginning to manufacture medications, including chemical anesthetics, for use during surgery.



## In the Hypnotist's Office

In 1846 James Esdaile wrote the following account of his removal of a nasal tumor from a mesmerized patient. (Warning: If you're squeamish skip this.) "I pushed a long knife through the skin at the inner corner of the eye, and dissected the cheek back to the nose causing a shocking gush of blood and brainlike matter." The patient remained mesmerized throughout, and after being stitched up, said he'd felt nothing.

### Hypnosis in France at the End of the 1800s

Just as today we get excited about a new treatmentperhaps acupuncturewhich is really not new at all, so at the end of the nineteenth century in France, some doctors read about hypnosis in an English medical text by James Braid, and thought it might be an interesting new method, worth a try. Six other people endorsed hypnosis at that time and here are their stories.

### Jean-Martin Charcot

Charcot (18251893) was a doctor famous for his research in neurology. He was the first to figure out that some people had neurological disorders that came from brain tumors and other brain problems, while others had neurological symptoms that were psychologically caused. He suggested the existence of what we today term post-traumatic stress disorder (PTSD). PTSD is the collection of symptoms, including nervousness, sleeplessness, and unwanted intrusive memories, that may occur after a person has witnessed or been part of a frightening, overwhelming experience that he could not control.

To his detriment, Charcot believed that hypnosis was a pathological nervous condition and that being susceptible to suggestion was a sickness. And then, to make matters worse, he insisted that one side of the body could be hypnotized and the hypnosis transferred to the other side by magnets! But, to his credit, Charcot understood that hypnosis could help anxious people calm themselves. He was very successful teaching hypnosis to sufferers of post-traumatic stress disorder.

## August Ambroise Liebeault

Dr. Liebeault (18231904) was a rural physician in Nancy, France. His approach to patient care was extremely unusual for his time. Liebeault used calming words and a soft voice to put a patient into a trance, and then in a loud voice commanded that the symptoms to disappear. Often, his method succeeded.

#### He believed that:

- "The doctor-patient relationship is extremely important.
- "Suggestion could produce hypnosis.
- "Hypnosis is similar to sleep.
- "The power of mental suggestion is very strong and wonderful.
- "Diseases involving the mind can be cured with hypnosis."
- " Pain can be alleviated with hypnosis.
- "When pain is reduced, healing is speeded up.

Except for the idea that sleep is similar to hypnosis, Liebeault was right on target. His ideas about relationships and two-way communication make him a forerunner of the psychotherapy movement. He wrote a book about his theories, about which there's good news and bad news:

- "Bad news: Only one copy of the book was ever sold.
- "Good news: It was sold to a prominent physician, Hippolyte Bernheim, who thought it was a significant book, full of excellent theories.

## Hippolyte Bernheim



#### Focus On This

Dr. Charcot was the director of a large hospital in Paris, and his ideas about hypnosis were known as the Paris School of hypnosis. Bernheim's views of hypnosis became known as the Nancy School. The Paris School and the Nancy School were rivals. Finally, the Nancy School's theories prevailed, and some of its ideas still influence the research and practice of hypnosis today.

Dr. Bernheim (18401919) was a distinguished professor at the University of Nancy Medical School. He was more restrained than previous endorsers of hypnosis and did not offend the establishment. Dr. Bernheim was the first to use the term "psychotherapeutics."

Bernheim had a patient suffering from sciatica. The patient had continual pain running down his leg, and Bernheim prescribed bed rest, heat, massage, and pain medicationsall to no avail. He even suggested the patient relocate to a warm and dry climate, and that didn't make any difference. (He prescribed all the remedies known at that time; note that today's options are remarkably similar.)

Some months later, that patient walked into Bernheim's office, smiling and pain free. He told a fantastic tale about an unassuming country doctor who had offered him the choice of traditional treatment, which he already knew did not help his sciatica, or an alternative method, which was free. With nothing to lose, the man had become one of Dr. Liebeault's patients.

After seeing the cured patient, Bernheim requested a copy of Liebeault's book, and that was the beginning of a strong collegial relationship between the two doctors. Liebeault had practiced in obscurity until he was recognized by Hippolyte Bernheim. Dr. Bernheim's status helped spread Liebeault's ideas.

In the 1880s Bernheim published *Suggestive Therapeutics: A Treatise on the Nature and Uses of Hypnotism*. In that book he emphasized Liebeault's revolutionary idea that the power of mental suggestion can be very strong and wonderful.

Bernheim's book did not make extravagant claims. He used restraint and said, "Psychotherapeutic suggestion may fail, as other agents do; but it often succeed when other means have failed; it often accomplishes marvels, I do not say miracles I do not pretend that suggestion acts directly upon a diseased organ, rather it places a person in healing receptivity. Suggestion is a powerful medicament."

## Josef Breuer and Sigmund Freud

In the 1880s Breuer (18421925) discovered that when a patient recalls a traumatic event, symptoms may fade. This is particularly true if the patient happens to be suffering from what was then called hysteria, a bodily symptom for which there is no physiological explanation. Unlike Liebeault, who relied on a harsh command to eradicate symptoms, Breuer had the revolutionary idea of exploring the apparent cause of those symptoms. Enter Siggie.

Sigmund Freud (18561939), a physician from Vienna, went to Paris for several months to study neurology with Dr. Charcot. When Freud returned home, he and Dr. Breuer used hypnotic methods to uncover their patients' memories of long-forgotten incidents. However, Freud was more successful in getting his clients to speak about the past when he used his talking cure, which he called psychoanalysis, than when he used hypnosis. In 1896 he stopped using hypnosis altogether; he was by then an influential figure, so others quickly followed his lead. Once again, hypnosis was out of favor.

#### Pierre Janet

Janet (18591947), part of the Nancy School, wrote an influential book in 1919 in which he said, "There is such a thing as psychobiology. We now propose to heal the patient's tissues not through the stomach nor through the blood, but through the brain. We call upon the patient's inward forces to effect the needed change." Although his peers had abandoned hypnosis, Janet continued its use.

### Hypnosis in America

The famous Marquis de Lafayette, an influential figure during the American Revolution and at the French Royal Court, brought news of animal magnetism to the United States in 1784. He thought it was intriguing, and tried to sell George Washington on the idea, but had no luck. Thomas Jefferson, too, was approached but was not interested.

< previous page

page\_64



### In the Hypnotist's Office

Today we respect the mind/body connection and understand psychosomatic illness. Scholarly researchers know that humans may be capable of affecting their immune systems, and it is suspected that hypnosis may be a way to accomplish this. Studies and clinical trials are going on right now. A separate division of the National Institutes of Health, called the Office of Alternative Medicine, is working with hypnotists throughout the United States to conduct studies. Patients are recruited to use hypnosis as a possible remedy for conditions ranging from pain to warts.

In the 1830s, American medical school textbooks included reports of European surgeons using hypnosis to induce anesthesia. This intrigued some doctors, who learned the technique, and it also intrigued nondoctors. And thus began the rivalry, which still exists today, between the licensed and the "lay" hypnotists.

During the middle of the nineteenth century traveling mesmerizers went from state to state. They were particularly known for extracting teeth. In a documented account from Boston, in 1836 a teenage boy had a molar extracted while hypnotized. And, as long ago as 1840, the Magnetic Society of New Orleans was founded to perpetuate an interest in hypnosis.

Human beings, no matter the century in which they live, behave likewellhuman beings. That's why, in 1847, Dr. J. W. Robbins of Massachusetts proudly announced that he had a cure for overeating and for smoking. He hypnotized his patients and then gave them suggestions to hate certain foods and to hate tobacco. (For today's cures, so similar to that of Dr. Robbins, please see Chapter 7, "You Don't Want Dessert," and Chapter 8, "A Trance a Day Keeps Cigarettes Away.")

At the turn of the century (nineteenth into twentieth, that is!) after Freud had abandoned the use of hypnosis, it had once again lost favor. However, during World War I plenty of returning soldiers suffered psychiatric ills and severe pain from wounds that were very responsive to hypnotic techniques, so hypnosis came back for a while. In the 1920s Clark Hull and Morton Prince, and later Milton Erickson, were significant figures in American hypnosis practice and research.

Milton Erickson was as flamboyant a figure as was Father Gassner. Dr. Erickson is probably the best-known hypnosis practitioner of the twentieth century, both here and abroad. Compilations of his papers have influenced generations of hypnotists, psychotherapists, and hypnotherapists. He believed that clients could absorb new

ways of thinking and behaving without being aware that they were learning. He communicated by narrating stories, inventing metaphors, and recounting anecdotes.



#### Focus On This

Milton Erickson was a charismatic man, and when he entered a room onlookers knew they were in the presence of someone unusual, powerful, and probably brilliant, too. Dr. Erickson, like Father Gassner, wore a purple cape!

In the 1930s, stage hypnotistsentertainers who hypnotized audience memberscould be found in many U.S. cities, and hypnosis demonstrations and lectures for medical professionals were held in New Orleans, New York, and Boston. Again, the professionals and the lay hypnotists were working parallel to one another. It seemed that hypnosis was in again, but not for long. Medical science grew during the next few decades, and the scientific community rejected ideas that couldn't be proved or explained by the scientific method.

But, in the 1950s, the American Medical Association (AMA) and the American Psychological Association (APA) followed the British Medical Association and the French Medical Academy and endorsed hypnosis as a recognized tool. The use of hypnosis waxed and waned for the next few decades, and in the late 1980s, began to thrive once again.

Today, in America, there is access to the latest medical information from television reporters and from the Internet, so the general population is well aware of the value of hypnosis. Studies about its usefulness are reported with increasing frequency. Publishers are producing textbooks for medical students and for doctors already in practice, to bring them up-to-date on hypnosis. The first-of-its-kind textbook explaining how different medical specialties can incorporate hypnosis into their daily practice has just been published. Consumers will continue to make their needs known, and it looks like hypnosis will be around for a long time.

#### The Least You Need to Know

- Using words to control your body has been around since the beginning of time.
- Exorcisms could be considered a form of hypnosis.
- Dr. Mesmer popularized the trend of physicians healing by using hypnosis.
- Hypnosis goes in and out of favor every few decades; yet it persistently resurfaces
- Today we have the tools to document the medical usefulness of hypnosis; perhaps it will remain with us.

# PART 2 THE HEALTHY YOU

Do you want to kick a habit? Know someone who needs to quit smoking or stop overeating? Troubled by insomnia? Biting your nails?

Part 2 shows how hypnosis helps you get rid of an unwanted habit, stick to a diet, fall asleep promptly, and eradicate your phobias. Read case studies of actual clients who tried hypnosis for their addictions and are now clean and sober.

You'll learn how to create an individualized program for yourselffor your new way of being, for your good life!



Chapter 6 You Are Feeling Sleepy



## In This Chapter

- Why you have trouble sleeping
- How much sleep do you actually need?
- News from the sleep researchers
- Drifting off to sleep
- Your personal sleep prescription
- Getting rid of nightmares


Sleep labs are popping up all over, yet more and more people cannot get a good night's sleep. Can you? Insomniacs of the world, you can benefit from the many recent discoveries in the area of sleep medicine. There are new ways to figure out why you're not sleeping and new ways to get you to enjoy a good night's sleep. Hypnosis plays an important role in the treatment of sleep problems.

Read on and you'll soon be sleeping soundlyno, not because these pages will bore you to sleep, but because you can use the new information gleaned from sleep scientists as part of your hypnosis script. Pleasant dreams.

Why Can't You Sleep?

First, let's be sure you really have a sleep problem. Maybe you don't. Maybe you have *agrypniaphobia*. People with agrypniaphobia assume that they won't fall asleep, and

get themselves so nervous about not falling asleep that their nervousness prevents them from drifting off promptly.



Maybe you have misinformation about the amount of sleep you need. Some people think they should be sleeping eight hours a night, and are upset that they sleep only for six. Everybody needs to sleep, but we each need different amounts of sleep. Where do you fit?

Percentage of Population

Sleep Needed

Less than 6 hours

More than 9 hours

Between 7½ and 8½ hours

Want to find out how much sleep you need?

Take a couple of weeks when you can risk awakening later than usual, maybe vacation time, and do this experiment:

- "Go to sleep the same time each night.
- " Do not set the alarm.
- "Sleep until you awaken naturallyuntil you have had enough sleep.
- "Keep a record of how many hours of sleep you get each night."
- "Note that the first week or so, you'll be catching up on missed sleep, so the number of hours you sleep that first week will be higher than during the second week.
- "Note the number of hours you sleep during the last five nights of this experiment. Divide by five.
- "This is it! You've determined exactly how many hours of sleep you need.



It's your responsibility to give your body what it requires. This is not easy. Is napping a solution? Many people

think there's nothing wrong with it. Alfred Hitchcock was someone who enjoyed his daily naps. One evening, his wife nudged him awake at a party to suggest that they go home. Hitchcock protested, "They'll think we aren't enjoying ourselves!"

< previous page

page\_70

Do you take naps? A long nap can prevent you from falling asleep at night. A short nap may increase your feelings of fatigue. The ideal nap is 20 to 40 minutes.

Are You Sleep Deprived?

Work, school, family responsibilities, commuting, and the fact that there are only 24 hours in a day make it very difficult to get enough sleep. Are you sleep deprived?

- "Do you nod off in an overheated room?
- "Do you fall asleep in the dentist's chair?
- "Do you sleep through your alarm?
- "Is television a sleeping pill for you?
- "Do you have trouble keeping your eyes open after reading more than a few pages? (Not this book, of course.)
- "Are you cranky most of the time?
- "Do you have aches and pains that no doctor can get rid of?

If you are indeed sleep deprived, then it may be that your schedule does not allow enough hours for sleep, or it may be that you have insomnia.

Is It Insomnia?

Do you suffer from insomnia? Insomnia comes in different varieties. Which is yours?

- " Cannot fall asleep?
- "Cannot stay asleep?
- " Awaken much too early?

Any one of these three categories qualifies you to call yourself an insomniac.

Can't Fall Asleep?

Do you count sheep and then more sheep? Do you toss around and throw your covers off and pull them on again? That's what folks do when they're desperate to fall asleep.

The usual reasons for the inability to fall asleep and their remedies are shown in the following table.

< previous page

page\_71

Reason

Worrying about tomorrow

Stress from a temporary situation

Undiagnosed depression

Undiagnosed thyroid disorder

Side effects of medication

Too much bedtime stimulation

Remedy

Make a list of things to do; use hypnosis

Take medication for a few nights; use hypnosi

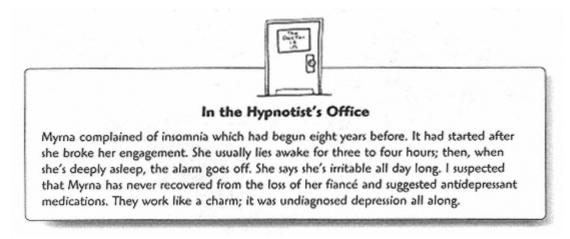
Get a check-up

Get a blood test

Check with your doctor

Use hypnosis to maintain proper sleep hygiene

When stress or anxiety is preventing you from falling asleep, writing "to-do" lists to help you feel organized, speaking about your problems to a friend, and talking about your problems into a tape recorder usually help to relieve your anxiety.



Once you fall asleep you'll probably sleep through the night without awakening. Your only problem is that morning comes much too soon.

Can't Stay Asleep?

Do you fall asleep just fine, but pop right up after a few hours?

The usual reasons for the inability to stay asleep and their remedies are shown in the next list.

< previous page

page\_72

Reason Remedy

Sleeping pills Talk to your doctor Asthma Visit your doctor

Eating too late at night

Change meal schedule; use hypnosis

Change alcohol schedule; use hypnosis

Worrying about a problem Write about it before you fall asleep; use hypnosis

It's ironic, but true, that the very pills that were given to you to help you sleep may be awakening you now. You develop a tolerance to certain sleeping pills, and your body automatically awakens after a few hours. Alcohol can do the same thing; it gets you drowsy initially, but when it wears off, you awaken.

A client, George, complained that he startled awake after three hours of sleep. He was a heavy smoker who smoked until the last moment before bed. Three hours after he'd fallen asleep, his nicotine withdrawal would awaken him. I did not do hypnosis to cure his insomnia; I got him to quit smoking, instead.

Do You Awaken Too Early?

Some people fall asleep easily and remain asleep throughout the night, but a couple of hours before their alarm clock goes off they awaken and cannot fall back to sleep.

The next list shows the usual reasons for early morning wakefulness and their remedies.

Reason Remedy

Undiagnosed depression Consult a psychiatrist

Emotional loss (job, money, home) Consult a psychiatrist; use hypnosis

There are sedating antidepressants that do a good job of getting you over a dark period in your life. Once you're able to get sufficient sleep, you'll find that your coping ability will improve.

News from the Sleep Labs


Sleep medicine researchers study our biological clocks and come up with information we can use. Their science is called chronobiology, which is the study of our internal biological rhythms. Researchers' biggest contribution to insomnia sufferers is their discovery of the importance of *sleep hygiene*, the rules to follow in order to get a good night's sleep.

< previous page

page\_73

# Sleep Hygiene

Did your mother tell you to go to sleep early? Did she insist that you shut off the light at bedtime? Scientists now say that Mother was right. They've come up with other habits, too, that will facilitate sleep.



Follow these rules of sleep hygiene to get a good night's sleep:

- "Go to bed at the same time every night.
- " Awaken at the same time every morning.
- "Stay away from caffeine.
- "Relax before bed.
- "Establish a bedtime ritual.
- " Dim the lights, then shut them off.

Let's go over these sleep hygiene habits to understand why Mom was right all along.

Going to bed at the same time every night gets your brain accustomed to switching to sleep cycle at that time. Ditto for waking up at the same time every morning.

The stimulating effect of caffeine lasts for several hours in most people. For some very sensitive souls it can last for up to 14 hours! In addition to being an ingredient in coffee and tea and cola sodas, caffeine is found in chocolate and in some medications.

Watching the TV series *ER* is not conducive to sleep; neither is watching any other television show or movie that's full of action. Nor should you have an argument on the phone, or be in an exciting chat room at bedtime. The more stirred up you become, the harder it is to get to sleep. Give yourself winddown time. Mom probably told you this, too.



## Look into My Eyes

If you must go to sleep later than usual, or must sleep later than usual in the morning, perhaps on the weekend, never stretch beyond two hours. More than two hours of extra sleep throws your sleep schedule entirely out of synch.

What do the following behaviors have in common?

- "Saying your prayers
- "Brushing your teeth
- "Kissing your honey good night
- " Taking a warm bath
- "Locking all the doors
- " Setting the alarm

They are all well-known bedtime rituals. Perhaps when you were small Dad read you a bedtime story, or you had milk and cookies in the kitchen with your sister.

Bedtime rituals help your brain associate certain behaviors with sleep. Eventually, it becomes an automatic association, and as soon as you do your ritual behavior, your mind and body are ready to fall asleep.

Here is a chart on which you can record your sleep habits. Please keep a record of your sleep habits by entering the time each day that you perform the activities listed.

Activity	Tim	Time						
•	Sun.	Mon.	Tues.	Wed.	Thurs.	Fri.	Sat.	
Get out of bed in a.m.								
Last caffeine of day								
Dim your lights								
Begin bedtime routine								
Have last alcohol drink								
Shut your lights								
How much sleep did you get each night?	_							

Use this chart for one week, and then you'll know the behavior you need to change. You can change behavior with hypnosis.

### Dawn's Early Light

Here's more news from the sleep labs. Dr. Martin Moore-Ede, one of the world's foremost sleep researchers, claims that the best alarm clock in the world is dawn. He maintains that the natural, universal signal for awakening is dawn's early light.

Light has the capability to wake us up and keep us up. Therefore, we should not be in bright light at bedtime.

According to Dr. Moore-Ede, every time you switch on a light your body responds as if you're taking a drug to stimulate your wakefulness. If you have trouble falling asleep it's a good idea to limit your exposure to light for a couple of hours before bedtime.

Sleep researchers are keenly aware of the power of light to change sleep-wake cycles. One sleep scientist was coming home from a trip abroad and thought he would use his knowledge to help him avoid jet lag. He wore sunglasses and, on top of them, a pair of welder's goggles in order to keep all light out of his eyes. When he landed, the police picked him up for questioning, he looked so bizarre!

### What About Exercise?

There is evidence that an exercised body naturally seeks replenishment in sleep. The trouble is that some people get charged up from exercising, and cannot slow down

< previous page

page\_75

for several hours. Be your own sleep scientist and experiment with different times for exercise. One hour before bed may work for you, but someone else may need at least five hours between a workout and sleep.

Can Food Help or Hurt?

Are there foods that will put you to sleep?

When Aunt Charlotte nods off toward the end of Thanksgiving dinner and Uncle Stu disappears from the table to catch a few winks on the recliner in the den, food is the culprit. Is it that too many calories can put us to sleep, or is it that certain foods make us sleepy?

Some scientists think it's high protein that will do it a turkey dinner topped off with a glass of milk is plentiful protein. Could this be why milk is often a bedtime snack? Some folks insist that a glass of warm milk puts them right to sleep. Try it; it might work for you.



#### Focus On This

If you miss one night's sleep, don't worry. Your health and abilities will not suffer. During your sleep on the next night your body will automatically compensate by sleeping more efficiently: less turning and less awakening during the night.



### Look into My Eyes

If you cannot fall asleep after 20 minutes you should get out of bed. Rather than toss and turn, get up and do something: Watch an old movie, catch up on your reading, pay your bills. That way your brain will associate bed with sleep, not with staying awake.

## Hypnosis to the Rescue

Hypnosis can help you observe proper sleep hygiene. You can learn new, specific behaviors that will help you get a good night's sleep.

#### **Visualizations**

When you get into bed tonight try one of these visualizations:

### Rock-a-Bye Baby

1. Close your eyes and in your mind see yourself as a baby.

- 2. You are sitting on your mother's lap in a rocking chair.
- 3. She is slowly rocking.
- 4. She is holding you securely.
- 5. And she is gently rocking back and forth gently, back and forth back and forth back and forth You are safe and secure in your mother's lap gently rocking back and forth back and forth.
- 6. You are drifting off to sleep gently to sleep.

< previous page

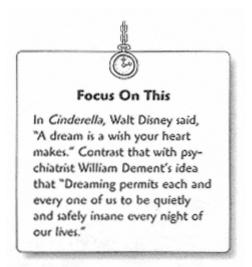
page\_76

- 7. Back and forth back and forth, drifting off to sleep and gently rocking and rocking.
- 8. Continue watching yourself as you are rocked back and forth back and forth You are drifting off to sleep to sleep to sleep.
- 9. You are sleeping so peacefully, so comfortably.

### Covered with Mud

- 1. See yourself on a small, private beach.
- 2. You are sitting on the shore watching the water.
- 3. You are absentmindedly coating your legs with mud.
- 4. And now you are covering the rest of your body with mud.
- 5. The mud is wet. The mud is heavy. See the mud on your arms and on your legs.
- 6. Your chest and stomach and back are covered with mud, too. Your body feels heavy from the weight of the mud.
- 7. The mud is weighing you down. You are heavier and heavier. Feel the heaviness as you sink deeper and deeper.
- 8. Your body is so heavy you cannot move.
- 9. The mud weighs you down. You lie still. You are calm.
- 10. You are cool. You are comfortable. Your body is so heavy you do not move you do not open your eyes your eyes close and you sleep and you sleep.
- 11. Pleasant dreams and good night. You are sleeping so comfortably, so peacefully.

# Establishing a Bedtime Ritual



Please decide what you want to do to get yourself ready for bed. When it's all written out and you've done it for a few days, then it's time to go to a hypnotist with your script.

You'll be hypnotized to create the unconscious connection between your ritual and falling asleep. Or, instead of going to a hypnotist you can read Chapter 24, "Do-It-Yourself Inductions," and Chapter 25, "Do-It-Yourself Scripts," and learn how to hypnotize yourself.

About your ritual: Choose the rock-a-bye-baby ritual, the covered-with-mud ritual, or develop your own. Be sure each individual ritual is

something you're comfortable doing. Eva came to be hypnotized because of insomnia, and she and I decided to work on bedtime rituals. She chose the ritual of a nightly warm bath. Unfortunately, her apartment building shuts off the hot water at 11 P.M. on many nights, just at the time that she's getting home from work (she works on Wall Street, very late hours). She needed to come back for another session with a different hypnotic suggestion.

It is not necessary to get specific about the ritual in your script. When I hypnotize groups, where each person in the group has an individualized ritual, I simply say: You will establish a sleep ritual. Shortly after you complete the ritual you will easily fall asleep.

This works for most everyone in the audience.

Suggestions

Other hypnotic suggestions I offer insomnia clients are:

- "You will fall asleep easily and stay asleep until morning, except for when you must awaken during the night. At that time you will find it easy to return to sleep as soon as your head hits the pillow.
- "You will awaken from a good night's sleep feeling replenished and energetic.
- "Moving your pillow in a particular way will promote sleep. Fold your pillow, or put your arm under it, or push it away from you. Whatever move you make can be a suggestion for sleep.
- "You will ignore all extraneous noises, and sleep through unnecessary noises.

If you are among the many who are bothered by their neighbor's sound system, the trucks passing on the highway, or the crying baby next door, consider ear plugs.

Literally Speaking

When you're hypnotized you often take things literally; literalness is an aspect of the trance state. Note the phrase, "when you *must* awaken during the night." If I suggest that you *must* stay in bed all night you might refrain from leaving the bed when you have to go to the bathroom.

In the next suggestion note the phrases, "extraneous noises" and "unnecessary noises." I do want you to awaken if the alarm rings, if the doorbell rings, or if a family member calls to you from another room in your home.

*Imagery* 

This hypnotic script works very well with people who have trouble staying asleep all night. See if you can visualize it now:

< previous page

page\_78



### Look into My Eyes

When you're hypnotized and your critical censor is inactive you are likely to respond to all suggestions literally.

In your mind's eye, please see yourself in your bedroom. Look around and see all the furniture, the windows, the floor. Look up at the ceiling see the door, and see yourself on the bed. As I count from one to five please see additional details of the room, the bed, and yourself. With each number I say you will go deeper and deeper into the hypnotic state. One two three four five.

And now as you see yourself on the bed, ready to go to sleep, please see the clock in your room. Notice the time. It is your bedtime. Look at yourself. You are rested and relaxed. You are at peace with yourself with the universe. And now, please watch yourself as you fall asleep. Now you are sleeping, and your sleep gets deeper and deeper.

And look at the clock again. You've been sleeping for one hour and you continue to sleep. A good, restful sleep. You are fast asleep. Look at the clock again two hours have passed you are sleeping soundly now the clock tells you three hours and continue to watch the clock and watch yourself sleeping sleeping so restfully, so soundly. And the clock will show you that you are sleeping hour after hour after hour and you will remain sleeping until it's the right time for you to get up.

I speak a bit more, and include suggestions to wake up in a good mood with plenty of energy. Then I count backward and invite the client to leave the bedroom and leave hypnosis and come back to regular.

## Hypnosis for Nightmares



#### Focus On This

There are some clever new alarm clocks on the market these days. They don't wake you with sound, but with light instead. At a set time a light bulb begins to dimly glow, and within about 10 minutes it reaches its maximum wattage. This goes along with the sleep experts and their ideas about light being a natural alarm clock.

Do you have scary dreams? Do you have the same scary dream time and time again? Hypnosis can help you. You can be hypnotized to change your dream. The hypnotic suggestion can tell you that:

- " From now on the dream will be somewhat different.
- "The dream will now have a comforting ending to it.

- "The middle of the dream will introduce a new person who is a hero and your helper.
- " Your actions and your words in the dream will change.

< previous page

page\_79

- " Your mind will soon be tired of this dream.
- "Anytime you have a frightening dream you will immediately know it is only a dream, and you will have the option of waking up and stopping the dream.

One hypnosis session is usually all you need to take care of your nightmares.

## Creating Your Personalized Sleep Script

You can write instructions to yourself to fall asleep easily, stay asleep throughout the night, and awaken refreshed at just the right time in the morning.

Include your personalized bedtime ritual, giving yourself the suggestion that, as soon as you carry out that behavior, your body and your mind will be ready for sleep. Visualize yourself performing the ritual, then watch yourself as you fall asleep.

Suggest that if your thoughts of tomorrow prevent you from sleeping you will write a full, prioritized "to-do" list for tomorrow. Prioritize by putting an A next to items that must be done, B next to items that you hope you will do, and C next to items that can wait.

Include the habits you need to reinforce: Dim the lights, write lists, wind down. Mention the habits you want to eliminate: long naps, nighttime exercise, midnight pizzas, after-dinner drinks, late-night cigarettes. Give reminders to yourself to slow down toward bedtime and refrain from late-night, aggravating conversations or violent movies.



When your script is written, you can hypnotize yourself by following the induction procedure in Chapter 24. Keep your script in your hand, and at one point during your self-hypnosis session, open your eyes and read it. Then return to hypnosis and enjoy yourself for a while before opening your eyes again, this time to end your session and come back to ordinary.

For each item on the following list, decide if you should be eliminating that behavior or doing more of it. Please add your own items to this list. Then write a hypnotic script telling yourself to eliminate the habit or increase it. The script is for yourselfa personalized sleep script.

< previous page

page\_80

Creating Your Personalized Sleep Script		
Activity	More?	Less?
Watch stimulating TV		
Drink tea		
Take a one-hour nap		
Do rituals		
Smoke at bedtime		
Drink cola after dinner		
Eat heavy food before bed		
Dim the lights		
Calm down		
Write a list for tomorrow		
Write in your journal		
Drink alcohol after dinner		


Some people wish they could sleep like babies. But remember that babies wake up every few hours to eat, burp, and more. Instead, wish that you'll produce an effective hypnotic script to combat your insomnia. You can ask your hypnotist to make a tape of your session (more about hypnosis tapes in Chapter 25) so you can play it every night. Good luck!

# The Least You Need to Know

- You can determine why you are not sleeping; it's possible that you do not have true insomnia.
- ➤ If you do have insomnia it's usually curable once you know the cause.
- Observing sleep hygiene will bring on sleep.
- Being in a room with bright lights is equivalent to taking a stay-awake pill.
- Hypnosis works for sleep problems.

_		rai				ns	ace
•	U		~	U	<b>u</b> 3	UC	ıuc

Chapter 7 You Don't Want Dessert



# In This Chapter

- Which genes did you inherit?
- > Changing your eating habits
- > Thinking thin
- Creating your own food control program

Do you want to gain weight? Go on a diet. Going on a diet means you will eventually go off the diet. Statistics show that going off a diet is the time of most rapid weight gain.

If dieting is bad, then what's good for losing weight? Changing behavior is good; changing habits is good. And that's where hypnosis comes in. Hypnosis can help you change your eating habits. You don't have to diet; you just have to stop a couple of your weight-gaining habits, and start a few weight-losing habits. Hypnosis works for weight losstry it.

You and Your Genes

Are you lucky? Were you born with splendid genes?

Some people can eat all they want and maintain a perfect weight. Some people can eat all they want, become many, many, pounds overweight, and not suffer at all. Their health remains excellent. If you were born lucky this chapter is not for you.

If, however, you've inherited genes for heart disease, hypertension (high blood pressure), or diabetes, you will need this chapter. How healthy are your parents, your grandparents, your aunts and uncles, and your brothers and sisters? See if you can answer some of these questions:

- "What was the cause of death of those relatives who are already deceased?
- "Which of your relatives is taking medication? For what?
- "Who cannot get up to dance at family weddings? Who has trouble climbing stairs?
- "Which relative needs a daytime nap? Why?
- "Who has trouble with cold weather?
- "Which relative had to take early retirement because of poor health?
- "Who needed heart surgery?



#### Focus On This

It is, thankfully, no longer acceptable in America to announce superiority over any group of human beings. What about the overweight? Many sociologists believe that the people most discriminated against today are fat people.

Please investigate your relatives' health. You deserve to know if you have a genetic predisposition to high blood pressure, diabetes, or a heart condition. These are the life-threatening illnesses that may result from obesity. Look at your relatives and see for yourself whether or not you need to shed your extra pounds.

Please note that I am purposely not defining the terms fat, obese, or overweight. There's no need for you to label yourself. You have your standard; it may be your gray suit, or it may be a number on your scale. Maybe you have a fat closet, and wearing clothes from there more than twice a month is your signal to do something about your weight. Maybe you have a gorgeous outfit that fit you once, for 10 minutes, and now you hear it calling to you, so you're looking for a way to shed a few pounds. Maybe you weigh more than the charts say you should, but you're fit and healthy and have no "bad" genes associated with overweight. Use common sense and check with your physician, no matter what your weight, just to be sure you're in good health.

Gaining weight is easy. Eating only 100 extra calories a dayan apple, a pat of butter, an extra glass of milkwill add 10 pounds a year. Keep it up for more than a few years and you'll quickly go from thin, to chubby, to obese.

There used to be a theory that fat people were emotionally weak or had psychological problems. That theory has been disproved, and now it's suspected that the opposite is true: Fat people are emotionally stronger than other folks. They endure so much ridicule and criticism, yet they don't give up. Many thin people confess that they

would be reluctant to go out if they were obese, yet the overweight must put up with being called names, being told they're "sick in the head," insecure, sexually afraidand they're accused of having a death wish, too. None of this is true.



The myth of the fat person suffering from poor self-esteem is just a myth.

Humans come in a variety of shapes and sizes. Yet, many people cannot accept that they or a family member may be genetically programmed to be larger than most others. I get many calls to my office from women who are so repulsed by fat that I could easily fill a group counseling session called "Skinny Mothers Who Hate Their Fat Daughters."

Why is there such animosity toward fat people? Perhaps it's the lingering Puritanism in America that makes us reject any sign of self-indulgence. Perhaps it's the fear that if we stop being vigilant we'll go totally out of control; the overweight person reminds us that this is possible.



Our society has so brainwashed us into hating fat that some pediatricians report that new parents ask if they can put their babies on nonfat milk, and other parents worriedly ask when their child's baby fat will disappear. When those babies grow up they risk becoming like a client of mine, Nina. When Nina announced she was pregnant I congratulated her, but commented that she did not look particularly happy. She said, "I wish I could wear a sign that says 'Pregnant,' because now people will think I'm fat." Nina's fear of fat prevented her from fully enjoying the beginning of her pregnancy.

Obesity is not an eating disorder. It is not a psychological disorder. Fat people do not have excessive oral urges. Fat people are not emotionally damaged. They are, however, genetically predetermined to be fat. They receive very strong "eat now" signals from their bodies. As they gain weight, glucose piles up in fat cells, and their predisposition to gaining weight increases.

This sounds grim, but weight loss *can* be accomplished. Genes confer the capacity and tendency to be fat, but your environment, particularly your eating habits, turn the tendency into a reality.

If you have a genetic handicap, you can adapt to it. It requires a conscious effort, but it can be done. You *can* counteract your inborn biological impulses.

Obesity should be treated as a chronic disease; there is no cure for it, but it can be managed. It is sometimes difficult to fight against nature in this way, but hypnosis makes it much easier. There are other ways to change your eating habits, but none of them is as appealing as hypnosis. Do you want to staple your stomach? Take pills that affect your central nervous system? Replace food with liquid drinks? Hypnosis uses words; other methods seem too risky.

# The Skinny on Fat

Here are the facts you need to know about your weight:

- "If you are overweight and are not genetically lucky, you must lose weight.
- "In order to lose weight you must eat less.
- "Impulsive eating does not permit weight loss.
- "Planning ahead, knowing in advance what you will eat at your next meal, helps you to eat less.

I will help you lose weight with a combination of hypnosis and behavior therapy. Please do not attempt to do this if you're suffering from an eating disorderanorexia or bulimia. Anorexia can be treated as a neurological medical condition and bulimia is an eating disorder that responds well to medication. Please consult a physician for treatment of either of these diseases.



There are many ways to permanently change your eating habits. The easiest is to find a particular program that appeals to you. Statistics show that people who follow a particular programany programfare better than people who simply decide to watch their weight. Take your time exploring your options. Your body is unique. The food program you choose to follow may not be the same as the program that appeals to your friend. Familiarize yourself with:

- " Diet clubs.
- "One-on-one nutrition/diet counseling.
- " Nutrition books.

- "Weight-loss books.
- " Weight-loss tapes.


Once you choose your program, the challenge will be to stick to it. The evidence is in that those most likely to lose weight and keep it off:

- "Continue with a program for at least 40 weeks.
- " Are going to a wedding within a yearusually their child's.
- " Had a health scare.
- " Are recently widowed or divorced.
- "Weigh in somewheredoctor's office, weight-loss clubonce a week.
- "Include exercise in their program.
- "Get a boost from a hypnotist, counselor, or therapist at regular intervals."
- "Do their program with a buddy.
- " Plan their menu in advance, every day.

Statistics show that the factors we've just listed are the best motivators for weight loss.

You may have heard or read some misleading information. It has sometimes been said that a huge percentage of folks who lose weight will regain it. Please be informed that those statistics are from a few universities that have weight-loss research studies. The average person who loses weight does *not* enlist in a research study. The average person who loses weight is never asked by a national pollster how much weight was lost, kept off, or regained. Have you been polled? Do you know anyone who has been polled?

You *can* maintain your weight loss; many, many people do. In fact, some researchers say that if you can keep your weight down for three years you will have established a new *setpoint* and it will be easy to maintain your lower weight. Think of your setpoint as a thermostat that regulates your weight.



Simply deciding to eat less, with no formal guidelines or program to follow, usually does not work. The most important things you can do to lose pounds and keep them off are:

- "Follow a program.
- " Plan your menus in advance.
- "Get a boost from hypnosis.

Fortunately, each of the above recommendations is possible. You can accomplish this, one day at a time, and you can succeed.

Habits, Habits, Habits

You may benefit from keeping a written record of your eating habits before you begin your program. Jotting down the foods and the quantities you eat, the time of day, and where you are, helps you note your vulnerabilities.

Margo thought she ate well and used good self-control at meals. She did. But, when she examined her food log she learned why her weight was creeping up. It was the mindless eating, eating when not hungry, that did her in. The following three entries in her log startled her.

Date Food Eaten Quantity Time Place

3/23 Potato chips 1 bag 8:30 P.M. In front of TV

3/26 Jelly beans 3-oz. bag 4 P.M. In car, driving home from work

3/27 Bagels, eggs, cheese, etc. Breakfast for three 11 A.M. Sunday Brunch Café

Margo wants to stop eating while watching television and while driving, and to stay away from huge buffets at restaurant brunches. Margo's downfall is eating when she's not hungry (in the car), and continuing to eat after her hunger is satiated (in restaurants). The hypnotic suggestions that will benefit Margo are:

Luke was fine with food all week; it was the weekends that troubled him. His children spent weekends with him and he felt obliged to offer them sweetened cereals, cookies, ice creamyou get the picture. I hypnotized him to buy only small quantities of junk foods; I trusted that his maturity would prevent him from fighting with his kids for the limited amount of sweets. Many clients request Luke's suggestions:

< previous page

page\_88

<sup>&</sup>quot;You will have no desire to eat while watching television.

<sup>&</sup>quot; You will have no desire to eat while driving.


<sup>&</sup>quot; You will eat only at mealtime.

<sup>&</sup>quot; You will notice when you feel full during a meal.

<sup>&</sup>quot;You will stop eating when you feel full.

<sup>&</sup>quot;You will shop carefully and buy only foods on your program.

<sup>&</sup>quot;When you shop for family members you will buy exact quantities for them, not for you, too.



supermarket, the candy store, or the chocolate specialty shop. After three good weeks on her program, Sarah guiltily confessed that during week number four she was desperate for chocolate, but the hypnotic suggestion was strong. She could not bring herself to go into a store and ask for chocolate. Sarah sent herself a Candygram!

Do you go to sleep with indigestion most nights? It's easy to overeat at night and difficult to eat heartily in the morning, especially on a work day. Scientists asked a group of men to eat their normal three meals a day for one month. Then half the group was asked to continue the same menu plan but reverse breakfast and dinner. After another month the meat-in-the-morning guys all lost weight. The other group, who ate the same number of calories per day, stayed the same. No one is sure why this happened, but it did. Here are two more useful hypnotic suggestions for weight loss:

- " Eat lightly in the evening.
- " Eat your heaviest meal in the morning.

Abby cooks nutritious meals for herself and her family. She eats well, and then the trouble begins. She picks at the food in the serving platters. Before the dinner conversation is over, Abby has eaten the equivalent of another meal. Abby's hypnotic suggestions are:

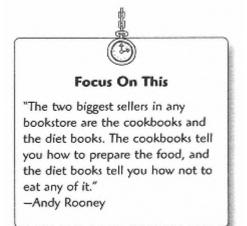
- "Keep serving plates in the kitchen; do not bring them to the table."
- "Cook realistic amounts of food to avoid leftovers."

Bill told me he did the most damage to his waistline when he ate by the light of the refrigerator at night. Barbara told me she did her most damage when she cleared the table. On the way from the table to the garbage pail she would gulp down whatever was left. Bill knew he wasn't hungry; the food just called to him. Barbara knew she wasn't hungry; the food was simply there, in her hands. They both benefited from the following suggestions:

- " You may not eat standing up.
- " Once you get up from the dinner table you will not eat again until breakfast.

Please examine your eating habits. Use your food chart as a guide and figure out which of those habits you would like to change. Know your patterns and tendencies. Perhaps you would like to:

- " Eliminate all junk food.
- "Stop snacking while you are talking on the phone.
- "Stop eating between meals.
- "Stop eating in the bedroom.



We all have some food patterns that we'd prefer to keep secret. You know, the candy wrappers you hide, or the chocolate obsession, or the Chinese food for breakfast. Here's your chance to come clean. Identify the habit and you'll be on your way to getting rid of it.

## Habit Pairs

Do you have certain behaviors that you associate with eating? Do you munch while you read? Do you open the refrigerator while you talk on the telephone? Do you keep a bowl of M&M's next to your computer?

Use your food list to discover your habit pairs. During hypnosis you can break the habit pair connection. A suggestion might be one of the following:

- "Visualize yourself talking on the telephone. Notice that you are not going toward the refrigerator. You are not thinking about food.
- " From now on you will not use the phone in the kitchen. You will speak only from the bedroom phone."

# Eating When You Are Not Hungry

We know that fat people tend to get hunger signals very often. But many people, including fat people, eat when they are not hungry. Why? Sometimes, because the food is there and it looks good and smells good and tastes good.

Other times, because the food is there and what they really want is not there. Could this be you? Do you sometimes eat when you're not hungry, but you:

- " Are bored and are looking for something to do?
- " Are tired and too lazy to get ready for bed?

- " Need some attention?
- "Need some exercise but don't feel like getting out of the house?
- " Need some love?

Warren solved his "eating when not hungry" problem by buying a dog. His dog is always ready to play, is full of affection, and insists that Warren walk him several times a day.



# In the Hypnotist's Office

Overeating because of plentiful food was not always a problem in America. Toward the end of the Civil War, meat was an almost unobtainable luxury. For a special dinner party Robert E. Lee's servant put out a serving plate with heaps of cabbage and one small piece of meat. The guests politely refused the meat and Lee looked forward to eating it the next day. When it was not served to him he complained, and the servant explained that the meat had been borrowed to impress the guests, and had now been returned.

#### Think Like a Thin Person

It's time to get started on your new program to control your food intake. Please start at the beginning of this chapter and identify all the hypnotic suggestions that seem appropriate for you. Write them on a separate sheet of paper. You will soon be adding to this list, and thus creating your personal weight-loss hypnotic suggestion script.

Next, please evaluate all the weight-loss programs you've investigated and decide which will be your numberone choice and which your second choice. (More about that second choice later.) Check with your physician before you begin your program to be sure there's nothing in your health history that would make the program unsuitable for you.

Make sure you have all the information you need about permitted foods, meetings, weigh-ins, and anything else that comes with your particular program.

If you can remember something you've done that was difficult, it'll help. What did you try and work very hard at? What are the challenges at which you've succeeded? How did you complete a troublesome task? What resources did you use? What did you say to yourself to keep on going? Sticking to your food program will be a challenge but it will not be nearly as difficult as previous challenges because this time you'll have the advantage of hypnosis. Hypnosis always helps.

To increase your motivation please create a list of positive and negative consequences of sticking toor not sticking to the program. First, let's look at Paul's list.

Paul's List: Consequences of Sticking to This Program Positive

Will fit into my clothes Will have to spend a fortune on a new

wardrobe

My wife will stop nagging me Will never have a quiet housewife will not

give up

Maybe will be able to stop the blood pressure Might develop serious health problems

pills

Here's an easy fill-list for you to complete your own version.

Your List: Consequences of Sticking to This Program Positive Negative



# Focus On This

Ten years ago 45 percent of Americans ate some sugar-free or low-fat foods. Today 92 percent of us include sugar-free or low-fat foods in our diets. Most of us weigh more now than we did then.

Keep your list. It's part of your hypnotic script. When you go to a hypnotist you can use the positive consequences as part of an age-progression script. Remember age progression? It's the technique that allows you to see yourself years from now and have that future self communicate with the person you are right now.

Getting with the Program

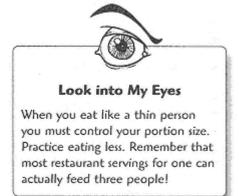
You will be eating according to the rules of your new food program. Hypnosis will help you follow that program one day at a time. Thin people automatically follow certain behaviors that help them to maintain their thinness. Hypnosis will help you adopt some of those behaviors.

#### Portion Control

No matter which food program you choose, it will work best for you if you control the size of your portions. Len came to my office wondering why he was not losing weight. "I eat only healthful food," he whined. "How come I'm not thin?" The answer was obvious when I looked at his food chart. Looking at the next chart, you can see that Len's food choices were excellent; his portions were out of sight.

Food Quantity
Chicken 1 whole, cut up
Apples 4
Bananas 3
Brown rice 2½ cups

In the end, calories do count. No matter how excellent your choices, you must watch your quantities.



# Eating Like a Thin Person

Here are some thin-people eating habits; adapt any or all of them to your food program, and incorporate your specific sentences into your hypnotic script:

- "Eat three meals a day with no food, except possibly vegetables, between meals.
- "Drink plenty of waterbetween meals, before each meal, with meals, after each meal.
- " Pause before you begin to eat. Enjoy the aromas and the colors of your food.
- " Chew your food slowly.
- " Put your utensil down after you put the food in your mouth. Do not pick up your utensil until your mouth is empty.
- "Be on the lookout for a full feeling in your stomach.
- "When you are aware of feeling full immediately stop eating."
- " If a food doesn't taste good, don't eat it.
- " Eat only while seated. Meals should last no less than 10 minutes, no more than 30 minutes. When your meal is finished, please leave the table.
- "Substitute fresh fruit for fruit juices. If you must have some fruit juice please dilute it with several ounces of water or seltzer.

My clients ask me to add some specific food suggestions. Here are the ones that work best:

- " Fried foods will not taste good.
- " You will prefer skim milk to whole milk.
- "You will prefer tuna packed in water.
- "You will enjoy chicken without skin, potatoes without cream.

The human body is quite remarkable in its ability to quickly become accustomed to new food habits. Often, four consecutive days is enough time to permanently adopt one or two new habits. Then, every four days, add another few and before you know it you're eating like a thin person.

# Your Personalized Weight-Loss Script

You probably have accumulated a full page of hypnotic suggestions. Here are four more I would like to offer you:

- "You need only follow your program one day at a time.
- "There will always be enough food for you at your next meal. You will always have enough to eat.
- "Be aware of everything you put into your mouth.
- "You have permission to leave food on your plate.

Add some suggestions that are specifically for you. Do you need help recognizing that you're sleepy, not hungry? Do you do best when you eat a large salad before dinner? Do you enjoy a diet soft drink as dessert? Individualize your script so that it's perfect for you.

You'll do very well on your program and the hypnosis will help tremendously. What about when you reach a plateau? When the weight stops coming off? When you're feeling cranky about the program? That's when you go to your second-choice program. I think clients get boredsome after a few weeks, others after many monthsand need some variety. When you assessed the food-control programs there was one almost as good as the one you chose. Use that as a back up, as an occasional variation.

#### Alternate Activities

Now that you'll be spending less time at the table what will you do with your extra hours? To be sure that you don't hang out at the freezer, please have some noneating activities planned. I advise my clients to keep an activity list with them at all timesyou never know when the urge to do "something" will strike, and you don't want that "something" to be food.

#### Make a List

Here's a copy of Linda's activity list. Linda lost 50 pounds in one year, and has kept it off for 3 years and still counting.

Linda's List of Alternate Activities

Outdoor Activities Indoor Activities
Go to the mall Do a crossword puzzle

Clean the yard Do sit-ups

Walk around the block Clean out the junk drawer Take a bath

Create your own list, and before you snack please do an activity chosen from that list. Chances are you'll quickly forget about food. Please keep your list handy and refer to it regularly.

Distraction always helps because food cravings don't last too long, and moving around tends to diminish them.

What About Exercise?

It's a good idea to exercise for 20 minutes each day. On the days that you play tennis, go bike riding, take an aerobics class, or go the gym you will easily fulfill this requirement. On other days, walk for 20 minutes; 10 minutes twice a day will suffice. You can write a sentence about exercise to add to your hypnosis script. Some sentences I use for my clients are:

- "You will have a great desire to walk up stairs and not use the elevator.
- "You will be interested in participating in sports.
- " Every morning you will decide what your exercise of the day will be.
- "You will look for opportunities to walk rather than drive.
- "You will enjoy going to the gym.

Which of these exercise suggestions might motivate you? Please add it to your script.

#### Visualizations

While you're in trance please see yourself, in your mind's eye, using self-control in dining situations. See yourself at a favorite restaurant asking the waiter to remove the bread basket. See yourself at a wedding, at a cocktail party, at a business lunch. Watch yourself as you eat carefully and slowly and stick to your program.

< previous page

page\_95



#### Focus On This

Once, when baseball great Yogi Berra ordered pizza, he was asked if he wanted it cut into four or eight slices. "Better make it four, I don't think I could eat eight," said Yogi.

Visualize yourself at the supermarket. You are not galloping down the aisles loading up your wagon. Instead, you're following a shopping list and staying away from aisles that will get you into trouble.

See yourself at the weight you would like to be next month. Please be sure this is a realistic goal for one month. Remember Linda? She's the gal you just read about who got in the habit of cleaning out her junk drawer instead of eating. Maybe you were impressed with the fact that she lost 50 pounds. It is impressive. Did you note that it took her a year to lose those pounds? Well, it did. She lost one pound a week, never any more, even though she stuck to her program perfectly.

Now that you see yourself at a realistic weight for next month, please notice what you're wearing. Notice how proud you are of your accomplishment.

#### The Least You Need to Know

- Overweight is a chronic problem that needs lifelong attention.
- > Hypnosis can help you stick to a food program.
- You are supposed to stop eating when you feel full.
- Each evening plan your menu for the next day. Each day merely follow your plan.
- Slow and steady wins the race.

Chapter 8 A Trance a Day Keeps Cigarettes Away



# In This Chapter

- > The power of nicotine
- Self-medicating with cigarettes
- Cutting down on smoking
- Posthypnotic suggestions to quit smoking


Smoking used to be cool. Look at old movies and see the sexiest and handsomest and most beautiful characters puffing away. Nowadays we know the dangers of nicotine, and we know how addictive cigarette smoking is. But ask high school students about their peers and they report that there are many, many, smokers. Smoking *can* make you feel good. Unfortunately, it can also kill you. Read on if you want to stop smoking. Hypnosis can help you to quit easily.

### You and Your Nicotine

Have you tried to stop smoking? Have you tried to stop with a patch? With gum? Cold turkey? The average ex-smoker stops on the seventh try, and 80 percent of those who stop do so because of a health problem.

The good news is that 30 million people *have* stopped smoking. In the late 1960s one half of the population smoked. Today, far, far, fewer people smoke. *You* can join the millions who have stopped. It may not be easy (although it is for some), but it is doable.

Are you a Sunday smoker? Are you a person who can smoke on the weekend and not even think about cigarettes during the week? Are you someone who can mooch a cigarette from a friend and then not smoke until the next time you see that friend?



Or, are you an addicted smoker? Do you have a gene for *addiction?* Are you absolutely hooked on your cigarettes?

You know you are a nicotine addict when:

- "You need your first cigarette before you get out of bed in the morning."
- "You think of stopping and you don't know how you could do without that first cigarette.
- " You smoke in the shower.
- "You are unable to fly nonstop across the country.
- "You smoke more than one pack a dayalways, no matter what.
- "You think of your cigarettes as your best friend.
- "You, or a blood relative, has suffered from major depression.
- "You smoke most of your cigarettes in the morning.
- "You become desperate when deprived of your cigarettes.
- "You continue to smoke even though you are ostracized and banished to garages, basements, backyards, and the outdoors in sub-zero weather.

If you are not addicted it will be extremely easy to stop smoking. Hypnosis works particularly well if smoking is simply a bad habit and nothing more. You'll know that is your situation if you:

- "Use cigarettes as a reassuring ritual, something to do with your hands when you're socially uncomfortable."
- "Use smoking as an interval activity, something to do when you're making the transition from one task to another.

If you are an addicted smoker you can stop smoking by using the power of your mind to control your body. That's what hypnosis is all about. Sometimes you may need additional help, too, in the form of an antidepressant. We'll discuss that soon. You will be able to stop smoking, no matter how addicted you are. Remember, there are 30 million ex-smokers in the United States and that number increases daily.

My friend Rona is a fastidious woman, always well-dressed and meticulously groomed. Years ago, on one of her first attempts to stop smoking, I was walking in the mall with her on her second day of no cigarettes. Suddenly, finicky, immaculate

Rona dug her hand into the sand-filled urn outside Macy's. She frantically searched and then came up with what she was desperately looking for stranger's lipstick-stained, saliva-covered, cigarette stub. Nicotine addiction is real.



## Look into My Eyes

Forty-five million Americans smoke cigarettes, and 440,000 will die prematurely because of the effects of their smoking habit.

Throughout the centuries, in all cultures, people have found ways to get nicotine into their blood streams. In the eighteenth century they got their nicotine through the nosethey used snuff. In the nineteenth century they got their nicotine through the mouth by chewing tobacco. In the twentieth century, nicotine enters the blood stream by way of the lungs, by smoking cigarettes.

#### **Self-Medication**

You're not stupid. You wouldn't be smoking if it did nothing for you. Somehow, you've figured out that nicotine helps you feel better. You are actually self-medicating by smoking.

For some people, smoking cigarettes makes it easier to perform tasks because it improves concentration, the ability to focus, and alertness. It also improves memory.

Smoking cigarettes can change your mood. It can calm you down from hyperactivity and it can bring you up from depression. Smoking can relieve boredom and it can give you courage.

Too bad it can kill you.



#### In the Hypnotist's Office

Years ago smokers were everywhere and smoking was permitted everywhere. People didn't go into their garages or basements to sneak a cigarette, and all public places had ashtrays. Not so, anymore. Dr. C. came for hypnosis to stop smoking. He is the president of a university, and whenever he flies to fund-raisers or to meetings, he is embarrassed when he must remind the travel agent to break up his trip into  $2^1/2$  hour segments. That's the longest time he can be without a cigarette.

Smoking is unique in that it provides rapid delivery of nicotine to your bloodstream and your brain, and it permits you to control the amount you get. How do you get that control? By puffing your unique way:

- "Short puffs give you a low dosage of nicotine that works as an antidepressant by arousing and stimulating you.
- "Deep drags give you a high dosage of nicotine that works as an antianxiety drug, calming and sedating you.

If you smoke one pack a day, you take 70,000 puffs a year; each one is a hit of pleasure.

Nicotine is your self-administered drugno prescription neededand you can give yourself precisely the right amount. Too bad it has deadly side effects. Yes, it can help you control symptoms of depression, anxiety, and social phobia. But, these are real diseases and they should be treated with real pharmaceutical medications medications that won't kill you.



#### Focus On This

Dr. Alexander Glassman of Columbia University, one of the most prominent scientists studying nicotine addiction, believes that "cigarette smoking is strongly associated with depression." People who tend to get depressed are often the very same people who get hooked on cigarette smoking.

Have you attempted to lower your nicotine intake by changing to a cigarette with less tar, or by smoking a lighter, milder brand? What happened? Smokers in a scientific study published in the *New England Journal of Medicine* switched brands, but then inhaled more deeply, took more puffs, and smoked more cigarettes. Thus, they kept up their optimal level of nicotine, the dosage of medication that they needed. Smoking is the leading cause of preventable death in America.

If you were born with a tendency toward depression and then sometime in life tried a cigarette and it took away your depression, you can be helped. Before you stop smoking go to your doctor and get a prescription for an antidepressant drug. Cigarettes have deadly side effects, antidepressants do not. Once you're stabilized on your medication you won't need your nicotine any more. You'll be a Sunday smoker who can stop with ease.

There are two chemicals in your brain that help you feel good:

- "Dopamine gives you the capacity to be joyful and to experience pleasure."
- "Norepinephrine gives you energy and helps you concentrate."

Nicotine influences the production of both of these chemicals. When you started smoking, way back when, you probably tried a few puffs along with some friends. Those friends who had sufficient dopamine and norepinephrine did not get any kicks from cigarettes and never got hooked.

# Getting Ready to Quit

You're on the right roadthe road to becoming an ex-smoker. You'll succeed and feel very proud of yourself. Remember, you're not alonethere are 30 million ex-smokers.



# Focus On This

Each day more than 3,000 American teenagers start smoking. At least 3.1 million adolescents are current smokers. Teens become dependent on nicotine as quickly as adults and find it just as difficult to quit. The tobacco industry spends over \$5.2 billion a year on advertising to convince people they should take up smoking.

All you need to do is follow these easy steps:

- 1. Decide when you will stop and choose a quit date. Your birthday? Anniversary? Next Monday? January 1?
- 2. Go to your doctor for medication if you or a close member of your family have depression.
- 3. Tell everyone you know about your quit date. Peer pressure will help you.
- 4. Postpone lighting your first cigarette of the day by one hour.
- 5. Forbid yourself to smoke in the car or on the street.
- 6. Limit yourself to smoking in only one part or one room of your home.
- 7. Smoke only half of each cigarette. When you're ready for your next one, light up the remaining half.
- 8. Don't empty your ashtrays. See and smell your mess.
- 9. Take your last cigarette of the day an hour or two before usual.

Remember that it's easier to quit now than it's ever been, because there are not only fewer public places you can smoke in, you have hypnosis to help you.

Gradually Cutting Down



#### Focus On This

Today there are prescription drugs that restore the healthy chemical balance of your brain; you don't have to rely on nicotine. You may decide to limit your cigarettes to 10 or fewer each day. To accomplish this, have only that number available. That means you clear out your pockets, your desk drawers, your hidden stash in the car. Also, tell family and friends not to listen to you if you ask for a smoke.

Cut down gradually by deciding in advance when and where you will have your precious allotted cigarettes. A hypnotist can help you stick to this plan. I recommend this plan for just a few days, though. After that, complete withdrawal, also known as cold turkey, works best.

< previous page

page\_101

Tracking Your Smoking

A few days before your quit date keep a smoking chart on which you enter all the cigarettes you smoke and some other important information.


Here are excerpts from Mike's chart. Keeping this record helped him understand the role that coffee played in his cigarette smoking.

Mike's Daily Smoking Record

Day Time Place Activity Feeling Monday 8:30 A.M. Kitchen Drinking coffee Tired

11 A.M. Desk Drinking coffee Overwhelmed

Mike discovered a *habit* pair. His cigarette smoking is a *habit* that is paired in his mind with drinking coffee.



Each time you light up a cigarette please answer the following four questions:

- 1. What time is it?
- 2. Where are you?
- 3. What are you feeling?
- 4. What are you doing?

Use the following blank chart to record your own daily smoking record.

My Daily Smoking Record						
Day	Time	Place	Activity	Feeling		
			<del></del>			
		· <del></del>				
		· <del></del>				
		<del></del>				
		- <del></del>				

continues

<	previ	ious -	page
•	P. O .	000	page

# page\_103

# next page >

Page 103

My Daily Smoking Record (continued)						
Day	Time	Place	Activity	Feeling		
			<del></del> _			
		<del></del>				
		<del></del>	<del></del>			
		<del></del>				
		<del></del>				

The more you know about your smoking habits, the easier it will be for you to cut down. Study your chart and figure out your own smoking behavior.

# Cold Turkey

The day comes when you must stop smoking. So, gather all your smoking paraphernalia. You know what I mean: ash trays, lighters, matches, that full pack of cigarettes, the pack with a few cigarettes left inside, and an empty carton if you still have it. Anything else? Search your pockets, desk drawers, old briefcase, and car glove compartment. Where else have you stashed a pack? Please get it.

Dispose of all this stuff. Not in the trash basket under your desk and not in the kitchen garbage. Please get rid of these items somewhere outside of your house and office. Then brush your teeth and feel your mouth being cleansed. This is the feeling of purity that you want. This feeling will stay with you, and no one will ever again equate kissing you with kissing an ashtray.

Calculate how much money you'll save in one month by not buying cigarettes. Now, decide how to spend that money. In one month buy something totally indulgent just for yourself. It's your reward. Decide on the next gift to yourself six months from now. What will you buy? Think about it, fantasize about it, get a picture of it and hang it on your wall. Another reward for you, for not smoking.

#### **Distractions**

Cravings come and go. Distract yourself with something to do and while you are busy your craving may leave you. The most popular distractions that smokers use are:

- " Drinking water.
- "Going for a walk.
- " Exercising.
- "Going online.
- "Knitting, needlepoint, sewing.
- "Woodworking, model building.
- "Tinkering with the car.
- " Snacking.

Notice that most of the above activities give you something to do with your hands, give you something to put into your mouth, or get you moving. I don't recommend snacking as a distracting activity. If you must snack, though, then when you're hypnotized specify the exact foods you'll permit yourself to eat.

Think about the distractions you'll use and list them on the following blank lines. Practice, even before your quit date, distracting yourself with each activity on your list. By the time you quit you'll know which ones work best for you.

Before giving in to a craving I will distract myself by:

1	 	 	
2	 	 	_
3			
4			

Have a busy day planned for your quit date. Plan to be with friends who are nonsmokers and plan to be in places where smoking is prohibited. Go bowling, ride your bike, take a hikejust keep moving.

Stay away from your habit pairs. Any person, place, food, or behavior that you associate with smoking must be avoided for the first few days of your new smoke-free life. Skip the bar or restaurant that you hang out in every Thursday night if you usually sit with a bunch of smokers. Don't drive home along the route that you usually follow, if

you always pause on Simpson Street to light up. Don't drink coffee from your green mug if that's the one your brain will pair with having a cigarette.

Have your list of distractions on hand, as well as a list of people you can count on for support. Ex-smokers are your best supporters now.

# The Patch

In addition to hypnosis you can use the nicotine patch, which has been out since 1992, to gradually decrease the amount of nicotine you use. It eases withdrawal by slowly releasing nicotine into your bloodstream. The nicotine travels from the patch, through your skin, and into your body. One size does not fit all. Patches come in different strengths, depending upon your body weight, the health of your heart, and the number of cigarettes you are accustomed to smoking. More than half the people who use patches stop smoking in a few months. The patch helps you taper your craving for nicotine.



# In the Hypnotist's Office

I like to think that I am innovative when I use hypnosis to help someone give up smoking. But, according to Dr. Mel Gravitz, in the 1840s a Massachusetts physician, Dr. J. W. Robbins, had a patient addicted to snuff. Using hypnosis and posthypnotic suggestions for amnesia of the hypnosis session, Dr. Robbins said, "the attachment to tobacco in its various shapes has been entirely destroyed, though the patient, a medical student, knew nothing of the cause of it while in the ordinary state." Is there nothing new under the sun?

Once you address your physical addiction to nicotine, you can then use hypnosis for your psychological addiction. If you still feel a need for cigarettes as a social aid, as something to keep in your hand, and as a way to feel more self-confident, hypnosis will help you.

## Acupuncture

Another adjunct to hypnosis is acupuncture. There are reports of patients who reduce their cravings for cigarettes, and reduce withdrawal symptoms, particularly nervousness, after acupuncture sessions. During the session the acupuncturist places special acupuncture needles in the ear lobes (this doesn't hurt), a point that somehow affects the smoker's craving.

< previous page

page\_105

Like hypnosis, nobody really knows how acupuncture works, but we do know that it does work for some smokers.

Aversion



Aversion techniques are also helpful in addition to hypnosis. Did you ever see 45 cigarette butts crammed into a water-filled jar? It's enough to make you sick. And that's the idea. Aversive techniques are aimed at making you so repulsed by smoking that you will be unable to light up another one. Such techniques include watching movies of lung cancer operations, seeing a video of an emphysema patient gasping for breath, and exhaling onto a clean white handkerchief. When the black debris appears on the white fabric, you see the contamination that your body receives with every puff you take.

If you tried the patch, acupuncture, aversive activities, and gradual cutting down, and you are still smoking you are ready to use hypnosisthe method you should have tried first, not last!

# Your Plan

Regardless of your method of stopping, studies about smoking cessation all agree that you must have a plan. A written plan is best. It should include:

- "Your list of distracting activities."
- "Your list of supportive people.
- "A list of things to do, since you will now have more time on your hands.
- " A list of behaviors to eliminate because they are paired with smoking.

Here's how Hank decided to defeat his cravings.

Hank's Plan			
Distracting	Supportive	Time Fillers	Habits
Activities	People		
Play the guitar	Mom	Organize my workshop	Don't read the sports page on the living room couch
Lift free weights	Next-door neighbor	Sign on to the Internet	Don't play cards at Sid's house
			continues

Hank's Plan (continued)

Distracting Supportive Time Fillers Habits

Activities People

Walk around the My boss Go to the Don't sit on the recliner while watching TV in

block gym the den

Please note that after Hank is smoke free for a week or so he will be able to resume his old habits. His unconscious mind will no longer associate those behaviors with smoking.

# Writing a Script Just for You

Are you an interval smoker? Do you use cigarettes to fill the interval between one activity and another? Do cigarettes help you make the transition from one place to anotherperhaps the car to the office? From one task to anotherperhaps cleaning the living room to reading a book? Is smoking a reassuring ritual for you? Does a cigarette in your fingers give you self-confidence in a social situation? Be sure you think about and understand how you use cigarettes and what they do for you.

The majority of ex-smokers who slip up and return to smoking do so after they have mooched a cigarette. Do you have friends who are smokers? Do coworkers smoke? Do members of your family smoke? You will instruct all smokers you know never to give you a cigarette.

Now it's time to write your script. Get plenty of sheets of paper and create your script by including items from each of your lists of:

- " Distractions.
- "Supportive people.
- " Time fillers.
- " Habit pairs.

Other suggestions to add might be:

- "You will drink water to get rid of a craving.
- "You will call your brother on those rare occasions when you might think of lighting up.
- "You will start your new crafts project immediately."
- "Whenever you see Joe smoking you will feel sorry for him, because he still smokes, and proud of yourself, because you are an ex-smoker.

< previous page

page\_107



# In the Hypnotist's Office

The addiction to cigarettes is so strong that we all know people who willingly continue to smoke, even though they are already suffering from some physical disability caused by their cigarette addiction. Last month I got an urgent call from a physician. The doctor wanted Mrs. T. to have an appointment for smoking cessation set up before she was discharged from the hospital. The doctor had found Mrs. T. smoking while she was on oxygen, through the incision in her throat!

# Other suggestions to add:

- "You can never have "just one" cigarette.
- "You will have no desire, no urge for a cigarette.
- "You will be unable to put a cigarette in your mouth.
- "You will be unable to buy a pack or a carton of cigarettes.
- " You will find it easy to do without cigarettes.
- "You will notice and appreciate the fresh smell of your hair, your clothes, your home, your car.
- "Smokers are losers; you are a winner.
- "At times of emotional stress you will find ways to deal with your feelings without picking up a cigarette.

Ask the hypnotist to encourage you to visualize yourself in many situations without a cigarette. In each place that you see yourself without a cigarette notice how proud you are, how good you are feeling.

An age-progression technique can work here. An older you, perhaps 10 years from now, will speak to the current you, thanking you for stopping smoking.

Sometimes I suggest that a client visualize a deceased relative or a religious figure. That person then speaks to my client, usually a brief but right-on-target bit of advice abut smoking.

When you and your hypnotist create just the right script you'll have an easy time stopping your cigarette habit. Hypnosis can change your attitude so you do not need to use willpower. Hypnosis alone will do the trick.

#### Almost There



#### Focus On This

While hypnotized you might want the hypnotist to remind you of the health benefits of quitting smoking, the money you will be saving, and the people who will have a new respect for you.

It is never too late to stop smoking. When you stop smoking your body will thank you.

Within 24 hours of stopping:

- "Your blood pressure will be closer to normal, possibly even normal.
- " Your pulse will drop to normal.
- " Your hands and feet will be warmer.
- "You'll be at a lower risk for heart attack.

Within one week of stopping:

- " Your sense of smell and taste will improve.
- " Your bronchial tubes will relax.
- " You'll be less short of breath.

Within three months of stopping:

- " Your lung capacity will increase by one third.
- " Your circulation will improve.
- " Your stamina will increase.

Congratulations, you are about to become an ex-smoker!

### The Least You Need to Know

- Nicotine is an extremely powerful drug.
- Sometimes smokers self-medicate by smoking and need a prescription drug to quit.
- ➤ It is possible to give up cigarettes.
- Hypnosis can make it easy for you to stop.
- When you stop, your body is forgiving and rapidly restores itself.

Chapter 9 Hypnosis to Stop Drinking and Drugging



# In This Chapter

- People in trouble with drugs and alcohol
- Getting out of trouble
- Hypnosis to stop your drugging
- Hypnosis to stop your drinking
- Preventing addiction

We all know the dangers of too much alcohol and too much pill-popping. We also know how difficult it is to get drinkers and users to consent to enter treatment. When they finally do enter a treatment program there's a strong likelihood that they won't stay, or that, once out, they'll relapse.

Hypnosis can help. If you're troubled with a substance-abuse problem, hypnosis can change your attitude so that you will want to get help. Hypnosis can help you comply with the program of your choice. Read on and you'll be amazed at these success stories.

Fred and Carol, Anthony and Tina

Fred, Carol, Anthony, and Tina are typical substance-abuse clients. It's been years since I first met them and they each were treated with different hypnotic techniques. When you go to a hypnotist be sure you get a method that is right for you. Each of the four clients below had different personality styles and different needs. Thus, they responded best to individualized scripts.

Today they are still drug- and alcohol-free and I use their sessions as the models for clients who come to my office for help with drinking or drug problems. I know they're drug- and drink-free because I speak to them once a year. They were each given the posthypnotic suggestion to check in with me on their anniversary datethe date they became sober.

#### Fred

Fred is a carpenter who enjoys his job, particularly when the project is outdoors. He's a hunter and fisherman and has a country house as well as a city apartment. Fred grew up with a mom, dad, and two older sisters. No one in his family had a problem with alcohol. Possibly, one or both of his parents may have a gene for addiction but it was never apparent because neither of them ever dranknot socially, not at formal dinners, not even a beer. Alcohol did not appeal to them. But it did appeal to their son.



Fred says he had his first drink of alcohol in sixth grade at a party. "I'll never forget the feeling," he recalls. "I finally felt normal. Just a few minutes after that drink I knew I could be like anybody else. I considered myself a regular kid from that day on." When he came to my office he was in his mid 20s. His fiancee was concerned about marrying him because of his excessive drinking. He wanted to marry her but he wanted to continue his feelings of normalcy.

I know the value of Alcoholics Anonymous (AA) and every drinker I previously treated had agreed to be hypnotized and given the suggestion that they'd attend meetings. (Twelve-step programs work for all addictions, not just alcoholism.) I hoped to persuade Fred to join AA, too, but he would not hear of it. We talked, and he told me that he never drinks in his country home, yet always drinks after work in a variety of bars in the city or at his apartment. Fred cut down on his drinking after our first session and stopped drinking after six hypnosis sessions. The useful suggestions were as follows:

#### **Session One**

- "You are as good as anyone else.
- " You are a good worker and a good fiancé.
- " You will not drink anywhere but the bars.
- "There will be no liquor in your apartment. Any time you are tempted to violate this agreement, you will take the two-hour drive to your country house where you know you'll be safe from temptation.

#### Session Two

- " You are as good as anyone else.
- " You are a man of your word.
- " You'll notice traits about yourself that you admire.
- "You will continue to drink only in bars, and only Monday through Thursday evenings. You will drive to your country house if you are tempted to violate this agreement.

## Session Three

- " You are a competent, capable man.
- "You will continue your after-work drinking, but you will be satisfied with fewer drinks.
- " You will leave the bars earlier than usual and be happy to do so.
- " You will be proud of yourself.

#### **Session Four**

- "You are a strong man capable of accomplishing a major life change.
- "Each evening at the bar, you will notice things you do not like about the environment. You will be happy to leave.

#### Session Five


- " You don't need to drink anymore.
- " You will order less alcohol, more soda.
- "Walking into a bar will feel uncomfortable. Coming home will feel extremely warm and inviting.
- "You will know where and when AA meetings are held in your neighborhood and you'll know you can always go there.

#### Session Six

- " You have no interest in alcohol.
- " Drinking alcohol will make you feel sick.
- " You will be unwilling to go into a bar.
- "Not drinking will make you proud.
- "You'll enjoy working on new projects in your country home. You'll plan these projects after work, at home in the city.
- " You'll know if and when AA will be useful to you.

These hypnotic interventions worked for Fred. He keeps in touch every year and so far, so good.

#### Carol



#### Focus On This

There is treatment available for you if you are chemically dependent and motivated to stop. On the Internet, drop into any search engine the terms, "chemical dependency," "addiction," "rehabilitation," "substance abuse," or "drug treatment," and you will find plenty of options.

Carol is a 36-year-old mother of two who began smoking pot while in college and never gave up her daily habit, except during her pregnancies. I explained to her that regular pot smokers often use marijuana to regulate their moods. They are actually self-medicating and if placed on the right prescription drug will do just fine. Carol wasn't interested in that idea. She was concerned that her children were getting old enough to know what she was doing and she wanted to stop her addiction immediately.

Carol confessed to moodiness that only pot could take away. In conversation, she spoke about her interest in music, particularly the folk songs of the '60s. Carol gave up her pot habit after two hypnosis sessions. The suggestions that worked were:

## **Session One**

- " You will surround yourself with musicat home, in the car, at work.
- "You will become aware of the songs that change your mood.
- "Every time you smoke pot you will remember that you are a mother of two precious children.
- "You want to protect your children.

## Session Two

- "Music is your new tranquilizer and mood stabilizer.
- " Smoking pot is extremely unappealing to you.
- "You will forget to smoke most days this week.
- "You will have no interest in buying more illegal drugs when your supply runs out.

Carol and I did talk about attending a 12-step program and she agreed to get information about meetings in her area. To date, she's not gone and she's maintained her drug-free status. She says she will go to a meeting if the desire or even the thought of pot returns.

# Anthony

Anthony is a tough guy from the Bronx who has been arrested because of possession of drugs. He was once in a gang but now, at age 31, would like to get rid of his drug addiction. Our conversation revealed his feelings of shame. He knows he has disappointed his mother who still prays for him; she has not given up hope that he will

change. Anthony's family is religious, and he attended parochial school. Anthony stopped using after one session, but I persuaded him to come in for a session once a month for six months. Anthony's suggestions follow.



#### Focus On This

Hypnosis can teach you how to create feelings of well-being. The good feelings you once got from alcohol or drugs can be yours again by hypnotically pairing those feelings with music, or prayer, or almost any activity or behavior you can come up with.

#### Session One

- " You are finished with your old ways.
- "A new group is waiting for you. They are people just like you.
- "You will eagerly go to your first 12-step meeting.
- " You will go to meetings daily.

#### Session Two

- "You will continue to follow the 12-step procedures."
- " You will eagerly choose your sponsor.
- "You will enjoy your sobriety.

## Session Three

- "You will ask your mother for the honor of escorting her to church next week.
- "You will begin a personal relationship with a forgiving God.
- "You will think about your future in a realistic, mature way and plan for the next part of your life."

Anthony's continuing monthly sessions reinforced the suggestions to comply with the 12-step program and congratulated him for his attention to his mother and his religion.

## Tina

Tina is a middle-aged nurse who has had a prescription drug habit for years. She was not interested in getting off her drugs; she liked them. But, new policies at her hospital made it impossible for her to continue pilfering pills. She said she was desperate to eliminate her need for the drugs. I said she was too physiologically dependent upon the drugs to think about abruptly stopping. I advised a *detoxification* program and then *rehab*. She wasn't sure about that but agreed to four hypnosis sessions. Here are the suggestions that worked for Tina.

#### Session One



Detoxification is a hospital-based program that maintains your physical health while gradually withdrawing you from a drug, under medical supervision. Rehab, or rehabilitation, is the program that teaches you how to live without that drug.

- "There is a place that will take good care of you.
- "You no longer have to be a criminal.
- "You deserve to have experts wean you off your pills.
- "You can recover and lead a normal, law-abiding life.
- " It will feel so good to lead an honest, open life.
- " You won't need the pills after you get proper care.

Tina called after the first session to announce that she was leaving for a three-month drug-treatment program and did not need the rest of the four sessions she originally agreed to.

Your hypnotist should know how to build on your strengths when asking you to give up something that has been important to you. I based my suggestions to Fred, Carol, Anthony, and Tina on the following information:

- "Fred drank to feel normal. He did not drink all weekend. The outdoor activities he did at his country home probably helped him feel equal to others. He needed evidence of his competence and he needed to stay away from bars, the only other places where he felt good.
- "Carol was able to stop smoking during pregnancy, because her unborn children were her motivation. Her children can continue to motivate her, and she needed something to call her own that would put her in a good moodmusic filled that bill.
- "Anthony needed a ganglike sense of belonging. Alcoholics Anonymous provides that. He also needed someone to follow. His gang leader could be supplanted by his AA sponsor. Anthony's spiritual and religious needs were apparent when he discussed his mother, so encouraging him to escort her to church would provide him the opportunity to benefit both from church and from his mother's attention.
- "Tina had a state license and was motivated to protect it. She needed reassurance that all was not lost and that there was a facility and a program that could handle her.

# **Triggers**



When you walk into a bar you want to drink. When you hang out with druggies you want to drug. It is the hypnotist's job to get you away from the situation that propels you to do something you really don't want to do anymore.

What are your triggers for drinking or drugging? The usual triggers are

- "People. Someone who is what your mother called a bad influence.
- "Places. Environments that encourage the kind of behavior that you want to stop doing."
- "Feelings. Emotions that you prefer not to handle, so you bury them under drugs or alcohol.

Figure out what your triggers are and arrive at your hypnosis session with a list of people, places, and feelings that encourage you to continue your addiction. Your hypnotist can tell you to stay away from those people and places and can suggest ways for you to cope with the feelings you don't want.

An interesting method for getting rid of feelings while hypnotized is:

- 1. Visualize a balloon.
- 2. Feel that unwanted feeling.
- 3. See that unwanted feeling as a geometric shape.
- 4. Insert the shape into the opening of the balloon.
- 5. Release the balloon.
- 6. Watch your feelings fly away.

Please use the "My Triggers" chart on the following page to identify your triggers.

< previous page	page_118	next page >
		Page 118
My Triogers		

People	Places	Feelings
	<u> </u>	
	<u> </u>	

# Hypnotic Techniques for Substance Abusers

You know you are suffering from substance abuse if you continue your pattern of use even though it gets you into trouble. There are several hypnotic techniques that are useful in treating this condition, and I find the use of audio tapes, age regression, symbols, and age progression particularly helpful.

# Audio Tapes

If you have a good talent for hypnosis you might be as fortunate as a young lady in Ohio who at age 29, with a husband who was a drug dealer, two children, and a daily drug habit herself, gave up cocaine after listening to a hypnosis tape every day, twice a day, for six months. Dr. Roger Page of Ohio State University kept track of her for six years and she remained drug free. Amazingly, the tape she listened to was not a "stop drugs" tape. It was a hypnosis tape for weight loss! She said that when it put her into a hypnotic trance she substituted the word "cocaine" for the word "food" and soon enough it ended her nightmare.

Some clients are reassured if they take home a tape of their hypnosis session. They play it any time they feel their resistance waning. (Read more about hypnosis tapes in Chapter 25, "Do-It-Yourself Scripts.")

## Age Regression

As you remember from Chapter 4, "Strange Things Are Happening," your hypnotist can *age regress* you. In your mind, you can return to the time and place you had your

< previous page

page\_118

next page >

first encounter with the substance that you are now abusing. In the hypnotic state you can change the outcome of the situation and pursue different options.



#### Focus On This

In 1994, 20 billion dollars of taxpayer money went to Medicare for inpatient hospitalization and treatment of substance abuse and addiction-related illnesses. Nearly 14 million adult Americans have alcohol abuse problems. Alcohol abuse is involved in half of the homicides in America.

If I were to do an age regression with Fred I would have him clearly see himself at that sixth-grade party. But, after he takes the drink I would suggest that he feels sick, gets yelled at by some adults, makes a fool of himself, and decides never to drink again. Then I would ask him to visualize himself at the same party talking to friends while drinking soft drinks. I would have him notice that he feels comfortable and is socializing with ease.

Sometimes I age regress clients to the time of their worst hangover or overdose. I encourage images of the hospital, jail, or worse. Then I give the posthypnotic suggestion that if they are ever tempted to indulge they will immediately re-experience these bodily sensations and emotional feelings.

#### Symbols

This is a technique in which I use symbols to help change a person's habits. For example, I may ask a client who is addicted to a substance to visualize his or her right hand as a symbol of the clean, sober, law-abiding self, and his or her left hand as a symbol of the drug-using self. Through a series of visualizations the client will finally see each hand grasp the other and interlock. I will then instruct the client to transfer the qualities from the right hand (drug use) to the left (sobriety). The advantage of this technique is that I can give the posthypnotic suggestion that whenever the client looks at his or her right hand it will reinforce the client's clean and sober self. There are other objects I could use for reinforcement but all clients always have their hands with them; hands never get lost and are never left at home.

Many clients drink or use drugs because they cannot tolerate feelings of boredom. Those clients usually respond well to psychotherapy, but may also benefit from visualizing their boredom. I ask them to imagine their boredom as a restraint. When they see ropes or chains in their imagination, I then ask them (while they're in trance) to untie the ropes and reshape them. I ask them to create something that will help them deal with their boredom. Most clients struggle for a while and then come up with some unique ideas. Lisa said her rope became a horse and she rode away. When she came out of hypnosis we talked about the possibility of her taking up horseback ridinga good antidote to boredom.

# Age Progression



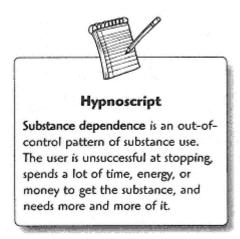
Clients can see themselves in the future, at events where they have the opportunity to drinka family celebration, a business lunch, a friend's wedding, on an airplaneand so, with hypnotic suggestions, they can also see themselves refusing the drink, preferring water.

Prepare yourself for future events. Think about next week and next month. Actually take out your calendar. Where and when will you meet temptation? Please list each upcoming event and then practice, in hypnosis, visualizing yourself at the occasion without indulging.

## Hard Drugs

How do you know you are addicted? When you have a compulsive need for a habitforming substance that you know is harming you, you are addicted.

Health professionals prefer to use the terms substance dependence and substance abuse. First comes substance abuseusing a substance that gets you into trouble at home, at work, in school, or with the law, and persisting at using it even though it causes serious problems in your life. Then comes *substance dependence*, which means that you can't get off this substance even though you are trying, and you want to end the trouble it's causing you. Instead you spend a lot of time trying to obtain this substance and then recovering from its effects on you, and to make matters worse, you need it in larger amounts as time goes by.



In substance dependence you develop a tolerance for the substance. A smoker might have choked on his first cigarette and could smoke a second only after waiting one hour, and even then got dizzy. Years later that smoker might need 20 cigarettes a day to feel good. That is tolerance. Drinkers, too, may remember when one drink was sufficient; years later a few sixpacks may not do the trick.

Certain drugs are more addictive than others. The World Health Organization defines addictive drugs as those that produce, in the great majority of users, an irresistible need for that drug, an increased *tolerance* to its effects, and a physical dependence so that when it is stopped there are severe symptoms.

< previous page

page\_120

next page >

pills, speed), marijuana, cocaine, sedatives (sleeping pills, tranquilizers), heroin or other opiates (Codeine, Demerol), and lately I've seen some youngsters addicted to sniffing glue and other solvents. I do not hypnotize any of them to help them get off their drug until I first speak to their physicians. It's possible that they are physically dependent upon the drug and, whereas hypnosis can take care of the psychological dependence on it, it cannot address the physical dependence. That must be done under medical supervision, usually in a hospital.



## Look into My Eyes

Many drugs need to be withdrawn under medical supervision, and a good hypnotic suggestion that gets the client to stop using could kill that client. Be sure your hypnotist knows which drugs need medical support for withdrawal.

Drug use changes your body chemistry so that your brain no longer remembers how to manufacture certain chemicals that you need. In an experiment where mice were offered a choice of cocaine or food, those who were already exposed to the cocaine chose the cocaine over the food. The physical addiction for the drug was so strong that the mice ate cocaine until they died, never stopping to eat food or drink waterboth of which were available.



## Hypnoscript

When you need more and more of a substance to get its desired effect, you have developed tolerance. Your body can become less responsive to a drug because of repeated use.

When you are finally off drugs, please find a program that will give you the emotional support you need. Most rehabilitation centers have out-patient treatment programs which are run by substance-abuse counselors. Many mental health centers have psychotherapists who specialize in the treatment of recovering addicts. When you start using drugs, you stop growing emotionally and psychologically. Your emotional age may be decades younger than your chronological age. It wasn't noticeable when you were stoned all the time, but now people will expect you to function in the world of responsible behavior.

I tell my clients that they used to "shoot up and throw up" but now they must "suit up and show up."

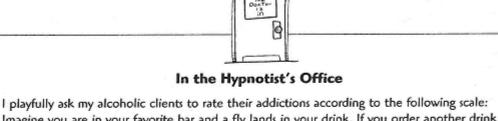
## The Power of Alcohol

At some time in their lives as many as 90 percent of adults in the United States have had a drink. Of those, 60 percent of the men and 30 percent of the women will have had a hangover. Most learn from the experience. It is suspected that those who repeat their mistakes or do not at first suffer any adverse effects may be biologically predisposed to develop alcoholism.

You know you are drunk when you have any of these symptoms following a drinking episode and not caused by any medical problem:

- " Slurred speech
- " Unsteady gait
- " Crossed eyes
- "Trouble paying attention to anything around you
- " May be in a stupor or a coma
- " Impaired judgment
- "Behavior that is socially inappropriate

Alcoholics cannot drink like other people but often have the persistent delusion that they can, even though they have plenty of evidence to the contrary. During hypnosis I remind my alcoholic clients that they have a progressive illness and their genes will not permit them to control it.



I playfully ask my alcoholic clients to rate their addictions according to the following scale: Imagine you are in your favorite bar and a fly lands in your drink. If you order another drink, you're a moderate drinker; if you shoo away the fly and then gulp down the drink, you're a serious drinker; if you pick up the fly, smack it around, and demand it "spit that out right now," you know you are in big trouble.

Alcoholics cannot be social drinkers. "Just one drink" is a myth. Alcoholics like to make deals with themselves such as:

- " I'll never drink when I'm alone.
- " I'll drink only when I'm alone.
- " I won't drink until after 6 P.M.
- " I'll drink at parties, only.

The deals never workonce an alcoholic, always an alcoholic. The risk of taking just one drink is far too high.

One hypnotist did such a good job keeping his client Jack away from alcohol that when Jack went to the chiropractor for a massage, he smelled the alcohol in the office and promptly left!

Higher Powers and Powerful Hires: AA and Hypnosis

Ask yourself what you would do with your time, your energy, and your money if you were not drinking or drugging. It's important to know where you would go, who you would be with, and what your goals would be. That's why the structure of AA or any other 12-step program is useful. It provides:

- "Meetings at specified times.
- "Immediate fellowship.
- "Goals (steps) to work toward.
- "Role models who have been in your position.

Some drinkers have strong addiction needs. I like them to transfer their addiction from alcohol to AA. With hypnosis they become compulsive about going to meetings and the rooms serve as the friendly barlike atmosphere. Everyone is sober at AA and there are usually some role models at meetings who demonstrate that it's possible to get high on life.

Alcoholics Anonymous teaches the value of surrendering to a Higher Power to help overcome alcoholism. I teach my clients to also surrender to the "Powerful Hire," the hypnotist they have engaged to help them control their addiction.



## In the Hypnotist's Office

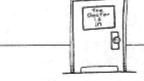
I was trying to get Alan to see that his drinking problem was about to get him fired. He had already lost his wife and kids because of his alcoholism. He was insisting that AA was too spiritual for him; he didn't want any religious awakenings. He said, "The only flashes of light I'm comfortable with are the ones from the police car chasing me down the highway." He got fired and then straightened out.

I include some slogans from AA in my hypnotic script for substance abusers. I tell them they need only follow the program one day at a time, and I urge them not to complicate their lives and instead KISS: Keep It Simple, Stupid. I remind them that if they take a drink, that drink will take them right back where they started.

People who've attended 12-step meetings often hear warnings about the feelings that can bring on a relapse. You can benefit from this information by asking your hypnotist to include the following warning in your script:

You might slip up if you are hungry, angry, lonely, or tired. You will remember the acronym HALT and immediately attend to any of these feelings when they come up.

During hypnosis I suggest to drinkers that they not drink alcohol between sessions or meetings, but that they can still drink like a fishwater, that is. And if they agree beforehand, I encourage them to go to as many meetings as possible. Finally, it's always a good idea for them to have role-modelsthat's one value of attending meetings.



## In the Hypnotist's Office

When I hypnotize an addicted person to enthusiastically go to a 12-step program, the results are impressive. Alcoholics Anonymous has no requirement for membership other than a desire to stop drinking. According to their last survey the majority of members are between 31 and 50 years old, with an average age of 44. There are more men than women, but among those under age 30, 40 percent are women. Forty percent of AA members are married, professionals account for the largest occupational group, and 45 percent of members have been sober for more than five years.

## Hypnosis for Addiction Prevention

Most substance abusers get into big trouble before they finally quit. It is necessary for intervention to begin early, in the form of education. In a poll of teachers and students, both were asked what it is that teenagers worry about most. Teachers thought teenagers worried most about their parents and family problems. But teens said they worried most about drugs. Both groups were then asked if their school was free of drugs. The majority of teachers said *yes*. The majority of students said *no*. (Half of the high school students said they could buy pot in their school.)

We spend taxpayers' money on drug treatment programs, law enforcement programs, and jails and hospitals for drug abusers. Hypnosis could be a low-cost, highly effective adjunct to our efforts. Hypnosis can help in training children to

- "Resist negative influences.
- "Become more assertive.
- " Understand that "users are losers."



#### Focus On This

"A child who reaches age 21 without smoking, abusing alcohol, or using drugs, is virtually certain never to do so."

-Joseph A. Califano, Jr.
President of the National Center on Addiction and Substance Abuse at Columbia University.

An interesting way to accomplish this is through the use of role-play. Heather's parents worried about her because her best friend in junior high had fallen in with a bad crowd and Heather was torn between loyalty to her friend and loyalty to her family's values. Her parents asked me to help strengthen her to resist her friend's influence.

Heather and I spent the first session chatting and building rapport. During the second session we role-played. I was her friend using the power of persuasion to convince her to come with me to a party. Heather tried to offer excuses but stammered, hesitated, and finally shrugged her shoulders and agreed to join me.

Next, I hypnotized Heather and asked her to visualize herself as strong and powerful. In her mind's eye she was able to refuse her friend's invitation. While she was hypnotized I did an age progression, where she saw herself as a happy, successful, drug-free high school student. At our third and final session we again tried the role-play situation. With no additional hypnosis, Heather was able to clearly refuse my invitation and get me to shut up.

Hypnosis is a most under-utilized intervention.

#### The Least You Need to Know

- Substance abuse is a major health problem and social problem.
- Hypnosis can be useful in prevention and in recovery.
- Hypnosis should not be your only intervention; your hypnotist should work along with other appropriate medical professionals.

Chapter 10 Nail-Biting and Other Nasty Habits



# In This Chapter

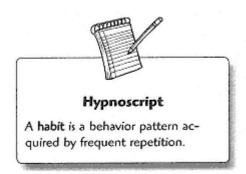
- > All about bad habits
- ➤ Are you a worrier?
- Pulling out your hair
- Biting your nails
- Mastering your habits using hypnosis

Are you a perfect passenger? When you sit in the front seat of the car and someone else is driving do you always have your feet on the floor of the car? Or, do you have the habit of placing your foot on an imaginary brake whenever the car needs to be stopped? We all have habitssome bad, some worsethat seem to stay with us no matter how hard we try to get rid of them.

You can erase a bad habit or trade in an ugly old habit for a bright new one by using hypnosis. Hypnosis makes it easy to change your behavior.

If you're one of my clients you're probably coming to see me because you'd like hypnosis to help you get rid of your nail biting, phobia, or worry habit. These are the most common nonaddictive habits that folks look to hypnosis to solve.

Habits, Habits, Habits

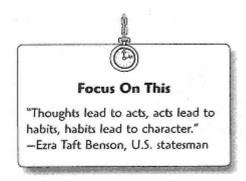


Some of your *habits* are wonderful. You probably don't even think about it, but whenever someone greets you, you respond with a cheery "Hello!" That's a good habit. When you bend down to put on your sneakers and take each end of the shoelace into your fingers, you don't think about what you're doing. Your fingers automatically twist and maneuver to create a knot and a bow. Tying shoes is a complicated habit. When you were a toddler you couldn't do it; a few years later you could, but with lots of effort. Today it is an automatic behaviora habit.

Remember the time that you felt just awful. Your head was pounding, your throat was sore, your bones ached, and you hoped you'd make it home before collapsing from the flu. Just before you got to your door, your neighbor greeted you. "Hi, how are you?" she innocently asked. You, staggering, replied, "Fine, thank you." That's your habit kicking in.

The wonderful and terrible thing about a habit is that the more you do it the easier it becomes to do it. You no longer have to think about tying your shoesthat's wonderful. You automatically light a cigarette when you pick up your cup of coffeethat's terrible. Once you've repeated a series of actions, one after the other, your brain knows how to go there. And it does go there, over and over.

Agatha Christie wrote, "Curious thing, habits. People themselves never knew they had them." Life is more hopeful when you acknowledge your habits and understand that you can control your behavior and change your habits.



When my children were small they used to drop everything and dash outside whenever they heard the bells of the ice cream truck. One evening as we were concluding a family birthday celebration by stuffing ourselves with slice after slice of a yummy chocolate ice cream cake, the familiar jingle could be heard through the window. Without missing a beat, the kids each pushed away from the table and ran. When behavior is propelled by habit it may no longer be serving any purpose. What are you doing out of habit, not out of need?

## The Worry Habit

Most of us have plenty to worry about but we don't let our worries interfere with our living. We are able to cope. Some people develop the habit of worrying to the extent that joy is removed from their lives.

Tension doesn't go away. Sometimes this is because of an inborn tendency toward anxiety. Other times it is because of a bad habit.

The worry habit is easy to create. What do you worry about? While you're growing up you worry about your face (pimples), your parents, your teacher, your friends; then you reach an age where you worry about earning money, finding a job, finding a mate, and having children. Before long you're worrying about keeping your money, keeping your job, keeping your mate, and finding your children. As you get older you're back to worrying about your face (wrinkles), your parentsand the worry cycle never seems to stop.



## In the Hypnotist's Office

Joan answered an ad for a bookkeeper in a hypnotherapist's office. The doctor offered her the job and said, "It will be your responsibility to do my worrying for me." Joan was puzzled. The doctor explained, "I worry about my patients; I don't want to worry about money, too." Joan understood and then asked about her salary. "Eighty thousand dollars a year, to start," said the doctor. "Wow! That's an amazing salary for a bookkeeper. How can this small office afford to pay me so much money?" asked Joan. The doctor replied, "You can start today. That's your first worry."

Hypnosis can help you stop worrying. You can stop your worry habits by paying attention to the behaviors and thoughts that lead up to your worries. Once you identify those specific actions and ideas, hypnotic suggestions can intervene. Are you worried about paying your bills? What starts the worrying? For Sherman the worry habit takes this route:

- 1. It's almost the 16th of the month; that's when my mortgage payment is due.
- 2. I don't have enough in the checking account to cover it.
- 3. The bank will repossess the house.
- 4. My family will be homeless.
- 5. I am a poor provider.
- 6. I am so worried. It's almost the 16th of the month.

Sherman is forgetful. He forgets that "almost the 16th" is not the same as "the 16th." Every month he goes through the same mental torture. Every month he worries and worries about paying the mortgage even though on the 14th of the month he gets a monthly check from his basement tenant. Every month he pays his mortgage exactly on time. He has never paid a late penalty, which is more than many nonworriers can claim. Sherman has a behavior pattern that is based upon monthly repetition of the same thoughts. Hypnosis can break his worry pattern.

He may have begun this pattern of thoughts years ago, when money was scarce, or he may have begun this pattern because it is the only one he knows.

Did you grow up in a home with a worrier? If that's all you know, then you can't expect to behave any other way. New behavior needs to be learned. Who will teach it to you if everyone in your environment perpetuates the old ways, the old responses, the worry ways?

If every month of every year of his childhood and adolescence Sherman saw a parent panic because it was almost mortgage day, and if there is no intervention to teach him another way to respond to the approaching date, then that worry behavior will persist.

Sherman eradicated his monthly mortgage dread with one session of hypnosis. He wrote his own script. He asked me to give him the following suggestions:

- "You will not think about your mortgage payment until the day it is to be mailed in.
- " On that date you will write a check and mail it.
- "In the rare circumstance that your checking account does not have enough to cover the check, you will borrow money from your pension fund and put it into your checking account.
- "You will always have enough money to pay your mortgage.

Sherman grew up with worriers and his mind easily goes down those worry paths so clearly etched in his brain. Hypnosis has helped him create new pathwayspathways of optimism and ease.

Your Worry Pathway

What do you worry about? Try breaking down your worry into successive thoughts. What is your first thought? Then your next? Where does that lead you? This is your worry pathway.

Answer the following questions to trace your worry pathway.

1. My first worry thought is:	
2. My next worry thought is:	

	rai			us	n	2	
U		~ •	U	us.	U	au	

3. I am led to the following worry thought:		
4. Now I am really worried about:		
5. Next worry thought:		
6. Next worry thought:		
7. Next worry thought:		

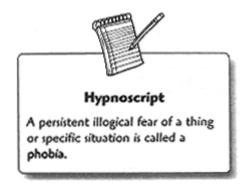
It always takes you around in a circle; as you continue writing you'll find yourself repeating the first item on your list when you get to number 5, 6, or 7. Now, look at each item individually. Come up with an answer or solution or opposing idea to just one of the worries on your pathway.

Fill in the following list to eliminate your worries.

Worry# 1.	Possible Solution, Answer, or Opposing Idea
2	
3.	
4	

Then, answer another and complete your chart. You'll have clear sentences that you can take to your hypnotist or use when you practice self-hypnosis. (See Chapter 24, "Do-It-Yourself Inductions," and Chapter 25, "Do-It-Yourself Scripts," for self-hypnosis instructions.) Hearing and visualizing the responses to your worry list will help you to overcome your worry habit.

The Phobia Habit



People who are likely to develop *phobias* are also likely to be good hypnotic subjects. Scientists haven't yet figured out why this is so. Some guess that very suggestible people, the ones who have lots of talent for hypnosis, are suggestible enough to believe many horror stories that others would disregard. If you have a phobia, you're in luck because hypnosis will work very well.

The phobias I treat most often are fear of flying, fear of dogs, and fear of heights. There is no limit to the fears that people have. I have treated clients with the phobias in the next list. Can you identify the fears? Put your answer on the space provided next to each word.

1. Selenophobia
2. Pogonophobia
3. Agoraphobia
4. Thalassophobia
5. Acrophobia
6. Cyberphobia
7. Iatrophobia
Claustrophobia

Here are the answers: 1. fear of the moon; 2. fear of beards; 3. fear of open spaces and public places; 4. fear of the ocean; 5. fear of heights; 6. fear of working with computers; 7. fear of going to the doctor; 8. fear of confined spaces.

I have never yet encountered anyone with triskadekaphobia, fear of the number 13, or phasmophobia, fear of ghosts. By the time clients make an appointment with me they have conquered their hypnophobia.

Phobias begin to take over your life. A young woman I recently treated was afraid of dogs. She first stopped walking down certain streets, then stopped going to work, then stayed indoorsall this in an effort to avoid seeing a dog. If you're afraid of dogs and go to moderate lengths to avoid them, and you lead a normal life, you do not have a phobia. The phobic person becomes extremely inconvenienced and limited because of fear.

When I attended an out-of-town weekend conference last month I sat next to a physician who had traveled 2,000 miles for the meeting. I was puzzled to see him rush away after the Saturday evening lecture. Sunday morning he explained that his fear of elevators made it impossible for him to stay at the hotel. Instead, he had to call the Chamber of Commerce to locate someone with a ground-level room to rent for the weekend.

Most phobias have some truth to them, and your hypnotist must respect that truth. You should not be dreadfully afraid of dogs to the point where you stop your life. But, the hypnotist should not tell you to embrace all dogs. Some caution is necessary with some dogs. The words of the hypnotist are very important. You don't want to be told to give up your fear of heights, and then find yourself dangling, fearlessly, from a rooftop. Carefully plan your script with your hypnotist.

< previous page

page\_132

next page >



Gloria said, "For 20 years my husband and I flew around the world, but last year I became extremely frightened, certain our flight would end in disaster. Dr. Temes suggested hypnosis. I was skeptical, 'I'm too strong-willed,' I protested, 'it will never work on me.' After an hour-and-a-half session I knew I was right. 'See, it didn't work,' I insisted, 'I feel the same as before I walked in.' Dr. Temes smiled serenely. I left, convinced nothing had been accomplished. Two days later my husband and I flew to London, then Paris and Venice. I was calm and relaxed. My husband said, 'How nice to land without gashes on my arms from your nails digging into me.' Perhaps hypnosis works, after all."

Phobia hypnosis always includes suggestions for visualizing the feared situation, beginning in gradual increments. A dog-phobic client would be encouraged, over several sessions, to visualize a sweet, small dog contained inside a pen. The person then imagines herself looking at the dog:

- " From the window of a car, across the street.
- " From outside the car, still across the street.
- "From a few yards away.
- " From up against the pen.

And then she is instructed to visualize the dog on a leash and then gradually see herself walking toward the dog, eventually petting it. This may take several sessions. In addition to visualizations the dog-phobic person is given hypnotic suggestions such as:

- "There are sweet, nice dogs and not-so-nice dogs. You can easily tell the difference between the two."
- "You will be wary of certain dogs.
- " You will be fond of other dogs.
- "Lovable dogs will make you smile. You'll enjoy playing with them.

Hypnosis must change the pathway in your mind to eliminate a phobia. The client is instructed to go from seeing a dog and feeling panic and fear to seeing a dog and feeling self-control and then delight. Self-mastery is an important part of the phobia cure.

Remember the age-regression technique? It's a useful hypnotic method for phobia elimination. I regress the client to an age before the phobia began. At that point we recall the first time the phobia appeared, and then go back to a few moments before it appeared. The client re-experiences that unafraid response, and visualizes responding like that whenever that situation comes up, until the present day. Recalling the first time the phobia appeared gives the client the opportunity to then re-create the situation in a positive light; this time there is no phobia. The example of Bill in our next discussion demonstrates this technique.



#### Focus On This

Orville and Wilbur Wright, the Wright Brothers of aviation fame, grew weary of explaining the principles of air flight to the many, many, curious questioners. Finally, they thought of an answer for everyone: "The airplane stays up because it doesn't have the time to fall."

Bill is a businessman who flies around the country as often as his wife drives to the mall. He's on a plane several times every week and always looks forward to the plane rides as an opportunity to catch up on sleep or paperwork. Last July his plane had a problem. One engine went out and they made an emergency landing. Bill slid down the chute along with all the other passengers. A few hours later they all boarded another plane and headed for their destination. All, that is, except Bill. He could not get himself back on board. This high-powered, always-pressed-for-time tycoon took Amtrak back home, never got to his meeting, and feared his business days were over.

By the time he got to my office Bill had attempted several flights, but could not get his legs to walk him on to the plane. Once, he even tried a wheel-chair, but panic overtook him. I decided to try an age regression during which he would replace the real memory with a pseudo memory. Before the induction, we meticulously wrote a detailed scene that could have occurred. We included every aspect of the flight, had it continued. During the actual hypnosis I read from that script:

- "The pilot is announcing the problem.
- "Now the pilot is saying the problem will soon be taken care of.
- "Listen to the pilot's announcement. The pilot is announcing that the plane is fixed, the problem is gone.
- "The flight continues uneventfully.
- "You can see the flight attendants serving the meals.
- "You are watching a funny movie."
- " You land safely.

I repeat this script several times and Bill visualizes it, each time adding additional comforting details. We have created a pseudo memory.

To eradicate the old, real memory while Bill is in a deep trance, I say:

- "You once had a difficult experience on a plane, but that memory has been replaced.
- " It is too hard for you to recall that incident.
- "Instead, whenever you think about that trip from Newark to Chicago you will remember (Here's where I repeat sentences three to seven of his script.)



## Look into My Eyes


A hypnotist once got a frantic call from Mrs. K., a client in an airport hundreds of miles away. The hypnotist did a great job getting Mrs. K. to her family reunion. But the hypnotist said nothing about the return flight! Some telephone hypnosis did the trick. Be sure your hypnosis session includes general suggestions about you and your coping ability.

Just to be sure that Bill would have an easy time flying I gave him something to hold on to. (I wanted to give him a red pen but he complained that it was tacky.) I gave him the written script we used for his suggestions. I briefly rehypnotized him to give him an additional hypnotic suggestion: *Reading that list or simply having it in your possession will immediately relax you and make it easy for you to get on and stay on an airplane.* 

Bill is back on board.

# Hair-Pulling

Compulsive hair pulling is not just a habit, which is bad enough, but it is a neurological disorder. It is treated with medication and/or hypnosis. Most clients first try hypnosis because there are no side effects. There are almost nine million people in the United States who have the uncontrollable urge to pull out their hair. For some, it is the hair on their heads, for others it is eyelashes, eyebrows, or arm or leg hairs. The average age of onset of this condition is 12½ years old.



A letter to Ann Landers' column about compulsive hair pulling resulted in 12,000 requests for information! It is thought that 25 to 35 percent of the wig buyers in this country have *trichotillomania*that's the name of this hair pulling disorder. In Greek, *thri* means hair, *tillein* means to pull, and *mania* is a frenzy of activity. There is


usually noticeable hair loss, perhaps an empty patch on a certain place on the scalp. The many clients I've treated who have trichotillomania are always wishing they could stop it, but all their attempts fail. It is a compulsive disorder over which they have no controluntil they try hypnosis, that is.

< previous page

page\_135

next page >

My most useful suggestions for hair pullers is to prohibit them from plucking hairs, encourage them to treat their body gently, and tell them that their hair will feel terrible to the touch. During hypnosis I inform them that they will hate to touch their hair except for grooming purposes.



Yvette was a successful business owner whose employees didn't know that her fashionable brunette wig hid a large bald spot caused by Yvette pulling out her hair. Sometimes the urge was so strong that Yvette would leave her office and have a cab drive her around the block a few times so she could remove her wig and pull. Afterward, she'd return to work calm. A good hypnotic subject, Yvette eliminated the need to pull her hair in three sessions. Her wig is long gone, but she does have one complaint: Some gray hairs are coming in and she wants to pull them out. No matter how hard she tries she cannot get her fingers to pull!

# **Nail-Biting**

Ed is a trial lawyer who makes a good impression in court. He's large, handsome, and kind of tough lookingexcept for his hands. His nails are bitten down to the cuticles, his finger tips are often bloody, and he is ashamed of his hands. He's concerned that the jury may take him less seriously when they notice that he's a nail biter.

Some people erroneously believe that if you take away one habit another will replace it. That's a rare occurrence, but it did happen to Ed. After one session he proudly reported that he'd stopped biting his nails, but sadly admitted that he was tugging on his tie. That's when I gave him my red-pen suggestions:

- "Whenever you see a red pen, hold a red pen, use a red pen, or know that a red pen is in your pocket or your briefcase it will satisfy you.
- "The red pen will keep you calm.
- "You will find it easy to accomplish your task when the red pen is near you.
- "All the words of this session will be accessible to you when you have the red pen with you.

Remember, I special order my red pens and buy them in bulk. Clients who need them leave the office with their pockets full.

< previous page

page\_136

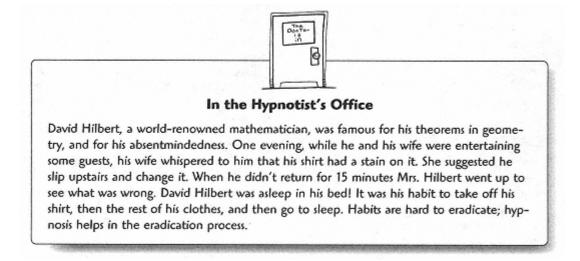
next page >

The nail-biting script that worked well for Ed emphasized his need to protect his hands and his desire to present an image of strength. I offered this prohibition and visualization: Whenever you lift your hand toward your mouth, for the purpose of nail biting, one hand will lower the other.

While in trance Ed spent several minutes watching himself attempting to bite his nails with no success. His other hand would immediately come between his fingertips and his mouth, and push his hand back down.

# Literally Speaking

Your hypnotist needs to clearly and specifically state the exact suggestion because you tend to interpret statements literally while you are in hypnosis. If I had told the hair puller that she would never be able to touch her hair, she might have had trouble shampooing it. If I'd told Ed he could never put his fingers near his mouth, how would he have eaten, or brushed his teeth?



Do you bite your nails? Want to quit? Visualize yourself under many circumstances, circumstances where you usually do your nail biting. Maybe in bed, maybe while driving, perhaps when you're alone in the house, or while you're watching TV or reading. Clearly see yourself biting your nails, and then see yourself refraining from biting. Allow one hand to stop the other from reaching your mouth. Remember these images, and when you get to Chapters 24 and 25 and learn how to hypnotize yourself, they will be your visualizations.

#### More Habits

I'll always remember Dr. Wilson as the loud dentist. He wanted to change his life-long habit of speaking loudly. Dr. Wilson has been married for 25 years and, as an anniversary present for his wife, wants to speak softly. She has complained about his abrasive voice for 26 years. He claims that every morning he awakens with the intention of modulating his tones, but by 10 A.M. he's back to his old ways. I know that our one session worked because some weeks later I received a bouquet of flowers from Mrs. Wilson!

Emily came to my office to be hypnotized to break a habit that she hated but could not get rid of: She neglects to close the kitchen cabinet doors and drawers, and by the end of the day most are wide open. Here's a case where I was not specific enough in the suggestion. Emily called to tell me she was doing fine in her kitchen, but when she visited her boyfriend's mother's home she boldly entered that kitchen and began closing all doorswith the mother in the midst of cooking!



# Look into My Eyes

Human minds need to be communicated with and then convinced and motivated to do what comes naturally to most other species, which is to take proper care of themselves.

A meteorologist came to my office when he got the weatherman job on local TV. He had a problem saying "sun showers." When he was a boy his brothers and he used to kid around and say "shun sowers" whenever it rained and the sun was shining. Now, almost 20 years later, his brain goes right to the "shun sower" pathway, and he did once flub on the air. He did well in my office, after hypnosis, when he practiced saying the phrase correctly. I must admit, though, that any time there are sun showers I make it a point to watch the evening news.

I hypnotized a family member, who prefers to remain anonymous, to put her keys in the jar on the shelf in the kitchen as soon as she walks into the house. I hypnotized a neighbor to remember to lock her back door every night. I hypnotize myself, regularly, to drive within the speed limiteven when the roads are empty, even when I'm in a hurry, and even when there's no police car in sight.

## Developing the Exercise Habit

So many clients want to be motivated to exercise that I've developed two different strategies, and use them both on the assumption that if one doesn't get them exercising the other will.

## *Indirect Suggestions*

You remember indirect suggestions: they're the sentences that hint at a future course of action, with no trace of authority or forcefulness. Some indirect suggestions for exercising are:

- "You are in charge of your body.
- "You are sincerely interested in taking care of yourself.
- " Please do a good job of protecting your body.
- "Some people go to a gym, others prefer to work out at home.
- "It's fun to play tennis, to swim, or to be in a regular softball game.
- "Many people exercise in the morning, before they start their day.
- "I wonder when you will enjoy exercising. Will it be mornings? Will it be in the evening?
- "You are a smart person. You know how to make good decisions."



#### Focus On This

"Excess on occasion is exhilarating. It prevents moderation from acquiring the deadening effect of a habit."

-W. Somerset Maugham

Dr. Milton Erickson, the famed psychiatrist/hypnotist, used suggestions like these. Rather than give authoritative suggestions, he offered his clients food for thought. He believed that indirect suggestions stimulate ideas and memories. He had confidence that sooner or later the client would take the appropriate action.

# Habit Pair

A more direct approach is pairing exercise with an activity that the client already engages in. When I'm interviewing exercise clients I ask, during our initial conversation, if they brush their teeth every morning. When they say "yes" I know I can proceed with the following suggestions for exercise:

- "Every morning, while brushing your teeth, you will think about your exercise plan for that day.
- "Some days you will be thinking about your aerobics class; other days you'll think about taking a walk, going bowling, or going out dancing.
- "Before you finish brushing your teeth, your exercise plan for the day will be very clear. You will know where and when you will exercise.
- "When you put away your toothbrush you will notice how motivated you are to exercise, how you are already looking forward to that time of day.

# Writing Your Personal Habit Script

Which of your habits do you want to get rid of? Which good habit do you want to develop? Use the following worksheets to get started. The first worksheet will help you get rid of a bad habit.

Erasing a Bad Habit Worksheet	
1. I want to stop	
2. The circumstances under which I don	nost often are (Be very specific here.)
a	<del></del>
b	<del></del>
c	
d	
3. Every time I think about doing, I will instead.	immediately think about
4. Every time I am about to do, I will instead.	immediately do
5. The first time I ever experienced was	in the following situation:
6. Here are the details about that situation:	
7. I can visualize that incident occurring in a different way.	
8. I can see it happening in a way where I do not begin doing	
9. I feel proud when I see myself	
10. I am capable of getting rid of my bad habit.	

To develop a good habit, use this worksheet.

Developing a Good Habit Worksheet

1. I want to develop a new, good habit. I will begin to

2. I can see myself doing \_\_\_\_\_ under the following circumstances:

3. Whenever I do \_\_\_\_\_\_ it will be my reminder to myself to do

The wonderful benefit of curing yourself of a phobia or bad habit is that your mind gets practice in making you a better person and you get practice in taking control of your life.

Self-mastery is the goal, hypnosis just the tool.

## The Least You Need to Know

- > We all have good and bad habits.
- ➤ Habits can be eradicated with hypnosis.
- ➤ Hypnosis can help you develop new habits, too.
- Phobias can be cured with hypnosis.

< previous page

page\_141

next page >

# PART 3 THE NEW YOU

Hypnosis can go with youto school, to work, to the playing fieldeven to the bedroom! Yes, hypnotic suggestions can improve your sex life, and your social life, too.

Learn how to use hypnosis to stay calm before and during tests and while at work. Interviews and public speaking assignments will be easy for you. You'll read about professional athletes and their experiences with hypnosis, and you can use the same techniques for your athletic activities.

Parents, your child will enjoy visits to the pediatrician when you apply the information from my chapter on children and hypnosis. Hypnosis can make parenting a whole lot easier.



Chapter 11 Learning to Spell While Under the Spell



# In This Chapter

- Know your learning style
- > Staying calm before and during your test
- Speaking up in class
- ➤ Talking to the authorities

Bookstores, the Internet, workshops, college classes, graduate schools, audio tapes, movies, video recordings, lectures, seminars, study abroad, symposiumsthere's no end to your opportunity to learn. Hypnosis can help you learn new information, retain it, recall it, and use it.

This is not your parents' world; this is the world of the twenty-first century where you're expected to acquire information, enjoy several careers, and be sharp and productive throughout your lifetime. Age is not an excuse; both nursery schools and senior residences are computer friendly. Let hypnosis help you learn better and smarter.

#### How Do You Learn?

Dave looked at my unassembled exercise bike, never consulted the instructions, and put it together in no time. He's a good driver, too, and knows how to get from here to there and back again with no trouble. Dave is energetic and thinks best and learns best while he is on the move. He does not do well when he's required to read or to listen to someone explain something to him. He's not good at sitting still, either.

Karen could put the bike together after watching Dave do it. She's really good at learning from descriptions and diagrams. She remembers whatever she sees; she never forgets a face. When she watched Dave assemble the bike she was not at all bothered by the loud drill, but she was disturbed when the dog came frolicking in. Movement distracts her, noise does not.

Lewis listened while Dave explained what he was doing. Lewis asked questions and concentrated after each answer. He learned from the back-and-forth dialogue, and discussed each part as it was attached to the bike frame. He always remembers namesof bike parts or of people. He was distracted, though, by the drill, but not by the dog.

I could have put my bike together myself, but, first of all, these family members were right there, and second, I would have had to first read the directions and take notes, in my own words, on the whole procedure.

We all have different learning styles. A teacher standing in front of a classroom dispensing pearls of wisdom won't convey lasting information to me, unless I can take notes. If Karen can't doodle, and Dave can't move, and Lewis can't speak, none of us will benefit from the great teacher.

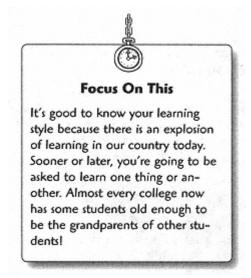
Once you know your learning style, you can put hypnosis to work for you. Do you learn best by:

Listening and discussing?

Writing?

Watching?

Doing?



If you're not sure about figuring this out, ask your mother.

Let's say you're at a continuing education class for stamp collectors. The instructor is talking about a new issue and passing around some stamps for the students to inspect. Then the instructor demonstrates the way to paste the stamps into the stamp scrapbook and asks for a volunteer to paste in the rest of the stamps.

What are you doing during the class? Are you:

Asking a question?

Touching the stamps as they come to your desk?

Watching the pasting procedure?

Pasting in the rest of the stamps?

Most of us are mixtures; we are not 100 percent of a particular learning style. Which style fits you most of the time?

Are you more like Dave? If so, you:

Move around a lot.

Touch and talk while you figure things out.

Enjoy sports.

Enjoy working with your hands.

Learn by doing.

If you're like Dave, you're an active, involved learner.

Or are you more like Karen? If so, you:

Have a good imagination.

Like to do experiments.

Are good at math.

Like to categorize things.

Work best alone.

Learn by watching.

If you're like Karen, you're a visual learner.

Perhaps you believe you're more like Lewis? If so, you:

Have a good attention span.

Can memorize easily.

Are distracted by noise.

Use words precisely.

Enjoy reading and writing.

If you're like Lewis, you learn by listening and by talking.

If you prefer to be an active, involved learner, but you are told to sit still and listen to a lecture, hypnosis can help you by using a time-distortion technique.

If you prefer to watch a demonstration but are told instead to read, you can use hypnosis to help your imagination convert the words to pictures.

If you prefer to listen and then ask questions, but you are told to watch a film instead, hypnosis can help you create an inner dialogue.

According to Harvard professor Dr. Howard Gardner in his multiple intelligence theory, children are one of the following types of learners:

A linguistic learner (excels at words)

A logical learner (excels at numbers)

A spatial learner (excels at visualizing)

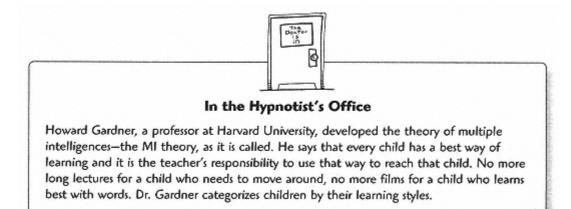
A musical learner (excels at music)

A kinesthetic learner (excels at physical activity)

An interpersonal learner (excels at relationships)

An intrapersonal learner (excels at working alone)

Which type of learner are you?



Hypnotic Suggestions for Your Learning Style

Your hypnotist should create suggestions specifically for your learning style. In this section you'll read about three people, each with a unique learning style. Their hypnotic suggestions were tailored to suit them; your suggestions should be tailored to suit you.

The Kinesthetic Learner

If you are an active learner and are forced to sit in a large, stuffy lecture hall listening to a long-winded professor drone on and on, you can use hypnosis to make the time pass quickly and to create some interesting hallucinations.

Miriam is on the girl's basketball team. She's bright and energetic and has trouble in her world history class. After about 15 minutes she reaches her "sitting still" limit, but it's a two-hour lecture. During hypnosis I asked Miriam to visualize herself in that classroom and then I gave her the following hypnotic suggestions:

While paying attention to the instructor, you will ever so slightly move your right leg back and forth. After each movement your body will feel as if you walked for one minute. After the equivalent of a 10-minute walk you will stop moving your leg and be ready to absorb the teacher's information.

As you listen to the instructor her voice will seem exceptionally pleasant to you. You will become so interested in the material she is presenting that you will lose track of time; in fact, time will fly by.



### Look into My Eyes

Former President of Harvard University, Derek Bok, was aware of the sacrifices that parents make to send their children to prestigious universities. He said, "If you think education is expensive, try ignorance."

Miriam comes in for a session at the beginning of each school term and we devise strategies for the semester. Last time I saw her she told me how she embarrassed herself when leaving a lecture hall. Amidst all the groggy, bored students shuffling out of the room, Miriam exclaimed, "Wow, over so soon?"

#### The Visual Learner

Mr. Daniels came to my office because at age 20 he still has no driver's license. He says he's a good driver and has passed his road test. The written test is his problem. He is a visual person, so I gave him the following suggestion: As you read each question you will automatically see the words change into a picture in your mind. Studying the picture in your mind, you will quickly know the right answer.

#### The Linguistic Learner

Bob and Vera consulted me before their son's wedding. Bob Jr. was marrying into a family of dancers. During the wedding celebration Bob and Vera would be asked to join the bride's family, in the center of the dance floor, in front of all the guests, for a special wedding dance. The bride's family sent a video tape showing the dance steps. Vera watched the tape and soon caught on. Bob was another story. "I learn with words, not pictures," he moaned, just days before the wedding. Here's the hypnotic suggestion that worked for Bob: As you watch the video you will quickly and naturally tell yourself what you see. The words you say will easily guide you.

## **Tests**

"I like school. I understand what I'm supposed to. But, I just can't take those tests. If there were no tests I'd be fine." Is this you talking? Hypnosis can help you to:

Study efficiently.

Stay calm before the test.

Remember everything you need to know during the test.

Stay calm during the test.

Studying

Hypnosis can help you to remember everything you learn. The catch is: You must first learn. Arrange your studying circumstances according to your learning style and you will learn more material in less time. You know what to do: Take a walk, draw a diagram, talk about the subject, listen to music, study with a buddy, write lots of notes, or barricade yourself in your room. Use whatever method works for you and your individual learning style.

Prepare your studying environment. Assemble your supplies and decide ahead of time if you should unplug the phone, turn off the TV, turn on some music, prepare some food, or do whatever you need to do to make your environment conducive to studying. Do you learn best in a chair, on the floor, or on your bed? When you're all set give yourself a realistic time frame to learn a portion of the material and then schedule a break. Actually write on a piece of paper your study times and your break times. Now you are ready. Either with the help of a hypnotist or by using self-hypnosis, which you will master in Chapter 24, "Do-It-Yourself Inductions," and 25, "Do-It-Yourself Scripts," simply receive the suggestion that: *You will follow your study schedule*.

It's really that easy!



#### Focus On This

New material sinks into your brain better when 1) it is repeated and 2) you are motivated to learn it. Every day you see many license plates without really noticing their letters and numbers. But, if there were a reward for spotting certain numerical combinations, you would be motivated to pay attention to every passing car. Think of a high mark as your reward for studying.

When you finish your studying give yourself a test. Pretend you're the teacher and ask yourself questions to test your knowledge of the material. Answer orally, in writing, or in diagrams, depending upon your style. (Don't sing, even if you are musical; don't dance, even if you are physical.)

#### Staying Calm

You've studied, you've tested yourself, and now you're ready for the big test. Are you nervous? Will you be able to fall asleep easily the night before? Will you be able to eat in the morning? When you enter the test area will you feel confident or clutched?

Some students know the material and study well, yet do poorly on tests because of test anxiety. You can exempt yourself from that group of students.

Let hypnosis rescue you. Here are the suggestions I use for students with test anxiety:

You will have one final piece of paper on which you've written (or drawn) a few pieces of information that remind you how much you know and how well-prepared you are.

You will fall asleep easily, knowing this piece of paper is nearby.

When you awaken in the morning you will easily memorize everything on your paper.

Your feeling of self-confidence grows every minute.

You know everything you need to know.

You will be calm and organized on your way to the test.

You will look forward to beginning the test.

As soon as the test begins you will notice how alert, yet comfortable, you've become.

Your memory is excellent. You can recall everything you need to know.

The correct answers easily make themselves known to you.

You will work in an organized fashion, answering one question at a time.

You will express yourself clearly so that anyone marking your paper will know just what you wish to communicate.

When you complete the test you will check your answers once and then leave happy.

You are proud because you tried your best.

These suggestions work well with all ages and stagesthe junior in high school, the college senior, the medical school student, and the scared-to-death mom returning to get her diploma when she's a grandma.



#### Look into My Eyes

Although modern educators try to make learning joyful, this was not always the case. In 1928, essayist H.L. Mencken wrote, "School days, I believe, are the unhappiest in the whole span of human existence. They are full of dull, unintelligible tasks."

A group of medical students was taught self-hypnosis as a coping skill to reduce distress during their first year of medical school. Another group in the same class was taught relaxation techniques, but not actual hypnosis. At the end of the semester every student filled out a questionnaire and it was determined that the hypnosis group:

Experienced less anxiety throughout the semester.

Felt stressed less often.

Slept better than the other group.

Hypnosis often has the side effect of helping you fall asleep quickly and easily.

A group of doctors consulted a hypnotist at their hospital. Each of the doctors was considered knowledgeable, yet each had flunked the fellowship exam in a specialty

< previous page

page\_151

area. They all were interested in becoming hypnotized before they had to retake the test; they were certain it was test anxiety that caused their failure.

The hypnotist used the Stein "clenched fist" technique, and it did the trick for most of the docs. I'll give you the steps for this technique next, in detail, so you can use it on yourself. But first you might want to become familiar with the self-hypnosis techniques in Chapters 24 and 25. If you're nervous before tests, this is for you!

- 1. Prior to the induction, practice clenching your fists, right and left.
- 2. Enter a hypnotic trance.
- 3. Recall a situation where you were confident and relaxed, and make a fist with your right hand.
- 4. Hear the suggestion that whenever you close that hand into a fist you will reexperience all those good feelings.
- 5. Repeat step 3.
- 6. Remember the anxiety and self-doubt that sometimes occur when you take a test.
- 7. Put all those negative feelings into your left hand. Make a fist with your left hand.
- 8. Repeat step 3 and make that fist tight and strong.
- 9. Squeeze your strong, confident fist into your weak left hand. Force your right fist into your left palm.
- 10. Self-doubt and anxiety have been displaced by self-confidence and relaxation.
- 11. This feeling about test situations will be permanent.

If you need any encouragement right before or during the test all you need to do is put your right fist into your left hand and you will be as comfortable as you are right now.

## Classmates



Some people can speak to their peers and to authority figures easily. Communication comes easily to them and they have no problem speaking their minds. Alas, many otherwise mature, strong, healthy, stable folksboth children and adultshave lots of trouble speaking up when they're not with their families or closest friends.

Who Took the Grater?

Mrs. Winters was in cooking school. For years, everyone who tasted her food has been telling her she ought to be cooking professionally. Finally, in her 50s, she's about to graduate from culinary school. In fact, she has just one class left and that is why she's in my office. Pastry is her problem.

Mrs. Winters actually bakes just fine and the goodies she brings me when she comes for a session are scrumptious. It's her fellow students who trouble her. Mrs. Winters has never learned to speak up. All the students use their own equipment, and she happens to have some amazing pieces that she picked up on a trip to Paris some years ago. Last week, during a test, she was unable to find her stainless steel precision grater and had to use someone else's. Then, she saw herson Joe's table.

You or I would have yelled, or taken it from Joe, or done somethinganything. Not Mrs. Winters. She was stunned and horrified, but she stayed mute. Her problem is she is unable to speak up for herself in class. In this instance, she thought she might be mistakenmaybe that wasn't her grater after all. She thought she might be considered rude; maybe she shouldn't say anything to Joe at all. In general, she believes if she speaks up people will look at her and maybe it's not right to make a scene. On account of this, she risks not graduating, all because she is unable to speak up in class.

Mrs. Winters needed several sessions of hypnosis. In the first session I gave her suggestions that she is as good as anyone else in the class and is entitled to succeed. In the second session we role-played, asking Joe for that which is hers. In the last session I helped her to visualize herself employed as a chef.

If you have trouble speaking up in class you'll benefit from the suggestion: You are equal to everyone in the class. This is a class of peers.

If you have trouble asking for something from a particular classmate, consider role-playing. Have your hypnotist play that other person. When I played Joe I made some nasty comments that at first upset Mrs. Winters. With practice she learned to say them right back to me. For example, playing Joe, I said:

Who do you think you are, you and your ritzy stuff?

Keep your hands off this; I'm using it.

Calm down, lady, don't get all bent out of shape.

During hypnosis Mrs. Winters practiced responding. She rehearsed her answers. When she finally confronted Joe in class he was nicer than I was in the office so she had an easier time. She did have to be firm, though, and clearly articulate a sentence we had practiced: *This is mine. Never take it again.* 

We had to practice this many times because she kept adding a phrase or two to the end of the sentence making it: "Never take it again, okay?" Or, "Never take it again, if it's not too much trouble." We succeeded, she graduated, and I receive occasional pastry delights.

Stop That Teasing!

Ronald is a 6th grader who gets teased in school, and the teachers seem powerless to stop it. His parents brought him to me in the mistaken hope that I could teach him to hypnotize other kids to be nice to him!

< previous page

page\_153

I explained that hypnosis is about personal mastery and control of the self, not others. They agreed to try one session of hypnosis. Ronald benefited from the hypnotic suggestions:

When kids say things to you, you will not respond. You will act as if you don't hear them and you'll continue doing whatever you are doing.

Every time you succeed in ignoring them you will feel proud of yourself.

You will have the courage to talk to some of the kids in your class. You will look around and notice that one or two of them might make a good friend.



# Focus On This

Harold Taylor, who at age 30 became president of Sarah Lawrence College, said, "The whole educational system has become one massive quiz program, with the prizes going to the most enterprising, most repulsively well-informed person—the man with his hand up first." Hypnosis can help the timid or less assertive child to claim the attention he or she needs and deserves in the classroom.

As you'll read in Chapter 16, "Children and Hypnosis," children are easy to work with and fun to hypnotize. Occasionally, there are teachers who cruelly criticize, and there are school programs that are unfit for kids. Yet, even in those circumstances, the majority of students are capable of enduring. It's that sensitive minority who can use a boost from hypnosis.

Hypnosis can make school more palatable by giving a student some protection from harshness, from boredom, or from whatever it is that the student finds unbearable. Sometimes I just use common sense when devising suggestions.

# Take a Hike

John was sent to me by his girlfriend who was very upset that he was dropping out of college. His reason? He didn't get a high enough number in the September lottery so he will not have a school parking spot. He'll need to walk (he can't afford two cabs a day) and while it's a pleasant road, it is three miles. With John's consent, I reframed his dilemma:

You have a rare opportunity to build up your calf muscles.

You have the chance to walk six miles every day, without going on a treadmill, without having to pay for a health club.

Walking is terrific exercise; you'll be proud of the way you look.

After walking to school you'll notice that you're more alert than if you had driven.

I first tried talking to John without hypnosis, to convince him of the fun of walking. It didn't change his mind. Five minutes in a trance and he was ready to walk.

The Unspeakable



### Hypnoscript

Children who have normal language skills but refuse to utter a sound except when with certain people, usually their closest family, suffer from selective mutism. It is a type of extreme shyness that persists for

Kelly's parents brought her to my office because, although she was perfectly fine at home, all through the grades her teachers have complained that she does not participate in class. In fact, Kelly has what is called selective mutism. She speaks only under certain circumstances. Her parents had taken her for years of psychotherapy, which helped her feel better about herself but did nothing about her school silence. This condition is very responsive to hypnosis.

This is an interesting condition just recently categorized by psychiatrists as a mental disorder, and it can be successfully treated with hypnosis. Kelly, like others with this condition, uses gestures when in school. It took three sessions for Kelly to reach her goal, which was to speak like all the other kids in her fifth-grade class.

In Kelly's first session, she and I chat, or, more precisely, I chat and Kelly nods. I talk about what it must feel like to be different than everyone else, how much fun she has at home playing and speaking with her sister and parents, and how much she likes the one friend she does speak to. She speaks to Robin but only when they're at Kelly's house. She doesn't speak in Robin's house and she doesn't speak to Robin in school. I tell Kelly that she is a very strong girl; I don't know too many people who could refrain from speaking. I congratulate her on her persistence.



### Focus On This

Your hypnotist can take a negative situation and put a positive spin on it. You can change from a person who is the victim of a disease to one who is in control of him- or herself. This can happen during the interview, even before any formal hypnotic induction has taken place.

Kelly enters a light trance and I ask her to visualize herself in school. I create situations where the teacher asks a question and no one but Kelly knows the answer. I compliment her on keeping silent, even though she would have been given extra credit for knowing the correct answer. In her mind, she maintains the image of herself in the classroom, while I ask her to imagine that her power of speech is suddenly taken away and it is impossible for her to speak up in classit is no longer under her control. I ask her to feel the feelings she would have if she knew all the answers but could never say them.

Then I ask her to return, in her mind, to her regular state, where she could speak but chooses not to. We go

through many scenarios with Kelly never speaking up, sometimes by choice, sometimes because she has no speech.

< previous page

page\_155

I end the first session by having her visualize a new child admitted to classa girl who does not speak in public. I ask her to investigate her feelings about that new girl. I encourage Kelly to enjoy the hypnotic experience before it ends, and I tell her to look forward to the next session.

At no time do I give Kelly the suggestion to speak: Not to me, not to her teacher, not to her school friends. When the change in habit occurs it will be long-lasting if it comes from her and not from me or anyone else.

Two weeks later, at her second session, Kelly's mom reports a difference in Kelly's behavior around the house. She says she is more open, makes better eye contact, and communicates more. She also reports that Robin mentioned that Kelly spoke to her in school on a few different occasions.



## Look into My Eyes

Remember, your hypnotist must have patience. If you have had a problem for years, it's okay if it takes you an extra 15 minutes during the session to visualize what you need to do. Sometimes, slowly is the only way to go.

Kelly is eager to get started, but first I talk about Robin and ask Kelly to imagine Robin not speaking in school, so that the two of them have to communicate in gestures. She laughs. When she's hypnotized, I ask Kelly to notice that new, silent girl hanging out with Robin. Then I ask her to replace the image of that girl with herself, but a speaking version of herself. It takes some time, because hallucinations are not always easy to create. She nods when she can finally hear herself speak to Robin in the classroom.

Next, I ask her to select three children in the class and, in her mind, hear herself speak to those three children about homework, a test, or the new girl. It takes more than 10 minutes for Kelly to finally nod her head, indicating that she did speak to all three of them. I congratulate her, acknowledging the great effort it must have taken to give up her silent position.

Kelly's posthypnotic suggestions are:

Now that you know you can speak to those three kids and Robin, please be very careful. Don't speak to anyone else in school. It will be too shocking for the class if you just suddenly start chattering.

You now know that sometimes you could participate in class discussions, but I think it would be too shocking for the teacher. You're best off speaking to her privately or when at least some of the students are not around.

You have great determination. If you determine that you want to speak in public that's okay with me, but please don't talk during lunch. The kids will be too shocked. The entire cafeteria will be stunned. Please continue being silent at lunch time.

Before session number three, which is scheduled for one month later, Kelly's mom calls. The teacher contacted her to report that Kelly was chatting away, participating in class, and socializing with a few of the girls.

On the designated day, I hear Kelly walk into the waiting room and greet Jeanne, my secretary. When Kelly sees me she smiles and says a shy, "Hi." We start the session and I'm hoping for some introspection on her part, but there is none. I'm curious, and wonder aloud how her life is different now, but Kelly simply replies, "I talk." I ask her if the image of the new girl was what got her going. (I suspect it was. Preadolescent girls will do anything to hold on to their friends and will compete for friendships.) She shrugs and says, "I dunno." So much for the profound wisdom I thought I'd hear from the silent child who finally spoke.

For our last hypnosis session I encourage Kelly to stay in the hypnotic state as long as she needs to visualize herself having the ability to speak all through the school day, and then in several out-of-school circumstances. Our work is done and her selective mutism is gone.

# Talking to Teachers

Authority figures sometimes bring out the baby in us. Some students become paralyzed with fear at the thought of speaking to a teacher, dean, or principal. Others become frightened when they need to question an authority figure, as in: "Why did you take off 10 points for this answer?" or, "May I hand in my paper on Tuesday instead of Monday?" or, "I think you made a mistake and forgot to go over yesterday's assignment."

Children brought up to fear authority figures grow up to be adults who fear authority figures. It's a good idea to differentiate between *respect*, which is appropriate, and *fear*, which usually is not appropriate. I've had parents in my office who are not able to go to bat for their child because they are intimidated by the child's teacher and by the whole idea of opposing a teacher. It's possible to have a respectful difference of opinion and communicate your (or your child's) side of the story without having an out and out confrontation.



Respect is the high regard and consideration we may have for a person. Fear is a feeling of alarm and anxiety that is brought on because there is an expectation of danger.

A useful hypnotic technique that helps develop the ability to easily speak to an authority figure is role-playing. Sometimes role-playing, without hypnosis, works well, but most people achieve better results while under hypnosis. Here are two different ways to role-play speaking up to an authority. Try both ways.

## Role-play #1

The Scene: You (or your child) bought a great new shirt at The Gap. You wear it for the first time today and notice the pocket is ripped. It apparently came that way and you didn't notice it in the store. You want to exchange this shirt for another. You go back to the store, stand in the customer service line and wait your turn.

Manager: Why are you bringing this back?

You: Look at the pocket. It's ripped.

Manager: What do you want?

You: I want to get the same shirt again, but one with no rip.

Manager: I'll get it for you, no problem.

That's a perfect exchange.

Role-play #2

The Scene: Now, let's say you are at a different store, a neighborhood shop where the owner had a hard day and is grouchy, cranky, and overworked.

Owner: Why are you bringing this back?

You: The pocket is ripped.

Owner: That's not my fault. No money back. You probably ripped it yourself.

You: Sir, I did not rip it.

Owner: How do you expect me to make a living if you rip things and bring them back?

You: Please permit me to take another one of these shirts in exchange for this one. Thank you.

Practice the second type of exchange while hypnotized. It increases assertiveness skills by giving you practice in:

Saying one polite sentence ("Sir, I did not rip it.") and not becoming flustered, angry, or defensive.

Having a solution ready ("Please permit me to exchange it.") so that it becomes easy for the other person to do what you want.

Success in school depends upon relationship skills as much as it depends upon learning skills. Fortunately, both types of skills are amenable to hypnosis.

#### The Least You Need to Know

- ➤ We all have different learning styles. Identifying your style will help you succeed.
- Some smart people do poorly on tests because of test anxiety. Hypnosis can cure test anxiety.
- Communicating with classmates and teachers is a necessary skill for school success. It can be learned. Hypnosis always helps.

Chapter 12 Wide-Eyed at Work



# In This Chapter

- How to get and keep that job
- Speaking up at work
- Enjoying yourself at work
- You and your colleagues


Do you work because you have to work? Or, do you work because you love to work? Life is fabulous when you can't wait to get up in the morning to go to work, you enjoy a productive day, and then return home fulfilled and looking forward to tomorrow.

It can happen to you, with a little help from hypnosis. A slight change in attitude, a simple change in behavior, and you, too, can say, "I can't believe I get paid to have such a good time." This is not a new idea. In the Bible, Ecclesiastes 3:22, we are told: "There is nothing better for a man than to rejoice in his work."

# Getting the Job

To have a good time at your job you need to get the job that is right for you. You must know yourselfyour skills, aptitudes, preferences, and personality style:

- "Do you like to be the leader or the follower?
- "Are you at your best working indoors or outside?
- "Do you do best by yourself or as part of a group?
- "Do you like to plan and organize, or do you prefer to execute someone else's ideas?
- "Do you want to have friends and the opportunity for socializing at your job, or do you want to do your work and go home?
- "Do you prefer a job with diverse tasks or one with predictable work each day?
- "Is working at home good for you, or do you work to get away from home?
- " Are rigid working hours best for your schedule or is flexibility important to you?
- "Can you start at a low salary, with promise of more in the future?



The customary behavior, ethics, tone, and habits of employers and employees at a company create a corporate culture. This system of assumptions determines how group members behave and perpetuates the values and mission of the organization.

Please ask yourself all these questions before you apply for a position. Don't try to fit yourself into a place that is wrong for you. Every company has a *corporate culture*, every office has a feeling to it. That culture and those feelings won't change and you can't make them change. Find a job situation that is compatible with your needs.

If you're working in a large company and are not happy in your job, talk to the folks in Human Resources. Let them know what you're looking for. If you're a valued employee they'll want to keep you and may accommodate your needs in a different department.

Before your interview arm yourself with information, whether you're interviewing with your current company or with a new one. Find out everything you can about the position, and know why you are the right person for it. Before the interview do some role-playing. Have someonefriend, family member, hypnotistask you:

- "Why do you want this job?
- "What particular skills are you bringing to the position?
- "Why are you leaving the job you're at now?
- "Where do you see yourself two years from now?
- "What are your strongest points?
- "What are your weaknesses? How will you compensate for them at this job?

Practice answering these questions. Ask yourself some other questions, too. Answer all questions with certainty and clarity, and with a smile. No gestures, no throat clearing, no "you know what I mean" comments. This is a dress rehearsal. Please, don't tell any jokes during your interview, and don't belittle anyonenot even that previous boss who didn't appreciate you and didn't know how to run a company.

When you rehearse your answers pay attention to the words you use. Instead of using phrases like "I did" or "I was," use words that show activitywords like "analyzing," "teaching," "writing," "organizing," "planning," and "coordinating." The latter group of words is dynamic as opposed to the former phrases which are static. It's to your benefit to be associated with energetic and powerful words.

Tape record your practice sessions and role-playing sessions. Play back the tape and learn from it. Improve on any weak spots and then tape your answers again.

Use self-hypnosis (see Chapter 24, "Do-It-Yourself Inductions," and Chapter 25, "Do-It-Yourself Scripts") to put yourself into a light trance and then visualize yourself:

- 1. Walking into the interview.
- 2. Making eye contact.
- 3. Shaking hands.
- 4. Speaking clearly.
- 5. Answering all questions.
- 6. Maintaining your composure.

Then give yourself the hypnotic suggestions: I will be calm before the interview, during the interview and after the interview; and I will get the job if I am suited for it.

Hypnosis will help you stay calm and focused during your interview. It's important to remain calm after the interview, too, because urgent phone calls from prospective employees are not welcome. It is appropriate, though, to send a letter to the interviewer thanking that person for his or her time and interest.

Rather than performing self-hypnosis, go to a hypnotherapist if you are fond of saying:

" I'll never get	the job.
"Nobody is go	ing to hire me.
" I'm too	. (Fill in the blank with whatever word you use to put yourself down.)

" I don't deserve a high-paying job.


I suggest you go to a hypnotherapist and not do it yourself if these are your issues because you might need some psychotherapy along with the hypnotic suggestions.

< previous page

page\_161

A hypnotist or a hypnotherapist can help you with your self-confidence. But neither one is a magician. If there is some validity to your negative ideas, this is the time to make changes in your life. Be honest about who you are and what you can do. You're better off admitting what you don't know because then someone will teach it to you or tell you how to learn it yourself. If you pretend to know everything, you'll learn nothing.

There's a story about just such a pretender who furnished a gorgeous office and on his first day, when he still had no clients, a man wandered into the reception area. Trying to impress the man, Mr. Hotshot picked up the phone and loudly talked about deals and mergers and acquisitions. When he finally hung up he asked his guest, "May I help you?" "Yes," the man replied, "I'm here to hook up your phone."



Mark came to my office requesting hypnosis for self-confidence. He said that his lack of self-confidence prevented him from being promoted; his coworkers all were moved up at the last evaluation. Mark wanted his quietness and his "nerdy ways" (his words) to be replaced by self-assertion and the ability to socialize with his office mates. Before I proceeded with hypnosis I asked to see his evaluation. It said nothing about his behavior and personal style, and everything about his frequent lateness, his reluctance to learn how to use new equipment, and his slowness at completing assigned tasks. Mark's lack of self-esteem was well founded; in the work environment he had nothing to be confident about.


# Keeping the Job

Hypnosis can help you get to work on time and be open to learning new procedures at work. Hypnotherapy can help you figure out why you're unwilling to hand things in on time, and hypnotic suggestions can help you change your ways.

If you're working in the right job, in the right company, and your work is not up to par, the usual reason is that you were not trained properly and lack specific skills. Your supervisor is not a mind reader. You must learn how to ask for skills training and any other help that will improve your job performance. Hypnosis can help by teaching you assertiveness skills.

To help clients become appropriately assertive in the workplace I spend at least one session with them figuring out exactly what needs to be communicated. We do some role-playing, too. At the next session I use the following hypnotic suggestions to encourage employees to speak up:

- " You will know exactly what to say.
- " You will know precisely who to say it to.



Are you the boss? The manager? The *C.E.O.? C.F.O.? C.O.O.?* Your employees won't care how much you know until they know how much you care. Become aware of your employees' jobs and have an idea of what their workdays are like. According to the U.S. Department of Labor, of all the reasons why people quit their jobs, the most common reason is that they feel unappreciated.

Don, the owner of a small manufacturing company, was so out of touch with his employees that one evening one of his young executives found him standing helplessly in front of a shredder with a piece of paper in his hand. "Can you help me?" Don asked. "I don't know how to make this thing work and my secretary is gone for the day."

"No problem," said the young executive as he turned the machine on, inserted the paper, and pressed the start button.

"Thank you. Thank you," said Don, "I need only one copy."

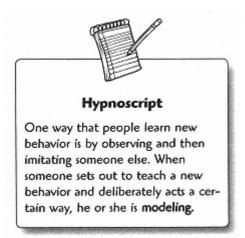
Hypnosis can build up your empathic qualities. Those are the qualities that will bring out the best in your employees. When you can feel the feelings that your employees are feeling, you are no longer adversaries, but are on the same team. During hypnosis you can be instructed to look at your workers from a new viewpoint and see them as struggling to please you. That helps you show appreciation, which then motivates them to do a better job.

Also, set a good example. *Modeling* behavior and attitude is an excellent way to encourage your employees to do their best. Years ago, when I was a counselor at a summer camp, the owner of the camp, a well-known educator and psychiatrist, used to patrol the grounds, stooping to pick up litter. By the second week of camp all of us college students got the hang of it and we constantly were bending over to pick up another Hershey's wrapper or piece of string blown away from the lariat project in the arts and crafts shack. By the third week of the summer our campers simply stopped littering, and they'd immediately chase after any fly-away items. No one ever said a word about litter, trash, or the like.

Carl wanted courage to confront his boss who constantly yells and curses. We worked on just one sentence: "Please don't speak to me in that manner."

Carl seemed prepared to say those words without any boost from hypnosis, and he did. He called me a few days later to announce that his boss was stunned, and said, "I yell at everybody. Can't you take it?" When Carl said no, he couldn't stand it any

more, the boss agreed to stop yelling, and so far has kept his word. Direct communication can be simple and effective.



# **Public Speaking**

Politicians and salespeople want hypnosis to help them remain "up" while speaking. People in the helping professions usually want to calm "down" with hypnosis. Everybody wants some help with public speaking.

The most effective hypnosis scripts I've used for speaking up at meetings and making presentations are as follows:

# Script #1

Please visualize yourself sitting at a conference table. There are several other people there, too. They are looking at you; waiting for you to speak. Please see yourself. You like the way you look. You seem self-assured. You are calm. Now please watch yourself as you begin to speak. You are communicating with precision. You are expressing yourself clearly. Listen to yourself presenting your ideas. You are a winner. Throughout this presentation you are calm and in total control of yourself.

## Script #2

Visualize yourself getting ready to address a large audience. Please see yourself as you are walking toward the stage. Notice that you are walking with ease. You feel secure. You are comfortable. You are well prepared. You know your subject matter thoroughly; you've done your homework. As you walk onto the stage you begin to feel extremely pleased. You are happy to have this opportunity to address the audience. Watch yourself and listen to yourself as you speak. You are saying everything that needs to be said. You are a fine speaker. Calm, relaxed. You are enjoying yourself. You continue to communicate easily and sincerely. You speak clearly. You are thinking about the subject, not about you. Your presentation is all that matters right now. As you look into the audience you realize that everyone is receptive to your ideas. You are an excellent pubic speaker: calm, cool, collected, and interesting, too.

#### Script #3

From now on it will be easy for you to relate to an audience. You will enjoy public speaking. You are a good public speaker. You present your ideas clearly. You are never nervous. Instead, you are calm and well organized. And you have a good time. You are an excellent public speaker. You will look forward to more opportunities to share your ideas with others, more opportunities to speak in public.

Precise communication occurs when you know your material and you also know your audience. To help my clients keep this in mind I tell them about the man who calls

home to speak to his wife and is told by the housekeeper that she's in the bedroom, with a male visitor.

"Who is he?" asks the frantic husband.

"Her usual Tuesday morning friend," replies the housekeeper.

"Oh, no. How long has this been going on?" he asks.

"About six months on Tuesdays; Thursday's friend has only been coming around for a few weeks."

"I can't accept this. Do you know where I keep my gun?"

"Yes, sir, I do."

"Go get it, enter the bedroom, and aim and fire at both of them."

"Are you sure, sir?"

"Yes, I'll hold on while you do this, then come back to the phone."

After some minutes, breathlessly, the housekeeper returns: "It's done, what do you want me to do with the gun?

"Go to the backyard and drop it in the pool," he answers.

"Pool? There is no pool."

"Wha'? Is this 769-4?"

# Enjoying Yourself at Work

Are you shy? Shyness is very different from lack of confidence. Although it is possible for you to have both traits, that is most unusual. Some people are shy, some have no confidence, a few have both characteristics, and most people have neither one. Shyness is an inborn trait that you can work with and overcome, if you want to. Many shy people accept themselves as shy and have no problem with their timid ways. In fact, being reserved is a most civilized way to behave. Sometimes, though, shyness may prevent you from asking for what you need. In those circumstances, incorporate the following commands into a hypnotic script to overcome shyness:

<sup>&</sup>quot;Say hello to at least one person every day.

<sup>&</sup>quot;Smile and nod to at least two people every day.

<sup>&</sup>quot;Compliment someone on anything you find positive about him or her.

<sup>&</sup>quot;Every day ask a stranger for the correct time.

<sup>&</sup>quot;Once a week ask a stranger for directions.



# Look into My Eyes

Sometimes an inferiority complex is caused by your inability to do something well, and you feel, well, inferior. If you feel bad because you can't pass your driver's test, you're better off spending your money on driving school than on a hypnotist or psychotherapist. When you get your license, your feelings of inferiority should disappear; if they don't, then that's the time to seek help.


The second time you do a task is always easier than the first time you tried. Hypnotize yourself to do the five commands I've just given you, and after a few months you'll be a natural.

Do you lack self-confidence? Your confidence level can rise and fall depending upon your environment. Learning new skills raises your self-confidence. Hypnosis can help with skill learning. Use hypnosis to help you motivate yourself to take classes, do your assignments, and learn, learn, learn. Work hard at everything you do and you'll earn your self-confidence.

## Writer's Block

Raymond is the author of a couple of books and now has a contract to write another. Lately, whenever he sits at his computer his mind blanks and he can't seem to begin the flow of words. His literary agent is angry, his publisher is panicky, and he, in desperation, is in my office hoping I can get him to write.

I spoke to Raymond to confirm that his goal is realistiche does have the knowledge and talent to write the new book. Because he is a literary sort I wrote a script that was *metaphoric*. It's a tale that Raymond could listen to on the level of a story and also on a symbolic level. Before I began I helped him deepen his hypnotic state so that he was very absorbed in his trance. Then I gave him the suggestion that he'll enjoy the tale I tell and be curious about it. He will think about it while in trance, and all during the week at home, too. When he thinks about it he'll be interested in understanding it in many ways, some of which will have special meaning to him.



I told Raymond a story about my garden. I spoke slowly, in a quiet voice, often pausing between words and always pausing between sentences. I said:

I don't know much about plants or grasses or flowers. I was born in the Bronx and nature was not part of my childhood. Now, though, I want to have a beautiful garden. I am not Martha Stewart and I don't know names of

flowers, and I don't know the exact formula to follow to get certain results but I do know what looks beautiful so I garden using my own silly method . I plant everything I can, and weed out later [long pause].

< previous page

page\_166

I get them all in the dirt the pansies and the tiger lilies, the impatiens and the begonias. I choose red flowers and yellow flowers; some blues and some violets. I plant an assortment of wildflowers from a seed packet, and I plant white flowers and I plant pink flowers. Sometimes I think I don't know what in the world I am doing but, my lawn is not empty anymore. It's not blank. It is full of life and color [long pause].

When everything comes up, when all the flowers bloom, I decide what is beautiful just where it is and what may have to be transplanted. Some flowers are moved to one side, others to the other side some stay right where they are [long pause].

Two times in the past I planted gardens that blossomed and bloomed and bore fruit for me. Now I will begin my third garden. It, too, will bloom. I'm not sure what to plant first so I'll throw a bunch of seeds over here, some seeds over there. I'll plant some potted flowers on one side, and a tub of blue flowers I don't know what they're called on the other side [long pause].

Each day I look at my garden, make some changes, and then add something to it. It is mine my creation, my effort. I take care of it. I water it. I weed out whatever doesn't belong. Every day I do something in my garden.



#### Look into My Eyes

Do not become a hypnotist if you are looking for praise, recognition, or appreciation. When you do a really good job with your clients they develop self-confidence and feel certain that their accomplishments have nothing to do with you!

Raymond remained in trance when I finished reading that script, and did not open his eyes for many minutes. He finally awakened, said nothing, and prepared to leave the office. He never again called or came in, but I've heard from his agent, who is an occasional client, that his third book is almost completed. Something unblocked him. Was it hypnosis? We'll never know.

## Dancer's Droop

Patti dances with a ballet troupe and has studied for years with Madame. Madame is a harsh taskmaster who tolerates no funny business, no slacking off. She often reprimands Patti for poor posture, and has threatened to terminate her lessons if Patti continues "drooping." Patti believes that she's standing exactly the way she's supposed to and can't understand why Madame is making such a big deal. When Patti calls me for an appointment she's angry at Madame, but worried because her dance contract may not be renewed if she's dropped by Madame.

Patti arrives early and I am shocked to see her slumping in the waiting room chair. When she walks into my office she looks more like a rag doll than a dancer. Patti does have poor carriage and she's not trying to straighten up. She asks for hypnosis to control her anger at Madame. She mentions nothing about her posture. My original idea was to hypnotize her to stand up straight, but that doesn't seem to be on her mind now.

Instead of direct suggestions, I ask Patti if she'd like some hypnosis to clarify what's going on with her. She agrees and I instruct her in ideomotor signaling. (Do you remember that pinkie wiggle from Chapter 4, "Strange Things Are Happening," where a subtle finger movement actually means something to the client and the hypnotist? Here is another example of its interesting usefulness.) Patti will answer my questions by moving her fingers. After the induction, she's in a very light trance because she's not particularly talented at hypnosis. I begin speaking:

RT: So many things are on your mind these days. You have conflicts with Madame, maybe you have conflicts with yourself. I don't know, but you know.

P: (Signals yes.)

RT: You might like to take this opportunity to figure out what you really want. Deep down, you know what you need and you know who you are. Deep down, you know how you really feel about Madame and about the ballet troupe. Give yourself some time to say the truth to yourself.

P: (Silence for several minutes.)

RT: Is it okay with you if I ask you some questions now?

P: (Signals no.)

(I remain silent. Patti appears to be struggling with some thoughts. She's frowning, moving her head, now lifting her left heel. Several minutes pass.)

RT: *How about now?* 

P: (Signals yes.)

RT: Now that you've had a good talk with yourself and perhaps with another person or two, you may be interested in . [I stop in mid-sentence because Patti looks like she's trying to say something.] Please allow your regular speech to express whatever needs to be said now.

P: (Slowly and softly.) Stop dancing. Can't tell girls in troupe. Career finished.

RT: It seems like you're thinking of giving up your dance career for a while.

P: (Signals no.) *Not a while*.

RT: I get it now; you are going to change careers.

P: Yes, am.

RT: You are a courageous woman. You've admitted the truth to yourself. We can discuss this further in trance or when you awaken. Would you like to continue in trance?

P: No, get up.

Patti opens her eyes and is back to her regular state in a minute or less.

P: We have a lot to discuss.



RT: We still have some time left.

P: Sorry, I don't mean you and me. I mean my husband and me. You see, he never thought the dancer's life was good for our marriage and now I kind of agree with him. I want to have a baby. Most of the girls I dance with don't have husbands or boyfriends so they don't feel the conflict I feel. I know what's bothering me. I thought I was angry at Madame, but I was just using her to make it easy for me to leave.

RT: I wish you well and hope you and your husband have good talks and make good babies. I wonder if you could explain something to me before you leave. While you were hypnotized you were lifting your left heel. What was that all about?

P: I was taking off my toe shoes and trying on sneakers and then a pair of sandals. It was a relief to get rid of the toe shoes and I really did get rid of themI threw them out the window.

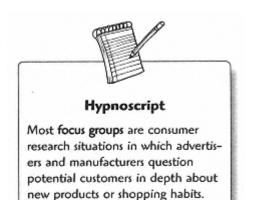
With that, Patti got up to leave. She had perfect posture and looked like a dancer! Patti used her one session of hypnotherapy to gain the strength to end her career. I thought she'd benefit from a couple of sessions to talk about her options for the future, and the repercussions of her decision. But she apparently has good communication with her husbandand they can talk for free!

#### Hypnosis and Your Toothpaste

Do you work in advertising or marketing? Do you work for a company that employs an ad agency? Picture this: Three men and four women are sitting around a circular conference table. Their eyes are closed, they're comfortably leaning back against their chairs, breathing slowly and steadily, nicely hypnotized, and one by one they reveal their deepest feelings about toothpaste!

Ever wonder why your toothpaste smells like mint, your shampoo like strawberry, and your soap like honey? Advertisers and marketers spend lots of money interviewing consumers to determine their likes and dislikes, their product preferences, and their wishes for future goods. You may have been stopped in the mall by a lady with a clipboard eager for your opinion in exchange for a product or a five-dollar bill. Or, you may have participated in a *focus group*, usually held at an advertising agency's office. There, for a couple of hours of tasting or looking at something new, and then talking about it, you earn a nice sum.

Ad agencies must convince a company that their focus groups reflect the true desires of the people who'd buy the merchandise being tested. The trend, now, is to hold hypnosis focus groups!



Some companies use employee focus groups to discuss particular

topics.

Certain ad agency folks think that hypnotized consumers are able to come up with deep memories including lots of details about their experiences with the product in question. The ad agency that handles the Sprint account hired a hypnotist to conduct a focus group and were pleased when participants, under hypnosis, talked about their memories of making their first calls to family members living in other countries.

A luggage company decided to try a hypnosis focus group in their search for honest answers about luggage. When the hypnotized group heard a proposed radio ad each of them laughed, saying the claims were absurd, wondering how the company could promise "wrinkle free," and feeling left out when they heard "frequent traveler" as the target buyer. The luggage executives felt that a nonhypnotized group might not have given negative comments so freely.

Hal Goldberg, the president of a company that uses hypnosis in focus groups, believes that hypnosis helps him get more accurate information because, he claims:

- "No one dominates the group, as sometimes occurs with nonhypnotized respondents."
- "Respondents provide more truthful answers.
- "Respondents are able to visualize shopping situations clearly and remember why they made certain choices."
- "Insights from the subconscious are more accurate than those recalled from the conscious mind.

Is hypnosis in the corporate world a fad or is it here to stay? I think this is just the beginning and we'll be seeing more hypnosis in the workplace. Managers will learn hypnosis skills to help their employees communicate more effectively, salesmen will routinely follow hypnosis scripts to prepare for a big deal, and employee health programs will offer stress reduction training using hypnosis.

### Getting Along with Your Coworkers

If you believe in yourself and your values, you'll become a more valuable employee, particularly if you foster the same self-confidence in your coworkers. Use hypnosis to remind yourself of all that you believe in.



#### Focus On This

"Outstanding leaders go out of their way to boost the self-esteem of their personnel. If people believe in themselves, it's amazing what they can accomplish."

—Sam Walton, founder of Wal-Mart

Here is a script of hypnotic suggestions to help you get along at work. Use these as self-hypnosis:

- "I will treat everyone, no matter their job, with respect.
- " I will be helpful to others, sharing information gladly.
- "When I listen, I will give people my full attention.
- " I will tell the truth to others and to myself.

How about the people you work with? Are you having a hard time getting along with some of them? There's always someone who's a jerk and another person who's a know-it-all, and of course there's the office troublemaker. Offices are like families and people play out their accustomed roles. Here's the most important fact you need to know about getting along with the people at work: They don't mean to harm you.



# Focus On This

"If you are called to be a street sweeper, sweep streets even as Michelangelo painted, or Beethoven composed music, or Shakespeare wrote poetry. Sweep streets so well that all the hosts of heaven and earth will pause to say, 'Here lived a great street sweeper who did his job well.'"

—Martin Luther King Jr.

If someone you work with has a criticism about your work it's important that you talk about it and learn from that criticism. But, if someone you work with is petty about your personal life, please don't take affront. Those kinds of comments, while directed at you, are probably not really meant for you. Maybe you remind Marty of his older sister and he's hated her for years; maybe you remind Lloyd of the teacher who wounded him with criticism.

Don't take everything in the workplace to heart. People will say and do things that offend you. If you ignore them or look at it as inevitable it will soon be beyond you. If you take it personally it will stay with you and harm you. Go to a hypnotist or use self-hypnosis to understand that they don't mean to harm you.

Analyze, don't personalize. Put your energy into understanding why someone is saying something to you, rather than into reacting to it.

# The Least You Need to Know

- > Rehearse before your interview.
- ➤ Do a good job by concentrating on the job, not on yourself.
- ➤ Hypnosis can help you overcome specific job-related problems.
- ➤ Be kind to the people you work with.
- ➤ Don't take petty office politics seriously.

< previous page

page\_172

Chapter 13 Having Fun Automatically



# In This Chapter

- > Why you need close friends
- > How to feel comfortable with new people
- ➤ Maintaining relationships
- Enjoying yourself in social situations

Imagine living in a community where everybody knows your name. The TV show *Cheers* was very popular in the 1980s, and continues to draw a large audience in reruns. Why? Because it creates a world where people get together, casually, and become a fellowship of caring folks.

Scientists are just beginning to understand the value of close friendships, but you probably knew it when you were a child. What happened? Did you get sidetracked? In this chapter hypnosis will help you get back your ability to be warm and attached. You'll overcome your personal obstacles to close connections.

## Friendships

How isolated are you? Do you walk home from work and pass neighbor after neighbor sitting on the front porch, inquiring how your day was, giving you news about Gus in the hospital, Maggie's pregnancy, and the toy store's two-for-one sale? Or, do you drive straight into your house using the electric garage door opener, thereby avoiding any possibility of neighborly contact?

People used to participate in community activities; today you can get your Sunday sermon online! We used to need each otherremember borrowing that proverbial cup of sugar? We are still linked to one another, but more often it's by coaxial cable.

When I was growing up, my grandparents lived around the corner and caught up with family news by dropping in. I catch up with my grandchildren's news by logging on! When I was bringing up my children I gathered with other baby-carriage moms (as we called ourselves) to gab and gripe. Today, when I want to chat with one of those very same women, we compare calendars, squeeze in exactly one hour, usually four weeks hence, and enter it into a Palm Pilot.

And we call this progress.

Not too long ago a client came to discuss a problem. Her friends thought she was nuts, but she wanted to join AA even though she has no drinking problem. Erica wanted to join a ready-made community of people who'd always be there for her. We talked about the fact that the family used to serve this purpose. Her job promotion has taken her to New York, while her parents remain in Montana, and her sister is working in London. My suggestion was a religious affiliationgoing to services, volunteering in the soup kitchen, serving on committees, and simply showing up every week at the same time at the same place with the same people. Not much different than when the whole family used to go to Aunt Sally's for Sunday dinner. We all are hungry for connections.



#### Focus On This

Isolation from others can lead to a predisposition to illnesses. Fortunately, the experience of intimacy and of belonging to a group can reverse that predisposition. In fact, some studies say that groups can heal.

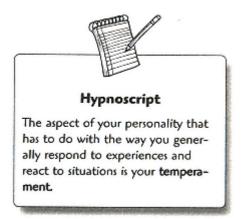
Roseto, Pennsylvania, is a community that's been studied for 50 years. Scientists want to find out why there's a low incidence of heart disease, given the high incidence of smoking and of high-fat, high-cholesterol diets. The conclusion? These folks are protected from illness by their close family ties, their practice of traditional cultural values, their multigenerational households, and their cooperative attitudes.

Somewhere between the college sorority house and the senior citizen assisted-living house, we lose our way and live in a more isolated fashion than is good for us. Sometimes it's because we're too busy to make friends; sometimes it's because we don't know how to make friends. The ability to make friends is not an inborn trait.

# Making Friends

How do you make friends? Do you struggle when you meet new people, wondering what to say and how to say it? Some people are easily sociable and some are not. Your natural way of responding today is similar to the way it was when you were born.

Your *temperament* determines how you perceive the world and your place in it. Some babies cling to mama and others crawl away. Some youngsters run off to the first day of kindergarten, barely saying good-bye to their parents, and others have stomach aches and great difficulty separating from parents. What kind of baby were you? Were you:



- " Quiet and happy to play by yourself?
- "Shy and happy to play by yourself?
- " Needing to be with people all the time?
- "Eager for new experiences?
- "Slow to adjust to new people and new situations?
- " Eager to move around?
- "Content to stay wherever you were placed?
- " Adaptable and agreeable?
- " Moody and intense?
- "Slow to react, somewhat withdrawn?
- "Competitive?
- "Grumpy?

People vary in their need for social contact and in their need to be alone. Please respect your basic temperament. The most important factor in determining whether someone will be your friend is physical proximity. You are likely to become friends with a neighbor, a coworker, someone in your music class, or the person who stands next to you every week in the Laundromat.



Experts say that parents can help their children overcome a predisposition to shyness by providing a supportive home environment that recognizes fearfulness and encourages children to do things at their own pace and rate of readiness.

After physical proximity creates the possibility of a friendship, the stages of making a friend begin:

- 1. Awareness: This is the time when you realize this person might be a potential friend and although you know nothing about him or her, you begin saying hello.
- 2. Surface contact: This is the stage when you begin speaking about superficial topicsthe weather, an item in the newswhile you are doing something elsethe laundry, taking a walk, playing the violin.

< previous page

page\_175

next page >

3. Mutuality: This is the phase when you each speak about yourselves and acknowledge your common interests and ideas.

Shy people often have trouble going from awareness to surface contact. Hypnosis can help by reminding you to focus on the other person, not on yourself.

When Mark came to my office he was upset because he had no social life. Mark was thrilled when his boss offered him the chance to move to New York, but within three months of the move his job description was changed. Now Mark works from home. There are days, he complains, when he doesn't even get dressed. Sitting in front of the computer and doing his job has become his entire life. To meet people, men and women, he will have to venture out. He will need to engage in an activity and then look for physical proximity. He was overwhelmed at the idea and began thinking that maybe it was okay to be isolated and limit his socialization to a couple of people who live on his block, but with whom he does not have any deep connection.



## Look into My Eyes

Working at home is not good for everyone. Some people need the social structure of an office. Others need the stimulation of the office environment. Still others are happy to go for days without dressing or speaking if they have no office to report to.

Here's the hypnosis script I gave him during his first session:

Please listen carefully while I tell you that you will find it easy to be sociable. You'll be surprised to notice that you're actually looking forward to social situations. You will look forward to social situations. You will enjoy talking to others. And when you are with others you will pay attention to what they are saying. You have good listening skills. You will enjoy relating to other people. And when you are with others you will pay attention to them. It will be easy for you to think of the other person to be interested in the other person to care about the other person.

The next week Mark returned. Usually, to better help clients, I make an audio tape of their sessions. That way they can save their money and experience hypnosis on their own. Mark, though, wanted to come back to the office. He was hungry for the human contact. During the second session I gave him the following hypnotic suggestions:

- " You will find it easy to engage in conversation.
- "You will ask questions to draw out the other person.
- "You may notice something about the other person that deserves a compliment.
- "It will be easy for you to compliment the other person.
- "Making conversation and giving praise will come naturally to you.

Mark was making progress but wanted more direction. In his third hypnosis session I said:

- "When you are talking, you'll speak clearly."
- "You will want to make eye contact.
- "You are a good communicator. Your voice is clear. Your words are well chosen.
- "You will remember that a social situation is a give-and-take situation.
- "You will listen attentively while the other person speaks.
- "When it is your turn to speak you will be generous. You will give information about yourself."



# In the Hypnotist's Office


When FDR was president of the United States he did not like the polite small talk at White House social functions. He thought the guests were so in awe of their environment that they paid no attention to what was said to them. To prove his point he would sometimes amuse himself by greeting smiling guests with the words, "I murdered my grandmother this morning." He was right—no one listened closely enough to realize he was not making polite small talk. Finally, one day there was a guest who did pay attention. The guest gasped and then tried to cover his horror by responding diplomatically, "She must have had it coming to her."

For Mark's final session we did just a few minutes of hypnosis and spent most of the time talking about friendshipswhat they mean and how they occur. The hypnosis we did was simply to reinforce the suggestion: *It will be easy for you to be sociable.* 

Mark and I talked about the few people he had begun to greet and hesitantly converse with. I explained that after the mutual sharing of information and getting to know one another, the next stage in building a friendship is knowing the new friend's role in your life. Friendships tend to be based upon utility, stimulation, and ego support.

When Mark moved to New York he left his friends and family back in Texas. But he quickly met Dave who told him where to shop, where to get a good hamburger, and who the best dentist in town was. Dave and Mark have little in common, but they live on the same street; this is a utility friendship. Also on Mark's street is Mario who reminds Mark of his brother back home. Mario calls to find out how Mark is getting along, encourages him when life looks gloomy, and congratulates him when things are going well. This is an ego-support friendship. Then there's Rob who is not particularly supportive, doesn't have a clue about neighborhood shops or services, but works

in publishing, just like Mark, and is a telecommuter just like Mark. That is, he works from home. New ideas and experiences often come from stimulating friends like Rob.



to-face contact with others in the company. This is called telecom-

muting.

When you want to begin a new friendship think about ways that you can be useful, supportive, or stimulating to that person. It's often necessary for shy people to be hypnotized to stop thinking about themselves. Their preoccupation with themselves makes them nervous and unable to form a relationship.

Do you know the difference between being alone and being lonely? Many people are in relationships, even marriages and close friendships, where the lack of emotional communication is so apparent that they are extremely lonely. Other people live and work by themselves yet never feel lonely. Your relationship with yourself and your inborn needs determine how much intimacy you require. Figure out what you need by recalling when you are most happy. In a crowd? In a one-on-one relationship? By yourself? Then go for it.



## Look into My Eyes

It's been said that solitude is an interesting place to visit, but a terrible place to live. Create a life where you have the option of friendships when you want them.

Here is a useful hypnotic script to help at the beginning of a friendship:

Every day you notice a pleasing little something about yourself that you weren't aware of before. What you see adds to your self-confidence. You are comfortable with yourself.

You are confident about yourself. During a social encounter you have no interest in thinking about yourself. You are busy focusing on the other person. All your energy will go toward the other person. You will be concerned about the other person. You will really listen when the other person speaks. Your warmth will be obvious. You will have a good time while chatting. You are okay just the way you are.

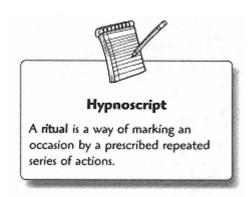
### Keeping Friends

It's difficult to keep up friendships. But, some people manage to have lots of friends and somehow those friendships last. Do you have any lifelong friends? You're more likely to if you returned to settle in your hometown. Have you heard about friends who have annual reunions? Do you know anyone like Lenny, who has been in a poker game with the same people for the last 16 years? Or do you know anyone like Sheila who goes shopping for summer clothes every June with her college roommate? Sheila is 50 years old.

< previous page

page\_178

next page >



These examples are all friendships that are maintained by *rituals* a certain time of year, a certain activity. Whether it's a weekly card game or a monthly garden club meeting, when you weave social contact into your schedule, you maintain friendships.

Do you have friendships you wish to maintain? Think about establishing daily, weekly, monthly, or annual rituals. You might want to e-mail a certain friend every day, go to religious services with another every weekend, meet yet another friend for lunch once each month, and plan an annual vacation with another friend.

Think of particular family members, friends, and neighbors to include in your plan and invite them to participate in your selected rituals or activities. At the conclusion of that encounter suggest doing it again at regular intervals.

Here's a chart to help you formalize your friendship rituals; please add your own items.

Friendships Rituals Worksheet (continued)
Monthly
Visit:
Call:
Goto:
Annual
Tickets to:
Travel to:
Visit:

Rituals such as these can continue for a lifetime and maintain friendships forever.

## **Social Situations**

Social situations range from going to a restaurant with one or two friends, to attending a gala event for hundreds. You may be more relaxed in one kind of situation but not in another. Some people prefer the intimacy of a small group; others like the superficial socializing at a large gathering.

Try to figure out the social environment in which you do best. Some people thrive in a dance club, others in a university club. Some are at their best in a bowling alley, others out on a boat. Some prefer a classroom, others a boardroom, still others a poolroom. Put yourself in the atmosphere that brings out the best in you.

#### *Intimate Gatherings*

When you are preparing to be with just a few people it's a good idea to hypnotize yourself (see Chapter 24, "Do-It-Yourself Inductions," and Chapter 25, "Do-It-Yourself Scripts," to learn about self-hypnosis) and read the following suggestions:

<sup>&</sup>quot;It will be easy for me to give compliments and to ask questions.

<sup>&</sup>quot;I will be thinking about the others and not about myself.

<sup>&</sup>quot;I will assume the others are shy and I will try to make them feel comfortable.

Preparing in advance, with hypnosis, will make a big difference. You'll actually enjoy yourself!

# Large Crowds

To shine at a social occasion where you will be one of many, please hypnotize yourself and visualize the upcoming event. Notice everything about the scene in your mind. Use your senses and smell the aromas, hear the sounds, see everything all around you, feel the weather (or the temperature indoors), and become totally involved in that scene in your mind. Then tell yourself:

- " I am feeling comfortable and calm.
- " I am self-confident.
- " I smile, I have poise, I am at ease.

Listen to yourself as you speak to others. You are speaking in a positive wayno complaining, no criticizing.

# Tell yourself:

- "I have something to offer. My opinions count.
- " I am enthusiastic.
- "I am concentrating on the task at hand, which is socializing.
- "I am thinking about the people around me, not about myself.
- "No one is here to examine me. No one is interested in judging me.
- "My words, my comments, are well received.



#### Focus On This

Do you work out at a gym? That's a great place to practice your social skills. You can speak to someone, practice making conversation, and then when you've had enough just start huffing and puffing and they'll move away, assuming you're too winded to speak.

Practice some of these hypnotic suggestions when you're doing casual, everyday activities, and you'll see the difference they make. You'll know then how powerful hypnosis will be when you're going somewhere special or planning for a new experience.

The more you concentrate on helping others, the less you'll be involved with yourself. Volunteering to help anyone, anywhere, is a good experience in focusing on the other person. When you play down your importance in favor of the other person or the activity you are doing, you play up your ability to be relaxed and at ease.

What about socializing on the Internet? Here's the good news and the bad news.

Good B
Meet interesting people M

Can practice social skills Opportunity to open up without feeling vulnerable

Bad
May meet people who are up to no good
Cannot practice skills in person
No practice in opening up in person

Chat rooms do serve a purpose, but I suggest you enjoy them in addition to, not instead of, face-to-face communication.

# Serious Shyness

Bonita came to my office complaining that the other mothers in her son's school think she's aloof or indifferent. She is terribly ashamed, she said, because she doesn't feel cold or distant at all. She feels terrified. She said, "I am always self-conscious. It's too much of an ordeal for me to say 'hi' to someone, no less engage in conversation. I tremble a lot. I'm a big disappointment to my husband but I just can't help myself."

Bonita tries to avoid any situation where she'll have to speak; she is certain she'll make a fool of herself. She knows her fear is excessive, she tells herself it is unreasonable, and yet it persists. She knows the truth, which is that she never has made a public spectacle of herself.

Bonita explains, "I think everyone else is perfect. They are competent and I am a loser. I'm sure everyone notices my hands sweating so I try to keep my hands behind my back and that makes me look very strange."



## Look into My Eyes

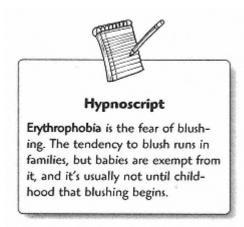
In a survey taken in St. Louis, 500 men and women were asked if they avoided certain activities because of fear or embarrassment. Twenty-one percent said they avoided public speaking, 17 percent avoided eating in restaurants, and 3 percent avoided writing in public. All hid their fears from those outside the family.

During the hour in my office Bonita made no eye contact with me, spoke so softly I could barely hear her, and apologized for talking too much (she wasn't), for arriving late (she didn't), for complaining about "nothing" (she wasn't), and for taking up space in my driveway (that's what it's there for).

Bonita confessed that she drove to my office, although she lives in walking distance, because she's afraid of facing oncoming pedestrians. At one point during our interview I asked her what she was thinking of. She replied, "I probably didn't smile enough when you introduced yourself, and I don't know if I'm supposed to look at you and for how long I should keep my eyes on you when I do."

Bonita suffers from social phobia. It is a real disorder, classified as an anxiety disorder, and there are

several variations to it, including being afraid to eat in public and being afraid to make a telephone call. I had a client who was afraid to drive for fear her car would break down and then she'd have to talk to a tow-truck driver. Her fear was not only of speaking to the stranger (the tow-truck driver) but of having others watch her while she did so. Her assumption was that she would say or do something to embarrass herself.



Eye contact is a major problem for all social phobics, as is the pervasive fear of acting like a fool.

Bonita embarrasses easily and suffers from *erythrophobia*, the fear of blushing. She will avoid most any public circumstance to escape the possibility of someone noticing her turn red. Like Bonita, most social phobics are perceived as being snobby, not as being scared to death.

Social phobia responds to several different treatments. Medication is very successful and psychiatrists know just what to prescribe. Behavior therapy works, too. Hypnosis is often the last resort, and yet the results are impressive.

Bonita's hypnosis sessions deal with the fears that all people who suffer from social phobia have:

- "Fear of speaking to strangers
- "Fear of speaking to authority figures
- "Fear of being humiliated in public
- "Fear of being criticized
- "Fear of being watched while doing a task

We also deal with her physical symptoms:

- " Blushing
- " Trembling
- " Perspiring
- "Resounding, rapid heart beat

The hypnosis treatment is spread over several months. That way she has time to get accustomed to her gradually changing behavior. I hypnotize her to go into a fairly deep trance, and then ask her to visualize herself in certain situations. Eventually Bonita is able, in her mind, to see herself asking other moms in the community when the next parent-teacher conference will be held. We worked for well over an hour to

accomplish this; it was extremely difficult for her to see herself approaching someone and initiating conversation.

At the end of the session Bonita was exhausted. It was very hard work. With one exception the entire time was spent on visualization. The only hypnotic suggestion I gave her, at the end, was that she would be able to accomplish in real life that which she visualized: *You will find it possible to speak to other moms and when necessary to ask them for information or exchange information with them.* 

In subsequent visualizations Bonita saw herself:

- "Asking her aerobics instructor if she is entitled to a credit for missed classes.
- "Finally attending an aerobics class.
- " Eating at the snack bar in the health club.

I wanted to "immunize" Bonita from the criticism she so feared. In her mind I asked her to see herself in class exercising to the music. When the teacher instructs everyone to turn to the right, I ask Bonita to see herself inadvertently turn to the left. She is deeply hypnotized and says:

Bonita: *No, no, I can't.* (She shakes her head and she frowns.)

RT: Everyone in the class is turning right. You are having fun. You are enjoying the exercise. You are making a common mistake. You are turning to the left. Please watch as you do that.

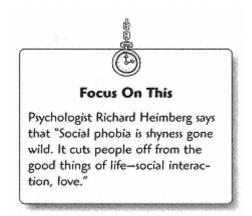
Bonita: I see myself falling to the floor. I am so embarrassed. I can't go on.

RT: Look around you, from your spot on the floor. No one is paying attention to you. They're all focused on themselves. In fact, if you look closely, you'll see a couple of the people in the class are doing the steps all wrong. Look and spot that while you stay on the floor.

Bonita: (Long pause.) Well, maybe one woman is a little off. Another is winded so she's stopped. But everyone else is keeping up and doing everything right.

RT: Please watch yourself stand up and get right back in to the rhythm. Join in now.

Bonita: (Nods, smiles.)



We repeat this five times. Each time Bonita sees herself doing something that is potentially embarrassing and each time she survives. It becomes easier with practice.

Many actors and actresses suffer from painful shyness and originally went into the theater to help overcome their fright. How does acting help? It takes the spotlight off you and puts it on someone elsethe character you're portraying.

Bonita and others with social phobia can take a cue from show business. They can learn to act "as if." Acting "as if" means that when Bonita enters the snack bar she acts as if she loves eating in public. She concentrates on playing that role, which deflects her attention from herself. Acting "as if" is a way to fake it until you make it. This is a useful strategy for everyone, not only shy folks. You can incorporate an act-as-if statement into your personal hypnosis script for socializing.

Eventually, acting "as if" begins a habit and it becomes your preferred mode of behavior.

Hypnotic Suggestions to Enjoy Socializing

In addition to the suggestions throughout this chapter, you will benefit if your hypnotist reads you the following script:

- "You have what it takes to socialize and to succeed at socializing. Please visualize yourself in a particular social situation. Perhaps you are with someone you just met, someone you do not know well, at all.
- "Notice how relaxed you are. Socializing is easy for you.
- "Look at your faceyou're enjoying yourself. You are listening carefully and then when it is your turn to speak watch what you do. You speak with ease and confidence.
- "You are listened to. You are respected. You are admired. You are understood. Congratulations, you're a social person.
- "Now you may leave that social scene and put yourself, in your mind's eye, in your home. You are anticipating a social event. You've just dressed for it. Soon you'll be on your way. You are looking forward to this event.
- "From this day on, each time you anticipate a social situation you will be happy. You'll be looking forward to an interesting experience. You'll look forward to learning something new, to meeting someone new, to having a new adventure.
- "You will eagerly look forward to social situations. You will not be tense. You will be relaxed. You are feeling calm and comfortable, relaxed and at ease as you think about the event you'll soon be attending.
- "Now that you know how capable you are and how competent you are you may begin to leave hypnosis for today.

Now your hypnotist will take you out of hypnosis in his or her customary fashion.

Please use hypnosis. Hypnosis will make you a winner and you'll have a wonderful time socializing.

< previous page

page\_185

next page >

# The Least You Need to Know

- Friendships are important for your health.
- ➤ If you were born shy you can learn how to overcome your shyness.
- To succeed in a friendship it's important to focus on the other person, not on yourself.
- Serious shyness is called social phobia. It can be helped with hypnosis, and there is medication for it, too.
- Hypnosis can help you act as if you are enjoying yourself in a social situation, and soon enough you do enjoy yourself.

Chapter 14 Becoming Game at Your Game



# In This Chapter

- Sports psychology
- Improving your game using hypnosis
- Hypnosis to get in the zone
- Hypnosis for quiet competition

Can a hypnotist help you win your game? The results are in and the answer is *yes!* Mental rehearsal, visualizations, and hypnotic suggestions for focus, give you the extra edge. Your mind comes along with your body. Wherever you go, your thoughts and attitudes go with you. Your body is influenced by your mind, so it's not enough to train only your body.

Whether you're a weekend tennis player wanting to improve your backhand or a professional golfer wanting to improve your swing, hypnosis can help you.

If your game is indoors and quietbridge, Scrabblehypnosis can sharpen your mind, focus your attention, and give you a competitive advantage. Read this chapter and find out why the Jeopardy contestant came for hypnosis. (It's not what you think.)

# Hypnosis on the Field

Iwan Thomas of Wales is about to begin the race that he will win. Before he starts running he gently touches his left ear. Did you catch that subtle movement? Those in the know were looking for it.



#### Focus On This


Bob Reese says that the only drawback to hypnosis is its image. "I often wish I could call it a highpowered visualization technique, and not mention the term hypnosis because that scares too many people. After they experience it and benefit from it, then I'd tell them they were hypnotized."

In previous races Mr. Thomas had been distracted by the runners on either side of him. This time he paid no attention to them. In previous races Mr. Thomas was distracted by the clamor of the crowd. This time he heard nothing. All he had to do was touch his ear and his posthypnotic suggestion kicked in. My guess is that the suggestion was: "You will focus on yourself and ignore those around you."

Bob Reese, for decades the New York Jets' trainer, uses hypnosis with his clients. Some are athletes, some are other professionals who must perform under pressuremusicians, executives, dancers.

It wasn't too long ago that *sports psychologists* were consulted by team members under cover of darkness. Admitting the need for help was considered a sign of weakness, certainly not the image an athlete wanted to project. Today, sports psychologists are employed by college teams, recreational athletes, professional teams, Olympic athletes, and businesses and corporations, too. Mark McGwire has worked with a sports psychologist since 1991, and a large percentage of golfers on the major tours work with sports psychologists or hypnotists. At the Summer Olympic Games in 1996 in Atlanta, trainers, hypnotists, and coaches all worked together.

Hypnotists are crucial members of athletic teams. Baseball coach Barry Ward of Oklahoma State University says, "By combining mental training with technical training the players have the opportunity to establish a consistent, peak performance every time they step on the field."



### Hypnoscript

Sports psychology is the study of the psychological and mental factors that influence performance and the application of that knowledge to real-life situations.

Sports psychologists help with:

- "Building team cohesiveness.
- "Stress management.
- "Goal setting.
- " Mental rehearsals.

"Increasing concentration.

It's hard to imagine that these areas used to be managed by the overburdened coach, or not attended to at all.

Many sports psychologists use hypnosis, and many hypnotists accept athletes as clients because hypnosis:

< previous page

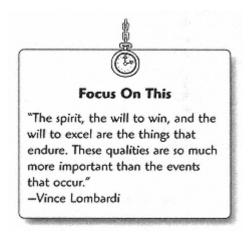
page\_188

next page >

- "Improves performance.
- "Helps relieve pain from injuries.
- "Increases competitiveness while easing the pressure of competition."

Hypnotists ease the pressure of competition by encouraging their clients to focus on competing with themselves. By setting increasingly higher standards of personal performance, through visualizations, the player competes tougher, but with less pressure.

The effectiveness of hypnosis on athletic performance has been scientifically documented. One study took 24 college basketball players (12 male, 12 female), interviewed them, and gave them individual and group sessions with a hypnotist. They received suggestions for playing a better game and for visualizing themselves winning. When shooting scores were compared with the scores of a comparable group of players who were not exposed to hypnosis, the hypnosis group showed consistently higher scores.



Many of the athletes I work with are very talented; they are truly excellent. The problem is that their competitors are just as awesome, just as talented. The winner will be the one who has best access to that talent, the one who can harness it. When you get to the professional level, every team member is superior, otherwise they'd still be in the minor league or on a farm team. Psychological skills make the difference between those who are very good and those who become superstars.

If a ball player is in a slump and then starts to see himself as a failure, it's my job to change his image of himself to a more realistic one. Sometimes I use age regression to remind him of his previous successes. In slumps a player loses his ability to play automatically.

Something interferes with the motor skills that are already established. The player must find a way to return to his center and become internally focused. Hypnosis can do this.

#### Visualizations

When he worked with the New York Jets, Bob Reese was impressed with the power of hypnosis in controlling the chronic pain of his players, but he became truly hooked on hypnosis when Dennis Byrd, a defensive end for the New York Jets, was recovering from a frightening injury. Says Reese, "Dennis Byrd did it for me. After a collision on the field he was paralyzed from the neck down. The doctors said he'd be lucky to be able to feed himself breakfast in two years. But Dennis said he was going to walk out of that hospital in a few months. No one thought it could be done, except for him.



# Look into My Eyes

Be careful not to blame the victim. Sometimes recovery is not possible. There is such a thing as bad luck, and there are bad genes, so there'll always be people who will not recover. It's important for them to understand that it's not their fault that they can't overcome their body's limitations.

He focused on his goal and in three months he walked out. That cemented it for methe power of goal setting and visualizing."

Hypnosis helps with setting your goal and with achieving your goal. Of course, it's not foolproof; this is real life, not a movie, and there's only one Dennis Byrd. Trying your best is what it's about. Bob Reese tells his athletes, "There is no guarantee that if you create a vision it will happen. There is a guarantee that if you don't have the vision it will never happen."

Scientists have proven an amazing fact: When people visualize themselves performing an activity, changes occur in the muscle groups that would have been activated if they had actually performed that activity.

This means that in your brain a neural pattern can be created either by a physical action or by a mental process. Impulses are sent by your brain to the appropriate muscle site when you visualize yourself performing an action.

When you alternate periods of mental practice with active training, your results are as good as, or even better than, active training by itself for the same amount of time. Even more impressive is the news that actions learned by visualization are better retained than actions learned by actual performance.


Visualization, along with a formal hypnotic induction, produces significant improvement in performance level. Visualization, with or without a formal hypnotic induction, is now an established part of athletic training.

Hypnotic Suggestions for Your Game

The general suggestions that I find most useful to improve athletic performance are:

- " You will adhere to a strict practice schedule.
- "You will consistently think in a positive way.

If I could give only two suggestions, those would be the ones, and I encourage you to use those as part of your script for enhanced performance. Players do have individual needs, problems, and situations that we talk about during their interview and address with additional hypnotic suggestions.



Milton Erickson, the renowned physician/hypnotist, believed that he could predict winners and losers when watching a sporting event by observing the unconscious behavior of players. He said that potential winners appeared to have their own inner focus and sense of direction. He could spot the potential losers because they fell into step behind the winners. Erickson said that during the preliminary warm-up exercises those players who followed others were the ones who turned out to be the losers. Erickson knew that the mind controls the body.

According to researchers at UCLA, athletes must enjoy both practicing and playing their game in order to keep up their motivation. Enjoyment comes from

- " Mastering skills.
- "Improving performance.
- "Winning competitions.
- " Receiving praise.
- "Working with peers.
- "Getting audience recognition.

Hypnosis can help the athlete achieve all of thesewith a simple suggestion such as "You'll have fun with your teammates during the next practice," or "Remembering how you feel when the audience applauds is enough to maintain motivation."

If athletes are motivated only by winning, they're likely to drop out when their chances look grim. But if they are focused on having fun and learning new ways to play the game, they'll stick out the tough times. I sometimes give an athlete the hypnotic suggestions, "You will measure your success by your daily improvement," or "You'll notice that you're having a good time."

Billy is a runner who comes in for occasional hypnosis suggestions when he feels his motivation waning. We find a goal that will be easy for him to accomplish and use that as his first hypnotic suggestion. Then we begin visualizing and suggesting incremental improvements. By the end of the session Billy is seeing himself running at a faster pace and covering a longer distance. The final hypnotic suggestion I give him is, "You will be proud when you have mastered the task of running to the end of the boardwalk in your best time."

Billy regains his enthusiasm for running by focusing on daily increases in distance and then improving his speed.

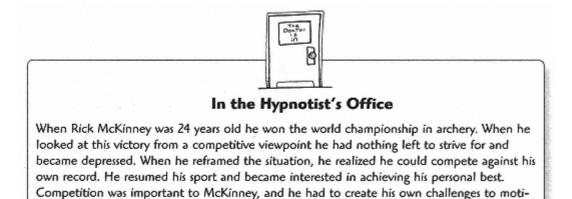
Hypnotic suggestions vary according to whether the sport is one that relies upon skill or upon effort. Of course, all athletes need huge amounts of both skill and effort. But, every sport does favor one over the other.

Among the sports that primarily rely upon skill are diving, gymnastics, golf, and team sports such as baseball, football, basketball, hockey, and soccer. Casey Stengel, baseball manager, once said, "I was not successful as a ballplayer, as it was a game of skill."

Among the sports that primarily rely upon effort are running, weight lifting, swimming, and biking.

If you participate in a skill sport, you know that trying harder doesn't help you. Your muscles have learned what to do and they do their tasks automatically. Practice has taught them what to do and how to do it. It is not necessary for you to pay conscious attention. In fact, paying attention can make things worse. If there's lots of competitive pressure you may find yourself attending to what you're doing and that will detract from your performance. You can use the hypnotic suggestion, "Ignore the fans, ignore the competitors, act as if this is a practice."

If you participate in an effort sport, the pressure of competition can help you. Public scrutiny makes you try harder and you will run faster or pedal harder. You can use the hypnotic suggestion, "Listen to your fans as they cheer you on."

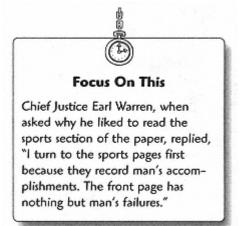


vate himself and to try harder. It worked. When he was 31, he won an Olympic silver medal.

#### Peak Performance

You may call it being in the zone or on a roll or going with the flow. You know what I mean. It's that fabulous feeling when everything you do is right. It's why you went out for sports in the first place. The characteristics of this state are similar to those of hypnosis. You know you are in the zone when:

- "You are alert and energetic, but calm.
- "You believe in yourself and know you are a winner.
- "You are totally absorbed in what you are doing, oblivious to everything else.
- "Your body is on automatic and seems to know what to do by itself, with no advice from you.
- "You're enjoying every minute of this activity."



Peak performance and being in a hypnotic trance, for some people, are one and the same. Practicing going in and out of trance is useful. It gets your mind familiar with the state you want to achieve when you are on the field. Hypnosis can prepare you for your athletic event by mentally rehearsing your moves.

## **Football**

Do you remember Jim Taylor? He was the NFL's Most Valuable Player in 1962. A fullback with the Green Bay Packers from 1958 to 1966, he is one of the "greats" and is in the Pro Football Hall of Fame. Jim Taylor graciously took time away from his busy life (he plays in more Celebrity Golf Tournaments every year than most of us ever watch) to speak to me about his use of visualization and mental rehearsal.

RT: Were there any hypnotists around for you or the other players? Did anyone develop training scripts or visualization scripts for the team? How did you guys mentally prepare for the game?

Jim Taylor: Nobody ever spoke to me about hypnosis scripts. The way I prepared for Sunday's game was that on Friday night and Saturday night I would fall asleep visualizing all possibilities.

RT: How did you see all those possibilities?

Jim Taylor: By confronting pressured situations in my mind. Out on the field is not like the blackboard. At bedtime, falling asleep, I did not see the blackboard, I saw the field in my mind. I did a lot of visualizing.

RT: *Did the bedtime visualizing help you?* 

Jim Taylor: Sure. You never know what your opponents are going to do. They're trying to confuse you. Football is a spontaneous game, you have only a few seconds to execute a new play. It helps if you already did it in your mind.

RT: What else helped you mentally?

Jim Taylor: Concentration. For the execution you need concentration. I used to love to get the ball at the time of most pressure and intensity. I thrived on the pressure. It was my way of being right up there with the toughest and the best. If I was confronted with pressure enough times, then I'd be comfortable with it. Those highly pressured situations are the ones that bring out the best in you.

RT: What helped you concentrate?

Jim Taylor: I'd go through it all in my mindthe run, the pass, the down, the distance. And then on Sunday, coming out of the huddle, when there's only a few seconds to accomplish what you need to do, I could focus on every play. It was familiar to me. All that intensity; it's all about intensity. Intensity and concentration are necessary for every game.

Jim Taylor didn't need a sports psychologist or a hypnotist. He intuitively knew how to be a winner. The rest of us, alas, need the benefit of hypnotic suggestions.



# In the Hypnotist's Office

Athletes tend to respond very well to a particular deepening suggestion. Probably because they are so accustomed to using their bodies they go into immediate, deep trance when told to gradually tighten their arms, shoulders, and chest muscles. I count from one to five and ask them to get tighter and tighter with each number. Then I count backward from five to one, asking them to become more and more relaxed. Repeating the exercise twice, and then ending at number one or sometimes zero, produces a very deep hypnotic state. Athletes are usually pretty good at hypnosis to begin with because they have lots of experience in focusing.

# Skiing

Kerrin Lee Gartner, 24, won the Olympic Women's Downhill gold medal for Canada at the Winter Olympic Games in Mirabel, France in 1992. Her mental training coach, Terry Orlick, started working with Kerrin when she was 16 years old. Her talent for *imagery* has changed over the years.

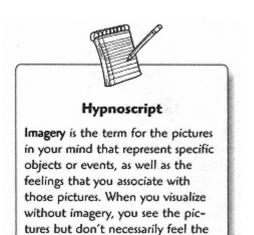
Kerrin: It used to be pictures in your mind, very much like watching a videotape. Now, it's more of a feeling. I can feel the feelings of skiing, and the motions. My thoughts almost turn into feelings.

Terry: Did you do much imagery in preparing for this race?

< previous page

page\_194

next page >



accompanying emotions.

Kerrin: I've been doing imagery of the Olympics for about four years, and have run it hundreds of times in my mind. So, by the time I actually had the race day run I had done it many times before; I just hadn't won it in reality yet.

Terry: How else have you benefited from using imagery?

Kerrin: When I had injuries, even when I was on crutches and in a cast, I kept doing my imagery. After recuperation, when I put my skis on, it was like I hadn't been off them.

Terry: You've told me that focus makes a difference for you. What do you mean?

Kerrin: My very best focus is when everything happens so naturally, I don't even think about it. The focus is so clear that I shut off my thoughts. I just trust myself and believe in myself. When you've already prepared for years and years, all you do is go; it's very natural. You're very relaxed. There are many words to describe that kind of focus. There's auto pilot, connection, tunnel vision, there's just being 100 percent focused. It turns from thoughts to feelings to natural motions on skis. You don't see anything. You just naturally do what you do.

Terry Orlick had this to say about mental training: "Like all great performers Kerrin Lee Gartner overcame many obstacles to reach the top of her field. In addition to her positive attitude, strength of character, and passion for skiing, it is her commitment to work, every day, on the mental aspects of her performance that are an inspiration to all who have visions of excelling. It's those little steps, executed with passion and persistence, that take you to your dream."

Another skier, Jean-Claude Killy, is a three-time gold-medal skier. For one particular race, which turned out to be one of his best, he never practiced on that slope. He was recovering from an injury and was not well enough to ski until the actual event. However, he told a surprised audience, he prepared for the race every day by skiing it mentally!

# Golf

A golfer is a hypnotist's delight because the game is dependent upon concentration. Mental rehearsal and focusing techniques are perfect golf companions. Several of my colleagues have moved from the office to the fairway because of the satisfaction they derive using hypnosis to improve a golfer's game.

Tour-level pros, including Tiger Woods, Tom Kite, and Nick Price, consult sports psychologists, and so do weekend players, too. What can hypnosis do for your game?

- "Relaxation techniques can block out noises and any disturbing, irrelevant thoughts that might impede your game.
- "Hypnosis techniques can increase your concentration. Focusing on the here and now is crucial to the game."
- "Hypnotic suggestions can remind you that your brain and nervous system are capable of performing the skills they know without any interference from you. You learn to go with the flow and leave your conscious mind out of the strokes.
- "Hypnosis can teach you rituals to do in the down time, to stay calm."
- "Hypnosis can train you, with mental rehearsals, to swing the club in a predictable way over which you have full control.



Psychologist Steve Hendlin, Ph.D., who specializes in helping golfers improve their games, says that "Golf's slow pace means there is a tremendous amount of time between shots in which to scare yourself."

Arthur, a weekend golfer, declared he was ready to graduate from "hypnosis school"his term for our golf-oriented sessions. When I asked how he knew it was the right time to do it on his own, he replied, "I'm finally able to step out of my way."

A UPI report from England about the British Open Golf Tournament quotes Gary Player's victory statement: "By using self-hypnosis I put myself in a state of perfect concentration and was confident all the way." Carol Semple, the player who won the British Women's Open Championship said, "Thank you to my hypnosis cassette tape."

### **Gymnastics**

Some sports can be perfected by going from slow to fast. For instance, you can accustom your legs to running by first walking and then jogging. You can Rollerblade timidly on flat pavement before zooming in and out of traffic or negotiating hills. But what about gymnastics? You can't do a slow flip, but you can visualize it.

At Stanford University a professor of psychology with a special interest in hypnosis teamed up with the coach for the United States' men's gymnastics Olympic team to test the effectiveness of hypnosis in perfecting gymnastics routines. Here's how they helped one of the athletes.

Gymnast A had been working on a particular routine for over a year! It was a double backflip layout with a full twist. He consistently started his twist before the beginning of the second somersault. Although he reviewed his tapes, used visualizations, and practiced daily, he could not master this. Then came hypnosis.

After induction and deepening, he entered a very deep trance and was given the suggestion that he would be able to speak. (It's always possible to speak while in trance,

but some people need extra encouragement because they feel so mellow that they prefer not to make any effort, and speech requires some effort.) He was instructed to describe all the motions his body would have to make, from beginning to end, in order to do the routine. While he spoke he was to see himself do it in slow motion and feel himself do it. After doing it perfectly in slow motion he was instructed to repeat it several times, each time quickening the pace and feeling it more. Eventually, he was to visualize it at full speed with no talking. The first few times he did this latter step there were some hesitations and mistakes. He repeated it until it was perfect. Then he repeated the perfected visualization several times.



#### Focus On This

Even though you're told that practice makes perfect, there's another factor in learning a new activity. That factor is time. Tests show that it takes five to six hours for the brain to establish neural links that will hard wire that new skill into your brain. Don't confuse your brain by introducing another new activity which could interfere with the first one being imprinted.

Gymnast A created an automatic performance and his muscle action was apparent to the professor and the coach in the room. The following day, for the first time after a year of practice, he was successful!

# Weightlifting

When power lifters are given suggestions to focus and concentrate they usually improve by 15 percent. But not all of them. It seems that some already are at their maximum physiological limit. Very experienced weight lifters will get no benefit from hypnosis because the years of training have enabled them to reach their potential. If you are not at your maximum, by all means go to a hypnotist for one session of improved lifting. You'll be astounded at the results.

## **Indoor Games**

I've hypnotized a Scrabble tournament player to pay no attention to distracting noises, and a bridge player to have a sharper memory. Chess players are known to utilize hypnosis for enhanced concentration. A sixth-grade boy, Matt, once came to be hypnotized to perform his magic tricks at the school fair. He benefited from these suggestions:

- " You'll be calm.
- "You'll remember the sequence of steps for each trick.
- "You'll slowly and carefully concentrate on every move you make.
- "You won't give in to the temptation to divulge your secrets.

Matt told his parents that the hypnosis worked well for the magic tricks, so he tried hypnotizing himself with those same suggestions whenever he played Clue or Monopoly. He said it worked; his actions were more deliberate than usual and he stopped his old habit of inadvertently revealing his strategy.

# Jeopardy!



# Focus On This

Jeopardy! tests three things: how much information you have accumulated over your lifetime, how quickly you can recall that information, and how calm you remain while 30 million viewers watch you compete. Hypnosis can help with all three!

It was fun hypnotizing Barbara before she left for California to appear on the game show *Jeopardy!* She had successfully used hypnosis many years ago to stop a  $2\frac{1}{2}$  pack-a-day cigarette habit. She entered the office saying that she felt competent, after all she had passed the qualifying test to be a contestant. "But," she said, "the pressure of playing in front of cameras in a real studio might cause me to be a scared rabbit. Can you help me reinforce my positive thoughts and personal strengths?"

We wrote a script saying:

- " Stand tall.
- " Smile.
- "Remember how good you felt at the tryouts."
- "You will have easy access to all the information you know.
- " It's going to be fun.
- "You will have quick thumb action! (The suggestion I thought was most important.)

I am pleased to say that when the announcer called, "Now entering the studio audience, a computer consultant from New York, Barbara " I saw her standing tall, smiling, and looking like she was prepared for fun. Barbara played three games, was a two-time champion, and won \$24,000!

## The Least You Need to Know

- Hypnosis is useful for improving performance in sports and games.
- Sports psychologists and hypnotists are important members of athletic teams.
- Visualization can create a brain-to-muscle connection.
- ➤ Hypnotic suggestions can motivate you to practice your sport, and enjoy it, too.
- Peak performance is similar to the trance state.

Chapter 15 Throw Out the Viagra



# In This Chapter

- ➤ Where do your sexual attitudes come from?
- ➤ Hypnosis for a better sex life
- Use hypnosis to think big
- > Too much of a good thing?

Kings have abdicated their thrones, mothers have sacrificed their children, dads have left their families, corporate officers have fled their companies, and heads of state have ruined their reputations, all for sex. Do you ask yourself, "Am I missing something?"

Sex is extremely powerful. It causes some people to suspend good judgment. Of course, if you're lucky, it causes you to feel really happy and content. If you're not that lucky, please read on, because hypnosis can help you improve your sex life.

## Mixed Messages

Cultural context makes a difference. Your religion will give you some messages about sex, and so will your friends. Your social circles may be of the "let's have fun in our California hot tub" variety, or of the "no sex and proud of it" style. Some people are socially, emotionally, and psychologically ready for a serious sexual relationship when they're very young; others don't reach that maturity until they're ready to retire.

The clients who come to me for hypnosis for sexual issues all have different agendas. They each have information that they're certain is accurate, and they wonder why their sex lives aren't perfect. Here's a sampling of some of the "facts" they tell me:

- "Sex is good for you; if you don't do it you can become very ill.
- "Sex is bad for you; if you do it you can get a fatal disease."
- "Don't do it before you marry.
- "Don't marry the only one you ever did it with.
- "You should enjoy it.
- "You should pretend to enjoy it.
- "You should pretend you don't care about it.
- " It's not normal to have a sex life after age 65.
- "It's not normal to have no one to have sex with; I'm only 72.

We all have the same human body but receive different sexual instructions. Our information may come from our families or from the experts. In America we have no lack of sexual authorities. Sigmund Freud was sure he knew the answers; then came Alfred Kinsey and the Kinsey Report with its own brand of expertise; and then came Masters and Johnson with their unique research.



#### Look into My Eyes

Times change, and the definition of acceptable sexual conduct changes, too. Today you can get arrested for behavior that just a few years ago brought you compliments. Fear of sexual abuse allegations forbids a teacher or camp counselor from putting a comforting arm around a crying child. Increased sensitivity to sexual harassment forbids a male worker to call a female worker an endearing term in the workplace.

Ladies brought up in Victorian times were told to be dutiful wives and mothers and ignore whatever sexual desire they might feel. My client, Wendy, has the same body and sexual equipment as did those Victorian ladies. But, Wendy was brought up in America in the 1960s, burned her bra, chanted to government officials that they should make love not war, and watched porno movies as part of her undergraduate film studies program.

Wendy wanted hypnosis to help her adjust to a lowered sex drive. She was judging herself harshly for no longer being interested in long nights of passion. Nowadays she prefers to soak her feet, put on a flannel nightgown, and conk out before the nighttime news. She got the same hypnosis suggestion that I gave to one of my other clients, Joanne.

Joanne wanted hypnosis to help her accept her husband's ideas of lovemaking. They have a good relationship

and Joanne says she enjoys sex, but afterwards when she thinks about what she's done it bothers her. She referred to her husband most lovingly, and then added, "he's into some weird stuff." Because I've been in practice for decades,

< previous page

page\_200

next page >

I know that one person's idea of weird stuff is another person's idea of heaven, and yet another person's definition of boring. So, the questions I ask are:



#### Focus On This

Most people do not believe their parents have a sex life. Yet, Masters and Johnson proved that if you're in reasonably good health there is no physiological reason for stopping sexual activity with advancing age. Contrary to popular belief, the joys of youth persist into old age.

- 1. Does it hurt you?
- 2. Does it hurt him?
- 3. Does it hurt anyone else?
- 4. Does it frighten you?
- 5. Does it disgust you?
- 6. If you knew other people did it, would you enjoy it?

Joanne answered "no" to questions 1 through 5, and "yes" to question 6. Then I knew, without having a clue about the act she was referring to, that she'd be well served from the hypnotic suggestion that Wendy benefited from. They each were hypnotized and told:

- " Please accept yourself and your sex life.
- "The way you are feeling about sex now is the right way, for you, at this time.
- "Enjoy yourself, enjoy your feelings."

Even though we're at the second millennium and think we're sexually sophisticated, people still need reassurance that they can listen to their hearts.

# Improving Your Sex Life

Wherever you go, there you are. When you're in bed, your personality goes with you. Marty's feelings of sexual inadequacy were similar to his thoughts when he picked up the telephone"maybe they'll hang up on me"and when he walked onto the basketball court"maybe I'll embarrass myself." If you're self-conscious out of bed, you'll probably be self-conscious in bed. There's a simple hypnotic suggestion that will help you to feel comfortable in bed. It is:

- "Think about pleasing your partner."
- "Do not think about yourself. Don't ask yourself how you're doing. Think only about pleasing your partner."

These few sentences always help both men and women who feel concerned about their body or their lovemaking skills.

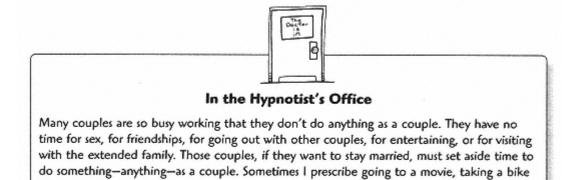
Years ago, a man might walk into my office to complain that his wife had too many headaches, and was simply uninterested in making love. Today, it is the wives who

are complaining about their husbands' lack of interest in sex. Hypnosis can remedy that. It usually requires that both partners reorganize their schedules.

How can you possibly expect your mate to be ready, willing, and able when the window of opportunity is only on Thursdays from 9 to 9:45 P.M.? I encourage couples to make appointments with each other for a sexual encounter. Although some couples object to that because they think sex should be spontaneous, statistics show that busy couples who wait for spontaneity are rarely awake and in bed at the same time. After we talk I give both husband and wife the suggestion that:

- "You will sit down with your date book and schedule a few hours to be with each other.
- "You will honor that time commitment.

These planned hours are often cherished as the only stress-free times in the week. Some couples begin with a glass of wine, and then add some music, in an effort to minimize the prearranged aspect of their rendezvous.



ride, or even going to the supermarket. It's important, too, for couples to socialize with

For some couples the bed becomes a battle ground. Their sex life is a microcosm of their relationship and the relationship is not all that good. Marriage counselors insist the relationship must first be worked on and then

comes the sex part. But, I've had some success with married couples who began by improving their sex lives,

- "Concentrate on pleasing your partner.
- "Try to figure out what your partner really wants and give it to him or her.
- " After you please your partner you will feel happy.
- "When your partner pleases you, you will show your appreciation in a very special way."

and the rest of the relationship soon followed. For such couples the suggestions I use are:

"After sex, you will notice strong feelings of emotional intimacy.

Couples who get these suggestions and actually put them to use find that their anger dissipates, and they are ready to let go of some past resentments. Pleasing your spouse in bed usually leads to pleasing your spouse out of bed.

Connie, a widow who recently remarried, came for hypnosis after realizing that her second husband had the same complaint as her first husband. They both said, "You're a great gal. I love you. Why can't you enjoy yourself sexually? You are very uptight." Our conversation went like this:

Connie: I grew up thinking only sluts had a good time in bed.

RT: Do you still think so?

Connie: No, my mind knows better. It's my body that hasn't received the message.

RT: Would you like to learn how to use your mind to control your body?

Connie: If it's possible, yes, I would.

RT: Hypnosis can make it possible. I'll explain it to you, and if you agree we can take care of your problem today.

Connie: You won't make me bark like a dog, will you?

RT: Misconceptions never go away. Of course you won't bark and I won't make you do anything. Hypnosis is a mutual, cooperative endeavor. If you'll lean back in your chair and focus your eyes on that drawer handle while I speak to you, we'll soon have your problem resolved.

Connie: (Leans, stares, listens to me.)

RT: While you stare, please listen to my words as I tell you that hypnosis is an interesting experience. You'll become aware of the gentle rhythms of your breathing as I speak, and you'll find yourself becoming more and more relaxed and rested. Throughout this experience you will be safe and secure. You will be calm and comfortable. You will have no thoughts on your mind. Instead, your mind will be delightfully light and carefree. Please give yourself permission to feel your body relaxing. Feel your body slowing down. Your mind is slowing down, too. Your muscles are slowed, your thoughts are slowed. You are calm and quiet. Quietly you are entering a deep state of relaxation. Your body is feeling heavy so heavy heavier and heavier. Your eyes are heavy, too your eyelids will close now.

(Now I do an eye-roll exercise for Connie to become even more involved in hypnosis.)

Remember the eye-roll susceptibility test from Chapter 1, "Mind over Matter"? Rolling your eyes back into your head is a way to determine your hypnotizability. Eye-roll exercises also can be used as an induction, to help you become hypnotized, and as a deepening technique to further your depth of hypnosis.

RT: Please visualize the number one. Good now, keeping your eyelids shut, please visualize the number two very good. Please visualize the number three and roll up your eyes as far as they'll goway back good; then please visualize the number four and roll down your eyes excellent.

Throughout this experience you will be able to speak, to hear, to move. You can awaken anytime you wish simply by opening your eyes. For now, though, we'll use our time to help you overcome your problem.

You don't even have to listen to me; your mind can do that all by itself. You just need to concentrate in your mind on something very pretty. [Connie appears to be deeply hypnotized.]

Please visualize a beautiful piece of fabric. It's soft and delicate and pretty. It's large. Look carefully at it and you'll notice it is a bed sheet. Please pay attention as you watch yourself place it on your bed and tuck in the sides and place some pillows on the bed, too . Good. Now please keep looking at that beautiful sheet and your beautiful bed while I tell you a story.

This story is about a girl who is on her first journey without her parents. She is on a plane, traveling to her grandparents' home in Florida. She's a bit nervous. She looks out the window and wishes the pilot would straighten out the plane. It looks tilted to one side. Then the captain makes his introductory announcement. The girl doesn't like that, at all. He should be paying attention to his job, not chatting. She wishes she could tell him to stop talking. Soon the flight attendant comes by to offer a snack. The girl is too nervous to eat and too nervous to say, "no, thank you," so she accepts the tray.

She looks around and wonders how everyone else manages to stay calm. She thinks and thinks and finally decides that [at this time, I change my voice tone and my speaking rhythm] sometimes you have to trust that things will go smoothly things will go your way and be right for you. And sometimes if you allow someone to follow their own method, their own rhythm, their own ways, you will soon be following your rhythm, doing what you need to do. It seems scary at first to let go and relax but worrying doesn't help After a while you can relax and let things happen automatically, and you don't have to try hard you can just enjoy each moment. It's reassuring to know how safe you are so safe that you can let your mind drift away, and feel all the pleasant feelings in your body. So relaxing so pleasant allowing your unconscious mind to experience everything it needs to experience allowing your unconscious mind to direct your body to safety and to happiness. Sometimes your body knows what it's feeling before your mind can figure it out. Sometimes your body knows that feeling calm and safe and happy and relaxed is a gift and you deserve a gift. You can forget to remember to be nervous. You can remember to forget to be nervous.

And now, the girl has successfully arrived at her destination. And now it is your turn to arrive at your destination. You are already in the bedroom, so just place yourself on the bed, in your mind's eye. You can be sitting up and fully clothed, that's just fine. Please nod your head when you see yourself sitting on the bed.

Connie: (Nods, still deeply in trance.)

RT: And now my words will tell you that you are supposed to let go and have a good time in your bed. You are entitled to fun in bed. You have the ability to have fun in bed. You no longer have a need to be vigilant. You can relax and let go. You are supposed to relax and let go. You will want to relax and let go whenever you and your husband are making love.

< previous page

page\_204



## Look into My Eyes

Remember that unless your sexual partner is your lifelong lover you must practice safe sex. Safe sex means there is no exchange of body fluids. Going to bed with one person whose sexual history you do not know is equivalent to going to bed with every one of his or her sex partners. Watch out!

And now please see yourself in your bed, in the morning, waking up next to your husband. Please feel the love in your heart. [Connie smiles.] Good, now watch yourself as you reluctantly get out of bed; you wish you could stay, but it's time for work.

And now in your mind's eye please visualize that piece of fabric, the bed sheet, and listen to my words as I explain that you know that you are supposed to have fun in bed. And every time you see a lovely sheet on your bed you will be reminded of just how enjoyable making love can be.

I begin reawakening and reorienting Connie. She takes a while to open her eyes and get going. She schedules another appointment for two weeks later. But Connie does not keep her next appointment. She calls to proudly announce that she does not need any more help!

# **Expanding Your Options**

Hypnosis can help you do more with less. As you already know, hypnosis is capable of getting your mind to control your body. During surgery, blood flow can be directed away from the surgical site, if the patient has been given such a suggestion while hypnotized. (See Chapter 19, "In the Operating Room," for more about hypnosis and surgery.)

In your regular, unhypnotized state you can become sexually aroused when you think about a particular person or a particular erotic situation. Among the things that happen to you during arousal is that blood flow is directed toward your sexual organs. You can control this blood flow by your thoughts.



#### Focus On This

"The last time I tried to make love to my wife, nothing was happening. So, I said to her, 'What's the matter? You can't think of anybody, either?""

-Rodney Dangerfield, comedian

You do not become sexually aroused by someone who does not appeal to you. It's only when that person has some attraction to you that your mind tells your body what to do.

It's your thoughts, words, feelings, and mental images that produce the changes in your body. If you're easily able to conjure up sexual fantasies you can easily put yourself into a state of sexual readiness. It's your deliberate focus on certain thoughts and images that does it for you.

< previous page

page\_205

What if you want to have sex but you're not sufficiently aroused? You can use hypnosis:

"To plant the appropriate images in your mind.

"To do an age regression to a time when you had the feelings you want to recapture.

"To give you suggestions about being open to pleasure.

"To relax, if tension is stopping you from enjoying yourself.

"To visualize yourself responding the way you want to.

Choose your hypnotic method from the options above and you'll solve your problem.

Luke arrived at my office upset and anxious. He was newly married and had not yet consummated the marriage. Luke was pleased that his wife was a virgin, but he was annoyed at himself for his inexperience. Usually, couples need a little experimenting time to get it right, but Luke seemed extremely nervous. I suspected there might be more to this, so I asked some questions:

RT: Are you comforted when you realize that everybody is unsure the first time they do anything? No one can do anything well until they've done it a few times. Practice will make perfect. Once you get started there'll be no stopping you. Why do you doubt this?

Luke: Because I'm probably different than most other guys.

RT: How so?

Luke: I'm not the right size.

RT: You mean you? Or your penis?

Luke: (Looking down and mumbling.) *Penis*.

RT: What makes you think so?

Luke: In high school, the only time anybody ever saw me undressed, the guys in my locker room pointed at me and said horrible things. (Pause) That was the worst day of my life. It amazes me that Anna loves me and agreed to marry me. I think it's because she doesn't know how I'm really supposed to be.

RT: Have you ever been to a doctor?

Luke: Yes.

RT: Did the doctor see you naked?

Luke: Yes.

RT: And did that doctor gasp in horror and recommend immediate treatment?

Luke: No.

RT: How come, if it's so apparent?

Luke: (Shrugs.)

RT: Do you think there's a possibility that the guys in the locker room were simply being sadistic?

Luke: (Shrugs.) I dunno.

RT: Is there a possibility that if that incident didn't occur you might be home now, with your bride, in bed?

Luke: (Thinks a minute or two.) Maybe.

RT: Would you be interested in erasing that scene from your mind, and, even better, replacing it with a positive scene?

Luke: How?

RT: Watch me. First I'd like you to tell me about that locker room scene. I'd like to know everythingwho was there, what each of them said, where you were and where they were, what the room looked like, what time of year it was, what you were doing right before you walked into the locker room, everything.



# Look into My Eyes

Sex is supposed to be pleasurable. It's not a task or a chore. It's not a competitive activity, and it's not a performance. Sexual activity is a mutually enjoyable act of sharing. Don't look to experts or, worse, to nonexperts to judge how you are doing. There is no judgment necessary. Pleasure your partner and express emotional closeness to experience good sex.

Luke: (He describes the scene fully and then agrees to be hypnotized. In trance he went back to the morning of the incident and slowly we worked up to his entering the locker room.) *I'm walking in now*.

RT: This time, you are standing tall and feeling pretty terrific about yourself. Nod your head when you see yourself like that.

Luke: (Nods.)

RT: Some of the guys are starting to talk to you. Watch yourself as you immediately take charge of the conversation. Now you are changing into your gym clothes. While they are watching, you look at their faces. They are in awe. You continue to stand tall and proud. The guys are all, every one of them, impressed with your body, with your physique, with you. Listen to them talk. Now, feel the feelings you have. This is your new reality. This is who you really are. Anytime you think about your body and your penis, in particular, you will remember how impressed the other guys were. But, you won't spend much time thinking along those lines. You have more important things to think about. You have a loving bride waiting for your attention. You'll be thinking about her.

Luke comes out of trance, our session soon ends, and about one month later he calls to make another appointment. He tells Jeanne, my secretary, "Now that I know hypnosis is not a scam, and it really works, I want to come in to talk about some other stuff."

## Too Much of a Good Thing

The National Council on Sexual Addiction and Compulsivity says it gets about 50 e-mails and 40 phone calls every week from people seeking help. Some psychologists think that sexual addiction does not really exist. They claim that what looks like sex addiction is actually an emotional disturbance, such as an anxiety disorder or a mental condition such as bipolar disorder. Nevertheless, there are people who feel out of control sexually, and their behavior lands them in trouble.

Certain environmentsWall Street, Hollywood, the music industrytend to attract employees who are risk takers. Risk takers at work are more likely to take sexual risks, too. Different companies have different standards of behavior. When one company president propositioned many female employees, he was quickly dismissed, while at another firm people laughed at their C.E.O. who behaved the same way. Nowadays, though, everyone is afraid of a lawsuit so sexual-addiction treatment centers are being established. The Meadows, an inpatient program in Arizona, says that among its residents last year were four Fortune 500 chief executives!

Hypnosis is useful for self-control, and can be used to treat sex addiction just as it is used for other addictions. (See Chapter 9, "Hypnosis to Stop Drinking and Drugging," for more about hypnosis and addictions.)

## Dr. Whipple Speaks



### Focus On This

To find a sex therapist or marriage counselor, contact the American Association for Marriage and Family Therapy (AAMFT) at 202-452-0109, or the American Association of Sex Educators, Counselors, and Therapists (AASECT) at 319-895-8407.

Professor Beverly Whipple is known around the world for her scholarly research on human sexuality. She agreed to chat with me about using hypnosis to have a better sex life.

RT: What does your research reveal? How can we all have more fun in bed?

Dr. Whipple: By focusing on a four-letter word that means intercourse. The word ends with the letter K.

RT: Oh, oh, this interview is going to be published in a book. Are you sure you're the great Dr. Whipple?

Dr. Whipple: Relax. The word is talk. I believe that good sex concerns far more than your genitals. It concerns communication that is dynamic and honest.

RT: The hypnotic suggestion for that one can be, "Talk to your partner. Communicate what you like and what you don't like. You will feel at ease talking about sex."

Dr. Whipple: Sexuality is about all aspects of youyour spiritual life, your emotional life, as well as your physical life. You know yourself better than anyone else knows you.

RT: So the next suggestion can be, "You are the expert on yourself."

Dr. Whipple: Yes. And you must take your time, and arouse yourself and your partner by using all your sensesfocus on smells and sounds. Use music or talk, flowers or perfume, silk or satinyou get the idea.

RT: And that suggestion could be "Engage your five senses, and don't rush."

Dr. Whipple: If your attitude about your body leaves something to be desired, work on changing your attitude.

RT: That's easy with hypnosis. Next suggestion could be, "Your body is fine just the way it is."

Dr. Whipple: If a man reaches orgasm too quickly and wants to slow down he'll make matters worse if he concentrates on slowing down. Instead, he should distract himself by concentrating on his partner's eyes or shoulders.

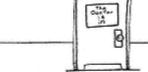
RT: So the next hypnotic suggestion could be, "Slow yourself down, concentrate on your partner, not on yourself."

Dr. Whipple: I think hypnosis is a good idea for enhancing sexual pleasure because it can help partners to be open to new experiences, to accept their body, and to focus on giving pleasure.

RT: I know one of the things you're famous for is discovering a part of the female anatomy that's particularly sensitive to stimulation. Can you talk about that?

Dr. Whipple: It's the G spot, named after Dr. Ernst Grafenberg who first described it. It's a spot felt through the front wall of the vagina that is extremely sensitive to deep pressure. My colleague, John D. Perry, and I wrote a book aptly called The G Spot, which tells about our research and how you can use it to enhance your sex life.

RT: Thank you, Dr. Whipple.



## In the Hypnotist's Office

Kathy wanted help with her sex life. She liked her boyfriend but didn't like the way he made love to her. When I asked what she told him, in her attempt to change the situation, she said, "Oh, I'm not comfortable talking to him about sex. I don't know him that well." I told Kathy she was not a candidate for hypnosis, but perhaps some counseling was in order. If you don't know your partner well enough to discuss intimacies with him, to talk explicitly about sex, you surely don't know him well enough to be in bed with him!

Suggestions for a Better Sex Life

Adding the suggestions derived from Dr. Whipple to those I've amassed from years of working with clients, I've compiled a list of the hypnotic suggestions I think are most useful for improving your sex life. Take this list to a hypnotist, or use it with self-hypnosis.

- "Your body is fine just the way it is.
- "Concentrate on pleasing your partner.
- "Enjoy yourself, enjoy your feelings.
- "Do not think about yourself. Don't ask yourself how you're doing.
- "Try to figure out what your partner really wants and give it to him or her.
- " Talk with your partner. Communicate what you like and what you don't like. You will feel at ease talking about sex.
- " Engage your five senses, and don't rush.
- " You are the expert on yourself.
- "To slow yourself down concentrate on your partner, not on yourself.
- " You are open to pleasure. You are relaxed.
- " In your mind's eye you can see yourself responding just the way you want to.

## Good luck!

### The Least You Need to Know

- Every generation invents new sexual ethics. Today's standards say you are supposed to enjoy sex.
- If you're self-conscious out of bed, you'll probably be self-conscious in bed.
- Busy couples need to set aside time for their sex lives.
- Hypnosis can help with many sexual issues, including problems of arousal and undoing a past sexual trauma.
- Dr. Whipple, a leading sex researcher, insists that the most important thing you can do is concentrate on pleasuring your partner.

Chapter 16 Children and Hypnosis



# In This Chapter

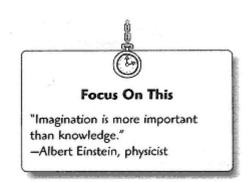
- Hypnotize your child with superheroes and fairy tales
- > Parents count, too, in a child's hypnotherapy
- Inducing hypnosis in children
- > How to make children feel safe and secure during hypnosis
- Self-healing for kids

Children are naturals when it comes to imagining things. They're accustomed to watching TV cartoons where animals speak, and they believe in Santa Claus and the tooth fairy. It's easy for kids to be hypnotized because they're accustomed to going back and forth between reality and fantasy.

Hypnosis can help children write better, play soccer better, and cooperate in the pediatrician's office.

## Imagination


Children are much more hypnotizable than are adults. When I work with some kids I don't even need to do a formal induction. I just talk to them about TV characters and before long they're in a deep trance. Of course, it doesn't look like a trance as you know it. Kids tend to wiggle around and usually they keep their eyes open.



Children who do best with hypnosis are ages eight through 13. In that age range they have fun with hallucinations during their sessions. They visualize animals that talk and superheroes who fly. Interestingly, children respond very well to the suggestions that are given, yet afterward, when I ask them a question about their experiences in hypnosis they have *amnesia* for the sessions. Unlike adults, who usually remember everything that is said to them, children remember little or nothing.

Children are comfortable with fairy tales and with superheroes, so the imagination of hypnosis is not strange to them. Children's affinity for hypnosis makes hypnotherapy a powerful tool for tackling childhood problems ranging from bed wetting, to test anxiety, to performance on the soccer field.

Saying No to "Yes, Master"



Some children approach hypnosis with misinformation. Typically, they believe that they will be put to sleep and be under the absolute control of an evil hypnotist. This misinformation usually comes from television. There's a children's program that portrays a mad scientist who uses a shiny ring to bring people under his spell. When his victims wear the ring they walk around in an obvious trance state, follow his instructions for embarrassing and antisocial behavior, and mutter, "Yes, Master."

Fortunately and ironically, the effect of such misinformation is usually more positive than negative because it arouses children's curiosity. They're intrigued by the magic of it. It's important that I inform the child that on television the power of the hypnotist is supreme, but in my office the child holds the power. I am the guide, coaching the child to use his or her mind's power to control his or her body.

## Parents and Hypnosis

You are an integral part of your child's treatment. Just as you would accompany your child to the pediatrician, so you should go to the hypnotist's office, too. As you learn about children and hypnosis you may decide to make some changes in your daily communication patterns with your children.

## Hypnotic Communications

Children regularly use imagination and fantasy. They seem to be in a ready state of susceptibility, and their minds are eager to absorb suggestions. Because children easily

absorb what you say, you need to watch what you say to them. It's as if your words can program your children without them being hypnotized. The very essence of being a child is being impressionable.

You can unknowingly hypnotize your child into believing the world is a bad place, dangers are everywhere, and failure is inevitable. Or, you can produce optimistic children who look at life as an adventure.

When you speak to your children you have the choice of saying something that threatens impending doom, or something that conveys your confidence in your children and the world around them. For instance, you can say something scary like, "Be careful, don't run, you'll fall," or you can be reassuring and say, "Have fun, I know you'll watch where you're going." You can tell your child, "I wonder how brave you can be today. Let's think of all the happy things you'll think of while you're in the dentist's chair," or you can say, "Let's go to the dentist now. Don't cry when he hurts you, you're a big girl."



#### Focus On This

"A torn jacket is soon mended; but hard words bruise the heart of a child."

-Henry Wadsworth Longfellow, poet



### Look into My Eyes

Words are powerful, particularly when they come from an authority figure. Teachers can imprint a lifelong viewpoint on their students' minds. When a teacher refers to a child as bright, that child incorporates brightness into his or her self-image and begins to act like that ideal. Unfortunately, a teacher can just as easily instill feelings of stupidity in a child.

Your words determine how your child will face new experiences. Your choice of words determines whether your child will look at the future with enthusiasm or with dread. You have so much authority as a parent that you don't necessarily have to formally hypnotize your child to achieve tremendous impact and influence.

## Parents in the Hypnotist's Office

I invite the parents to stay in the room with their child while I do the hypnosis. Younger children are encouraged to sit on mom's lap for the entire session. The advantages of parents being in the room are:


- "The child feels more secure.
- "Hypnosis is demystified for the parents, and they don't worry that their child is being traumatized."
- "The parent develops a positive attitude toward hypnosis, which is easily transmitted to the child."

Your hypnotist should encourage your involvement with your child's hypnosis. If you are forbidden to be present you are entitled to a good explanation. Parents can learn some simple hypnotic techniques by watching the hypnotist, your hypnotist should be willing to talk to you about when and how to use those techniques with your child.

I don't ask parents to come into the treatment room when I think the issues bothering the child might have something to do with the child's relationship with the parents, when the parents seem intrusive or highly agitated, or when the child is a teenager wanting to be independent.

I like to include the parents when I teach children how to do self-hypnosis. They need to practice often, and it's a good idea for parents to know what their kids are doing. I don't want the parents to think their child is holed up in his room putting spells on people, practicing a cultlike chant, or playing around with voodoo.

Matthew learned how to put himself into trance when he came for help before a citywide 8th-grade math test. His dad sat with us and observed what I did. Afterward Matthew did well on his test and on subsequent tests, so he knew hypnosis could work for him. His dad helped Matthew hypnotize himself before a big soccer game. It worked, too!



# In the Hypnotist's Office

Parents are usually wary of hypnosis at first. They almost challenge me to try to help their child, implying that the cure will never be found in hypnosis. Yet, when I work with a child whose parents are in the room with us, those very parents, who may have at first been skeptical, often ask, "Say, Doc, excuse me, but do you think while you're at it you can direct a suggestion to me? I'm having some trouble sleeping at night."

## Kids in the Hypnotist's Office

Children can be treated individually or in a groupsame as adults. The advantage of individual treatment is that the script can be tailored to precisely fit the child. However, to save time and money, sometimes a group is the method of choice.

## Groups of Kids

Last summer a day-camp director brought a group of campers to my office. They all had poison ivy and were scratching fiercely. They responded well in a group hypnosis session when I gave them the suggestions that:

< previous page

page\_214

- " Your skin no longer feels itchy.
- "Every few minutes you'll feel as if cool water is being poured over all your rash spots."
- "The cool water is very soothing.



### Focus On This

Children must find a way to learn in school, even if they have problems that prevent them from sitting still or concentrating. Hypnosis can be a child's ally. To quote civil-rights activist Malcolm X, "Without education you are not going anywhere in this world."

Scientific studies have been conducted to test the validity of hypnosis on kids. One study took place in the New York City school system. Fortyeight elementary school children who were having trouble in school because of short attention spans and poor tolerance for frustration were part of an experiment. Every morning their teacher played a 15-minute audio tape that hypnotized them and gave them the following suggestions:

- "You will feel relaxed, not nervousness, today.
- "You can learn as well as everyone else.
- "When you put your mind to it, you can cope with school."
- "When you write, you won't reverse your letters.
- " You're as good and as smart as the other children.
- "As soon as you start to learn something, you'll feel so good you'll want to learn more.
- "When you're learning, you'll think only about the words and letters right in front of you.

At the end of the school year 45 out of the 48 kids improved in school, concentrated better, and were less hyperactive. A similar group of students who were not exposed to the hypnosis tape showed no change in their schoolwork or their behavior.

## Children One at a Time

It is very satisfying to hypnotize children because they readily respond to suggestions and are so proud of themselves when they achieve their goals. And they almost always achieve their goals. Parents who've learned hypnosis skills can hypnotize their children when necessary. Until such skills are taught as part of parenting education programs, parents will continue to send their children to hypnotists and hypnotherapists. Now, read about the three children I recently saw in my office.

### Stacey

You already know that visualization reinforces the hypnotic suggestions. Stacey is proof. She's a high school student who stuttered whenever she felt nervous. She devoted her entire session with me to visualizing herself in various situations where she didn't stutter. She saw herself volunteering answers in her English, French and history classrooms, chatting in the lunchroom, and talking with friends on the school

bus. She watched and heard herself speaking fluently, no hesitations, no stuttering. Months later she returned for additional hypnosis. She wanted to visualize herself flirting!

#### Stan

Fifth-grader Stan has trouble concentrating on his homework. When he sits down to do his work at the dining room table after dinner his eyes wander, his thoughts wander, and he hopes hypnosis will help him focus. Stan is a good ball player so his induction and suggestions were all about ball games. For the induction I asked him to visualize his best game ever. I encouraged him, with his eyes closed, to see the field, all the players on both teams, the bleachers, the sky, the refreshment stand, and the parking lot in the distance. Then we engaged other senses. He felt the breeze on his arms, he smelled the fresh air, and he heard the cheers from the stands. I suggested he spend a few minutes watching himself and his teammates at their best. Then I said:

- "Watch how you're playing. You're doing a great job. Watch as you do each action at the right time.
- "When you are at the dining room table doing homework you will have the same competence as you do on the ball field. You will be alert and pay attention and focus on one thing at a time.
- "Watch yourself doing your homework without popping up, without your thoughts wandering. Good job!

#### Rachel

When Rachel and her mom walked into my office they both looked scared. Rachel was afraid of doctors, particularly when she thought she might need an injection. Mom was nervous, anticipating Rachel's tears and tantrums.



## Look into My Eyes

Your hypnotist should interview your child to know which sports, school subjects, and interests are appealing and which ones to stay away from. A child who struggles at softball should be far away from the ball field during hypnosis.

#### I instructed Rachel's mom as follows:

When Rachel is on the examining table waiting for the doctor to come in, please have her look up at the ceiling. There are some cracks in the ceiling that look like funny, squiggly lines. Carefully watch those lines. Pay no attention to the doctor when he comes in to give Rachel the injection. Instead, follow those lines and see what interesting designs they make. Look for animal shapes, geometric shapes; maybe you'll find a ball or an ice cream cone up there.

I was actually teaching Rachel and her mom to engage in a form of hypnosis. As you know, hypnosis is a state of deep concentration where you are so focused on your task that you cannot pay attention to anything else around you. If her mom keeps

Rachel very busy locating shapes, the doctor can come and go and Rachel won't pay attention to him; she'll be too busy searching for shapes. Mom, too, will be distracted and her own nervousness will be diffused.

I recommended to Rachel's mom that she ask her daughter some nonsense questions, too. This is a technique advocated by Dr. Milton Erickson, the physician/hypnotist responsible for championing hypnosis during the twentieth century in America. It's a confusion technique that gets the brain to try so hard to figure out an answer that the child becomes oblivious to everything else going on around her. Among the questions Dr. Erickson liked to pose are:

- "Is your thumb telling you something?
- " What color is the weather today?
- " Are you married?
- "How high can an elephant jump?

The process of shifting Rachel's attention from the anticipated pain to a fantasy world that absorbs her attention is hypnosis.

### Confusion and Distraction

Confusion and distraction techniques are recommended for children who are in pain or who are frightened. Dr. Milton Erickson told the story of one of his own children falling and bleeding. To distract the child Mrs. Erickson asked, "Let's see how red your blood is. Oh, look, it's a good bright red. You're a healthy boy." The distraction also gave the embedded suggestion that he was healthy and nothing was wrong because of the fall.

Dr. Erickson recommended similar confusion/distractions for a child who got hurt. He liked the idea of asking these silly questions:

- "I wonder whether the pain will stop in 40 seconds or in a minute and a half or maybe right now. Let's see.
- "Which eye will cry more tears?



## Focus On This

Some pediatricians have learned magic tricks and perform them for their patients. This is a form of hypnosis—a distraction to occupy the child's mind and prevent the child from focusing on the upcoming treatment.

The first suggestion implies that the pain will soon stop. The second suggestion evokes curiosity and incredulity.

Distraction/confusion suggestions are recommended for children who are frightened and for children in pain. The child becomes curious and concentrates on stopping the pain, rather than feeling more pain.

Dr. Steve Bierman is an emergency room doctor who presents two possible scenarios when a child comes in and needs an injection.

1. The doctor, in an effort to tell the truth and get the child's trust, says, "I'm going to give you a shot, and you'll feel a little pin prick. And then it will be all over." The doctor feels virtuous because he remembers his doctor from his childhood, who lied and said, "This won't hurt a bit."

But, even though these are good intentions, saying this is not in the child's best interest. The use of the word "shot" triggers past painful memories. The child tenses in expectation, and can think of nothing but the impending pain. When the shot is delivered the pain is sharply felt because the body is tensed.

2. The doctor says, "I would like you to please look at that orange circle-square over there and tell me if it's getting bigger or smaller. Just look there and tell me, please." While the child is searching, the injection has been given. The child is still focused on finding the circle-square and is amazed when informed that it's time to leave.

In this scenario the child is confused by the term circle-square and is paying attention only to figuring out what that means. Also, when the doctor says "just look" the child's unconscious hears that as a suggestion to look and not use any other sensestherefore no feeling.

Children really want to cooperate and therefore appreciate being distracted. It helps them act the way they want to and not behave fearfully.

Confusion and distraction will serve you well when your child has a temper tantrum. Think of the interesting comments you can make. Instead of addressing your child's behavior you can ask:

" Did you hear that bell ringing?

"Can you cry in a different voice? Can you sound like a baby? Like a grownup?

You get the idea. Now you and your children can drive each other to distraction.

## Inductions for Children

Confusion and distraction techniques work as inductions and sometimes as hypnotic suggestions, too. If a formal induction is necessary I ask the children about their favorite TV show and then wonder aloud if they're smart enough to recount an episode to me. When they begin describing a scene I mention that they'll see the screen in their mind more clearly if they close their eyes. From there the session is easy. Girls usually choose sitcoms, boys go for superheroes, and I need to brush up on my Saturday morning television to prepare for the week's clients.

< previous page

page\_218

When Laurie was hypnotized she was watching the television screen in her mind. I spoke to her as follows:

- " See yourself watching TV and not biting your nails.
- "Notice that you have no interest in nail biting.
- "Watch yourself as you begin to put your fingers toward your mouth and then immediately lower your hand."
- "You are repulsed by the idea of biting your nails."

Watching herself try out a new behaviornot biting her nailshelped Laurie eradicate her old habitbiting her nails. These suggestions aim at more than changing a behavior. They also say to the child that:

- "Feelings can respond to changes in thinking.
- "You are capable of mastering your thoughts.
- "You can become your own medicine!



## Focus On This

Many children and adolescents enjoy having a relationship with a hypnotist; they consider it a form of security. If things go wrong they can call. Some kids have told me that knowing I'm there, without even speaking to me, is enough to help them solve their own problems. When in the office, they learned techniques for self-mastery that can transfer to any situation.

Sometimes children (and if the kids are very young, their parents, too) sit on my "magic carpet." The rug on my office floor will travel to any destination the children want. After we play a game or do a puzzle, and they're feeling comfortable with me, I suggest a trip. It may be to the land of a favorite video or movie, to grandpa's house, or to outer space. While on the magic carpet the children close their eyes and see themselves being transported to that special place. Once they arrive I deepen their hypnotic state by saying:

- " It's so clear; it's just like being there.
- "You can hear interesting sounds and smell interesting smells.
- "Look around and you'll see something very special.

After the deepening I offer the hypnotic suggestions and ask the children to visualize them. Traveling back on the magic carpet the children are instructed to visualize themselves in new ways, with the suggestions already making a noticeable change.

When very young children need hypnosis I prefer to instruct the parents on how to get their children into trance. Mothers do so every day by stroking or rocking their babies. A preschooler can become hypnotized by rubbing his or her hand back and forth on a Beanie Baby, or by performing any other repetitive action. Repetitive

motions facilitate hypnosis. Ask your child to picture him- or herself on a swing, going back and forth, back and forth. Soon your child will be in trance.

Young children don't respond to suggestions to relax or close their eyes. You know kidsthey'd rather fall asleep standing up than admit to a grownup that they're tired, so encouraging children to feel drowsy will never work as an induction. But trance can be created in a few seconds by focusing a child's attention on something playful, unusual, and interesting.



## Look into My Eyes

Not everyone, child or adult, responds to visual suggestions. Some people get hypnotized by listening to sounds that they create in their minds—the sound of ocean waves rolling in and out, or the sound of a tennis ball being hit back and forth, for example. Others go under while petting their dog's fur or stroking a silk fabric—in their minds, of course.

New York City hypnotherapist, Naomi Sarna, tells of an active little girl who jumped around and twirled around the office while Sarna tried to hypnotize her to help her with her insomnia. Finally, Sarna engaged the child by asking, "How many jumping jacks can you do at one time?" While the child was jumping toward 100, Sarna was praising her activity and at the same time interspersing induction phrases, such as, "When you finally stop, your breathing will slow down," and "When you stop your muscles will be relaxed," and "Soon you'll be ready to learn tricks about how to fall asleep."

After reaching 100 the child curled up on the floor, closed her eyes, and was in trance.

The foolproof induction for teenagers is driving a car. I tell them to get behind the wheel in their minds and go. I suggest that they are in control and can go exactly where they want. The car then takes them on a monotonous freeway ride where they easily enter trance. If I need to deepen the trance, I give the suggestion that everything they see on the side of the road is a signal that they are more and more hypnotized. If further deepening using a different sense is necessary, I've learned that teens can smell pizza at the slightest suggestion.

Hypnotizing a child consists of:

- "Establishing rapport.
- "Capturing the child's interest.
- "Developing the trance state.
- " Giving suggestions.

Games, stories, and magic tricks are excellent ways to capture a child's interest. A formal induction is not always necessary. Once the hypnotist has the child's attention, trance may occur spontaneously.

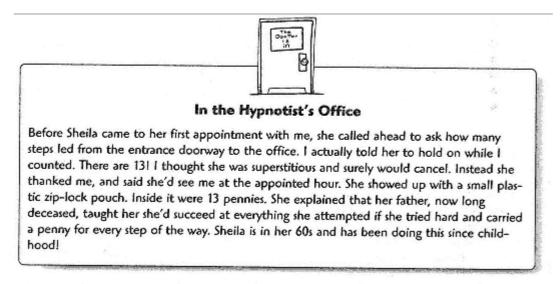
## Security Blankets

Did you pull a blanket around with you when you were a baby? Security blankets serve a good purpose. They are tangible evidence of mother. When you crawl or toddle away you feel mom's presence by clutching that blanket.

Think you're too old for a security blanket? Think again. You probably have something with you that represents security. Do you have family photos in your wallet or on your desk? Are you wearing religious jewelry that is supposed to bring good luck, or at least keep away bad luck?

Do you carry a rabbit's foot? Do you have a lucky penny? How about an engagement or wedding ring? The purpose of all these objects is to transfer good feelings to you.

When a child is feeling insecure, a boost from an object that is said to be powerful or magic is just what's needed. Remember de Puysegur? He was the fellow who "magnetized" trees. His patients were to touch the trees in his absence to get relief from their symptoms. When religious leaders advocate holy water, saints' medals, or door post mezuzahs, they are similarly recommending a transfer of power, healing ability, or comfort from an object to you.



Kids like to carry something around with them that has the ability to make them feel good and eliminate symptoms. Using hypnosis, any object can be endowed as therapeutic. (I give adults red pens for that purpose, but kids prefer to come up with their own items.)

Jonathan dragged around his security blankie until he was ready for school, and even then he didn't want to give it up. His clever dad hit upon a solution: He cut a small strip from one side of the blanket; Jonathan put it in his pocket and skipped off to school.

Some hypnotists keep a stash of pebbles in the office. When a child needs some extra feelings of security they're given a "magic" pebble. Under hypnosis the child is told to transfer the feelings that he or she doesn't want to have any moremaybe fear, or angeronto the magic pebble. The child is told to rub the pebble. By rubbing in the unpleasant feeling, the child is removing it from him- or herself. The child is told to keep the pebble handy at all times. If a situation comes up in school, the child can slip a hand into his or her pocket and inconspicuously rub the stone. This works well; it empowers the child.

### Child, Heal Yourself

Should you teach your child self-hypnosis?

Yes, says Dr. Karen Olness, professor, pediatrician, and world-renowned hypnosis researcher. Dr. Olness believes that parents have a responsibility to teach their children self-regulation techniques. Just as you teach little Joey not to crawl toward the hot stove when he's one year old, so you should be teaching him at five years old that when he gets a blood test he can control how his body responds. He can teach himself to feel no pain. When Dr. Olness instructs a child, she does so in a fun way: "Would you like to learn a trick so that injections won't hurt you?"



### Focus On This

Pablo Casals, the great cellist, conductor, and composer, suffered from nervousness at his Viennese debut. When he picked up his bow to play, it flew from his trembling fingers into the orchestra. He regained his composure by remembering his mother telling him when he was a boy to calm himself by concentrating on his goal and purpose. He played one of his greatest concerts ever.

Dr. Olness recommends teaching kids hypnotic techniques to help with headaches, nail biting, fear of pubic speaking, and other frightening situations. She also advocates teaching children relaxation techniques by age five or six. That way children will always have the skills of calming themselves in emergency situations. Don't you wish someone taught you that lifelong skill when you were a small child?

Hypnotherapist Naomi Sarna teaches her hypnotherapy patients to knit! Says Sarna, "Knitting is a repetitive, rhythmic process that creates a calm, trancelike state." Sarna teaches knitting to the children in her hypnosis practice as a way of teaching them to calm themselves.

Repetitive hand motions are important stress reducersthey soothe. That's part of the appeal of cooking and baking, and of clicking the mouse, too. And, at the end of a session with Sarna, the kids who knit have something to show for their efforts.

You can learn the following self-regulation methods and work with your child, or you can go with your child to a hypnotherapist to learn these techniques. Before you begin, however, refresh your memory about dissociation.

Remember dissociation from Chapter 4, "Strange Things Are Happening"? It's that feeling of having two simultaneous experiences, but being aware of only one. You were dissociated that time that you arrived at your destination but couldn't remember driving down the freeway. Dissociation is a way of being "here" and "there" at the same time. It's being aware of only one part of what you are experiencing and ignoring the other parts.

Dissociation during hypnosis helps your child reach his or her goal. One way to encourage dissociation while giving suggestions is to refer to parts of your child's body as if those body parts were separate from the rest. I suggest you say, "the" leg rather than "your" leg, "that" arm rather than "your" arm.

Here are some useful techniques you can use if your child is in pain. Each exercise is suitable for a different situation and a different child. You know your child bestuse your best judgment:

- "Ask your child to picture a woodpecker. Describe the woodpecker as a nasty bird that wants to peck and peck, and is the cause of the pain in whichever body part is ailing. After full pictures are formed in your child's mind, tell your child to firmly shoo away that woodpecker. In your child's mind he or she is to see the woodpecker fly away and then watch the pain fly after it.
- "Help your child create an image of a bucket of paint and a paint brush. Allow your child to choose the color. Place magic medicine in that bucket and ask your child to mix it well. Then add some numbing medicine. Mix it again. Instruct your child, while in hypnosis, to paint the magic paint over all body parts that hurt.
- "Tell your child to visualize a light switch. It has three buttons on it: on, off, and dim. It is actually a pain switch. Your child can control the pain and take it from on, to dim, to off. Sometimes it may get stuck on dim and your child will need to do extra work to get to off, but he or she can do it.
- "Suggest the following to your child: In your mind see your body with that painful foot. Watch as that foot begins to detach itself. Watch that foot as it floats away into outer space. You are fine without it. The pain is in outer space, not in your body.
- "Teach your child to tense and then relax muscles. Go through the body, from one end to the other, mentioning all muscle groups, and give your child the opportunity to become proficient at relaxing.
- "Instruct your child to rub a pebble, to knit, or to keep lucky pennies in his or her pocket. Tell your child that the activities and the lucky coins can create a magic relaxation effect.

All of these techniques (and some more that you'll think of), when practiced several times each day, eventually become easy and successful. Soon your child is relaxed,

< previous page

page\_223

unafraid, and pain-free in less than one minute by knowing how to quickly visualize a scene of safety and comfort.



#### Focus On This

Hypnotists who work with kids all agree about one thing. Kids must practice self-hypnosis at home several times a day. Dr. Howard Hall says it best: "Hypnosis is a skill, not a pill. It takes practice."

Children who are taught self-hypnosis and stress-reduction techniques have fewer colds, fewer flu symptoms, and fewer upper-respiratory infections. These techniques make a measurable physiological change. They boost the level of one of the immune system's disease-fighting components called IgA. The children do this to themselves, by themselves. Hypnotic technique makes them less vulnerable to disease. It is clear that children can be taught to influence the complex interaction of mind and body.

The hypnotist uses words, the children use imagination, and the results are very impressive. Children can enhance their own healing, and you can, too. The next chapters will explain how you can harness your mind's power to improve your health and to use your mind to control your body.

### The Least You Need to Know

- Kids are easy to hypnotize. Often they go into a fantasy world without a formal hypnotic induction.
- ➤ You should be involved in your young child's hypnosis experience. Choose a hypnotist who encourages your participation in the process.
- Some of the methods used to hypnotize children are interesting, amusing techniques that you can learn to use, too.
- ➤ It's important for children (and adults, too) to know how to induce calmness during stressful situations. Hypnosis can teach these skills.

## PART 4 GET WELL SOON

Please, please don't go into the hospital without reading Part 4. The latest scientific evidence proves that hypnosis makes a difference in healing and recovery. I explain it all to you, and you'll be amazed at what your mind can do for your body.

The chapter on pregnancy and childbirth will teach how to eliminate morning sickness and transform labor pains into mere discomfort.

After reading the chapter on dentistry, you'll never again fear a root canal. You'll know exactly how to prepare yourself for your next dentist appointment.

In Part 4 you'll learn how to use hypnosis for pain control and how to get through medical procedures with ease.



Chapter 17 Hypnosis and Patient Care



## In This Chapter

- Hypnosis to prepare you for MRIs and other exams
- ➤ Hypnosis in an emergency
- ➤ When nurses know how to hypnotize
- > Hypnosis in the burn unit
- ➤ Healing with hypnosis

At UCLA's pediatric emergency room a patient is being wheeled in. Racing to keep up with the stretcher are a nurse, a doctor, a paramedic, and a hypnotist!

Progressive hospitals throughout the country are using hypnotists to reduce pain, eliminate fear, facilitate cooperation, and more.

## Procedures and Programs

Do you faint at the sight of blood? Are you dreading an MRI? Does your upcoming GI test have you in a panic? Plenty of people ignore symptoms and skip life-saving diagnostic tests, because they're scared. If you're one of these people, read on. Hypnosis can help you whistle on your way to the lab, and skip into the surgical suite.

Trouble with Your Lungs?

A 52-year-old woman who had never before been hospitalized was admitted because she needed a bronchoscopic lung exam. She was agitated and as frightened as could be. The surgeon thought she was too anxious and called the psychiatry department to send someone down for a consultation with her. Luckily, the psychiatrist on call was Dr. Gerard Sunnen, not only a compassionate man and fine psychiatrist, but an excellent hypnotist as well.


Patient: I'm scared of the thought of a large, cold, straight metallic tube being pushed down my throat. I'll probably choke.

Dr. Sunnen: I'd be scared, too, but that's not what the procedure is at all. I'll draw a picture for you. It's a flexible tube and has plenty of space for air to pass. And, the more relaxed you are, the easier the air will flow. If you'll agree, let's try a hypnotic experience to help you during the procedure. (Patient agrees.) May I touch your wrist to begin? (Patient agrees.)

Dr. Sunnen explains: "Gently and slowly, while holding her wrist, I bring her arm straight out in front of her. I give her images of heaviness and relaxation, and her arm slowly goes downward, her hand coming to rest on the bed. Her eyes close, all muscle tightness disappears, her respiration adopts a slow rhythm, and her face appears serene. Induction is complete."

Dr. Sunnen begins the hypnotic suggestions:

- "You will feel the tube and it will not bother you.
- " Your throat and all your air passages can be relaxed.
- " You will have plenty of air.
- "With each breath you take you'll feel more and more relaxation sweeping through you.
- "You'll be so relaxed that the whole experience will seem to be occurring some distance from you, far away."
- " Until the time of the procedure you won't bother thinking about it.



The patient had the bronchoscopy the next day and was remarkably calm throughout. The surgeon commented that the tube met very little resistancean unusual occurrence.

Trouble with Your Stomach?

Gastroenterologists who use hypnosis say that patients with irritable bowel syndrome (IBS) are helped when receiving suggestions for slowing down digestion. One gastro doc who uses hypnosis during upper-GI endoscopies hypnotizes his patients and then proceeds as follows:

Doctor: (The patient is lying on his side) Okay, now we are going to start, and I suggest that you close your eyes and relax. Now, I'm inserting the instrument into your mouth, you can relax your tongue and allow the instrument to glide down your throat like a piece of macaroni. You'll be able to swallow itplease do. That's good. You may feel some inconvenience in your throat, however your right elbow is extremely relaxed. Please focus on your right elbow and imagine that your right elbow is going to the beach on a relaxing vacation. See the beach and relax more deeply. Excellent, the exam will be over in a moment. You accomplished so much. Thank you for your cooperation.

When the doctor talks about the right elbow going to the beach he's encouraging the patient to dissociate, which helps take the focus off the procedure. Remember dissociation? It's the ability to turn off part of what you're experiencing and attend to a different aspect of what is going on.

When the doctor talks about the beach he encourages imagery which deepens the hypnotic trance. The time required for this procedure using hypnosis is less than it would be if using chemical anesthesia because there's no need to insert an intravenous line. The other advantages are that there's no risk of drug complications or side effects, and the patient can get up off the table and go right back to work. No after effect of anesthesia, no grogginess.

Need an MRI?



#### Focus On This

The time slots allocated for MRIs, as well as other types of scans, are tightly booked and expensive. When a patient panics and the exam is not completed, the department can lose up to \$3,000 in charges. This is a great incentive for radiology departments to bring in hypnotists.

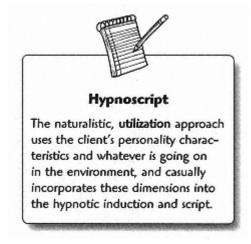
An MRI (magnetic resonance imaging) is a medical procedure you may need to undergo if your doctor wants to see inside your body to detect disease. It's a painless procedureunless, of course, you happen to have a fear of being closed in.

The MRI machine is a huge magnet and you are placed on a sliding cot and wheeled inside a narrow opening. Some people just shut their eyes and drift off to sleep during the hour or so that the procedure takes. Others cannot tolerate the confinement. Still others have trouble with the loud banging, clanging sounds that accompany the procedure.

If you live in Pittsburgh, Iowa City, or certain other cities, you have no need to worry. Progressive hospitals in these cities employ hypnotists to stand by to help MRI patients. Everyone benefitsthe patient who does not experience fear and does not have to undergo a more invasive procedure, doctors who get a better look at the problem, and hospitals who don't suffer financial loss. (Insurance companies don't reimburse for procedures that are not completed.)

You can go to a hypnotist before your scheduled MRI if you suspect you'll be claustrophobic. Here's the script I use:

- "With each loud noise you hear you'll become more and more reassured that you will get the most accurate diagnosis.
- "You'll enjoy the snug feeling of security inside the machine. It's as if you're back in the safety of your mother's womb.
- "Your mind will take you on a trip to a pleasant place a place you remember a place of beauty and comfort.
- "You will enjoy your trip to the comfortable place and you'll stay there and experience everything there is to experience.
- " You'll enjoy the weather, the smells, and the sounds.
- "Your place of comfort will make you so relaxed that it's possible you'll be drifting in and out of sleep."
- "Time will pass very quickly. You'll think the procedure is just beginning when it's already finished."
- "When the MRI is over and you are wheeled out you'll be particularly rested and content.



Take the preceding script with you to a hypnotist or use it on yourself, following the self-hypnosis instructions in Chapter 24, "Do-It-Yourself Inductions," and Chapter 25, "Do-It-Yourself Scripts."

Why do I bother to mention the noise, in the first suggestion? I do so because it does exist; it's a noisy procedure, so I can use it to deepen the trance. I am reframing it. It is now not a distraction, but something useful. I can attach it (the noise) to something positive (an accurate diagnosis).

Dr. Milton Erickson believed in using whatever information the client revealed about him- or herself, as well as whatever the environment offered, to create a richer hypnotic experience. He called this the *utilization* technique.

## **Emergency Medicine**

Have you ever been in an accident? Have you ever felt scared to death? Emergency situations can do that to you. That's the bad news. The good news is that when you're in that terrified state you're in a trance! Yes, you are so scared that you pay attention to nothing around you, and focus only on your urgent situation. Remember, hypnosis is a state of focused attention and concentration on only one thing, while ignoring everything else.



## Look into My Eyes

There is such a thing as being scared to death. During the Northridge, California, earthquake of 1993, 15 people who were not injured died of fright. Self-calming might have helped.

The good news about being in a trance is that you can easily be hypnotized. The bad news about being in a trance is that you can easily be hypnotized. The truth about being in a trance-like state is that you are extremely vulnerable and impressionable. If the people you encounter understand this and speak carefully, you'll be helped. If not, well, here's what happened to Sam: "The paramedics picked me up from the sidewalk where I collapsed after that stabbing pain in my belly. They put me on a gurney and into the ambulance. I overheard their conversation."

Driver: He's not gonna make it.

Assistant: *I don't think so, either.* 

Driver: Too bad. But, what can you do?

Assistant: Nothing. There's no hope.


By the time Sam was wheeled into the emergency room he was dejected, hopeless, and wondering if his wife knew where the will was. The next morning, Sam was stunned when the doctors discharged him. He fearfully asked, "You mean there's really no hope for me? Nothing you can do? I just go home to die?"

Now it was the doctors' turn to be stunned. So, Sam told them what he'd overheard. They tracked down the two paramedics who innocently explained, "We were talking about our buddy, Joe. He got called to an emergency just before he was supposed to leave, and there was no hope that he'd catch his plane."

Sam was reassured that all test results were in. He was declared healthy and recovering well from the bad case of food poisoning that caused him to pass out.

This never would have happened in Lawrence, Kansas. Emergency technicians there have been trained in how to speak to each other in the presence of a patient, and of course they've been trained in how to speak to the patient, too. They are aware of how susceptible an accident victim is to any suggestion of things going wrong or going right. After six months, a study determined that patients brought to the emergency room by the crew who knew about hypnotic suggestibility did better than other patients brought in by the untrained technicians. Patients brought in by the first group were less likely to need hospital admission, and if they were admitted, they were more likely to be discharged quicker.

Patients in the hospital should be protected from ambiguous comments made by hospital personnel. If you're suggestible, frightened, and traumatized and you hear the professionals around you saying "soon it'll be all over," how are you to know they're referring to the paint job in the lounge? If a patient is alarmed about his excessive bleeding, the wise ER professional can say, "You'll be healing very well because the blood does a good job of cleaning out your wound."



Patients are always extremely upset when they arrive at the emergency room. They have a serious physical problem and they have the accompanying psychological fright. The noise, bright lights, and unfamiliar faces are enough to scare most people. Dr. Dabney Ewin, professor of surgery and psychiatry, says that if patients are not traumatized when they arrive at the ER, they soon will be if they need surgery. Dr. Ewin reports, "In my hospital if a patient needs surgery, the release he or she must sign says, 'I understand that I may die, be paralyzed, lose use of a limb, or be permanently scarred."

Would you prefer to be told, "Sorry, this is going to sting. Get ready," or "This stings for a moment before the healing begins." Would you rather hear, "This will burn a little. Hold still," or "Some patients tell me this burns for 10 seconds or maybe 20 seconds before it stops. I wonder how soon yours will stop." Which would you rather be told: "Your pressure is still sky high even though I gave you IV medication," or "It will be interesting to notice when your blood pressure will lower."

The good news is that a sensitive nurse or doctor can tell you to "feel no pain" or "concentrate on a relaxing scene," and you'll probably obey immediately. Use your knowledge of hypnosis to be useful to someone when they're in an emergency situation. Include positive outcomes in your statements.

#### Nurses

Lucky you if your nurse knows something about hypnotic suggestions. Nurse Dorothy Larkin is one such nurse. She's aware of the hypnotic technique of reframing. You remember thatit's a way to see a situation in a new and more favorable light. Nurse Larkin says that when burn patients complain about itching she congratulates them, telling them that the itching means their skin is healing. This new frame of reference permits the patients to associate future itching with healing, instead of with extreme discomfort.

Similarly, one day Larkin heard a physical therapy patient screaming in pain and yelling frightfully, "It's pulsing. I can feel it pulsing." Larkin utilized that patient's perception to distract her by reframing the fear of unfamiliar, painful feelings into a feeling of hopeful possibility. Larkin said, "Yes. I'll take your pulse now, and we'll see if your count of those beats will be the same as mine."

< previous page

page\_232



#### Focus On This

Are you fascinated by all the action in an emergency room? You're not the only one. The TV show ER is so popular that a biology professor at Purdue University is offering a class based on the series. Students will watch an episode and then come to class ready to discuss the medical and ethical questions raised in the show.

In the following example, Larkin sees a young patient fighting with nurses as they attempt to change the dressing over her wound. Larkin talks to the patient using a confusion/distraction technique that works.

Larkin: (Gazing into the girl's eyes) *Hi, may I call you Fred?* 

Patient: No!

Larkin: Oh, well, how about George?

Patient: I'm a girl.

The nurses were able to accomplish their job while the girl was busy trying to figure out what was going on with the nurse who wanted to call her by a boy's name.

A nurse doing a painful treatment to a man's shoulder wisely referred to it as "the" shoulder in an effort to help the patient dissociate and feel less pain.

Nurses who understand hypnosis add healing to everything they do and often use their talents and wisdom to undo a negative statement made by an authority figure. When the patient is vulnerable, negative statements seriously impede recovery.


Every one of the nurses and physicians I interviewed for this book told me that part of their job, as knowledgeable hypnotists, is to teach patients to block the effect of statements made by unthinking persons. Dr. Alexander Levitan calls it "reversing the negative," and teaches his oncology patients how to do it.

Think of things you may have said, unwittingly, and with good intentions, to a sick friend or family member. Did you ever say, "Are you still in pain?" Dr. Levitan prefers, "How comfortable are you today?"

Focus is on the positive, not the negative. Did you ever say, "Please try to get out of bed today"? Dr. Levitan prefers, "Please get out of bed today." ("Trying" assumes the possibility of failure.)

Words are extremely powerful. Please choose yours carefully.

Nurses are often the only professionals who know what's going on within the patient's family. A nurse referred Mrs. R. to me after observing her interact with her terminally ill, hospitalized mother. Mrs. R. never got along with her mother who is now dying of stomach cancer. Mrs. R. is the only surviving relative and wants to be there so her mother doesn't spend her last days alone. But, she has to force herself to get to the hospital, force herself to touch her mother's frail, disfigured body, and force herself to be patient and kind. At the end of each day Mrs. R. is emotionally exhausted and wishing her mother would soon die, then hating herself for that wish.



in a language that is foreign to you. You will not understand those comments."

Mrs. R. was not interested in hypnotherapy or psychotherapy. She had no desire to explore her relationship with her mother. She simply wanted a way to get through the next week or so. She responded very well to the following suggestions:

- "You'll be interested in noticing how tolerant you can be. Things that usually annoy you will not bother you once you enter room 206.
- "You'll surprise yourself with your gentle touch. Stroking your mother will be an exercise in compassion for you. Each day your place of compassion will grow and grow.
- "You will relate to your mother as if she is someone who makes you feel happy about who you are.
- "You will relate to your mother as if she is someone who brings out your sympathy.
- "You know you are a good-hearted person. This is your last opportunity to let your mother know that side of you. It's important for her to know that you are good-hearted. You will act in a good-hearted manner when you are visiting her.
- "You'll be so proud of yourself every day. Visualize yourself leaving the hospital knowing that you were tolerant, knowing that you were gentle, knowing that you were compassionate, knowing that you were sympathetic. Notice that you are feeling proud of yourself.
- "Each day, when you come home, you'll know that you did everything right for your mother. You'll know you've been the best possible daughter. You'll be at peace with yourself.

Nurses who know hypnotic techniques, and have the time and space, could accomplish what I did in my office, right there in the hospital room. It's hard to hypnotize a patient when othersvisitors and roommatesare looking on because the patient's privacy is compromised and the distractions are plentiful.

## Burns

Have you ever stayed out in the sun much too long? You pay a price for too much sunbathing. Hours after you get home your suffering begins. You might have some fever and then the blisters start forming. This is the natural progression of a burn. You have a window of a few hours before the suffering begins to use hypnotic suggestions to head off a serious problem. Try it; it will work.

In the first two hours after a serious burn, the suggestion that the skin is cool and calmed may prevent the burn from progressing from first degree to second degree or more.

When Dr. Dabney Ewin meets a burn patient for first time he introduces himself and then asks, "Do you know how to treat this kind of burn?"



## Look into My Eyes

With a person who is extremely susceptible to hypnosis I find it easy to create skin responses. "Hot" suggestions can produce red marks and even blisters (1). "Cold" suggestions produce goose flesh with arm hairs standing up. You know that your mind can control your skin responses—do you blush? Or from your experiences with fright—do you turn ashen? Skin is very responsive.

Patient: No.

Dr. Ewin: That's all right because you've already done the most important thing, which is to get here to the hospital as fast as possible. You're safe now and if you'll do what I say you can have a comfortable rest in the hospital while your body is healing. Will you do as I say?

Patient: Yes.

Dr. Ewin: Good. The first thing I want you to do is turn the care of this burn over to me. The second thing is to realize that your own thoughts will make a great difference in your recovery. Your thoughts can affect your blood supply to your skin. You'll need to have happy thoughts to free up your healing energy. I'd like you to imagine that you're in a safe, peaceful place. A place where you can relax and enjoy yourself. A place where you can good off and have no responsibility. Let's call this your laughing place and when I ask you to go there you'll imagine that place in your mind.

From this point on Dr. Ewin cares for the patient while the patient is busy in his laughing place.

Dr. Ewin does not specify the exact areas of the burn when speaking to the hypnotized patient. According to Dr. Ewin, "I had one case where I specified the hand and forearm that I knew went into boiling oil, and neglected some oil that had splattered onto the shoulder. The hand and forearm stayed second degree and healed in two weeks. The shoulder area that I had considered inconsequential went on to third degree and required a skin graft."



#### Focus On This

Experiments have proved that hypnotizing clients by having them stare at a swinging pendulum or listen to the droning sound of a metronome is not as effective as having them focus on images that they conjure up, by themselves, in their minds.

Burn patients treated by Dr. Ewin and other excellent physician/hypnotists enjoy their laughing place, occasionally even dropping off to sleep, while usually painful procedures are being carried out.

#### Warts

Did you ever have warts? Did anyone give you advice on how to get rid of them? Through the ages wart sufferers have been told to bury a steak in the backyard, under a full moon; tape lemon rind to each wart; or imagine each wart disappearing.

Guess what? There's evidence that all these methods work, to some extent or another. There is particular evidence, substantiated by scientific studies, that formal hypnotic inductions followed by suggestions to cut off the blood supply to the warts, will eliminate warts.

When scientists were trying to figure out how this works and just how much influence the mind could have on wart removal, they hypnotized a nine-year-old girl who had 31 warts on her hands and face. While hypnotized she was told that the warts on her left hand and on the left side of her face would begin to feel tingly and then dry up and disappear. She was instructed to practice hypnosis twice a day at home, in addition to coming in for formal hypnotic sessions. After a couple of sessions she had only a few warts left on her left side. Don't worry. They then hypnotized her to have the warts on her right side dry up, too.

The American Academy of Pediatrics offers the following advice to pediatricians about warts: Sometimes they disappear by the power of suggestion.

There's evidence, too, that some people have the ability to give themselves warts using the power of suggestion. This tells us that humans have some ability to use their minds to produce or eliminate a virus. As scientists learn more about this phenomenon we will all benefit from the implications for healing.

#### Rehabilitation

How can a patient in a physical rehabilitation facility use hypnosis? Let's count the ways:

- 1. To master skills
- 2. To feel at ease in the rehab environment
- 3. To increase self-confidence
- 4. To become proficient at mental rehearsal

The more help rehabilitation patients getboth emotionally and physicallythe quicker they respond to physical therapy and occupational therapy. As you'll see in the two stories following, hypnosis helps with attitude and enhances compliance.

# Musical Script

A musician was an inpatient, recovering from a car accident. His physical limitations made him very irritable. One of the physical therapists knew hypnosis and gave him the following useful suggestions, after teaching him how to enter trance:

- "Whenever you feel frustrated waiting for someone to attend to your needs you'll close your eyes, go into trance, and hear your impatience as musical notes.
- "You will listen to those harsh notes and gradually replace each one with a gentler note.
- "You will enjoy listening to the new melody.
- "Any time you're waiting for help you can play the new, soothing melody. It will always be available for you, in your mind.

After hypnosis the musician's response to treatment quickly improved.

#### Mental Rehearsal

Thomas, a 54-year-old college professor, was in a rehab center after suffering a stroke. He had to learn to use his left arm again and was having trouble with the physical-therapy exercises. The hypnotist in the center taught him to hypnotize himself and then instructed him to watch himself do certain arm exercises. After sufficient mental rehearsal Thomas was able to do what he was supposed to. The mental rehearsals helped with his occupational therapy, too. He practiced, in his mind, washing, shaving, dressing, and then went ahead and successfully did those tasks.


Using Hypnosis in Cancer Treatment

How can a patient with cancer use hypnosis?

- "To manage pain
- "To control nausea and vomiting from chemotherapy
- " To control insomnia
- "To influence the way in which he or she accepts the disease
- "To perhaps influence the course of the disease
- "To encourage an appetite

Reframing, via hypnosis, can make the disease easier to accept. I worked with one patient who needed a mastectomy and easily accepted herself as a one-breasted woman after we did some reframing. She thought of herself as a powerful person who

could now swing a golf club easier, with no breast in the way! To this day she's never looked back with regret. Other women, too, have embraced the idea that their disease is being cut out of them and they feel lucky to have the chance to get rid of a diseased body part.



ing. Members of the other group also met with a counselor, but were not hypnotized. Every one of the hypnotized patients went through the chemo with no nausea and no vomiting.

The other group had a few who did not have those symptoms, but most did.

Although we know that the mind can influence the body, there is not yet enough evidence to know what the power of the mind can do to help the body fight cancer. Dr. David Spiegel, Professor at Stanford University School of Medicine and renowned hypnosis researcher, worked with women who had breast cancer and randomly assigned some of them to support groups. At the end of a few years he noted that those who participated in the groups, on average, lived a year and a half longer than those who did not attend a group. It is not yet known whether the increased longevity is a result of the social support or of the self-hypnosis that was taught to and practiced by the group participants.

If the group members had been given a pill instead of hypnosis and emotional support, I suspect that pill would have been scientifically tested, analyzed, and then marketed by many pharmaceutical companies. It may be a while before hypnosis is recognized as worthy of intensive study as a possible tool for longevity, but the day is coming.

Throughout the centuries humans have looked toward natural healing remedies, and then away, and then back again. In ancient days, when a child had an earache, mother said, "Eat this root." Some centuries later, when religion became important, mother said, "Discard the root. Say this prayer." Soon prayer was called superstition and mother said, "Drink this potion." Then potions were called snake-oil scams and the command became, "Take this pill." Soon those pills were called ineffective and mother said, "Here's a miracle. Take this antibiotic." Some mothers, today, are saying, "Antibiotics are overused. They're not natural. Here, take this root."

Hypnosis is one of the many natural healing techniques that doctors and patients alike are now rediscovering.

# The Least You Need to Know

- Hypnosis is an important medical tool.
- After an accident or other trauma you are in a state similar to a hypnotic trance.
- When you are in a trance-like state you are very susceptible to suggestion. The words said to you take on very great importance.
- Hypnosis is useful in harnessing the power of your mind to heal your body.



page\_239

Chapter 18 Pregnancy and Childbirth



# In This Chapter

- So, you want to have a baby? Hypnosis can help
- Pregnancy and all that comes with it
- > Hypnosis in the delivery room
- Hypnosis to help you at home with your baby

This is the female chapterfull of information about getting pregnant and staying pregnant, giving birth, and taking your newborn home. Hypnosis can help you conceive and then help you get through the next year of your life. Although hypnosis can help with symptoms of PMS (premenstrual syndrome) and menopause, childbirth-related issues are the ones most often brought to the attention of the hypnotist, so that's the emphasis of this chapter.

Pregnancy is not a sickness and childbirth is not, usually, an operating-room occurrence. You'll amaze your family and friends by going into a trance, instead of a frenzy, when you begin labor.

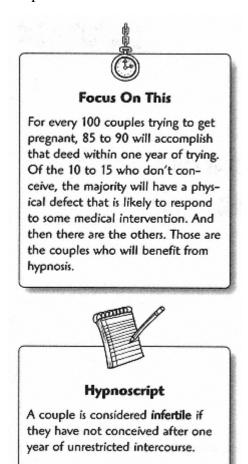
# **Getting Pregnant**

This is not your grandmother's pregnancy; this is a new-millennium pregnancy. Test tubes, surrogate mothers, sperm donors, frozen embryos, donor eggs, and high-tech, expensive equipment may be part of your pregnancy sagaif you're lucky.

If you've not yet been lucky you're in for a surprise: Hypnosis can be a baby maker for the 20 percent of infertile couples who have no physical cause for their infertility.

You've probably heard all the tales. Aunt Sophie's neighbor got pregnant when she stopped thinking about it, Cousin Harry's boss got pregnant right after she adopted her son, and Gary and his wife announced their good news after an extended cruise/vacation. There are many stories of *infertile* couples who went to a hypnotist and *voilá!* within a few months they were pregnant. This sounds impressive, but there are just as many stories of couples who didn't go on vacation, didn't adopt, and didn't have hypnosis, and after years of trying (the old-fashioned way) the wife became pregnant.

We may never be able to prove that hypnosis is responsible for certain pregnancies, but there's no harm in going to a hypnotist if you're trying to conceive. It's less expensive than a cruise, and less complicated than adoption.



# How Can Hypnosis Help You Get Pregnant?

We know that hypnosis can decrease stress, and there is some speculation that stress can prevent conception. One theory is that when a woman is particularly upset, her hormones are out of kilter and the sperm that enter her body are killed off instantaneously. Another theory is that stress affects the ability of the egg to travel down the fallopian tube. That's based upon the premise that anxiety creates muscular tension which impedes the ability of the egg to travel through.

A proven fact is that couples who have positive expectations and are confident and optimistic are likely to have more frequent sexual intercourse, and thus more opportunities to conceive.

An experiment about the relationship between hypnosis and conception tried using hypnosis as a contraceptive. Couples who were fertile were instructed to use hypnosis as their only means of birth control. This worked; during the time of the experiment there were no pregnancies. However, no one, certainly not me, dares recommend hypnosis as a contraceptive measure.

When Dr. and Mrs. D. came to my office they had been through several years of infertility and various treatments for it. I was the last resort. I heard from them three months after

< previous page

page\_242

their visit; they were expecting! Was hypnosis responsible? I'd like to think so, but we'll never know. Here's the script I used after they were each in a deepened hypnotic state:

Remember when you were newlyweds and you really didn't want to have a baby until you graduated? Think about those days. Those days when you were so passionate but so afraid of pregnancy. You can remember those feelings of desire and yearning. Those feelings will return and you'll find that your sexual encounters will be spontaneous and fun like they used to be. You'll begin by relaxing each other. From that delightful beginning, everything will happen just like it's supposed to happen.

Take some time now to enjoy yourselves and now in your mind's eye, please visualize an egg traveling down a narrow tube. And now the tube is widening. The egg has plenty of room to pass through and the small muscles surrounding the tube are helping in the passage and soon the egg will be implanted and soon it is an embryo and it is getting nourished and soon it is a fetus it will soon become a baby and you will soon have a baby. You will soon have a baby.

Once you're pregnant, the fun begins.

# Congratulations, You're Pregnant

Each three months of your pregnancy is called a trimester and the first trimester is the one most likely to give you trouble. The trouble comes in the form of morning sickness, the nausea and vomiting that is almost always gone by the end of your third month.

No More Nausea



### Look into My Eyes

Many remedies have been tried for relief of morning sickness. In the 1960s, the drug of choice was thalidomide, which turned out to help the moms but caused catastrophic birth defects in the babies. Be careful about using any antinausea medication.

To help with your nausea, ask your obstetrician if you can take vitamins without iron. The iron in prenatal vitamins bothers some women. Also, increase your carbohydratespotato, dry toast, riceand decrease your rich or fatty foods. And, of course, try hypnosis.


If you can't hold down food or water you must get help before you become dehydrated or malnourished. Dr. Larry Goldman, a Fort Myers, Florida, gynecologist/obstetrician, likes to teach his patients how to control their nausea by first teaching them to make themselves more nauseated. Once he succeeds he then gives the suggestion: *If you can make it worse, then you can make it better*.

Dr. Goldman notes that some women think that nausea is necessary to assure a healthy baby. Although that is not true, when he

hypnotizes those moms he suggests that they may retain a small amount of nausea each day, for about 30 seconds.

After Dr. Goldman gives suggestions to eliminate nausea and vomiting he asks his patients to picture themselves eating their favorite foods. He ends his hypnotic suggestions by saying:

Now, at your own rate, finish your meal, and see how there is no sign of nausea or vomiting. You'll become very confident in your ability to eat and digest meals without any significant nausea and no vomiting. You'll know that your unconscious mind will not allow you to vomit, because vomiting deprives both you and your baby of needed nutrition. You'll begin to look forward to eating. You'll enjoy your meals.



During an office visit, without hypnosis, Dr. Goldman will pair a positive suggestion with an important landmark of the pregnancy. For example, prior to the first time that the parents are about to hear the baby's heartbeat, Dr. Goldman will say: *I have found that once we can hear the baby's heartbeat, nausea and vomiting disappear within one week in most of my patients*.

Some practitioners call this kind of conversation *waking hypnosis* because, although there is no formal hypnotic procedure, there is a hypnotic-like response to a suggestion.

I don't like the term "waking hypnosis" because hypnosis implies a mutual relationship, where the recipient of the suggestion has asked for that suggestion. I'd rather call Dr. Goldman's type of influence a strong suggestion. Others call this a "conversational trance."

# No More Premature Babies

Hypnosis is also used during pregnancy to prevent premature delivery. Hypno-therapist Naomi Sarna was called to the hospital by Betsy, a five-months-pregnant woman who had begun labor, and was hooked up to a monitor recording the strength and duration of her contractions. Ignoring the noisy environment Sarna quickly induced a trance and then told the patient a story:

The ocean is changeable. There can be storms. The high seas can be rough. And then the storms can pass; and the ocean begins to calm. The water becomes smooth; the waves become flat. And the muscles in your uterus are becoming smooth, and soft, and comfortable, just gently rocking the baby to sleep. You will be aware of the beeper on the monitor. It is slowing more and more. Soon it will stop beeping. The power of your mind can control your body. The power of your mind will benefit your baby.

Betsy had a hypnosis session every day for three days, was declared stable, and went home. She delivered in her ninth month.

No More High Blood Pressure

Hypnosis is used, too, in controlling high blood pressure caused by pregnancy. Hypnosis alone and hypnosis along with prescribed medication have been proven to lower blood pressure and prevent hospitalizations.

If you have high blood pressure during pregnancy you must go to your obstetrician. Do not use self-hypnosis or go to a hypnotist who is not a physician. Hypnosis can lower your blood pressure, but it will not tell you what's causing the problem. You must know the cause to rule out problems with your kidneys or other organs. It is not safe to simply get rid of the symptoms.

No More Extra Weight

In the last trimester some women are hungry all the time and gain too much weight. Hypnosis is useful for them, too, suggesting they eat vegetables and give up the cookies and cakes.

#### Childbirth

Nurses, doctors, and dads who've been in the delivery room with a hypnotized mom agree that the effects of hypnosis are astounding. All the scientific studies support their observations, too.

The benefit of being hypnotized is apparent even before the couple reach the hospital. They've both been given the hypnotic suggestion to relax and calmly proceed to the hospital when the time is right. One doctor told me about a clearly unhypnotized dad who called, frantically, didn't identify himself and screamed into the phone:

Man: Help! Help! My wife is pregnant and her contractions are only two minutes apart.

Doctor: Is this her first child?

Man: No, this is her husband.

Hypnotic Preparation

Hypnotic preparation for childbirth decreases anxiety and lessens the need for medication. Emotional and physical recovery is speeded up when medication is limited. Researchers at the University of Wisconsin studied two groups of women in their ninth month, each group consisting of women of similar age, health, and psychological makeup. As you see in the following list, one group was hypnotized, the other group (the control group) was simply put into a state of relaxation.

Hypnosis Group Had a group induction

Taught how to deepen their trance

Given suggestions to enjoy childbirth

Give the suggestion that voices in the labor room and delivery room will increase their relaxation

Given a suggestion that one of their hands will become numb, and they'll be able to transfer that numbness to any part of their bodies during the delivery

Given an audio tape of their hypnosis sessions

Told to listen to the tape twice a day

Relaxation Group Had a group lecture Taught how to relax their

muscles

Instructed on how to distract themselves by staring at

something

Given directions on how to push the baby out at the right

time

Taught several different breathing techniques to be

used during labor

Given an audio tape of their

lecture

Told to listen to the tape

twice a day

During the time of this study all women also attended six childbirth education classes provided by their obstetricians. Every woman in the study was told that the specialized training they received by listening to their tapes would give them greater relaxation, less pain, and a more enjoyable childbirth experience.

The benefits of hypnosis are apparent, as you can see from the results shown in the next list. The mothers who were hypnotized had more positive experiences in every way than the mothers who listened to the lecture. From these results, we can only speculate that moms who have no preparation for childbirth have a difficult time.

Results

Hypnosis Group
Shorter labor
Less medication
Palies had higher Anger see

Babies had higher Apgar scores

Felt less pain


Relaxation Group Longer labor More medication

Babies had slightly lower Apgar scores

Felt more pain

< previous page

page\_246



The women in the control group, when compared to moms who had no preparation at all, might very well have had superior experiences, but the hypnosis group exceeded expectations. Hypnosis taught the women to reduce their awareness of pain, which stopped the typical escalating pain cycle.

Obstetricians who hypnotize their patients develop a unique style. Many rely on hypnotic suggestions that include time distortion, reframing, and dissociation.

Time distortion can help the mom feel as if labor is a short, quick episode. When an obstetrician refers an expectant mom to me and I want to use time distortion, I say: *Every minute in labor will seem like a second, every hour will seem like a minute.* 

If I want to reframe labor pains for her I say: The contractions you'll feel will make you happy. You'll know they are caused by your baby. The milder contractions are telling you that the baby is packing her bags. The stronger contractions are letting you know that she's knocking at the door saying, "Let me out."

For dissociation I tell the mom: Other moms may experience pain, but you'll feel only vague discomfort. And the discomfort will seem very far away from you, as if it is occurring in another room.



# Focus On This

In southern Papua, New Guinea, women are expected to give birth unattended. They have a superstition that anyone watching a birth could become ill and die. In the United States, our delivery rooms are full: husbands, labor coaches, obstetricians, nurses, and more. In New Guinea one woman out of 17 dies during pregnancy or childbirth; in the United States the risk is one out of 3,500.

Many doctors who hypnotize their patients for delivery do not use the word pain. Instead they say "pressure" or "discomfort" or "signal." Dr. Marc Oster, a psychologist/hypnotist from Illinois, teaches pregnant moms to quickly and easily retreat to a place of comfort in their minds. He concentrates on the phrase "quickly and easily." They practice this for several weeks before delivery, and then during labor and delivery he simply says, "quickly and easily" and they go right to that place.

During hypnotic sessions prior to delivery Dr. Oster pairs contractions with deepening. By the time the patient is in labor it is automatic for her to go into a deeper and deeper trance whenever a contraction occurs. She's


been given the posthypnotic suggestion that when a contraction starts she closes her eyes and deepens her trance. When it's over she awakens feeling refreshed.

< previous page

page\_247

Dr. Larry Goldman believes that some women expect childbirth to be extremely painful because of tales they've heard from family members, or from television shows or movies that depict torturous labor. He believes that hypnosis empowers the woman to experience labor any way she wishesif she needs to keep a little pain, he allows it. Dr. Goldman insists that fathers come to class, too. He explains that many people are ignorant about hypnosis and may try to sabotage the childbirth experience that the couple is preparing for. The dads are instructed that they have the role of supporting mom and supporting hypnosis when negative comments about hypnosis come up.

You may be familiar with the Lamaze method that instructs the moms to concentrate on their breathing. This serves the purpose of distracting moms from the pain of contractions. Dr. Goldman, like Dr. Oster, teaches his patients to focus on the contractions and use them to signal the beginning of a deep relaxation state.



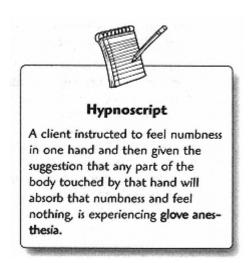
Attitude has a lot to do with pain perception and the experience of childbirth in general. Listen to Isadora Duncan, a dancer who achieved world-wide fame at the beginning of the twentieth century: "Childbirth is uncivilized barbarism. It is monstrous torture. It should be stopped. I tremble with indignation when I think of the blindness of men of science who permit such atrocities." Compare her to Golda Meir, Prime Minister of Israel in the early 1970s: "Men are discriminated against because they can't bear children. Who are these crazy creatures who deem it a misfortune to get pregnant and a disaster to give birth to children? Giving birth is the greatest privilege we women have."

# Learning How to Deliver

Dr. Goldman offers his expectant couples a six-session "Hypnosis for Childbirth" class.

In Session #1, the couples learn about hypnosis, experience trance, and watch a video of a hypnotized mom delivering her baby.

In Session #2, the class watches a video about the biology of childbirth. Moms are hypnotized and given the suggestion: You will look forward to each contraction because each contraction brings you closer to your baby. The fathers learn how to hypnotize their wives during this class, so that they can practice at home. The moms are hypnotized to pair contractions with relaxation. Dr. Goldman reminds the class that when the heart contracts there is no pain, when other muscles contract there is no pain, and during childbirth when the uterus contracts, there will be no pain. It is a normal physiological process.



In Session #3, a husband and wife who recently delivered come to class to share their experience, answer questions, and show off their baby. Also at this session music is introduced as an induction, the moms are taught a rapid induction method, and couples are taught the basics of self-hypnosis and urged to practice hypnosis at home.

In Session #4, the class takes a tour of the hospital, during which time couples are asked to remember as many physical details of the hospital as possible. Later, these details are incorporated into hypnosis practice sessions at home.

In Session #5, more rapid induction techniques are taught and *glove anesthesia* is taught, which gives the patient the ability, under hypnosis, to numb any part of her body. Couples are taught to rehearse, under hypnosis, labor and delivery, and they are encouraged to practice daily.

In Session #6, couples are prepared for all possible complications and taught that if any complications come their way, it will be easy for them to adapt. During hypnosis, couples are encouraged to look forward to the delivery as a joyful celebration. Dr. Goldman encourages his patients to take medication during delivery if it will help them stay in control. He believes that taking control of her experience is important for every mom.

Hypnosis-trained mothers do very well during delivery. According to the mothers and the doctors who treat them, the advantages of using hypnosis during childbirth are:

- " Feeling less fear.
- " Feeling less pain.
- "Experiencing no side effects from medications, for mom or for baby."
- "Feeling in control of the contractions.
- "Recovering quickly from delivery.
- "Feeling physically and mentally alert, not fatigued, afterward.
- "Experiencing a shorter time in labor.
- "Staying a shorter time in the hospital.
- "Being less at risk for depression after delivery.

# The Late Baby

When hypnosis is used on a mom who is beyond her due date and about to have her labor induced, it is another one of those circumstances where we really don't know if

hypnosis was the hero. Labor might have begun spontaneously at that time, anyway. But maybe not, and surely it's better to try hypnosis before medication.

Hypnotist Naomi Sarna spent two hours hypnotizing a patient in the hope that labor would begin. Sarna says: "While Mrs. Kirk was in trance I reminded her that she was familiar with opening and closing her body. Ever since she was born she's been opening and closing her fists, her eyes, her mouth. I asked her to visualize those opening and closing movements, one at a time, and then I said, *Now is the time to let your mind wander and become open and relaxed. All the hormones in your body are moving at the proper rate to make your uterus relax and contract. Think of a rose openingeffortlessly, beautifully, comfortably. You know exactly how to begin your contractions. Your hormones will flow at the most useful rate. You are beginning labor."* 

Four hours later Mrs. Kirk called from the hospital. She was in labor!

## **Scripts**

Many of my expectant moms ask me to make a tape for them and they play it during their labor. Here is an outline of the script I use for that tape:

Introduction: "This tape will help prepare you for childbirth. Beginning in your ninth month please begin listening to it, to practice putting yourself in the hypnotic state. You will feel just like you did when you were in my officecalm and comfortable and safely hypnotized. About one week before your due date, or as soon as you have your first signals that your baby is packing his or her bags and getting ready for the journey, please play this tape. Moms, please listen to this tape while you're laboring at home. Don't listen to it in the car on the way to the hospital, unless you use headphones. You don't want the car's driver to become hypnotized!"

Induction: Every mom has her own personal induction that we practiced in my office. See Chapter 24, "Do-It-Yourself Inductions," to create your own individualized induction.

Deepening: You'll do this for yourself, too. The moms have been trained by me to focus on a particular scene in their mind and count to five. With each number they say, they see an additional detail in their scene.

## **Hypnotic Suggestions:**

You are looking forward to this interesting adventure.

You'll find a way to have fun while you're in labor.

Your body knows just what to do just how to move . Sometimes you'll wiggle in just the right way to get things going.

Your labor will feel mild. You'll be doing everything just right. You'll know just when to push and just when not to push.

Everything will come easily to you everything will come automatically to you.

Labor will be but a vague distraction just an annoyance.

< previous page

page\_250

You'll be relaxed and at ease alert when you need to be alert, and drowsy when you need to rest.

Throughout your hospital stay in the labor room, in the delivery room you will have a feeling of safety.

You will always know you are safe.

You will always feel secure.

Please visualize yourself in the labor room.

As you watch yourself please feel the tremendous love you already have for this baby.

Direct your love to your baby by surrounding your baby, inside your body, with soothing white light.

The white light will guide your baby. Your baby will emerge from you smoothly, carefully, perfectly.

Your baby is receiving your love. In the labor room please see yourself surrounding your baby with loving, white light. You can make that white light appear around you and around your baby.

That white light lets you know that you are doing everything right. You are so comfortable. Notice how comfortable you are. And you continue to be so comfortable during delivery.

You are calm and you are breathing just right. You will take your thoughts far away. Go to a serene place, the place we decided upon earlier and called your serenity spot a place in your mind, a place where you can feel only peacefulness, a place where pain is not permitted.

In your mind you are a part of that calm, replenishing scene in nature and you are calm.

You are so happy to know you will soon have your miracle in your arms.

Any time during your labor you can transport yourself to your serenity spot. And in your serenity spot you'll be comfortable, shutting out any disturbances. You are safe and secure, calm and comfortable, rested and relaxed.

Your labor pains will be nothing but a vague distraction.

They're a nuisance, a minor disturbance. And they're so far away. You are busy. You are absorbed in that scene of nature.

It will be easy for you to distract yourself from the discomfort of labor.

You will find that you know just how to push and just how to move to get that baby born.

Your delivery will be successful in every way.

Your experience will be interesting, and leave you in a good mood. Look at yourself, in your mind's eye, you are so happy and so proud of your hard work proud of your accomplishment.

And now you are a mothercongratulations!

# Ending:

And now you know that you can feel comfortable during labor and during delivery. And you can take yourself to a serenity spot, a place in your mind, that keeps out pain. And you can create the image of white light to soothe you and to guide your baby. And you can accomplish this, whenever you need to, wherever you are, just by visualizing your serenity spot and closing your eyes and counting to five.

And now you may leave the hypnotic state for today. And everything I told you will stay with you. My words will be there for you and you will know just what to do when labor begins

As I count backwards from five to one please begin to come back to regular. Permit your ordinary feelings to return to your body. Permit your ordinary feelings to return to your mind.

Slowly, at your own pace, come back to your ordinary self.

Five take your time four we have plenty of time three two return your ordinary feelings to your mind and to your body one.

When you are ready please stretch out and open your eyes.

Take all the time you need.

You are back to regular.

You did very well today. And you will do very well during childbirth.

Congratulations.

Home with Baby

Sleep deprivation is wicked. It's the biggest problem you'll face during the first couple months after your baby is born. Here are some sleep suggestions to include in your self-hypnosis script. Add some more that pertain just to you.

- "Whenever the baby sleeps I'll be able to fall asleep promptly."
- "No matter how deeply I'm sleeping, if I'm supposed to be getting up with the baby I'll awaken as soon as I hear the first cry.
- "If I'm fortunate enough to have someone else feed the baby for one feeding I'll be able to sleep and I won't hear a thing. I'll awaken refreshed from those extra hours of sleep.
- " If I'm particularly irritable around the ones I love, I'll explain that it's lack of sleep that makes me that way.

Here are some other good suggestions to help new moms recover rapidly and feel good about themselves:

- "I'll have an excellent recovery from childbirth. I'll heal easily and rapidly.
- "I'm a natural mother; really enthusiastic about mothering.
- "I appreciate the miracle of this baby's birth.

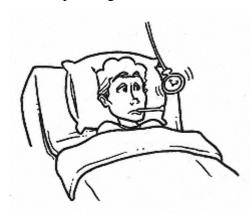
- "I am capable and competent, happy to be a mom.
- " Feeding will be easy for me.
- " I'll ask for help whenever I need it.

# The Least You Need to Know

- Hypnosis can help you get pregnant.
- Hypnosis can help you feel better throughout your pregnancy.
- Moms who learn hypnosis before delivery say that it makes a tremendous difference during childbirth—for the better.
- You'll need to practice going in and out of trance daily. It's a skill that gets better with practice.

page\_253

Chapter 19 In the Operating Room



# In This Chapter

- ➤ What are you thinking?
- Hypnosis helps you talk to your surgeon
- Hypnosis helps you listen to your surgeon
- Getting hypnotized
- Breezing through your operation, compliments of hypnosis
- > Home sweet home

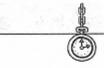
Once upon a time when you needed surgery, you'd enter the hospital on Monday, relax on Tuesday, have your operation on Wednesday, stay in bed Thursday, benefit from the care of nurses and doctors for another week, and remain in the hospital until you were fully recovered.

Today you can have out-patient gallbladder surgery and out-patient brain surgery! It's urgent that you do all you can to hasten your recovery from surgery. Many, many scientific studies have proved that hypnosis can influence the outcome of surgery.

Your Thoughts Can Affect Your Body

Surgery is a psychologically critical event. Before, during, and after the operation your body will react not only to the physical and chemical interventions, but to the noises

and the people in the hospital, the attitudes of everyone you encounter, and your own beliefs, expectations, and thoughts.



#### Focus On This

Doctors have published many scientific papers proving that when patients get hypnosis in addition to their ordinary anesthetic, the surgery outcome is more successful. Using hypnosis reduces costs, too. Probably, it's the mysteriousness of hypnosis that has kept it from becoming known as a miracle addition to surgery. Insurance companies and HMOs may lead the fight for acceptance of hypnosis as a routine presurgical process.

Until chemical anesthesia was introduced in 1846, surgery was a brutal experience. It was only in emergencies that a patient would consider an operation. An operation caused so much pain that patients tried to put themselves into a coma or a stupor before their operations began. Sometimes they used alcohol, sometimes cocaine, and sometimes they banged their heads to give themselves a concussion! Franz Mesmer introduced some ideas in the early 1800s that started people thinking about pain control; but his views were not generally accepted. (See Chapter 5, "Magnetism and Mesmerism.")

The best surgeons were speedy, in an attempt to limit their patients' agony. As soon as reliable analgesia was developed, it rapidly gained popularity. Anyone who had used hypnosis dropped it in favor of the new anesthetic techniques. It was not until the end of the twentieth century that scientists realized there is a place for both chemistry and hypnosis. In fact, most patients need all the help they can get.

Today, half of all surgeries will have you home on the same day as your operation. Short hospital stays are the norm: New mothers must leave the hospital in a day or two; orthopedists do much of their surgery in the ambulatory (out-patient) suite; patients who get a new kidney, who used to stay in the hospital for a month, now go home within one week of their transplant; after a heart attack you might be sent home in a few daysyears ago you were hospitalized for a month.

It's very important that you use your mind to enhance your healing; that way when you leave for home you're well on your way to recovery.

# Relax Before Surgery

You can be calm before your surgery. You can use hypnosis to give yourself a positive outlook, happy thoughts about your future, and enthusiasm for the experience. Lillian, a dress designer who came to my office the day before her scheduled hospital admission, told me after her operation that I probably went a bit too far in my suggestion to her. I told her: *You will eagerly look forward to your operation. You will think of it as an interesting adventure.* 

Lillian said that when she and her husband were leaving for the hospital her husband thought she was nuts when she said, "I'm so excited. I can't wait to get there." When

they arrived at the hospital the admitting clerk was taken aback when Lillian said, "Wow, what an exciting experience. I have never had an operation before, so I've missed all this."


Lillian is proof that hypnosis can help you change your ideas about surgery and give you a new and positive attitude.

## Relax During Surgery

You can be calm and cooperative during your surgery. Hypnosis can prepare you for the operating room and the recovery room so that you'll have no anxiety, and your body will begin healing promptly. One of the suggestions I gave Lillian was: "When you awaken from the anesthesia you'll be remarkably comfortable."

When Lillian opened her eyes, she startled the recovery room nurse who asked her how she was feeling. Lillian groggily mumbled, with tubes protruding from her nose and wires extending from her arm, "Remarkably comfortable." Lillian went on to explain to me, "And the darndest thing is, I meant it. I was perfectly comfortable."

## Going Home



Hypnosis can enhance your recovery at home, too. Lillian said that after she was home for a few days she knew she had been "over-hypnotized" (her words) when she began to write a thank-you note to the hospital administrator!

Lillian is very hypnotizable, and my suggestions went directly to her unconscious mind. She and I planned all the suggestions together and at the time none of them seemed outlandish. I often use those same words for other presurgical clients. Although Lillian's mind took the suggestions to an extreme, the results were wonderful and she says she'll do it again if she needs surgery in the future.


Words, music, touch, and the general environment can join together to influence the way in which you will or will not feel pain. Chemicals may still be necessary to ease your pain, but your experience will also be affected by these other types of interventions, called *conscious sedation*, *behavioral anesthesiology*, *or nonpharmacological analgesia*. Words and sentences can be delivered like pillsin prepared, measured dosages.

# Communicating with Your Surgeon

Some patients want to know everything about their operations and others want to know nothing. In my experience, those who need lots of information tend to get

surgeons who hate to speak, and those who want to be told only that everything will be just fine tend to get surgeons who insist on communicating all possible problems.

There was a time when patients were deliberately kept in the dark. Nowadays, when that does occur it's usually by accident. Many doctors are far too eager to tell a patient everything, even when the patient is not interested or is made worse by the information. How can information make you worse? By giving you too much to worry about.



Patients sometimes complain about lack of communication. Busy nurses and doctors may assume a patient knows about his or her condition, but in fact, no one has taken the time to communicate information to that patient. The head nurse on a surgical floor received a call: "Please tell me the condition of Mr. Stevens in room 405. He was operated on two days ago, and I would like to know how he's doing and when you expect him to be discharged." The nurse checked the patient's chart and replied, "His condition is excellent; if he continues improving at this rate he'll be home the day after tomorrow. Who am I speaking to, please?" "Oh, this is Mr. Stevens in 405. Sorry to bother you, but my doctors don't tell me a thing!"

Your preference for knowing or not knowing medical information about your condition seems to be an inborn trait, consistent with your personality. Do you want to know everything about your surgery, or do you want to know nothing at all?

Everyone is different, and the information you get from your surgeon as well as the suggestions you get from your hypnotist should be adapted to your individual coping style. What's your style? Are you an information seeker or are you a truster? How would you answer these questions?

- 1. Are you the type who wants to know everything about the surgery?
- 2. Do you ask the doctor to draw diagrams?
- 3. Are you online looking for chat rooms of others with your condition?
- 4. Have you read tons of books about this operation?

If you answered "yes" to these questions you're an information seeker, you cope best by knowing more, and you'll increase your recovery rate if you are given:

- "Specific information.
- "A feeling that your opinion counts.
- "The opportunity to know exactly what will happen to you from the time you leave your house through the day you leave the hospital.

If you answered "no" to questions 1 through 4, you probably put all your effort into finding the very finest doctors and developing a great trust in them. It's sufficient for you to know that you're in capable hands, you don't need to know exactly what those hands will do. You'll increase your recovery rate if you are given proof that your doctors are excellent and reason to have confidence in your surgeon.

Laura is a "truster" who came to me before her face lift. The fact that it was elective surgery didn't make it any easier for her. Laura was upset because her plastic surgeon gave her a video to watch and pamphlets to read. She was becoming more and more anxious. I gave her the following suggestions:

- "When you are given information you can pay attention to it or you can ignore it.
- "Your body will understand that every time you are offered information, that is a signal it's time to heal."



Dr. Mehmet Oz, cardiac surgeon at Columbia-Presbyterian Hospital in New York City, encourages his patients to be hypnotized before surgery. Says Dr. Oz, "The formal medical use of hypnosis has been scientifically endorsed as a complementary health therapy."

If you're scheduled for surgery you can expect a visit from the anesthesiologist the night before your operation. If you are admitted to the hospital on the same day as the surgery the anesthesiologist will probably find you early in the morning to have a chat. In tests done at several hospitals it was determined that a five-minute talk with the anesthesiologist prior to surgery boosted recovery rates and made it possible for those patients to be discharged earlier than patients who had the same operation, same surgeon, same anesthesiologist, but no presurgical chat.

We know that words make a difference. In the hospital, right before your surgery, you're in a very suggestible state. The words spoken by the doctor who, literally, has your life in his hands, are powerful words. Those words are strong enough to affect the course of your recovery.

In a progressive hospital you'll be offered a visit with a hypnotist in addition to the anesthesiologist. Hypnotherapist Victoria Hughes, a former member of the Cardiac Complementary Care Center at Columbia-Presbyterian Medical Center in New York City, says that practicing hypnosis in the hospital is challenging because of noisy distractions and intrusions. "But," says Hughes, "it is precisely because the patients can't

control anything around them that hypnosis lends itself so beautifully to this situation. Hypnosis empowers them to take control of their inner experiences. This reduces anxiety, promotes a positive mental state, and helps the body recover more efficiently."

# **Every Word Counts**

We know that patients going in for surgery are vulnerable and suggestible. That means that everyone in the operating room, and the personnel who attend to the patient before the operation, too, have an opportunity to add to the patient's positive frame of mind.

For example, when lab technicians are about to take blood they can say: "Watch out, I'm gonna stick you now," or "I'm going to clean your skin with some alcohol and you might be surprised to find that the coolness is already beginning to numb your skin." The aide wheeling the patient from the hospital room to the surgical suite can say: "Good luck," or "Lucky you. I know your surgeon (or nurse, or anesthesiologist) and all her patients do great."

Dr. Elvira Lang, who is now Chief of Cardiovascular Interventional Radiology at Harvard Medical School, stunned her colleagues when she was Director of Vascular and Interventional Radiology at The University of Iowa Hospitals. She insisted on teaching everyone who had patient contactincluding nonmedical personnelhow to communicate with the patients in a positive, calming manner. The skeptics changed to admirers when Professor Lang proved that her patients recovered quicker than expected.

# Communicating in the Operating Room

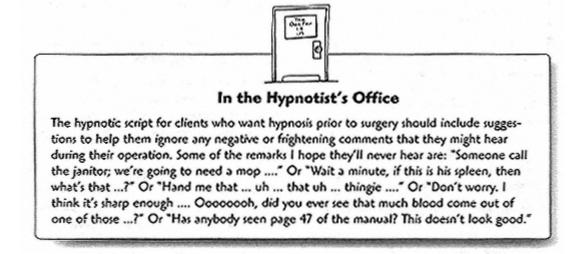
Some anesthetized patients are aware of their surroundings even though they are under anesthesia and cannot feel anything.

How do we know? Patients sometimes recall incidents or words that were spoken while they were on the operating table. To confirm this there was an experiment done many years ago in which 50 patients had their regular anesthetic and then surgery, but 50 other patients had their regular anesthetic but then before surgery, while anesthetized, were told a brief summary of the Robinson Crusoe story by Daniel Defoe. Then they, too, had their operations. Before each of the 100 patients was discharged from the hospital they were asked several questions including:

- 1. Do you remember your operation?
- 2. Do you remember any pain during your operation?
- 3. Do you remember any stories told during your operation?
- 4. What does the word Friday mean to you?

All patients said "no" to questions 1, 2, and 3. And all 50 patients who went directly from anesthesia to surgery, with no intervening story, answered question 4 by responding: "Friday is the last day of the work week." However, of the 50 patients who heard the Robinson Crusoe story (in that story a significant character is called Friday), 25 patients said: "Friday is the last day of the work week" and the remaining 25 said: "Robinson Crusoe." This established for the skeptics that some patients can hear while anesthetized.

In California a patient sued her doctors when she had a difficult recovery complicated by an emotional condition. She said, and the jury agreed, that the emotional state was caused by the words that she had heard while under anesthesia. The patient maintained that she recalled her surgeon referring to her body in a derogatory manner during the surgery. She won the lawsuit, but the courts missed the lesson. The lesson should have been that words said in the operating room might be heard by a patient, and can impede or facilitate recovery. Instead, the anesthesiologist was blamed for not keeping the patient in a deep enough state of sedation!



Since awareness under anesthesia is possible, what happens if one of the nurses or doctors makes an ambiguous statement? The patient may easily misinterpret it. The operating-room staff needs to think fast and reframe the comment. If one member of the team says, "That looks nasty," another team member can counter with, "It's easy to fix. I'll make it better right away."

When Dr. Thomas Whalen was in the operating room he heard another surgeon say, during the operation, "She's really oozing a lot. I thought these people weren't supposed to bleed." Dr. Whalen immediately asked the surgeon to pause and then said, directly into the patient's ear, "You can safely direct your blood flow away from the site of the operation. That way the surgeon can work more effectively. At the end of the procedure you can return the blood flow to the site to promote healing." The oozing stopped.

< previous page

page\_261

**Hypnotic Suggestions** 



#### Focus On This

Surgeons, like musicians, athletes, and other performers, concentrate so intensely on their work that they often put themselves into trance. You want your surgeon to be in a trance-like state during your operation. It assures you that your surgeon is concentrating only on you and has shut out the rest of the world. There will be no distractions.

Among the suggestions that I offer to presurgical patients are the following:

- " You'll be curious about the operation.
- "It will be easy to fall asleep the night before your surgery."
- "You'll be calm and comfortable before the operation begins, during the operation, and afterwards."
- "It will be easy for you to keep your blood away from the surgical site during the operation.
- "You'll be surprised at how quickly your wound will heal.
- "You may be amazed at just how comfortable you'll feel.
- "Discomfort can be a sign that your body is healing. You may not experience discomfort, but if you do it will be brief and will remind you that your healing has begun.
- "If you hear any comments that sound stupid or negative you'll disregard them.
- "When you wake up there will be a tube in your throat. It won't bother you at all when you relax the muscles in your throat. When you take deep breaths through the tube you'll be ready to have it removed.
- "You'll notice something or hear something that will catch your attention soon after you come out of the anesthesia. That will be a sign that all went well and you are beginning your recovery.

Feel free to take my suggestions to a hypnotist prior to your scheduled surgery. Use all or some of them as your presurgical script, or write your own script (see Chapter 25, "Do-It-Yourself Scripts") or use a presurgical audio tape. (You'll find some in bookstores or for sale over the Internet.)



## In the Hypnotist's Office

Marylou came to my office for presurgical hypnosis, and a few weeks after her surgery she reported: "I have some claustrophobic tendencies. When I had cataract surgery the nurse draped my face, cutting out a hole for my eye. And one arm was tethered, the other had IV lines in it. I remember saying to myself, 'Gee, ordinarily I'd be upset, maybe even panicky, with this cloth over my face and my arm held down. How interesting that I'm not concerned.' Later, after the surgery, I recalled that I was given the hypnotic suggestion that I would cope well with any surprises. It was as if my nervousness was replaced by confidence."

# More Presurgical Suggestions

I also tell my clients the following:

You will look forward to your surgery because it will make you better. It is a challenge and you are a bright, curious person who enjoys being challenged. When you think about your up-coming operation, it puts you in a good mood. You are confident that you made all the right decisions, all the right choices. And now you can relax and get ready for the challenge, for the adventure, for the new experience. You are hopeful and optimistic. You are thinking pleasant thoughts.

Please visualize yourself the night before your operation. You are relaxed. Notice how calm you are. You are thinking pleasant thoughts. Now please see yourself right before the surgery. How calm you are. And you are cooperative, and you are optimistic. You're in a very good mood. You are curious. You are confident. Very confident. You have excellent coping ability.

Now please visualize yourself during the actual operation. You are in the surgical suite. You see the surgeon, other doctors, nurses, the anesthesiologist. And you see yourself being well cared for. It's easy for you to notice everyone's professionalism, everyone's competence. And as the surgery begins, so your healing begins. You body is already getting prepared to heal. Your vital signs are excellent. Your bleeding is minimal. Your body is responding beautifully. Congratulations, this surgery is a success.

You may wish to add your own suggestions something about the recovery room, your hospital room, and then your home.

# Relief from Anxiety

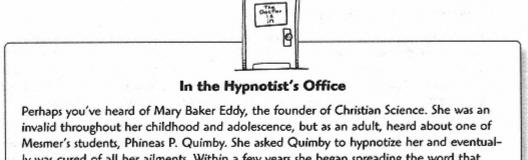
Some patients need specific suggestions about coping with anxiety. I encourage them to visualize a scene of nature and use that as an image to focus on when they become tense. They are then told:

- "It will be easy for you to close your eyes and see your special scene.
- "As soon as you see that scene you'll feel relaxed and calm.
- "Concentrating on that scene will make time pass very quickly."
- "The more you focus upon that scene in your mind, the more safe and secure you will feel.

### Relief from Bad Memories

Some patients need specific suggestions to eradicate the unpleasant memory of a past surgery. They respond well to the suggestions:

- "This hospital experience is different from past experiences. This one is the easy one.
- "This operation will be a good experience.
- " Your mind will enjoy the adventure of surgery.



invalid throughout her childhood and adolescence, but as an adult, heard about one of Mesmer's students, Phineas P. Quimby. She asked Quimby to hypnotize her and eventually was cured of all her ailments. Within a few years she began spreading the word that people could be cured by words and needn't take medications. She decided that Quimby was a mediator between herself and God, and thus began the Christian Science religious movement.

You can ask your hypnotist to make you a tape, or buy a ready-made presurgical audio tape, and bring it with you to the hospital. You can play it up until the moment of surgery. If you need it for pain control after your operation, it will be right there for you, too.

# Benefits of Hypnosis

Hypnotized patients have no anxiety before their surgery and do a good job following their doctors' instructions. During the surgery, hypnotically prepared patients:

- "Lose less blood than do nonhypnotized patients."
- " Have lower heart rates.
- "Have lower blood pressure.
- " Need less anesthetic.



# Look into My Eyes

With all the evidence showing that hypnosis makes a big difference in patient recovery and in saving money for the hospital, how come hypnosis is not required? Why aren't hypnotists employed by hospitals, surgeons, and insurance companies? How could it be that we still think hypnosis is an exotic, unconventional mode of treatment?

After the surgery, hypnotically prepared patients have:

- "Shorter hospital stays.
- "Less pain.
- " Decreased need for pain killers; lower usage of narcotics.
- "Less anxiety.
- " Earlier restoration of bowel and bladder function.

Hospitals and insurance companies benefit, too, because hypnosis results in thousands of dollars of savings, per patient.

There is a large body of research supporting the notion that hypnosis relieves the stress of surgery and reduces complications from surgery, because when your body is not fearful it is more efficient at healing. In yet another experiment, to again prove the worth of presurgical hypnosis, Dr. Marcia Greenleaf, New York City psychologist and medical hypnotist, and psychologist Dr. Stan Fisher studied 32 heart bypass patients. The patients were divided into three groups. One group was given no intervention. Another group of patients was put into trance and taught to relax. And a third group, called the hypnosis group, was put into trance and told:

- " You will cooperate during surgery.
- "You will protect yourself during surgery."
- "You will let your body know just how to respond before the operation, during the operation, and after the operation.
- " Your blood pressure will be normal.
- "During the surgery your blood will stay away from that area, and will return afterward.
- "You will have rapid return of appetite and thirst.

Sure enough, it was the patients in the hypnosis group who had the best outcome and were discharged earliest. Of course, patients often don't credit hypnosis with their successful experience. A good hypnotist empowers the patient to feel self-confident, not dependent upon the hypnotist.

< previous page

page\_265

It is quite amazing that your bodily functions controlled by your autonomic nervous systemthe involuntary physiological responses presumably outside of your conscious controlare affected by your mind. Your mind can control your body.

Hypnotherapist Victoria Hughes says, "I love assisting clients who are facing surgery, because the results are so consistently and predictably good. Everyone gets some benefit from surgical hypnosis. Perhaps they'll get anxiety reduction before their operation, proper blood flow during their operation, and reduced pain and faster healing afterward. Some people get all these benefits."

# Home from the Hospital

Hypnosis will also help you when you get home. Go to a hypnotist with a script that is just right for you. Have yourself hypnotized to:

- "Always take your medication on time.
- "Stick to your prescribed food or exercise program.
- "Continue healing at home.
- "Gain your strength back gradually and consistently.
- "Talk about your operation only to people who ask to hear about it.
- "Remember the good parts of your hospital stay; forget anything else."
- " Easily communicate with your doctor whenever necessary.

Hypnosis can help you maintain good health. It can influence your experiences so that you think in a positive way.

### The Least You Need to Know

- Hypnosis is an underutilized technique that does wonders when used prior to surgery.
- Influencing a patient's beliefs and attitudes before surgery may influence the course of the surgery.
- Hypnosis can create ways of viewing the entire surgical circumstance that will amplify the most favorable outcome.
- ➤ The benefits of presurgical hypnosis are physical, emotional, and financial.
- The astounding results obtained with presurgical hypnosis prove that psychological events can lead to physiological changes.

# Chapter 20 Open Wide



# In This Chapter

- Hypnosis to the rescue: Fear no more
- Speedy inductions
- Hypnosis in the chair
- Hypnosis for clenching and grinding

Dentists get bad press. Remember Steve Martin as the sadistic dentist in the movie *Little Shop of Horrors?* People talk about going to the dentist as if it were the most painful thing on earth. It's not, and it's certainly not when it's mixed with hypnosis.

What do you get when you mix hypnosis with dentistry? Trance and dental medication! But seriously, folks.

Hypnosis and dentistry really do go together. Read about the ways in which you can avoid injections, eliminate nighttime grinding, and actually have fun at the dentist's office.

# Scared of the Dentist?

Are you someone who does not go to the dentist? Are you afraid? Do you have dental phobia? You're not alone; fear prevents many, many, people from getting proper dental care.

Do you stay away from dentists because you anticipate pain, feel vulnerable, and then are embarrassed by your feelings? Do you think the only way to avoid revealing your

embarrassment is to avoid going to the dentist? There is another option for you. You can change your feelings about the dentist and change your experience in the dentist's office. You can do this, of course, using hypnosis.

Hypnosis can rid your mind of its dentist fears, and hypnosis can increase your coping skills so that you'll feel less nervous. Some dental patients use hypnosis so they can avoid chemical anesthesia. They don't like having a numb mouth, or they don't like nitrous oxide (often called sweet air), or they have a medical condition that prohibits them from taking any sedative drugs. Other dental patients request hypnosis in addition to regular anesthetic. They need hypnosis to take away their anxiety and to get them to keep their next appointment.

## Name Your Fear

If you are afraid of the dentist, it's a good idea to know exactly who you are afraid of. Look at the following list and see if you can match the dental specialist with his or her specialty. (The answers appear at the end of this chapter.)

Dental Specialist Pick a Specialty from This Column
Endodontist Gives you crowns, bridges, dentures
Oral surgeon Straightens your teeth with braces

Orthodontist Removes your tooth's nerves (root canal)

Pedodontist Removes your teeth

Periodontist Treats children, even a toddler

Prosthodontist Cares for your gums



#### Focus On This

A dentist can work on a hypnotized patient, with hypnosis as the only anesthetic, and accomplish all that would be accomplished with chemical anesthesia. A deeply hypnotized patient will not feel the drilling, an extraction, or even a root canall

You may be fearful of the dentist because of tales you've heard. Or, you may be fearful because you once had a bad dentist and a bad experience. By now you know the truththese days, with all the advances in anesthesia, properly performed dentistry is pain-free. But, the truth is not helping you. Your mind and body continue to drive you to tears when you attempt to make an appointment with the dentist.

Hypnosis is used in dentistry instead of anesthetics or as a tranquilizer in addition to anesthetics. The patient can be hypnotized before the dental appointment, or go to a dentist who also practices hypnosis. Dan's dentist referred him to me because Dan has never made it to an appointment. He means well, he tries, but he just can't get there.

# Dan Goes Kayaking

Dan is a handsome man who has a high-profile position and it seems strange that his teeth are discolored and crooked. He's well-dressed, appears affluent, is often in the media, and, he confessed to me, "I try to keep my lips closed as much as possible. I actually have trained myself to speak articulately without showing my teeth."

It's time for Dan to get a grip on this problem. I speak to him for a while, learn about his interests and some of his ideas; but mostly he wants to talk about his fear of dentists. I hypnotize him and then give him the following instructions:

As you drift off into a comfortable place in your mind you'll become aware of an amazing talent that you have. You have the talent of forgetting about one of your arms. Your eyes are closed and you're comfortable and calm. Your body is heavy, your arms are heavy, and one of your arms is just where it's supposed to be but you don't need to know exactly where that is.

You can be unconcerned and you can turn off all feeling in that arm. When you discover the interesting feeling of not feeling, you'll smile. And I'll know that you know how to have an arm with no feeling. Maybe it will be a numb arm. Maybe it will feel like no arm at all. Maybe it will be a heavy arm that's wandered away. Maybe it's become a Styrofoam arm, an arm with no feelings because it's made of Styrofoam. You're a talented man. You can turn off all feeling in that arm.

In your mind, please see your arm sprawled across a table. And watch it. Watch what happens when the arm with no feelings is touched. Nothing happens. Watch what happens when that arm is pinched. Nothing happens. Now watch a heavy book plop right down on top of your arm. Nothing, again. Now watch an ice cube on your arm. Look at that it's melting, but your arm feels absolutely nothing.

You're a talented guy. You have the talent to turn off feeling in one part of your body. Now you can turn off feeling in another part of your body. Let's try your mouth. Please visualize your lips your mouth your teeth your tongue and your gums. Your entire mouth area is becoming numb. Watch and see it become more and more heavy numb unfeeling good.

Some people like to go to a dentist and some don't. You don't like it. You don't have to. You just have to send your mouth. And your mouth won't care because you can turn off its feelings.

While you go off to the river to go kayaking, actually see yourself in your kayak, now, please. Good. Now, please send your mouth away. Your mouth really needs a lot of work. Please send your mouth to Dr. Mindlin, the dentist you were telling me about.

While your mouth is at Dr. Mindlin's office, please have a good time on the river. Watch yourself in the water. Watch what good control you have. You know how to do the right thing for yourself. You always make the right moves.


While you're in the kayak, your mouth is at Dr. Mindlin's. If you look in another part of your mind you'll see your teeth being examined by the dentist's capable hands. See that? Please watch your mouth while Dr. Mindlin examines your teeth. He's poking and scraping but you feel nothing. Your mouth has no feelings.

It's easy for you to be relaxed and disconnected. You can move your mind away from your body. You can be busy with wonderful pictures in your head and your mouth has absolutely no feelings now. In your mind's eye please watch the dentist as he puts instruments in your mouth. You feel nothing. Your mind and body are disconnected.

Whenever you'd like you can close your eyes, imagine your arm lying across a table, and then tell your mouth that it is as unfeeling as that arm. It is numb. Once you have a numb mouth, it'll be easy for you to spend 45 minutes at a time in the dentist's chair.

This dissociation technique worked for Dan. I spoke to his dentist prior to our meeting and was assured that he'd never need to be in the chair longer than a half-hour.

If you suffer from dental phobia this is a good script to use. Take it with you to a hypnotist or hypnotize yourself. (See Chapter 24, "Do-It-Yourself Inductions.") To find a dentist in your area who practices hypnosis check the resources in Appendix D, "Finding a Hypnotist," in the back of this book.



Have you heard about the guy with the swollen cheek and infected tooth? He asked the dentist: "How much to have this tooth pulled?" The dentist said, "\$70.00." Puzzled by the expense, the patient asked, "What? For only a few minutes work?" The dentist replied, "I can extract it very slowly if you prefer." Just as an excellent dentist is efficient and quick, so an excellent hypnotist can rapidly help you attain a trance-state and quickly relieve your anxieties and numb your mouth.

## Carolyn Goes Numb

I use dissociation with Carolyn, too, but of a different sort. She is not an adventurous woman and kayaking is not for her. Carolyn has a toothache but fled the dentist's office in fear before any work could be done. The method I use with Carolyn is one of Dr. Milton Erickson's techniques. It is a confusion technique which will distract Carolyn's attention from the work going on in her mouth. Once she's in trance I tell her:

Keep all your fearfulness. Keep all your pain. But, all your pain and fear will be transferred to your right hand. Please walk with your right hand away from you; you don't want to let your pain touch your body. And when you go to the dentist, inform her that she may not touch your right hand. Do not shake hands with the dentist. If anything touches your right hand it will be painful for you. When the dentist begins to work on your teeth you'll feel some discomfort in your right hand, but it won't be bad. Just keep your right hand away from you. And, of course, your mouth will feel nothing.



## Look into My Eyes

Hypnosis is powerful enough to take away feelings of all pain. Do not go to a hypnotist who promises to do that, unless your dentist and doctor agree it's a good idea. You need to feel some pain to pick up the signals your body is sending you. Do not eliminate your pain until you know why it appeared.

The techniques that I use for both Dan and Carolyn use dissociation. Remember dissociation? It's the ability to be aware of one part of an experience and totally ignore another part of it. The conscious mind can drift offto a kayaking trip, perhapswhile the unconscious mind is free to respond any way it would like. The unconscious can easily absorb instructions to forget to feel a feeling.

For Dan and for Carolyn I also said:

- " And every minute in the dentist's chair will seem like a second. Ten minutes will pass as if they're 10 seconds. (This is a time distortion technique.)
- "The moment your body is in the dentist's chair you'll feel a deep relaxation and you'll be interested in putting yourself into trance. (This is a posthypnotic suggestion pairing one actionsitting in the chairwith a suggestiongoing into trance.)
- "Every word that I said to you today will stay with you and will come to your mind when you are at the dentist's office.
- "In between dental appointments you'll be comfortable and feel only the discomfort that is necessary."
- "You'll surprise yourself by actually looking forward to each dental appointment.

I do not suggest that patients feel no pain. Instead I say, "only pain that is necessary." Why would I want a patient to have some pain, if it's possible to eradicate it all? Because pain is an important indicator. It tells us when something is wrong and needs to be attended to. If there's an infection in Carolyn's gum and she doesn't feel it, she'll never get antibiotics to make it go away.

Distraction and suggestion have long been used for pain control in general and dental pain control in particular. In 1905 a Swiss dentist, Camille Redard, was able to keep his patients pain-free. His method? Covering their heads with a transparent blue cloth, he told his patients that gazing at blue light would take away their pain. And so it did!

In the 1960s an engineer from the Massachusetts Institute of Technology and a Boston dentist teamed up to create "white" noise, which they said could suppress dental pain. (Bands of noise containing all audio frequencies are called white noise.) Dentists bought "audio analgesia" contraptions, believing that sound suppressed pain in elaborate physiological ways. The dentists were desperate to alleviate patients' pain.

Distraction and suggestion are not fancy methods, but they do work. Some dentists intuitively try to fill their patients' minds with pleasant sensations by piping in music and providing television monitors and lots of reading material.

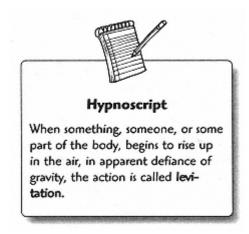
# Rapid Inductions

Dentists who use hypnosis don't have the luxury of time that I have. I can spend an hour with a patient; dentists must keep their office traffic flowing. Dentists who use hypnosis have mastered the use of very quick inductions. They know how to hypnotize someone in a couple of minutes. And I mean deeply hypnotize, so that extreme dental work can be done.

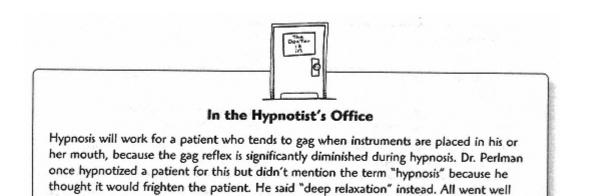
Dr. Sam Perlman, a dentist in New Rochelle, New York, described to me two quick methods that he uses regularly and speedily.

In the first method, Dr. Perlman instructs the patients, in a slow, soothing voice, to extend their arms out in front of them, with palms facing each other. Dr. Perlman then says, Watch your arms as they come together at their own rate. Soon your hands will touch each other while you are watching, and you will become very comfortable. Your hands will go into your lap, you'll have a need to close your eyes, and you're more and more comfortable. Patients are now in a trance, and Dr. Perlman uses a deepening technique if necessary.

In the second method, using a technique developed by Dr. Erickson, Dr. Perlman takes the patient's hand as if for a handshake, presses his index finger on the patient's wrist, and puts his middle finger on the side of the patient's hand with his thumb on the top of the patient's hand. While grasping the patient's hand, Dr. Perlman extends the patient's arm and looks into the patient's eyes, asking: *You're becoming more and more comfortable, aren't you?* When the patient says "yes" (they always do), Dr. Perlman places his left hand above the patient's elbow, bending the arm upward while continuing to extend the patient's arm with his right hand. Dr. Perlman continues eye contact, removing his right hand but keeping his left hand under the patient's arm. The patient's arm will begin levitating, and that's the signal for Dr. Perlman to remove his left hand. The patient is now in trance.



Dr. Perlman's *levitation*/handshake-induction technique sounds more complicated than it is. Try it and see for yourself how it's done. Simply get a consenting person to be the "patient" while you are the hypnotist. See if the person's arm will remain suspended. If yes, then put his or her arm back down and tell the person to return to regular. You've proved that this method works. Should you ever need to hypnotize someone, in an emergency, say, this could be your induction method.



and when realerted, the patient was shocked to learn the procedure was completed and

he had not gagged. "Wow," the patient said, "this felt like I was hypnotized."

#### In the Dentist's Chair

Dentists at the Department of Oral Surgery in Stockholm, Sweden, wanted to test the effectiveness of hypnosis during extraction procedures. Seventy clinic patients, all needing to have a wisdom tooth extracted, were given an appointment with the same dentist for several weeks in the future. All patients were then given a test to measure their levels of anxiety. One half of the patients were then sent home and told to report on the day of their appointment. The other 35 were given an audio tape and told to play it once a day until the day of their appointment.

The audio tape was a 20-minute hypnosis tape. It included the following:


- " A relaxation induction
- "Instructions on how to find a safe place to go to in their minds
- "The suggestion: Your body knows all about bleeding and all about healing. You will enhance what your body knows.
- "Direct suggestions to alleviate pain
- "Suggestions for dissociation to alleviate pain
- "Two minutes of silence to allow practice for going into a trance, and then soft music to signal awakening

When all 70 patients returned for their dental extraction, they were first given that same test for anxiety. Those who had listened to the hypnosis tape had the same anxiety levels that they had last time, when they were not about to have a tooth extracted. Members of the other group, however, all had high rates of presurgical anxiety. After surgery all patients were followed up the next week to see if there were any differences in their reactions to the surgery or their recoveries. Check the results in the following list.

Patients Hypnotically Prepared No anxiety before tooth pulled No one had excessive bleeding No one had an infection

Patients Not Hypnotically Prepared High anxiety before tooth pulled 3 percent needed pain medication after surgery 28 percent needed pain medication after surgery Several had excessive bleeding Several had infections

Using hypnosis before a dental extraction makes a difference. Why doesn't everybody request (demand?) hypnosis?



He told Dr. Perlman that the hypnosis produced the same feeling in him as nitrous oxide analgesia (laughing gas) did. Perlman gave his patient the posthypnotic suggestion that whenever he came into the dental office he'd become very comfortable. At the next visit the patient asked the receptionist, "Are you pumping nitrous oxide through the air conditioning system? I felt it as soon as I walked in."

#### Children in the Dentist's Chair

Dr. Ted Aspes, a pediatric dentist from Atlanta, Georgia, explains that most children enter a dentist's office with some anxiety and will need sedation, either pharmacologic or nonpharmacologic.

Says Aspes, "We use the 'tell, show, do' method so the children will understand every step of the way. This is a nonpharmacologic calming method. Children, just like their parents, do best when they know what to expect and they encounter no surprises."

When Dr. Aspes is "telling" he is also engaging his patient in a hypnotic experience. "I do most of the talking and once I have the patient's interest I begin to decrease the volume of my voice. The patient must concentrate intently on my words; it's hard to hear what I'm saying. With all that energy going into listening, there's little energy left for feeling discomfort or for worrying."

< previous page

page\_274

next page >

Dr. Aspes goes on to say, "As my voice gets softer and gentler it's as if I'm singing a lullaby to a baby. The children are relaxed and comfortable, and some even drift off to sleep."

Dr. Aspes' patients are "here" in the dental chair, and "there," absorbed in the task of listening. That is hypnosis! In fact, when the lulled children are monitored there is a significant decrease in their blood pressure and respiration rates. All this, while the dentist is drilling, pulling, and probing!

## Try This and Amaze Your Dentist

Dental patients can control their bleeding. When given appropriate suggestions, hypnotized patients can move their blood away from the area the dentist is working on, and then move it back.

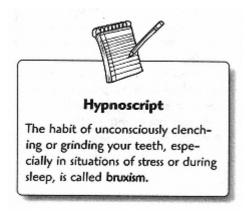
How does this work? No one knows. Why does this work? No one knows. Does it work? Yes it does. During extractions and during gum surgery, hypnotized patients, who receive suggestions about controlling their blood flow, will have a 30 percent reduction in blood loss, as compared to nonhypnotized patients.

In my practice, I've found the best suggestions for controlling blood flow to be the following:

- "Please tell your body to provide just the right amount of bleeding."
- "Your body will know how to stop the blood when your dentist needs a clear area.
- "Your body will return the blood, at the right time, to the right place.
- "There will always be sufficient blood to provide nourishment for your tissues.

These suggestions work, of course, for other types of surgery, too, not just dental surgery. (See Chapter 19, "In the Operating Room.")

## Do You Grind Your Teeth?



Does your bed partner complain that you make noise during the night? Do you awaken with tired jaws, as if you chewed an entire pack of gum all at once? You might have *bruxism*, which is the clenching and grinding of your teeth, usually while you sleep, without your knowing it. Bruxism is a destructive dental problem that can cause facial pain, headaches, and an erosion of your tooth enamel. Five percent of the population has bruxism. Fortunately, it responds well to hypnosis.

At the Oregon Health Science University, School of Dentistry, dentists and scientists studied patients who had bruxism, gave them hypnotic suggestions and a hypnosis audio tape, and then studied them again. There was definite improvement after the patients listened to the hypnosis tape for a few months. The improvement was recorded by instruments that measured the patients' facial muscle activity during sleep.

The 10-minute audio tape put the patients into trance and then gave the following suggestions:

- "You'll quickly become aware of muscle tension.
- " You'll quickly relax those muscles.
- "Those muscles will relax automatically, even during sleep.
- " You will not clench or grind your teeth.



#### Focus On This

Atlanta children's dentist Dr. Ted Aspes has so many mazes, games, and puzzles in his waiting room that some mothers complain their children want to visit the dentist even when there's no dental problem. Dr. Aspes pairs having an interesting adventure with a trip to the dentist. He says, "We reserve the beginning of each appointment to play with the patient and talk about his or her interests." Pairing a pleasant experience with being in the dentist's office creates a positive association which can easily be reinforced with hypnosis or with soothing, hypnotic-like conversation.

Some dentists give their bruxism patients the hypnotic suggestion to automatically pop their tongue in between their upper and lower teeth. These dentists give their bruxism patients the following suggestions:

- "You'll become aware when you grind in your sleep.
- "You'll immediately stop, smile to yourself, and feet proud of yourself.
- " You'll fall right back to sleep.

When bruxism clients come to me I usually tell them:

- "Stop grinding your teeth.
- "You worry too much at night.
- " Find another way to deal with your worries during the day.


I then talk to them about possible methods of dealing with anxiety. Bruxism clients, in my experience, are usually a bit nervous and looking for guidance. When I give them firm suggestionsmore like ordersthey do very well. They don't respond to permissive, indirect suggestions.

# Suggestions

I encourage you to add these suggestions to your dental script:

- "You will floss your teeth, brush your teeth, and do whatever your dentist and dental hygienist expect you to do every day.
- "You will look forward to your dental appointments as opportunities to take good care of your body."
- "Whenever you have any dental procedure, your healing will begin before you leave the dentist's chair."

With dental suggestions, as with all hypnotic suggestions, the hypnotist must choose words carefully. While in the hypnotic state, clients are likely to take literally whatever is said to them. One dentist, who prefers to remain anonymous, told me that he inadvertently gave a suggestion to Marilyn, a patient with heightened anxiety, that could have been dangerous. He told her that at her next dental appointment she'd begin to feel hypnotized even before she reached the dental chair. In his mind, he assumed that meant that she'd be feeling trance-like when she was in the waiting room. But, he made a mistake by not explicitly mentioning the waiting room. Marilyn attracted attention in the building's lobby because of her dazed look and she was already in a deep trance coming up in the elevator.



All hypnotists must always be careful about choosing just the right words for their patients' scripts. Dr. Perlman remembers a patient with whom he didn't use precise words: "I was introducing the concept of hypnotic relaxation to a tense patient, and she was just beginning to enter trance. My talking was natural and gentle and soothing. Nevertheless, she suddenly startled and popped up, opening her eyes and looking at me accusingly. Then I realized what I said. In explaining my routine I said, 'This is the way I operate.' 'Operate' was the wrong word to use."

A dentist once told me that she gave a hypnotic suggestion to an elderly patient who'd been unable to eat for a few days because of a tooth problem. She said to the patient: Your problem is fixed. You'll have no more pain. When you go home, please eat, you need to make up for your lost calories so be sure to finish everything on your plate.

Later that day the dentist got a frantic call from the patient's daughter.

Daughter: What in the world did you do to my mother? Did you give her an overdose of pain medication? What kind of dentist are you, anyway?

Dentist: What's the problem?

Daughter: The problem is that my mother has not been in her right mind ever since she came back from your office.

Dentist: What do you mean?

Daughter: First we had lunch, and Mother finished everything on her plate, wiped her mouth with her napkin, and then picked the napkin out of her plate, and put it in her mouth as if she going to chew it. Then, at dinner, we had lamb chops and my poor mother was struggling to chew the bones. She's lost her mind since you worked on her mouth.

Dentist: Put her on the phone, please.

The dentist then told her patient to close her eyes while holding the phone, and in one minute put her into a light trance, told her she no longer had to finish everything on her plate, just the edible food, and then ended the trance.

Literalness happens only when the person is in a very deep hypnotic state, and even then the person will stop themselves before they do harm. This is one reason why you should know what is going to be said to you in advance. Also, this is where the cleverness of the hypnotist really matters. A brighter person is more likely to choose just the right words, and less likely to say something in the wrong manner.

Do You Know Your Dental Specialist?

Earlier in the chapter I asked you to try to match the dental specialist with his or her specialty. Here are the answers. How did you do?

Dental Specialist Specialty

Endodontist Removes your tooth's nerves (root canal)

Oral Surgeon Removes your teeth

Orthodontist Straightens your teeth with braces Pedodontist Treats children, even a toddler

Periodontist Cares for your gums

Prosthodontist Gives you crowns, bridges, and dentures

Now that you've read this chapter, you can fearlessly visit any dental specialist. Every dental patient can benefit from dental hypnosis.

< previous page

page\_278

next page >

# The Least You Need to Know

- ➤ Millions of people don't get regular dental care because they are fearful.
- ➤ Hypnosis can take away that fear.
- ➤ Hypnosis can be used as a dental anesthetic for adults and children.
- Hypnosis can control bleeding during dental procedures.
- If you grind your teeth at night, try hypnosis. It will allow you to stop.

< previous page

page\_279

next page >

Chapter 21 Hypnosis and Pain Control



# In This Chapter

- What is pain and what does hypnosis do to it?
- ➤ Hypnosis can take the suffering out of your pain
- Putting on the magic glove of hypnosis
- ➤ Is it a placebo?

What ails you? Which body part hurts today? Hypnosis can help. Do you want relief from a migraine headache, a pulled back muscle, a toothache, a heel spur? Hypnosis will block your pain. Since 1958, when the American Medical Association (AMA) declared hypnosis an acceptable treatment, thousands of patients have undergone surgery with no anesthetic other than hypnosis. If it can eliminate the pain of surgery, then surely it'll help your shoulder pain.

Read on and find out how to use hypnosis to stop hurting.

The Mysteries of Hypnosis

Question #1: What's the only means of anesthesia that carries no danger to the patient? Answer: Hypnosis.

Question #2: What's the most underutilized means of anesthesia in America today? Answer: Hypnosis.

Question #3: Can anyone explain why hypnosis is not used more often? Answer: See question #4.

Question #4: Can anyone explain how hypnosis blocks the feeling of pain? Answer: No, not exactly.

Some excellent hospitalsStanford University School of Medicine, Beth Israel Medical Center in Boston, University of Texas Southwestern Medical Center in Dallas, Harvard Medical School, University of Iowa Medical Center, and moreregularly use hypnosis to treat patients' pain and anxiety.

But, what about the rest of us? How come we're not routinely offered the option of hypnosis when we go to a doctor or a hospital complaining of pain? How come we're given prescriptions for painkillers, some of which have the side effect of killing our stomach, or, in rare cases, killing us? How come we're not taught self-hypnosis or sent to a hypnotist before the pills are prescribed?

Our medical world is a scientific one. Science is not likely to be thrilled with a method it can't explain. Like most of us, doctors are not comfortable advocating something they don't understand. And that's the trouble with hypnosiswe still don't understand precisely how it works.

## What Is Pain, Anyway?

You don't need this book to tell you that when something hurts, that's pain. But, you might be interested in knowing that pain has a purpose. It alerts you to danger. It tells you to look for injury on your body. It makes you pause. It's your brain's way of protecting you.



## Look into My Eyes

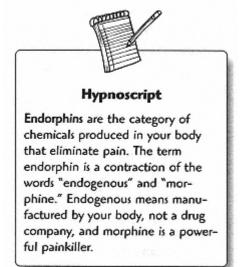
Pain is a warning system. Never, ever use hypnosis or medication to eradicate pain if you don't know why you have that pain. Always know what the pain means to your body before you attempt any kind of pain relief.

Pain begins when something harmfula disease, a chemical, a cut in your skin, severe heat or coldcarries pain information to your spinal cord. Your spinal cord then sends a pain message up to your brain. Your brain then responds by producing pain. And you feel that painmost of the time. Sometimes something blocks your brain from reacting to the pain message, and then you do not react to the pain; maybe you don't even feel the pain. How does this happen?

The brain produces *endorphins*, which are chemicals that counter the feeling of pain. Endorphins produce analgesia, which is relief from pain, by blocking the pain pathway in your brain. Some people call endorphins your body's natural painkillers.

What makes your brain release endorphins? Remember Dr. Whipple from Chapter 15, "Throw Out the Viagra"? Dr. Whipple's scientific research shows that endorphins are released at the moment of greatest pleasure during sex. People who are very

responsive to musicyou know the folks I mean, the ones who weep at the opera and get tingles down their spine at a concertwill have their pain blocked during those times. Somehow, our bodies release endorphins in response to great pleasure.



Acupuncture, too, is said to release endorphins. Can words release endorphins? Yes, apparently so, because it's a fact that hypnosis can override pain. There are some theories about how this works. Dr. Helen Crawford at Virginia Polytechnic Institute says, "Hypnosis seems to eliminate or reduce the perception of pain as well as the anxiety that accompanies it. It's as if the brain sends out a message that it does not want to feel the pain; it wants to inhibit it."

## Pain and Suffering

Donald is a sweet young man who has come to my office for hypnosis about once every year or two. When he was in third grade he was having trouble sitting still, in sixth grade he needed hypnosis for help focusing on the ball field, and when he was in middle school we worked on his study habits.

When last he came in, Donald wanted hypnosis before his camp checkup. He's scared to death of injections. I couldn't help but ask:

RT: Did you go to someone for hypnosis before you had that tattoo put on your arm?

Donald: No.

RT: Did you have hypnosis before your eyebrow was pierced?

Donald: No way.

RT: How about before your lip was pierced?

Donald: No. Why would I need hypnosis for that? Look, could we get on with this? My doctor's appointment is later on this afternoon.

Donald is proof that pain does not necessarily have to cause suffering. He had mentally prepared himself for the tattoo and for the body piercings. There was something so positive about those experiences that either he felt no pain or he could easily manage the pain. But, he felt he wouldn't be able to cope with the two-second injection in the doctor's office.

Your report about your pain does not always match up with the degree of damage to your body. Your personal idea about what the experience means to you affects how you perceive that pain. If you are delighted about getting a tattoo you may not feel

the pain. Your thoughtsthe words you say to yourselfinterfere with the transmission of pain.

Even if you've not been tattooed or pierced, you may have had the experience of not feeling the pain someone else may have felt in that same situation. It's been observed that during war time a soldier with very severe injuries often feels little pain. Why? Because the injury means he's going homeand considered a hero, too. If he'd had that same injury in civilian life as a result of an accident, he'd feel much more pain.

Some people pay no attention to their pain because they're involved in activities that are very important to them. The fact that their activities produce pain is not significant. Charlie is a perfect example. Charlie was sad to be the only one in first grade without a missing tooth. When the dentist said there was a problem and his baby tooth would have to be pulled, Charlie eagerly looked forward to the extraction and experienced no anxiety, no pain. Then there's Jody who didn't complain about her constant nausea and headache, because she was delighted to learn she was pregnant. Her pain was there; the suffering was not.

The feet of marathon runners and ballet dancers would make most of us groan in pain. If these performers do groan, it's after their event, not during it. Same with other athletes. A ball player may break a bone in the first quarter of a game and not even notice it until the game is over. Have you ever waited for a ski lift? In sub-zero weather? Just standing there? Ever wait for a bus under the same weather conditions? When you finally get on the bus you're suffering; when you finally get up on the ski slope you're delighted.

When suffering is removed, the pain becomes less important, easy to tolerate, and it sometimes even goes away. Our attitude determines whether or not we suffer. Fortunately, we can use hypnosis for an attitude adjustment.

Using Hypnotic Suggestions to Eliminate Pain

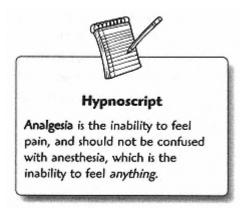


Pain control suggestions come in several varieties. You can be hypnotized to feel diminished pain, no pain at all, or pain in one body part and not another.

#### Analgesia

I get more success when I give direct suggestions of *analgesia* for pain relief than when I use relaxation suggestions for pain relief. Analgesia suggestions reduce or eliminate the pain, but they permit other sensations to remain. You may have a painful arm, and with analgesia the pain will be very much diminished, but you'll still feel the arm, be aware of it, know

that it's in some way bothering you. You'll feel the position it's in, whether it's hot or cold, and maybe some pressure or mild discomfort. It is anesthesia, not analgesia, that takes away all feelings.



When you're hypnotized and really focusing, you have a diminished awareness of your body, anyway, even before you are offered the analgesia suggestions. That gives you a head start; your sensations of pain are already reduced.

The most useful analgesia suggestions are:

- " The pain will diminish.
- "Before you know it, it will be so vague, so minor, you'll not notice it very much.
- " You will feel no pain.

Transformation of Pain

Dissociation, that wonderful ability to fully disregard one aspect of yourself or your behavior, helps you move away your pain. Sometimes I suggest that a client distort his or her pain by changing it into something else.

My client Jeff owns a boat and enjoys sailing so when he needed pain relief after a ski injury I suggested:

- "Visualize your pain as something you picked up in the ocean."
- "Now see it clearly, but reduce it in size.
- " Please make it smaller. Thank you.
- " Stuff it into a bucket, and take it on your boat with you.
- " Change it into a paler, lighter color.
- "When you're ready to get rid of it, toss it out of the bucket, into the ocean.
- " Watch it as it disappears.

When Jeff came out of hypnosis he reported that he threw the entire bucket into the water. He watched it sink and then sailed away. Jeff remained pain-free for several days and then the pain returned. When he came in again, we made a tape of the session and that sufficed until he healed.

Phyllis, a mom of two small children, was recovering from a foot operation and the painkillers she was taking made her too groggy to drive. She wanted hypnosis so she could stop her medications. After she was in a trance, I asked her to transform her pain into chocolate milk. She worked hard until she could come up with that image in her mind, but she did. Then I suggested:

- "You don't need all that milk. Pour some into glasses, put some in the refrig, and pour the rest down the drain.
- " As the milk drips away, so your pain drips away.
- "Your pain is escaping, just like spilled milk. (She smiles.)
- " Pour the milk from the glasses down the drain. You'll feel your pain diminish immediately.
- " Take the remaining milk out of the refrigerator. You may feel some discomfort in your foot now. (She nods yes.)
- "You can control your pain now. Pour most of this down the drain and most of your pain will be gone."
- "Decide about the remaining few ounces. When you are ready, please watch yourself get rid of every last drop of milk of pain.

Phyllis said that once she got home and started attending to her kids, it was easy for her to get the chocolate milk image in her mind. Whenever she thought the pain might be returning she visualized the chocolate milk. By practicing every day she kept the pain away.

Clients do well with the suggestion: *The pain is far, far away. It seems to be in the distance. It is barely here. It is barely there. You may wonder who it belongs to.* These are the clients who say, "Well, you didn't take my pain away. I know it's still here. But, funny thing, it doesn't bother me anymore."

Here are some ideas you can try to help ease your pain:



#### Focus On This

Pain is the most frequent symptom seen by primary care doctors. Even though there is ample proof that words, through hypnosis, can alleviate most pain, that's usually the last pain-relief method tried. The reason? Physicians do not learn about hypnosis in medical school. The solution? Patients will have to educate them just as they educated them about the usefulness of vitamins.

- "If you have intense, burning pain, try the suggestion that it will turn into cold, cold, snow. (Of course you won't use this suggestion if you are sensitive to cold because of circulatory or other problems.)
- "If you have chronic pain, try visualizing the spot as if it is made of wood. Concentrate on it as an inert, wooden object, with no feelings.
- "If you have pain in one part of your body, send it to another part. You can tolerate pain more easily in your little finger than you can in your head. And then you can suggest that the pain flow right through your fingertip, out of your body.

Moving the pain away or transforming it works well with audio tapes as well as in person.

# Age Regression

Linda suffers from migraine headaches. During an age regression she went back about six years, to a time of no pain. It immediately took away her headache. She worked on mastering self-hypnosis so that she could always find comfort in regressing to the days before her migraines began.

It is important to practice self-hypnosis at home every day, sometimes twice a day. It is a skill and you'll get better and better at it with practice. See Chapter 24, "Do-It-Yourself Inductions," and Chapter 25, "Do-It-Yourself Scripts," for self-hypnosis instructions.

# Age Progression

Janice has backaches and sometimes the thought of a limited lifestyle gets her so upset that it accelerates her pain. That's when the cycle of pain and suffering begins and maintains a life of its own.

I asked her to imagine a time in the future when she had no pain. She visualized herself with no pain at her daughter's graduation; at her son's basketball game; at her 50th birthday party, dancing; at the wheel of her car, driving; and at her home, waking up.

Try visualizing yourself pain-free in the distant future and then in the not-so-distant future. See yourself clearly participating in activities and having no pain.



# In the Hypnotist's Office

Ernest and Josephine Hilgard are scholarly researchers who've written an important text-book on pain and hypnosis, Hypnosis in the Relief of Pain (Brunner/Mazel, revised 1994). A primary reference tool, their book includes data from their laboratory at Stanford University. The Hilgards were the first to document the ability of a person to have pain but pay no attention to it. They hypnotized a student who, while in a trance, did not feel any pain, but when asked if he was aware that he had pain, signaled "yes." The pain was still there. He simply had no desire or need to react to it or to experience it. Yet, his "hidden observer" knew it was there all along.

# Reframing Your Pain

Another way to deal with pain is to give it a new meaning. Some pain clients benefit when I tell them:

- "When your body starts to heal you'll feel some discomfort. That's good. That's your proof that you are getting better.
- "Your body is letting you know that it is recovering by sending you messages. You may experience those messages as reminders that your body has feelings. You will enjoy receiving these messages.

Reframing looks at the pain from a new perspective.

# Computer Model

Gerry works as a computer consultant. That's how he got hurta customer's printer fell on his foot! When he came for hypnosis to help him get through the day without painkillers, I first checked with his orthopedist to be sure it was okay to eliminate the pain. When the doctor assured me that the diagnosis was unmistakable, and this pain was typical and expected, I proceeded as follows:

- "Now that you're nicely hypnotized, please allow yourself to see, in your mind's eye, a computer. Good. Now see yourself sitting in front of it. Turn it on, and watch the screen as it sets up. Notice that you still have some pain.
- "Now please shut off your screen; the screen is dark, there is nothing on it. And you have no pain."
- "Your nerve signals that allow you to feel pain or not to feel pain will be controlled in your mind, by you and your screen.
- "When you shut off the screen, you shut down the connection between your incoming nerve signals and your brain. You feel no pain.
- " Enjoy this pain-free state for a while, and then, please, press the button that controls the screen and allow the screen to come on for a few seconds. Then shut it off.
- "As you just demonstrated, you can control your pain. Please control your pain for two minutes, now. Shut off the screen and shut off your pain. I'll let you know when the time is up.
- "Good, now please allow the pain to return, dimly, for 30 seconds and then shut your screen off. I'll tell you when.

Gerry and I practiced for about 20 minutes. When he was certain that he was the master of his pain, he left the hypnotic state after being given the following final suggestion: Your screen will remain off. Your pain will remain gone. You have the power to turn on your screen whenever you want, but you prefer to keep it off. You prefer to keep away your pain.

< previous page

page\_288

next page >

#### Glove Anesthesia

This technique gets rave reviews from clients. It's fairly easy to alter feelings in your hand. You'll make your hand numb or tingling or both. Then you'll be told that you can transfer the feelings of that hand to any part of your body that you touch. A numb hand can spread numbness; once you focus on your hand and establish the numbness, it's easily transferred.



#### Focus On This

Scientists are not sure how hypnosis works or how it stops pain, but all agree that burn patients respond particularly well to it. Maybe it's because the patients are in terrible pain and therefore extremely motivated, or because they're traumatized by the event; maybe the pain and trauma encourage regression, and patients want someone to tell them how to feel better. Whatever the mechanism, it works.



## Look into My Eyes

Before you accept painkillers for relief of your pain, try hypnosis. In just a few minutes you might experience relief. If you do take painkillers, take hypnosis along with them. Remember, hypnosis has no side effects and no potential for addiction. Sometimes, a posthypnotic suggestion for pain relief can last for years.

#### Visualization

When you're feeling very happy, silly, or relaxed and comfortable, it's hard to also feel pain. You can diminish your pain by seeing yourself in a place that makes you feel calm, rested, safe, and secure; or having fun, laughing, and being at peace with yourself. But no matter the technique to eradicate pain, I always add the following sentence: *You will feel only the pain that it is absolutely necessary to feel.* It's important for you to feel the pain that is giving you information that you need.

The most useful aspect of hypnosis for pain control is that you are no longer the victim of forces beyond your control. Instead, you are in charge of your feelings. You have self-mastery.

## **Bombardment**

Dr. Harold Crasilneck, a well known hypnosis researcher, has developed the Crasilneck bombardment technique to help patients who are in a lot of pain. It consists of six different hypnotic methods, one after the other: relaxation, dissociation, age regression, glove anesthesia, direct suggestion for anesthesia, and self-hypnosis instruction. For some patients it is the only treatment that works. It's heartening to note that there are health professionals who will not give up on patients who are in terrible pain.

< previous page

page\_289

next page >

#### Case Studies

There are recent reports of hypnosis doing wonders for patients suffering from shingles, terminal cancer, fibromyalgia, and bone marrow transplants. Patients suffering from sickle cell disease and chronic lower-back pain also have been studied to see what hypnosis could do for them.

### Sickle Cell Disease

Children, adolescents, and adults attending a clinic for the treatment of sickle cell disease attended a two-session workshop for pain control at the University of Pennsylvania. They were given hypnotic suggestions and were taught self-hypnosis. Another group of patients at the clinic met for two sessions but did not discuss specific pain control remedies and did not learn self-hypnosis.



#### Focus On This

Ambrose Bierce, an American writer who assembled a collection of sarcastic definitions in *The Devil's Dictionary* in 1906, described pain as: "An uncomfortable frame of mind that may have a physical basis in something that is being done to the body, or may be purely mental, caused by the good fortune of another."

After 1½ years, the group that had been exposed to hypnosis had fewer episodes of pain, and in a questionnaire, 76 percent of the patients said they benefited. Many of them asked for an audio tape of the hypnosis sessions, because they felt it made a difference.

### Chronic Low-Back Pain

In an experiment, Dr. Helen Crawford studied the brains of subjects who were hypnotized while they were exposed to pain. The pain was caused by the experience of placing their hand in ice-cold water for 60 seconds. Half of the subjects were hypnotized to reduce or eliminate the perception of pain. The other half was told to pay attention to their pain.

They were hooked up to brain monitors during this experiment. Those who were hypnotized to pay no attention significantly reduced their pain and distress during the cold-water dips. The activity in the region of the brain that records pain was reduced. Their brain signals looked like the brain signals of those who were not exposed to the pain.

All of the subjects who participated in this study suffered from chronic low-back pain. After they learned hypnosis methods, 35 percent of them could give up or decrease the medication they had been taking. The newly learned skill of hypnosis reduced their chronic pain.

Does your doctor know hypnosis? Does your doctor know about hypnosis? Does your doctor know a hypnotist to refer you to? Your doctor might be interested in the following statement by Dr. Dabney Ewin, physician, surgeon, and well known hypnotist: "We block the perception of pain to the brain. The pain is there, but the hypnotized patient is not feeling it."

Is It the Placebo Effect?



When an inert substance, which has no power of its own, produces a change for the better in your mind or body, or both, that substance is called a placebo. When that substance produces an adverse effect, it is called a nocebo. Nocebo is the opposite of placebo.

The *placebo* effect is a blessing. You are lucky if your body responds to a neutral substancewhether it's a pill, a word, or a thoughtin a healing manner. The placebo effect is your body's way of turning something neutral into something helpful. Placebo is a Latin word from the Catholic prayer for the dead, meaning "I shall please."

Ironically, a placebo, while neutral by itself, is actually a potent remedy when absorbed by the right person at the right time. It contributes to the healing power of medicines, of vitamins, and of hypnosis. Although a placebo has no curative powers of its own, it mobilizes your body to respond well to whatever treatment you are given.

Don't think that it's all in your mind and you are *imagining* a change in your body because of the placebo effect. There actually *is* a change in your body. The placebo effect can create a physiological change. How can that happen if a placebo is harmless and powerless? Your mind can make it happen. Your mind is powerful. Your mind takes that inert placebo and uses it to produce change.

#### **Nocebos**

Did you ever read the insert in the package that your medicine comes in? You know, that folded-up white paper that tells, in very small print, all the possible horrors that can befall you. You might have just swallowed your pill and now you read that it may cause a headache. Do you start to feel a headache coming on? Or, you read that the pill may cause an upset stomach. Do you begin to feel a bit queasy?

That's the power of suggestion, and it's real. You really do feel the headache or the bellyache. It's not your imagination. It's a true change in your body brought about by words! But, these words don't make you better. They make you worse. They have a negative effect on your body. It's called a *nocebo* effect.

Widespread nocebos are often the words inadvertently uttered by hospital personnel. When an anesthetized patient hears an operating room doctor say, "Watch out, he's bleeding all over the table," that's a nocebo. When a patient crawls into the emergency room and the technician shouts, "Here comes a bad case," that's a nocebo, too. Both these comments, if absorbed by the patient, could influence the body in a negative way. Doctors and nurses who use hypnosis counteract nocebos as part of their daily routine.

# Placebos in Drug Tests

As you read this, there are placebo tests going on in many medical centers. Before a treatment is declared safe and effective it must be tried out on people in an experimental environment, with the results carefully monitored.

If I claim that Drug A will cure a runny nose and 20 people try it and 18 of them get better immediately, does that make Drug A a winner? Maybe, maybe not. Maybe it was the placebo effect that got some people well. Maybe they are particularly good at reacting well to any drug and it's not Drug A that cured them, at all.

Therefore, 20 other people with runny noses will get an identical-looking pill. But, unbeknownst to them and their doctors, their pill is a placebo. It has nothing in it to cure runny noses. When the results are in there may be three cured people. That's the placebo effect. Now we know that three runny noses out of 20 will respond to placebo. That means that even if we discount those in the first group who may have improved because of placebo, there are 15 others who benefited from the experimental drug. Drug A is a winner.

When clients are told that hypnosis will help them, it is possible, that just like when they are told a medication will help them, some are being cured by the placebo effect. The expectation of change can produce change.

## Placebo for Pain Control

In an experiment to test the value of hypnosis for pain control, subjects were asked to tolerate excruciating muscle pain. Half the subjects were hypnotized and half were told a similar script, without the induction, without formal hypnosis. They all recorded their perception of the pain on a scale of one to five.



What do you think about an operation that is a placebo? That's called sham surgery. Right now some patients are having surgery to insert capsules into the fluid at the base of their spine. They are cancer patients in terrible pain. The capsules being tested are analgesic capsules. The only way to know if the capsules are responsible for patients feeling better is to do an experiment. Half the patients having surgery have an empty capsule inserted, a placebo. The other half of the patients are getting the real thing. They've all agreed to participate in this study, but some people think it's wrong to do sham surgery. What do you think?

The first group, the hypnosis group, demonstrated a much greater tolerance for pain, especially those who were highly hypnotizable. The second group, the placebo group, demonstrated a slight change in pain tolerance in a few subjects. Hypnosis proved to be a good pain control technique in this experiment.

# Placebo for Prostate Problems

In a study of a drug for enlarged prostates, where the men were having pain as well as internal changes evident in their blood tests, half the group had a placebo and half were given the medicine being tested. The power of the mind is so strong that many of the men taking the placebo began to feel better. Their blood tests showed that the disease was progressing, yet they felt improved and their pain was gone. The experimenters had to convince them that their disease was getting worse and they should start taking the experimental drug. They wanted to continue on the pills they were takingplacebo pills. There was something about taking those pills that made their pain diminish and in some cases disappear.

You now know about the power of the mind and the power of words. So many tests and studies prove that hypnosis can make a difference in your health, yet the fields of surgery and anesthesiology continue to ignore the fact that patients respond well to words. Will this soon change?

## The Least You Need to Know

- Hypnosis can usually control your pain.
- Your attitude has a lot to do with whether you experience pain by itself, or continue on to experience pain with suffering.
- There are many different approaches to hypnotic relief of pain. If one doesn't work another probably will.
- > Placebos can actually make a change in your body.

< previous page

page\_293

next page >

# PART 5 ANOTHER SIDE OF HYPNOSIS

Is hypnosis dangerous? Part 5 is about the hypnosis that takes place outside of the hypnotist's office. I suggest you be cautious.

You must read Part 5 before you consider volunteering at a hypnosis stage show. You'll learn what it's really like to be up there and you'll read the reports of people who were hypnotized in front of an audience.

Have you lived in another lifetime? Do you want to know about your past lives? Read about the hypnotists eager to explore your previous incarnations.

Also, read about hypnosis in a court of law. Think you'll have a better memory as an eyewitness if you're hypnotized? Think again. I'll explain how hypnosis affects your memoryit's not what you would expect.



Chapter 22 Quack Like a Duck



# In This Chapter

- Hypnosis as entertainment
- Do you want to be the entertainment?
- Hypnosis for your group
- Hypnosis in the movies

You've read about hypnotists who are doctors, nurses, and paramedics. But who are the hypnotists you see on television? They're called stage hypnotists and they are entertainers who use hypnosis as part of their acts. Some of them do magic tricks, too, and many of them refer to themselves as mentalists.

It's important to differentiate between clinical hypnosis, which is fun and can be therapeutic, and stage hypnosis, which is fun for the audience but not necessarily for the subject, and it's not at all therapeutic. I hope I have reassured you throughout this book that clinical hypnosis is safe and can help you. Now we'll be going into a different realm of hypnosisthe realm of practitioners whose only purpose is to entertain their audience.

Gone are the days of stage hypnotists who faked it. Today, they use many of the same techniques that I and other clinical hypnotists use. But your experience with a stage hypnotist would be very different from your experience with me.

What if you knew nothing about hypnosis? Would you be skeptical, or would you volunteer to be a subject up on the stage? Read about stage hypnosis and audience

members who agree to participate in hypnosis shows. Read about Dr. Svengali and other movies and books that use hypnosis as part of the plot line. How accurately is hypnosis depicted?

Up on the Stage



#### Focus On This

Sam Clemens, better known as Mark Twain, was fascinated by hypnosis and whenever a traveling hypnosis show came to his town he volunteered as a subject. In those days the entertainers were less than honest, and Sam, as he was then known, signed on as a permanent audience plant. His job was to pretend to be in a trance while following orders to behave foolishly.

Do you want to be part of a show for an audience? Is it okay with you to make a spectacle of yourself? Want to have some fun?

Hypnosis is an astounding tool, and audiences are amazed during a hypnosis show. This is public entertainment at its bestno one is bored; everyone is mystified. The audience enjoys watching someone who just a few moments ago was sitting among them, but is now yodeling, quacking like a duck, singing "The Star Spangled Banner," or dancing the hula.

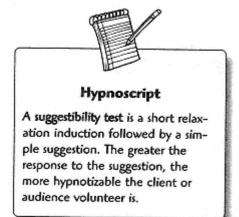
Prime-time hypnosis is not hypnosis to stop biting your nails, or hypnosis to play a better game of golf. Nor is it hypnosis for a speedy recovery from surgery. It is hypnosis as bewitching entertainment, where the hypnotist decides exactly what you'll do, and you have nothing to say about it. In stage hypnosis you give the hypnotist all the power. If it's okay with you to make a public spectacle of yourselfand a lot of us actually like that ideayou'll probably have a good time.

A stage hypnotist can easily get a volunteer to:

- "Feel as if a fly is on his nose, and repeatedly swat at it.
- "Smell a noxious odor and become nauseated.
- "Drink a glass of water and imagine it is very spicy and burns her mouth."
- "Feel as if she's stuck to her chair and can't get up.
- "Feel as if his arm is made of steel and he can't bend it.
- "See a person who's not there.

Stage hypnotists consistently get good results, and without trickery. During vaudeville days the hypnotist would travel with paid performers who pretended to volunteer and hypnotically "obey the master." The so-called hypnotist did not know hypnotic techniques, so what would happen if an audience assembled and his bogus players did not appear? Not to worry; there was a contingency plan. The hypnotists carried in their pockets a handkerchief soaked in chloroform. If necessary, they'd chant some hocus-pocus gibberish while waving the handkerchief in front of a volunteer's face. When the volunteer became woozy he or she would be declared hypnotized.

Today's stage hypnotists don't resort to sham. But they do try to select their subjects before the performance begins. Warming up an audience before a show gives hypnotists a chance to spot the high hypnotizablespeople who are so deeply hypnotizable and suggestible that they're sure to be entertaining when up on stage.



If you were the hypnotist, how would you know in just a few minutes who in the audience is deeply hypnotizable? You would give all audience members *suggestibility tests* and choose those volunteers who score very well on them. The stage hypnotist's technique of assessing an individual's hypnotizability is not so different from that used by hypnotists in clinical practice, but their purposes are very different.

# Screening the Audience

If I were a stage hypnotist and had just a couple of minutes in which to determine your suggestibility to hypnosis, I'd give you an induction to relax your body and your mind, and then run through a few direct suggestions. If you respond best to indirect, permissive suggestions"When you are ready, you might decide to lift your hand off your lap"I don't want to choose you to be on the stage. I want someone who'll give the audience their money's worth and immediately obey a direct suggestion"You will lift your hand higher and higher into the air."

## Arm Levitation

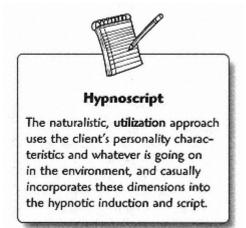
Here's where I'd tell you, with your eyes closed, to imagine that your arm is becoming lighter and lighter. Your arm is so light that all by itself it is lifting off your lap. Your weightless arm is lifting itself higher and higher into the air and staying there, in defiance of gravity.

If people are not deeply hypnotizable, I'd suggest to them that they're trying a balloon onto their wrist that will lift their arm, and then untie and drift away. So, for the purpose of choosing volunteers, I don't want to use the people who need the balloon; they are good, but not superior when it comes to arm levitation. I'd want only the superior responders who are easily hypnotizable and who take direct suggestions, because they make excellent public spectacles.

## Eye-Roll Exercise

The only biological indicator of your hypnotizability is how much of the whites of your eyes are visible after you slightly shut your eyelids and then roll your eyes back into your head. People who can be very deeply hypnotized show a lot of the whites of their eyes during this exercise. If I were a stage hypnotist, I'd simply scan the audience and pick out the high hypnotizables by the whites of their eyes.

## Eyelid Glue



If I were a stage hypnotist, I'd tell you that your eyelids are so, so, heavy that you are unable to keep your eyes open. Then I'd say that your eyelids will shut and remain shutthey are too heavy to open. An interesting suggestion, as part of this script, is: *The more you try to open your eyes, the more glue you release, the more your eyes remain shut.* (This technique was developed by hypnosis researcher, Andre Weitzenhoffer.)

When I saw audience members unable to open their eyes after being asked to try to do so, I'd know they were deeply under. (In case you're worried, the way to have the audience open their eyes is simply to instruct them to open them without using the word "try," or to ask them to come out of hypnosis and come back to regular.)

## Embedded Commands

If I were a stage hypnotist speaking to the whole group, I'd modulate my voice and say, after they are in a light trance: And you will feel tranquil your right hand may drop to the side of your chair. You will see a path in front of you your left hand may gently curl into a fist. You'll smell the fragrances of the out-of-doors you'll take a walk, in your mind along that path and give yourself a few moments of serenity as you look at the beautiful flowers.

This is the cue for me to look around the room and note those whose eyes are closed, right hands straight down and left hands in a fist-like shape. Those are the high responders. The thrust of this suggestion is relaxation and walking; the hand placements are secondary. Yet, a good responder will hear and respond to the hand placements, too.

I would have altered my tone when I said those particular words about the hands, and high responders would have reacted to that altered tone. The high responders are the ones I'd choose to invite up on stage.

#### Enthusiastic Volunteers



### Focus On This

One of the measurement scales researchers use to assess a subject's ability to be hypnotized is the Hypnotic Induction Profile (HIP). In this 10-minute test, the subject quickly enters hypnosis and quickly leaves that state several times. A numerical score is given for each task completed under hypnosis, reflecting the extent to which the subject followed directions while under hypnosis.

Are you one of those people who has always been interested in hypnosis? Does it seem to call to you? Do you want to try it? People who are drawn to hypnosis usually have some talent for it, and they know intuitively that they should try it. If I were looking for a volunteer who'd be very hypnotizable I'd take my chances on someone who seems very eager for the experience.

Now you know that when you watch a television show with a hypnotist and audience volunteers, members of the audience are real volunteers, not phony plants. But usually they've been selected because they are likely to go along with the program. They've already proven that they can do one or more of the following, or similar, exercises:

- "Levitate their arms with ease
- "Show lots of the whites of their eyes during an eye-roll exercise
- "Become very enthusiastic about volunteering
- "Keep their eyes tightly shut during an eye-closure suggestion
- "Follow along with embedded suggestions

Audience members who respond quickly and easily are the ones I would want up on the stage with me.

## Watch Out! I Was a Stage Volunteer

Is it dangerous to recruit audience volunteers? Many academic hypnotists think so. They believe that hypnosis should never be used as entertainment and are horrified that people permit themselves to be hypnotized in a nontherapeutic environment. There's always the possibility that someone who is hypnotized may have a rare, unexpected reaction. If that reaction occurred in the office of a health professional, he or she would do something about it. If that reaction occurs on stage, there's nothing to do about it, because the show must go on.

Here are the stories of volunteers who've participated in stage hypnosis.

#### Gladys Sings a Song

Gladys, today an active and talented older woman, was a child vocalist known as Baby Peggy. She told me:

I performed in vaudeville and in films at Paramount Studios during the 1920s and 1930s, and in the later decades I performed in the Catskill Mountains. There were actstrapeze artists, jugglers, hypnotists, dancers. I never thought the hypnosis was true. It looked to me like the audience members were making believe. I didn't know anything about it, but I chose not to believe in it.

But then, years later, a peculiar thing happened to me. I was at a social gathering at the home of a fellow teacher, and one of the guests was doing a group hypnosis experiment. I agreed to participate, and the next thing I knew the oddest thing occurred. The guest said the word "okay" and I immediately stood up and started to sing, "No More Hooky," a song that was in a film I was in when I was a girl. I didn't sing that song in the film, but here I was singing, giggling, and amazed at what I was doing. Maybe there is something to this hypnosis.

Gladys probably was given the suggestion that she'd not remember what was told to her while she was hypnotized at the social gathering, so she surprised herself when she stood up to perform. The song she chose to sing was associated in her mind with hypnosis from her entertainment days when she performed on the same stage as hypnotists.

#### Ellen Is Puzzled



# Look into My Eyes

Hypnosis is not dangerous or risky; however, the hypnotist may be. The stage hypnotist is more interested in providing a good show than in protecting you. In the entertainment milieu, the hypnotist is not likely to assess your psychological suitability for a proposed stunt. Not all entertainers know how to help audience volunteers who may become frightened by the proceedings.

## According to Ellen:

I was in the audience at a hotel nightclub when I was requested to go up on the stage and be one of the participants in a hypnosis show. I thought I was being cooperative and wanted to follow directions, but the hypnotist abruptly told me to return to the audience. I felt like a failure and was embarrassed. I kept wondering what I did wrong. This was more than 30 years ago and when I think about it now it still upsets me. I would like to know why he wanted me to leave, especially since I did not volunteer in the first place.

When you volunteer for stage hypnosis you serve at the discretion of the hypnotist. Ellen may not have been meeting the hypnotist's expectations for entertaining the audience and thus was abruptly terminated. A volunteer is not necessarily treated with respect.

Stuie Crawls, Hops, and Whistles

Stuie's story went like this:

I volunteered at an Atlantic City hypnosis show because I always wanted to be hypnotized, and I thought this would be a good chance. The guy spoke so fast that I don't think I heard what he said. But before I knew it I couldn't walk. I could only crawl. I saw myself crawling around the stage, and I heard the

audience laughing, but I didn't feel like it was me crawling around. I thought I was still sitting in the chair. Before I knew it I was getting up and

< previous page

page\_302

hopping around the stage, and then the next minute I was back in my seat in the audience. But that's not all. I didn't really feel back to myself, and then the hypnotist clapped his hands and I stood up and started whistling. I don't know why. When I stopped whistling I sat down, and it took me until the end of the show to get my bearings back. I don't think I would volunteer again, but I would go to a hypnotist because now I know I can go under.

Stuie made a fool of himself, but was psychologically intact so that by the end of the show he was back to himself. My concern is for the person who is not as psychologically stable as Stuie. Remember, stage hypnosis is not clinical hypnosis. The nightclub performer is not a trained mental health professional who carefully chooses words and writes a script in order to help you have a better life. The stage hypnotist is interested in the audience and not necessarily in you.

Lois Reacts to a Pinch

Lois had this to say:

I was coaxed to go on stage and I remember closing my eyes and being told to relax. I followed the hypnotist's commands and I couldn't open my eyes. The hypnotist was doing interesting things on stage. I heard them, but I couldn't open my eyes to see them. I felt that I could see with my brain. Before I left the stage the hypnotist told me that if I saw him snap his fingers I'd think that the guy next to me had pinched me, and I'd react to that pinch. I thought that whole idea was silly, but I went along with it. Then I was told I could open my eyes, and I was sent back to my seat. In a few minutes, suddenly, with no warning, I found myself pushing the guy next to me and saying "cut it out."



### In the Hypnotist's Office

I recently watched the Rosie O'Donnell Show where a hypnotist put Ms. O'Donnell and two guests "under his spell." In a dramatic, authoritative way he commanded them to taste some foods, describing the foods as tasting different from the way they actually taste. Some foods were plain, some spicy, others sweet. Each hypnotized guest experienced the suggested, not the actual, tastes of the food. The hypnotist stood behind the guests while they tasted and frequently patted their shoulders in what appeared to be a gesture of encouragement. Probably, though, during the preshow warm-up they were hypnotized and given the suggestion that whenever he touched their shoulders they would go more deeply into trance and comply more with the suggestions.

Lois volunteered to go up on stage, and then agreed to follow the hypnotist's commands. Note that the hypnotist never realerted her; when she left the stage she was still in a trance. She thought the suggestion given to her was silly, but consented to continue the hypnosis, anyway. If Lois were the type who found it repugnant to make a public fuss or to call attention to herself she would not have volunteered in the first place. Her actions, though surprising to her, presumably were not against her value system. When you are in a hypnotist's office you know, in advance, what you will be told. If you think something is silly and don't want to follow through with it you simply open your eyes and come back to regular. All clinical hypnotists take you out of trance; not all stage hypnotists do.

## The Dangers of Stage Hypnosis

As an advocate of clinical hypnosis, I am concerned that stage hypnotists give the wrong impression. People whose only exposure to hypnosis is through an entertainment hypnotist may believe that all hypnosis is coercive. They may never realize the great benefits that hypnosis has to offer. Also, I suspect that some volunteers do suffer afterwardperhaps they don't suffer terribly; but their experiences may not be entirely pleasant. They can experience some discomfort or confusion that might last for a few hours or a few days, particularly if the hypnotist is harsh.



#### Focus On This

The most renowned hypnotists agree that clinical hypnosis poses no danger. Dr. David Spiegel, professor at Stanford University School of Medicine says, "Physicians often worry that hypnosis involves risks to patients. Actually, the phenomenon is not dangerous and has fewer side effects than even the most benign medications." This is true for clinical hypnosis. Stage hypnosis, though, can leave the volunteer somewhat disoriented.

Some of the dangers that exist in stage hypnosis result from techniques clinical hypnotists do not use:


- "You have no say in choosing the suggestion. Gladys would not have chosen to sing a children's song in front of her colleagues.
- "You may not know that you've been given a posthypnotic suggestion. Stuie did not like the idea of standing up and whistling.
- "If you know you were given a posthypnotic suggestion you may want to eradicate it. Lois did not want to create a fuss, yet she yelled at her seat mate.
- "There is no opportunity for a postsession debriefing. Ellen is still perplexed about her experience, after all these years.
- There is no opportunity for a presession interview to learn what suggestions might not be good for you.

#### A Lawsuit

Paul McKenna is a stage hypnotist in the United Kingdom who was sued by Christopher Gates, a man who volunteered to go on stage and was hypnotized for over two hours. During that time he danced like a ballerina, conducted an orchestra, acted as if he were a bus conductor, and acted as if he were a million dollar lottery winner.

After the hypnosis, Mr. Gates's personality changed and he began evidencing some strange behaviors. Four doctors diagnosed him as suffering from an acute schizophrenic episode. He sued Paul McKenna for bringing on his mental illness. The courts ruled against Mr. Gates saying that it was coincidental timing. They said that there is no evidence that hypnosis could cause mental illness in a mentally healthy person, and thousands are hypnotized every year with no ill effect. Statistically, it is more common to come down with a mental illness than to be harmed by hypnosis.

I wonder about this case. Yes, hypnosis is safe. But, what about the hypnotist? If a person is in fragile mental health, anything can trigger a breakdown of defenses. Does a stage hypnotist screen volunteers to rule out precarious mental health? Of course not. Does a clinical hypnotist evaluate a client's mental health? Yes, of course. Hypnosis is safe; but the hypnotist must know when not to use it.



I often travel throughout the United States speaking about hypnosis. Sometimes I speak to groups of physicians or other medical professionals; other times I speak to social groups and clubs. When I start my hypnosis lecture to any large group I ask, at the very beginning before I begin my actual speech, if anyone would like to be hypnotized. Usually one or two hands go up. Then I go ahead and talk, explaining hypnosis, giving examples, and answering questions. About 45 minutes later I again ask who would like to be hypnotized. Usually everyone volunteers! This proves that people need to feel they can trust the hypnotist, and they need to know what to expect. When those two criteria are met hypnosis is welcomed.

# Hypnotizing a Group

I'm not an entertainer; I'm an educator. I don't do *Oprah*, but I do talk about and demonstrate hypnosis in public forums. You can often find me lecturing to:

- " Physicians and nurses at hospitals.
- "Guests at health spas (I'm a regular workshop leader and lecturer at Rancho La Puerta in Mexico)."

- "Salespersons at their national meetings.
- "Clergymen at their annual retreats."
- "Psychotherapists at community mental health centers.
- "Annual trade association meetings.



#### Focus On This

When I hypnotize large groups and ask for mutually acceptable suggestions for the script, people come up with a variety of possibilities. If I distribute paper and pencil and ask for written requests, the two most popular suggestions people will not say aloud, are: They need help talking to authority figures, and they need help falling asleep at night.

When I speak to these groups I have a mission. My mission is different from the stage hypnotist's mission. While it would be lovely if my audience were entertained and amazed, my primary goal is to educate.

I explain and inform and try to promote a positive attitude toward hypnosis. The hardest part of the event, for me, is not the part about hypnotizing a large group can do that with easeit's getting everyone to agree on one or two suggestions. For every 50 people who want the suggestion to be "to eat less," there's one who is underweight and can't tolerate eating less. For every 50 people who want the suggestion to be "to drink more water," there's a person with a bladder problem who can't tolerate drinking more water. Of course the suggestions for a group cannot be individualized. The suggestions a group will agree upon most regularly are:

- "You will easily remember the names of people you're introduced to.
- "You will exercise on a regular basis."
- "You'll be on time for work and for all appointments.

It's easy to hypnotize a room full of people because the interest in the experience seems to be contagious. It becomes the norm to be hypnotized, and nobody wants to be left out.

The differences between stage hypnosis and hypnosis at a public lecture are shown in the following list.

Stage Hypnosis Mission is to entertain Hope is to amaze audience Shows that hypnotist can control the subject

No secrets of the process are revealed Authoritative approach

Public Lecture Mission is to educate Hope is to inform audience Shows that the subject is in charge of his own hypnosis Explains the hypnotic process

continues

Encourage audience questions

continued

Stage Hypnosis

Encourages use of hypsnosis for fun personal

improvement

Volunteers expect to be controlled

Hypnosis is presented as magic spell

Audience is somewhat in awe, maybe fearful Volunteers may be embarrassed or humiliated

Hypnotist needs to be a good entertainer

**Public Lecture** 

Encourages use of hypnosis for

Volunteers expect to be helped

Hypnosis is presented as a natural state

Audience is relaxed

Volunteers are respected

Hypnotist needs to be a god

hypnotherapist

When I participate in corporate employee health programs and conduct a group hypnosis for smoking cessation, the results are just as good as when I do individual quit-smoking sessions. That's not true for weight-loss programs, though. The group suggestions are often too general, and dieters usually get better results with individual sessions.

Are They Faking?

Do the hypnotized subjects up on the stage seem too good to be true? Are they faking it? Probably not. It's so easy for a good hypnotist to deeply hypnotist a good subject that there's no reason for fakery.

There's a story about old Mr. Mack who was having trouble sleeping. Night after night he lay awake staring at the ceiling. His son was very concerned, tried many remedies, tried many doctors, and finally, in desperation, called a famous hypnotist who specialized in insomnia. Her fee was enormous, but worth it.


Madame arrived, scarves flowing, eyes gleaming. She hypnotized Mr. Mack, ending with the suggestions: "Your eyelids are closing now, you are sleepy, you are sleepy, you will sleep for eight hours. Every night you will quickly fall asleep at midnight and awaken at 8 A.M., completely rested. Your eyes are closed, you are sleeping, you are sleeping." Mr. Mack's eyes did indeed close and his breathing grew deep and regular.

Madame's job done, she took her fee and left. The relieved son tiptoed into the bedroom to gaze at the dear, sleeping face of his father. As he stood there, smiling with pleasure, one of the old man's eyes popped open and then a quivering voice asked, "Well, is she gone, that lunatic?"

In 1959, Dr. Martin T. Orne, one of this century's great scholarly hypnotists, did an experiment to, once and for all, settle the debate about pretending to be hypnotized. His experiment identified a certain trait found only in hypnotized people: People who are hypnotized respond to illogical situations in a different way from those who are not hypnotized.

< previous page

page\_307



Dr. Orne arranged for a good hypnotist to hypnotize several subjects. The hypnotist did not know that half of those people were told not to allow themselves to be hypnotized, and instead to pretend to be hypnotized. Their goal was to fool the follow along but actually engaging their minds in other endeavors. They had been carefully instructed in how to resist hypnosis. Remember, if you have no motivation to be hypnotized, it's very hard to hypnotize you.

The suggestion given to each subject was that they would see Jack, one of their colleagues, sitting in a chair. But in reality, Jack wasn't there and the chair was empty. The subjects who were faking all said they saw Jack in the chair. When Jack appeared in person, the pretenders said they didn't see Jack or that he was someone else. They insisted that Jack was sitting in the empty chair. The truly hypnotized subjects saw Jack in the chair and then were very surprised to see him also standing in front of them. They seemed puzzled and couldn't understand why there'd be two of him. They accepted the ridiculous possibility that there could be two Jacks!

Accepting an illogical possibility while in trance is called *trance logic*. The pretenders in Dr. Orne's experiment gave themselves away because they tried to be rational about seeing Jack. They came up with rational reasons and responded in a conventionally logical way. The hypnotized group used trance logic and mixed their real perceptionJack standing in the roomwith the hallucination suggested by the hypnotistjack sitting in the chair. They did not attempt to be logical; they were using trance logic.

## Hypnosis on the Big Screen

It's no wonder that you might be skeptical about hypnosis. From John Barrymore to Bugs Bunny to Jodie Foster, hypnosis on the screen often depicts an innocent young thing put under the spell of a powerful, demonic hypnotist. Here's a sampling of some movies that present hypnosis:

"In 1919, there was a German film called *The Cabinet of Dr. Caligari* about a magician/hypnotist who gets a victim under his spell and commands him to carry out evil acts. There is also a 1962 remake of this film, this time starring Dan O'Herlihy.

"In 1931, actor John Barrymore starred in the movie *Svengali*. It's the story of Svengali's obsession with a young girl named Trilby. The only way Svengali can get Trilby into his life is by constantly hypnotizing her and stealing her away from her true love. Svengali's eyes glow when he casts his spell; he is depicted as diabolical and exerting total control over the sweet Trilby.

- "In the 1938 movie *Carefree*, with Fred Astaire, Ginger Rogers, and Ralph Bellamy, Astaire played a psychiatrist who influenced his patient Ginger Rogers by using hypnosis.
- "In 1945, *Spellbound*, starring Ingrid Bergman and Gregory Peck, portrayed yet another psychiatrist. This psychiatrist is attempting to use hypnosis to retrieve a childhood traumatic memory from her patient. The patient is highly suggestible and goes into trance quite readily anytime he is reminded of the childhood trauma. Hypnosis is the cure here.
- " 1949 brought *Whirlpool*, an Otto Preminger film. Jose Ferrer plays a demonic hypnotist, and innocent Gene Tierney carries out the hypnotist's evil schemes.
- "In 1955, a British version of *Svengali* was produced, and it perpetuated the story of the sweet girl and her mesmerizing teacher.
- "In 1956, *The Search For Bridey Murphy* recounted a strange story that was a best-selling book. A hypnotist puts a woman under hypnosis and discovers her past life as an Irish woman named Bridey Murphy. (See Chapter 23, "You Once *Were* a Duck," for information about hypnosis and past lives, and more about Bridey Murphy.)
- "In 1957, *The Three Faces of Eve*, starring Joanne Woodward and narrated by Alistair Cooke, won an Academy Award for its depiction of a psychiatrist, Lee J. Cobb, treating a disturbed woman. Here, the psychiatrist asks for permission to begin the hypnotic session and does not foist it upon the patient. The psychiatrist then uses relaxation suggestions and suggestions of heavy eyelids to induce trance. Hypnosis is a successful treatment here, helping the patient gain access to painful childhood memories.
- "In 1960, a chiller called *The Hypnotic Eye* was produced. In this film a theatrical mesmerizer influences his female victims to harm themselves.
- "The 1962, political thriller *The Manchurian Candidate*, starring Frank Sinatra, Laurence Harvey, Janet Leigh, and Angela Lansbury, made use of hypnosis. Prisoners of war are hypnotized (actually brainwashed) to easily assassinate political enemies. The posthypnotic suggestion is to enter trance and become obedient whenever the queen appearsnot a real queen, but the one found in a deck of playing cards while playing Solitaire.
- "Also in 1962, some Edgar Allan Poe stories were turned into a film called *Tales of Terror*, starring Vincent Price, Peter Lorre, and Basil Rathbone. In one of the stories, "The Facts in the Case of M. Valdemar," hypnosis keeps a man in trance, between life and death. Carmichael, the hypnotist in the story, uses hypnosis to give pain relief to the dying man, M. Valdemar. The induction is to stare at a turning wheel. Carmichael gives direct suggestions: "There is no pain, mind and body are at peace sleep pain will vanish." Carmichael offers hypnosis for pain relief in exchange for having access to M. Valdemar at the moment of

< previous page

page\_309

death because he wants to study the death experience. Carmichael then uses his power to keep the patient suspended between life and death, while he continues to study him. This becomes a depiction of a powerful, ghoulish hypnotist who can control death.

- "Barbra Streisand, in 1970, starred in *On a Clear Day You Can See Forever*. Streisand plays an innocent girl whose psychiatrist, Yves Montand, hypnotizes her and discovers that she lived a former life in nineteenth-century England.
- "In 1973, in Let's Do It Again, Sidney Poitier and Bill Cosby hypnotized Jimmie Walker into becoming a great boxer.
- "In 1983 yet another *Svengali* was produced, this one an updated version with Peter O'Toole, Jodie Foster, and Elizabeth Ashley. O'Toole is a fading star who takes a young rock singer under his wing, in Svengali fashion, of course.

Between stage hypnotists and movie hypnotists it's quite amazing that anyone dares to go into a hypnotist's office! Please understand that your experience with hypnosis will be interesting and helpful to you; you will *not* go to Svengali.

# The Least You Need to Know

- Stage hypnosis is entertainment. It is done for the good of the audience, not for the good of the volunteer up on stage.
- Volunteers are usually people who are extremely hypnotizable. What you see is the truth; they really do respond so fully.
- The danger of volunteering is that you have no input into what you'll be asked to do.
- When you're hypnotized you tend to use trance logic, which is no logic at all; you tend to accept illogical situations as the truth.

< previous page

page\_310

Chapter 23 You Once Were a Duck



# In This Chapter

- Were you here before?
- > Hypnosis to help remember
- > Remembering more
- > Too crazy to be true
- In a court of law


There are some hypnotists who insist hypnosis can transport you back to a previous lifea life that you once lived in another body. There are other hypnotists who think that's a crazy idea. What do you think? Do you have a good memory? Can you remember everything that's ever happened to you? Can you remember things that never happened to you? Perhaps you can.

How Many Lives Have You Lived?

Back in the 1950s, *The Quest for Bridey Murphy*, a most unusual book, became a phenomenal bestseller. The author, Morey Bernstein, was a businessman who had an interest in hypnosis and hypnotized Virginia Tighe, later given the pseudonym Ruth Simmons, a soft-spoken young mother, to recall and revisit first her childhood, and then her previous lives.

According to Bernstein, after Tighe was hypnotized to gain access to a past life, she began speaking with an Irish brogue and danced a jig, giving details of a previous life

as a lass named Bridey Murphy in nineteenth-century Ireland. Although later investigators failed to find any record of a Bridey Murphy in Ireland, or any historical accounts of the incidents she described, the public continued to be fascinated by the idea of hypnosis and the possibility of a past life. When it was discovered that Tighe had been recounting tales told to her by her long-forgotten Irish nanny, it made no difference. People who never before thought about hypnosis or reincarnation, and people who never before bought books, climbed on the Bridey Murphy bandwagon.



## Hypnoscript

The theory of reincarnation maintains that after we die our soul is born into another body where it continues to live until that body dies. The cycle is repeated over and over. Past life regression (PLR) therapy uses age regression to help a client reach a memory of him- or herself that may have occurred eons ago.

Hypnotists who believe in *reincarnation* and in past lives guide their clients backward in time. This process is called *past life regression (PLR)* therapy. Clients have been known to come up with incredible tales of themselves having different personalities, different appearances, and sometimes being a member of the opposite sexor even an animal.

Hypnotists who endorse PLR believe that each life you live offers an opportunity to learn an important spiritual lesson. They say that your conscious mind doesn't remember a previous lifetime, so hypnosis is necessary to facilitate the learning of that lesson. They also believe that your experiences from a past life can cause trouble for you in this life, and by examining your past life under hypnosis, your current problems will be relieved.



## Focus On This

The Search for Bridey Murphy was published in January, 1956, by Doubleday & Co. of Garden City, New York. By March of the same year, 200,000 copies were sold. It was on The New York Times best-seller list for 26 weeks, and was eventually translated into 30 languages and sold in 36 countries.

Elizabeth Nahum, a hypnotherapist who does past life regressions with her clients, uses their reports as metaphors to help her clients with problems of daily living. Nahum believes that each memory produced is a clue to what the person needs to learn in this lifetime. Nahum says her goal is to, "free up emotional energy by resolving psychological issues. Past life regression therapy is a process, not a cure."

Believers in reincarnation consider it a religious conviction, having nothing to do with a cure for an emotional problem. But you don't have to be a follower of an Eastern religion to believe in reincarnation and past lives. Dr. Brian Weiss, a well-educated and well-qualified physician in Miami, Florida, leads the parade in advocating past life regression, and his books about the subject sell very well. Dr. Weiss's first book, *Many Lives, Many Masters*, has sold more than one million copies (!), and he is said to have a client waiting list of 2,000.

< previous page

page\_312

In one of his books, Weiss writes about regressing a chronic migraine sufferer who finds out that centuries ago he was a soldier. He saw himself being walked off a cliff while someone was sticking a spike in the back of his neck. Soon after this regression, according to Weiss, the patient's migraines disappeared.

When an authoritative source, such as a physician, believes in past lives it reinforces the belief system of some who are in doubt. Weiss believes that we all have intuitive wisdom and past lives. He is not alone. Polls reveal that 27 percent of adults in the United States believe in reincarnation.



## Look into My Eyes

Past-life-regression therapists say that clients can usually find the origin of a present-day phobia in a past life. Apparently, once the phobia is understood as coming from a former life, the client ceases to have it. Unfortunately, while there are plenty of past-life stories, there's no way to substantiate them.

And then there are the nonbelievers. Nonbelievers say that past life regression is appealing because both the therapist and the patient never have to worry about being proved wrong. Facts are impossible to verify when all the players have been dead for centuries.

Dr. Melvin Sabshin of the American Psychiatric Association (APA) has stated, "The APA believes that past-life regression is pure quackery. There is no accepted scientific evidence to support the existence of past lives, let alone the validity of past-life regression therapy."

As for me, well, I have a hard enough time remembering events from this lifetime; dredging up memories from a former life is out of the question.

## Age Regression

Remember age regression from Chapter 4, "Strange Things Are Happening"? It's the hypnotic process whereby the client is instructed to go back in time and visualize a past experience.

I've hypnotized clients suffering from pain to go back in time to when they were pain free. I've age regressed clients back to their childhood to relive a troublesome relationship in order to help them understand their behavior in a current relationship.

Age regression can help you re-experience a traumatic situation without having the negative outcome. The hypnosis can provide a safety net. In your mind, under hypnosis, you can visualize the traumatic scene of years ago as if it had a new and different ending. This time it is an ending that you can control; an ending that has a favorable outcome. During age regression you can re-live a memory as if it is happening now or as if you are a bystander watching it happen. You can control your response to the situation with the help of your hypnotist.

Dr. Melvin Gravitz, forensic hypnotist and professor of psychology, reports the case of a 22-year-old depressed woman whose symptoms of social discomfort began during her adolescence. Gravitz age regressed her to the time that her difficulties first appeared, and she then remembered a particular argument that she had many years ago with her mother. During the argument the patient wished that her mother was dead. Shortly thereafter, her mother did die.

While hypnotized, the patient figured out she had been blaming herself for her mother's death. She was weeping, agitated, and still hypnotized, when Gravitz intervened by playing the role of the mother. He spoke to the patient as if they were in the middle of a fight and then explained that it was normal for mothers and teen age daughters to argue, and arguments don't kill people. Gravitz spoke to the girl in the role of the mother, explaining that she wished her to have a happy life. The "mother" then clarified that her death was caused by heart disease, not her daughter's thoughts. Gravitz then gave the posthypnotic suggestion that all useful and good information heard during this session would be remembered.

This was a successful age regression, conducted by a skilled, trained, licensed, and very experienced psychologist. This was not a past life regression.

# Remembering Too Much

What happens if you use hypnosis to trigger your memory? Will hypnosis help you if you want to remember past incidents, not from another life, but perhaps from your childhood or maybe from last year? Yes and no. Yes, under hypnosis you will produce more memories than if you tried to remember without hypnosis. But, no, those memories might not be all that accurate.

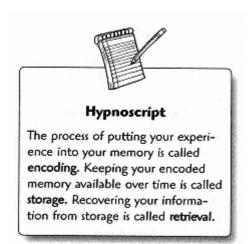


## Focus On This

Hypnotically recalled memories are not any more accurate than non-hypnotically recalled memories. When you are hypnotized and asked to remember something, you may recall a distortion of the actual memory, and you will recall it with certainty. Hypnosis increases your confidence for stating both correct and incorrect information.

Unfortunately, 30 percent of present-day psychotherapists use hypnosis in an effort to help their patients recall the past. They erroneously believe that hypnosis will reveal the truth about the past. Hypnosis, alas, is not a truth serum. Memory, alas, is not an exact tape recorder. And, more unfortunately, hypnosis *is* a confidence builder. This means that when hypnotized you remember an incident which may or may not have actually occurred, and hypnosis will make you feel confident that your memory is correct and that it did occur.

Contrary to popular belief, your memories are not stored in a recording compartment in your brain waiting for you to press the play button. Memory is an entanglement of actual events and your perception of the events. Your perception, everything you are experiencing with your senses, determines precisely how you admit the experience into your memory.



When an event occurs and you put it into your memory, that process is called *encoding*. *Storage* is the process by which you keep the memory, and *retrieval* is the process of getting it back from storage.

#### Can You Create Memories?

Sometimes we are certain that a situation has occurred, we're sure we remember it, but actually it never happened at all. The fact is, we all are capable of innocently creating memories of events that never took place.

## Try this experiment:

- "Think of a family member who is younger than you and who is in good emotional conditiona strong, psychologically healthy person.
- "Make up a story about this person. The story should take place on a lake, in a car, in school, or in a store. You should be in the story, along with the younger person, and it should have taken place years ago.
- "Jot down at least five things that could have happened if the story were true.
- "Tell your story to that family member.

#### Here are three sample stories:

Story #1: Leah said to her younger brother, Joey, that she recalls that many years ago when they were in high school they (1) went ice skating on the lake. While they were skating (2) a girl fell on her head on the ice. Leah quickly (3) left the ice, (4) removed her skates, and (5) ran to a phone to summon help. (6) Joey waited on the road to direct the paramedics when they arrived. (7) He felt like a hero.

Story #2: Peter reminded his younger cousin, Evan, that one year on the way to the (1) annual family Thanksgiving dinner, Peter's family's (2) station wagon had a flat tire. Evan's family had already arrived at Grandpa's house and they were (3) impatiently waiting for Peter's family. When they finally got there, (4) Peter bragged that he was the only one in his family who knew how to change the tire. (5) Evan looked up to his older cousin.

Story #3: Charles told his brother Zachary that he remembers when they were in elementary school, one day (1) the mother who was driving car pool forgot to pick them up. Her child got sick during school and was sent home. She neglected to inform their mom that she wouldn't be coming back to school at 3 o'clock. (2) Charles and Zack waited a while and then (3) Zack started to cry. (4) Charles comforted him by giving him some leftover snack from his lunch box. Finally, (5) a fifth-grade teacher, leaving for the day, spotted the boys and escorted them back into the building where (6) they called their mom. (7) Zack cried when he finally saw his mom.



### Look into My Eyes

If you're asked to remember an incident and you can't, ask for proof that it did happen and that you were there. Look for a photo of the supposed event, or find other people to corroborate the story. Don't immediately assume that you simply lost your memory of the occurrence. It's possible that your initial response was correct; you were not involved in that incident.

When telling your story, talk to the person about your made-up memory as if it is real. Mention the incident casually and then talk about each of the numbered items. Ask a question. Charles might ask Zack if he remembers the snack he gave him or if he remembers which teacher rescued them. Peter might ask Evan if he remembers what the station wagon looked like or if he remembers which foods Grandpa permitted them to eat while they were waiting for everyone to assemble. Leah could ask Joey to describe the injuries sustained by the injured girl. Talk about different aspects of the imagined incident. Talk about the feelings that the other person expressed.

Because you are older, you're a credible authority, and your story is more likely to be believed. After you speak about the incident a few times over several hours or days, you'll notice something interesting. Details of the memory will begin to surface, even though there is no real memory. When you begin a conversation about the made-up event, the other person will contribute to the conversation, providing new and original "memories." The other person will continue to embellish the memory as long as you continue to chat about it. Congratulations! You've implanted a false memory. Now, please apologize and explain that you were doing an experiment to prove that you can implant a memorywithout hypnosis.

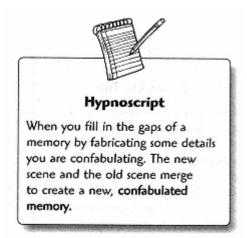
In many laboratory studies it has been proved that false memories are easily created, particularly in children, who naturally have good imaginations. It's easy to do this simply by asking kids to repeatedly think about fictional events. In one experiment the children were initially asked if they ever went to the hospital emergency room and they truthfully answer, no. They were then told to think about the ER, and it was described for them. They were told about nurses and doctors and an ambulance ride, and then they were encouraged to think about what it would be like. A short time later, when the same children were again asked if they had ever been to the hospital emergency room, 30 percent of them say "yes."

Adults, too, can easily be misled, particularly if:

- "They are encouraged to visualize the scene.
- "They are discouraged from asking questions about their experience.
- "They are highly hypnotizable to begin with.

These false memories are not implanted using hypnosis. This is a regular waking state with no induction.

## I Saw It, I Know I Saw It



If you can create a memory of something that doesn't exist, imagine what you can do with a memory of something that really did happen. When you innocently add to an actual memory, that new story you create replaces the earlier memory in your brain. The next time you look for information about that event you'll retrieve the new, not-quite-accurate memory.

When you try to remember something, you want to remember the whole story. Sometimes you can't, and that's when you entangle good guesses with a true memory. The result is a *confabulated memory*. The next time you attempt to recall a scene you'll get the one with the new ideas in it. This is not a lie; it is now your true memory.

Dr. Elizabeth Loftus, a leading expert on memory, describes our ability to remember, as follows: "Think of your mind as a bowl filled with clear water. Now imagine each memory as a teaspoon of milk stirred into the water. Every adult mind holds thousands of these murky memories. Who among us would dare to disentangle the water from the milk?"

## After the Fact

Memories fade with time. Details are lost over time; accuracy diminishes. As your memories weaken, they become vulnerable to post-event information. Post-event information includes:

- "Statements heard about the event.
- " Ideas and impressions about the event.
- "Opinions about the event.

Do you remember your high school graduation? If I tell you in an authoritative way that I know it rained during your graduation, you might add that to your memory. If I tell you I heard that the class valedictorian gave a very emotional speech, you might begin to remember that, too. Then, when I say I love graduation ceremonies because I enjoy seeing the many generations celebrating together, you might conjure up a vision of grandparents and babies joining your family. These bits of information are presented after the graduation. They are post-event interferences with your memory and they change your memory.

Some people incorporate such interferences as memories more readily than do other people. But it is possible for anybody to absorb post-event information. You never

know if your mind will reject or accept a story. It depends upon the presentation and your particular mind-set of that moment.



#### Focus On This

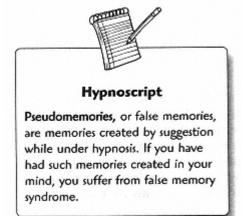
When you are convinced that a memory is true, that certain events did happen, you will be able to pass a polygraph (lie detector) test. The polygraph machine measures your conviction about whether or not something is true. It cannot measure the accuracy of your memory.

Do you remember when the *Challenger* space shuttle exploded? The morning after that explosion in 1986, a psychologist asked 40 students to write one paragraph describing where they were and what they were doing when they heard the news of the disaster. Two and a half years later the same students were contacted and asked the same question. When their answers were compared with their earlier answers, not one was 100 percent accurate, and 15 of them were totally off the mark.

Many of the original memories simply faded with time and were replaced with confabulated memories. One student, stunned when shown his original paper, said, "This is my handwriting, but I'm still sure things happened as I just said they did."

## Recovering Hidden Memories

Some psychotherapists and hypnotherapists hypnotize their patients to recover past memories. Some excellent therapists do a good job of this. Many, though, contaminate their patients' memories. Memories fabricated during hypnosis are false memories, or *pseudomemories*. During therapy with a psychotherapist who is trying to dig up hidden memories, patients who come up with impossibly fantastic tales suffer from false memory syndrome.



It's easy for me to contaminate your memory. I can begin before you're hypnotized. I can suggest:

- "You'll feel better when you remember that terrible thing your brother did to you.
- "You'll be healed when you uncover your buried memory about your mother.
- "Play back that VCR in your brain and stop at the part where your are frightened by your father."

- " You'll feel much better if you get this off your chest.
- "Don't you trust me enough to tell me about that incident with your teacher?
- " Please think back to the first time you were abused.

< previous page

page\_318



### Look into My Eyes

Be sure you know your hypnotist's agenda. You can easily be misled and have false memories implanted. If you're a nice person who likes to please others, and your hypnotist expects you to produce memories of a traumatic childhood, you just might come up with those memories. Once you articulate them and they're reinforced, you will believe them; they will become your true lies

If you're interested in complying with my instructions and want to please me and also get rid of your symptoms, of course your "memories" will reflect what I've suggested.

Are There Any Dangers in Hypnosis?

I think hypnosis is safe and is a wonderful tool. I think it should be used much more than it is. I recommend hypnosis to eliminate bad habits and to encourage good habits. I insist upon hypnosis before surgery, and recommend it before a visit to the dentist and before taking a test. I know that hypnosis can help you at work and at play.

But there is one area where I caution you: Watch out for hypnotists who want to recover your hidden memories. This is an area that I stay away from and don't recommend to my clients. Some very skilled psychotherapists can do an age regression and cure a present-day problem. But there are many hypnotists who are not skilled and are searching for hidden memories. Those therapists can implant false memories. Be very careful and read Chapter 26, "Locating a Trustworthy Hypnotist," where I tell you how to locate a good hypnotist.

#### When the Unbelievable Is Believed

In 1692 Americans were convinced that witches were doing black magic. During the Salem witch trial in Massachusetts, neighbor accused neighbor, fear was rampant, and innocent people were hanged. Think this could never happen in modern day America? Think again.

A wave of conspiracy theories and satanic-cult theories swept through America in the 1980s and early '90s. In prime time, movie stars talked about their suddenly remembered years of sexual abuse. It became all the rage to reveal a past abuse, and in some hospital settings, where therapists held daily sessions with their patients, supposed crimes of torture and mass murder were uncovered.

A book by Ellen Bass and Laura David, *The Courage to Heal*, told readers that almost every symptom of distress could be caused by repressed memories of childhood sexual abuse. The authors insisted that if you are unable to remember any explicit incident, but have a vague feeling something did occur, then it is probably true. The book encourages readers to use processes similar to self-hypnosis to produce images of

abuse. As you now know, those images, produced when you are in a suggestible trance-like state, will soon become encoded in your memory, and then regarded as true.



### Focus On This

Pamela Freyd is the director of the False Memory Syndrome Foundation, which she and her husband helped start after their daughter accused him of abuse. Says Freyd, "The thing that strikes me as strange with recovered memories of childhood abuse is this: We're asked to believe that the proof that it happened is that someone forgot it."

In 1991, a Houston woman checked into a private psychiatric hospital for a two-week evaluation. Two years later, at a cost to her insurance company of 1.1 million dollars, she emerged. During her so-called treatment she was convinced that she abused her children, poisoned her husband, was from a family of cannibals and killers, and participated in satanic rituals. Now that you know how easily false memories can be implanted, you can understand how this true horror story came to be.

Pamela Burgess, a Chicago woman, claimed that she was convinced by doctors, from 1986 to 1992, that she was part of a satanic cult, had abused her two sons, and had cannibalized people. Hypnosis was one of the techniques used to recover these "memories." Ms. Burgess won the largest settlement ever given in a false memory lawsuit.

Can you really bury so many absurd, crazy memories? Can you live in a family, in a community, and be a cannibal? Can you be part of a ritualistic cult and then hide that information from everyone you know and from yourself, too? Some therapists think so, and they think the way to uncover what they call the truth is to hunt for (recover) your buried memories. They like to hunt with hypnosis, even though it's been proven that although you can access your memory with hypnosis, the memories you get are not necessarily accurate.

Hypnosis researcher Campbell Perry warns therapists: "Any memory that might turn up in age regression might be a fact, a lie, a confabulation, or a pseudomemory caused accidentally by inappropriate suggestions by the hypnotist. Most of the time, even an expert can't distinguish between these."

## The Ingram Family


In September, 1988, 22-year-old Ericka Ingram attended a religious retreat that addressed issues of sexual abuse. It was run by young volunteers from her fundamentalist church. During and after the retreat Ericka accused her father, Paul Ingram, of raping her continuously since she was five years old. Julie, Ericka's younger sister, was at the same retreat and she came away with an even more incredible accusation. Not only had her father raped her, but the friends in his weekly poker game, all police officers, also raped her in her bed while her father watched. (The girls slept in a bunk bed, but Ericka presumably slept through all this.)

Within a few months the sisters expanded their accusations. They had been tortured, watched 258 babies being killed, and were scarred from fireall at the hands of their dad and his buddies. When the girls' bodies were examined there were no scars. Their backyard was dug up in search of evidence of even one baby murdered, no less hundreds, but no bodies were found. Yet, Paul Ingram was accused, convicted, and sent to prison.

## What Really Happened?

When Ingram was accused he was horrified, but then he said he was guilty! He confessed to years of satanic ritual abuse, of killing babies, and of raping and torturing his daughters. You'll figure out how it happened because you know about suggestibility and hypnosis. Here are some clues to help you understand Paul Ingram's confession and conviction:

- "Ingram is a member of a fundamentalist, charismatic sect that believes that Satan is literally here on earth and has the power to possess people, making them do things they're unaware of.
- "The court-appointed psychologist believed that he could get at the truth (repressed memories) by first relaxing Ingram.
- " At one point during the interrogation Ingram visualized his daughter tied up with a gag in her mouth, asking for help.
- "He saw a camera taking pictures of the orgy. No one was holding the camera and there was no tripod.
- "He saw himself raping his daughter while she was in a position that made that impossible.
- "He saw himself participating in a group rape and engaging in satanic rituals."



# In the Hypnotist's Office

During his interrogation, Paul Ingram, chairman of the local Republican party and chief civil deputy of the sheriff's department, hard working and happily married church-going family man, confessed to bizarre, inconceivable acts. The town's God-fearing citizens, frightened of evil, thought Ingram had fallen under the spell of the devil. They believed he was part of a baby-killing satanic cult, and he soon believed that, too. Eventually, born-again, religious Paul Ingram admitted to being a high priest in a satanic cult, a man who cannibalized children, murdered infants, and raped his own daughters! He confessed to these crimes, was believed by the legal community, and today is in prison.

## How Could This Happen?

What happened to Paul Ingram happened because the entire legal community was ignorant about hypnosis and memory, and was scared to death of the devil. This happened because the people interrogating him inadvertently put him into trance and then gave him suggestions about the supposed incidents.



#### Look into My Eyes

During the height of the recoveredmemory craze, the television personality Roseanne, appearing on the Oprah Winfrey Show, said, "If someone asks if you were sexually abused as a child the only possible answers are, 'yes,' and 'I don't know.'" Probably Roseanne truly believed that all children experienced sexual abuse. It was several years before mental health professionals began to assert that some memories were false.

Probably Paul Ingram and his daughters are all highly hypnotizable, highly suggestible, and they all easily created false memories. When the girls heard two full days of incest and sexual abuse stories they had trouble separating truth from fantasy and they confabulated memories. When Paul Ingram heard days of accusations from detectives while he was in a trance-like state, he created pseudomemories.

Ingram could not believe that his daughters would make up such stories, so the only logical conclusion for him was that their tales were true. Initially, he couldn't remember any incidents at all, but he kept trying.

Ingram followed the advice of the psychologist and tried hard to recall the events. The detectives, the psychologist, and his pastor talked with him daily trying to get him to remember. They tried to stimulate his memory by feeding him bits of information. In order to access Ingram's hidden memories, they suggested that he pray, relax, make his mind a blank, and visualize images of events they mentioned. Ingram was probably born highly suggestible, and so he didn't need a formal hypnotic induction to enter the trance state. All he had to do was follow the suggestions of the people who were trying to help him recall, and this was enough of a ritual to put him in trance.

The relaxation techniques that the psychologist thought would uncover repressed memories instead made Ingram vulnerable to suggestions which he then believed to be true. During his sessions with the interrogators Ingram would enter a trance-like state of deep concentration, trying to focus on their suggested images. Eventually, he saw them all, and then some. When they'd finish their daily session, Ingram usually remarked as he opened his eyes, "It's almost like I'm making this up, but I'm not."

Ingram was essentially in a hypnosis-like trance state and then was asked suggestive questions, pressured to remember, told he had hidden memories that he'd soon access, and encouraged to visualize the events. Once he confessed, Ingram was even more confident that he was guilty. His pseudomemories, induced in the hypnotic state, were confident memories. He was now sure that he was guilty as charged.

Remember trance logic? That's the ability of the hypnotized person to accept as possible a situation that is impossible. Ingram does that when he believes his gagged daughter is speaking, when he sees a camera with no photographer, and when he says he raped his daughter, when there's no access to her body. Believing that he could and did participate in a group rape and a satanic ritual is also a form of trance logic.




#### Focus On This

Parents accused of abusing their adult children are fighting back. Those who insist they are innocent are confronting their children's therapists and demanding an explanation. Of course there are guilty parents, but there are also plenty of guilty, albeit well meaning, therapists, too.

Interestingly, after he confessed and the detectives, pastor, and psychologist stopped coming by each day, Ingram felt less certain about his guilt. But it was too late. He was imprisoned, the rest of the family broke apart, and the taxpayers paid three quarters of a million dollars for this investigation of a highly suggestible man, father to two highly suggestible daughters.

Suggestions of abuse can be true, of course, but there is no reliable method for differentiating between a confabulation, a pseudomemory, and a real memory.

Hypnosis and the Law



## Hypnoscript

Hypnosis used as part of legal and investigative proceedings is called forensic hypnosis. During hypnosis some people are able to remember many long-forgotten details of an event. This memory of detail is called hypermnesia.

If you are being hypnotized in a courtroom in order to remember a crime, who should hypnotize you? A police officer? A social worker? An attorney? States are struggling to pass laws on the use of *forensic hypnosis*. In 1987 the state of Texas passed legislation allowing peace officers to hypnotize witnesses; however the peace officers must be trained and pass a certifying exam in the use of hypnosis as an investigative tool.

Other states think hypnosis should never be used. They believe that memories retrieved via hypnosis should be discounted in courtrooms because hypnosis, done poorly, gets contaminated results. Yet, even though *hypermnesia*, or enhanced recall, is not necessarily a byproduct of hypnosis, we do know that hypnosis done well, by competent, experienced professionals, might refresh a witness's memory.

Some forensic hypnotists have been known to encourage witnesses to guess. As you already know, when people guess and fill in the gaps of their memories, they change the underlying memory. A professional who is well-trained in hypnotic technique will not create pseudomemories and will not suggest conclusions during the interrogation.

< previous page

page\_323

It's easy to ask a suggestive question, and it's done all the time without hypnosis. Think of the different responses you might get from an eyewitness, depending upon the question you ask:

- "How fast was the bus going when it smashed into the green car?
- "How fast was the bus going when it sideswiped the green car?
- "How fast was the bus going when it caused the accident?
- "How fast was the bus going when it hit the car?

A professional who is well-trained in forensic hypnosis can do the job better, and with fewer complications, than an untrained person who might unwittingly implant false memories. Courts should be concerned with the qualifications of the forensic hypnotist and the hypnotic techniques used.

### The Least You Need to Know

- Memories recovered under hypnosis are not necessarily accurate.
- Hypnosis makes you feel confident that your memory is accurate.
- You can change your memories, and the new memories become as real to you as true memories.
- ➤ Highly suggestible people can easily, unwittingly, create false memories.
- Hypnosis is a safe and marvelously useful procedure, but hypnotists who are looking for memories of abuse may implant those memories during questioning.
- In a court of law, hypnotists should be specifically qualified in interrogation techniques.

# PART 6 YOU'RE ON YOUR OWN

Be an informed consumer. Part 6 empowers you to choose the right hypnotist, ask the right questions, and get the best results.

You'll learn how to hypnotize yourself, and when you should and shouldn't do it. When you do go to a professional, you'll know when to be impressed by his or her credentials and when to run the other way.



Chapter 24 Do-It-Yourself Inductions



# In This Chapter

- ➤ Why should you hypnotize yourself?
- Choosing your induction
- ➤ Going deeper into trance
- Choose your hypnosis adventure

Imagine having the ability to feel good whenever you want to. Imagine being able to calm your nerves when everyone around you is uptight and freaking out. You can easily learn self-hypnosis, and you'll always be able to use your mind to control your body.

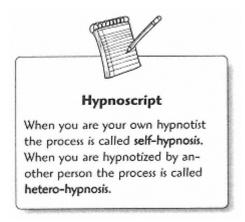
This chapter explains how to put yourself into a hypnotic trance and then go deeper and deeper into that altered state of consciousness where you'll be extremely receptive to suggestions suggestions that you'll give to yourself.

## Why Do It Yourself?

I think going to a hypnotist is a terrific idea. I also like the idea of using hypnotic tapes. But, sometimes *self-hypnosis* is the way to go. It's useful to know the skill of self-hypnosis because:

- "You never know when you'll need to calm yourself instantly.
- "You might want to reinforce a hypnotic session that you've already had with a hypnotist (that session in the hypnotist's office is called *hetero-hypnosis*, as opposed to self-hypnosis).

- "You may be living in an area where there are no hypnotists.
- "You might want to save your money.
- "You might need just a little boost in self-confidence before a new experience.
- "It's fun to add a new ability to the repertoire of things you can do.



Please add your own reasons to this list.

# Calm in a Jiffy

When her daughter accidentally cut herself with a kitchen knife, Julie thought she might faint. She looked at the blood, looked at her daughter, and knew she had to do something but couldn't quickly figure out what. Later that week she told me, "I did that 10-second hypnotic induction you taught me, commanded myself to focus and think, and then returned to regular. I opened my eyes in less than 15 seconds, and immediately got a towel to apply direct pressure, called the paramedics, comforted my daughter, and did everything right. If I hadn't known how to calm myself I would've wasted time because I was in a fog at first, practically paralyzed."

Think of the times in your life when knowing how to focus yourself in the midst of a crisis would have been useful. Learn self-hypnosis for those unpredictable situations where keeping your cool is necessary, but not easy.

## Enhance the Session You Had

Virginia was very successful in using hypnosis to stick to her food program. She was eating well and maintaining her new weight. But, she called for appointments once each month or so, prior to visiting her grandmother. Grandma cooked up a storm and was insulted if any food was left on the plate after the multicourse meal.

Virginia handled all other food predicaments well, including catered affairs, business lunches, and ice creamin-the-freezer situations. But, Grandma's meals were not simply food issues. Virginia realized that she was brought up to be respectful and obedient and was saying to herself, "I should do what this loving old lady wants me to do, or she'll be insulted. Grandma will think I don't love and appreciate her if I don't eat the food she worked so hard to prepare."

We worked out a useful script so it wouldn't be necessary for Virginia to show up at my office for a session before each Grandma visit. Instead, Virginia learned self-hypnosis and now prepares herself for those visits from the comfort of her living room.

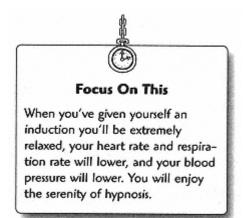
#### Where Do I Go?

If there's no hypnotist in your area, learn self-hypnosis before you travel to another city in search of a hypnotist. If you're talented at self-hypnosis and practice regularly, you'll see results and not need to find a professional. Some people do very well with self-hypnosis, others need an initial office session, still others can accomplish what they want with a good hypnosis audiotape. You have nothing to lose by first trying to do it yourself.

## Your Price Is Right

What a bargain! You can save the hassle of getting to and from an office and you can achieve results without paying a penny!

#### A Little Boost



Will called me from Europe. Before his promotion he'd come in twice for hypnosis to handle the public-speaking aspects of his new position. Now he was on the phone requesting telephone hypnosis for tomorrow's meeting during which he was to present his ideas to an impressive, but intimidating group. At the end of his last session I had briefly gone over the self-hypnosis process with him. So I reminded him how it works and told him to call me in an hour. Forty minutes later Will called to say he was fine about tomorrow's meeting.

Whether your situation is at work or at play, on the ball field or in the classroom, you'll benefit from knowing how to give yourself that extra boost of self-confidence. Self-hypnosis is particularly good for eradicating nervousness.

### How Talented Are You?

Hypnosis is a talent, and self-hypnosis is a skill you can learn that will enhance that talent. When you succeed at self-hypnosis you'll know that you did so because of your practicing. The more you practice, the more you'll experience a deep hypnotic state.

Some researchers believe that hypnosis is a learned skill that anyone can master. Other researchers agree, but add that there are certain personality traits that can predict your inborn talent for hypnosis.

They believe that if you were born with a great talent for hypnosis your personality may cause you to

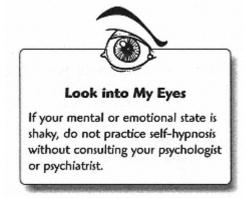
- "Feel pain when you see someone else in pain.
- "React emotionally to daily events.
- " Have an excellent memory.
- "Have good concentration ability.
- "Trust people in authority.
- "Be nonjudgmental, not too critical.

They believe that if you were born with a lesser talent for hypnosis you probably:

- " Are highly organized.
- "Remain aware of your surroundings, even when concentrating."
- " Are logical and not overly emotional.
- "Like to understand how things work.
- " Are sometimes critical of others.

I believe that no matter your personality, you'll enjoy hypnosis. If you have a lesser talent you'll simply need to practice a little more to bring yourself up to the hypnotic ability of those who were lucky enough to be born with tremendous talent.


When Not to Do It Yourself



When you work with a hypnotist, hypnosis is an excellent method of alleviating most problems. Self-hypnosis, though, can be a little tricky. Please don't think about learning self-hypnosis if:

- "The problem you want to work on involves other people."
- "Now, or recently, you've been in treatment for mental illness.
- "You won't be able to practice. The skill of self-hypnosis develops by daily practices everal times a day."
- "You want to use hypnosis to uncover your memories.
- "You've tried many remedies and doctors and nothing's worked so far.

Don't set yourself up for failure. Instead, use self-hypnosis only when you know it will succeed.



People who come to my office for hypnosis tend to be highly motivated. Sometimes I think they're half-hypnotized by the time they enter the office, because they've been thinking about it so intently. But, twice in my career I've had clients who resisted hypnosis with me. They simply didn't go "under." Both of them had the same experience: They went to a hypnotist who gave them the posthypnotic suggestion that they must not allow anyone, ever, to hypnotize them. Once I figured out that that was the problem, I taught them self-hypnosis, and then shut up while they successfully put themselves into trance and gave themselves the necessary suggestions.

## Relationship Problems

You'll need the help of a hypnotist or more likely a hypnotherapist if you want to resolve issues that have to do with people in your family, coworkers, or others with whom you have regular contact. There are two sides to every story, and it's impossible for anyone to see an interpersonal relationship objectively. The therapist you go to will help you write the script for your hypnosis after evaluating the situation from your viewpoint and from the probable viewpoint of the other person.

#### Emotional Illness

If you are in a fragile condition, mentally, you'll require the expertise of a mental health professional to work with you during hypnosis. The choice of words is very important and your script should be written with the input of a trained person. Also, you want to reinforce your grip on reality and emphasize the here and now. Don't do self-hypnosis until your psychologist or psychiatrist thinks you're ready.

## Practice Makes Perfect

Self-hypnosis is a skill just like hitting a ball with a bat. Only a few kids are lucky enough to get up on the ball field and have the ball and bat connect at the first shot. But, everybody, with practice, sooner or later, can do it. Some people need more practice than others. The best professional ball players practice regularly. You must practice self-hypnosis daily, several times each day, in order to master the skill of self-hypnosis.

#### Hidden Memories



#### Focus On This

Some hypnotists believe that all hypnosis is self-hypnosis, because without your consent and willingness to cooperate, your hypnotist will not succeed. Your hypnotist cannot make you do anything. Instead, the hypnotist helps you reach your goal—the goal that you, not the hypnotist, decides upon. Is hetero-hypnosis? This is a controversial question among hypnotists. What do you think?

Don't go there. It's hard enough to find a hypnotist who can competently uncover memories; it's almost impossible to do it yourself. Don't look for trouble; your memories will make themselves known when they need your attention. (See Chapter 23, "You Once *Were* a Duck," for more on hidden memories.)

### Other Treatments

If you've tried to solve your problem with a variety of other treatments and they've all failed, you'll need an expert to guide you through the hypnosis process. An experienced hypnotist will evaluate the situation and determine whether or not hypnosis is the treatment of choice, and if it is, will then help you formulate the appropriate script.

# Self-Hypnosis Success

What can you best accomplish with self-hypnosis?

- "You can get rid of a habit that you're truly ready to give up.
- "You can solve a problem if you can think of a one-sentence cure for it.

Plenty of other situations are amenable to self-hypnosis, but if you first try either of these you'll experience immediate success.

## Do You Want to Stop Your Habit?


When you're ready to ditch that habit, self-hypnosis will work well. If you're attempting self-hypnosis because, for example, your spouse, parent, or child is bugging you to stop smoking, you're best off going to a hypnotist. You may require one session to explore your reluctance to give up the habit and one session to actually give it up. It's hard for hypnosis to get you to do something you don't want to do.

### Just a Few Words

The one-sentence cure is interesting because it's a challenge to reduce your suggestion down to one sentence. Elliot wanted to have more patience when he was fixing his car. Every Sunday he'd lift the hood, start tinkering, and in no time he'd be cursing, stomping around, and slamming down the hood. He wanted to hypnotize himself to work on the car and not have his wife threaten to leave him.

It's too complicated for a beginner in self-hypnosis to instruct himself, all at once, to have patience, stop cursing, be considerate of my wife, stick with a task, ask for help when needed, and be a good sport when things don't work out. When we hit upon the suggestion, I will work on my car, calmly, for 10 minutes, it was a perfect solution.

Elliot simply rehypnotized himself every 10 minutes. It took him less than one minute to go into trance and say his suggestion, so it worked just fine. The second Sunday he changed his suggestion to 20 minutes.



treatment with hypnosis. When neurological diseases are ruled out, hypnosis can step in. Dr. Karen Olness, professor of pediatrics and internationally known hypnosis researcher, taught self-hypnosis to 14 children who suffered from migraine headaches. Another group of 14 children with migraines was studied, but not taught self-hypnosis. The children who used self-hypnosis were able to reduce the number and intensity of their headaches.

## Getting Ready to Do It

Hypnosis is a skill that you can practice on your own. Like other skills, you'll learn it best when you have a teacher or a coach to guide you. I thank you for allowing me to be your coach today.

#### Homework

As your guide, teacher, and coach, I'll be giving you a lesson and then some homework. It's the homework that determines whether or not you'll succeed at learning this skill. Self-hypnosis homework is called practice. The more you practice, the more you develop your skill.

Before we begin, please know that you must practice every day. Some hypnosis scholars insist that their students practice going in and out of trance at least 10 times a day. They suggest doing it for one or two minutes every hour during the day. Others, recommend that you practice two or three times a day, for 10 minutes each. I'm not concerned with which practice model you follow, as long as you do practice at least twice every day.

< previous page

page\_333

You'll be taught how to induce hypnosis (the induction) and then you'll practice going into that state of trance. Please use the following chart to help you maintain regular practice habits. Starting today, please enter in the appropriate column the time that you practice your self-hypnosis each day. Do this for the entire week, and then again next week, too.

**Self-Hypnosis Inductions** 

Day of the Week	Times of Day First Week	Times of Day Second Week
Sunday		
Monday		
Tuesday		
Wednesday	<del></del>	<del></del>
Thursday	<del></del>	<del></del>
Friday	<del></del>	<del></del>
Saturday	<del></del>	<del></del> <del></del>
~ www.	<del></del>	<del></del>



#### Focus On This

You can practice self-hypnosis almost any time and anywhere, except while driving a car, of course. Some folks do it during TV commercials; others practice at the kitchen table.

Some people practice first thing in the morning before they get out of bed. Others practice when they get home from work. Once you become proficient, probably within one week, you'll go into trance in less than one minute. In Chapter 25, "Do-It-Yourself Scripts," you'll learn how to give yourself suggestions and, eventually, the suggestions will take less than one minute, too.

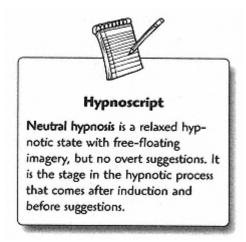
Soon, when you want to accomplish something with hypnosis, you'll be able to do so in just a couple of minutes. You'll then be able to practice self-hypnosis anywhere. You can do a two-minute procedure on a bus or train and no one will ever know. You can even do it at your desk. As soon as you know the drill perfectly, it'll be easy for you to practice many times a day; you won't need to set aside chunks of time, and you won't need to be in a special place. For now, though, please keep a written account of your practice schedule.

Setting Up

To get the most out of your practice, it's important to make the right preparations:

1. You'll need to find some privacy. Please try to be undisturbed for a while. Turn off your beeper, your cell phone, your other phones, buzzers, and alarms.

- 2. I'd like you to have a timer, but I don't recommend the ones that scare you half to death. A gentle chirp, chime, or tone is preferable to those loud, startling kitchen timers.
- 3. Now choose a restful place. You can be on a bed, a chair, a reclining chair, a couch, or the floor. Set yourself up with pillows or cushions and be as comfortable as possible.
- 4. If anything you're wearing is tight, please take it off or loosen it: shoes, belt, tie, earrings, and so on. Are you wearing contact lenses? If it's possible to remove your contacts, please do so. It'll be easier for you to roll your eyes upward; you won't worry about the contacts getting lost.



Congratulations! You're about to empower yourself to make changes in your life and lifestyle. You'll be using your mind to control your body.

As you know, the hypnotic session consists of an induction and a suggestion. We'll write suggestions in Chapter 25; for now we'll practice going into hypnosis using an induction. Then we'll use a deepening exercise to help you achieve a greater benefit from hypnosis. In this practice session there will be no formal hypnotic suggestions. You'll simply have the experience of feeling lightly hypnotized, and then you'll come out of hypnosis. Hypnosis with no suggestions does not solve a problem or eliminate a habit, it simply gives you the experience of being in a suggestible state. An induction, with no suggestions following, is called *neutral hypnosis*.

## Beginning the Induction

Please turn to the front of this book and punch out your personal hypnotic circle from the tear card inside the front cover. Place it in a spot where, if you look slightly upwards, you can easily see it from your position.

Now, please set your timer for 10 minutes. You will begin your induction into the hypnotic state now:

- "Lean back and make yourself comfortable.
- "Stare at your hypnotic circle.
- "Take several good, deep breaths.
- " Tell yourself that your body is feeling warmer and warmer.
- " Tell yourself that your body is getting heavier and heavier.
- "Allow yourself to slowly drift off into a state of deep relaxation.

- "Feel how warm, how comfortable, how heavy your body is becoming.
- "You are at peace; you are at rest.
- "From now until the timer gently awakens you, you will concentrate on feeling rested and relaxed, calm and comfortable.
- " Keep staring at your hypnotic circle, stare and stare and stare.
- " Your body is quiet.
- "Your hands and feet are particularly warm and heavy. They may feel a bit tingly.
- " Give yourself permission to feel the relaxation spread throughout your body.
- "You'll soon close your eyes. You may concentrate on whatever pleasant image pops into your mind, or you may prefer to keep your mind a blank.
- "Gently close your eyes, and keep them closed until the timer rings.

When the timer rings please open your eyes and sit up. Slowly and gradually you can return your regular feelings to your body and to your mind. Take your time. When you are thoroughly back to regular please continue reading.

Were You Hypnotized?



#### Focus On This

Coming out of hypnosis is referred to as realerting, reawakening, coming back to regular, waking up, and various other terms, none of which is precise. How can you wake up if you've never been asleep? How can you become realerted when hypnosis is actually an alert state? What term would you use for the process of coming out of hypnosis and returning to your pre-induction state?

You just experienced a brief, light, relaxation exercise. If you are very hypnotizable you felt the heaviness and warmth, and your hands or feet got tingly. If you are average in your hypnosis ability you closed your eyes and were very relaxed. If you have low hypnotic talent you could not keep your eyes closed and felt nothing happening to your body.

### **Awakening**

Don't worry. Even if your timer malfunctioned you would awaken. You can't get stuck in hypnosis. Many, many, people do the exercise you just did without a timer and they all get up. In the very worst case you might drift off to sleep for a few minutes and then awaken. Don't worry; you'll always come back. Focus your energy on getting into the hypnotic state, not getting out of it. That happens automatically.

#### **Variations**

The next time you do this you may wish to have a specific image to focus on. Something to focus on when

you're in relaxation mode. You can create a picture in your mind and then concentrate on that picture.

< previous page

page\_336

#### A Staircase



### Focus On This

Are you good at imagery? Can you easily visualize a scene in your mind? Do you close your eyes when you concentrate or when you want to figure out something? Scientists say that people born with an above-average ability to visualize have an above-average ability to solve anagram puzzles! It seems that these folks can easily visualize letters rearranging themselves, and can swiftly create new words.

See yourself on the bottom step of a staircase. It can be an old, plain staircase or a glamorous Las Vegas hotel staircase. It may be indoors or outside. It may be a staircase you use regularly or one from your imagination. See yourself slowly walking to the top. Tell yourself that when you reach the top you'll be deeply hypnotized. Tell yourself that you'll count as you walk up. Begin with number one when you're at the bottom step and continue to count until number five, when you'll be at the top step. Remain on top, feeling relaxed and content.

When the timer rings begin to walk down. With each step you take begin to return your regular feelings to your mind and your body. When you reach the bottom stair you'll be back to regular.

### A Scene of Nature

Visualize a restful, calming, outdoor scene. It may be a place that's familiar to you, or it may be one you've dreamt about. In your mind's eye, when you're deeply relaxed and feeling warm and heavy, allow yourself to see this scene clearly. Count to yourself from one to five. With each number, let yourself see an additional detail. When you reach the number five you'll be deeply engrossed and absorbed in the scene. When the timer rings you'll slowly emerge and come back to regular.

Favorite outdoor scenes of some of my clients are:

- "Floating on beautiful, clear, blue water.
- "Watching a sailboat drift by.
- "Sitting in a backyard listening to birds.
- "Skiing and seeing the slopes and the sky.
- "Looking at majestic mountains.

## Eye Movements

Some people go into an immediate trance when they give themselves these suggestions:

- 1. Close my eyes.
- 2. With my eyelids shut, roll up my eyes.

- 3. Keeping my eyelids shut, roll down my eyes.
- 4. Feel relaxation as it spreads throughout my body.
- 5. Concentrate on an image in my mind's eye.

Don't worry if you feel your eyelids fluttering. That's actually a good sign: It's a sign of being hypnotized.

## Deepening

Deepening builds on your original experience and adds to it so that you feel more and more relaxed, rested, and hypnotized. When you are in a deepened state, and you add suggestions to the process you have a richer hypnotic experience.

To deepen your experience while visualizing the staircase image, tell yourself that with each number you say while walking up the stairs you'll go deeper and deeper into the hypnotic state. When you reach number five, at the top of the staircase, you'll be deeply hypnotized. If you use the scene of nature image, engage all your senses to deepen your experience. Tell yourself that in addition to seeing five new details of the scene you also will hear some sounds, smell some aromas, and feel the weather. You will become deeply absorbed in this special scene.

Or simply use the sounds in your own environment to deepen your experience. Listen. What do you hear? Do you hear an air conditioner? A refrigerator? The occasional sound of an ice maker? A car honking? A dog barking? Is there music in the background? Use all the sounds in your environment to deepen your trance. Dr. Milton Erickson advocated the idea of incorporating whatever is around you into your induction. Tell yourself that each time you hear a particular noise or sound it will be a signal to go deeper and deeper into the hypnotic state.

## Need More Proof?

Are you the type who can't believe you're in an altered state of consciousness? Do you want to feel that hypnosis transports you to another world? When you do either of the following two exercises you'll have proof that you truly can use your mind to control your body.

## Glued Fingers

When you're lying back, drifting into hypnosis, tell yourself:

- " I'll clasp my hands together, fingers intertwined.
- " With each breath I take, my fingers will feel more and more connected to each other.

< previous page

page\_338

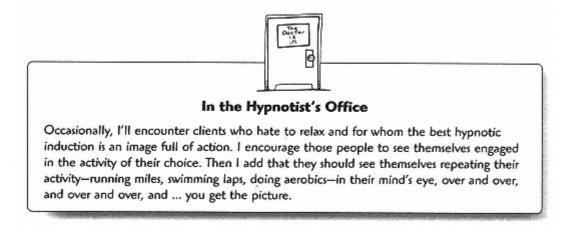
- " It's as if there's glue on all my fingers.
- "My fingers will remain entwined until the timer rings.
- " It is impossible for my hands to separate now.

And they will remain entwined. And when the timer rings you'll easily separate your hands.

### Heavy Arm

When you're lying back, drifting into hypnosis, tell yourself:

- " One arm will begin to feel heavy. I don't yet know which arm it will be.
- "That one arm will become so heavy, it will feel as if it is weighted down.
- "I'll actually make that arm feel even more heavy by imagining a heavy textbook being placed right on it.
- "Now, in my mind, I'll place a second book on top of the first.
- " My arm is so, so heavy. I cannot lift it, I cannot move it.
- "My arm will remain heavy until the timer rings. At that time it will be back to regular and I'll easily lift it.



## **Progressive Relaxation**

Some people enjoy a progressive relaxation exercise as a prelude to their induction; others use it as an induction by itself. There are many progressive relaxation audiotapes on the market that you can try, too.

The idea of progressive relaxation is that each part of your body is invited to relax. In order to ensure a deep relaxation of all muscle groups, the muscles are first tensed and then relaxed.

In a typical progressive relaxation you begin either at your head or your toes, mention each body part, and suggest a relaxation of each body part. For large muscle groups, tense your thighs, feel the tension, contract those muscles, and then say: *Relax my thighs, feel the relaxation, release those muscles*. *Feel the relaxation as it makes my body heavy and limp*.

Next, tense other muscles, one at a timebuttocks, stomach, arms, and so on. Now relax, one at a time, each of those muscle groups. Then proceed with the general relaxation of your entire body. Encourage yourself to feel floppy like a rag doll, heavier and heavier, more and more relaxed.

How relaxed are you? During progressive relaxation you'll feel quiet and slowed down. You'll be soothed and relaxed. While you're in this relaxed, hypnotic state, waiting for the timer to signal the end of your experience, you can assess the depth of your hypnosis. Visualize a ruler. See the numbers 1 through 12 on it. Let 1 represent your usual waking state; let 12 represent the deepest possible hypnotic state. Where are you? Which number immediately pops out at you? Each time you practice your self-hypnosis induction, gauge your depth of trance by using the ruler.

# Before the Suggestions

Before you add a script of suggestions to your hypnosis routine, enjoy the neutral hypnosis state by thinking good thoughts about yourself and about others. Visualize yourself as you'd like to be. See yourself accomplishing what you want to accomplish. As you increase your talent for trance, you'll have a lifetime benefit. Bob Reese, former head trainer for the New York Jets, says, "If you can see it, then you can be it."

### The Least You Need to Know

- You can use self-hypnosis in many situations.
- Self-hypnosis will help you accomplish your goals, by yourself, without having to pay for a hypnotist.
- Self-hypnosis consists of an induction and then a script of suggestions.
- There are a variety of inductions—you can choose the one you're most comfortable with.
- ➤ The more you practice going into hypnosis, the better your self-hypnosis results will be.

Chapter 25 Do-It-Yourself Scripts



# In This Chapter

- Writing your hypnosis sentence
- Writing your hypnosis script
- Writing a hypnotic fairy tale
- ➤ Making a hypnosis audiotape

Now that you know how to put yourself into that delightful, restful trance state, what do you do next? You reach your goal! This chapter will teach you how to give yourself a suggestion that works. You'll learn to say just the right words at just the right time. You'll have a skill that'll give you a benefit for the rest of your life.

Sentences, Scripts, and Stories

When you're hypnotized and ready to receive suggestions, your mind is eager to please. Whatever you say will be welcomed. After all, you're the one who's chosen the words. You know what you want.

You can give yourself suggestions by condensing your goal down to one, or maybe two, sentences. Or, you can create a long script that covers every aspect of what you want to achieve. You can even come up with a story that is a metaphor for your situation. I'll explain each method to you.

It would be wonderful if you could simply tell yourself that when you awaken from hypnosis you'll feel happy, all your problems or symptoms will be gone, you'll have a

perpetually sunny, healthy attitude, and you'll easily accomplish everything you ever wanted to. Sorry. Hypnosis is not magic. You have to plan your plan, and accomplish one step at a time.

#### Sentences



# Look into My Eyes

It is amazing how hypnosis can help you relax, change your habits, and solve problems. But remember that it doesn't happen overnight, and it doesn't happen without plans and practice.

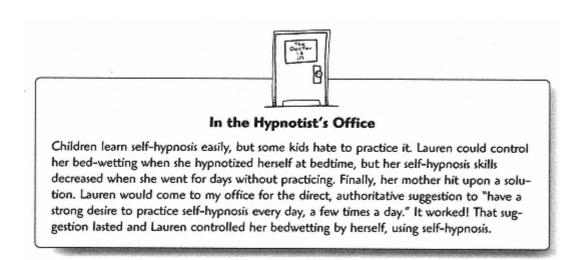
Vicki wants to look glamorous at her June wedding. She's willing to practice self-hypnosis every day if it'll get her weight down. She knows how to use an induction to get into hypnosis, but she's uncertain about what to tell herself.

Of course, she'd be wise to consult Chapter 7, "You Don't Want Dessert," and select the suggestions that most apply to her. And she should also take the advice I offer in the following section about building suggestions.

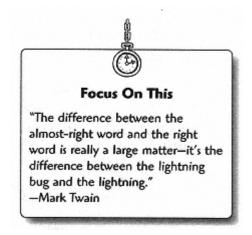
How to Build a One-Sentence Suggestion

Suggestions come in all sizes, from lengthy scripts to just one sentence. Here's how to build a one-sentence suggestion:

- 1. Decide where you want to end up. (For Vicki: 18 pounds less.)
- 2. Think of one thing you'd have to do differently anew behavior to achieve that goal. (For Vicki: *Cut out ice cream.*)
- 3. Think of two things you can do to make it easy for you to do that new behavior. (For Vicki: *Have fruit in the house*; *keep ice cream out of the house*.)
- 4. Write one sentence directing yourself to do the two things required in #3. (For Vicki: *I will buy fruit a few times a week; I will not buy ice cream.*)
- 5. Add the goal in instruction #1 to your sentence in #4. (For Vicki: *I'll lose 18 pounds when I regularly buy fruit and do not buy ice cream.*)
- 6. Add a specific command to your sentence in #5. (For Vicki: I'll lose 18 pounds when I regularly buy fruit and do not buy ice cream. Therefore I will buy fruit every Monday, Wednesday, and Friday, and I will not even pass the frozen-food section at the market.)
- 7. After saying the sentence, while still hypnotized, visualize what you just said to yourself.
- 8. Add an awakening suggestion. For example, you might say,"And now that I have absorbed the suggestions, I will return my mind and my body to regular. I will be back to regular by the time I reach the letter H, as I begin to recite the alphabet. A B C D E F G H. And now I can open my eyes and resume my ordinary life."



Let's try this system again. Lucy is at the beginning of a pregnancy. She has what's unrealistically called morning sickness; she feels sick all day long. Lucy would benefit from reading Chapter 18, "Pregnancy and Childbirth," and she should also try this as well:



- 1. Decide where you want to end up. (For Lucy: I want to end up feeling good, no nausea.)
- 2. Pick one new behavior to achieve that goal. (For Lucy: *I have to keep my stomach full; hunger makes me much worse.*)
- 3. Decide on two things to make it easy. (For Lucy: Keep crackers in the car and next to the bed; make sure there's always something ready to eat in the house.)
- 4. Direct yourself to do what's required. (For Lucy: When I leave the house in the morning I'll take crackers into the car with me; every evening I'll prepare food for the next day; and when I go to bed, I'll take crackers with me.)
- 5. Add your goal. (For Lucy: *I won't be nauseous when I take crackers out to the car with me in the morning, when I take them to bed with me at night, and when I have food prepared and available in the refrigerator.*)
- 6. Add a specific command. (For Lucy: I will feel better when I have Saltines in my briefcase in the morning, and keep a box next to my bed, too, and as soon as I finish dinner I'll cut up vegetables and dried fruit for tomorrow.)
- 7. Visualize #6.
- 8. Of course, you will always add your reawakening suggestion to the end of all sentences.

Your Turn	
Please try this for yourself now.	
1. I want to end up (your goal):	_
2. Here's what I'll have to do differently to end up there (your new	behavior):
, <del></del>	
3. It'll be easier for me to do that if I (two things to make it easy):	
4. I must do these two things: (direct yourself to do what's required	l in #3):
, <del></del>	
5. I will (add your goal in #1 to your sentence in #4):	
6. I will (add a specific command):	

- 7. After saying the sentence to yourself, visualize #6.
- 8. Add your reawakening suggestion to the end of your sentence.

Tell yourself that you are ready to return to your regular state and leave hypnosis for today. Allow it to be a gradual return.

Experiment and decide if saying the sentence once is sufficient. Some people say that repeating it two or three times makes a big difference for them.



#### Focus On This

During self-hypnosis you are your own guide, directing yourself to the place you want to get to. You're actually establishing a way for one part of yourself to communicate with another part of yourself. Some call it the conscious mind talking to the unconscious mind; others call it a left brain/right brain connection.

You did it! You created a one- or two-sentence suggestion for yourself. Now, how do you give yourself this suggestion when you're hypnotized? You can:

- "Put it on an audiotape (more about tapes later in this chapter).
- "Memorize it and tell it to yourself at the appropriate time. (This will work only if the sentence is short.)
- " Put it on a piece of paper and read it.

You may wonder how you can read it if you're on your bed with your eyes closed in a deep hypnotic trance. Well, it can be done and I'll tell you how.

### Eyes Open

After an interesting experience many years ago, I realized it was possible for a person to open his or her eyes during trance, read the sentence, and then go right back into trance. I was the guest hypnotist at a three-day conference for lawyers who wanted to experience hypnosis because some of their clients had been hypnotized by the police. It was my job to put the lawyers into trance and then give them a suggestion. Easy, right? Not when I was dealing with 65 people who pride themselves on being adversarial. I couldn't get the group to agree on a suggestion. There was always an objection.

When many in the group agreed to, *I'll easily fall asleep tonight*, one member was outraged. She said, "I have work with me; I need to work until well after midnight. I don't want to hear anything that will make me drowsy." When others wanted me to suggest, *I'll eagerly look forward to tomorrow's meetings*, a few thought that would prejudice them to favor tomorrow's topics over another day's topics. Most of the group enjoyed the process of debating and were prepared to discuss the options for hours. Some wanted to use arbitration techniquesall this, just to come up with a sentence for a hypnotic suggestion!

Eventually I figured out what to do. I taught them steps one through six (as I showed you earlier), and they each created a personalized suggestion. Then I asked them to write their suggestions on a piece of paper. (I told them to keep their glasses on, during the process.) Then I hypnotized them, and when they were deep in trance I said:

- " You will open your eyes.
- "You will see nothing but that piece of paper in your lap.
- "You will read that sentence to yourself.
- " You will read it again.
- "You will close your eyes and think about that sentence.
- "You will visualize yourself doing what that sentence tells you to do.



## Look into My Eyes

Write your own sentences. Don't be influenced by someone else; you know the words that are meaningful to you. Don't worry if your sentences seem awkward; it's necessary for you alone to understand them, and you'll know exactly what they mean. Use your own words and your own expressions.

Finally, they all agreed on somethingthis was a success!

So, you, too, can open your eyes while hypnotized, read your sentence, and then go right back to your trance state, absorbing the instructions in your sentence. All you need to do is plan ahead of time to do this during your self-hypnosis. You'll be pleased with the results. It's easy and it's fun.

#### Scripts

When you write a good narrative, it's full of detail and explains exactly what's going on. That's how a hypnosis script should be written, too. I'll help you write one, but you should also know that there are a number of books that you can pick up at bookstores that have hypnosis scripts. Most of them are good quality and cover many possible topics.

Your hypnosis script, which you use after your hypnotic induction, consists of:

- 1. Stating the problem.
- 2. Stating the solution.
- 3. Seeing the solution as a series of steps.
- 4. Visualizing the series of steps, one at a time.
- 5. Describing details of the scene of success.
- 6. Reawakening.

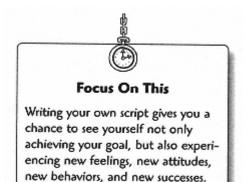
This takes longer than simply giving yourself a one- or two-sentence suggestion. This gives you a chance to enjoy a full scene. Let's begin script writing by meeting Jay, who's a Web-site designer about to lose his job.

He called last week to say he wants hypnosis to help him maintain his composure as his company gets bought

< previous page

page\_346

of effort into his job. But the buying company wants only the two key people to remain, and he's number four in the hierarchy. Also, he never imagined anyone would ever buy them out, so he did not make an investment in the company. Those who did will make money, even as they lose their jobs.



Jay is in another city, so I discourage him from flying in to see me and encourage him to use self-hypnosis. He does well with self-hypnosis once I give him some insight into what his problem really is.

### What's Your Problem?

Jay states his problem: "I put so much into this company and I'm gonna end up in the street. How could they do this to me?" It seems that Jay's problem is his anger at the situation, not the fact that he'll be unemployed. He feels unappreciated and that seems to be most disturbing to him. So, the first part of Jay's script will be about feeling unappreciated. He writes: "I need to be appreciated; I deserve to be appreciated, but no one at this place is acknowledging all my years of effort."

## Steps to the Solution

Jay needs to find a way for his superiors to acknowledge his hard work. He writes: "My two bosses should say something to me that will make me feel better." These are the steps that Jay believes he should take:

- 1. I'll write a memo to each boss telling him about my major contributions to the company during all the years I've worked there.
- 2. I'll ask each of them to write me a letter of reference for future employers.
- 3. I'll ask them if they have any contacts for me.

# Visualizing

Jay uses visualization to get from the idea of writing the memo to the reality of actually doing it. This is what he tells himself:

- "I can see myself writing that memo. I'll have to look through my old files and get records from the other office to get all my accomplishments.
- "I can see myself walking into Walt's office and talking to him about a reference letter to my future new boss.



Clients who respond very well to hypnosis in my office may have limited success when they try to replicate everything we did. Self-hypnosis is not geared toward age regression or hallucinations. In trance, Jessica could smell every smell of her college dorm while she was in my office; but when practicing at home, she could see her dorm room but could not create any of the smells. She accomplished what she wanted at home, anyway, which was to see herself studying for a lab test and reproduce that depth of concentration. Don't be disappointed if you're not able to engage all your senses during self-hypnosis. You can have successful self-hypnosis without necessarily hallucinating smells and sounds.

- "I see myself stopping by Mac's desk, asking him for a reference letter, too.
- "Now I'm asking Walt if he has any leads for me. I am speaking clearly and looking him right in the eye.
- "I'm asking Mac to pass my phone number to some of his contacts.

## Details, Details

Your success is in the details. As you see the images and engage all your senses, you enhance your hypnosis experience. Jay's details are as follows:

- "I'm looking through all the files. What a pain. But, I'm finding what I needdates of my projects, revenue I generated, names of key clients.
- "In Walt's office I see myself and I see the entire room. There's all that stuff on the walls. I hear the music his secretary always listens to and I hear the phone ringing.
- " Mac's desk is a mess. I feel how warm it is, and I see the other desks from here. I hear the fax machine and all the people walking down the corridor outside.
- "Boy, do I feel good. Just reading these two letters lets me know my work was not in vain. They really do know all that I've done for them. Look at these letters. I see myself reading them and feeling proud and happy. I'm not upset anymore.

Reawakening



### Look into My Eyes

When you do self-hypnosis, remember that you must never take away any symptoms of pain, unless a physician has agreed that you should. You need your pain to diagnose what is wrong with you. If you take away the pain in your ankle, you'll never have a need to get an x-ray, and if your ankle is broken, you'll do permanent damage by walking on it.

The reawakening script has to do with the induction. Wherever you put yourself during the induction is where you begin your reawakening. For example, if you're on the top of a staircase, you say:

And now that my hypnosis is coming to an end, it's time for me to see myself at the top of the stairs. I'll count from five to one and with every number I say, I'll begin walking down. When I reach the number one, and when I reach the bottom step, I'll be ready to come back to regular.

Five four feeling less and less hypnotized three beginning to restore my ordinary feelings to my body two beginning to restore my ordinary feelings to my mind one.

And now that I've reached the bottom step, I can slowly begin to stretch out and open my eyes. At my own pace whenever I feel ready I will open my eyes and come back to my ordinary state. Hypnosis is over for today, but everything I've learned will stay with me. The benefit will last.

Self-hypnosis has the advantage of encouraging you to create rich imagery. You can expand your visualizations to embrace everything you want.

Your Turn

Please use the Script-Writing Worksheet that follows to begin writing your own script. You can use this format over and over, each time you wish to accomplish something under hypnosis. Begin with the brief, one- or two-sentence format, and have a good time. Remember, you're doing something wonderful for yourself.

	Script-Writing Worksheet		
1.	Identify your problem.		
2.	Think of a solution.		
	What are the steps to take to get to your solution?		
_			
c			
	Visualize yourself taking those steps.		
5.	Describe the scene of your success		
6.	Write your reawakening script.		
_			

Stories



#### Focus On This

Metaphoric stories are the ultimate in indirect suggestions. Milton Erickson was the master of the metaphor and could quickly come up with just the right story for each client.

Your unconscious mind is really good at figuring out things. It can figure out things on a symbolic level because it's not as analytical as your conscious mind. When you're hypnotized and communicating with your unconscious mind you can tell yourself a story. The story can have meanings on several levels. For example, literally, your story may be a story about building a house for yourself. But, metaphorically, your mind will understand that you're talking about building your life.

An easy way to begin creating your metaphoric story is by using transportation as the symbol. Planes soar and then land; cars speed or can run out of gas; if you're on a bike, you can whiz down the street or you can tumble off. A sled gives you a smooth ride, a boat can be smooth or choppy. You can get sick on a boat or you can enjoy the ride. When you end your trip you can be at a new place, or you can return to the beginning. You can be met at your destination by anyone you'd like. And since this is a story, the person who meets you can be

- "Someone you know.
- "Someone deceased.
- " A figure representing a feeling.
- "A person representing your future.



## In the Hypnotist's Office

Good storytellers are geniuses of their craft. Herman Melville, author of Moby Dick, was such a vivid teller of tales that he once visited Mr. and Mrs. Nathaniel Hawthorne and told them a story about a fight he witnessed on a South Sea island. One of the warriors wreaked havoc using a heavy club. Striding about the room, Melville demonstrated the desperate drama of the battle. When Melville left, Hawthorne realized he'd left empty-handed and so they searched their home to find the club that he left behind. The next day he told them there was no club. His story was so vivid that they each imagined they saw it!

Another way to begin creating your personal metaphor is to use an existing fairy tale. Read some fairy tales and see which are particularly pertinent to your situation. What about some of the Disney stories? Which characters have personal meaning to you?

# A Metaphoric Story

When Ginny, a high school girl, came to my office, she complained that she didn't fit in anyplace. Her parents, older brother, and younger sister were athletic, outdoorsy, and always on the go. She preferred to stay indoors and read. In school she was not interested in the social scene but very interested in tutoring the students at the elementary school. Ginny's parents were on her case to join them in activities, her teachers wanted her to socialize more, and she was rightshe didn't fit in.

I interviewed Ginny for a while and determined that she was in excellent mental health. She had no problems, other than the fact that others had a problem with her. Her self-esteem was good and she was generally happy when left alone. Here's the story I told Ginny:

There's a beautiful tree outside my window. It has a sturdy trunk and plentiful branches and limbs. And those leaves, oh, those leaves. Each one is delicate, and green, and smooth, and shiny. Some are more delicate than others. They're all of varying shades of green. Some have more of a yellow tinge to them. Others are a pretty dark green. A few are very smooth, others have patchy spots. Most of them are shiny, but a few of the leaves have dull spots.

It's a beautiful tree. Every leaf is important and different from all the other leaves. Some show their differences up front others have to be turned over to see how they are less shiny or more smooth.

One-of-a-kind leaves are particularly valued when trees get older it's nice to see variations on older trees. Every leaf is exactly how it's supposed to be. Each leaf is just the size and shape it's supposed to be Some leaves are clumped together and then they all look alike. Some leaves are by themselves and have distinct features.

When the leaves fall off for winter and I look out my window I miss them. I look forward to their return in the spring.

When Ginny reawakened, we didn't talk about her session. I wanted the story to sink in without any interpretations. But, before leaving the office Ginny said, "It's true that I don't fit in, you know. But, it's not so bad. I can take it."

Have fun writing your story.

< previous page

page\_352

What About Tapes?



### Look into My Eyes

The only problem with audiotapes is the temptation to listen to them while driving. Never, never dare to use one in your car. Don't even listen in the car when you're a passenger, because the driver will hear and may respond accordingly.

Hypnosis audiotapes are as good as the person who created them. Some are quite wonderful and others leave a lot to be desired. Buy several, ask friends for recommendations, and you'll soon hit upon the right one for you. (For a list of my tapes, please see my Web site: <a href="www.drroberta.com">www.drroberta.com</a>.)

Tapes are good if they have a relaxing induction, then give you the specific suggestions you want, and then guide you back to regular. When you evaluate tapes pay attention to the voice, tempo, words, and style.

The voice that you consider soothing, someone else may consider boring. Do you want a voice to seem warm and intimate? Or far away and formal? Some people like a tempo with many pauses, others prefer to move along at a faster pace.

Words, of course, are most important. The right choice of words will feel comfortable to you. If you have to strain to figure out the meaning of something, or if a word is unfamiliar to you, the tape is for someone else, not you.

Style is important, too, because some hypnotists make tapes with direct suggestions and others with an indirect, permissive style. You'll respond best to the style that is consistent with your personality. Remember direct and indirect suggestions from Chapter 3, "Look into My Eyes"?



# In the Hypnotist's Office

Here's an Ericksonian indirect suggestion: It might be interesting to see if, when you close your eyes, you may be able to visualize a beach scene. I don't know exactly what your mind will see—maybe a bright sunny day, maybe a few clouds in the sky. Maybe you'll hear people laughing and playing, maybe you'll see people swimming. I wonder if you'll see yourself on the beach or in the water. The direct suggestion equivalent is: Close your eyes and visualize a beach scene. Some people respond best to direct, authoritative statements, and others respond best to indirect, permissive statements. The best hypnotist knows how to offer both types of suggestions and spends enough time with you to determine which you are more likely to benefit from.

Here are some examples of direct and indirect suggestions. Figure out which style is most appealing to you and form your statements in that manner.

Direct Suggestions Indirect Suggestions

Close your eyes now You may decidd to close your eyes now or in a few moments

You can easily do well on the Many students find it easy to do well on the SATs

SATs

Lean back in the chair and make Many of my clients find it comforting to lean back in that

yourself comfortable chair

Pay attention to my words You don't have to think about listening to my words, your

unconscious mind can do that all by itself

The more you play your hypnosis tape, the more proficient you become at hypnosis. Your ability improves with practice.

Making Your Own Tape



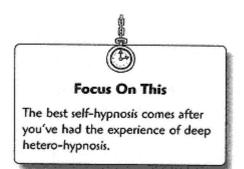
#### Focus On This

Voices are important for hypnosis tapes and for the hypnotist in the office. When I lecture at universities and medical schools I must remind myself to use a different voice and tone than when I am doing a hypnotic session. How did I figure out that a change in tone was necessary? I looked at the students in the lecture hall and many of them had their eyes closed and were nodding off.

Trial and error will help you choose the right hypnosis tape. But, how about creating your own tape? You can do that by:

- "Scheduling a visit to a hypnotist and bringing your own tape and tape recorder.
- "Writing your own induction, suggestions, and reawakening, and then recording them.

When you do your own recording, you do it as follows: First, please record the induction that you've selected. Then add your script. It may be a few sentences, a script, or a story. Then, please give yourself instructions to visualize yourself attaining your goal. Next, please record the reawakening. For the reawakening, please remember to change your tone of voice and the pace of your speech. Start to get yourself ready to come back to regular.



If you want to use your tape at bedtime, then instead of reawakening, tell yourself: Now it's time to sleep. This tape player shuts off automatically so I can drift off into a comfortable, good night's sleep. All the words I heard during hypnosis will help me tomorrow and every day. For now, I'll fall asleep and awaken at just the right time in the morning, feeling extremely refreshed and alert and replenished.

# The Value of Self-Hypnosis

Self-hypnosis allows you the opportunity to act in your own best interest, to become your own best friend. This is the ultimate in self-cooperation and self-respect.

When you know self-hypnosis, you know how to help yourself:

- " Never let a habit get out of hand.
- " Always know how to relax.
- "Be oriented toward solutions, not problems.
- "Become accustomed to seeing yourself succeed."

I think self-hypnosis is most useful when you want to control your anxiety. Now that you're attuned to hypnosis, you'll observe what I sometimes observe: People at airports putting themselves into trance!

As much as I advocate self-hypnosis, I suggest you go to a hypnotist to know the feeling of a deep hypnotic state. Then, when you do it on your own you'll know if you've achieved the best possible depth. Please read the next chapter to know how to find a good hypnotist.

# The Least You Need to Know

- You can write suggestions for your own good.
- Self-hypnosis suggestions can be brief and one sentence, or they can be long and involved.
- ➤ Audiotapes work. You can buy a ready-made tape or make your own.

< previous page

page\_356

Chapter 26 Locating a Trustworthy Hypnotist



# In This Chapter

- Psycho who? Which mental health profession should you go to for hypnosis?
- Turf wars. Who gets your business?
- The alphabet jumble after a hypnotist's name
- Making a good choice when selecting a hypnotist

Hypnosis is a tool that's only as good as the professional who is using it. How do you know who to go to? Pick up any newspaper or magazine and you'll find reviews of movies and restaurants. So where do you go for a review of a hypnotist?

Read this chapter to learn about the different medical professionals and nonprofessionals who practice hypnosis. Use the guidelines here to determine if the hypnotist you've chosen is good enough for you.

Psychologists, Psychiatrists, Psychotherapists

Some hypnotists are trained in a mental health profession first and then go on to take hypnosis training. Psychiatrists, psychologists, social workers, nurses, and marriage and family therapists are the mental health professionals most likely to become hypnotists. However, here's the important fact to remember: A person can become a doctor, psychologist, or other mental health professional and never take a class in hypnosis. And, most states have no laws regulating hypnotists. So, anybody, even those with no hypnosis training, can call themselves a hypnotist or a hypnotherapist!

## **Psychiatrists**



### Look into My Eyes

If you choose a doctor whose only membership organization is the AMA (American Medical Association), don't be impressed. It doesn't take any special skill or education beyond medical school to become an AMA member.

Psychiatrists are medical doctors. They went to medical school and have a medical degree. Then they went on to do a residency in psychiatry. Your psychiatrist should be board-certified in your state, which means that he or she passed a rigorous test. Also, your psychiatrist should be a member of the American Psychiatric Association, and should have some post-graduate training in psychotherapy and, of course, in hypnosis.

## **Psychologists**

Psychologists are not medical doctors. If your psychologist has a Ph.D. degree, then he or she is called "doctor," but cannot write a prescription for medication. The "doctor" is an academic, not medical, doctorate that means the doctor went to school for four years after college to study behavior, personality, learning, and more. Then, after the Ph.D. degree was awarded, the psychologist probably went on to do an internship.

Some psychologists also called "doctor" have a Psy.D. degree which means that they learned more about people and personality than they did about rats going through mazescertainly a plus for you. These psychologists concentrated more on the problems of people than on the laboratory research which is more commonly pursued by Ph.D.s.

Some states permit graduates of a Master's degree program to call themselves psychologists. They have one or two years of training beyond college, and may not call themselves doctor, but usually have received training in human behavior and counseling techniques.

Your concern is whether or not any of these professionals have had good training in hypnosis and are good at hypnosis, not what their degree is.

#### Social Workers

Social workers go to social work school for two years after college. They may have a Master's degree in social work (M.S.W.), or in some states they can become licensed (Lic.S.W.). You want your social worker to be a member of the National Association of Social Workers (NASW) and/or have evidence of a background in psychotherapy and, of course, in hypnosis.


## Psychotherapists and Other Hypnosis Professionals

Most states have no licensing requirements for psychotherapists, so you need to ask the person about his or her training. Nurses (R.N.s) and marriage and family therapists also may have training in hypnosis. Nurses should be state licensed, and the best-trained marriage and family therapists are usually members of the American Association for Marriage and Family Therapy.

The advantages of going to a licensed professional are

- "They have learned an established body of knowledge.
- "They have agreed to abide by a code of ethics.
- "They have a lot to lose if they behave in an unprofessional manner.

But, don't be fooled by a license. It's possible to have a license, call yourself a hypnotist in most states, and have no training or poor training in hypnosis.



I'm often amazed at the stories I hear from clients about previous hypnotists they've been to. The range of skill goes from extraordinary and excellent, to terrible and incompetent. Interestingly, I find that professional credentials don't necessarily predict ability. Some of the finest work is done by people who don't have good educational qualifications but were probably born with a gift and have good hypnosis training. And, I've encountered poor work done by some highly educated professionals. Fortunately, the knowledge in this book will empower you to be a good consumer of hypnosis.

#### What Kind of Treatment Do You Need?

Like most everything else in life, when you search for a hypnotist, you pick where you'll land. You know what I meanif you want to buy a house and you go to a real estate agent who sells only mansions, that's all you'll be shown. If you go to a real estate agent who specializes in brownstones, then that's what you'll see.

This holds true in medicine, too. Remember Judy from Chapter 3, "Look into My Eyes"? She told me that when she consulted an orthopedist he said, "surgery"; when she consulted a rheumatologist she said, "medication"; and when she consulted a physical therapist he said, "exercise." All the professionals saw the same knee, but their answers were based upon their training.

Your hypnotist will have a bias toward a particular type of treatment. It's your right to ask questions, because it's important for you to determine whether you'll be offered hypnosis or hypnotherapy.



#### Focus On This

A hypnotist should interview you before the hypnosis. You should be asked about your present lifestyle and about your past, about your medical history and medications you are taking, and about your ideas of hypnosis. A careful interview is one indication of good training.

# Hypnosis or Hypnotherapy?

If you go to a hypnotist who is also a clinical social worker, your family dynamics may come into play. If you go to a hypnotist who is also a psychiatrist, you might be questioned about your mood. If you go to a therapist trained in the 1950s, you might be asked to search for memories about your toilet training. If you go to a therapist trained in the 1980s, you might be asked to search for memories about sexual abuse.



## Look into My Eyes

"Hypnosis is not dangerous, but a lousy hypnotist is," says psychologist/hypnotist Michael D. Yapko. Psychiatrist and eminent hypnosis researcher David Spiegel says, "Physicians often worry that hypnosis involves significant risks to patients. Actually, the phenomenon is not dangerous and has fewer side effects than even the most benign medications."

What if you want just plain hypnosis with no investigation? That's when you request hypnosis, not hypnotherapy. A hypnotherapist is supposed to have training in both hypnosis and psychotherapy. But that doesn't mean you need psychotherapy. Your issue may be solved with one quick hypnosis session. When you interview your hypnotist, please ask: How many sessions will this take? If it's more than one or two, then you're getting psychotherapy as well as hypnosis. If that's the case, you must check out the credentials of the person. Has he or she had legitimate training in psychotherapy?

Hypnosis is a procedure that can effect change without psychotherapy; the hypnotic session itself is the therapy. I prefer to use hypnosis by itself without delving into other issues, because symptom relief and habit control can usually be attained without examining a person's past or unconscious motivation. Sometimes a bad habit is just a bad habit, and it can be eradicated without gaining insight into why it's there.

But, that said, it's a good idea for your hypnotist to have credentials in a mental health field. Your hypnotist should be able to competently evaluate your situation and know if there is a need for treatment beyond the hypnosis.

< previous page

page\_360

#### Case Studies

Yesterday in my office I saw the following clients. Note how my training in psychotherapy helped them get the proper treatment.

- "Donald. A 36-year-old smoker, Donald wanted help in quitting. I didn't hypnotize him because during the interview he revealed that he had several close relatives who've suffered from major clinical depression. Remember in Chapter 8, "A Trance a Day Keeps Cigarettes Away," I said that some people use nicotine as an antidepressant? I sent Donald to a psychiatrist for an evaluation and presumably a prescription for an antidepressant. After he's on the medication for a few weeks, I'll gladly hypnotize him.
- "Lionel. A 52-year-old man, newly diagnosed with diabetes, Lionel needed help complying with the food program his doctor had just prescribed. This required one session. I made him a tape of our session so that he can play it whenever he falters. There's no psychotherapy involved herejust the ability to know effective suggestions, and to know that he'll need reinforcement along the way.
- "Abigail. She's a 19-year-old student with insomnia. I rule out depression and anxiety disorders before hypnotizing her. If her sleeplessness is caused by either depression or anxiety, then taking away her insomnia would postpone her getting treatment for those disorders. Abigail told me she recently had a physical and a blood test, so I know there is no underlying disease. Your hypnotist should know what to rule out before taking away a symptom. One session and sometimes a tape to take home or a lesson in self-hypnosis are all that's necessary for treating insomnia.
- "Paula. A banking executive, Paula wanted help "with my nerves, before my company's big bash next week. There'll be so many people to make small talk with." I ruled out social phobia and anxiety disorder and went right ahead to hypnotize her. Another case of your hypnotist knowing what to rule out before eradicating your symptom.
- "Cheryl. Cheryl is a tennis player who comes in several times a year before certain matches. She needs no psychotherapyjust one hypnosis session for peak performance.

Clarify in advance the approximate length of your treatment. There are hypnotherapists who will keep you coming back, week after week. Is that good for you? Maybe. Some people, maybe you, are comfortable paying for the intimacy, need the emotional attention, and actually prosper in a hypnotherapy relationship. Others prefer to cut to the chase and be done with it. Long-term psychotherapy is fine if you are benefiting from it and if that's what you signed up for.

< previous page

page\_361



### In the Hypnotist's Office

Clients who need more than a quick fix with hypnosis and can benefit from many sessions of psychotherapy either have intense distress that they cannot manage on their own, or are in search of spiritual growth, which in earlier times would have been accomplished by religion. Psychotherapy with the right therapist can give you beneficial tools for the rest of your life. In some cities "going to therapy" is considered a necessary rite of passage, and there are therapists' offices all around town. In other cities, psychotherapy is reserved for the emotionally ill, and not for those who simply wish to expand their knowledge of themselves and explore their life's options.

### The Politics of Hypnosis



#### Focus On This

Among the theories of hypnosis that university researchers are investigating are: neo-dissociative theory, socio-cognitive theory, unambiguous state theory, altered state theory, and trait theory. It's probably not necessary for you to care about your hypnotist's theoretical orientation. The bottom line should be: Will my life be improved after the hypnosis?

For this book I interviewed some excellent hypnotists who do world-class work. I intended to report to you about their training and their credentials so you'd know what to look for when choosing a hypnotist. But my plan backfired. I found professional jealousies, power struggles, and turf wars. And it was not limited to the academics vs. the nonacademics. Within academic circles there are rivalries and competing theories; in the nonacademic hypnosis training schools many school owners had not-so-nice reports about their competitors. Here are excerpts from two typical interviews:

At a major research university, a professor of psychology, who is a scholar in the field of hypnosis and treats patients, too, said:

"The lay hypnotist does a disservice to his clients, and all in the community should work toward shutting down his office."

An excellent practitioner and teacher of hypnosis, who founded his own training school for hypnotists, voiced this opinion:

"Hypnotherapy is not taught in college or graduate school, so why should I get a degree? As long as I have training in hypnosis, I'll do as good a job as anyone."

Some other comments I heard from other sources were these:

- " "All lay hypnotists are unethical quacks. They are trying to practice medicine without a license."
- "Because of the infighting, there are no national standards for hypnotherapists."
- "Hypnosis is safe and effective only if the practitioner has a license."
- " "It is every American's right to ask anyone they want for assistance, and indeed the unlicensed hypnotherapist is often, but by no means always, just the right person."

I learned that there's a union for hypnotherapists (the National Federation of Hypnotherapists) and there are lobbyists for hypnotists, also. Lobbyists are called upon because several states have just passed, or are about to pass, laws regulating who may practice hypnosis.

What are you to do when all you want is a good night's sleep or to lose 10 pounds? Read on, and you'll learn how to find an excellent hypnotist.



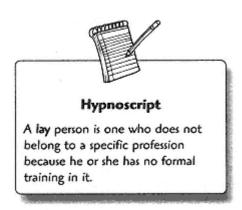
## In the Hypnotist's Office

Some states that are enacting legislation, or have legislation pending, on who can practice hypnosis are: Florida, Indiana, Iowa, and New York. Florida (Bill #456) permits hypnosis for smoking cessation, weight control, stress management, goal setting, and peak performance; everything else needs to be supervised by a licensed medical professional. Indiana hypnotists must get training at a school that is approved by the Indiana Medical Board. Iowa (Bill #35) limits hypnotists to graduates of a particular program. New York (Senate Bill #4994 and House Bill #A05410) would register all hypnotherapists.

# Lay Hypnotists

What's a lay hypnotist, anyway? The word "lay" implies no training. A hypnotist who is not an academic and not a mental health professional may, nevertheless, be very well trained and may be a superb hypnotist. Why use the term *lay*, which suggests no training? It is a misnomer.

Does the term "certified hypnotist" give you feelings of security? Do you think a certified practitioner will be more knowledgeable and more honest than someone who's not certified? Think again.



There are no national standards and, in most states, no state standards. That means that I can (1) devise a training program; (2) admit Joe without ever interviewing him; (3) require no prerequisite courses (Did he go to college at all? Did he go to high school? Doesn't matter.); (4) conduct a one- or two-day seminar, or a one- or two-hour seminar; and then (5) give him a piece of paper that says "Certified Hypnotist" or "Certified Hypnotherapist."

Now that Joe is certified, he can hang out a shingle announcing his profession and put an ad in the Yellow Pages that says, "Hypnotherapist, Certified."

How Does a Hypnotist Learn to Hypnotize?

There are schools, professional societies, and individuals who teach hypnotic techniques. Training programs are offered by:

- " Academic societies
- "Free-standing institutes
- "Workshops and seminars at colleges and universities
- "Individuals, in their living rooms

Anyone can establish a training program. Remember, you are the consumer. You have a right to ask questions about your hypnotist's degrees and training.

Academic Societies

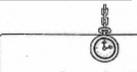
There are two academic organizations that offer excellent training. Members must meet strict criteria to be admitted to these organizations. The members have professional degrees, usually teach in universities, and may be affiliated with major medical schools. Each organization has a journal where well-documented research about hypnosis is published. The organizations are:

- "The Society for Clinical and Experimental Hypnosis
- "The American Society of Clinical Hypnosis

If you find a hypnotist who was trained by either of these organizations, you're in luck.

There are other very good academic training programs, too. There are Milton H. Erickson institutes and societies all around the world, which do a good job of training hypnotherapists and treating clients.

## Training Schools



#### Focus On This

Go to www.erickson-foundation.org and you'll get a listing of all the Milton H. Erickson training programs. They can be found not only in the United States, but around the world in countries as far away as the Czech Republic, Chile, Mexico, Poland, and West Siberia. You can call the Erickson Foundation in Arizona, 602-956-6196, for more information.

Then there are the post-secondary hypnosis training schools. They are free-standing institutions that don't award degrees but do offer certificates when students complete the course of study. Some of them are superior, some inferior, and most are in between. They all teach classes and issue certifications. One school advertises, "You can become a Certified Hypnotherapist in just one weekend." Another claims, "You can start your own business the same day you enroll. We'll teach you how." Yet another says, "Become a Master Hypnotist. Sign up now."

Unfortunately, master hypnotist is just as meaningless a term as certified hypnotist. It's no wonder the academics are scared of these guys.

But here's the dilemma: Some of the training schools do great work and their graduates are very good hypnotists. As an example, Gil Boyne, who founded the Hypnotism Training Institute of Los Angeles in 1956, has taught self-hypnosis to tens of thousands of students and trained thousands of professionals to be hypnotists. Among the entertainers who've been his clients and sing his praises are Lily Tomlin, Sylvester Stallone, and Dolly Parton. Also, Boyne started the American Council of Hypnotist Examiners to regulate training standards and standards of practice, and to establish a code of ethics. He's done all this outside of the academic, licensed circles. He holds no licenses, yet he does outstanding work.

#### Membership Organizations

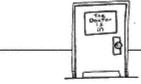
There are many other people, too, who do outstanding work without benefit of advanced degrees. I spoke to a health care attorney who warned, "Many unlicensed practitioners have no malpractice insurance, so if you're harmed by them you have no recourse." "But," she added, "the best hypnotist I know, and the one I go to and recommend to my friends, is unlicensed and he's phenomenal."

Jacob Bimblich is that attorney's phenomenon and the choice of thousands of others, too, who travel from afar for a session with him. But get this: He is not a mental health professional; he has "certificates" galore; and he is a member of a jillion hypnosis organizations, none of which is academic, and many of which are dubious or at least out of the mainstream.

These are the organizations from which Bimblich holds "certificates": American Board of Hypnotherapy (ABH), Hypnotist Examining Council (HEC), National Guild of Hypnotists (NGH), Academy of Scientific Hypnotherapy (ASH), New York Society for

Ethical Hypnosis (NYSEH), American Guild of Hypnotherapists (AGH), National Society of Clinical Hypnotherapists (NSCH), World Congress of Professional Hypnotists, American Association of Professional Hypnotists, New York State Hypnotherapy Association, and American Association of Professional Hypnologists.

I listed these organizations to show the ridiculousness of it all, because any organization can call itself a hypnosis school and offer a certificate. If membership in such organizations is meaningless, do we call Bimblich a quack? I don't think so. Even though none of these organizations is sanctioned by academic societies, Bimblich *is* very good at what he does, and that's the bottom line. We know he's good because he comes highly recommended by the people who go to him for help.



### In the Hypnotist's Office

When Doreen came to my office, she requested relief from anxiety. My questions about her past and about her present symptoms showed that she had no anxiety disorder and no depression. But, when I asked about her children she revealed that her son was drinking and cutting school. Doreen did not need hypnosis—she needed a referral to a family therapist who could handle the son and his problems. When the son is back to normal, Doreen's anxiety will disappear. Hypnotists should know when and to whom to refer clients. Please ask your hypnotist to whom he or she refers clients. It's important for all hypnotists to have backup people for medical and psychological treatment.

How Do I Find a Hypnotist?

The best, most honest answer to your question is: word of mouth.

Talk to everyone you know and locate someone who went to a hypnotist. No matter their degrees or lack thereof, find out about the hypnotist and the sessions. Ask the person who went to the hypnotist:

- "How long did it take to reach the intended goal? (Then ask yourself if you prefer short or long-term treatment.)
- "Was the solution found in a past life? (Then ask yourself if you believe in past life regressions. See Chapter 23, "You Once *Were* a Duck.")
- "Was self-hypnosis taught? (Then ask yourself if you want to do self-hypnosis at home.)

< previous page

page\_366

Then call the hypnotist to ask about his or her training, licenses, and degrees.

After word of mouth, the next best way of finding a good hypnotherapist or hypnotist is to contact the Society for Clinical and Experimental Hypnosis, the American Society of Clinical Hypnosis, or your local Milton H. Erickson association. Also, if you live in a city with a medical school or a university, ask for a good hypnotist at the department of psychiatry or the psychology department. Appendix D, "Finding a Hypnotist," at the back of this book has contact information for associations I've mentioned here and many others, as well as contact information for individual practitioners.

The most important questions to ask the hypnotist before your session are, "How will you help me?" and "To whom do you refer clients if you suspect a medical or psychological problem?" Beware of a hypnotist who boasts of being able to solve any problem and brags that he or she doesn't need to refer clients elsewhere. The hypnotist should have a list of professionals to refer you to, if necessarydoctors, psychologists, and so on.

The question to ask yourself after one session is, "Have I been helped?"

## **Dangers**

I'm sure you have nothing to worry about. Hypnosis is wonderful: You'll love the feeling and you'll love the effectiveness. Nevertheless, here are the hypnotists to watch out for:

- "The hypnotist who insists you had a past trauma that you are not remembering
- "The hypnotist who thinks your problem is deep-rooted and requires weeks, months, or even years of treatment
- "The hypnotist who thinks you have a need to keep your symptom, even though you think you want to get rid of it
- "The hypnotist who believes he or she knows the truth about your life, and you don't
- "The hypnotist who is not a medical doctor but is willing to treat a medical condition without speaking to your physician
- "The hypnotist who is willing to take away a physical pain without speaking to your doctor
- "The hypnotist who does not interview you and doesn't want your input in your script

I'm thinking of the worst possible predicaments you could get into. Chances are everything will go smoothly and you have nothing to worry about. The truth is that you'll do great, especially because you've read this book. In fact, armed with the information from this book, you might very well now know more about hypnosis than many hypnotists!

< previous page

page\_367

The Last Word

Hypnosis is wonderfulit's effective, and less costly and quicker than most other methods of solving problems. Have fun with it.

Dr. Larry Dossey, physician and best-selling author, has written that, "When the history of our medical age is written, the explorers of hypnosis will, I believe, occupy a high place. If so, the honor will be fitting; for what territory is worth greater attention than our own mind and its potential to heal?"

And you, dear reader, are now one of the explorers of hypnosis. May you use it to change your life in all the ways you wish, and to appreciate who you are in all the ways you are unique. May you prosper with hypnosis.

## The Least You Need to Know

- In most states there is no legislation for hypnotists, so anyone can hang out a shingle.
- A mental health professional who also offers hypnosis may have never studied hypnosis.
- Choose your hypnotist by word of mouth.
- ➤ Be an informed consumer and interview your hypnotist before your session.

< previous page

page\_368

# APPENDIX A YOUR PRESCRIPTION FOR A STRESS-FREE DAY



I've written a script for you and I hope you enjoy it. It is for youto start your day in just the right way, or to end your day with serenity.

Please punch out the hypnotic circle from the tear card in the front of this book. Position the circle in a place where you can easily see it. Stare at it and stare at it. When you are comfortably quiet, in your mind and in your body, allow yourself to read the script below. You may wish to read it aloud, slowly, in a soft voiceor you may read it silently.

If you prefer to do this while in a deeper trance state, please give yourself an induction that works well for you. (See Chapter 24, "Do-It-Yourself Inductions.") At the end of the induction tell yourself that you will open your eyes and read the following script, easily absorbing all the relaxation benefits of it.

Before you begin, be sure to turn off all beepers, phones, and other ringers. Prepare yourself by deciding in advance where your thoughts will go. Prepare a place of peacefulness, your personal serenity spot, that you will visualize.

#### Here is your script:

I will be able to comfortably relax. My body will slow down. My mind will slow down. My muscles are relaxing. My mind is relaxing.

I can feel calm and rested by focusing on a pleasant scene. That scene erases all tension all anxiety. I can escape to this comfortable place in my mind. I can relax and tune out troubles. I am calm and comfortable as I visualize this scene in my mind's eye.

As I concentrate on this place in my mind I know that I am in charge of my body. I am in charge of my mind. I choose to feel at peace. At peace with myself. At peace with the universe.

Every breath I take assures me of my safety, my security.

Any troubles or issues I have can be dealt with at another time. For now I will simply make my mind a blank Problems can wait.

This is the time for me to nurture myself to be kind to myself.

My body is feeling heavier and heavier as I sink into a deep, deep state of serenity.

This is a special treat a wonderful feeling a pleasant gift from me to me this gift of relaxation. I will drift off into the comfortable warmth of contentment as I remain peaceful so peaceful.

Each tranquil moment here, in this place of comfort, will be a healing moment so that when I awaken, I will easily cope with my life. Actions or thoughts that disturbed me earlier will lose their power. Annoyances will fade away.

When I awaken, it will be easy for me to handle those things that I can change those matters that I can influence. When I awaken, it will be easy to ignore those comments, those troublesome words, those actions of other people over which I have no control.

The peacefulness I feel now will stay with me. I will remain in this sweet space. When it is necessary for me to awaken I will simply count backward from five to one and come back to ordinary taking with me everything I learned today feeling renewed, feeling serene.

I will know when the time is right to come back to regular, to face the world. For now, I will remain in this state of tranquillity, and breathe in all the relaxation breathe out tension. I will remain in this sweet space, this serenity spot.

After some time passes I will end this session. I will awaken replenished and satisfied. I will rest for a bit longer, enjoying every minute as if I am on vacation.

And now, the time has come to return to reality.

I will count. With each number I say, I will begin to leave the hypnotic state. When I reach the number one I will be finished with hypnosis for today. Five four three two one.

My body will restore its ordinary feelings to itself. My mind will restore its ordinary feelings to itself.

Slowly at my own pace I will re-enter the real world. I am feeling stronger and more in control of my life.

I am prepared to cope well and handle whatever needs to be handled.

I am grateful for this day.

< previous page

page\_370

APPENDIX HYPNOSIS ON THE WEB



If you drop the word "hypnosis" or "hypnotherapy" into a search engine you'll be busy for weeks reading about hypnotists, hypnotherapists, stage hypnotists, hypnosis training schools, hypnosis theories, histories, stories, and on and on.

The major academic hypnosis organizations on the Web are

American Psychological Association

www.apa.org/divisions/div30

You'll find this site useful if you are a psychologist.

Australian Society of Hypnosis

www.ozhypnosis.com.au

Check out the Australian "information for the public" page.

British Society of Medical and Dental Hypnosis

www.bsmdh.org

The Frequently Asked Questions (FAQ) on this site are very interesting.

**International Society of Hypnosis** 

www.ish.unimelb.edu.au

Here you can read about hypnotists all over the world.

Milton H. Erickson Foundation

www.erickson-foundation.org

Click on "Institutes" to find an Ericksonian hypnotist anywhere in the world.

UCLA Scientific Hypnosis Database

www.hypnosis-research.org

Use this site as you would any medical site to research a particular situation.

There are many other Web sites to check out. Some are good, some are interesting, most are informative. Here are some Web addresses to get you started:

http://members.aol.com/nsarma www.infinityinst.com

www.breese.com www.infaith.com

www.gilboyne.com www.jacobbimblich.com

<u>www.hollys.com/success-dynamics</u> <u>www.sonic.net/hypno</u>

www.hypnodirect.com www.triroc.com/sunnen

<u>www.hypnosis.com</u> <u>www.traceformation.com</u>

My Web site is <u>www.Drroberta.com</u>. Please visit my Web site to learn about the latest hypnosis research studies, and to find out about my new hypnosis audiotapes and my upcoming workshops.

< previous page

page\_372

## APPENDIX C FURTHER READING



The following books range in content from fun to scholarly:

Boyne, G. 1989. *Transforming Therapy: A New Approach to Hypnotherapy*. Glendale, California: Westwood Publishing.

Crabtree, A. 1993. From Mesmer to Freud: Magnetic Sleep and the Roots of Psychological Healing. New Haven: Yale University Press.

Crasilneck, H.B., and J.A. Hall. 1985. *Clinical Hypnosis: Principles and Applications*. 2nd ed. Orlando: Grune & Stratton.

Elman, Dave. 1964. *Hypnotherapy* (originally, *Findings in Hypnosis*). Glendale, California: Westwood Publishing.

Erickson, M.H. 1980. *The Collected Papers of Milton H. Erickson on Hypnosis*. E. Rossi, ed. 4 vols. New York: Irvington Publishers.

Hammond, C.D. 1990. Handbook of Hypnotic Suggestions and Metaphors. New York: W.W. Norton.

Hilgard, E.R., and J.R. Hilgard. 1994. *Hypnosis in the Relief of Pain*. Rev. ed. New York:Brunner/Mazel.

Hunter, M.E. 1994. Creative Scripts for Hypnotherapy. New York: Brunner/Mazel.

Loftus, E., and K. Ketcham. 1994. *The Myth of Repressed Memory: False Memories and Allegations of Sexual Abuse.* New York: St. Martin's Press.

Lynn, S.J., I. Kirsch, and J.W. Rhue. 1994. *Handbook of Clinical Hypnosis*. Washington, D.C.: American Psychiatric Association.

McGill, Ormond. 1996. *The New Encyclopedia of Stage Hypnotism*. Glendale, California: Westwood Publishing.

Moore-Ede, M., and S. LeVert. 1998. *The Complete Idiot's Guide to Getting a Good Night's Sleep*. New York: Alpha Books.

Olness, K., and D.P. Kohen. 1996. *Hypnosis and Hypnotherapy with Children*. 3rd ed. New York: The Guilford Press.

Pattie, F.B. 1994. Mesmer and Animal Magnetism: A Chapter in the History of Medicine. New York: Edmonston.

Schafer, D.W. 1996. Relieving Pain: A Basic Hypnotherapeutic Approach. Northvale, N.J.: Jason Aronson.

Spiegel, H., and D. Spiegel. 1978. *Trance and Treatment: Clinical Uses of Hypnosis*. Washington, D.C.: American Psychiatric Press.

Temes, R. 1999. Medical Hypnosis: An Introduction and Clinical Guide. New York: W. B. Saunders.

Yapko, M.D. 1994. Suggestions of Abuse. New York: Simon & Schuster.

. 1995. Essentials of Hypnosis. New York: Brunner/Mazel.

Zahoure, R. 1993. Clinical Hypnosis and Therapeutic Suggestion in Patient's Care. New York: Brunner/Mazel.

In addition to the preceding books, I recommend two major scholarly journals:

American Journal of Clinical Hypnosis

847-297-3317

Fax: 847-297-7309

The International Journal of Clinical and Experimental Hypnosis

805-499-9774 Fax: 805-499-0871

< previous page

page\_374

## APPENDIX D FINDING A HYPNOTIST



Call either of these two academic societies and request a referral to a hypnotist in your area: the Society for Clinical and Experimental Hypnosis (509-332-7555) or the American Society of Clinical Hypnosis (312-645-9810).

You can find an Ericksonian hypnotist (metaphors and more) by contacting your local Milton H. Erickson Association or the Milton H. Erickson Foundation at <a href="https://www.ericksonfoundation.org">www.ericksonfoundation.org</a>.

If you live in a city with a medical school or a university, ask for a good hypnotist at the Department of Psychiatry or the Department of Psychology.

#### Associations

The following is a list of associations of licensed mental health professionals. Some, but not all, of their members are trained in hypnosis. Use this list if you have a particular problem and want hypnosis as part of the treatment. Ask the association for a referral to a member who is also trained in hypnosis.

American Association for Marriage and Family Therapy 202-452-0109

American Family Therapy Association 202-994-2776

American Mental Health Counselors Association 703-823-9800

American Psychiatric Association 202-682-6142

American Psychological Association 202-336-5500

National Association of Social Workers 202-408-8600

## Health Professionals/Hypnotists

Here is contact information for health professionals/hypnotists mentioned in this book, and some additional colleagues, too:

Dabney Ewin, M.D. New Orleans, Louisiana Specialty: pain control, hypnotherapy Phone: 504-837-6447

E-mail: Dabneyewin@aol.com

Larry Goldman, M.D. Fort Myers, Florida Specialty: obstetrics, gynecology

Phone: 941-939-2123

Melvin A Gravitz, Ph.D. Washington, D.C.

Specialty: forensic hypnosis, expert witness testimony

Phone: 202-331-9722 E-mail: melgra@erols.com

Howard Hall, Ph.D., Psy.D.

Cleveland, Ohio Specialty: pediatrics E-mail: hrh@po.cwru.edu

Kevin Hogan, Ph.D. Eagan, Minnesota Specialty: tinnitus Phone: 612-707-1898

Victoria Hughes New York, New York Specialty: pre-surgery, health

Phone: 212-330-6949

E-mail: vvhughes@worldnet.att.net

Dorothy Larkin, R.N. New Rochelle, New York Specialty: Ericksonian hypnosis

Phone: 914-576-5213

Alexander Levitan, M.D. Minneapolis, Minnesota Specialty: oncology Phone: 651-633-0245

E-mail: levit008@tc.umn.edu

Karen Olness, M.D. Cleveland, Ohio Specialty: pediatrics Phone: 216-844-3230 E-mail: kno@po.cwru.edu

Samuel Perlman, D.D.S. New Rochelle, New York Specialty: dentistry Phone: 914-636-6363

Bob Reese, M.A. Long Island, New York Specialty: peak performance Phone: 516-754-1480

Nancy Robbin, M.D. Clearwater, Florida

Specialty: medical hypnosis, teaching self-hypnosis

Phone: 727-797-4211

Naomi Sarna, C.S.W. New York, New York

Specialty: pregnancy, childbirth, trichotillomania (the irresistible urge to pull out your own hair)

Phone: 212-727-7967 E-mail: nsarna@aol.com


Linda Shapiro, M.S. White Plains, New York Specialty: pain control Phone: 914-997-1190

Gerard Sunnen, M.D. New York, New York

Specialty: psychiatry, AIDS, meditation, terminal illness

Phone: 212-679-0679

## APPENDIX E GLOSSARY



affect bridge The connection (or bridge) you make when your hypnotist helps you connect a feeling you have now to the incident that provoked the feeling for the first time.

age progression The hypnotically produced process of seeing yourself in the future.

age regression The hypnotically produced process of seeing yourself as you were in the past.

analgesia The inability to feel pain even though you are fully conscious.

anesthesia The inability to feel anything at all.

animal magnetism Animal magnetism was the belief that everyone had a fluid energy force which, when unbalanced, caused illness.

autonomic nervous system Controls your unconscious bodily functions such as your heartbeat, blood pressure, and digestion.

behavioral anesthesiology Also called conscious sedation or non-pharmacological analgesia, this is the condition of anesthesia caused without chemicals that put you to sleep.

bruxism The habit of unconsciously grinding your teeth.

catalepsy The inhibition of all voluntary movements because of intense focus on an alternative reality.

circadian rhythm The regular, recurring cycle your body goes through approximately every 24 hours.

clinical hypnosis The process that transpires when a hypnotist speaks to a client while that client is in an altered state of consciousness.

confabulating When you fill in the gaps of your memory by guessing or fabricating some details, you are confabulating.

confusion technique A bombardment of bewildering terms and instructions presented by a hypnotist to facilitate a resistant client's trance state.

conscious sedation See behavioral anesthesiology.

deepening The process of using words to intensify the hypnotic experience.

dissociation Paying attention to one part of what you're experiencing and ignoring the rest of the experience.

embedded suggestions Emphasized words or phrases purposely inserted into a regular conversation or hypnotic induction.

encoding The process of putting your experience into your memory. This happens automatically, all day long, without any effort on your part.

endorphins The category of chemicals that your body produces to eliminate pain.

false memory syndrome The condition you suffer from if false memories were created by suggestion while you were hypnotized.

forensic hypnosis Hypnosis used as part of legal and investigative proceedings.

glove anesthesia A hypnotic pain-control technique. You are given the suggestion that your hand is numb and that numbness is transferred to any part of your body that your hand touches.

habit A pattern of behavior acquired through frequent repetition.

hetero-hypnosis The process by which you are hypnotized by another person.

hidden observer A term coined to describe the part of your personality that maintains an objective grasp on reality while you are engrossed in a hypnotic experience.

hypermnesia The enhanced recall of detailed information from past events while under hypnosis.

hypnotherapy Psychotherapy that uses hypnosis as part of its treatment.

Hypnotic Induction Profile (HIP) An established hypnotic susceptibility scale that formally tests your responsiveness to hypnosis.

ideomotor movements Subtle muscle movements that occur in response to a thought or feeling; they are automatic responses that you do not control.

imagery The term for the pictures in your mind that represent specific objects or events and the feelings that you associate with those pictures.

indirect suggestion Hints that prompt you to think about a particular situation and about a subtly suggested course of action.

induction The process that a hypnotist uses to guide you from your ordinary state of consciousness into the trance state.

ay hypnotist The inaccurate description of a hypnotist who is not also a licensed mental health professional. ("Lay" implies no training, yet many of these practitioners have good hypnosis training.)

levitation The rising up into the air of something, someone, or some part of the body in apparent defiance of gravity.

metaphor An implied comparison between two unlike things that surprisingly do have something in common.

neutral hypnosis The state you are in after an induction is given, but before suggestions are offered.

nocebo A powerless substance that produces an adverse effect in a person. You don't necessarily have to be hypnotized to experience nausea when you're told, for example, that a particular food or drink will make you sick.

nonpharmacological analgesia See behavioral anesthesia.

pacing A technique during which the hypnotist recognizes and matches your speech patterns and some of your movements and behaviors.

past life regression (PLR) A process used by hypnotists who believe in reincarnation and past lives to guide their clients backward in time to their previous lives.

phobia A persistent illogical fear.

placebo A powerless substance that produces a positive effect in a person.

posthypnotic amnesia The inability of a person to remember what was said during a hypnotic session.

posthypnotic suggestions Suggestions told to you while you're in trance to influence your future behavior.

pseudomemories False memories created by suggestion while you are in a hypnotic state.

realerting An imprecise term referring to the process of coming out of the hypnotic trance; also called "reawakening" and "returning to regular."

reframing Means looking at a situation from a new viewpoint.

royal touch Refers to practice of important leaders alleviating the woes of their countrymen by touching the people who are suffering. This was used in Ancient Greece and in the Middle Ages in Europe.

script The suggestions the hypnotist says to you while you are hypnotized.

sleep hygiene All your habits of daily living that promote good sleep.

sports psychology The study of the psychological and mental factors that influence performance, and the application of that knowledge to real-life situations.

suggestibility test A test consisting of a short relaxation induction followed by a simple suggestion, used to gauge your receptivity to hypnosis.

trance A state of heightened mental alertness, diminished physical movement, and susceptibility to suggestion.

trance logic Refers to the ability of the hypnotized person to accept a suggestion even though the suggestion is impossible and illogical.

trichotillomania The irresistible urge to pull out your own hair.

waking hypnosis A strong suggestion given by a person in authority and absorbed by another person who is not necessarily in a hypnotic trance.

< previous page

page\_382

#### **INDEX**

```
Α
ability to be hypnotized, 7-10
   quiz, 13-15
academic societies (learning to hypnotize), 364
actions during hypnosis, 21
acupuncture (quitting smoking), 105
addictions
   alcohol, 111-115
       Alcoholics Anonymous, 123-124
       building a tolerance, 121-122
       detoxification, 116
       hypnotic techniques, 118-120
       triggers, 117-118
       drugs (hypnotic techniques), 120-121
       nicotine, 98-99
       quitting smoking, 101-109
       self-medicating with, 99-100
       preventing with hypnosis, 124-125
       sexual, 208-209
advertising, success in, 169-170
affect bridges, 48
age progression, 43
   battling substance abuse, 120
   pain control, 287
age regression, 45-46
   battling substance abuse, 118-119
   pain control, 287
   remembering past lives, 313-314
agrypniaphobia, 70
```

```
alcohol, 111-115
   addiction
       Alcoholics Anonymous, 123-124
      building a tolerance, 121-122
      hypnotic techniques, 118-120
      triggers, 117-118
   detoxification, 116
Alcoholics Anonymous and hypnosis, 123-124
alpha waves, 7
American Association for Marriage and Family Therapy, 375
American Family Therapy Association, 375
American Hypnotists, 64-66
American Mental Health Counselors Association, 375
American Psychiatric Association, 375
American Psychological Association, 376
amnesia (posthypnotic), 212
analgesia, 52
   controlling pain, 284-285
animal magnetism, 58
anxiety, relieving (surgeries), 263-264
appearances during hypnosis, 19-20
associations (finding hypnotists), 375-376
attitudes (sexual), 199-201
audiences, screening (stage hypnotists), 299-303
audio tapes
   battling substance abuse, 118
   writing scripts, 353-355
aversions (quitting smoking), 106
avoiding
   self-hypnosis, reasons for, 330-333
   stress, 369-370
awakening, 40
   from hypnosis, 31-32
   too early, 73
```

```
B
bad habits
hair-pulling, 135-136
nail-biting, 136-137
phobias, 131-135
stopping, 127, 130
habit pairs, 139
personalized scripts, 139-141
worrying, 130-131
suggestions, placing carefully, 137
```

bad memories, relieving (surgeries), 264

< previous page

page\_383

```
becoming hypnotized, 27
   inductions, 28-29
   suggestions, embedded, 29-30
   bedtime rituals, establishing, 77-78
   behaviors
   changing (eating habits), 88-96
   resuming, 23
Bernheim, Hippolyte (1840-1919), 63-64
beta waves, 7
bleeding, controlling (dental visits), 275
blood pressure, lowering during pregnancy, 245
bodily functions, slowing of, 50-51
bombardment (pain control), 289
books (outside reading), 373-374
Braid, James, 61
Breuer, Josef (1842-1925), 64
burn victims (hypnotic techniques), 235
\mathbf{C}
cancer treatment (hypnotic techniques), 237-238
case studies
   pain control, 290
   remembering past lives, 320-323
   sports performance, improving, 192-197
Charcot, Jean-Martin (1825-1893), 62
childbirth
   inducing, 249-250
   new baby at home (sleep deprivation), 252-253
   personalized scripts, 250-252
   preparing for, 245-248
       delivery techniques, 248-249
children
```

```
and hypnosis
       children in the office, 214-216
      confusion and distraction, 217-218
      imagination, 211-212
      inductions, 218-220
      parents, 212-214
      post hypnotic amnesia, 212
       security blankets, 221-222
       self-hypnosis, 222-224
   fear of dentists, 274-275
   selective mutism, 155-157
   talking to teachers, 157-158
   choosing hypnotists (techniques suited for you), 24-25
   circadian rhythms, 59
   classmates, dealing with, 152-154
   cold turkey (quitting smoking), 103
   coming out of hypnosis, 31-32
   communication
   hypnotist skills, 23-24
   parents with children, 212-214
   with your surgeons, 257-260
       during surgery, 260-261
confusion
   children and hypnosis, 217-218
   inductions, 35
controlling
   bleeding (dental visits), 275
   pain, 281-284
       age progression, 287
       age regression, 287
       analgesia, 284-285
      bombardment, 289
      chronic low-back pain, 290
       glove anesthesia, 289
      placebo effect, 291-293
```

```
reframing pain, 288
       sickle cell disease, 290
       transformation of pain, 285-286
       visualizations, 289
   weight during pregnancy, 245
Counselors Association, 375
coworkers, getting along with, 170-171
crowds, functioning in, 181
D
dangers
   finding hypnotists, 367
   of stage hypnotism, 304
       lawsuits, 305
       remembering past lives, 319
dawn, getting up at, 75
de Puysegur, Marquis (1751-1825), 59-60
deepenings, 30-31
   self-hypnosis, 338
   session stages, 35
delta waves, 7
dentists, fear of, 267-271
   bleeding, controlling, 275
   children, 274-275
   grinding your teeth, 275-276
   rapid inductions, 272
```

sitting in the chair, 273-274

```
suggestions, 277-278
deprivation (sleep)
   avoiding, 74-81
   awakening too early, 73
   new babies, 252-253
   reasons for, 69-70
   recognizing, 71-72
   staying asleep, 72-73
detoxification, 116
diets (self-hypnosis), 338
   portion control, 93
dissociating, 49
distortions of time, 50
distractions
   children and hypnosis, 217-218
   quitting smoking, 104-105
   do-it-yourself inductions, 327, 336-337
   deepening, 338
   preparing for, 333-335
   progressive relaxation, 339-340
   reasons for, 328-330
   reasons to avoid, 330-333
do-it-yourself scripts, 341
   audiotapes, 353-355
   parts of, 346-350
   sentences, 342-345
   stories, 351-352
doctors, talking to
   during surgery, 260-261
   enhancing communication, 257-260
dreams, nightmares, stopping, 79-80
drinking, 111-115
```

```
addiction, 117-118
       Alcoholics Anonymous, 123-124
       building a tolerance, 121-122
       hypnotic techniques, 118-120
   detoxification, 116
drugs, addiction (hypnotic techniques), 118-121
Ε
eating habits, changing, 88-92
   eating when you aren't hungry, 90
   habit pairs, 90
   personalized script, 94-96
   portion control, 93
effects of sessions,
   recognizing, 25-26
Elliotson, John, 60-61
embedded suggestions, 29-30
emergency medicine (hypnotic techniques), 230-232
   burn victims, 235
   nurses, 232-234
employment (jobs)
   advertising, 169-170
   coworkers, getting along with, 170-171
   enjoying yourself at, 165-166
   getting, 159-162
   keeping, 162-163
   public speaking, 164-165
   writer's block, 166-167
enjoying yourself at work, 165-166
entertainment, hypnosis as, 297-299
   dangers of, 304-305
   enthusiastic volunteers, 301-303
   fakery, 307-308
   groups, 305-307
```

```
movies, 308-310
   screening the audience, 299-300
enthusiastic volunteers (stage hypnotism), 301-303
Erickson, Milton H. (1901-1980), 25
Esdaile, James, 61
examining the past, 44-45
   affect bridges, 48
   age regression, 45-46
   dissociating, 49
   hallucinations, 49-50
   hypermnesia, 46-48
   time distortions, 50
   undoing trauma, 45-46
exercise
   developing good habits, 138-139
   sleep hygiene, 75
expressions during hypnosis, 19-20
F
Fakery (stage hypnotism), 307-308
falling asleep
   agrypniaphobia, 70
   deprivation
       recognizing, 71-72
       staying asleep, 72-73
   troubles with, 70
familiar words, 38
fears
   of dentists, 267-271, 274-275
       bleeding, controlling, 275
       grinding your teeth, 275-276
       rapid inductions, 272
       sitting in the chair, 273-274
       suggestions, 277-278
```

phobias, stopping with hypnosis, 131-135 feelings during hypnosis, 17-19

< previous page

page\_385

```
forgotten, remembering, 46-48
fertility (getting pregnant), 241-243
films, hypnosis in, 308-310
finding hypnotists, 357, 366-367, 375
   associations, 375-376
   case studies, 361
   dangers, 367
   health professionals, 376-377
   lay hypnotists, 363-364
   learning hypnosis, 364-365
   organizations, 365-366
   politics of hypnosis, 362-363
   professional hypnotists, 359
   psychiatrists, 358
   psychologists, 358
   psychotherapists, 359
   social workers, 358
   treatment types, 359-360
finger talking, 51
food (effects on sleep), 76
forced choices, 39
forgotten feelings, remembering, 46-48
Freud, Sigmund (1856-1939), 64
friendships
   keeping friends, 178-180
   making friends, 174-178
   need for, 173-174
future, seeing, 41-42, 44
   age progression, 43
```

```
Gassner, Father Johann Joseph (1727-1779), 55-56
genetics, losing weight, 83-87
getting jobs, 159-162
getting pregnant, 241-243
giving birth
   inducing labor, 249-250
   personalized scripts, 250-252
   preparing for, 245-248
       delivery techniques, 248-249
glove anesthesia (pain control), 289
goals, 3-4
good habits, developing
   exercising, 138-139
   habit pairs, 139
   personalized scripts, 139-141
grinding your teeth, stopping, 275-276
groups (stage hypnotism), 305-307
Η
habits
   bad, 127, 130
       habit pairs, 139
       hair-pulling, 135-136
       nail-biting, 136-137
       personalized scripts, 139-141
       phobias, 131-135
       suggestions, placing carefully, 137
       worrying, 130-131
   eating, changing, 88-96
   good
       exercising, 138-139
       habit pairs, 139
       personalized scripts, 139-141
hair-pulling, stopping with hypnosis, 135-136
```

```
hallucinations
   examining past events, 49-50
   session stages, 35-36
health, increasing, 4
hidden memories, recovering, 318-319
high blood pressure, lowering during pregnancy, 245
Hippocrates (460-377 B.C.E.), 54
hygiene (sleep), 74-75
   bedtime rituals, establishing, 77-78
   exercise, 75
   food effects, 76
   getting up at dawn, 75
   imagery, 78-79
   suggestions, 78
   visualizations, 76-77
hypermnesia, 46-48
hypnosis
   as a tool, 7
   as entertainment, 297-299
       dangers of, 304-305
       enthusiastic volunteers, 301-303
       fakery, 307-308
       groups, 305-307
       movies, 308-310
       screening the audience, 299-300
   becoming hypnotized, 27
       embedded suggestions, 29-30
       inductions, 28-29
   coming out of, 31-32
   how it works, 11
       quiz, 13-15
       reframing, 12-13
   sessions
       deepenings, 35
       familiar words, 38
```

< previous page

page\_386

```
inductions, 33-35
       interviews, 32
       posthypnotic suggestions, 39
       reawakening, 40
       suggestions, 33, 37-38
   staying hypnotized (deepening), 30-31
   trances, getting stuck in, 22
   vs. hypnotherapy, 360
   vs. meditation, 5
   vs. psychotherapy, 6
   vs. sleep, 6-7
   what it feels like, 17-19
   what you look like during, 19-20
   what you might do during, 21
   what you might say during, 20-21
hypnotherapy vs. hypnosis, 360
hypnotists
   American, 64-66
   choosing techniques, 24-25
   communication skills, 23-24
   finding, 357, 366-367, 375
       associations, 375-376
       case studies, 361
       dangers, 367
       health professionals, 376-377
       lay hypnotists, 363-364
       learning hypnosis, 364-365
       organizations, 365-366
       politics of hypnosis, 362-363
       professional hypnotists, 359
       psychiatrists, 358
       psychologists, 358
```

```
treatment types, 359-360
I
ideometer muscle responses, 52
imagery (improving sleep hygiene), 78-79
imagination (children and hypnosis), 211-212
improving
   at indoor games, 197-198
   sexual performance, 201-207
   sports performance, 187-189
       case studies, 192-197
       suggestions for, 190-192
       visualizations, 189-190
indirect suggestions, 138-139
inducing labor (childbirth), 249-250
inductions, 28-29
   do-it-yourself, 327, 336-337
       deepening, 338
       preparing for, 333-335
       progressive relaxation, 339-340
       reasons for, 328-330
       reasons to avoid, 330-333
   for children, 218-220
   rapid (fear of dentists), 272
   session stages, 33-34
       confusion, 35
insomnia, 71
Internet resources (Web sites), 371-372
interviews (session stages), 32
intimate gatherings, functioning in, 180
```

psychotherapists, 359

social workers, 358

```
Janet, Pierre (1859-1947), 64
jobs
   advertising, 169-170
   coworkers, getting along with, 170-171
   enjoying yourself at, 165-166
   getting, 159-162
   keeping, 162-163
   public speaking, 164-165
   writer's block, 166-167
K
keeping friends, 178-180
keeping jobs, 162-163
L
lasting effects (suggestions), 22-23
lawsuits (state hypnotism), 305
lay hypnotists, 363-364
laying on of hands, 54
learning to spell, 145-148
   classmates, dealing with, 152-154
   studying, 150-152
   suggestions, 148-150
learning hypnosis
   academic societies, 364
   training schools, 365
legal issues (remembering past events), 323-324
Liebeault, August Ambroise (1823-1904), 62-63
losing weight
```

eating habits, changing, 88-93

```
genetics, 83-87
   personalized script, 94-96
low-back pain, controlling, 290
M
magnetism, 54-55
   Mesmer, Franz, Anton (1734-1815), 56-57
       animal magnetism, 58
       circadian rhythms, 59
making friends, 174-178
medical uses
   burn victims, 235
   cancer patients, 237-238
   emergency medicine, 230-232
   nurses, 232-234
   procedures, preparing for, 227-230
   rehabilitation, 236-237
   surgery
       benefits, 264-266
       communicating during, 260-261
       relaxing after, 257
       relaxing before, 256-257
       relaxing during, 257
       relief from anxiety, 263-264
       relief from bad memories, 264
       suggestions to use, 262-263
       talking to surgeons, 257-260
   thoughts affecting your body, 255-256
   warts, 236
meditation vs. hypnosis, 5
memories
   creating, 315-318
```

```
hidden, 318-319
Mesmer, Franz, Anton (1734-1815), 56-57
   animal magnetism, 58
   circadian rhythms, 59
mind/body connections, 53-54
   Bernheim, Hippolyte (1840-1919), 63-64
   Braid, James, 61
   Breuer, Josef (1842-1925), 64
   Charcot, Jean-Martin (1825-1893), 62
   de Puysegur, Marquis (1751-1825), 59-60
   Elliotson, John, 60-61
   Esdaile, James, 61
   Freud, Sigmund (1856-1939), 64
   Gassner, Father Johann Joseph (1727-1779), 55-56
   Janet, Pierre (1859-1947), 64
   laying on of hands, 54
   Liebeault, August Ambroise (1823-1904), 62-63
   magnetism, 54-55
   Mesmer, Franz, Anton (1734-1815), 56-57
       animal magnetism, 58
       circadian rhythms, 59
morning sickness, stopping, 243-244
movies, hypnosis in, 308-310
muscles (ideometer responses), 52
N
nail-biting, stopping with hypnosis, 136-137
nausea, stopping, 243-244
needs (friendship), 173-174
nicotine, 97-99
   quitting smoking, 101
       acupuncture, 105
       aversions, 106
       cold turkey, 103
```

```
distractions, 104-105
       patches, 105
       personalized scripts, 107-109
       plans for, 106-107
       tracking your smoking, 102-103
   self-medicating with, 99-100
nightmares, stopping, 79-80
nurses (hypnotic techniques), 232-234
O
operations
   benefits of hypnosis, 264-266
   communicating during, 260-261
   relaxing after, 257
   relaxing before, 256-257
   relaxing during, 257
   suggestions to use, 262-263
       relief from anxiety, 263-264
       relief from bad memories, 264
   surgeons, talking to, 257-260
   thoughts affecting your body, 255-256
organizations (finding hypnotists), 365-366, 375-376
```

outside reading, 373-374

```
P
pain
   analgesia, 52
   controlling, 281-284
       age progression, 287
       age regression, 287
       analgesia, 284-285
       bombardment, 289
       chronic low-back pain, 290
       glove anesthesia, 289
       placebo effect, 291-293
       reframing pain, 288
       sickle cell disease, 290
       transformation of pain, 285-286
       visualizations, 289
pairs (habit), 90, 139
parents and hypnosis
   children in the office, 214-216
   hypnotic communication, 212-214
past events, examining, 44-45
       affect bridges, 48
       age regression, 45-46
       dissociating, 49
       hallucinations, 49-50
       hypermnesia, 46-48
       time distortions, 50
       undoing trauma, 45-46
past lives, remembering, 311-313
   age regression, 313-314
   case studies, 320-323
   creating memories, 315-318
```

```
dangers of, 319
   hidden memories, 318-319
   legal issues, 323-324
   remembering too much 314-315
patches (quitting smoking), 105
patient care (medical)
   burn victims, 235
   cancer patients, 237-238
   emergency medicine, 230-232
   nurses, 232-234
   procedures, preparing for, 227-230
   rehabilitation, 236-237
   warts 236
performance
   games, improving, 197-198
   sexual
       addictions, 208-209
       attitudes, 199-201
      improving, 201-207
   sports, improving, 187-189
      case studies, 192-197
      suggestions for, 190-192
      visualizations, 189-190
personalized scripts
   changing habits, 139-141
   childbirth, 250-252
   fear of dentists, 277-278
   learning to spell, 148-150
   quitting smoking, 107-109
   sleep, 80-81
   weight-loss, 94-96
   writing, 341
       audio tapes, 353-355
      parts of, 346-350
       sentences, 342-345
```

```
stories, 351-352
phobias, stopping with hypnosis, 131-135
placebo effect (pain control), 291-293
politics of hypnosis, 362-363
portion control (diets), 93
positron emission tomography, 7
posthypnotic suggestions, 39
posthypnotic amnesia (children and hypnosis), 212
pregnancy
   blood pressure, lowering, 245
   childbirth (personalized scripts), 250-252
   getting pregnant, 241-243
   giving birth
       delivery techniques, 248-249
       preparing for, 245-248
   late babies (inducing labor), 249-250
   nausea, stopping, 243-244
   new baby at home (sleep deprivation), 252-253
   premature birth, stopping, 244
   weight, controlling, 245
premature birth, stopping, 244
preventing addictions with hypnosis, 124-125
procedures (medical)
   emergency medicine, 230-232
   nurses, 232-234
   preparing for, 227-230
processes (how hypnosis works), 11
   quiz, 13-15
   reframing, 12-13
professional hypnotists, 359
progressive relaxation (self-hypnosis), 339-340
psychiatrists as hypnotists, 358
```

```
psychologists as hypnotists, 358
psychotherapists as hypnotists, 359
psychotherapy vs. hypnosis, 6
public speaking, 164-165
Q
quitting smoking, 101
   acupuncture, 105
   aversions, 106
   cold turkey, 103
   distractions, 104-105
   patches, 105
   personalized scripts, 107-109
   plans for, 106-107
   tracking your smoking, 102-103
R
rapid inductions (fear of dentists), 272
reading scripts, 37-38
   familiar words, 38-39
reawakening, 40
recognizing
   effects of sessions, 25-26
   sleep deprivation, 71-72
       avoiding, 74-76
       awakening too early, 73
       improving sleep hygiene, 76-79
       nightmares, stopping, 79-80
       personalized sleep script, 80-81
       staying asleep, 72-73
recording sessions, 23
recovery from surgery, enhancing, 257
```

```
reducing stress, 4
reframing
   how hypnosis works, 12-13
   pain, 288
rehabilitation, 116
   hypnotic techniques, 236-237
reincarnation (remembering past lives), 311-313
   age regression, 313-314
   case studies, 320-323
   creating memories, 315-318
   dangers of, 319
   hidden memories, 318-319
   legal issues, 323-324
   remembering too much, 314-315
relationships
   friendships
       keeping friends, 178-180
       making friends, 174-178
       need for, 173-174
   social situations
       intimate gatherings, 180
       large crowds, 181
       shyness, dealing with, 182-185
       suggestions, 185
relaxing
   after surgery, 257
   before surgery, 256-257
   during surgery, 257
remembering
   forgotten feelings, 46-48
   past lives, 311-313
       age regression, 313-314
       case studies, 320-323
       creating memories, 315-318
       dangers of, 319
```

```
hidden memories, 318-319
       legal issues, 323-324
       remembering too much, 314-315
repeat sessions (lasting effects of suggestions), 22-23
research (preparing for self-hypnosis), 333-335
resources
   finding hypnotists (organizations), 365-366
   outside reading, 373-374
   Web sites, 371-372
resuming behaviors, 23
rituals, bedtime, establishing, 77-78
royal touch, 54
S
school
   classmates, dealing with, 152-154
   functioning in (selective mutism), 155-157
screening audiences (stage hypnotists), 299-300
   enthusiastic volunteers, 301-303
scripts, 31
   personalized
       changing habits, 139-141
       childbirth, 250-252
       fear of dentists, 277-278
       learning to spell, 148-150
       quitting smoking, 107-109
       sleep, 80-81
       weight-loss, 94-96
reading, 37-38
   familiar words, 38
   forced choices, 39
writing, 341
   audio tapes, 353-355
   parts of, 346-350
```

```
sentences, 342-345
       stories, 351-352
   see also suggestions
security blankets (children and hypnosis), 221-222
seeing the future, 41-42, 44
   age progression, 43
selective mutism, 155-157
self-hypnosis
   do-it-yourself inductions, 327, 336-337
       deepening, 338
       preparing for, 333-335
       progressive relaxation, 339-340
       reason for, 328-330
       reason to avoid, 330-333
   teaching children, 222-224
   value of, 355
self-medication with cigarettes, 99-100
sensations during hypnosis, 17-19
sentences (writing scripts), 342-345
sessions
   deepenings, 35
   effects, recognizing, 25-26
   hallucinations, 35-36
   inductions, 33-34
       confusion, 35
   interviews, 32
   reawakening, 40
   suggestions, 33
       familiar words, 38
       forced choices, 39
       posthypnotic, 39
       reading, 37-38
```

```
tape recording, 23
sex life
   attitudes, 199-201
   improving, 201-207
   sexual addictions, 208-209
shyness, dealing with, 182-185
sickle cell disease (pain control), 290
sleep
   amounts needed, 70
   deprivation
       avoiding, 74-81
       awakening too early, 73
       new babies, 252-253
      reasons for, 69-70
      recognizing, 71-72
       staying asleep, 72-73
   hygiene, 74-75
       bedtime rituals, establishing, 77-78
       exercise, 75
       food effects, 76
       getting up at dawn, 75
      imagery, 78-79
       suggestions, 78
       visualizations, 76-77
   vs. hypnosis, 6-7
slowed bodily functions, 50-51
smoking (nicotine), 97-99
   quitting, 101-109
   self-medicating with, 99-100
social situations
   intimate gatherings, 180
   large crowds, 181
   shyness, dealing with, 182-185
   suggestions, 185
social workers as hypnotists, 358
```

```
spelling (learning to spell), 145-148
   classmates, dealing with, 152-154
   studying, 150-152
   suggestions, 148-150
sports (improving performance), 187-189
       case studies, 192-197
       suggestions for, 190-192
       visualizations, 189-190
stage hypnotists, 297-299
   dangers of stage hypnotism, 304
       lawsuits, 305
   fakery, 307-308
   groups, 305-307
   screening the audience, 299-300
       enthusiastic volunteers, 301-303
staying asleep, 72-73
staying hypnotized (deepening), 30-31
stopping nightmares, 79-80
stories (writing scripts), 351-352
stress
   avoiding, 369-370
   reducing, 4
studying (learning to spell), 150-152
subjects (ability to be hypnotized), 7-10
   quiz, 13-15
substance abuse (addictions)
   hypnotic techniques, 118-121
suggestibility tests, 299-303
suggestions
   dentists, fear of, 277-278
   embedded, 29-30
   for use in surgery, 262-263
       relief from anxiety, 263-264
      relief from bad memories, 264
```

how long they last, 22-23 improving sleep hygiene, 78

< previous page

page\_391

next page >

```
indirect, 138-139
   learning to spell, 148-150
   personalized scripts
       sleep, 80-81
       weight-loss, 94-96
   placing carefully
   (stopping bad habits), 137
   quitting smoking, 107-109
   session stages, 33
       familiar words, 38
       forced choices, 39
       posthypnotic, 39
       reading, 37-38
   social situations, 185
   sports performance, improving, 190-192
   writing your own scripts, 341
       audio tapes, 353-355
       parts of, 346-350
       sentences, 342-345
       stories, 351-352
surgery
   benefits of hypnosis, 264-266
   communicating during, 260-261
   relaxing
       after, 257
       before, 256-257
       during, 257
   suggestions to use, 262-263
       relief from anxiety, 263-264
       relief from bad memories, 264
   surgeons, talking to, 257-260
   thoughts affecting your body, 255-256
```

```
T
talking
   during hypnosis, 20-21
   public speaking, 164-165
   to teachers, 157-158
   to your surgeon, 257-260
       during surgery, 260-261
teachers, talking to, 157-158
techniques (suitability for you), 24-25
teeth, grinding of, stopping, 275-276
temptations (resuming behaviors), 23
theta waves, 7
time distortions, 50
tolerance for alcohol, 121-122
touch (laying on of hands), 54
tracking your smoking, 102-103
training schools (learning to hypnotize), 365
trances, getting stuck in, 22
transforming pain, 285-286
trauma, undoing, 45-46
treatment, types of, 359-360
   case studies, 361
trichotillomania, see hair-pulling
triggers (addictions), 117-118
U
undoing trauma, 45-46
V
visualizations
   improving sleep hygiene, 76-77
   pain control, 289
```

```
W
waking hypnosis, 244
warts, removing (hypnotic techniques), 236
Web sites, 371-372
weight
   controlling during pregnancy, 245
   losing
       eating habits, changing, 88-93
       genetics, 83-87
       personalized script, 94-96
words (familiar), 38
worrying, stopping with hypnosis, 130-131
writer's block, 166-167
writing scripts, 341
   audio tapes, 353-355
   parts of, 346-350
   sentences, 342-345
   stories, 351-352
```

## ABOUT THE AUTHOR

## About the Author

Roberta Temes, Ph.D., is Clinical Assistant Professor, Department of Psychiatry, at SUNY Health Science Center (Downstate Medical School) in Brooklyn, New York.

She's known as Dr. Roberta to the folks who listen to her hypnosis audiotapes and to the loyal readers of her "Ask Dr. Roberta" column in *True* Story magazine.

Dr. Roberta Temes maintains a private practice in hypnosis and psychotherapy in Brooklyn, New York, and she trayels the world conducting weekend hypnosis workshops and lecturing about hypnosis.

She's the author of four other books, including the prize-winning *Living* with an Empty Chair (1992, New Horizon Press), and she's the editor of the medical school textbook, *Medical Hypnosis* (1999, W. B. Saunders).

Learn more about Dr. Roberta Temes on her Web site: www.drroberta.com