Grzimek's Animal Life Encyclopedia

Second Edition

Grzimek's Animal Life Encyclopedia

Second Edition

Volume 15 Mammals IV

Devra G. Kleiman, Advisory Editor Valerius Geist, Advisory Editor Melissa C. McDade, Project Editor

Joseph E. Trumpey, Chief Scientific Illustrator



Michael Hutchins, Series Editor In association with the American Zoo and Aquarium Association







Grzimek's Animal Life Encyclopedia, Second Edition Volume 15: Mammals IV

Project Editor Melissa C. McDade

Editorial

Stacey Blachford, Deirdre S. Blanchfield, Madeline Harris, Christine Jeryan, Kate Kretschmann, Mark Springer, Ryan Thomason

© 2004 by Gale. Gale is an imprint of The Gale Group, Inc., a division of Thomson Learning Inc.

Gale and Design[®] and Thomson Learning[™] are trademarks used herein under license.

For more information contact The Gale Group, Inc. 27500 Drake Rd. Farmington Hills, MI 48331-3535 Or you can visit our Internet site at http://www.gale.com

ALL RIGHTS RESERVED

No part of this work covered by the copyright hereon may be reproduced or used in any form or by any means—graphic, electronic, or mechanical, including photocopying, recording, taping, Web distribution, or information storage retrieval systems—without the written permission of the publisher.

Indexing Services

Synapse, the Knowledge Link Corporation

Permissions Margaret Chamberlain

Imaging and Multimedia

Randy Bassett, Mary K. Grimes, Lezlie Light, Christine O'Bryan, Barbara Yarrow, Robyn V. Young

For permission to use material from this product, submit your request via Web at http://www.gale-edit.com/permissions, or you may download our Permissions Request form and submit your request by fax or mail to: The Gale Group, Inc., Permissions Department, 27500 Drake Road, Farmington Hills, MI, 4831-3535, Permissions hotline: 248-699-8074 or 800-877-4253, ext. 8006, Fax: 248-699-8074 or 800-762-4058.

Cover photo of humpback whale (*Megaptera novaeangliae*) by John Hyde, Bruce Coleman, Inc. Back cover photos of sea anemone by AP/Wide World Photos/University of Wisconsin-Superior; land snail, lionfish, golden frog, and green python by JLM Visuals; red-legged locust © 2001 Susan Sam; hornbill by Margaret F. Kinnaird; and tiger by Jeff Lepore/Photo Researchers. All reproduced by permission.

While every effort has been made to ensure the reliability of the information presented Product Design Tracey Rowens, Jennifer Wahi

Manufacturing

ISBN

Wendy Blurton, Dorothy Maki, Evi Seoud, Mary Beth Trimper

in this publication, The Gale Group, Inc. does not guarantee the accuracy of the data contained herein. The Gale Group, Inc. accepts no payment for listing; and inclusion in the publication of any organization, agency, institution, publication, service, or individual does not imply endorsement of the editors and publisher. Errors brought to the attention of the publisher and verified to the satisfaction of the publisher will be corrected in future editions.

> 0-7876-5362-4 (vols. 1–17 set) 0-7876-6573-8 (vols. 12–16 set) 0-7876-5788-3 (vol. 12) 0-7876-5789-1 (vol. 13) 0-7876-5790-5 (vol. 14) 0-7876-5791-3 (vol. 15) 0-7876-5792-1 (vol. 16)

This title is also available as an e-book. ISBN 0-7876-7750-7 (17-vol set) Contact your Gale sales representative for ordering information.

LIBRARY OF CONGRESS CATALOGING-IN-PUBLICATION DATA Grzimek, Bernhard. [Tierleben. English] Grzimek's animal life encyclopedia.- 2nd ed. v. cm. Includes bibliographical references. Contents: v. 1. Lower metazoans and lesser deuterosomes / Neil Schlager, editor - v. 2. Protostomes / Neil Schlager, editor - v. 3. Insects / Neil Schlager, editor - v. 4-5. Fishes I-II / Neil Schlager, editor vv. 6. Amphibians / Neil Schlager, editor - v. 7. Reptiles / Neil Schlager, editor - v. 8-11. Birds I-IV / Donna Olendorf, editor - v. 12-16. Mammals I-V / Melissa C. McDade, editor - v. 17. Cumulative index / Melissa C. McDade, editor. ISBN 0-7876-5362-4 (set hardcover : alk. paper) 1. Zoology-Encyclopedias. I. Title: Animal life encyclopedia. II. Schlager, Neil, 1966- III. Olendorf, Donna IV. McDade, Melissa C. V. American Zoo and Aquarium Association. VI. Title. OL7 G7813 2004 590'.3-dc21

2002003351

Printed in Canada 10 9 8 7 6 5 4 3 2 1

Recommended citation: *Grzimek's Animal Life Encyclopedia*, 2nd edition. Volumes 12–16, *Mammals I–V*, edited by Michael Hutchins, Devra G. Kleiman, Valerius Geist, and Melissa C. McDade. Farmington Hills, MI: Gale Group, 2003.

.

. . . .

Contents

Foreword	ix
How to use this book	xii
Advisory boards	xiv
Contributing writers	xvi
Contributing illustrators	XX

Volume 12: Mammals I

What is a mammal?
Ice Age giants
Contributions of molecular genetics to
phylogenetics
Structure and function
Adaptations for flight
Adaptations for aquatic life
Adaptations for subterranean life
Sensory systems, including echolocation
Life history and reproduction
Reproductive processes
Ecology
Nutritional adaptations
Distribution and biogeography129
Behavior
Cognition and intelligence
Migration
Mammals and humans: Domestication and
commensals 171
Mammals and humans: Mammalian invasives and
pests
Mammals and humans: Field techniques for studying
mammals
Mammals and humans: Mammals in zoos 203
Conservation
Order MONOTREMATA
Monotremes
Family: Echidnas
Family: Duck-billed platypus
Order DIDELPHIMORPHIA
New World opossums
Family: New World opossums

Order PAUCITUBERCULATA Shrew opossums Family: Shrew opossums	267
Order MICROBIOTHERIA Monitos del monte Family: Monitos del monte	273
Order DASYUROMORPHIA Australasian carnivorous marsupials Family: Marsupial mice and cats, Tasmanian devil Family: Numbat Family: Tasmanian wolves	287 303
For further reading Organizations Contributors to the first edition Glossary Mammals species list Geologic time scale Index	316 318 325 330 364
Volume 13: Mammals II Order PERAMELEMORPHIA Bandicoots and bilbies Family: Bandicoots	1 9
Subfamily: Bilbies Order NOTORYCTEMORPHIA Marsupial moles Family: Marsupial moles	
Order DIPROTODONTIA Koala, wombats, possums, wallabies, and kangaroos Family: Koalas Family: Wombats Family: Possums and cuscuses Family: Musky rat-kangaroos Family: Rat-kangaroos Family: Wallabies and kangaroos	31 43 51 57 69 73 83
Family: Pygmy possums Family: Ringtail and greater gliding possums	

Contents

Family: Honey possums	135
Family: Feather-tailed possums	139
Order XENARTHRA	
Sloths, anteaters, and armadillos	147
Family: West Indian sloths and two-toed tree	
sloths	155
Family: Three-toed tree sloths	
Family: Anteaters	171
Family: Armadillos	181
Order INSECTIVORA	
Insectivores	193
Family: Gymnures and hedgehogs	
Family: Golden moles	
Family: Tenrecs	
Family: Solenodons	
Family: Extinct West Indian shrews	
Family: Shrews	
I: Red-toothed shrews	247
II: White-toothed shrews	265
Family: Moles, shrew moles, and desmans	279
Order SCANDENTIA	
Tree shrews	
Family: Tree shrews	289
	-0/
Order DERMOPTERA	
Colugos Family: Colugos	200
	299
Order CHIROPTERA	
Bats	307
Family: Old World fruit bats	
I: Pteropus	
II: All other genera	
Family: Mouse-tailed bats	351
Family: Sac-winged bats, sheath-tailed bats,	255
and ghost bats	
Family: Kitti's hog-nosed bats	
Family: Slit-faced bats	
Family: False vampire bats	
Family: Horseshoe bats Family: Old World leaf-nosed bats	
Family: Old World leaf-nosed bats	
Family: Moustached bats	
Family: Bulldog bats	
Family: New Zealand short-tailed bats	
Family: Funnel-eared bats	
Family: Smoky bats	
Family: Disk-winged bats	
Family: Old World sucker-tooted bats	
Family: Old World sucker-footed bats Family: Free-tailed bats and mastiff bats	105
Family: Free-tailed bats and mastiff bats	
Family: Free-tailed bats and mastiff bats Family: Vespertilionid bats	497
Family: Free-tailed bats and mastiff bats Family: Vespertilionid bats I: Vespertilioninae	
Family: Free-tailed bats and mastiff batsFamily: Vespertilionid batsI: VespertilioninaeII: Other subfamilies	519
Family: Free-tailed bats and mastiff batsFamily: Vespertilionid batsI: VespertilioninaeII: Other subfamiliesFor further reading	519 527
Family: Free-tailed bats and mastiff batsFamily: Vespertilionid batsI: VespertilioninaeII: Other subfamilies	519 527 532

Glossary	541
Mammals species list	
Geologic time scale	
Index	

Volume 14: Mammals III

Order PRIMATES	
Primates	1
Family: Lorises and pottos	13
Family: Bushbabies	23
Family: Dwarf lemurs and mouse lemurs	35
Family: Lemurs	47
Family: Avahis, sifakas, and indris	63
Family: Sportive lemurs	
Family: Aye-ayes	85
Family: Tarsiers	91
Family: New World monkeys	
I: Squirrel monkeys and capuchins	101
II: Marmosets, tamarins, and Goeldi's monkey	115
Family: Night monkeys	135
Family: Sakis, titis, and uakaris	143
Family: Howler monkeys and spider monkeys	155
Family: Old World monkeys	
I: Colobinae	171
II: Cercopithecinae	187
Family: Gibbons	207
Family: Great apes and humans	
I: Great apes	225
II: Humans	241
Order CARNIVORA	
Land and marine carnivores	255
Family: Dogs, wolves, coyotes, jackals, and	200
foxes	265
Dogs and cats	
Family: Bears	
Family: Raccoons and relatives	
Family: Weasels, badgers, skunks, and otters	
Family: Civets, genets, and linsangs	
Family: Mongooses and fossa	
Family: Aardwolf and hyenas	
Family: Cats	
Family: Eared seals, fur seals, and sea lions	
Family: Walruses	
Family: True seals	
•	
For further reading	
Organizations	
Contributors to the first edition	
Glossary	
Mammals species list	
Geologic time scale	
Index	491

Volume 15: Mammals IV

Order CETACEA	
Whales, dolphins, and porpoises	1
Family: Ganges and Indus dolphins	13

Family: Baijis 19
Family: Franciscana dolphins 23
Family: Botos 27
Family: Porpoises
Family: Dolphins 41
Family: Beaked whales
Family: Sperm whales 73
Family: Belugas and narwhals 81
Family: Gray whales
Family: Pygmy right whales 103
Family: Right whales and bowhead whales 107
Family: Rorquals 119
The ungulates
Ungulate domestication
Order TUBULIDENTATA Aardvarks
Family: Aardvarks
Order PROBOSCIDEA
Elephants
Family: Elephants161
Order HYRACOIDEA Hyraxes
Family: Hyraxes
Order SIRENIA
Dugongs, sea cows, and manatees
Family: Dugongs and sea cows
Family: Manatees
-
Order PERISSODACTYLA
Odd-toed ungulates
Family: Horses, zebras, and asses
Family: Tapirs
Family: Rhinoceroses
Order ARTIODACTYLA
Even-toed ungulates
Family: Pigs
Family: Peccaries
Family: Hippopotamuses
Family: Camels, guanacos, llamas, alpacas, and
vicuñas
Family: Chevrotains
Family: Deer
Subfamily: Musk deer
Subfamily: Muntjacs
Subfamily: Old World deer
Subfamily: Chinese water deer
Subfamily: New World deer
Family: Okapis and giraffes
Family: Pronghorn
For further reading
Organizations
Contributors to the first edition
Glossary
Mammals species list

Family: Capybaras40Family: Agoutis40'Family: Pacas41'Family: Tuco-tucos42Family: Octodonts43Family: Octodonts43Family: Chinchilla rats44Family: Spiny rats44Family: Hutias46Family: Giant hutias46Family: Coypus47	7 5 3 9 1 9
Family: Agoutis	7 5 3 9 1 9
Family: Agoutis	7 5 3 9 1
Family: Agoutis	7 5 3 3 9
Family: Agoutis	7 5 3 3
Family: Agoutis	7 5 3
Family: Agoutis	7 5
Family: Agoutis	7
Family: Agoutis	
	7
	l
Family: Cavies and maras	
Family: Pacaranas	
Family: Viscachas and chinchillas	
Family: New World porcupines	
Family: Old World porcupines	
Family: African mole-rats	
Family: Cane rats	
Family: Dassie rats	
Family: Dormice	
Family: Gundis	
Family: Springhares 30'	
Family: Scaly-tailed squirrels	
V: All others	
IV: South American rats and mice	
III: Old World rats and mice24	
II: Hamsters	
I: Voles and lemmings	5
Family: Rats, mice, and relatives	
Family: Birch mice, jumping mice, and jerboas 21	1
mice	
Family: Pocket mice, kangaroo rats, and kangaroo	
Family: Pocket gophers	5
Family: Beavers 17	
III: Tree squirrels 16	3
II: Ground squirrels	3
I: Flying squirrels	5
Family: Squirrels and relatives	
Family: Mountain beavers 13	
Rodents	1
Order RODENTIA	
Family: Pangolins	7
Pangolins	
Order PHOLIDOTA	
VI: Sheep, goats, and relatives	
V: Duikers	
IV: Dikdiks, beiras, grysboks, and steenboks	
III: Gazelles, springboks, and saiga antelopes	
and reedbucks	7
II. Harreneests wildeneests gemsnoks orvx	1
I: Kudus, buffaloes, and bison I II: Hartebeests, wildebeests, gemsboks, oryx,	1
I: Kudus, buffaloes, and bison 1	

Volume 16: Mammals V

Contents

Order LAGOMORPHA	
Pikas, rabbits, and hares	479
Family: Pikas	491
Family: Hares and rabbits	505
Order MACROSCELIDEA	
Sengis	
Family: Sengis	517

For further reading	533
Organizations	538
Contributors to the first edition	
Glossary	
Mammals species list	
Geologic time scale	586
Index	

Foreword

Earth is teeming with life. No one knows exactly how many distinct organisms inhabit our planet, but more than 5 million different species of animals and plants could exist, ranging from microscopic algae and bacteria to gigantic elephants, redwood trees and blue whales. Yet, throughout this wonderful tapestry of living creatures, there runs a single thread: Deoxyribonucleic acid or DNA. The existence of DNA, an elegant, twisted organic molecule that is the building block of all life, is perhaps the best evidence that all living organisms on this planet share a common ancestry. Our ancient connection to the living world may drive our curiosity, and perhaps also explain our seemingly insatiable desire for information about animals and nature. Noted zoologist, E. O. Wilson, recently coined the term "biophilia" to describe this phenomenon. The term is derived from the Greek bios meaning "life" and philos meaning "love." Wilson argues that we are human because of our innate affinity to and interest in the other organisms with which we share our planet. They are, as he says, "the matrix in which the human mind originated and is permanently rooted." To put it simply and metaphorically, our love for nature flows in our blood and is deeply engrained in both our psyche and cultural traditions.

Our own personal awakenings to the natural world are as diverse as humanity itself. I spent my early childhood in rural Iowa where nature was an integral part of my life. My father and I spent many hours collecting, identifying and studying local insects, amphibians and reptiles. These experiences had a significant impact on my early intellectual and even spiritual development. One event I can recall most vividly. I had collected a cocoon in a field near my home in early spring. The large, silky capsule was attached to a stick. I brought the cocoon back to my room and placed it in a jar on top of my dresser. I remember waking one morning and, there, perched on the tip of the stick was a large moth, slowly moving its delicate, light green wings in the early morning sunlight. It took my breath away. To my inexperienced eyes, it was one of the most beautiful things I had ever seen. I knew it was a moth, but did not know which species. Upon closer examination, I noticed two moon-like markings on the wings and also noted that the wings had long "tails", much like the ubiquitous tiger swallow-tail butterflies that visited the lilac bush in our backyard. Not wanting to suffer my ignorance any longer, I reached immediately for my Golden Guide to North

American Insects and searched through the section on moths and butterflies. It was a luna moth! My heart was pounding with the excitement of new knowledge as I ran to share the discovery with my parents.

I consider myself very fortunate to have made a living as a professional biologist and conservationist for the past 20 years. I've traveled to over 30 countries and six continents to study and photograph wildlife or to attend related conferences and meetings. Yet, each time I encounter a new and unusual animal or habitat my heart still races with the same excitement of my youth. If this is biophilia, then I certainly possess it, and it is my hope that others will experience it too. I am therefore extremely proud to have served as the series editor for the Gale Group's rewrite of Grzimek's Animal Life Encyclopedia, one of the best known and widely used reference works on the animal world. Grzimek's is a celebration of animals, a snapshot of our current knowledge of the Earth's incredible range of biological diversity. Although many other animal encyclopedias exist, Grzimek's Animal Life Encyclopedia remains unparalleled in its size and in the breadth of topics and organisms it covers.

The revision of these volumes could not come at a more opportune time. In fact, there is a desperate need for a deeper understanding and appreciation of our natural world. Many species are classified as threatened or endangered, and the situation is expected to get much worse before it gets better. Species extinction has always been part of the evolutionary history of life; some organisms adapt to changing circumstances and some do not. However, the current rate of species loss is now estimated to be 1,000-10,000 times the normal "background" rate of extinction since life began on Earth some 4 billion years ago. The primary factor responsible for this decline in biological diversity is the exponential growth of human populations, combined with peoples' unsustainable appetite for natural resources, such as land, water, minerals, oil, and timber. The world's human population now exceeds 6 billion, and even though the average birth rate has begun to decline, most demographers believe that the global human population will reach 8-10 billion in the next 50 years. Much of this projected growth will occur in developing countries in Central and South America, Asia and Africa-regions that are rich in unique biological diversity.

Foreword

Finding solutions to conservation challenges will not be easy in today's human-dominated world. A growing number of people live in urban settings and are becoming increasingly isolated from nature. They "hunt" in supermarkets and malls, live in apartments and houses, spend their time watching television and searching the World Wide Web. Children and adults must be taught to value biological diversity and the habitats that support it. Education is of prime importance now while we still have time to respond to the impending crisis. There still exist in many parts of the world large numbers of biological "hotspots"-places that are relatively unaffected by humans and which still contain a rich store of their original animal and plant life. These living repositories, along with selected populations of animals and plants held in professionally managed zoos, aquariums and botanical gardens, could provide the basis for restoring the planet's biological wealth and ecological health. This encyclopedia and the collective knowledge it represents can assist in educating people about animals and their ecological and cultural significance. Perhaps it will also assist others in making deeper connections to nature and spreading biophilia. Information on the conservation status, threats and efforts to preserve various species have been integrated into this revision. We have also included information on the cultural significance of animals, including their roles in art and religion.

It was over 30 years ago that Dr. Bernhard Grzimek, then director of the Frankfurt Zoo in Frankfurt, Germany, edited the first edition of Grzimek's Animal Life Encyclopedia. Dr. Grzimek was among the world's best known zoo directors and conservationists. He was a prolific author, publishing nine books. Among his contributions were: Serengeti Shall Not Die, Rhinos Belong to Everybody and He and I and the Elephants. Dr. Grzimek's career was remarkable. He was one of the first modern zoo or aquarium directors to understand the importance of zoo involvement in *in situ* conservation, that is, of their role in preserving wildlife in nature. During his tenure, Frankfurt Zoo became one of the leading western advocates and supporters of wildlife conservation in East Africa. Dr. Grzimek served as a Trustee of the National Parks Board of Uganda and Tanzania and assisted in the development of several protected areas. The film he made with his son Michael, Serengeti Shall Not Die, won the 1959 Oscar for best documentary.

Professor Grzimek has recently been criticized by some for his failure to consider the human element in wildlife conservation. He once wrote: "A national park must remain a primordial wilderness to be effective. No men, not even native ones, should live inside its borders." Such ideas, although considered politically incorrect by many, may in retrospect actually prove to be true. Human populations throughout Africa continue to grow exponentially, forcing wildlife into small islands of natural habitat surrounded by a sea of humanity. The illegal commercial bushmeat trade-the hunting of endangered wild animals for large scale human consumption-is pushing many species, including our closest relatives, the gorillas, bonobos and chimpanzees, to the brink of extinction. The trade is driven by widespread poverty and lack of economic alternatives. In order for some species to survive it will be necessary, as Grzimek suggested, to establish and enforce

While it is clear that modern conservation must take the needs of both wildlife and people into consideration, what will the quality of human life be if the collective impact of shortterm economic decisions is allowed to drive wildlife populations into irreversible extinction? Many rural populations living in areas of high biodiversity are dependent on wild animals as their major source of protein. In addition, wildlife tourism is the primary source of foreign currency in many developing countries and is critical to their financial and social stability. When this source of protein and income is gone, what will become of the local people? The loss of species is not only a conservation disaster; it also has the potential to be a human tragedy of immense proportions. Protected areas, such as national parks, and regulated hunting in areas outside of parks are the only solutions. What critics do not realize is that the fate of wildlife and people in developing countries is closely intertwined. Forests and savannas emptied of wildlife will result in hungry, desperate people, and will, in the longterm lead to extreme poverty and social instability. Dr. Grzimek's early contributions to conservation should be recognized, not only as benefiting wildlife, but as benefiting local people as well.

Dr. Grzimek's hope in publishing his Animal Life Encyclopedia was that it would "...disseminate knowledge of the animals and love for them", so that future generations would "...have an opportunity to live together with the great diversity of these magnificent creatures." As stated above, our goals in producing this updated and revised edition are similar. However, our challenges in producing this encyclopedia were more formidable. The volume of knowledge to be summarized is certainly much greater in the twenty-first century than it was in the 1970's and 80's. Scientists, both professional and amateur, have learned and published a great deal about the animal kingdom in the past three decades, and our understanding of biological and ecological theory has also progressed. Perhaps our greatest hurdle in producing this revision was to include the new information, while at the same time retaining some of the characteristics that have made Grzimek's Animal Life Encyclopedia so popular. We have therefore strived to retain the series' narrative style, while giving the information more organizational structure. Unlike the original Grzimek's, this updated version organizes information under specific topic areas, such as reproduction, behavior, ecology and so forth. In addition, the basic organizational structure is generally consistent from one volume to the next, regardless of the animal groups covered. This should make it easier for users to locate information more quickly and efficiently. Like the original Grzimek's, we have done our best to avoid any overly technical language that would make the work difficult to understand by non-biologists. When certain technical expressions were necessary, we have included explanations or clarifications.

Considering the vast array of knowledge that such a work represents, it would be impossible for any one zoologist to have completed these volumes. We have therefore sought specialists from various disciplines to write the sections with which they are most familiar. As with the original *Grzimek's*, we have engaged the best scholars available to serve as topic editors, writers, and consultants. There were some complaints about inaccuracies in the original English version that may have been due to mistakes or misinterpretation during the complicated translation process. However, unlike the original *Grzimek's*, which was translated from German, this revision has been completely re-written by English-speaking scientists. This work was truly a cooperative endeavor, and I thank all of those dedicated individuals who have written, edited, consulted, drawn, photographed, or contributed to its production in any way. The names of the topic editors, authors, and illustrators are presented in the list of contributors in each individual volume.

The overall structure of this reference work is based on the classification of animals into naturally related groups, a discipline known as taxonomy or biosystematics. Taxonomy is the science through which various organisms are discovered, identified, described, named, classified and catalogued. It should be noted that in preparing this volume we adopted what might be termed a conservative approach, relying primarily on traditional animal classification schemes. Taxonomy has always been a volatile field, with frequent arguments over the naming of or evolutionary relationships between various organisms. The advent of DNA fingerprinting and other advanced biochemical techniques has revolutionized the field and, not unexpectedly, has produced both advances and confusion. In producing these volumes, we have consulted with specialists to obtain the most up-to-date information possible, but knowing that new findings may result in changes at any time. When scientific controversy over the classification of a particular animal or group of animals existed, we did our best to point this out in the text.

Readers should note that it was impossible to include as much detail on some animal groups as was provided on others. For example, the marine and freshwater fish, with vast numbers of orders, families, and species, did not receive as detailed a treatment as did the birds and mammals. Due to practical and financial considerations, the publishers could provide only so much space for each animal group. In such cases, it was impossible to provide more than a broad overview and to feature a few selected examples for the purposes of illustration. To help compensate, we have provided a few key bibliographic references in each section to aid those interested in learning more. This is a common limitation in all reference works, but *Grzimek's Encyclopedia of Animal Life* is still the most comprehensive work of its kind.

I am indebted to the Gale Group, Inc. and Senior Editor Donna Olendorf for selecting me as Series Editor for this project. It was an honor to follow in the footsteps of Dr. Grzimek and to play a key role in the revision that still bears his name. Grzimek's Animal Life Encyclopedia is being published by the Gale Group, Inc. in affiliation with my employer, the American Zoo and Aquarium Association (AZA), and I would like to thank AZA Executive Director, Sydney J. Butler; AZA Past-President Ted Beattie (John G. Shedd Aquarium, Chicago, IL); and current AZA President, John Lewis (John Ball Zoological Garden, Grand Rapids, MI), for approving my participation. I would also like to thank AZA Conservation and Science Department Program Assistant, Michael Souza, for his assistance during the project. The AZA is a professional membership association, representing 215 accredited zoological parks and aquariums in North America. As Director/William Conway Chair, AZA Department of Conservation and Science, I feel that I am a philosophical descendant of Dr. Grzimek, whose many works I have collected and read. The zoo and aquarium profession has come a long way since the 1970s, due, in part, to innovative thinkers such as Dr. Grzimek. I hope this latest revision of his work will continue his extraordinary legacy.

> Silver Spring, Maryland, 2001 Michael Hutchins Series Editor

How to use this book

.

Gzimek's Animal Life Encyclopedia is an internationally prominent scientific reference compilation, first published in German in the late 1960s, under the editorship of zoologist Bernhard Grzimek (1909-1987). In a cooperative effort between Gale and the American Zoo and Aquarium Association, the series is being completely revised and updated for the first time in over 30 years. Gale is expanding the series from 13 to 17 volumes, commissioning new color images, and updating the information while also making the set easier to use. The order of revisions is:

Vol 8–11: Birds I–IV Vol 6: Amphibians Vol 7: Reptiles Vol 4–5: Fishes I–II Vol 12–16: Mammals I–V Vol 1: Lower Metazoans and Lesser Deuterostomes Vol 2: Protostomes Vol 3: Insects Vol 17: Cumulative Index

Organized by taxonomy

The overall structure of this reference work is based on the classification of animals into naturally related groups, a discipline known as taxonomy—the science through which various organisms are discovered, identified, described, named, classified, and catalogued. Starting with the simplest life forms, the lower metazoans and lesser deuterostomes, in volume 1, the series progresses through the more complex animal classes, culminating with the mammals in volumes 12–16. Volume 17 is a stand-alone cumulative index.

Organization of chapters within each volume reinforces the taxonomic hierarchy. In the case of the Mammals volumes, introductory chapters describe general characteristics of all organisms in these groups, followed by taxonomic chapters dedicated to Order, Family, or Subfamily. Species accounts appear at the end of the Family and Subfamily chapters To help the reader grasp the scientific arrangement, each type of chapter has a distinctive color and symbol:

• =Order Chapter (blue background)

• =Monotypic Order Chapter (green background)

=Family Chapter (yellow background)

\triangle =Subfamily Chapter (yellow background)

Introductory chapters have a loose structure, reminiscent of the first edition. While not strictly formatted, Order chapters are carefully structured to cover basic information about member families. Monotypic orders, comprised of a single family, utilize family chapter organization. Family and subfamily chapters are most tightly structured, following a prescribed format of standard rubrics that make information easy to find and understand. Family chapters typically include:

Thumbnail introduction Common name Scientific name Class Order Suborder Family Thumbnail description Size Number of genera, species Habitat Conservation status Main essav Evolution and systematics Physical characteristics Distribution Habitat Behavior Feeding ecology and diet Reproductive biology Conservation status Significance to humans Species accounts Common name Scientific name Subfamily Taxonomy Other common names Physical characteristics Distribution Habitat Behavior

Feeding ecology and diet Reproductive biology Conservation status Significance to humans Resources Books Periodicals Organizations Other

Color graphics enhance understanding

Grzimek's features approximately 3,000 color photos, including approximately 1,560 in five Mammals volumes; 3,500 total color maps, including nearly 550 in the Mammals volumes; and approximately 5,500 total color illustrations, including approximately 930 in the Mammals volumes. Each featured species of animal is accompanied by both a distribution map and an illustration.

All maps in *Grzimek's* were created specifically for the project by XNR Productions. Distribution information was provided by expert contributors and, if necessary, further researched at the University of Michigan Zoological Museum library. Maps are intended to show broad distribution, not definitive ranges.

All the color illustrations in *Grzimek's* were created specifically for the project by Michigan Science Art. Expert contributors recommended the species to be illustrated and provided feedback to the artists, who supplemented this information with authoritative references and animal skins from University of Michgan Zoological Museum library. In addition to species illustrations, *Grzimek's* features conceptual drawings that illustrate characteristic traits and behaviors.

About the contributors

The essays were written by scientists, professors, and other professionals. *Grzimek's* subject advisors reviewed the completed essays to insure consistency and accuracy.

Standards employed

In preparing these volumes, the editors adopted a conservative approach to taxonomy, relying on Wilson and Reeder's *Mammal Species of the World: a Taxonomic and Geographic Reference* (1993) as a guide. Systematics is a dynamic discipline in that new species are being discovered continuously, and new techniques (e.g., DNA sequencing) frequently result in changes in the hypothesized evolutionary relationships among various organisms. Consequently, controversy often exists regarding classification of a particular animal or group of animals; such differences are mentioned in the text.

Grzimek's has been designed with ready reference in mind and the editors have standardized information wherever feasible. For **Conservation status**, *Grzimek's* follows the IUCN Red List system, developed by its Species Survival Commission. The Red List provides the world's most comprehensive inventory of the global conservation status of plants and animals. Using a set of criteria to evaluate extinction risk, the IUCN recognizes the following categories: Extinct, Extinct in the Wild, Critically Endangered, Endangered, Vulnerable, Conservation Dependent, Near Threatened, Least Concern, and Data Deficient. For a complete explanation of each category, visit the IUCN web page at <http://www.iucn.org/>.

Advisory boards

.

Series advisor

Michael Hutchins, PhD Director of Conservation and Science/William Conway Chair American Zoo and Aquarium Association Silver Spring, Maryland

Subject advisors

Volume 1: Lower Metazoans and Lesser Deuterostomes

Dennis A. Thoney, PhD Director, Marine Laboratory & Facilities Humboldt State University Arcata, California

Volume 2: Protostomes

Sean F. Craig, PhD Assistant Professor, Department of Biological Sciences Humboldt State University Arcata, California

Dennis A. Thoney, PhD Director, Marine Laboratory & Facilities Humboldt State University Arcata, California

Volume 3: Insects

Arthur V. Evans, DSc Research Associate, Department of Entomology Smithsonian Institution Washington, DC

Rosser W. Garrison, PhD Research Associate, Department of Entomology Natural History Museum Los Angeles, California

Volumes 4-5: Fishes I- II

Paul V. Loiselle, PhD Curator, Freshwater Fishes New York Aquarium Brooklyn, New York Dennis A. Thoney, PhD Director, Marine Laboratory & Facilities Humboldt State University Arcata, California

Volume 6: Amphibians

William E. Duellman, PhD Curator of Herpetology Emeritus Natural History Museum and Biodiversity Research Center University of Kansas Lawrence, Kansas

Volume 7: Reptiles

James B. Murphy, DSc Smithsonian Research Associate Department of Herpetology National Zoological Park Washington, DC

Volumes 8–11: Birds I–IV

Walter J. Bock, PhD Permanent secretary, International Ornithological Congress Professor of Evolutionary Biology Department of Biological Sciences, Columbia University New York, New York

Jerome A. Jackson, PhD Program Director, Whitaker Center for Science, Mathematics, and Technology Education Florida Gulf Coast University Ft. Myers, Florida

Volumes 12–16: Mammals I–V

Valerius Geist, PhD Professor Emeritus of Environmental Science University of Calgary Calgary, Alberta Canada Devra G. Kleiman, PhD Smithsonian Research Associate National Zoological Park Washington, DC

Library advisors

James Bobick Head, Science & Technology Department Carnegie Library of Pittsburgh Pittsburgh, Pennsylvania

Linda L. Coates Associate Director of Libraries Zoological Society of San Diego Library San Diego, California

Lloyd Davidson, PhD Life Sciences bibliographer and head, Access Services Seeley G. Mudd Library for Science and Engineering Evanston, Illinois Thane Johnson Librarian Oklahoma City Zoo Oklahoma City, Oklahoma

Charles Jones Library Media Specialist Plymouth Salem High School Plymouth, Michigan

Ken Kister Reviewer/General Reference teacher Tampa, Florida

Richard Nagler Reference Librarian Oakland Community College Southfield Campus Southfield, Michigan

Roland Person Librarian, Science Division Morris Library Southern Illinois University Carbondale, Illinois

Contributing writers

.

Mammals I-V

Clarence L. Abercrombie, PhD Wofford College Spartanburg, South Carolina

Cleber J. R. Alho, PhD Departamento de Ecologia (retired) Universidade de Brasília Brasília, Brazil

Carlos Altuna, Lic Sección Etología Facultad de Ciencias Universidad de la República Oriental del Uruguay Montevideo, Uruguay

Anders Angerbjörn, PhD Department of Zoology Stockholm University Stockholm, Sweden

William Arthur Atkins Atkins Research and Consulting Normal, Illinois

Adrian A. Barnett, PhD Centre for Research in Evolutionary Anthropology School of Life Sciences University of Surrey Roehampton West Will, London United Kingdom

Leonid Baskin, PhD Institute of Ecology and Evolution Moscow, Russia

Paul J. J. Bates, PhD Harrison Institute Sevenoaks, Kent United Kingdom

Amy-Jane Beer, PhD Origin Natural Science York, United Kingdom Cynthia Berger, MS National Association of Science Writers

Richard E. Bodmer, PhD Durrell Institute of Conservation and Ecology University of Kent Canterbury, Kent United Kingdom

Daryl J. Boness, PhD National Zoological Park Smithsonian Institution Washington, DC

Justin S. Brashares, PhD Centre for Biodiversity Research University of British Columbia Vancouver, British Columbia Canada

Hynek Burda, PhD Department of General Zoology Faculty of Bio- and Geosciences University of Essen Essen, Germany

Susan Cachel, PhD Department of Anthropology Rutgers University New Brunswick, New Jersey

Alena Cervená, PhD Department of Zoology National Museum Prague Czech Republic

Jaroslav Cerveny, PhD Institute of Vertebrate Biology Czech Academy of Sciences Brno, Czech Republic

David J. Chivers, MA, PhD, ScD Head, Wildlife Research Group Department of Anatomy University of Cambridge Cambridge, United Kingdom

Jasmin Chua, MS Freelance Writer

Lee Curtis, MA Director of Promotions Far North Queensland Wildlife Rescue Association Far North Queensland, Australia

Guillermo D'Elía, PhD Departamento de Biología Animal Facultad de Ciencias Universidad de la República Montevideo, Uruguay

Tanya Dewey University of Michigan Museum of Zoology Ann Arbor, Michigan

Craig C. Downer, PhD Andean Tapir Fund Minden, Nevada

Amy E. Dunham Department of Ecology and Evolution State University of New York at Stony Brook

Stony Brook, New York

Stewart K. Eltringham, PhD Department of Zoology University of Cambridge Cambridge, United Kingdom.

Melville Brockett Fenton, PhD Department of Biology University of Western Ontario London, Ontario Canada

Kevin F. Fitzgerald, BS Freelance Science Writer South Windsor, Connecticut

Contributing writers

Theodore H. Fleming, PhD Department of Biology University of Miami Coral Gables, Florida Gabriel Francescoli, PhD Sección Etología Facultad de Ciencias Universidad de la República Oriental del Uruguay Montevideo, Uruguay Udo Gansloßer, PhD Department of Zoology Lehrstuhl I University of Erlangen-Nürnberg Fürth, Germany Valerius Geist, PhD Professor Emeritus of Environmental Science University of Calgary Calgary, Alberta Canada Roger Gentry, PhD **NOAA** Fisheries Marine Mammal Division Silver Spring, Maryland Kenneth C. Gold, PhD Chicago, Illinois Steve Goodman, PhD Field Museum of Natural History Chicago, Illinois and WWF Madagascar Programme Office Antananarivo, Madagascar Nicole L. Gottdenker St. Louis Zoo University of Missouri St. Louis, Missouri and The Charles Darwin Research Station Galápagos Islands, Ecuador Brian W. Grafton, PhD Department of Biological Sciences Kent State University Kent, Ohio Joel H. Grossman Freelance Writer Santa Monica, California Mark S. Hafner, PhD Lowery Professor and Curator of Mammals Museum of Natural Science and Department of Biological Sciences

Alton S. Harestad, PhD Faculty of Science Simon Fraser University Burnaby Vancouver, British Columbia Canada

Robin L. Hayes Bat Conservation of Michigan

Kristofer M. Helgen School of Earth and Environmental Sciences University of Adelaide Adelaide, Australia

Eckhard W. Heymann, PhD Department of Ethology and Ecology German Primate Center Göttingen, Germany

Hannah Hoag, MS Science Journalist

Hendrik Hoeck, PhD Max-Planck- Institut für Verhaltensphysiologie Seewiesen, Germany

David Holzman, BA Freelance Writer Journal Highlights Editor American Society for Microbiology

Rodney L. Honeycutt, PhD Departments of Wildlife and Fisheries Sciences and Biology and Faculty of Genetics Texas A&M University College Station, Texas

Ivan Horácek, Prof. RNDr, PhD Head of Vertebrate Zoology Charles University Prague Praha, Czech Republic

Brian Douglas Hoyle, PhD President, Square Rainbow Limited Bedford, Nova Scotia Canada

Graciela Izquierdo, PhD Sección Etología Facultad de Ciencias Universidad de la República Oriental del Uruguay Montevideo, Uruguay

Jennifer U. M. Jarvis, PhD Zoology Department University of Cape Town Rondebosch, South Africa Christopher Johnson, PhD Department of Zoology and Tropical Ecology James Cook University Townsville, Queensland Australia

Menna Jones, PhD University of Tasmania School of Zoology Hobart, Tasmania Australia

Mike J. R. Jordan, PhD Curator of Higher Vertebrates North of England Zoological Society Chester Zoo Upton, Chester United Kingdom

Corliss Karasov Science Writer Madison, Wisconsin

Tim Karels, PhD Department of Biological Sciences Auburn University Auburn, Alabama

Serge Larivière, PhD Delta Waterfowl Foundation Manitoba, Canada

Adrian Lister University College London London, United Kingdom

W. J. Loughry, PhD Department of Biology Valdosta State University Valdosta, Georgia

Geoff Lundie-Jenkins, PhD Queensland Parks and Wildlife Service Queensland, Australia

Peter W. W. Lurz, PhD Centre for Life Sciences Modelling School of Biology University of Newcastle Newcastle upon Tyne, United Kingdom

Colin D. MacLeod, PhD School of Biological Sciences (Zoology) University of Aberdeen Aberdeen, United Kingdom

James Malcolm, PhD Department of Biology University of Redlands Redlands, California

Louisiana State University

Baton Rouge, Louisiana

Contributing writers

David P. Mallon, PhD Glossop Derbyshire, United Kingdom Robert D. Martin, BA (Hons), DPhil, DSc Provost and Vice President Academic Affairs The Field Museum Chicago, Illinois Gary F. McCracken, PhD

Gary F. McCracken, PhD Department of Ecology and Evolutionary Biology University of Tennessee Knoxville, Tennessee

Colleen M. McDonough, PhD Department of Biology Valdosta State University Valdosta, Georgia

William J. McShea, PhD Department of Conservation Biology Conservation and Research Center Smithsonian National Zoological Park Washington, DC

Rodrigo A. Medellín, PhD Instituto de Ecología Universidad Nacional Autónoma de México Mexico City, Mexico

Leslie Ann Mertz, PhD Fish Lake Biological Program Wayne State University Detroit, Michigan

Gus Mills, PhD SAN Parks/Head Carnivore Conservation Group, EWT Skukuza, South Africa

Patricia D. Moehlman, PhD IUCN Equid Specialist Group

Paula Moreno, MS Texas A&M University at Galveston Marine Mammal Research Program Galveston, Texas

Virginia L. Naples, PhD Department of Biological Sciences Northern Illinois University DeKalb, Illinois

Ken B. Naugher, BS Conservation and Enrichment Programs Manager Montgomery Zoo Montgomery, Alabama Derek William Niemann, BA Royal Society for the Protection of Birds Sandy, Bedfordshire United Kingdom

Carsten Niemitz, PhD Professor of Human Biology Department of Human Biology and Anthropology Freie Universität Berlin Berlin, Germany

Daniel K. Odell, PhD Senior Research Biologist Hubbs-SeaWorld Research Institute Orlando, Florida

Bart O'Gara, PhD University of Montana (adjunct retired professor) Director, Conservation Force

Norman Owen-Smith, PhD Research Professor in African Ecology School of Animal, Plant and Environmental Sciences University of the Witwatersrand Johannesburg, South Africa

Malcolm Pearch, PhD Harrison Institute Sevenoaks, Kent United Kingdom

Kimberley A. Phillips, PhD Hiram College Hiram, Ohio

David M. Powell, PhD Research Associate Department of Conservation Biology Conservation and Research Center Smithsonian National Zoological Park Washington, DC

Jan A. Randall, PhD Department of Biology San Francisco State University San Francisco, California

Randall Reeves, PhD Okapi Wildlife Associates Hudson, Quebec Canada

Peggy Rismiller, PhD Visiting Research Fellow Department of Anatomical Sciences University of Adelaide Adelaide, Australia Konstantin A. Rogovin, PhD A.N. Severtsov Institute of Ecology and Evolution RAS Moscow, Russia

Randolph W. Rose, PhD School of Zoology University of Tasmania Hobart, Tasmania Australia

Frank Rosell Telemark University College Telemark, Norway

Gretel H. Schueller Science and Environmental Writer Burlington, Vermont

Bruce A. Schulte, PhD Department of Biology Georgia Southern University Statesboro, Georgia

John H. Seebeck, BSc, MSc, FAMS Australia

Melody Serena, PhD Conservation Biologist Australian Platypus Conservancy Whittlesea, Australia

David M. Shackleton, PhD Faculty of Agricultural of Sciences University of British Columbia Vancouver, British Columbia Canada

Robert W. Shumaker, PhD Iowa Primate Learning Sanctuary Des Moines, Iowa and Krasnow Institute at George Mason University Fairfax, Virginia

Andrew T. Smith, PhD School of Life Sciences Arizona State University Phoenix, Arizona

Karen B. Strier, PhD Department of Anthropology University of Wisconsin Madison, Wisconsin

Karyl B. Swartz, PhD Department of Psychology Lehman College of The City University of New York Bronx, New York

Bettina Tassino, MSc Sección Etología Facultad de Ciencias Universidad de la República Oriental del Uruguay Montevideo, Uruguay

Barry Taylor, PhD University of Natal Pietermaritzburg, South Africa

Jeanette Thomas, PhD Department of Biological Sciences Western Illinois University-Quad Cities Moline, Illinois

Ann Toon Arnside, Cumbria United Kingdom

Stephen B. Toon Arnside, Cumbria United Kingdom

Hernán Torres, PhD Santiago, Chile Rudi van Aarde, BSc (Hons), MSc, PhD Director and Chair of Conservation Ecology Research Unit University of Pretoria Pretoria, South Africa

Mac van der Merwe, PhD Mammal Research Institute University of Pretoria Pretoria, South Africa

Christian C. Voigt, PhD Research Group Evolutionary Ecology Leibniz-Institute for Zoo and Wildlife Research Berlin, Germany

Sue Wallace Freelance Writer Santa Rosa, California

Lindy Weilgart, PhD Department of Biology Dalhousie University Halifax, Nova Scotia Canada Randall S. Wells, PhD Chicago Zoological Society Mote Marine Laboratory Sarasota, Florida

Nathan S. Welton Freelance Science Writer Santa Barbara, California

Patricia Wright, PhD State University of New York at Stony Brook Stony Brook, New York

Marcus Young Owl, PhD Department of Anthropology and Department of Biological Sciences California State University Long Beach, California

Jan Zima, PhD Institute of Vertebrate Biology Academy of Sciences of the Czech Republic Brno, Czech Republic

Contributing illustrators

.

Drawings by Michigan Science Art

Joseph E. Trumpey, Director, AB, MFA Science Illustration, School of Art and Design, University of Michigan Wendy Baker, ADN, BFA Ryan Burkhalter, BFA, MFA Brian Cressman, BFA, MFA Emily S. Damstra, BFA, MFA Maggie Dongvillo, BFA Barbara Duperron, BFA, MFA Jarrod Erdody, BA, MFA Dan Erickson, BA, MS Patricia Ferrer, AB, BFA, MFA George Starr Hammond, BA, MS, PhD Gillian Harris, BA Jonathan Higgins, BFA, MFA

Maps by XNR Productions

Paul Exner, Chief cartographer XNR Productions, Madison, WI Tanya Buckingham Jon Daugherity Amanda Humphrey, BFA Emilia Kwiatkowski, BS, BFA Jacqueline Mahannah, BFA, MFA John Megahan, BA, BS, MS Michelle L. Meneghini, BFA, MFA Katie Nealis, BFA Laura E. Pabst, BFA Amanda Smith, BFA, MFA Christina St.Clair, BFA Bruce D. Worden, BFA Kristen Workman, BFA, MFA

Thanks are due to the University of Michigan, Museum of Zoology, which provided specimens that served as models for the images.

Laura Exner Andy Grosvold Cory Johnson Paula Robbins



Class Mammalia Order Cetacea Number of families 14 Number of genera, species 40 genera; 86 species

Photo: A spinner dolphin (*Stenella longirostris*) leaping in Hawaiian waters. (Photo by Animals Animals ©James Watt. Reproduced by permission.)



Introduction

Linnaeus originally assigned the name Cete to the order of mammals consisting of whales, dolphins, and porpoises. The term is derived from the classical noun *cetos*, meaning a large sea creature. Linnaeus conceived Cete to be the sole member of the group Mutica, one of his three primary subdivisions of placental mammals. The term Cetacea is the plural of *cetos* and was coined by Brisson in 1762. The study of cetaceans has come to be known as cetology, those who practice it as cetologists.

The lines of demarcation between the living cetaceans and other orders of mammals are firmly drawn, and there is no ambiguity. Similarly, the two living suborders of Cetacea are unequivocally distinct from each other, but also monophyletic; that is, derived from a common ancestor. The Mysticeti, or baleen whales, and Odontoceti, or toothed whales, differ fundamentally in the ways that the bones of their skulls have become "telescoped." The mysticete skull features a large, bony, broad, and flat upper jaw, which thrusts back under the eye region. In contrast, the main bones of the odontocete upper jaw thrust back and upward over the eye sockets, extending across the front of the braincase. Mysticetes have baleen and no teeth as adults, and they have paired blowholes (nostrils). Odontocetes, in contrast, have teeth and no baleen (in some species, many or most of the teeth are unerupted and non-functional, however), and a single blowhole. A major additional factor in the anatomical divergence of the two groups is the development in odontocetes of a sophisticated echolocation system, which has required various unique anatomical specializations for producing, receiving, and processing sound. Mysticetes generally lack the enlarged facial muscles and nasal sacs that characterize odontocetes.

Below the level of suborder, many different approaches to classification have been proposed, involving varying numbers and combinations of infraorders, superfamilies, families, and subfamilies. For simplicity here and in what follows, only families, genera, and species are considered. The present-day consensus among cetologists is that there are four extant families, six genera, and at least 14 species of mysticetes, and ten families, 34 genera, and about 72 species of odontocetes. These numbers will inevitably change as larger samples become available and as more sophisticated analytical methods are applied. It is instructive that no less than five "new" species of cetaceans have been described over the past 15 years, including two mysticetes (Antarctic minke whale, Balaenoptera bonaerensis, and pygmy Bryde's whale, Balaenoptera edeni) and three odontocetes (pygmy beaked whale, Mesoplodon peruvianus, spade-toothed whale, Mesoplodon traversii, and Perrin's beaked whale, Mesoplodon perrini). Some of these represent the formal recognition and description of species long known to exist, but others are genuine discoveries. More of both types of developments are to be expected.

Vernacular uses of the terms whale, dolphin, and porpoise have always been complicated and, occasionally, confusing. All baleen-bearing cetaceans are considered whales, but any of the three terms can be applied to toothed cetaceans, depending upon a number of factors. Body size is a useful, but not definitive, basis for distinguishing whales from dolphins and porpoises. In general, cetaceans with adult lengths greater than about 9 ft (2.8 m) are called whales, but some "whales" (e.g., dwarf sperm and melon-headed; Kogia sima and Peponocephala electra, respectively) do not grow that large and some dolphins (e.g., Risso's and common bottlenosed; Grampus griseus and Tursiops truncatus, respectively) can grow larger. There is considerable overlap in body size between dolphins and porpoises as well. Strictly speaking, the term porpoise should be reserved for members of the family Phocoenidae, all of which are relatively small (maximum length less than 8



The Atlantic spotted dolphin (*Stenella frontalis*) is very active at the water's surface. (Photo by François Gohier/Photo Researchers, Inc. Reproduced by permission.)

ft [2.5 m]) and have numerous small, spatulate (spade-shaped) teeth. The proclivity of seafarers and fishers to apply the term "porpoise" (singular and plural) to any small cetacean that they encounter has led to its rather loose application to marine dolphins by scientists as well. It is occasionally suggested that porpoises can be distinguished from dolphins by their lack of a pronounced beak (the elongated anterior portion of the skull that includes both the upper and lower jaw), but a number of dolphins are at least as blunt-headed as any porpoise. In fact, there is no strict definition of "dolphin," as the term is equally valid for species as diverse as the very longbeaked, bizarre-looking river dolphins (superfamily Platanistoidea), the round-headed "blackfish" (pilot, false killer, and pygmy killer whales; Globicephala spp., Pseudorca crassidens, and Feresa attenuata, respectively), and the archetypal bottlenosed and common dolphins (Tursiops spp. and Delphinus spp., respectively). One other variant that often finds its way into the popular lexicon is "great whales." In most contexts, those who use this term mean it to refer to all of the baleen whales plus the sperm whale (*Physeter macrocephalus*). In essence, the great whales are those that had great commercial value and therefore were seriously depleted by the whaling industry.

Evolution and systematics

Cetaceans are related to the hoofed mammals, or ungulates, and their ancestry is linked more or less closely to that of cows, horses, and hippopotamuses. Current thinking is that they are highly derived artiodactyls, with a particularly close evolutionary relationship to the hippos. The fossil record of cetacean ancestry dates back more than 50 million years to the early Eocene epoch. Most paleontologists agree that cetaceans arose from the Mesonychidae, an extinct family of primitive terrestrial mammals that inhabited North America, Europe, and Asia. Mesonychids can generally be described as cursorial (adapted for running) carrion feeders with large heads, powerful jaws, and five-toed feet with hoof-like claws. The transition from a wholly terrestrial to an amphibious existence is believed to have taken place initially in the Tethys Sea, a large, shallow, near-tropical seaway that extended from the present-day Mediterranean eastward to beyond the South Asian subcontinent. Most of the fossil evidence for this initial radiation of the stem or basal Cetacea, the extinct suborder Archaeoceti, has come from Eocene Tethys sediments in India, Pakistan, and Egypt, although some archaeocete material has also been found in Nigeria and Alabama (United States). The archaeocetes diversified between 45 and 53 million years ago (mya), and the group had spread into midtemperate waters by 40 mya, toward the end of the middle Eocene. More than 35 different species have been identified for the interval 35-53 mya, during which time archaic cetaceans had expanded from riverine and near-shore habitats and become adapted to occupy oceanic settings as well. Their eyes and kidneys had probably become capable of tolerating different salt balances, they may have lost much of their hair and begun to acquire blubber for insulation and fat storage, their underwater hearing capability had become enhanced, and they had probably developed nasal plugs to close the nostrils when diving. Presumably, they had also begun to move their tails in an up-and-down, rather than side-to-side, fashion for more efficient swimming.

Archaeocetes exhibited many features typical of living cetaceans, including an elongate upper jaw with bony nostrils set back from the tip, a broad shelf of bone above the eye, anteroposteriorly aligned incisors, and an enlarged mandibular canal on the inner side of the lower jaw. They had a dense outer ear bone, or tympanic bulla, and later forms had an expanded basicranial air sinus similar to that of modern cetaceans. A major difference between archaeocetes and the more derived cetaceans is that the archaeocete skull was not telescoped; that is, it did not have overlapping bony elements. Most, and possibly all, archaeocetes had external hind limbs. In some instances at least, they probably used all four limbs for locomotion both in water and on land. Although they are often depicted as having sinuous, almost eel-like bodies, the basic skeletal structures of most archaeocetes would have supported bodies not much different in overall design to those of living cetaceans.


Five families of Archaeoceti are recognized: Pakicetidae, the amphibious earliest cetaceans; Ambulocetidae, the walking whales; Remingtonocetidae, the gavial-convergent cetaceans (the gavial is a long-snouted, freshwater, fish-eating crocodilian of the south Asian subcontinent); Protocetidae, the first pelagic cetaceans; and Basilosauridae, the so-called zeuglodonts, referring to their complex, many-cusped teeth (the Greek *zugotos* means yoked or joined, and *odous*, of course, tooth). The most primitive archaeocete identified to date was *Nalacetus*, known mainly from isolated teeth. *Pakicetus*, another small, very early archaeocete, had eyes on top of its head, drank only fresh water (confirmed from oxygen isotope ratios in its tooth enamel), and was predominantly wolf- or hyena-like in appearance. The other families of archaeocetes had been largely supplanted by the zeuglodonts during the late Eocene.

Probably the best-known zeuglodont was *Basilosaurus*, or the "king lizard" (from the Greek *basileus* for king and *sauros* for lizard). This animal could be almost 70 ft (21 m) long and weighed at least 11,000 lb (5,000 kg). Its small head in relation to the long body made it appear truly serpentine. The front appendages had been modified into short, broad paddles, but were still hinged at the elbow; and the rear appendages had atrophied to nothing more than stumps. Basilosaurids may have had dorsal fins and horizontal tail flukes, and they were likely hairless, or nearly so. In short, *Basilosaurus* was well along the path to becoming what cetologists now think of as a whale.

The archaeocetes are replaced in the fossil record by odontocetes and mysticetes beginning in the Oligocene, about 38 mya. By approximately the middle of that epoch, the archaeocetes appear to have died out completely. The oldest known cetacean in the mysticete clade is Llanocetus denticrenatus, found in late Eocene rocks on the Antarctic Peninsula. This species' most characteristic feature was its series of lobed, widely spaced teeth, which were somewhat reminiscent of the teeth of the crabeater seal (Lobodon carcinophagus). Like the crabeater seal, L. denticrenatus was probably a filter feeder on krill-like invertebrates or possibly small schooling fish. At least four families of tooth-bearing mysticetes have been described from the Oligocene (24-38 mya). The transition leading to rudimentary baleen plates in the spaces between teeth probably occurred about 30 mya with the emergence of the Cetotheriidae, or primitive baleen-bearing mysticetes. It is a slight misconception to say that the presence of teeth is a diagnostic feature of Odontoceti, the so-called toothed whales, because all archaeocetes and some of the primitive fossil mysticetes also had teeth. Further, all of the modern baleenbearing mysticetes have teeth in the early fetal stages of their development.

Odontocetes also radiated rapidly and widely during the Oligocene, by the end of which there were more than 13 families and 50 species of cetaceans in the world's oceans. This diversity was probably driven by changes in foraging opportunities related to breakup of the southern supercontinent of Gondwana, opening of the Southern Ocean, and the consequent polar cooling and sharpening of latitudinal temperature gradients. Several of the early odontocete lineages failed to survive beyond the Miocene (5-23 mya). The shark-toothed dolphins (Squalodontidae), with their sharp, triangular, serrated teeth, were likely active carnivores, while the very longbeaked Eurhinodelphinidae, with their overhanging upper jaws and many small, conical teeth, were more like the dolphins that cetologists know today. Both of these groups had vanished from the fossil record, and others had dwindled to mere remnants, by the end of the Miocene.


The cetotheres radiated further during the Miocene (5-23 mya), with more than 20 genera in which the blowholes were positioned about as far back on the top of the head as they



A pilot whale (*Globicephala* sp.) in Roatan, Honduras. (Photo by Corp. F. Stuart Westmorland/Photo Researchers, Inc. Reproduced by permission.)

are in living mysticetes. Also, by the early Miocene, the two main branches of cetotheres were evident, one leading to the modern right whales (Balaenidae) and the other to the rorquals (Balaenopteridae) and gray whale (Eschrichtiidae). Gray whales do not appear in the fossil record until only about 100,000 years ago, and their ancestry is therefore particularly problematic. For their part, the odontocetes also experienced a major Miocene radiation. Beaked whale (Ziphiidae) fossils are common in marine sediments worldwide by 5–10 mya, and these include animals belonging to the modern genus *Mesoplodon*. Sperm whales in the family Physeteridae, similar in some important ways to the living species, were present by 22 mya.

Dolphins and porpoises as cetologists know them today also emerged in the Miocene, perhaps about 12 mya. The large, speciose odontocete family Delphinidae is one of the least resolved of the 14 extant cetacean families. In spite of fairly blatant external morphological differences among genera within the family, such as the globe-headed (pilot whales) versus long-beaked (common dolphins) dichotomy, the family's validity is supported by several lines of evidence. For ex-



A killer whale (*Orcinus orca*) shows its teeth. (Photo by Bruce Frisch/Photo Researchers, Inc. Reproduced by permission.)

ample, intergeneric hybrids have been observed for many delphinids both in captivity and in the wild, and all 17 included genera share the same basic skull architecture. Most of the morphological diversification within the family is related to body size and foraging structures such as rostral length and width, and the number, size, and form of the teeth. A recent phylogenetic analysis of the delphinids based on full cytochrome b gene sequences has revealed that certain of the genera may represent artificial assemblages of species and that extensive revision is needed at both the genus and subfamily levels.

One of the more high-profile and controversial issues in cetacean systematics that has arisen in recent years is the contention by some molecular biologists that sperm whales are more closely related to the baleen whales than to other odontocetes. However, this view has been refuted, contradicting as it does a host of morphological, paleontological, and even some other molecular evidence confirming that the odontocetes are a monophyletic group. As one expert summarized it, the proposed split linking sperm whales with mysticetes "would require morphological convergences and reversals of a magnitude that defies credibility."

Physical characteristics

The absolute range in body size is vastly greater for cetaceans than for any other mammalian order, from scarcely 5 ft (1.5 m) in length and 120 lb (55 kg) in weight for some dolphin and porpoise species to at least 110 ft (33 m) in length and 400,000 lb (180,000 kg) in weight for the Antarctic blue whale (Balaenoptera musculus). There is also considerable variation in morphology. Several species completely lack a dorsal fin (right whales and right whale dolphins, Balaenidae and Lissodelphis spp., respectively), others have only a hump or ridge (gray whale and Ganges river dolphin, Eschrichtius robustus and Platanista gangetica, respectively), and still others have a tall, prominent, even outsized dorsal fin (male killer whales and spectacled porpoises, Orcinus orca and Phocoena dioptrica, respectively). The very long, flexible pectoral flippers of the humpback whale (Megaptera novaeangliae) are in stark contrast to the small, rounded flippers of beaked whales (Ziphiidae) that fit into molded depressions on the sides of the body, so-called "flipper pockets." A cetacean's dorsal fin, like its tail flukes, has no bony support. The stiffness of these structures comes from tough fibrous tissue and, in the case of the flukes, tendons. The flippers, in contrast, are modified front limbs and therefore contain a full complement of arm and hand bones, which, however, are greatly compressed in length.

Body streamlining is obviously an essential feature of the cetacean form. The eyes are on the sides of the head and the blowhole, or blowholes, are on top. The paired blowholes on all living mysticetes are positioned in approximately the same place-at the back and in the center of the rostrum. The single blowhole of odontocetes can vary in both its appearance and placement, but in all species it is skewed to the left of the midline, thereby reflecting the sinistral skew of the underlying cranium. A sperm whale's blowhole is a deep slit at the very front of the top of the head, which makes its blow cant forward and to the left, allowing an observer to identify the species at a considerable distance. In most dolphins, the blowhole is much farther back on the head, approximately even with the eyes, and it appears as a round hole. However, the blowhole of the Ganges river dolphin is a longitudinal slit well back on the top of the head. Another extraordinary feature of this species is its vestigial eyes, which are tiny and effectively non-functional. Cetaceans have no external ear appendages, and all reproductive and excretory organs are concealed within the body. Both males and females have a navel, genital slit, and anus along the ventral midline, and females normally have, in addition, a small mammary slit on each side of the genital slit. Two small, rudimentary pelvic bones embedded in muscle are the only vestiges of hind limbs.


Cetaceans have compensated for their lack of fur or hair by acquiring an adipose-rich hypodermis, a dense endodermal layer of fat, called "blubber," which functions not only as extremely efficient insulation (a core body temperature of about 98.6°F [37°C] is maintained regardless of ambient conditions), but also as an energy depot. They also have a highly developed counter-current heat exchange system, with arteries completely surrounded by bundles of veins. This system is configured so that heat loss and retention are controlled largely through blood flow to the flippers, flukes, and dorsal fin, none of which has a thick layer of insulative blubber.

Distribution

Cetaceans inhabit all marine waters throughout the world, as well as several large rivers and associated freshwater systems in Asia and South America. Their distribution is limited at the poles only by solid ice coverage. Land, ice massifs, and more subtle features such as depth and temperature gradients, current boundaries, and zones of low productivity constitute the biogeographical barriers that separate species and populations. Competitive interactions have probably also helped to shape the global pattern of cetacean distribution. It is worth emphasizing that cetaceans even occur in all large semi-enclosed seas and gulfs, such as the Black, Red, Baltic, and Japan Seas, the Arabian Gulf, and Hudson Bay.

It is important to recognize that human activities have played a major role in determining the present-day global distribution of cetaceans. Although human actions are not known to have exterminated any cetacean species entirely, they have at least reduced certain species to levels at which they no longer play a significant role in the ecosystem. For example, bowhead whales (Balaena mysticetus) were conspicuous members of the marine fauna of the eastern Atlantic Arctic (Greenland and Barents Seas) before European commercial whalers arrived at the end of the sixteenth century. By the early twentieth century, only scattered individual bowheads remained. Gray whales were present in the North Atlantic Ocean until at least as recently as the seventeenth century but have been extinct there for more than 150 years and now occur only in the North Pacific Ocean. The disappearance of river dolphins from large segments of their range in the Indian subcontinent, Southeast Asia, and China is a well-documented result of deliberate killing, incidental mortality in fishing gear, and dam construction. Moreover, in the Antarctic and no doubt elsewhere, the severe depletion of blue, fin (Balaenoptera physalus), and humpback whales have probably changed the species composition and relative abundance of other high-order consumers. Although difficult to test, the hypothesis that minke whales (as well as crabeater seals and perhaps even some seabirds) increased and expanded their range as the larger krill-consuming whales were eliminated is at least plausible. Some scientists have also argued that sei whales (Balaenoptera borealis), as copepod specialists, were given a competitive advantage and thus proliferated in temperate regions as the numbers of copepod-eating right whales (Eubalaena spp.) were decimated. Again, this hypothesis is all but impossible to prove or disprove.

Generally speaking, human agency has not been responsible for the introduction of cetaceans into new areas of distribution; that is, made them into "alien invaders." However, a few relevant incidents have been documented. It was recently reported that one or more Indo-Pacific humpback dolphins (*Sousa chinensis*) had breached the Suez Canal, moving from the Red Sea into the Mediterranean Sea—a transoceanic switch facilitated by canal construction. On a few occasions, captive bottlenosed dolphins that originated in one ocean basin have escaped or been released into another basin, opening the possibility that an invasive species or genetic variant




The bottlenosed dolphin (*Tursiops truncatus*) is found worldwide, except in the polar regions of the world. (Photo by Tom Brakefield. Bruce Coleman, Inc. Reproduced by permission.)

could become established accidentally. Thus far, there has been no report of movement through the Panama Canal by a cetacean, but manatees (*Trichechus* spp.) have negotiated this route from the Atlantic to the Pacific during the last few decades of the twentieth century and into the early years of the twenty-first century.

Habitat

Three living families of cetaceans, Lipotidae, Iniidae, and Platanistidae, consist of dolphins that are obligate inhabitants of freshwater environments. The Iniidae, in particular, exhibit a remarkable ability to survive, indeed flourish, in habitat that seems unlikely for a cetacean. Amazon River dolphins, or botos (*Inia geoffrensis*), occupy both the large, turbid, "whitewater" rivers and the "black-water" streams and lake systems of Amazonia and Orinoquia, seasonally entering the flooded rainforest to forage among roots and vines. Some platanistids in the upper reaches of the Ganges River system live in relatively cool, clear, fast-flowing streams, while their relatives downriver occupy the wide, brown, slower-flowing channels



The false killer whale (*Pseudorca crassidens*) can be found in groups of up to several hundred individuals. (Photo by J. T. Wright. Bruce Coleman, Inc. Reproduced by permission.)

of the Gangetic plain. All river dolphins tend to be most abundant in counter-current eddies, where prey is more easily available and less energy is needed to maintain position.

Some delphinids (e.g., the tucuxi, *Sotalia fluviatilis*, and Irrawaddy dolphin, *Orcaella brevirostris*) and one species of porpoise (the finless porpoise, *Neophocaena phocaenoides*) are called "facultative" freshwater cetaceans because they have populations that live not only far up rivers and in freshwater lake systems, but also in marine coastal waters. Some of the other coastal small cetaceans, notably the humpback dolphins and the franciscana (*Sousa* spp. and *Pontoporia blainvillei*, respectively), tend to exist in greatest densities in portions of coastline with high volumes of continental runoff, that is, in and near large river mouths. Such areas are typically very productive.

Numerous cetacean species are best characterized as inhabitants of the continental shelf, and they are found mainly inside the 660 ft (200 m) depth contour. Among these, several of the great whales are strongly migratory, going from winter calving and breeding grounds in tropical waters to high-latitude feeding grounds in summer. Gray whales, for example, congregate in warm, shallow lagoons along the Pacific coast of Mexico's Baja California peninsula in winter, and many then travel close along the western North American coast for 4,600–6,200 mi (7,500–10,000 km) to shallow feeding grounds in the Bering and Chukchi Seas, only to return south again by approximately the same route to Mexico during the following autumn. Humpback whales are also longdistance migrators, congregating on shallow banks and reefs in tropical latitudes to give birth, nurse their young, and breed in winter, and moving to productive subpolar and polar waters to feed in summer. Some humpbacks cover 10,000 mi (16,000 km) in their annual round-trip migration. Unlike gray whales, they often strike out across expanses of deep water to get from one segment of habitat to another.

Still other cetacean species are pelagic, or "blue-water," animals, living along the steep contours of continental slopes, near the edges of offshore banks and seamounts, or in canyon areas where sharp depth gradients create beneficial foraging conditions. Some pelagic species forage in the deep scattering layer, a complex of organisms that migrate vertically in the water column, approaching to within about 650 ft (200 m) of the surface at night and descending to depths of 1,000 ft (300 m) during the day. Dolphins that are not especially deep divers take advantage of this phenomenon by resting and socializing during the day and foraging at night. The spinner dolphin (*Stenella longirostris*), for example, is one of the most widespread warmwater species of cetaceans. Many spinner populations centered on offshore islands or atolls move inshore to bays or reef-fringed lagoons during the day, then offshore at night to feed.

Behavior

The behavior of cetaceans, like so many other aspects of this diverse order, spans a wide range of characteristics. When at the surface, porpoises, beaked whales, and pygmy and dwarf sperm whales (Kogia breviceps and K. sima, respectively) are cryptic and undemonstrative. In contrast, some dolphin species are energetic and conspicuous, leaping high above the surface, spinning, somersaulting, and churning the water. Bow-riding species charm seafarers as they race toward a fast-moving boat and "hitch a ride" in the pressure wave. Some species live in small groups of 10 or fewer individuals and can be considered almost solitary, while others are among the most gregarious mammals. At both extremes, however, it is important to consider that appearances may not reveal the entire story. Given the fact that most cetacean communication is acoustic, not visual, it is possible that individuals and small groups maintain contact over large distances. Thus, the level of social integration may be much greater than an apparently "scattered" pattern of distribution implies. In this regard, the low-frequency calls of blue and fin whales can be heard at distances of hundreds of miles when entrained in deep sound channels.

Remarkably, even many of the earliest odontocetes appear to have been capable of echolocation; that is, able to use sound echoes for detection and navigation as a supplement to, or substitute for, vision. High-frequency clicks produced by the movement of recycled air within the diverticula, sacs, and valves of the nasal passages are projected into the environment via the melon (the lump of fatty tissue that forms an odontocete's "forehead"). These sounds reflect off objects and bounce back. The echoes are transmitted to the ears via the side of the face and pass through the thin wall of the mandible before reaching the ear region. The ear bones, iso-




A killer whale (Orcinus orca) spy-hopping in Tysfjord, Norway. (Photo by François Gohier/Photo Researchers, Inc. Reproduced by permission.)

lated in fat bodies, receive a given sound at different times, thus facilitating directional hearing. Although proven experimentally for only a few species, it is likely that all odontocetes echolocate. Mysticetes, in contrast, do not echolocate, although it has been speculated that bowhead whales may "read" the undersurface of sea ice, and thus assess the dimensions of a floe, for example, by listening to the reverberations of their calls. This would be a crude form of "echo-sensing." Besides their echolocation clicks, many odontocetes produce high-frequency whistles that are used to communicate. Some mysticetes produce patterned sequences of sounds that constitute "song" in a technical sense, and that are believed to function as sexual advertisement during the mating season.

The social structure of several odontocete species has been studied in detail. Killer whales, for example, have a society centered on matrilineal groups that coalesce to form pods of up to about 60 individuals. Pods are organized into clans, which are collections of pods with similar vocal dialects. Sperm whale social structure has been likened to that of elephants, with adult males roving between stable matrilineal pods on the tropical breeding grounds and becoming essentially solitary while on their high-latitude feeding grounds. Bottlenose dolphins live in fission-fusion societies in which group composition changes frequently as individuals join and leave. Nevertheless, calves stay with their mothers for several years, and in some areas males establish pair bonds that last for decades. The social systems of baleen whales are generally thought to be less complex and structured than those of toothed cetaceans.

Although it is widely assumed that whales are "gentle giants," there is considerable evidence of aggressive behavior in some species. Quite apart from the fact that killer whales regularly kill and eat mammalian prey, male Indo-Pacific bottlenosed dolphins (*Tursiops aduncus*) form coalitions to fight with other males and aggressively herd females; common bottlenosed dolphins occasionally kill harbor porpoises (*Phocoena phocoena*) for reasons not readily apparent; adult male beaked whales and narwhals (*Monodon monoceros*) engage in combat that results in extensive body scarring; and male humpback whales, while competing for access to an adult female on the breeding grounds, may engage in bouts of slashing and scraping that result in bleeding or abrasion of a competitor's head knobs and dorsal fin.

The diving abilities of cetaceans vary in relation to their ecology, distribution, and diet. Sperm whales can dive to depths in excess of 6,080 ft (1,853 m). Both they and bottle-nosed whales (*Hyperoodon* spp.) can remain submerged for well over an hour at a time, and they are known to feed near the bottom in very deep water. Mysticetes generally do not dive as deep, or for as long, although some are capable of staying down for half an hour or longer.



The boto (*Inia geoffrensis*), or Amazon River dolphin, is the largest of the river dolphins. (Photo by Gergory Ochocki/Photo Researchers, Inc. Reproduced by permission.)

Feeding ecology and diet

Cetaceans are generally regarded as apex predators, and even the baleen whales, which in many respects feed more like grazers than predators, are positioned relatively high on the trophic pyramid. With their specialized feeding apparatus, the baleen whales are all filter feeders although their actual strategies for collecting prey vary. The balaenids and the sei whale are skim feeders, meaning that they tend to swim steadily through the water, mouth open, allowing prey organisms (usually zooplankton) to be continuously filtered against the mat of baleen fringes on the inside of the mouth. At the end of a feeding run, the whale uses its massive tongue to sweep the food into the throat. It then resumes the food-gathering process. Balaenopterids other than the sei whale are gulp feeders, meaning that they take large volumes of seawater into the mouth, normally causing substantial distention of the throat (ventral grooves), then close the mouth and squeeze the water out through the baleen, trapping the prey inside the mouth and swallowing it. Skim feeders tend to have supple, finely fringed baleen, while gulp feeders have stiffer, coarser baleen. The diets of baleen whales range from the stenophagous habits of the blue whale, a krill (euphausiid) specialist, to the more euryphagous habits of the minke, humpback, and fin whales, which take zooplankton, schooling fish, and occasionally even squid.

organisms that includes fish of many sizes, from small (herring, capelin, sand lance) to medium (cod, salmon, halibut) to large (sharks and tuna), cephalopods (especially squid but also cuttlefish and octopus), shrimp, and crabs. Killer whales are the only cetaceans known to prey upon warm-blooded animals on a regular basis. Their diet can include everything from seabirds and sea turtles to seals, sea lions, sea otters, and fellow cetaceans. While the baleen whales often consume thousands or even millions of animals in a single feeding bout, odontocetes mainly catch one creature at a time. Those species with reduced dentition, notably most of the beaked whales (Ziphiidae), Risso's dolphin, the pilot whales, and narwhal, probably use suction to capture their prey, which are mostly squid. For the most part, prey is swallowed whole, although groups of rough-toothed dolphins (Steno bredanensis), for example, have been seen tearing chunks from large fish that they had apparently captured cooperatively. Killer whales obviously must bite pieces of flesh from their larger prey. In fact, when they kill a baleen whale, they typically consume the tongue, lips, and throat region first. One odontocete species, the boto, has differentiated dentition. Its rear teeth are flanged and molar-like, presumably so that hard-bodied prey such as armored catfish can be crushed before swallowing.

Toothed cetaceans also prey upon a very broad spectrum of

Reproductive biology

The reproductive and excretory organs are all concealed within the body. The male's retractile penis, similar anatomically to that of the bull, contains a great deal of tough, fibrous tissue. Erections apparently result at least in part from the elasticity of that tissue, which comes into play when the retractor muscles relax. The elongated testes lie within the abdominal cavity just behind the kidneys, rather than in an external scrotum. Female reproductive anatomy is basically similar to that of most other mammals, with the two ovaries in the same position as the male's testes. The ovaries of odontocetes are elongated and somewhat egg-shaped, while those of mysticetes are much more irregular in shape, studded with rounded protuberances. A unique aspect of cetacean reproductive anatomy is that the corpora albicantia; that is, the degenerated corpora lutea that follow ovulation remain evident throughout a female's life. This means that the ovaries provide a complete and permanent record of the animal's reproductive history, allowing scientists to count the number of times that ovulation (but not necessarily pregnancy) has occurred.

The reproductive strategies of cetaceans are generally typical of K-selected species; that is, ones that grow slowly, have relatively few offspring, live for a long time, and exhibit substantial parental involvement in the rearing of young. Even the harbor porpoise and franciscana, two of the fastest-maturing species, take at least several years to achieve sexual maturity, and they give birth to only one calf per year when in their prime. Some of the longer-lived social odontocetes take at least 10 years to mature, and they give birth at intervals of at least three years. The gestation period of sperm whales is 14-16 months, and although the calf may begin taking solid food before the end of its first year, it may continue to be suckled for at least five more years. The reproductive parameters of most odontocetes fall between those of the harbor porpoise and the sperm whale. Baleen whales generally mature before 10 years of age, have a gestation period of 10-14 months, a lactation period of six months to one year, and give birth at intervals of two to five years. Most species are migratory to a greater or lesser extent, and give birth and breed during the winter months in relatively low latitudes.

Conservation

Cetacean conservation emerged during the late twentieth century as one of the world's most highly publicized environmental issues. International focus on the decimation of the stocks of great whales portrayed the human capacity for greed and wanton destruction of natural resources like few other issues could have. The collapse of blue and fin whale stocks in the Antarctic, following as it did the sequential destruction of the stocks of right, bowhead, humpback, and gray whales in other oceans, finally brought serious international regulation to the commercial whaling industry. Having closed the fisheries for one species and stock after another, the International Whaling Commission (IWC) finally agreed in the 1980s to impose a global moratorium on commercial whaling, which remains in effect. Controversy continues, however, over Norway's ongoing commercial hunts for minke whales in the North Atlantic, and Japan's hunts for an expanding variety of



Humpback whale (*Megaptera novaeangliae*) spy-hopping in Alaska. (Photo by John Hyde. Bruce Coleman, Inc. Reproduced by permission.)

species in the western North Pacific and Antarctic. The hunts by Norway are legal because that country exercised its sovereign right to object to the moratorium in the first instance, and the Japanese hunts are justified through a loophole in the whaling convention that allows member states to issue national permits for "scientific" catches regardless of prohibitions in the IWC schedule.

The deliberate killing of whales, dolphins, and porpoises for meat and other products continues in many parts of the world, including Japan, where tens of thousands of small cetaceans are taken annually in addition to the "scientific" catch of minke and larger whales; the Faeroe Islands, where many hundreds of long-finned pilot whales and Atlantic white-sided dolphins (*Globicephala melas* and *Lagenorbynchus acutus*, respectively) are killed in most years; Greenland, where 160–180 minke whales and 10–15 fin whales are taken annually under the IWC's exemption for "aboriginal subsistence" whaling, as well as many hundreds of harbor porpoises, narwhals, and belugas (*Delphinapterus leucas*); and Canada, the United States (Alaska), and Russia (Chukotka), where thousands of belugas and narwhals, plus several hundred bowhead and gray whales, are killed each year in what are considered



The Pacific white-sided dolphin (*Lagenorhynchus obliquidens*) can be found in groups of several hundred. (Photo by JACANA Scientific Control/Jean Philippe Varin/Photo Researchers, Inc. Reproduced by permission.)

traditional hunts for "subsistence." While it is true that the absolute scale of the killing of great whales has declined with regulation over the last few decades of the twentieth century and into the early years of the twenty-first century, serious problems remain as many of the hunts for small cetaceans are inadequately regulated to ensure sustainability or permit recovery from depletion.

During the past several decades of the twentieth century and into the early twenty-first century, incidental mortality in fishing gear (so-called bycatch), especially in large-mesh gillnets, has become of paramount importance as a threat factor for cetaceans. Some species, notably the Critically Endangered vaquita (Phocoena sinus) and baiji (Lipotes vexillifer), have been driven close to extinction, and numerous populations of other cetacean species have been greatly depleted, as a result of interactions with fisheries. Efforts to reduce the scale of incidental mortality have centered on development, testing, and mandatory use of acoustic pingers to deter the animals from approaching nets; time and area fishery closures; and establishment of protected areas where high-risk fishing is forbidden. Another threat factor for some populations, and particularly for the Endangered North Atlantic right whale (Eubalaena glacialis) population off the North American east coast, is mortality from collisions with ships. Thus far, mitigation measures have consisted of reconfiguring the ship channels in southeastern Canada to reduce traffic in areas where right whales congregate during summer, and implementation of early-warning systems in portions of the U.S. East Coast where right whales and heavy ship traffic overlap.

Several other factors are of increasing concern: underwater noise, chemical contaminants, and climate change. The possibility that whales are disturbed by industrial noise (e.g., seismic testing, ocean drilling for oil and gas) has been a source of concern for decades, but recent evidence suggests that under certain circumstances, high-energy artificial sounds can actually cause lethal injuries to beaked whales. Pollution of the world's waterways and oceans has become recognized as a serious threat to many forms of life. Cetaceans and other marine mammals are no exception. Because they store large amounts of fat in their bodies, they tend to accumulate very high levels of lipophilic contaminants such as the organochlorines (e.g., PCB, DDT). Interestingly, heavy doses of these toxic chemicals are transmitted to first-born calves through the placenta and milk, which means that this ageclass within a cetacean population may be especially at risk. Finally, the rapid ongoing change in global climate is certain to have implications for cetaceans, as for other wildlife. Those species that live in high latitudes could be affected the most. Thinning of sea ice and melting of glaciers will certainly influence productivity and change the character of habitat in the Arctic and Antarctic. While some wild species could benefit, others are likely to be harmed.

Significance to humans

Cetaceans have been of great significance to humans for millennia, beginning when primitive coast-dwellers scavenged stranded carcasses for meat, blubber oil, and bone material. The flesh was eaten by people but also fed to domestic animals, most importantly sled dogs in the Arctic and Subarctic. Whale oil was burned to illuminate homes and footpaths, and in lamps to provide warmth. Bones of whales were used in the construction of dwellings and to manufacture tools and appliances. Baleen had many uses as well. Ironically, some early whalers in the Arctic fashioned sea anchors from woven baleen and attached them to harpoon lines to provide resistance for a harpooned whale trying to escape; they thus used a product obtained from one whale to help them capture another. Although the widespread, critical reliance upon whales for food, oil, and other products no longer applies, some aboriginal communities in the Arctic still consider whale hunting central to their identity and sustenance.

As early maritime communities in more temperate regions ventured into coastal waters and learned to capture cetaceans, they established markets to distribute and sell the oil and baleen (whalebone), giving rise to the global whaling industry, as mentioned earlier. The pursuit of whales was a motivating force in exploration and in the development of many remote regions. Whalers brought trade goods, diseases, firearms, and employment to the people they visited as they scoured the planet for their prey. They also enlisted crewmembers from island outposts like the Azores, Cape Verde Islands, and Hawaii, facilitating a diaspora of sorts. Even if unintended, the consequences of activities of whalers were often disastrous to local societies. An obvious example is the degree to which commercial whalers destroyed the stocks of whales, in some instances literally depriving indigenous people of an essential natural resource.

Whales and dolphins are popular, but high-maintenance and controversial, performers in captivity. Bottlenosed dolphins, belugas whales, and killer whales are the most common species in oceanaria, but numerous other species have been trained to perform as well. The captive display industry played a key role in raising awareness about these animals and in getting people to view them as both sentient and vulnerable. In fact, the killer whale's reputation was completely transformed once people had been exposed to several captive individuals. Ironically, oceanaria have now themselves become targets of protest by campaigners who view the keeping of cetaceans as unethical. Dolphins and small whales have also been the subjects of ex situ research of various kinds, including one program in Hawaii that focuses on developing ways for humans and dolphins to communicate with one another. Some success has been reported in efforts to treat autism by allowing patients to interact with captive dolphins, and lux-

Resources

Books

- Dizon, Andrew E., Susan J. Chivers, and William F. Perrin, eds. *Molecular Genetics of Marine Mammals*. Lawrence, KS: Society for Marine Mammalogy, 1997.
- Evans, Peter G. H., and Juan Antonio Raga, eds. *Marine Mammals: Biology and Conservation*. New York: Kluwer Academic/Plenum, 2001.
- Harrison, Richard, and M. M. Bryden, eds. Whales, Dolphins and Porpoises. New York: Facts on File, 1988.
- Hoelzel, A. Rus, ed. *Marine Mammal Biology: An Evolutionary Approach.* Oxford, U.K.: Blackwell Science, 2002.
- Mann, Janet, Richard C. Connor, Peter L. Tyack, and Hal Whitehead, eds. *Cetacean Societies: Field Studies of Dolphins and Whales.* Chicago: University of Chicago Press, 2000.
- Perrin, William F., Bernd Würsig, and J. G. M. Thewissen, eds. *Encyclopedia of Marine Mammals*. San Diego: Academic Press, 2002.
- Reeves, Randall R., Brent S. Stewart, Phillip J. Clapham, and James A. Powell. *National Audubon Society Guide to Marine Mammals of the World*. New York: Alfred A. Knopf, 2002.
- Reeves, Randall R., Brian D. Smith, Enrique A. Crespo, and Giuseppe Notarbartolo di Sciara. *Dolphins, Whales, and Porpoises: 2002–2010 Conservation Action Plan for the World's*

ury hotels in a number of tropical holiday destinations keep animals in sea pens and offer "swim-with-the-dolphin" options for guests. Finally, the U.S. Navy has, for decades, used trained dolphins and small toothed whales to locate and recover objects from the sea floor and participate in at-sea research of various kinds. There were reports during the 2003 invasion of Iraq that dolphins were being used by American forces to detect and help destroy mines in the Persian Gulf. The captive population of common bottlenosed dolphins in the United States is considered by some experts to be selfsustaining; that is, capable of replenishing itself without the need for more captures from the wild. In some respects, the domestication of this species may be at hand.

Cetaceans. Gland, Switzerland: International Union for Conservation of Nature and Natural Resources, 2003.

- J. E., Reynolds, III, and Sentiel A. Rommel, eds. *Biology of Marine Mammals.* Washington, DC: Smithsonian Institution Press, 1999.
- Rice, Dale W. Marine Mammals of the World: Systematics and Distribution. Lawrence, KS: Society for Marine Mammalogy, 1998.
- Ridgway, Sam H., and Richard Harrison, eds. *Handbook of Marine Mammals*. Vol. 3, *The Sirenians and Baleen Whales*. London: Academic Press, 1985.

- ——. Handbook of Marine Mammals, Vol. 6, The Sirenians and Baleen Whales. London: Academic Press, 1985.
- Twiss, John R. Jr., and Randall R. Reeves, eds. *Conservation and Management of Marine Mammals*. Washington, DC: Smithsonian Institution Press, 1999.

Randall Reeves, PhD

Ganges and Indus dolphins (Platanistidae)

Class Mammalia Order Cetacea Suborder Odontoceti

Family Platanistidae

Thumbnail description

Small gray dolphin with long beak, exposed interlocking teeth and tiny eyes; broad flippers and flukes

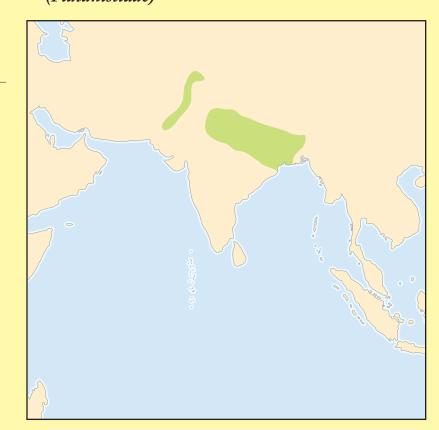
Size

Females 8.2 ft (2.5 m) and males 6.6 ft (2.0 m); 185.2 lb (84 kg)

Number of genera, species 1 genus; 1 species

Habitat Rivers and tributaries

Conservation status Endangered



Distribution Indus River in Pakistan; Ganges River drainage in India, Bangladesh, and Nepal

Evolution and systematics

This is the most primitive group of all river dolphins. It is closely related to five extinct families that were widely distributed during the Oligocene (34-24 million years ago [mya]) and Miocene (24-5 mya). Two fossils exist from the middle to late Miocene. Zarhachis and Pomatodelphis were found in marine environments in North America and Europe, but paleontological data are too scarce to establish when these marine ancestors first entered rivers. It is hypothesized that they inhabited the estuarine regions created during the rise of the sea level in the middle Miocene and survived in rivers as the waters regressed in the late Miocene. Different hypotheses have been advanced about their phylogeny. Placement between other river dolphins and Ziphiidae (beaked whales) or between Ziphiidae and Physeteridae (sperm whales) has gained considerable support from genetic and morphologic data.

Classification of this species at the family level is the least controversial of all river dolphins. It is the only species of family Platanistidae. It is grouped under superfamily Plastanistoidae with five fossil families: Prosqualondotidae, Squalondotidae, Squalodelphinidae, Waipatiidae, and Dalpiazinidae. Although *Platanista* from the Indus and Ganges drainages have been proposed to be different species, namely *Platanista* gangetica and *Platanista minor* (or *indi*), based on morphologic and biochemical analysis, currently they are considered a single species, *Platanista gangetica*. While differences in tail length between the Indus and Ganges dolphins has led some authors to consider two subspecies, *P. g. gangetica* and *P. g. minor*, genetic analysis has not resolved this issue.

The taxonomy for this species is *Plantanista gangetica* (Roxburgh, 1801), Hooghly River, Ganges River Delta. Other common names include: English: Blind river dolphin, susu; French: Plataniste du Gange, plataniste de l'Indus, sousou; Spanish: Delfín del Ganges, delfín del Indo.

Physical characteristics

The primitive appearance of the Ganges and Indus dolphin is unlike that of any other dolphin, even other river dolphins. The snout is elongated, about one-fifth of the body, and widens towards the tip. The anterior teeth are larger and exposed, especially close to the tip. The dorsal fin is merely a small hump close to the rear of the bulky body. However, the flippers and



The Ganges and Indus dolphin (*Platanista gangetica*) is a solitary mammal and only uses about 5% of its sounds for communication. (Photo by Toby Sinclair/Naturepl.com. Reproduced by permission.)

fluke are relatively large. On top of the head, there is a longitudinal ridge. The blowhole is a longitudinal slit in contrast to a horizontal opening typical in dolphins. A wattle, forming several folds, adds to the species' ungainly appearance. Uniquely, the external ear sits below eye level. The eyes are tiny, smaller than the ear opening. The optical apparatus is underdeveloped and is thought to perceive only shades rather than images; hence, the name blind river dolphin. The skull is extremely asymmetrical compared to most odontocetes and has prominent facial inflections unseen in other dolphins. The neck is very long and, because of unfused vertebrae, flexible. The brain has the simplest cerebral cortex among odontocetes. Coloration is gray or brown, occasionally with a pinkish belly.

Distribution

Currently, the species is found in the Ganges/Brahmaputra/Megna and Karnapuli River systems and their tributaries in India, Bangladesh, and Nepal, and in Pakistan in the Indus River system. Previously, its range extended further upstream into several tributaries. In the Ganges River, the species no longer occurs beyond the Bijnor Barrage (gated dam), completed in 1984 with a loss of a 62-mi (100-km) segment of their habitat. In the Indus River, it does not inhabit the tributaries above Chasma, Trimmu, Sidhnai, and Islam Barrages, built from 1927 to 1971. Its southern range also has shrunk; the lower limit in the Indus River is the Kotri Barrage. Reduced precipitation may drastically affect their distribution, forcing the dolphins to leave smaller tributaries during the dry season.

Habitat


These dolphins occupy rivers and tributaries that run through hills (up to 820 ft [250 m] above sea level in Nepal) and plains, some with turbulent rapids and sharp meanders. River bends, mid-channel islands, or convergences of tributaries create eddy countercurrents, a preferred habitat for dolphins. Dolphins are found both in shallow and deep water and appear to favor 10–30 ft (3–9 m) depths. Water temperatures are 46.4–91.4°F (8–33°C). Dolphins have been seen at the mouths of the rivers that flow into the Bay of Bengal and are thought to disperse between the Ganges/ Bramahputra/Meghna and Karnaphuli/Sangua systems along the coast. This may occur during the monsoon when a freshwater plume from the river extends into coastal waters.

Behavior

A remarkable behavior is the dolphins' side swimming, with their tail slightly higher than the head, thought to be an adaptation to very shallow waters. Aerial behaviors are uncommon, leaping being performed mainly by calves. Surfacing usually occurs beak first, followed by the melon. Only the front of the body is exposed. This is a very vocal species, which produces pulsed sounds rather than whistles. For navigation and foraging, they use echolocation in place of vision. Mostly solitary, their mean group size is fewer than three individuals, although groups of 25–30 have been observed.

Feeding ecology and diet

They feed predominantly on benthic species, including reports of catfish, herring, carp, gobies, and mahseers. Invertebrates such as prawns and clams have also been found in their



Ganges and Indus dolphin (*Platanista gangetica*). (Illustration by Patricia Ferrer)



A Ganges and Indus river dolphin (Platanista gangetica) and fisherman, in India. (Photo by © Roland Seitre/Seapics.com. Reproduced by permission.)

stomach contents. In captivity, individual daily consumption varies from 1-3.3 lb (500–1,500 g). In the Brahmaputra River, they often feed in association with the river tern (*Sterna aurantia*), sightings of which may be used to help locate dolphins.

Reproductive biology

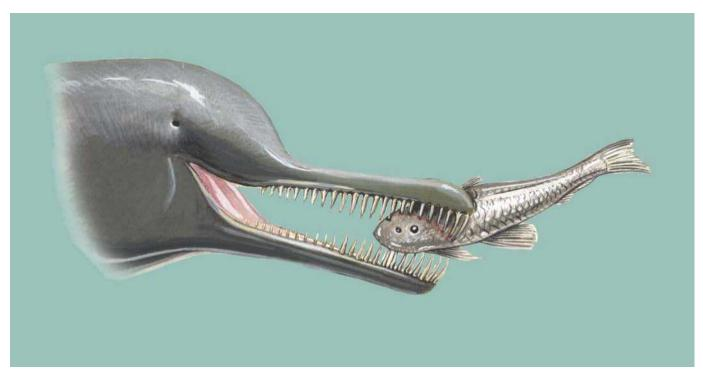
Sexual maturity is estimated at 10 years. Estimates of gestation range 8–11 months. Neonate length is estimated at 3 ft (1 m). Lactation may last from two months up to one year. Calving appears to occur throughout the year. Information on other reproductive parameters and mating behavior is scarce.

Conservation status

River dolphins are among the world's most threatened mammals. *P. gangetica* is the second most vulnerable river dolphin, being classified as Endangered. In the Indus River, it has lost a significant portion of its historical range. Subpopulations in Nepal and the Karnaphuli River in Bangladesh are believed to be close to extinction. In the Indus and Ganges River systems, respectively, it is estimated that only a few hundred and several thousand occur. Perhaps the worst threat is posed by nearly 100 water development projects such as dams, barrages, embankments, and dikes. The dams reduce downstream flow and, hence, eliminate periodic enrichment during flooding, reducing riverine productivity. Dams also disrupt seasonal migrations and spawning habitat of fishes. Over-fishing further aggravates this loss of prey. In addition, dams split dolphins into smaller groups, potentially reducing genetic diversity and compromising the long-term viability of populations.

Hunting of dolphins is another threat. Tribal people in the Bramahputra River, Nepal, and in parts of Bangladesh continue to hunt dolphins for meat and oil. Although the direct hunt has decreased following implementation of protective regulations in 1972, enforcement is ineffective and many fishermen are unaware of the laws. By-catch occurs mainly in gill nets and mosquito nets or *kapda jal* (very fine-meshed nets that are illegal). It is estimated that 90–160 dolphins are caught annually in monofilament gillnets in Sirajganj, a town near the Jamuna River. It is unclear whether these catches truly are accidental since the meat and oil are used as fish attractants.

The high human population density in this region, combined with poverty, also causes acute pollution problems from untreated sewage and agricultural run-off. There are few tox-



Ganges and Indus dolphins use their teeth to capture prey. (Illustration by Patricia Ferrer)

icological studies, but high concentrations of heavy metals were found in a river dolphin neonate from Bangladesh.

The Asian River Dolphin Committee has proposed better consideration of dam locations and monitoring of their impacts. It also recommended creation of artificial eddy countercurrents and "Managed Resource Protected Areas," where fisheries are conducted in a sustainable manner.

Significance to humans

Its oil has been valued as medicine for a variety of diseases (e.g., arthritis, rheumatism), as an aphrodisiac, and as an ointment for humans and livestock in India, Bangladesh, and Pakistan. It is also used as a fish attractant, and the meat is consumed in some regions. A common practice of fishermen in the Ganges and Bramahputra Rivers is to hang pieces of dolphin meat on the side of the boat and sprinkle the water with a mixture of oil and minced meat. In a site where 15–20 boats target dolphins for oil, it was estimated that about 20 dolphins are required annually for a fishery that operates only two months per year. There is a considerable demand for dolphin oil, especially in the catfish fishery in northeast India. Recent research shows, however, that fish scraps, freely available to fishermen, are equally effective as catfish bait. Thus, educating fishermen to use fish oil rather than dolphin oil may be a promising conservation measure.

Resources

Books

- Berta, Annaliesa, and James L. Sumich. *Marine Mammals Evolutionary Biology*. San Diego: Academic Press, 1999.
- Klinowska, Margaret. *Dolphins, Porpoises and Whales of the World.* Switzerland: International Union for the Conservation of Nature and Natural Resources (IUCN), 1991.
- Perrin, William F., Bernd Würsig, and J. G. M. Thewissen. *Encyclopedia of Marine Mammals.* San Diego: Academic Press, 2002.
- Pilleri, Giorgio. *Die Geheimnisse der Blinden Delphine*. Bern and Stuttgart: Hallwag Verlag, 1975.
- Ridgway, Sam H., and Richard J. Harrison. *Handbook of Marine Mammals*. Vol. 4. London: Academic Press, 1989.

Periodicals

- Cassens, I., et al. "Independent Adaptation to Riverine Habitats Allowed Survival of Ancient Cetacean Lineages." *Proceedings of the National Academy of Sciences* 97, no. 21 (2000): 11343–11347.
- Pilleri, Giorgio. "Ethology, Bioacoustics, and Behavior of *Platanista indi* in Captivity." *Investigations on Cetacea* VI (1976): 13–69.
- Sinha, Ravindra K. "An Alternative to Dolphin Oil as a Fish Attractant in the Ganges River System: Conservation of the Ganges River Dolphin." *Biological Conservation* 107 (2002): 253–257.

Resources

- Smith, Brian D. "River Dolphin in Bangladesh: Conservation and the Effects of Water Development." *Environmental Management* 22, no. 3 (1998): 323-335.
- Yang, G., K. Zhou, W. Ren, G. Ji, and S. Liu. "Molecular Systematics of River Dolphins Inferred From Complete Mitochondrial Cytochrome-B Gene Sequence." *Marine Mammal Science* 18, no. 1 (2002): 20–29.

Organizations

The World Conservation Union (IUCN). Rue Mauverney 28, Gland, 1196 Switzerland. Phone: 41 (22) 999-0000. Fax: 41 (22) 999-0000. E-mail: mail@iucn.org Web site: http://www.iucn.org

Other

- Reeves, Randall R., Brian D. Smith, and Toshio Kasuya. "Biology and Conservation of Freshwater Cetaceans in Asia." *The IUCN Species Survival Commission*. Switzerland and Cambridge: International Union for the Conservation of Nature and Natural Resources (IUCN), 2000.
- Reeves, Randall R., Stephen Leatherwood, and R. S. Lal Mohan. "A Future for Asian River Dolphins." *Report from a Seminar on the Conservation of River Dolphins in the Indian Subcontinent.* Bath, England: Whale and Dolphin Conservation Society, 1993.

Paula Moreno, MS



Class Mammalia Order Cetacea Suborder Odontoceti Family Lipotidae

Thumbnail description

Light-colored dolphin with robust body, small bluff head, tiny eyes set high on sides of head, long narrow beak slightly upturned at tip, bluntpeaked triangular dorsal fin, and broad flippers

Size

7.5-8.5 ft (2.3-2.5 m); 290-370 lb (130-170 kg)

Number of genera, species 1 genus; 1 species

Habitat Freshwater, rivers, and lakes

Conservation status Critically Endangered



Distribution

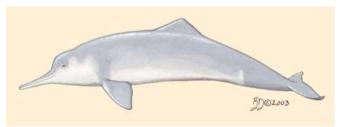
Yangtze River of China, from Three Gorges to the sea, including tributary lake systems

Evolution and systematics

Although the genus *Prolipotes* was assigned to a mandible fragment from the Miocene of China, Fordyce and Muizon considered this fossil specimen to be non-diagnostic and therefore incertae sedis. The only good fossil cranial material for a lipotid, belonging to the extremely long-beaked genus Parapontoporia, comes from the latest Miocene (6–8 million years ago [mya]) to Late Pliocene (2–4 mya) of Mexico and California. Based on the fact that lipotids are known only from the Northern Hemisphere, and there only from China (the living baiji) and western North America (the long-extinct *Parapontoporia*), it is provisionally assumed that the evolutionary history of Lipotidae took place in the North Pacific.

The genus *Lipotes* was traditionally classified in either of two families of long-beaked river dolphins—Platanistidae or Iniidae. In 1978 Zhou et al. proposed that it be assigned to a separate family, Lipotidae, on the basis of osteology and stomach anatomy. Although Barnes later placed *Lipotes* in a subfamily of Pontoporiidae, the current consensus supports placement of *Lipotes* and *Parapontoporia* in their own family, Lipotidae. Until recently, the four living genera of long-beaked "river dolphins"—*Platanista, Inia, Lipotes,* and *Pontoporia*—were lumped together in Simpson's superfamily Platanistoidea. However, it is now recognized that only *Platanista*, the Ganges and Indus dolphin of the south Asian subcontinent, belongs in that superfamily. Muizon has assigned *Lipotes* and *Parapontoporia* to the monofamilial superfamily Lipotoidea.

The taxonomy of this species is *Lipotes vexillifer* Miller, 1918, Tung Ting Lake, about 600 mi (965 km) up the Yangtze River, China. Other common names include: English: Chinese lake dolphin, white fin dolphin, French: Baiji, dauphin fluvia de Chine; Spanish: Baiji, delfín de China.



Baiji (Lipotes vexillifer). (Illustration by Barbara Duperron)

Physical characteristics

The baiji (*Lipotes vexillifer*) has a spindle-shaped, robust body, with a rounded, rather bluff melon (forehead) and a very long, narrow beak. The beak is often slightly upturned at the tip. There are 30–34 teeth in each of the upper jaws and 32–36 in the lower jaws. The eyes are small, regressed, and dark, situated high on the sides of the head. The ovalshaped blowhole is oriented longitudinally on top of the head, slightly left of the midline. The baiji's dorsal fin is low and triangular, its flippers broad and rounded at the tips.


The baiji's coloration is a subtle blend of gray, bluish gray, and white. Basically, the dorsal surfaces are gray or bluish gray, the ventral surfaces white or ashy white. A broad, irregular white stripe sweeps up onto each side ahead of the flipper, and two more brush strokes of white intrude onto the gray sides of the tail stock.

Distribution

The baiji is endemic to the Yangtze River of China. Its historical distribution extended for approximately 995 mi (1,600 km), from the Yangtze estuary upstream to the Three Gorges above Yichang (655 ft [200 m] above sea level). During floods, dolphins also entered the two large tributary lakes of the Yangtze—Dongting and Poyang. During the great flood of 1955, a few specimens were reported in the Fuchun River, which flows into the East China Sea to the south of the Yangtze mouth. In recent years, there have been no observations upstream of Shashi, which is about 93 mi (150 km) below the Gezhouba Dam, which in turn is about 30 mi (50 km) downstream of the Three Gorges.

Habitat

Within the Yangtze system, the baiji shows a strong preference for eddy countercurrents that form below meanders



A captive baiji (*Lipotes vexillifer*). (Photo by WANG Xiaoqiang and WANG Ding. Reproduced by permission.)



A baiji (*Lipotes vexillifer*) eating fish, in China. (Photo by © Roland Seitre/Seapics.com. Reproduced by permission.)

and channel convergences. Therefore, prime areas for finding these dolphins tend to be near sandbanks, just below islands, and where tributary streams enter or lakes connect with the main channel.

Behavior

There has been little opportunity to study the baiji's behavior in the wild, particularly over the last decade or two when just finding a few animals has been a major challenge. Group size ranges from two to seven; groups occasionally form temporary aggregations of 15–20. Although baiji generally do not breach or exhibit aerial activity of any sort, they typically expose the head and beak on the first surfacing after a dive. Dives can last one to two minutes. These dolphins are strong swimmers; several animals were observed to move 60 mi (100 km) upriver against the Yangtze's current in just three days.

Feeding ecology and diet

Based on stomach contents of wild dolphins as well as the behavior of captives, the baiji's diet it believed to consist entirely of small fish. It consumes a large variety of species, the only limitation appearing to be the size of its mouth and throat. Most fish eaten are less than 2.6 in (6.5 cm) long and weigh less than 9 oz (250 g). Fish are ingested whole and headfirst.



The baiji (Lipotes vexillifer) uses its long snout to unearth food at the water's bottom. (Photo by Thomas Jefferson. Reproduced by permission.)

Reproductive biology

Little is known because no observational research on baiji reproduction has been conducted. All that is known about the species' reproductive biology has come from examinations of specimens collected opportunistically, most of them killed incidentally in fishing gear. Females apparently become sexually mature at a body length greater than 6.5 ft (2 m). Males of approximately that length have mature, active testes. Single calves, about 3 ft (91 cm) long, are born mainly in spring, following gestation period of probably 10–11 months. Age at sexual maturation is about six (females) or seven (males) years.

Conservation status

The baiji is the most endangered species of cetacean, numbering only a few tens of individuals. It has probably been declining in abundance and range for a very long time, but there is little reliable information on absolute abundance or trends for any time period. Dolphins apparently were still common and widely distributed in the Yangtze when China's Great Leap Forward began in 1958. Intensive hunting for meat, oil, and leather ensued. Purchasing stations along the river received dead cetaceans from fishermen and supplied them to a central leather factory where bags and gloves were produced from baiji skin. A few hundred animals are believed

Grzimek's Animal Life Encyclopedia

to have survived as recently as the late 1970s, but the main threats—incidental mortality in fisheries, heavy vessel traffic, declining prey resources, and pollution—have continued unabated.

Since 1986, efforts have been made within China to develop "semi-natural reserves," with the intention of providing safe refuges for dolphins. These reserves were expected to provide opportunities for captive breeding and eventual restocking of the river. However, only one animal was captured—an adult female translocated to the Shishou Baiji Semi-natural Reserve near Wuhan in December 1995. She survived for six months, and during that time no effort was made to place her with the other captive baiji, a male that had been salvaged after becoming hooked and entangled in fishing line in 1980. This male died in 2002.

Despite full legal protection from deliberate harm since 1983, the baiji appears doomed. Its habitat has become thoroughly dominated by humans, and there is abundant evidence that intensive human use of the Yangtze is incompatible with the dolphin's survival.

Significance to humans

The baiji is characterized in Chinese folklore as "Goddess of the Yangtze." Legends and myths portray the dolphin as a friendly and beneficent creature, and it was long revered by fishing people along the Yangtze. Thus, the wanton killing of the late 1950s and 1960s went against traditional cultural norms and probably can be viewed as an aberration.

"Qi Qi," the male baiji held at the Wuhan Institute of Hydrobiology from 1980 to 2002, was a symbol of hope for the species. Most published baiji photographs and video footage

Resources

Books

- Chen, P. "Baiji Lipotes vexillifer Miller, 1918." In Handbook of Marine Mammals. Vol. 4, River Dolphins and the Larger Toothed Whales, edited by S. H. Ridgway and R. Harrison. London: Academic Press, 1989.
- de Muizon, C. "River Dolphins, Evolutionary History." In *Encyclopedia of Marine Mammals*, edited by W.F. Perrin, B. Würsig, and J. G. M. Thewissen. San Diego: Academic Press, 2002.
- Perrin, W. F., R. L. Brownell Jr., K. Zhou, and J. Liu, eds. Biology and Conservation of the River Dolphins: Occasional Papers of the IUCN Species Survival Commission No. 3. Gland, Switzerland: IUCN, 1989.
- Reeves, R. R., B. D. Smith, and T. Kasuya, eds. *Biology and Conservation of Freshwater Cetaceans in Asia: Occasional Papers of the IUCN Species Survival Commission No. 23.* Gland, Switzerland: IUCN, 2000.

depict "Qi Qi" in his tank. The symbolic importance of the baiji to aquatic conservation in China may be likened to that of the giant panda (*Ailuropoda melanoleuca*) to forest conservation. It appears, however, that the baiji will become extinct long before the giant panda, if for no other reason than because it has proven impossible to find, capture, and maintain significant numbers of these dolphins in captivity.

- Reeves, R. R., B. S. Stewart, P. J. Clapham, and J. A. Powell. National Audubon Society Guide to Marine Mammals of the World. New York: Alfred A. Knopf, 2002.
- Zhou, K. "Baiji *Lipotes vexillifer.*" In *Encyclopedia of Marine Mammals*, edited by W. F. Perrin, B. Würsig, and J.G.M. Thewissen. San Diego: Academic Press, 2002.
- Zhou, K., and Zhang, X. Baiji, the Yangtze River Dolphin and other Endangered Animals of China. Washington: Stone Wall Press, 1991.

Periodicals

- Zhou, K., J. Sun, A. Gao, and B. Würsig. "Baiji (*Lipotes vexillifer*) in the Lower Yangtze River: Movements, Numbers, Threats and Conservation Needs." *Aquatic Mammals* 24 (1998): 123–132.
- Zhou, K., W. Qian, and Y. Li. "Recent Advances in the Study of the Baiji, *Lipotes vexillifer.*" *Journal of Nanjing Normal College (Natural Sciences)* 1 (1978): 8–13.

Randall Reeves, PhD

Franciscana dolphins

(Pontoporiidae)

Class Mammalia Order Cetacea Suborder Odontoceti Family Pontoporiidae

Thumbnail description

Small gray or brown dolphin with very long and slender beak and prominent forehead; the flippers are broad with a squared trailing edge and the dorsal fin is triangular with a rounded tip

Size

Females 4.4–5.7 ft (1.34–1.74 m), males 4.1–5.2 ft (1.25–1.58 m); mature females weigh 75–117 lb (34–53 kg), males 64–94.8 lb (29–43 kg)

Number of genera, species

1 genus; 1 species

Habitat Temperate coastal waters and estuaries

Conservation status Data Deficient



Distribution

Central Atlantic waters of South America from Espírito Santo, Brazil (18°25'S) to Peninsula Valdés (42°35'S), Argentina

Evolution and systematics

Two fossils (*Pliopontes* and *Brachydelphis*), dating from early Pliocene and middle Miocene, were recovered from Peru. Uncertainty continues to surround the fossil *Parapontoporia*; some workers argue that it is similar to *Lipotes* (baiji) and include it in superfamily Lipotoidae.

Phylogenetic relationships continue to be debated. A consensus suggests a close association between the franciscana (*Pontoporia blainvillei*) and boto, or the Amazon River dolphin (*Inia geoffrensis*), forming a sister group of Delphinoidea (porpoises, monodontids, and marine dolphins). Thus, *P. blainvillei* is seen as distant from other river dolphins such as the Ganges and Indus river dolphin, *Platanista gangetica*.

Pontoporia blainvillei is the single member of the family Pontoporiidae. Together with *I. geoffrensis*, it forms the superfamily Inioidea. Classification of this species is still controversial. By some, it has been grouped with *Lipotes* in the family Pontoporidae, while other researchers combined the three species under the family Iniidae. The taxonomy for this species is *Pontoporia blainvillei* (Gervais and d'Orbigny, 1844), mouth of the Rio de La Plata near Montevideo, Uruguay. Other common names include: English: La Plata river dolphin; French: Dauphin de la Plata; Spanish: Delfín de la Plata, tonina.

Physical characteristics

Franciscana is one of the smallest cetaceans, not exceeding 5.2 ft (1.58 m) in males and 5.7 ft (1.74 m) in females. The most distinct feature is the long and slender beak, which in adults reaches 15% of the total length. The mouth line is straight, curving slightly upward at the ends. The forehead is prominent, particularly in juveniles. The dorsal fin is triangular with a rounded tip. The flippers are broad and truncated, while the flukes are crescent-shaped with a medial notch. Like other river dolphins, all the cervical vertebrae are separated, providing great flexibility. Coloration is dark gray or brown, lighter ventrally and on the lower flanks.



The franciscana dolphin (*Pontoporia blainvillei*) eats bottom-dwelling fish found with echolocation. Shown here is a close-up of its teeth. (Photo by Aníbal Parera. Reproduced by permission.)

The brain is the smallest among cetaceans (0.45–0.55 lb [205–250 g]).

Distribution

Franciscana occurs in the coastal central Atlantic waters of South America. Currently, it ranges from Espirito Santo in southeastern Brazil to Golfo Nuevo, Peninsula Valdés in Argentina. Although related to other river dolphin species, it is primarily a marine species. Franciscana is the only representative of the four river dolphins to inhabit marine waters. It is also known as La Plata River dolphin because the first described specimen was from the mouth of La Plata River in Uruguay.

Morphometrical and genetic differences between dolphins occurring south and north of Santa Catarina, Brazil, suggest the existence of at least two populations.

The range of franciscana overlaps, at least partially, with other small odontocete species such as the bottlenosed dolphin (*Tursiops truncatus*), dusky dolphin (*Lagenorhynchus obscurus*), tucuxi (*Sotalia fluviatilis*), and Burmeister's porpoise (*Phocoena spinipinnis*).

Habitat

Franciscana is found in coastal waters and estuaries, mainly in shallow waters less than 100 ft (30 m) deep and within 30 nautical miles (56 km) of shore. Occasionally, it is found fur-

24

ther offshore in waters up to 200 ft (60 m) deep. In much of its range, the water is very turbid. Franciscanas are often found in areas of high turbulence such as countercurrents and eddies.

Unlike the case in Brazilian waters, seasonal movements of franciscanas have been reported in Argentine waters, in which dolphins move offshore during the winter. Seasonality in Argentina has been attributed to the marked variation in water temperature (42.8–69.8°F [6–21°C]), in contrast to the more constant temperature in Brazilian waters (68–75.2°F [20–24°C]).

Behavior

Franciscana are found in small groups of one to 15 dolphins, typically fewer than six animals. Their social organization remains unknown, partly because these dolphins are difficult to detect and observe. They seem to avoid boats and spend very little time (4%) at the surface. Moreover, their coloration closely matches that of the murky waters they inhabit, and their surfacing behavior is very inconspicuous. Typically, the beak emerges first, followed by the head, then the body arches forward, exposing little more than the dorsal fin.

Franciscanas produce low- to high-frequency clicks that are associated with echolocation used for navigation and foraging.

Sevengill (*Notorlynchus cepedianus*) and hammerhead sharks (*Sphyrna* spp.), and possibly killer whales (*Orcinus orca*), are believed to be their only predators. However, direct attacks by these species have not been documented.

In parts of its range, feeding and breeding is more prevalent near shore. Tides may influence activity patterns. For example, feeding increases during high tide.


Feeding ecology and diet

Franciscanas have a diversified diet, consisting of at least 24 species of fish, cephalopods (e.g., squid, octopus), and, less importantly, crustaceans such as shrimp. The target fish species vary across their range, but mostly consist of demersal (bottom-dwelling) species. Common prey fish species belong to the families Sciaenidae (croakers, drums), Engraulidae (anchovies), and Batrachoididea (toadfishes). Prey is mostly juvenile fish, less than 3.9 in (10 cm) long.

Franciscana may engage in cooperative feeding by swimming in a circle in a coordinated manner, thus concentrating the fish in the center.

Reproductive biology

Sexual maturity is reached between two to five years in females and two to three years in males. Researchers have reported differences across its range of about one year in the age of sexual maturity of females: Uruguay (2.8 years), Brazil (3.7 years), and Argentina (4.5 years). However, more current data are needed for Uruguay to allow reliable comparisons,



Franciscana dolphin (*Pontoporia blainvillei*). (Illustration by Barbara Duperron)

since estimates there are based on data collected more than 25 years ago.

After 11 months of gestation, females give birth to one calf, whose length may range 2–2.6 ft (0.6–0.8 m). Lactation may last nine months, but calves may start feeding on prey as early as three months of age. Females may give birth every year or every other year. Calving is seasonal in some areas, occurring from September to December. In northern Brazil, calving occurs throughout the year.

Compared to most odontocetes, franciscana has a lower age of sexual maturity, shorter calving intervals, and a very short life span (estimated at 15 years for females and 18–20 years for males). Their mating system is unknown.

Conservation status

Franciscana is endemic to the southwest Atlantic. Sadly, it is the most rare, and among the most poorly understood, of the South American dolphins. Its distribution makes it particularly vulnerable to entanglements in gillnets used in coastal fisheries. It is one of the most threatened small cetaceans in the southwest Atlantic due to substantial incidental takes in fisheries. Entanglements occur both in surface and bottom gillnets. Gillnet fisheries target sharks, anchovies, and sciaenids, depending on the region. Incidental catches occur throughout its range but are of particular concern on the coasts of southern Brazil (Rio Grande do Sul) and Uruguay. In these areas, density of franciscana is estimated to be 1.8 dolphins per mi² $(0.7 \text{ dolphins per km}^2)$, and annual catches reach 550–1,500 dolphins. These takes correspond to an annual removal rate of 1-3.5% of the stock. It is estimated that a 2% rate of removal may not be sustainable for this population.

Despite the growing pressure resulting from the rapid expansion of the coastal fisheries, franciscana is classified as Data Deficient in the IUCN Red List. This is because estimates of abundance and incidental mortality are unavailable for its entire range. A recent study using population viability analysis (PVA) to model the impact of incidental catches in southern Brazil found that this population is decreasing. The same model predicted that if the current incidental catch level persists, this population could plummet to as little as 10% of its current abundance within 25 years.

National regulations in all three countries of its range prohibit hunting.

Significance to humans

Blubber of dolphins caught incidentally is occasionally used as bait in the longline shark fishery. However, franciscanas are not targeted for this purpose. In Uruguay, the blubber oil has been used in the tanning industry, and carcasses are discarded or used as fish flour.



The fin of a franciscana dolphin (*Pontoporia blainvillei*). (Photo by Aníbal Parera. Reproduced by permission.)

Resources

Books

- Klinowska, Margaret. Dolphins, Porpoises and Whales of the World. Switzerland: World Conservation Union (IUCN), 1991.
- Ridgway, Sam H., and Richard J. Harrison. *Handbook of Marine Mammals*. Vol. 4. London: Academic Press, 1989.

Periodicals

- Bordino, Pablo, Gustavo Thompson, and Miguel Iniguez. "Ecology and Behaviour of the Franciscana (*Pontoporia blainvillei*) in Bahia Anegada, Argentina." *Journal of Cetacean Research and Management* 1, no. 2 (1999): 213–222.
- Di Beneditto, Anna P. M., and Renata M. A. Ramos. "Biology and Conservation of the Franciscana (*Pontoporia blainvillei*) in the North of Rio de Janeiro State, Brazil." *Journal of Cetacean Research and Management* 3, no. 2 (2001): 185–192.
- Kinas, Paul G. "The Impact of Incidental Kills by Gillnets on the Franciscana Dolphin (*Pontoporia blainvillei*) in Southern Brazil." *Bulletin of Marine Science* 70, no. 2 (2002): 409–421.
- Nikaido, M., et al. "Retroposon Analysis of Major Cetacean Lineages: The Monophyly of Toothed Whales and the

Paraphyly of River Dolphins." *Proceedings of the National Academy of Sciences* 98, no. 13 (June 2001): 7384–7389.

Zhou, Kaiya. "Classification and Phylogeny of the Superfamily Platanistoidae, with Notes on Evidence of the Monophyly of the Cetacea." *Scientific Reports of the Whales Research Institute* 34 (1982): 93–108.

Organizations

- Grupo de Estudos de Mamiferos Aquaticos do Rio Grande do Sul (GEMARS). Rua Felipe Neri, 382/203, Porto Alegre, RS 90440-150 Brazil. Phone: (51) 335-2886. Fax: (51) 267-1667. E-mail: gemars@zaz.com.br
- United Nations Environmental Programme (UNEP). PO Box 30552, United Nations Avenue, Gigiri, Nairobi, Kenya. Phone: 254 (2) 621234. Fax: 254 (2) 624489. E-mail: eisinfo@unep.org Web site: http://www.unep.org
- The Whale and Dolphin Conservation Society (WDCS). 38 St Paul Street, Chippenham, Wiltshire, SN15 1LY United Kingdom. Phone: 44 (0) 1249-449500. Fax: 44 (0) 1249-449501. E-mail: info@wdcs.org Web site: http://www .wdcs.org>

Paula Moreno, MS



Class Mammalia Order Cetacea Suborder Odontoceti Family Iniidae

Thumbnail description

Pink or grayish dolphin with narrow, long beak and prominent forehead; long flippers and low dorsal crest

Size

Maximum length is 8.4 ft (2.55 m) for males and 6.6 ft (2 m) for females; weight is 345 lb (156.5 kg) for males and 217 lb (98.5 kg) for females

Number of genera, species

1 genus; 1 species

Habitat

Rivers, tributaries, floodplains, and inundated forests

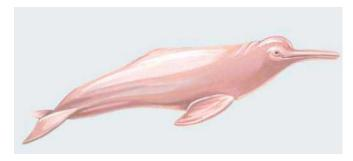
Conservation status Vulnerable



Distribution South America in the Orinoco and Amazon river systems

Evolution and systematics

Ischyrorhyncus, a fossil from the late Miocene found in Argentina, is a confirmed ancestor of *Inia geoffrensis* that was present in freshwater. Precisely how ancestors of boto entered the Amazon remains unsolved. Two theories posit the timing and origin of colonization in freshwater: one suggests an earlier colonization from the Pacific Ocean about 15 million years ago (mya), while the second proposes a more recent one (1.8–5 mya) from the Atlantic Ocean. In spite of contentious issues of phylogeny and taxonomy, a growing body of mor-



Boto (Inia geoffrensis). (Illustration by Patricia Ferrer)

phologic, genetic, and fossil evidence position *I. geoffrensis* closest to franciscana (*Pontoporia blainvillei*), and suggest that these two also are strongly related to Delphinoidea. Compared to other river dolphins, *I. geoffrensis* is the most recent taxa. Presently, *I. geoffrensis* is divided into three subspecies: *I. g. geoffrensis* (mainstem Amazon River); *I. g. boliviensis* (Amazon in eastern Bolivia); and *I. g. humboldtiana* (Orinoco River). This analysis is supported by morphologic studies and, in the case of the first two subspecies, also by molecular evidence.

The taxonomy for this species is *Inia geoffrensis* (Blainville, 1817), probably Upper Amazon. Other common names include: English: Amazon River dolphin, pink river dolphin; French: Dauphin de l'Amazone, inia; Spanish: Bufeo.

Physical characteristics

Bulky, with a prominent forehead and a long snout with sparse hair. The dorsal fin is reduced to a long dorsal crest. The flippers are large, paddle-shaped, and can rotate freely. The peduncle is compressed laterally and the flukes have a concave trailing edge with a medial notch. Botos are very flexible, largely due to free cervical vertebra.



Botos (*Inia geoffrensis*) are able to swim in very shallow water. (Photo by Flip Nicklin/Minden Pictures. Reproduced by permission.)

Their eyes are very small but, unlike the Ganges and Indus dolphin, they provide good vision, both underwater and above it.

Coloration varies, apparently related to age and environmental factors such as water clarity. Calves are dark gray, while adults are pink. Dolphins living in "black waters" are generally darker than those from "white waters."

Distribution

Widely distributed in the main rivers of Amazon and Orinoco basins throughout Venezuela, Colombia, Ecuador, Guyana, Peru, Bolivia, and Brazil.

Fast-moving water such as Teotonio rapids in the Madeira River constitute barriers to the species' dispersal.

Current or historical abundance estimates for their entire range are unavailable. A growing number of surveys have provided local densities. This is the most abundant of the river dolphins, but population numbers are generally unknown.

Habitat

Exclusively a freshwater species, the boto occupies rivers, tributaries, and lakes, but does not tolerate the brackish waters of estuaries. It has an affinity for high turbulence zones, often where tributaries merge and where there are higher prey concentrations. The Amazon and Orinoco drainages undergo seasonal flood cycles, causing the water level to rise or fall up to 33 ft (10 m). The rainy season is from November to May and the dry season is from June to October. During flooding, dolphins disperse into floodplains and inundated forests where plentiful seeds and fruits attract fish. When the waters recede, the dolphins migrate back into the main channels of rivers or into deep pools. Water temperature where boto occurs ranges from 73.4 to $86^{\circ}F$ (23–30°C). It shares its habitat with another river dolphin, *Sotalia fluviatilis* (tucuxi), which is not strictly a freshwater dolphin.

Behavior

Typically, sightings consist of single individuals, pairs, or a few individuals to a few dozen. Botos swim slowly but are extremely maneuverable, negotiating shallow waters and making their way around obstacles such as woody debris. A common mode of surfacing is ascending horizontally and showing only the top of the head. A much briefer surfacing, associated with deep-diving, occurs when a boto breaks the water with the snout and then exposes the dorsal crest by arching and rolling forward. Leaping out of the water is rare. Sometimes, the dolphins' presence can be detected even without seeing them because of the loud blowing sound produced when they exhale.



Botos (*Inia geoffrensis*) have sharp teeth to help them feed on turtles and crabs. (Photo by Flip Nicklin/Minden Pictures. Reproduced by permission.)



A boto (*Inia geoffrensis*), also known as a pink river dolphin, swimming in the Orinoco River. (Photo by Gregory Ochocki/Photo Researchers, Inc. Reproduced by permission.)

Botos are very curious and playful, using almost any object available (logs, turtles, or paddles) as toys. This phenomenon is also observed in captivity.

Nearly 40 dolphins were tracked with radio transmitters in Mamiraua System, Brazil, showing some individuals to be year-round residents. There is evidence that the boto uses echolocation for navigation and to capture prey. The sounds they produce are known as "clicks," which are predominantly between 85 and 100 kHz, well above the frequency audible to human beings. The boto also produces low-frequency sounds. Some researchers have recorded only pulsed sounds, while others have also recorded whistling. Further research is needed to determine whether the boto produces whistles and, if so, whether these sounds have similar functions to those made by oceanic species.

Feeding ecology and diet

Their agility allows the boto to pursue and capture fish in shallow or deep channels and in densely vegetated areas. Feeding tends to occur more often during early morning or in the afternoon. However, nocturnal fish species have also been found among stomach contents, suggesting that night feeding may occur.

The boto diet includes over 40 species of fish, mainly sciaenids, cichlids, and characins. The size of fishes varies 2–31 in (5–80 cm), but is typically 8 in (20 cm). Crustaceans, mollusks, and turtles have also been found in stomachs. Their teeth are differentiated into conical and molar-like teeth that facilitate masticating prey with hard exteriors. This dentition is unique among dolphins, which commonly have equal-sized conical teeth suited for grasping.

Reproductive biology

Reproduction is seasonal. Peak of births varies with river systems, but is generally between May and August. It is still unclear how calving season relates to the flood cycle of the rivers. Best and da Silva (1989) reported that in the Amazon, births appeared to be associated with seasonally receding waters and suggested that this timing would be favorable for pregnant and lactating females because prey fish would become more concentrated as surface waters diminished. However, in a tributary of the Orinoco River, McGuire and Winemiller (1998) observed calves when water levels began to rise, but never witnessed them during the period of falling waters. Lactation lasts more than one year, and females give birth every two to three years.

Sexual maturity (about five years old) is reached at total body lengths of 6.6 ft (2 m) and 5.2-5.9 ft (1.6–1.8 m) in males and females, respectively. Gestation is estimated at 10–11 months. The length at birth is approximately 2.6 ft (0.8 m).

The species' mating system is unknown. This is partly because their behavior and morphology hinder identification of individuals.

Conservation status

Although its range does not appear to be shrinking, the boto faces many serious threats to its habitat. Thus, it is classified as Vulnerable. National protective regulations are still incomplete, and most are recent. In Brazil, botos became protected in 1986.

Hydroelectric dams are common throughout the Orinoco and Amazon Rivers, and construction of many more are planned. Dams isolate dolphin populations into ever-smaller groups, making them increasingly vulnerable to environmental changes because of reduced genetic diversity. Moreover, dams and extensive deforestation reduce fish productivity. Pollution is another concern: mercury used in gold mining and pesticides, which tend to bio-accumulate in animals



A boto (*Inia geoffrensis*) leaping, near Venezuela. (Photo by © Fernando Trujillo/Seapics.com. Reproduced by permission.)



Botos (Inia geoffrensis) lack distal and dorsal fins. (Photo by Flip Nicklin/Minden Pictures. Reproduced by permission.)

higher on the food chain, are particularly detrimental to top predators like dolphins. Females transfer pollutants to their calves while nursing. Very few studies have reported on levels of toxic substances in fish and dolphins. Pesticides and high concentrations of mercury—close to levels considered toxic for humans—were detected in milk of botos. Pulp mills are also an important source of pollution. As the use of gill nets and seine nets increases, so does the incidence of entanglements. Although illegal, dynamite fishing still occurs and attracts dolphins to feed on stunned fish, exposing them to subsequent blasts. Preservation of boto habitat will require implementation of environmental impact assessment for new dams and monitoring pollution levels.

Significance to humans

During the 1960s and 1970s, about 100 dolphins were captured for exhibition at aquaria and oceanaria. Of these, about 70% went to the United States. However, high mortality occurred. Presently, only a handful are still exhibited worldwide. Many of these deaths resulted from aggression between the dolphins. Considering that botos do not generally occur in large groups, it is likely that confining several botos in small enclosures prevented them from maintaining minimum necessary spacing.

The boto once was a strong cultural influence on indigenous people—the focus of many folk tales and superstitions. It was both respected and feared for its supposed supernatural powers and its reputed ability to bring misfortune. Currently, dolphins interfere with fisheries, damaging nets while stealing fish. There are no reports of direct dolphin killings other than to stop destruction of fishing gear. However, when they are killed or found dead, genitalia and eyes are sometimes traded as love charms.

Resources

Books

- Klinowska, Margaret. Dolphins, Porpoises and Whales of the World. Gland, Switzerland: World Conservation Union (IUCN), 1991.
- Ridgway, Sam H., and Richard J. Harrison. Handbook of Marine Mammals. Vol. 4. London: Academic Press, 1989.

Periodicals

- Ding, Wang, Bernd Würsig, and Stephen Leatherwood.
 "Whistles of Boto, *Inia geoffrensis*, and Tucuxi, *Sotalia fluviatilis.*" *Journal of the Acoustical Society of America* 109, no. 1 (January 2001): 407–411.
- Hamilton, H., S. Caballero, A. G. Collins, and R. L. Brownell Jr. "Evolution of the River Dolphins." *Proceedings of the Royal Society of London* 268 (2001): 549–558.
- Kamminga, C., M. T. Van Hove, F. J. Engelsma, and R. P. Terry. "Sonar X: A Comparative Analysis of Underwater Echolocation of *Inia* spp. and *Sotalia* spp." *Aquatic Mammals* 19, no.1 (1993): 31–43.
- McGuire, Tamara L., and Kirk O. Winemiller. "Occurrence Patterns, Habitat Associations, and Potential Prey of the River Dolphin, *Inia geoffrensis*, in the Cinaruco River, Venezuela." *Biotropica* 30, no. 4 (1998): 625–638.
- Messenger, Sharon L., and Jimmy A. McGuire. "Morphology, Molecules, and the Phylogenetics of Cetaceans." Systematic Biology 47, no. 1 (1998): 90–124.
- Perrin, W. F., R. L. Brownell Jr., K. Zhou, and J. Liu. "Biology and Conservation of the River Dolphins."

Occasional Papers, IUCN Species Survival Commission, no. 3 (1989).

- Podos, Jeffrey, Vera M. F. da Silva, and Marcos R. Rossi-Santos. "Vocalizations of Amazon River Dolphins, *Inia* geoffrensis: Insights into the Evolutionary Origins of Delphinid Whistles." *Ethology* 108 (2002): 601–612.
- Rosas, Fernando C. W., and Kesae K. Lehti. "Nutritional and Mercury Content of Milk of the Amazon River Dolphin, *Inia geoffrensis.*" *Comparative Biochemistry and Physiology* 115A, no. 2 (1996): 117–119.
- Yang, G., K. Zhou, W. Ren, G. Ji, and S. Liu. "Molecular Systematics of River Dolphins Inferred From Complete Mitochondrial Cytochrome-B Gene Sequence." *Marine Mammal Science* 18, no. 1 (2002): 20–29.

Organizations

Instituto Nacional de Pesquisas da Amazonia (INPA). Alameda Cosme Ferreira 1796, Aleixo, Manaus, 69011-970 Brazil. Phone: (092) 643-3184. Fax: (092) 643-3292. E-mail: tucuxi@cr-am.rnp.br Web site: http://www.cnpq.br

Omacha Foundation. Web site: http://www.omacha.org>

The World Conservation Union (IUCN), Species Survival Commission. Rue Mauverney 28, Gland, 1196 Switzerland. Phone: 41 (22) 999-0152. Fax: 41 (22) 999-0015. E-mail: ssc@iucn.org Web site: http://www.iucn.org

Paula Moreno, MS



Class Mammalia Order Cetacea Suborder Odontoceti Family Phocoenidae

Thumbnail description

Small to medium dolphin-like aquatic carnivores with dark gray to black body covering and a pale gray underbelly, the absence of a distinct beak, compressed spatula-shaped teeth, fused neck vertebrae, small triangular-shaped dorsal fins, and a rounder shape than their dolphin relations

Size

4.8-6.5 ft (1.4-2.0 m); 90-485 lb (40-220 kg)

Number of genera, species

3 genera; 6 species

Habitat

Oceans, bays, harbors, estuaries, rivers; deep, shallow, benthic, and pelagic

Conservation status

Critically Endangered: 1 species; Threatened: 1 species; Lower Risk/Conservation Dependent: 1 species; Data Deficient: 3 species

Distribution

Globally distributed across the northern Pacific and Atlantic Oceans, along the coasts of South America, and the northern and southern Indian Ocean

Evolution and systematics

While dolphins and porpoises are both related to the squalodonts (earliest true-toothed whales) and the kentridontids (ancestral dolphins), porpoises have been distinct and set apart from dolphins for approximately 11 million years.

Porpoises started to appear in the fossil record during the Miocene epoch, around 10 to 12 million years ago (mya). Scientists conjecture that they probably resembled modern-day finless porpoises, *Neophocaena phocaenoides*, and lived in the same type of habitat—the warm, tropical waters of the Pacific Ocean.

According to the fossil record, the original Neophocaenid ancestor that later colonized the temperate and subarctic regions of the North Pacific from the late Miocene onwards, most likely gave rise to the genus Phocoenoides, to which the Dall's porpoise (P. dalli) also belongs. The Phocoenid porpoises emerged sometime in the middle of the Pliocene. By that time, the genus Phocoena appeared to have already colonized both the Northern and Southern Hemispheres. It has been hypothesized that their migratory movements most likely coincided with the equatorial inflow of cooler subtropical waters during the cooler periods of the Pliocene, or in another scenario, during the glacial intervals in the Pleistocene. The original ancestor in the north is believed to have led to the emergence of the harbor porpoise (P. phocoena), while its southern radiations resulted in at least two other species-Burmeister's porpoise (P. spinipinnis) and the spectacled porpoise (P. dioptrica).

The vaquita (*P. sinus*), believed to be the "youngest" species in the genus, appears to have descended from the modern Burmeister's porpoise after it migrated to the Northern Hemisphere during the cooler periods of the late Pleistocene but was later cut off in the upper Sea of Cortez when tropical waters warmed up and the last glaciers made their retreat.

Physical characteristics

Typical of most porpoises is the absence of a forehead or beak on their small rounded heads. The six neck vertebrae of a porpoise are extremely foreshortened and fused together to create an immobile neck, with the body tapering down to a pair of notched flukes. Contrary to the hooked or curved dorsal fins of dolphins, the ones found in most porpoises are well defined and triangular in shape and matched by small pointed or rounded flippers usually positioned near the head. The leading edge of the dorsal fin may also be lined with rows of tubercles, or circular bumps. Unlike the homodont, conical teeth of dolphins, porpoises possess spatulate (spade-shaped) teeth in both jaws.

While female porpoises are generally larger than the males—except in spectacled porpoises, where the reverse holds true—a considerable range of morphological variation exists between the different species of porpoises. Differences in stockiness, robustness, and coloration can sometimes occur even within individual species. For instance, three different color patterns have been observed in Dall's porpoise alone:



Dall's porpoise (*Phocoenoides dalli*) inhabits the cooler waters of the North Pacific. (Photo by © Robert L. Pitman/Seapics.com. Reproduced by permission.)

uniform black or uniform white; inter-mixed stripes of black and white across the length of the body; and a solid black dorsal portion with a white underside. The finless porpoise, which resembles a small Beluga whale (*Delphinapterus leucas*), has a light coloration which darkens slightly with age and quickly turns black after death. Eight stocks of Dall's porpoise, found in the Pacific waters of Japan, are recognized by the International Whaling Commission, with each stock having its own unique color morphotype.

Most species have significant characteristics that distinguish them from one another. The spectacled porpoise has eyes surrounded by a black circle edged in white, giving the illusion that the mammal is wearing eyeglasses. The finless porpoise has a lack of dorsal fin, while the harbor porpoise has a pronounced keel, or distinctive bulge on the tail stock near the flukes.

Distribution

It is commonly believed that porpoises originated in the North Pacific and then later spread to the Atlantic and southern waters, although they can be sighted today in rivers and estuaries as well. Harbor porpoises can be found in the temperate waters of the Northern Hemisphere and generally inhabit coastal waters with a depth of less than 500 ft (152 m). In fact, their common name is derived from regular appearance in bays and harbors. Spectacled porpoises are only found in the temperate and subantarctic waters of the Southern Hemisphere, while Burmeister's porpoises can only be located in the coastal waters of South America, around the southern coastline of Tierra del Fuego towards northern Peru.

Dall's porpoises are only found in the Pacific Ocean in the Northern Hemisphere and range across the entire North Pacific at latitudes greater than 32°N but not any further beyond the lower, deeper half of the Bering Sea. Generally oceanic in nature, they also appear to prefer cold waters and are not usually found in the southern extremes of their range during the summer months.


Vaquitas, the smallest of all porpoises and perhaps even all cetaceans, have the most restricted range of any marine cetacean as they appear to live only in the northern end of the Gulf of California. Most sightings of vaquita are in shallow water of less than 130 ft (40 m) and within 16 mi (25 km) of shore.

More widely distributed are the finless porpoises, which can be found in the coastal waters of Asia from the Persian Gulf, east and north to central Japan, and as far south as the northern coast of Java and the Strait of Sunda. Frequently sighted near the coast, they are described as a coastal, estuarine, or riverine species.

Studies of the harbor porpoise in Monterey Bay suggest a seasonal north-to-south migratory pattern along the coast of California, according to the seasonal availability of prey items. While this wide range of distribution suggests a significant population of harbor porpoises, specific numbers remain unknown.

Habitat

Because of their long-range migratory patterns, porpoises live in a variety of habitats. While the spectacled porpoise prefers the cold temperate waters and subantarctic waters of the Southern Hemisphere, specifically the coastal waters of eastern South America, for instance, the finless porpoise prefers saltwater and freshwater environs, such as estuaries, mangroves, and rivers. Porpoises may be both benthic or pelagic. For example, Burmeister's porpoises inhabit the shallow temperate waters of coastal South America, but Dall's



A harbor porpoise (*Phocoena phocoena*) in a kelp bed. (Photo by © Florian Graner/Seapics.com. Reproduced by permission.)



The finless porpoise (*Neophocaena phocaenoides*) can be found in both fresh and saltwater environments. (Photo by WANG Xiaoqiang and WANG Ding. Reproduced by permission.)

porpoises are found in the deeper waters of the northern North Pacific and Bering Sea.

Behavior

Frequently elusive, secretive, unapproachable, and wary of human presence, porpoises are rarely observed in groups of more than a few individuals. Vaquitas in particular intentionally seem to avoid boats. On the other hand, the Yangtze River populations of finless porpoises are atypically unfazed by boats or people, probably because they have become accustomed to the river's heavy traffic. They have also been observed in groups of five to 10 individuals and even in pods of 50 members, perhaps in order to take advantage of rich feeding grounds.

Feeding ecology and diet

Dietary preferences naturally follow the range of habitat that porpoises are situated in. Harbor porpoises are deep divers, capable of reaching depths in excess of 650 ft (200 m) and their diet tends to consist of herring, capelin, and gadoid fishes such as pollack and hake. Recently weaned porpoises eat euphausiid shrimp. Vaquitas, on the other hand, feed primarily on teleost fishes and squids that are commonly found in the demersal and benthic zones of the shallow waters of the upper Gulf of California, while Burmeister's porpoises feed primarily on anchovy and hake, although squid, mysid shrimp and euphasiids are also consumed. Burmeister's porpoises in Chilean waters also appear to eat mollusks. In the Pacific Ocean, Dall's porpoises feed on a wide variety of fish and cephalopods, most of which are deepwater or vertically migratory in nature. Almost nothing is known about the food preferences of spectacled porpoises although a single stranded animal found in Argentina had anchovy and small crustaceans in its stomach.


Porpoises, on average, become sexually mature between three and five years of age, after which the females produce one calf annually. Calving season for Dall's porpoises take place during the summer from June to September and gestation lasts about 11 months. Subsequently, mothers tend to nurse their young for approximately two years.

Knowledge of porpoise reproductive biology is not uniform for the various species. The vaquita, because of its elusiveness, is virtually undocumented, although it has been noted that their juveniles have white spots on the leading edge of the dorsal fin.

Conservation status

Many harbor porpoise populations around the world have been depleted through bycatch by fisheries, with chemical and noise pollution acting as a contributing factor. In North America alone, bottom-set gill nets catch hundreds of porpoises annually. This has led some countries to afford them special status. In Atlantic Canada, harbor porpoises are listed as Threatened by the Committee on the Status of Endangered Wildlife in Canada (COSEWIC). Northwest Atlantic harbor porpoises are designated as a Strategic Stock under the U. S. Marine Mammal Protection Act (MMPA) because current levels of killing exceed the estimated Potential Biological Removal (PBR) level for the population. Under the IUCN Red List of Threatened Species, harbor porpoises are listed as Vulnerable.

Very little is known about the abundance of the vaquita, although a 1997 abundance survey, jointly conducted by the National Fisheries Institute of Mexico and the U.S. National Marine Fisheries placed an estimate at 547 animals, with a 95% confidence interval of between 177 and 1,073 individuals. Vaquitas are currently listed on the IUCN Red List of Threatened Species as Critically Endangered. The greatest



The finless porpoise (*Neophocaena phocaenoides*) has a beakless head. (Photo by WANG Xiaoqiang and WANG Ding. Reproduced by permission.)



A group of finless porpoises (*Neophocaena phocaenoides*). (Photo by Thomas Jefferson. Reproduced by permission.)

threat to remaining populations of vaquita is incidental mortality in fishing gear since vaquitas are known to die in gill nets legally set for sharks, rays, mackerel, and chano, and illegal but occasionally permitted gill nets set for totoaba (*Totoaba macdonaldi*), an endangered species of fish.

There are no abundance estimates for the spectacled porpoises, Burmeister's porpoises, or finless porpoises, although bycatch and the occasional harpooning for bait or human consumption are also seen as the largest threats to their populations. The IUCN list them as Data Deficient under the Red List of Threatened Species. Threats to finless porpoises in the Yangtze River include incidental mortality from entanglement in passive fishing gear, electric fishing, collisions with powered vessels, and exposure to explosives used for harbor construction. Most of their habitat, according to the IUCN, has undergone severe degradation due to the damming of the Yangtze tributaries and the high volume of traffic in the river.

Significantly more abundant are the Dall's porpoises, which are listed as Lower Risk/Conservation Dependent by

IUCN. One estimate places their numbers in the North Pacific and Bering Sea at 1,185,000. Despite their existing numbers, these porpoises have also been taken in large numbers in a variety of Asian-based pelagic drift net fisheries for salmon and squid. Directed fisheries may also pose a threat to their populations.


Several mitigation measures have been put in place to reduce the large bycatches of porpoises, including an acoustic deterrent device known as a "pinger," which alerts porpoises to echolocate in the presence of nets. However, it was discovered that harbor porpoises habituate to pingers, thus reducing their effectiveness over time.

Significance to humans

From the 1830s until the end of World War II, a major fishery for harbor porpoises in the Lille Bælt in Denmark took several hundred to more than a thousand animals annually. Before Turkish fisheries were suspended in 1983, 34,000– 44,000 animals were taken per year between 1976 and 1981, with harbor porpoises making up about 80% of the total catch.



The harbor porpoise (*Phocoena phocoena*) must come up for air about every 25 seconds. (Photo by © Armin Maywald/Seapics.com. Reproduced by permission.)



1. Burmeister's porpoise (Phocoena spinipinnis); 2. Harbor porpoise (Phocoena phocoena). (Illustration by Michelle Meneghini)

Species accounts

Harbor porpoise

Phocoena phocoena

SUBFAMILY Phocoenidae

TAXONOMY

Phocoena phocoena (Linneaus, 1758), Baltic Sea.

OTHER COMMON NAMES

English: Common porpoise; French: Marsouin commun.

PHYSICAL CHARACTERISTICS

Length 4.9–6.6 ft (1.5–2.0 m); weight 99–143 lb (45–65 kg). Forehead and beak are absent from the head; mouth is short and straight while curving slightly at the ends; dorsal side is often deep brown or gray; ventral side ranges from light gray to white; lips and chin are black; black lines extend from the jaw-line to the flippers.

DISTRIBUTION

Mainly in the North Atlantic and northern Pacific, with populations in western Europe and the North American coasts; a seasonal north-to-south migratory pattern along the coast of California. A 1995 ship survey in northern California found a specific distribution according to water depth—significantly more porpoises than expected occurred at depths of 65–200 ft (20–60 m) and fewer at depths of more than 200 ft (60 m). There is also a colony of harbor porpoises in the Mediterranean Sea.

HABITAT

Coastal temperate and subarctic waters of the North Atlantic and northern Pacific; bays, rivers, estuaries, and tidal channels in Western Europe and both coasts of North America.

BEHAVIOR

Secretive and seldom observed in the wild; can be identified by the distinct sound it produces, which is a puffing noise resembling a sneeze.

FEEDING ECOLOGY AND DIET

Mostly cephalopods and fishes; schooling non-spiny fishes such as herring, mackerel, and sardine.

REPRODUCTIVE BIOLOGY

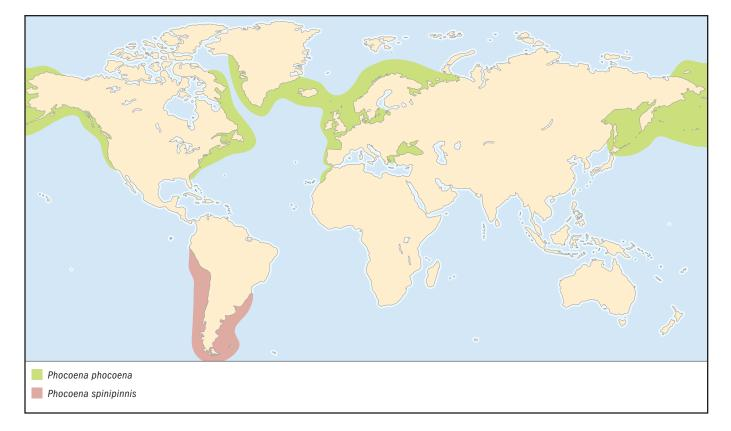
Mating season occurs in the summer, from June to October after a gestation period of 11 months; age and length of sexual maturity is still being debated.

CONSERVATION STATUS

Listed as Threatened by COSEWIC; Strategic Stock under the U. S. MMPA; Vulnerable by the IUCN Red List of Threatened Species. Bycatches are known to be high in the North Sea, and in France, Spain, and Portugal, although the extent of these bycatches is unknown.

SIGNIFICANCE TO HUMANS

Direct fishing for food and oil. ◆



Burmeister's porpoise

Phocoena spinipinnis

SUBFAMILY

Phocoenidae

TAXONOMY

Phocoena spinipinnis Burmeister, 1865, Buenos Aires, Argentina.

OTHER COMMON NAMES

English: Black porpoise; French: Marsouin de Burmeister; Spanish: Marsopa espinosa.

PHYSICAL CHARACTERISTICS

Length 4.6–5.9 ft (1.4–1.8 m); weight 88–154 lb (40–70 kg); dorsal side is dark gray to black in color; ventral portion is slightly lighter; referred to as the "black porpoise" because it turns completely black after death.

DISTRIBUTION

Mostly in the Atlantic and Pacific Oceans, along the coastal waters of South America—the coast of Brazil, south along the coastlines of Tierra del Fuego, and the Falkland Islands north into the coastal Pacific waters of Peru.

HABITAT

Shallow waters of less than 500 ft (152 m) depth; rivers and estuaries; coasts bordering the Atlantic and Pacific Oceans.

BEHAVIOR

Travel is usually in small groups, although observers have rarely found more than eight individuals together at any one time. They swim in quick, jerky movements but remain fairly inconspicuous and barely break the surface of the water when they come up to breathe. Burmeister's porpoises are very timid and scatter rapidly when approached by boats, and can be identified on the surface by respiration sounds.

FEEDING ECOLOGY AND DIET

Primarily anchovies and hake. Also squid, euphasiids, mysid shrimp, up to nine species of fish, and mollusks.

REPRODUCTIVE BIOLOGY

Sexual maturity peaks at an average length of 61 in (155 cm) for males and 63 in (160 cm) for females; mating season occurs from June to September, with calving in May through August after a gestation of 10 months.

CONSERVATION STATUS

Listed as Data Deficient by the IUCN.

SIGNIFICANCE TO HUMANS

Like most cetaceans, Burmeister's porpoises are frequently inadvertent bycatch in fishing nets. In Peru and Chile, animals are shot or harpooned and then sold for their meat, either as bait in crab fisheries or for human consumption. After stricter legislation was implemented in 1994, purposeful catches have declined, although bycatches have not. ◆

Common name / Scientific name/ Other common names	Physical characteristics	Habitat and behavior	Distribution	Diet	Conservation status
Spectacled porpoise Phocoena dioptrica French: Marsouin de lahille, marsouin à lunettes; German: Brillenschweinswal; Spanish: Marsopa de anteojo	Coloration is black, ventral areas are light gray. Black coloration around eye, giving the appearance of an eye patch, usually outlined by white. Dorsal fins are triangular, head is small and rounded, little forehead present. Males are generally larger than females. Head and body length 4.9–6.6 ft (1.5–2.0 m), weight 132–185 lb (60–84 kg).	Prefer cold (41.9–49.1°F/5.5– 9.5°C), open oceanic waters. Good swimmer, very shy. Little is known of reproductive cycles.	Temperate and subantarctic waters of the Southern Hemisphere.	Mainly anchovy and small crustaceans.	Data Deficient
Finless porpoise Neophocaena phocaenoides French: Marsouin aptère, marsouin sans nageoires; German: Glattschweinswal; Spanish: Marsopa negra	Coloration is blue-gray. Small ridge runs from blowhole to tail flukes. Small, curving mouth. Head and body length 6.2 ft (1.9 m), weight 66–99 lb (30–45 kg).	Found in shallow, warm waters. Group size is 1–4 individuals, though aggregations of 20–50 are not uncommon. They are known to spy-hop, and some mothers carry their calves upon their backs.	Coastal waters and all major rivers of the Indian and western Pacific Oceans.	Fish, shrimp, prawns, and octopus.	Data Deficient
Vaquita Phocoena sinus English: Gulf porpoise; French: Marsouin du Golfe de Californie; German: Kalifornischer Schweinswal; Spanish: Cochito	Coloration is gray, paler on sides, and gray or white belly. Dark patch around eyes and mouth. Triangular dorsal fin, bumps and whitish spots on leading edge. Head and body length 3.9–4.9 ft (1.2–1.5 m), weight up to 121 lb (55 kg).	Found in shallow, murky waters of the Gulf of California. Groups consists of 1–5 individuals, but primarily solitary. Multi-male breeding systems, sonar is used in communication.	Northern end of the Gulf of California.	Consists mainly of squid, grunt, and croaker.	Critically Endangered
Dall's porpoise <i>Phocoenoides dalli</i> French: Marsouin de Dall; German: Weißflankenschweinswal; Spanish: Marsopa de Dall	Narrow mouth, steeply sloping forehead, small flippers, triangular dorsal fin. White patch on belly and flanks. Head and body length 5.6–7.2 ft (1.7–2.2 m), weight 298–485 lb (135–220 kg).	Often found in water with a surface temperature between 37.4°F and 68°F (3–20°C) in open ocean, some in more coastal waters. Groups consist of 10–20 individuals, aggregations of several thousand are not uncommon. Forwardly directed splashes, known as a "rooster tail."	North Pacific Ocean and adjacent seas.	Fish and squid in the open ocean, and schooling fish in coastal areas.	Lower Risk/ Conservation Dependent

Resources

Books

- Gaskin, D. E. *The Ecology of Whales and Dolphins*. London: Heinemann Educational Books Ltd., 1982.
- Jefferson, T. A., S. Leatherwood, and M. A. Webber. The Marine Mammals of the World. FAO Species Identification Guide. Rome: United Nations Environmental Programme, 1993.
- Klinowska, M. Dolphins, Porpoises and Whales of the World. The IUCN Red Data Book. Gland, Switzerland: IUCN, 1991.
- Perrin, W. F., G. P. Donovan, and J. Barlow. *Gillnets and Cetaceans*. Cambridge: International Whaling Commission, 1994.
- Ridgeway, S. H., and R. Harrison, eds. Handbook of Marine Mammals. Vol. 6, The Second Book of Dolphins and Porpoises. San Diego: Academic Press, 1999.
- Tolley, K. A. Population Structure and Phylogeography of Harbor Porpoises in the North Atlantic. Bergen, Norway: Department of Fisheries and Marine Biology, University of Bergen, 2001.

Periodicals

- Caretta, J. V, B. L. Taylor, and S. J. Chivers. "Abundance and Depth Distribution of Harbor Porpoise (*Phocoena phocoena*) in Northern California Determined From a 1995 Ship Survey." *Fish Bulletin* 99, no. 1 (2001): 29–39.
- Cox, T. M., A. J. Read, A. Solow, and N. Trengenza. "Will Harbor Porpoises (*Phocoena phocoena*) Habituate to Pingers?" *Journal of Cetacean Research and Management* 3, no. 1 (2001): 81–86.
- Frantzis, A., J. Gordon, G. Hassidis, and A. Komnenou. "The Enigma of Harbor Porpoise Presence in the Mediterranean Sea." *Marine Mammal Science* 17, no. 4 (2001): 937–944.
- Law, T. C., and R. W. Blake. "Swimming Behaviors and Speeds of Wild Dall's Porpoises (*Phocoenoides dalli*)." *Marine Mammal Science* 10, no. 2 (1994): 208–213.
- Sekiguchi, K. "Occurrence, Behavior and Feeding Habits of Harbor Porpoises (*Phocoena phocoena*) at Pajaro Dunes, Monterey Bay, California." *Aquatic Mammals* 21, no. 2 (1995): 91–103.

Jasmin Chua, MS



Class Mammalia Order Cetacea Suborder Odontoceti Family Delphinidae

Thumbnail description

Medium to large fully aquatic carnivores, characterized by a fusiform body, a head with a projecting beak carrying homodont teeth, wellformed eyes, lacking external ears, a single blowhole on top for respiration, pectoral appendages reduced to flippers, loss of pelvic appendages, and a horizontal tail consisting of two flukes for propulsion

Size

4.5-30 ft (1.4-9.0 m); 117-12,000 lb (53-5,600 kg)

Number of genera, species

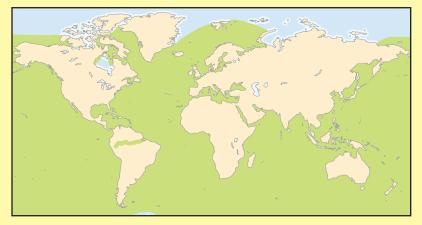
17 genera; 34 species

Habitat

Oceans, bays, estuaries, and rivers

Conservation status

Endangered: 1 species; Lower Risk/Conservation Dependent: 5 species; Data Deficient: 17 species



Distribution

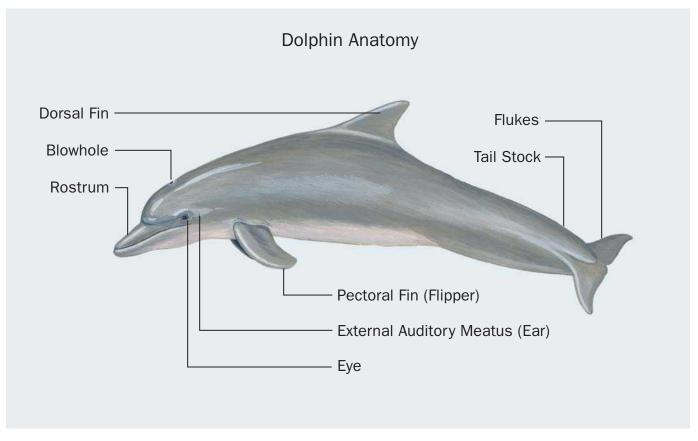
Worldwide in all pelagic and coastal marine waters from the Arctic ice edge to the Antarctic ice edge and including a number of rivers

Evolution and systematics

The cetaceans appear to have been derived from ancient ungulate stock. The earliest whales are described as archaeocetes, which evolved from mesonychian condylarths. The mesonychids were ungulate ancestors that were primarily terrestrial. Fossil archaeocetes from about 52-42 million years ago (mya) have been found in Africa, North America, Pakistan, and India. Recent fossil findings have identified a "walking whale" of the genus Ambulocetus as a clear example of the transition from terrestrial to aquatic life. One of the more obvious evolutionary developments in the transition from archaeocetes to modern cetaceans was the movement of bones in the skull as the nasal openings migrated to the more effective position on top of the cetacean's head. This telescoping resulted in elongated premaxillary and maxillary bones of the skull, creating a rostrum or beak. Baleen whales (Mysticetes) and toothed whales (Odontocetes) appear to have diverged about 25-35 mya. Three families of archaic, extinct dolphins are known from the Miocene. These led to the current family Delphinidae, which is now the most diverse of the cetacean families. The first modern dolphins appeared in the fossil record from about 11 mya.

Comparisons of the fossil record, morphological features of existing animals, and genetic data have led to a variety of controversial descriptions of the phylogenetic relationships between cetaceans and other mammals, and within the odontocetes. While there is general agreement regarding ties between cetaceans and ungulates, the nature of this relationship remains unresolved. It has been suggested that artiodactyls (even-toed ungulates) such as the hippopotamus may be their closest living relatives, but available data are in conflict. Within the Cetacea, dolphins are distinguished by the loss of the posterior nasal sac, and a reduction of the posterior end of the premaxilla skull bone. Distinctions between dolphins and other groups of small cetaceans such as river dolphins and porpoises involve comparison of a variety of skull features. In more general terms, dolphins differ from porpoises in that the dolphins tend to have a larger and more falcate dorsal fin as compared to the lower, more triangular porpoise fin; dolphins tend to have a longer, more clearly demarcated beak; and dolphin teeth are conical in shape as compared to the spatulate teeth of porpoises.

The classification of dolphins is undergoing much revision with the advent of genetic analysis techniques and the increased efforts by scientists to collect small genetic samples from specimens from around the world. In 2003, 17 genera, 34 species, and 16 subspecies of dolphins were recognized. Though subfamily designations must be considered tentative pending additional study, one proposed scheme identifies five subfamilies: Delphininae (*Delphinus, Lagenodelphis, Lagenorbynchus, Sousa, Stenella*, and *Tursiops*), Globicephalinae (*Feresa, Grampus, Globicephala, Pseudorca*, and *Peponocephala*), Lissodelphinae (*Cephalorbynchus* and *Lissodelphis*), Orcininae (*Orcinus* and *Orcaella*), and Stenoninae (*Sotalia* and *Steno*). A



Dolphin anatomy. (Illustration by Michelle Meneghini)

number of hybrid dolphins have been identified in captive breeding situations and in the wild, serving to further blur the distinctions between species. Some of these hybrids have been both viable and fertile.

Physical characteristics

All dolphins have essentially the same fusiform body shape, streamlined for efficient movement through a dense water medium. The dolphins possess flippers as their pectoral appendages, with the bones of the hand and arm modified into a solid wing-like structure, articulating with the shoulder, and serving as control surfaces for maneuvering. Pelvic appendages are essentially nonexistent, reduced to small, internal pelvic bones. The vertebral column, with its variably fused cervical (neck) vertebrae and prominent processes for attachment of the strong musculature used for propulsion, tapers toward the tail, where a pair of fibrous horizontal fins form flukes. Contrary to the baleen whales, which have two nostrils, dolphins have a single blowhole on top of their heads for respiration. Variation exists among the dolphins in terms of robustness, the presence of a clearly demarcated projecting beak, numbers and size of teeth, and the presence of a dorsal fin. In general, body shape of the smaller dolphins seems to roughly grade from more slender to more robust, with greater mid-body girth, moving away from the equator. Dolphin teeth are homodont, meaning that all of the teeth in

chewing. The cone-shaped teeth differ in size and number, depending on the prey of the different dolphin species. The number and size of the teeth, in turn, influence the size of the beak and shape of the mouth of each species. For example, common dolphins (Delphinus delphis) may have more than 250 small teeth in long, forceps-like jaws for capturing small schooling fish and invertebrates, whereas killer whales (Orcinus orca) have about 50 large teeth for capturing large fish and removing large pieces from a variety of marine mammals. A fibrous dorsal fin located near the middle of the back is found on all but two species of dolphins, the northern and southern right whale dolphins (Lissodelphis spp.). Dorsal fins vary from species to species in height and shape, but in general they serve to stabilize the swimming dolphins, as radiators for cooling the internal reproductive organs, and as weapons. As a secondary benefit to researchers, the dorsal fins of many dolphins are individually distinctive based on shape and natural notch patterns, providing a means of reliable identification for observing individuals over time. A few small hairs occur on dolphin beaks at the time of birth, but these are soon lost. Males and females look quite similar in most dolphin species, though there may be differences in body and/or appendage size in some. Female dolphins typically have a genital and an anal opening in a single ventral (belly) groove, with a nipple located in a mammary slit on each side of the genital open-

a dolphin's jaws are alike in structure. The pointy teeth are

designed for grasping individual prey items, rather than for

ing. Males typically have a genital opening in a ventral groove anterior to the separate groove for the anus.

Dolphins are medium- to large-sized aquatic mammals. They range from the tiny and endangered Hector's dolphin (Cephalorhynchus hectori) at 4.5 ft. (1.4 m) and 117 lb (53 kg) to adult male killer whales at 30 ft (9 m) and 12,000 lb (5,600 kg). Gender differences in adult body size (sexual size dimorphism) occur in some dolphin species. In general, the females of some of the smaller species (*Cephalorhynchus* spp.; the tucuxi, Sotalia fluviatilis) are slightly larger than the males, whereas the males of the largest species (killer whales, false killer whales [Pseudorca crassidens], pilot whales [Globicephala spp.]) tend to be much larger than the females. In some cases, features that might affect performance in battle or chasing females, such as dorsal fin height (for example, killer whales), tail stock height, or fluke span are disproportionately larger for males than for females. In most of the dolphin species, males and females are of similar size or males are somewhat larger.

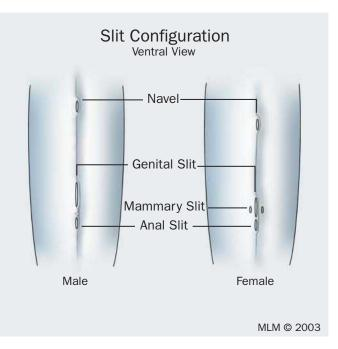
Dolphins exhibit a tremendous range of species-specific color patterns, including shades of black, white, gray, brown, orange, and pink. Countershading occurs for most dolphin species. Presumably this pattern of light bellies and dark backs provides camouflage for dolphins avoiding predators or approaching prey. Dolphins living in clear water tend to have more striking and complex color patterns on their sides than do dolphins living in the murky waters of estuaries or rivers. One hypothesis for this difference is that dolphins inhabiting clearer waters can use flashing of color patterns in much the same way as birds in coordinated flocks to signal changes in direction, or for other social displays.

Distribution

Dolphins are distributed worldwide through marine waters. Killer whales have been termed cosmopolitan in their



A single Atlantic spotted dolphin (*Stenella frontalis*). (Photo ©Tony Wu/www.silent-symphony.com. Reproduced by permission.)



Differences in slit configurations between male and female dolphins. (Illustration by Michelle Meneghini)

distribution because they are found along the ice edge in both arctic and antarctic waters, and in many areas in between. Though most genera have representatives in each of the major ocean systems of the world, individual species tend to be more limited in their distributions. Tucuxi are found only in coastal waters and rivers of South and Central America, the Irrawaddy dolphin (*Orcaella brevirostris*) only in inshore and riverine Indo-Pacific waters, and all four species of *Cephalorbynchus* are found only in the southern hemisphere.

Habitat

Dolphins are entirely aquatic, meaning that they must find food, mate, produce and rear young, and avoid predators in water. Access to the water's surface for air, availability of prey, predator abundance, and temperature constraints are among the major factors determining habitat use by dolphins.

Dolphins can be found in all available marine habitats. These habitats are truly three-dimensional, and water depth and physiography are important habitat features. Dolphins occur in greatest abundance where resources are most available. In open-ocean or pelagic habitats, this tends to be near islands or seamounts, where nutrient-rich waters carried in deep currents are brought to the surface and support an extensive ecosystem, or where different water masses meet. Similarly, upwelling is a wind- and current-driven phenomenon that creates highly productive areas along the continental slope. Estuaries, where rivers meet marine waters, are extremely productive, and support large numbers of dolphins.

Suites of adaptations are associated with patterns of habitat use. For example, oceanic dolphins of the genera *Stenella* and *Delphinus* are among the most streamlined of the dol-



Atlantic spotted dolphins (Stenella frontalis) swimming in a pod. (Photo ©Tony Wu/www.silent-symphony.com. Reproduced by permission.)

phins. With small appendages and many fused cervical (neck) vertebrae, they are designed to maintain a rigid body and move at high speed through pelagic waters free of obstacles. Their long beaks and numerous tiny teeth facilitate the capture of small prey found in rich patches in the open ocean habitat. In contrast, some of the more coastal species such as bottlenosed dolphins (Tursiops spp.) and Irrawaddy dolphins are more flexible and/or have larger appendages for maneuvering around bottom and shoreline features in more restrictive habitats. Most killer whales are found near shorelines, where their large appendages facilitate maneuvering around ice floes, shore features, and highly maneuverable, sometimes amphibious, prey (killer whales sometimes slide onto beaches to capture pinnipeds). Their large size helps them to chase and capture large, fast-swimming prey (for example, blue whales, Balaenoptera musculus) in more open habitats. The blackfish, including pilot whales (Globicephala spp.) and related species, are among the deepest diving dolphins, diving hundreds of feet (meters) in search of squid and fish. They lack projecting beaks, tend to be mostly black (the deepest parts of their habitat lack light), have rounded or bulbous heads, and heavily muscled tailstocks that would facilitate reaching depth and returning to the surface quickly after a prolonged foraging dive. The tucuxi and Irrawaddy dolphin frequent rivers; tucuxi are found several thousand miles (kilometers) up the Amazon River in Peru.

Behavior

Dolphins exhibit a wide range of sociality, reflecting the diversity of morphological variations and habitats of the family. Few of the species include solitary individuals as a common feature of the social system. Group size varies from species to species. Among the smaller dolphins, inshore and riverine species such as bottlenosed and tucuxi dolphins tend to form small groups, typically of fewer than 10-20 individuals. In more open habitats offshore, common dolphin and spinner and spotted dolphin (Stenella spp.) groups may number in the thousands. Such variability in the size of groups is likely related to the abundance and distribution of prey (rich, patchy prev offshore, more evenly distributed, predictable prey inshore), and to exposure to predators (dolphins in open habitats are likely more vulnerable to detection and attack by predators than in shallow inshore waters where predator-approach options are more limited). Spreading out in long formations, large groups of dolphins increase the probability of finding fish schools. Similarly, larger groups can work together to better detect and avoid or defend against predators. Larger dolphins such as the pilot whales and killer whales form groups of intermediate size, typically involving fewer than 100 individuals. Because they are larger than most potential predators, predation pressure on adults is minimal, and it is likely that available resources place the primary constraints on group size.


Group composition and cohesion are also quite variable among the dolphins. Many of the smaller dolphin species live in groups of fluid composition, a situation referred to as fission/fusion. Swimming associates may change from day to day, but repeated associations over time are common, especially involving individuals sharing a home range and that are of the same gender, and similar age and reproductive status. In some cases such as male bottlenosed dolphins, small numbers of individuals may be close associates for many years. Some of the larger dolphin species (pilot whales, killer whales) maintain much more stable groups, consistent with the term pod. In these species, the groups may consist of one or more closely associating maternal lineages of several generations, and many of these individuals may remain together for years or decades. In the case of killer whales, it has been suggested that this long-term stable, multi-generational grouping facilitates highly coordinated prey capture such as when the group works together to attack a large baleen whale.

Communication between dolphins remains incompletely understood. Dolphins may signal one another by changing their orientation to show more or less of their high-contrast color patterns to others, often by rolling slightly from one side to another. While visual signals may be important to dolphins living in clear water, many dolphins inhabit turbid waters where vision is limited to a few feet (meters) at best.

Acoustics play a premiere role in the lives of dolphins. Dolphins have exceptional hearing, and can hear frequencies nearly 10 times higher than humans. They are also capable of producing three classes of sounds within this broad range of hearing. Dolphins lack vocal chords. Instead, they produce sounds by cycling air past tissues in the nasal region. Dolphins often produce "burst pulse" sounds, which sound like squawks, when socializing with one another. They also produce sonar, or echolocation, clicks to investigate their environment. These broadband clicks bounce off objects in the environment, and the dolphin is capable of interpreting, with a high degree of discrimination, the echoes returning through the animal's lower jaw. The dolphin can adjust the rate of production of these rapidly repeated clicks to allow the echo to return between clicks. Clicks are very directional signals, projected forward in a narrow beam from the dolphin's melon. Dolphins also produce frequency-modulated tonal whistles, which are much less directional. Individual bottlenosed dolphins tend to produce one specific whistle more often than others. This is termed its signature whistle, and playback experiment results suggest that they are used at least as identifiers or contact calls, presumably to maintain group cohesion in murky or dark water. Dolphins responded much more strongly to recorded signature whistles of kin or close associates than to those of less familiar individuals. Variations in the pitch or other features of these whistles may carry addi-



Several Hector's dolphins (*Cephalorhynchus hectori*) swimming close to the water's surface. (Photo ©Tony Wu/www.silent-symphony.com. Reproduced by permission.)



A dusky dolphin (*Lagenorhynchus obscurus*) exhibits its well-known social behavior. (Photo ©Tony Wu/www.silent-symphony.com. Reproduced by permission.)

tional information about the emotional state of the producer. As a variation on this identifier theme, killer whales produce calls that are pod-specific, rather than individual-specific, and remain unchanged for several decades. Captive dolphins have been taught to understand artificial language, but they have yet to initiate acoustic responses or to clearly demonstrate the nature of a true language of their own.

Some dolphin communication may combine visual and acoustic modes, or involve other senses. For example, "jaw pops" involve opening and closing the mouth in a threatening manner and producing a loud popping sound. Tail slaps, when the flukes are slapped sharply on the water's surface also produce a loud report. Dolphins are very tactile animals, and many affiliative interactions involve physical contact between various body parts. Socio-sexual displays are also an important part of the dolphins' behavioral repertoire. Dolphins are apparently able to taste, but not smell. Though it remains to be demonstrated conclusively, it is possible that dolphins may communicate such things as reproductive readiness through production of chemicals that can be tasted by others.

Dolphins exhibit a variety of ranging patterns. Knowledge of the ranging patterns of dolphins inhabiting pelagic and continental shelf waters is limited by the inherent difficulties of conducting research in these regions. However, available information suggests that dolphins typically do not range through entire ocean basins, but instead occupy generally definable regions within basins. This pattern becomes more evident where geographical features help to define ranges. For example, scientists working from oceanic islands have been able to repeatedly identify individuals of a variety of dolphin species, including spinner dolphins and pilot whales, over periods of years in the waters near these islands. Along shorelines and in enclosed bays, residency is frequently noted. Some killer whale pods residing in Puget Sound and near Vancouver Island have been observed repeatedly in the same waters for nearly three decades; some of these pods have also been observed as far away as Alaska and California. Atlantic spotted dolphins and bottlenosed dolphins inhabiting the Bahama Banks have been identified repeatedly for nearly two decades. Tucuxi dolphins in bay waters of southern Brazil have been observed repeatedly for nearly a decade. Probably the best-known ranging patterns are those of inshore bottlenosed dolphins. In nearly every study around the world, at least a few, if not most, of the dolphins have been determined to exhibit residency in an area for at least part of the year and over multiple years. The longest-term study, in Sarasota Bay, Florida, continues to identify four generations of year-round residents after more than 33 years of observation. In places where the animals are living at the extremes of the species' range, seasonal migrations have been noted. For example, bottlenosed dolphins along the Atlantic seaboard of the United States move as far north as New Jersey in summer, but migrate at least as far south as North Carolina as waters cool. Territoriality, in terms of defended areas, has rarely been described for dolphins.

Dolphin activities tend to occur in bouts. Dolphins are nearly constantly on the move, surfacing to breathe, diving, and traveling from one location to the next or milling in one area. They intersperse bouts of travel with foraging, socializing, play, and/or rest, or some combination of these activities. As voluntary breathers, dolphins must remain conscious at all times. Thus, they do not sleep in the same way as humans. It is believed that they decrease their overall activity level and rest one hemisphere of the brain at a time. In some species, the degree of synchrony of group members can be very high. Different species of dolphins exhibit different levels of aerial activity. Spinner dolphins and right whale dolphins engage in frequent leaps, whereas other dolphins such as bottlenosed or tucuxi tend to be more subdued.

Feeding ecology and diet

Dolphins are carnivorous, with most eating fish and/or squid. In contrast to the batch-feeding baleen whales, dolphins typically capture prey one item at a time. Some dolphins may eat other invertebrates such as shrimp, and others, especially killer whales and false killer whales, may eat other marine mammals. Killer whales are known to prey upon sea otters, pinnipeds, porpoises, dolphins, and baleen whales. In the vicinity of Vancouver Island, different pods of killer whales specialize on different prey. The residents feed primarily on fish, while the transients emphasize marine mammals in their diet. Dolphins typically consume about 5% of their body weight in food each day.



Wild bottlenosed dolphin (*Tursiops truncatus*) plays with an octopus in the Red Sea. (Photo by Jeff Rotman/Photo Researchers, Inc. Reproduced by permission.)


Dolphins use a variety of techniques to find and capture prey, ranging from individual hunting to coordinated, cooperative efforts involving entire dolphin groups. Dolphins find prey visually and acoustically. Some leaps performed by dusky dolphins (Lagenorhynchus obscurus) prior to feeding are believed to be for the dolphins to locate bird flocks that may be flying over fish schools. Dolphins use both passive and active acoustics to find prey. Many fish and marine mammals produce sounds that can be heard by the dolphins, and allow them to locate the prey. Dolphins also use their echolocation to actively search for and zero in on prey. The idea has been proposed that dolphins can produce echolocation clicks of sufficient strength to stun prey, but little evidence exists to suggest that this approach is used widely. Inshore dolphins often hunt prey individually, especially when feeding on nonschooling fish inhabiting seagrass meadows, reefs, or other seafloor features. In open ocean habitats, large schools of foraging dolphins such as common dolphins may spread across broad areas in a line-abreast formation to search for schools of fish or squid, and then converge on the schools once they are found, presumably as a result of some acoustic cue. Working cooperatively, dolphins will circle prey schools, condensing them and driving them to the surface where that barrier further limits their escape. Dolphins then pass through the densely packed prey and grab individuals. The extreme case of cooperative feeding involves killer whale pod members working together to subdue large baleen whales, much like wolf packs attacking large ungulates.

Dolphins exhibit a variety of specialized foraging behaviors. Some dolphins in Australia place sponges on their rostra presumably to aid in prey capture. Killer whales in Argentina and bottlenosed dolphins in several locations engage in strand feeding, in which they slide onto beaches after prey. Bottlenosed dolphins also engage in "kerplunking," a behavior that involves driving their flukes and tailstock through the water's surface, creating a large splash and bubbles that may flush prey from cover. They also engage in "fishwhacking," which involves striking fish with flukes, often sending them soaring, stunned, through the air. Atlantic spotted (*Stenella frontalis*) and bottlenosed dolphins use a behavior known as "crater feeding" to dig into sandy seafloors in search of buried prey. Dolphins around the world have also learned to take advantage of human fishing efforts, including obtaining fish lost or discarded from trawlers and seiners, and working to drive schools of fish toward artisanal fishermen working with cast or seine nets from shore. In the latter case, the barriers provided by the fishermen and the confusion from their fishing activity may enhance the dolphins' prey-capture efficiency. Many of these specialized foraging and feeding behaviors are believed to provide evidence for the cultural transmission of knowledge through dolphins' societies.

Typically, dolphin prey are eaten intact, swallowed head first. If a fish is too large to take in this way, or if it has dangerous spines that could injure the dolphin if ingested, the dolphin may break it into smaller pieces by tossing it, rubbing it on the seafloor, or in some cases, working with another dolphin to tear the fish apart. When feeding on large marine mammals, killer whales often work together to restrain the large prey while they bite off pieces of the animal.

Reproductive biology

Behaviors for courtship and mating for reproduction are not well understood for most dolphins. Sexual behaviors are used in several contexts, including developing and maintaining dominance and other social relationships, in addition to reproduction. Males and females of all ages, from the time they are several weeks old, engage in sexual behavior with members of the opposite and the same gender, and sometimes with their own close relatives. The vast majority of these sex-



A killer whale (*Orcinus orca*) hunts South American sea lions on a beach in Argentina. (Photo by François Gohier/Photo Researchers, Inc. Reproduced by permission.)



Spinner dolphins (*Stenella longirostris*) are found in the tropical and subtropical waters of the Atlantic, Indian, and Pacific Oceans. (Photo by François Gohier/Photo Researchers, Inc. Reproduced by permission.)

ual interactions are social in nature, but they confuse the issue of research that tries to identify those involved specifically in reproduction. Sexual behaviors include stroking with flippers and flukes, rubbing the genital region, inserting fin tips or beaks into the genital slits, and intromission of the fibro-elastic penis. Dolphins typically mate belly-to-belly, but mounting may involve males approaching at a different angle to the female's body. Copulations generally are brief, lasting less than a minute, but they may be repeated. Dolphins have large testes and exceptionally high sperm counts, facilitating multiple copulations.

Data for defining mating systems are difficult to collect for dolphins, but genetic studies are now allowing some of the first dolphin paternity testing, and continued work should clarify understanding. Available evidence suggests that monogamy is not a practice in which dolphins engage. Bottlenosed dolphin paternity tests indicate that females may use different sires for subsequent calves. For the better-studied dolphins, associations between breeding males and females tend to be brief, lasting days to weeks, and one male or male coalitions may associate with one receptive female at a time, sometimes battling with other males for access to the female. Males may move between female groups during a breeding season. This pattern has been referred to as serial polygyny or promiscuity.

Dolphin reproduction can occur anywhere within the animals' range, but calf rearing may lead to shifts in habitat use to more protected or productive areas, or to the creation of nursery subgroups of mothers with calves inside of larger dolphin groups. Reproductive seasonality may dictate where reproduction occurs for species that move over large areas or migrate seasonally. Seasonality tends to be most evident in environments that experience strong seasonal variations in water temperature or other environmental factors such as flooding cycles for riverine species. For example, most bottlenosed dolphins have well defined breeding seasons that vary with latitude, but births, after a 12-month gestation, tend to occur as temperatures warm and food is abundant. Similarly, tucuxi dolphins give birth during flood stage in the Amazon River, when food is most abundant, after a 10-month gestation.

Sexual maturity occurs between five and 16 years of age for dolphins, depending on the species. Larger species tend to mature later, and females tend to mature before males. Dolphins usually produce a single calf after gestation periods of 10-15 months, again depending on the species. The calf is born tail-first, and once the mother snaps the umbilical cord, the calf swims to the surface for its first breath. Following expulsion of the placenta, the calf begins nursing from the nipples on each side of the mother's genital slit. Nursing bouts are brief, but repeated often, as the calf receives milk that is very rich in fat. Calves may begin to capture small prey on their own when they are only a few months old, but may not be fully weaned from milk until they are up to 3.5 years old, and bottlenosed dolphins and pilot whales more than seven years old have been found with lactating mothers or with milk in their stomachs. The association between mother and calf may last for one or more years beyond nutritional weaning, suggesting the importance of learning and protection. Killer whales carry this pattern to an extreme, with adult female and male offspring remaining within the mother's pod. For all dolphins examined to date, it seems that mothers are fully responsible for calf rearing; paternal investment is limited to insemination.

Conservation status

The conservation status of dolphins varies by species, subspecies, and population. According to the IUCN Red List, only Hector's dolphin is considered Endangered, due primarily to incidental mortality in fishing gear. Of the 34 dolphin species, 17 are Data Deficient and five are Lower Risk/ Conservation Dependent. Given the lack of information available for 67% of the taxa, one should not draw too much solace from the current listing of only a single species as endangered. Data on population sizes and numbers of losses from specific human activities are lacking for many species.

Dolphins face many threats from human activities. The degree of risk from these threats varies from site to site. Few countries actively hunt dolphins in directed fisheries. Japan continues to harvest striped dolphins (*Stenella coeruleoalba*) in fisheries that involve driving schools ashore, harpooning, or crossbows. The dolphin population is in decline, and continued hunting is unsustainable. As numbers of striped dolphins decline, 10 other species of dolphins are being hunted in their place. International efforts to halt this fishery have not been



A killer whale (Orcinus orca) breaching. (Photo by © Brandon D. Cole/Corbis. Reproduced by permission.)

successful. In Peru, Sri Lanka, the Philippines, and elsewhere, incidental catches of dolphins in fishing gear have led to the development of directed fisheries for thousands of dolphins for meat, using purse seines, harpoons, gillnets, and explosives. Efforts to regulate some of these fisheries have had little effect on takes due to difficulties with monitoring and enforcement.

Other directed dolphin fisheries around the world involve commercial collection of bottlenosed dolphins and other species for oceanarium displays, research, and military activities. The vast majority of dolphins collected from the wild are bottlenosed, but smaller numbers of killer whales, false killer whales, Pacific white-sided dolphins (Lagenorbynchus obliquidens), Commerson's dolphins (Cephalorhynchus commersonii), and rough-toothed dolphins (Steno bredanensis) have also been collected for public display and interactive programs. These fisheries typically involve relatively small numbers of individuals, but when removals are concentrated in small areas and emphasize young females, locally resident populations can be placed at risk. Data indicate that removal of individual bottlenosed dolphins from stable communities can adversely impact the remaining community members in terms of calf survivorship or availability of appropriate social associates. Modeling efforts have shown that the existing captive population of bottlenosed dolphins in North America, if

breeding is managed appropriately, is sufficient to sustain itself with appropriate genetic diversity for decades without the need for new genes from the wild. Commercial collection of dolphins has been banned or restricted in a number of countries, but Cuba, Japan, and some African nations, among others, still engage in this activity.

Of much greater concern is the issue of dolphins killed incidentally in nets set for fish. One of the best known examples involved hundreds of thousands of pantropical spotted (Stenella attenuata) and spinner dolphins killed each year in the tuna seine net fishery in the eastern tropical Pacific Ocean from the 1950s into the 1990s. Currently, fewer than several thousand dolphins are killed each year in this fishery. This turnaround occurred as a result of changes in equipment and approaches, and increased efforts by the fishing crews to reduce mortalities, driven in large part by public outrage and pressure over the situation. Dolphins continue to be killed in large numbers in fishing nets in many parts of the world. Trawls, seines, and gillnets are responsible for dolphin mortalities. Efforts to make nets more reflective to dolphin echolocation, or the use of noisemaking "pingers" to alert dolphins to the presence of nets have met with mixed success. In the southeastern United States, most states have banned the use of large gillnets in inshore waters, but North Carolina continues to allow such fishing, leading to numbers of deaths



A pod of spinner dolphins (Stenella longirostris). (Photo ©Tony Wu/www.silent-symphony.com. Reproduced by permission.)

of bottlenosed dolphins in excess of what scientists consider to be sustainable. Efforts are underway through a federal "take reduction team" negotiation process to bring stakeholders together to arrive at a solution that considers the needs of the animals as well as those of the humans involved.

Other kinds of fishing activity also impact dolphins. Baited hooks on long-lines set for swordfish and other species kill or injure dolphins such as pilot whales. Monofilament fishing line and lures and hooks used in recreational fishing kill or injure dolphins through entanglement and ingestion. Crab trap float lines also entangle and drown dolphins.

Among the most insidious, worldwide threats to dolphins are environmental contaminants. More than 10,000 chemicals have entered the environment as a result of human activities. Many of these persistent toxic chemicals enter the dolphins' environment through airborne deposition and runoff, and work their way up through the food chain into dolphins through the fish they eat. Many of these chemicals bind with lipids, and as a result, they accumulate in fatty tissues such as blubber and are transferred to young through fat-rich milk. Chemicals such as PCBs and DDT metabolites and other pesticides have been found in some species at levels of great concern. Based on recent population declines correlated with measured levels of contaminants in blubber samples, killer whales in Puget Sound have recently come under scrutiny for endangered species status. Similarly, concentrations of contaminants in bottlenosed dolphin blubber from the southeastern United States have been measured at levels in excess of those of concern for human health, and evidence is mounting for the role of these contaminants in first-born calf mortality and in the decline of immune system function. While some chemicals have been banned as knowledge of their effects on health and reproduction become known, some will persist in the environment for decades to come; additionally, other chemicals are now emerging as potential sources of concern.


Habitat degradation and loss can take many forms for dolphins. Shoreline alteration and dredge-and-fill operations can decrease productivity of the prey that supports dolphin populations. For riverine species such as Irrawaddy dolphins and tucuxi, dams across rivers can isolate subpopulations, or prevent access to critical resources. Pollution from sewage, garbage, and other wastes can threaten dolphin health. Heavy fishing can lead to competition with fisheries for prey. Marine construction and vessel operations introduce noise that can lead to disturbance of normal activities, or interference with communication or biologically important sounds for the dolphins. High-energy pressure waves from explosives or military activities may injure or kill dolphins. Boat collisions also cause dolphin deaths and injuries in areas where high levels of boat traffic occur.

.

Significance to humans Dolphins have figured prominently in human lives for thousands of years. They are depicted in ancient Greek and Roman artwork, are incorporated into mythology, and appear in early writings. Their relationships to humans have long been considered special, with numerous ancient and contemporary accounts of dolphins saving humans lost at sea. The dolphins' smile (actually a fixed fact of anatomy rather than an expression of emotion), their endearing (mostly trained) antics in oceanaria, films, and television, reports of complex social behavior, the ease with which they can be trained to perform complex behaviors, their problem-solving capabilities, and early (false) claims that they could likely communicate in English have supported the idea in many peoples' minds that these creatures should be considered superior to other animals, on an elevated plane with humans.

As more is learned about dolphins, people have begun to develop an appreciation for the animals because of how well they are adapted to life in the sea, without the need to credit them with supernatural powers. Today, millions of people worldwide visit marine parks to see, feed, and/or swim with captive dolphins, or view wild dolphins on dolphin-watching tours, creating a multi-billion dollar industry. It has been argued that this increased familiarity with the animals encourages action to protect them. Others argue that holding dolphins in captivity is cruel exploitation. Increased interest in dolphins is creating conservation issues in some cases, as people begin to feed, swim with, and otherwise disturb wild dolphins.

Dolphins have been and are now used by humans for other purposes besides entertainment and education. In some places, they assist artisanal fishermen, or are harvested as an inexpensive source of protein. They are studied to understand their exceptional sonar and diving capabilities, and to evaluate their cognitive abilities. Dolphins have also been used by the military in the United States and the former Soviet Union to search for weapons, assist divers, and perform surveillance tasks.



1. Male spinner dolphin (*Stenella longirostris*); 2. Common bottlenosed dolphin (*Tursiops truncatus*); 3. Female killer whale (*Orcinus orca*). (Illustration by Michelle Meneghini)

Species accounts

Killer whale

Orcinus orca

SUBFAMILY Orcininae

TAXONOMY

Orcinus orca (Linnaeus, 1758), eastern North Atlantic.

OTHER COMMON NAMES

English: Orca; French: Orque.

PHYSICAL CHARACTERISTICS

Length 30 ft (9 m); weight 12,000 lb (5,600 kg). Mostly black bodies with white eye patches, saddles, and bellies. Large flippers and prominent dorsal fin, reaching height of 6 ft (2 m) on adult males.

DISTRIBUTION

Cosmopolitan, found in marine waters worldwide, with highest densities at higher latitudes.

HABITAT

Pelagic and coastal habitats, and along ice edges, concentrated where prey is abundant.

BEHAVIOR

Live in long-term, multi-generational stable pods, work cooperatively to capture prey.

FEEDING ECOLOGY AND DIET

Includes fish, pinnipeds, sea otters, dolphins, porpoises, and baleen whales, though different pods may specialize on mammal or fish prey.

REPRODUCTIVE BIOLOGY

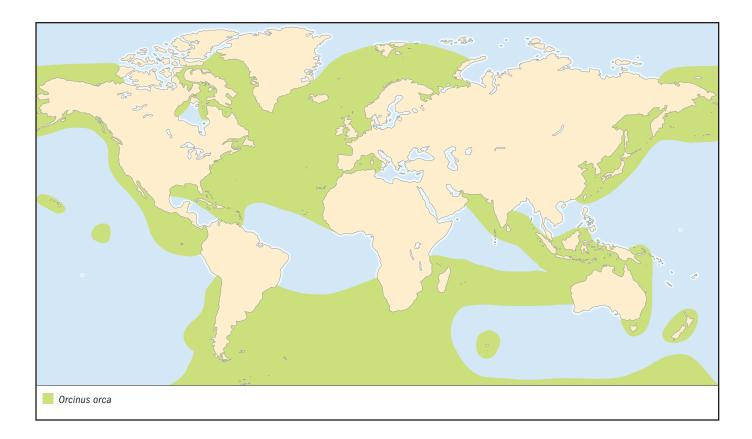
Single calf born after 15-month gestation period. Calves produced every three to eight years. Believed to be polygamous.

CONSERVATION STATUS

According to the IUCN Red List, in most parts of the species' range, killer whales are considered Lower Risk/Conservation Dependent. Because of declines in population size and findings of exceptionally high concentrations of environmental contaminants in blubber, killer whales inhabiting Puget Sound have been considered for endangered species status under the U.S. Endangered Species Act.

SIGNIFICANCE TO HUMANS

These are perhaps the highest-profile animals on public display at marine parks at several sites around the world, and form the basis of dolphin-watching businesses where they can be found regularly near shore. \blacklozenge



Common bottlenosed dolphin

Tursiops truncatus

SUBFAMILY Delphininae

TAXONOMY

Tursiops truncates (Montagu, 1821), Devonshire, England, UK.

OTHER COMMON NAMES

English: Atlantic bottlenosed dolphin; French: Souffleur; German: Grosser tümmler; Spanish: Tonina.

PHYSICAL CHARACTERISTICS

Length 8–12.5 ft (2.5–3.8 m); weight 500–1,100 lb (227–500 kg). Geographic variability. Gray or brown backs, shading lighter laterally, light gray or white belly.

DISTRIBUTION

Worldwide in tropical to temperate waters.

HABITAT

Density highest near shorelines and in bays and estuaries, but also found in pelagic waters.

BEHAVIOR

Form small groups of somewhat fluid composition, often occupying a long-term home range. Some associations may last for decades. Seasonally migratory at extremes of species range.

FEEDING ECOLOGY AND DIET

Includes fish and invertebrates, especially squid. They feed individually or cooperatively, and they often take advantage of human fishing activities to supplement their own foraging efforts. A variety of specialized feeding patterns have been reported, specific to particular habitats.

REPRODUCTIVE BIOLOGY

A single calf is born after a 12-month gestation period. The calf is reared by mother for three to six years, until the birth of her next calf. Studies have indicated a promiscuous, polygynous mating system with male-male competition.

CONSERVATION STATUS

The IUCN Red List indicates that this species is Data Deficient. As the most common coastal dolphin in much of the world, it is exposed to a high level of human activity, including pollution, commercial and recreational fisheries, boat traffic, marine construction, commercial collection, and habitat loss. The effects of these impacts remain to be fully evaluated, but data suggest serious concerns in parts of the species range.

SIGNIFICANCE TO HUMANS

Represented in the works of ancient Greeks and Romans, bottlenose dolphins today are among the most familiar dolphins, from television, film, and marine parks around the world where they are displayed. They are hunted in Japan, Peru, the Philippines, Chile, Venezuela, Sri Lanka, and the West Indies. They have been used in military operations by several countries, and for research. ◆

Spinner dolphin

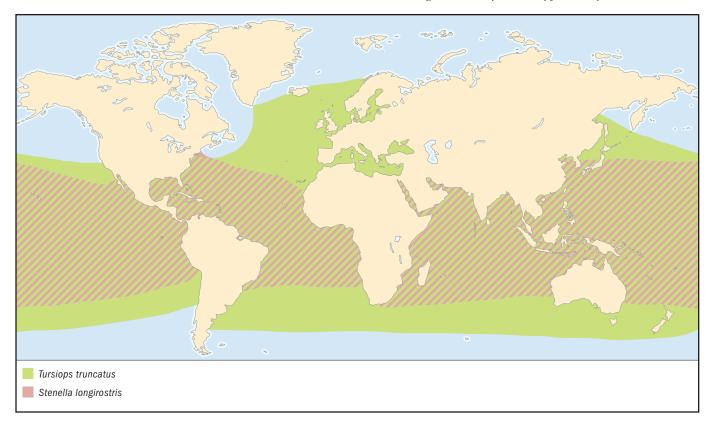
Stenella longirostris

SUBFAMILY

Delphininae

TAXONOMY

Stenella longirostris (Gray, 1828), type locality unknown.



English: Long-snouted dolphin; French: Dauphin à ventre rose; Spanish: Delfín tornillon.

PHYSICAL CHARACTERISTICS

Length 7.7 ft (2.3 m); weight 170 lb (78 kg). Geographic variability. Some forms are nearly uniformly gray, while others are strikingly marked with black backs, gray sides, and white bellies, with black flippers, beaks, and a connecting stripe.

DISTRIBUTION

Found in tropical to warm temperate waters worldwide.

HABITAT

Live in pelagic habitats, in open ocean regions as well as near oceanic island shorelines. They feed over escarpments, and rest in nearby shallow bays and inside atolls where these are available to them.

BEHAVIOR

Spinner dolphins were named after their characteristic behavior of leaping from the water and spinning one or more times around their longitudinal axis before returning to the water. They swim in large groups of fluid composition. Near oceanic islands they are known to occupy long-term home ranges.

FEEDING ECOLOGY AND DIET

Includes small fish and invertebrates associated with the deep scattering layer. They feed at night when this layer moves up to within 600 ft (200 m) of the surface.

REPRODUCTIVE BIOLOGY

Give birth to a single calf after a 10.5-month gestation period. Calves are produced about every three years on average. Thought to be polygynous.

CONSERVATION STATUS

Spinner dolphins are listed as Lower Risk/Conservation Dependent. Some populations were reduced almost by half by tuna seine net fisheries during the 1950s to early 1990s. Today, some spinner dolphins are killed in nets in the tropics for bait, meat, or incidentally, and exposure to harassment from dolphin watching is of concern in other areas.

SIGNIFICANCE TO HUMANS

Used by tuna fishermen to indicate the presence of tuna below. They also form the basis for a dolphin-watching industry in several locations. \blacklozenge

Common name / Scientific name/	Physical	Habitat and			Conservation
Other common names	characteristics	behavior	Distribution	Diet	status
Commerson's dolphin <i>Cephalorhynchus commersonii</i> German: Commerson-Delfin; Spanish: Marsopa de anteojos	Coloration is black and white. Black color extends from head to behind blowhole, down the side (including the flippers, dorsal fin, and tailstock). Rest of the body is pure white. Head and body length 25.2–57.7 in (64–146.5 cm), weight 57.3–189.6 lb (26–86 kg).	Coastal regions near the mouths of bays and estuaries, or over the wide shallow continental shelf, where the tidal range is great. Birthing season is between early spring and late summer, from October to March. Groups are made up of one to three indi- viduals.	Indian Ocean and Atlantic Ocean.	Consists of mysid shrimp, three species of fish, squid, algae, isopods, and other benthic invertebrates.	Not threatened
Black dolphin <i>Cephalorhynchus eutropia</i> English: Chilean dolphin; German: Weißbauchdelfin; Spanish: Delfín chileno	Coloration is black, except for white coloration of belly, chin, sides, and anterior of the back. No beak, a number of teeth. Females slightly larger than males. Head and body length 31.5–43.3 in (80–110 cm), weight 57.3–163.1 lb (26–74 kg).	Areas of strong tidal flow above a steeply dropping continental shelf. Mate in the early winter and bear their young in the spring. Females have one calf every two years. Very shy species, groups of 8 to 14 individuals.	Pacific Ocean, off the coast of Chile and as far south as Tierra del Fuego.	Feed on sea bottom, mainly on fish, squid, and crustaceans.	Not threatened
Short-beaked saddleback dolphin <i>Delphinus delphis</i> English: Common dolphin; German: Gemeiner Delfin; Spanish: Delfín común	Coloration of back is black or dark brown, underside is white or cream colored. Dark streak runs from the lower jaw to the flipper. Eyes are encircled with black markings, beak is black. Crisscross pattern runs across the side. Head and body length 60–96 in (152.4–243.8 cm), weight 220.4–300 lb (100–136 kg).	Offshore and occasionally inshore. Groups consist of 10–500, largest groups in eastern tropical Pacific. May often be found in large, active schools.	Atlantic Ocean, Pacific Ocean, and Indian Ocean; abundant in the Mediterranean Sea, as well as in the Black Sea, the Gulf of Mexico, and the Red Sea.	Fish and squid or octopus.	Not threatened
Pygmy killer whale <i>Feresa attenuata</i> German: Zwerggrindwal	Coloration is dark gray to black with paler underside, some white on belly. Rounded head, no beak, white lips, white patch on tip of lower jaw. Large and conical teeth. Sub-triangular, high dorsal fin that points backwards. Head and body length 82.7– 102.4 in (210–260 cm), weight 242.5– 374.8 lb (110–170 kg).	Tropical waters, though it has been spotted in cooler waters off the west coast of southern Africa and Peru. Prefers subtropical and tro- pical waters usually in deep water in the open oceans and is rarely found in closed water. Believed to be non- migratory. Aggressive and extremely acrobatic. Calves are born during summer months.	Around Japan and Hawaii and in the warmer eastern areas of the North Pacific Ocean. Also in the west Indian Ocean, around tropical western Africa in the Atlantic Ocean, and in the Gulf of Mexico.	Mainly squid, octopus, and large fish, e.g., tuna and dolphinfish.	Data Deficient
Short-finned pilot whale Globicephala macrorhynchus French: Globicéphale tropical; German: Indischer Grindwal; Spanish: Calderón negro	Coloration is very dark brown, or gray- black. Light gray or white patch in the shape of an anchor on the throat and chest. Streak behind eye and behind dorsal. Bulbous forehead, small mouth, pointed flippers, rounded dorsal fin. Head and body length: male 23.6 ft (7.2 m), female 16.7 ft (5.1 m); maximum body weight: male 4.35 tons (3.95 tonnes), female 1.5 tons (1.4 tonnes).	Tropical, subtropical, and warm temperate waters where the surface has a temperature of 46.4–77°F (8–25°C). Will enter coastal and shallow waters in search of food. Families consist of up to 40 individuals and may even reach 100 indivi- duals. Extremely social, not acrobatic, vocalize with clicks and whistles.	All tropical, subtropical, and warm temperate oceans.	Mainly squid and octopus, otherwise fish.	Lower Risk/ Conservation Dependent
Long-finned pilot whale <i>Globicephala melas</i> German: Gewöhnlicher Grindwal	Coloration is black, white belly, spherical head, long tapering trunk. Dorsal fin has a long base. Tail is long and high, flipper is one-fifth of the body. Average head and body length: male 19.7–26 ft (6–8 m), female 16.4–19.7 ft (5–6 m).	Cooler waters. There are two population, northern and southern, which do not meet, mix, and interbreed because they are separated by a wide band of warm tropical water. Travels in small groups of 4 to 6 individuals. Occasionally seen in herds of 50 or more and, on some occasions, they will gather by the hundreds. Inborn fear of killer whale.	Nearctic area of Atlantic Ocean.	Mainly squid and cod, but also a variety of other fish.	Not threatened
[continued]					

Common name / Scientific name/ Other common names	Physical characteristics	Habitat and behavior	Distribution	Diet	Conservation status
Risso's dolphin <i>Grampus griseus</i> French: Dauphin de Risso, grampus; German: Rundkopfdelfin; Spanish: Delfín de Risso, fabo calderón	Coloration may vary from blue-gray, gray-brown, to almost white. Large, blunt head, no beak, males may have scars. Mouth slants upwards, dorsal fin is tall and curved, tail stock is thick. Head and body length 9.2–12.6 ft (2.8–3.85 m), weight up to 1,100 lb (500 kg).	Warm temperate and tropical offshore waters and are seen close to shore only when the continental shelf is narrow. Groups consist of 3 to 50 individuals. Occasional aggregations of up to 4,000 are also seen, and they often mix with other dolphin spe- cies. Make a variety of sounds, including signature whistle. Mass and individual strandings not uncommon.	Deep tropical and warm temperate waters in both the Northern and Southern Hemispheres.	Mainly squid and octopus, but also other varieties of fish.	Data Deficient
Fraser's dolphin <i>Lagenodelphis hosei</i> French: Dauphin de Fraser; German: Borneo-Delfin, Fraser- Delfin; Spanish: Delfin de Borneo	Robust, small, and pointed flippers and dorsal fin. Coloration is dark blue-gray or gray-brown. Short beak, dark upper jaw. Chin, throat, and belly are white. Gray line runs from melon to flanks. Head and body length 6.6–8.7 ft (2– 2.65 m), weight around 440 lb (200 kg).	Only in tropical and sub- tropical waters. Breeding appears to be year-round with a possible peak in the summer months. Group sizes consist of 100–2,500 individuals.	Atlantic Ocean, Pacific Ocean, and Indian Ocean.	Primarily eat fish, but they also feed on squid, cuttlefish, and shrimp.	Data Deficient
Atlantic white-sided dolphin <i>Lagenorhynchus acutus</i> German: Weißseitendelfin	Back is black or dark purple to gray, ventral side is yellow to tan. A blaze runs from each side to the tail stock. Pale gray stripe also runs along the length of the body. Belly is pale, yellowish. Dark stripe runs from the corner of the jaw to the insertion point of flippers. Large, dark eye patches. Head and body length 95.7–8.4 in (243–250 cm), weight 401.2–515.9 lb (182–234 kg).	Cool waters, average 44.6– 53.6°F (7–12°C), of the North Atlantic Ocean. Calving sea- son is in summer. Uses clicks and whistles to communicate. Fast swimmer, feeds in small groups.	North Atlantic Ocean.	Mainly small schooling fish and squid, but also herring, smelt, silver hake, and shrimp.	Not listed by IUCN
Atlantic humpback dolphin <i>Sousa teuszii</i> French: Dauphin à bosse de l'atlantique; German: Kamerunfluss-Delfin; Spanish: Bufeo africano, delfín blanco africano	Younger individuals are cream colored, graying as they age. Unusual dorsal fin that is curved and humped. Second, smaller hump exists on dorsal side. Head and body length 47.2–98.4 in (120–250 cm), average weight 165.3– 330.7 lb (75–150 kg).	Tropical waters close to the West African shoreline. They are not thought to venture more than $0.6-1.2$ mi $(1-2 \text{ km})$ away from the shore in an effort to avoid killer whales. Solitary, often travel and feed alone. Groups may range from 2 to 10 individuals. One offspring is born at a time.	Atlantic Ocean waters off the coast of western Africa, from Mauritania south to Angola.	Fish such as sardines and mullet.	Data Deficient
Striped dolphin Stenella coeruleoalba French: Dauphin bleu et blanc, dauphin rayé; German: Blau-Weißer Delfin; Spanish: Delfín blanco y azul	Fusiform body, tall dorsal fins, long and narrow flippers, prominent beak, distinctive color, and stripe pattern on body. Coloration is bluish gray with dark dorsal cape and light ventral coloration. Head and body length 86.6–92.9 in (220– 236 cm), weight up to 198.4–330.7 lb (90–150 kg).	Offshore and inshore warm temperate and tropical waters. Mating season is in winter and early summer. Group size ranges from a few to over 1,000 individuals. Three different kinds of schools often occur: juvenile, breeding adults, and nonbreeding adults.	Atlantic Ocean, Pacific Ocean, and Indian Ocean in warm temperate and tropical seas throughout the world.	Mainly cephalopods, crustaceans, and bony fishes.	Lower Risk/ Conservation Dependent

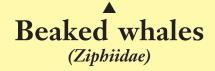
Resources

Books

- Berta, A., and J. L. Sumich. *Marine Mammals: Evolutionary Biology*. San Diego: Academic Press, 1999.
- Leatherwood, S., and R. R. Reeves. *The Sierra Club Handbook of Whales and Dolphins*. San Francisco: Sierra Club Books, 1983.
- Le Duc, R. G. A Systematic Study of the Delphinidae (Mammalia: Cetacea) using Cytochrome b Sequences. PhD dissertation, University of California, San Diego, 1997.
- Norris, K. S., B. Würsig, R. S. Wells, and M. Würsig. *The Hawaiian Spinner Dolphin*. Berkeley: University of California Press, 1994.
- Reeves, R. R., B. D. Smith, E. A. Crespo, and G. Notarbartolo di Sciara. Dolphins, Whales, and Porpoises: 2002–2010 Conservation Action Plan for the World's Cetaceans. Gland, Switzerland: IUCN, 2003.
- Reeves, R. R., B. S. Stewart, P. J. Clapham, and J. A. Powell. *Guide to Marine Mammals of the World*. New York: Alfred A. Knopf, 2002.

- Reynolds, J. E. III, and S. A. Rommel, eds. *Biology of Marine Mammals*. Washington, DC: Smithsonian Institution Press, 1999.
- Reynolds, J. E. III, R. S. Wells, and S. D. Eide. *The Bottlenose Dolphin: Biology and Conservation*. Gainesville: University Press of Florida, 2000.
- Rice, D. W. Marine Mammals of the World: Systematics and Distribution. Special Publication No. 4. Society for Marine Mammalogy, 1998.
- Ridgway, S. H., and R. Harrison, eds. Handbook of Marine Mammals. Vol. 5. San Diego: Academic Press, 1994.
- Ridgway, S. H., and R. Harrison, eds. Handbook of Marine Mammals. Vol. 6. San Diego: Academic Press, 1999.
- Twiss, J. R. Jr., and R. R. Reeves, eds. Conservation and Management of Marine Mammals. Washington, DC: Smithsonian Institution Press, 1999.

Randall S. Wells, PhD



Class Mammalia Order Cetacea Suborder Odontoceti Family Ziphiidae

Thumbnail description

Small- to medium-sized whales, characterized by a noticeable beak with no crease between it and the forehead, a single pair of throat grooves, a robust cigar-shaped body, small dorsal fin positioned two-thirds of the way along the body, large flukes lacking a central notch, and very reduced dentition with only one or two pairs of teeth that form tusks in most species

Size

13-42 ft (3.9-12.8 m)

Number of genera, species

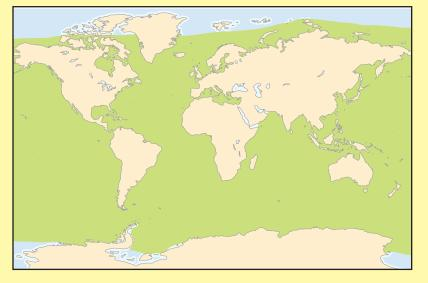
6 genera; 21 species

Habitat

Deep ocean, particularly around seabed features such as canyons, seamounts, and escarpments

Conservation status

Lower Risk/Conservation Dependent: 4 species; Data Deficient: 15 species



Distribution

All oceanic waters deeper than 660 ft (200 m), from the ice edge to the equator

Evolution and systematics

The beaked whales were one of the first lineages to split from the ancestral group of toothed whales, and now form the second largest family of living species in the order Cetacea. Although some fossil beaked whales are known, it is not clear how these relate to modern species. Fossils may represent extinct lineages or ancestors to modern species. The genera Ziphius, Tasmacetus, and Indopacetus all contain a single species each, while the genera Berardius and Hyperoodon both contain two species. In contrast, the genus Mesoplodon contains 14 species. Currently, no beaked whale species is separated into subspecies.

Physical characteristics

Adult beaked whales range in body length from 13 ft (3.9 m) in the pygmy beaked whale (*Mesoplodon peruvianus*) to 42 ft (12.8 m) in Baird's beaked whale (*Berardius bairdii*). With the exception of Cuvier's beaked whale (*Ziphius cavirostris*), all beaked whales have a noticeable beak, and in none of the species is there a crease between the beak and the forehead, which is found in other toothed whales. Between the lower jaws is a single pair of throat grooves that are used in feeding. The body is cigar-shaped, with the greatest girth occurring in the middle. The dorsal fin is relatively small, sub-triangular in shape, and is set two-thirds of the way along the body. The pectoral fins are also relatively small and can be held against the body in recessed flipper pockets. The tail

flukes are broad and are unique in cetaceans in lacking a central notch. The dentition is greatly reduced in all species, except Shepherd's beaked whale (*Tasmacetus shepherdi*), which has only one or two pairs of teeth remaining in the lower jaw and none remaining in the upper jaw. In all species apart from those of the genus *Berardius*, these teeth erupt in adult males to form tusks, though they never erupt in adult females. The position and shape of the tusks vary between beaked whale



The lower jaw and teeth of Baird's beaked whale (*Berardius bairdii*), seen in Wadaura, Boso Peninsula, Japan. (Photo by © Mako Hirose/ Seapics.com. Reproduced by permission.)



Before diving, Cuvier's beaked whale (*Ziphius cavirostris*) takes about a 20 second breath. (Photo by © Todd Pusser/Seapics.com. Reproduced by permission.)



An adult male Blainville's beaked whale (Mesoplodon densirostris), Hawaii. (Photo by @ Michael S. Nolan/Seapics.com. Reproduced by permission.)



Cuvier's beaked whale (*Ziphius cavirostris*), seen in the Azores Islands, Portugal. (Photo by © Whale Watch Azores/Seapics.com. Reproduced by permission.)



A northern bottlenosed whale (Hyperoodon ampullatus) diving. (Photo by Flip Nicklin/Minden Pictures. Reproduced by permission.)



The northern bottlenosed whale (*Hyperoodon ampullatus*) has a short, bottle-shaped beak. (Photo by Flip Nicklin/Minden Pictures. Reproduced by permission.)

species and are the primary features used to identify species. The color of beaked whales varies from light brown to slate gray and black. In some species there are also areas of contrasting light colors, which can be sexually dimorphic. Adult males of many species are covered in long pale lines that are scars caused by the tusks of other males.

Distribution

Beaked whales have been recorded from all oceanic waters beyond the continental shelf edge and from the ice-edge at the poles to the equator. However, individual species generally have a more restricted distribution. Only two species, Cuvier's beaked whale and Blainville's beaked whale (*Mesoplodon densirostris*), have been recorded from more than two oceans, and some species appear to have a very restricted distribution, such as the newly described Perrin's beaked whale (*Mesoplodon perrini*), which to date has only been recorded from the waters along the coast of California.

Habitat

Beaked whales occupy deep oceanic waters of greater than 660 ft (200 m) beyond the edges of the continental shelf, with most sightings occurring in water depths between 3,300 and 9,900 ft (1,000–3,000 m). Sightings of living beaked whales are often concentrated around marine features such as canyons, seamounts, shelf edges, and escarpments.

Behavior

Beaked whales are generally seen in small groups of fewer than 10 animals, but group size and structure vary between species. Where studies exist, individual animals have been resighted within and between years in the same area, indicating some level of site fidelity. Some species of beaked whales show evidence of regular migrations.

Feeding ecology and diet

Beaked whales primarily feed on deepwater squid, fish, and occasionally crustaceans, ranging in sizes from a few ounces (grams) to several pounds (kilograms). The presence of bottomliving prey species as well as small stones in the stomachs of beaked whales suggests that they are capable of diving to the seabed in water depths of 3,300 ft (1,000 m) or more to forage. Prey capture is thought to occur by suction feeding, with animals using their piston-like tongues and expandable throatgrooves to suck prey into the mouth.

Reproductive biology

Single calves are the norm in beaked whales and these calves remain close to their mothers for at least the first year before being weaned. The presence of large sexually dimorphic weapons (the tusks) and the restriction of intraspecific scarring to adult males suggests that most species are polygamous, with adult males actively competing aggressively for access to receptive females.

Conservation status

Four beaked whale species are listed as Lower Risk/Conservation Dependent by the IUCN, and 15 are listed as Data Deficient, which reflects the lack of studies of these species.



Baird's beaked whale (*Berardius bairdii*) has the ability to stay underwater for over an hour. (Photo by Randall S. Wells. Reproduced by permission.)




An adult male Blainville's beaked whale (*Mesoplodon densirostris*), seen in the Canary Islands, Spain. (Photo by © Fabian Ritter/Seapics.com. Reproduced by permission.)

The northern bottlenose whale was hunted commercially in the past, but in 1977 the population was considered to be depleted by the International Whaling Commission (IWC) and the fishery was closed.

Significance to humans

In general, beaked whales have little significance to humans. Three species of beaked whales have been commercially hunted by humans: the northern bottlenosed whale in the North Atlantic and Cuvier's beaked whale and Baird's beaked whale by the Japanese in the North Pacific. Other beaked whale species are occasionally taken in several parts of the world either as bycatch in fishing nets or from whale fisheries directed at other species.



1. Male northern bottlenosed whale (*Hyperoodon ampullatus*); 2. Female Longman's beaked whale (*Indopacetus pacificus*); 3. Male Shepherd's beaked whale (*Tasmacetus shepherdi*); 4. Male Cuvier's beaked whale (*Ziphius cavirostris*); 5. Male Blainville's beaked whale (*Mesoplodon densirostris*); 6. Male Baird's beaked whale (*Berardius bairdii*). (Illustration by Bruce Worden)

Species accounts

Northern bottlenosed whale

Hyperoodon ampullatus

TAXONOMY

Hyperoodon ampullatus (Forster, 1770), Maldon, England.

OTHER COMMON NAMES

English: Altantic bottlenosed whale, flathead, bottlehead; French: Grand souffleur à bec d'oie; German: Butskof; Spanish: Hocico de botella.

PHYSICAL CHARACTERISTICS

Adult males reach up to 33 ft (10 m) in length, while adult females are noticeably smaller, reaching only 28 ft (8.5 m). The body is robust, with a large bulbous head and short beak. The forehead becomes more bulbous in adult males due to the growth of two large bony crests on the skull. The single pair of teeth found in the lower jaw remains relatively small and barely erupted even in the oldest males. Dark on the back, with a paler belly, although adult males may also have a pale area on the forehead.

DISTRIBUTION

Endemic to the polar to warm-temperate waters of the North Atlantic. They are regularly recorded from the Norwegian Sea, around Greenland, and off Labrador south to the Bay of Biscay, the Azores, and Nova Scotia, as well as further south.

HABITAT

Generally found in deep waters beyond the edge of the continental shelves and is usually seen in water depths of greater than 3,300 ft (1,000 m). Off the coasts of Nova Scotia, one population is regularly sighted over a deep marine canyon known as the Gully, however, northern bottlenose whales are also recorded over continental slopes and plateaus.

BEHAVIOR

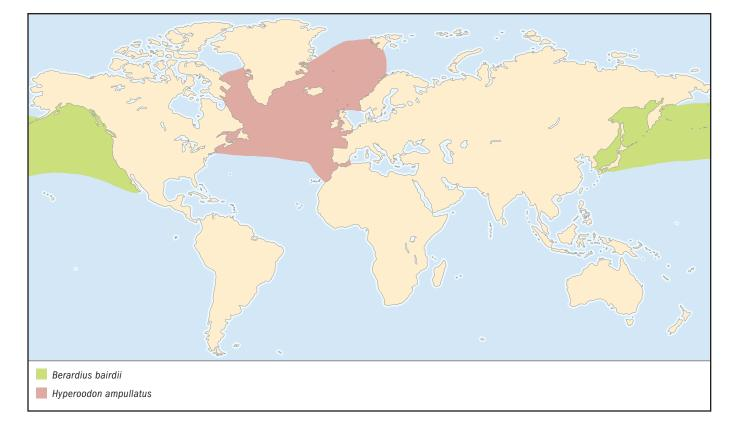
Usually occur in groups of about four individuals, although larger groups of more than 10 have been sighted. Adult males have been seen aggressively head-butting each other, using the large bony crests in their foreheads as battering rams, and such combat may relate to competition for females. Some populations may migrate, moving northward in late winter and spring and southward in late summer and autumn. However, other populations such as in the Gully off Nova Scotia are apparently nonmigratory.

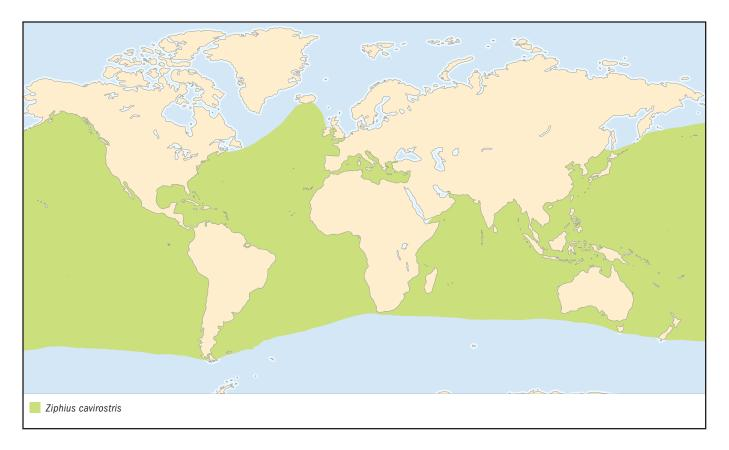
FEEDING ECOLOGY AND DIET

In the northern North Atlantic, squid of the genus *Gonatus* are the most commonly consumed prey, although other squid species and deepwater fish are eaten in some locations. Northern bottlenose whales usually dive close to the seabed when foraging and can dive to depths of over 5,000 ft (1,500 m) for up to 80 minutes or more.

REPRODUCTIVE BIOLOGY

Calves are born in late spring and summer after a gestation of approximately 12 months and will nurse for approximately another 12 months. Both males and females mature around the age of seven to 10 years. Adult males are larger than adult fe-





males, and this species may well be polygamous, however the exact mating system remains unclear.

CONSERVATION STATUS

In 1977, northern bottlenosed whales were declared depleted by the International Whaling Commission, and commercial whaling for this species ceased. It is currently classified as Data Deficient by the IUCN.

SIGNIFICANCE TO HUMANS

None known. ♦

Baird's beaked whale

Berardius bairdii

TAXONOMY

Berardius bairdii (Stejneger, 1882), Commander Islands, Russia.

OTHER COMMON NAMES

English: Northern four-toothed whale, giant bottlenosed whale.

PHYSICAL CHARACTERISTICS

Reaches up to 39 ft (12 m) in males and 42 ft (12.8 m) in females. They have a noticeable beak with two pairs of teeth in the lower jaw and a relatively steep forehead. The teeth erupt to become functional in both males and females as they mature. Their bodies are generally dark gray or black all over, with adults gaining pale linear scars as they grow older.

DISTRIBUTION

Endemic to the North Pacific and found from as far south as Japan and Mexico, and north to Siberia, the Aleutian Islands, and Alaska.

HABITAT

Generally found in deep waters beyond the edge of the continental shelves and usually seen in water depths of greater than 3,300 ft (1,000 m). Most sightings occur over marine features such as seamounts, escarpments, and continental slopes.

BEHAVIOR

Usually found in groups of up to 10 animals, although larger groups of up to 30 have been recorded; groups may contain several mature adults of both sexes. They typically dive for about 30 minutes or more and may dive to more than 3,300 ft (1,000 m) to feed.

FEEDING ECOLOGY AND DIET

Consumes deepwater squid and fish species.

REPRODUCTIVE BIOLOGY

Despite being hunted, reproduction of Baird's beaked whales remains poorly known. The length of gestation is unclear, with some speculating that it lasts 10 months while others think it lasts 17 months; females may only produce a calf every three or so years. Males mature before females and apparently live longer. The mating system is unknown.

CONSERVATION STATUS

Classified as Data Deficient by the IUCN.

SIGNIFICANCE TO HUMANS

The Japanese hunt Baird's beaked whales off the coasts of Japan and in the western Pacific. Other than this, this species has little significance to humans. ◆

Cuvier's beaked whale

Ziphius cavirostris

TAXONOMY Ziphius cavirostris G. Cuvier, 1823, France.

OTHER COMMON NAMES

English: Goose-beaked whale; French: Ziphius de Cuvier; German: Cuvier-Schnabelwal; Spanish: Ballena de Cuvier.

PHYSICAL CHARACTERISTICS

Up to 23 ft (7 m) in length and brown to tan in color. Adult males have pale heads and backs, and can be covered in large numbers of long pale scars caused by the tusks of other males. Their tusks are conical in shape, situated at the tip of the lower jaw, and only erupt to become functional in adult males.

DISTRIBUTION

The widest distribution of any beaked whale species, being found in tropical to cold-temperate waters of all the world's oceans.

HABITAT

Generally found in deep waters beyond the edge of the continental shelves and usually seen in water depths of greater than 3,300 ft (1,000 m). Sightings are often reported over marine features such as canyons, escarpments, and shelf edges.

BEHAVIOR

Recorded in groups of up to seven animals. While at the surface, the most characteristic behavior is a three-quarter lunge out of the water, often in response to a close approach by a boat. Dives may last for more than 30 minutes and animals may reach depths of over 3,300 ft (1,000 m).

FEEDING ECOLOGY AND DIET

Consumes deepwater squid, fish, and crustaceans, and dives to great depths to capture them.

REPRODUCTIVE BIOLOGY

Almost nothing is known about reproduction. Adult males are larger than females and have high levels of scarring caused by the tusks of other males. These features are consistent with a polygamous mating system.

CONSERVATION STATUS

Classified as Data Deficient by the IUCN.

SIGNIFICANCE TO HUMANS

Taken in small numbers by Japanese whalers in the North Pacific. Other than this, Cuvier's beaked whales are of little significance to humans. \blacklozenge

Blainville's beaked whale

Mesoplodon densirostris

TAXONOMY

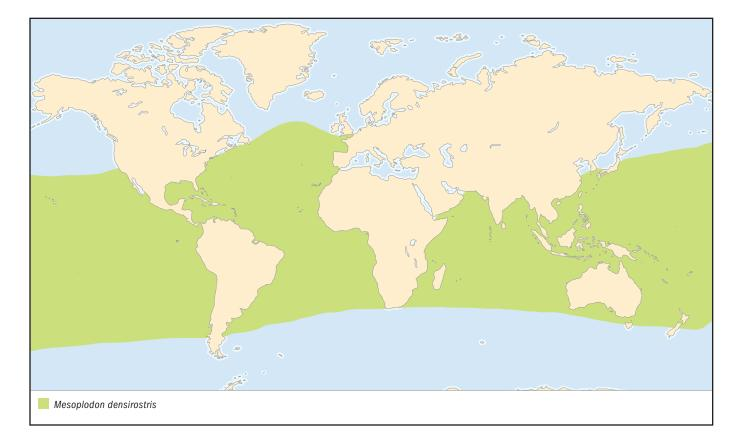
Mesoplodon densirostris (Blainville, 1817), type locality unknown.

OTHER COMMON NAMES

English: Dense beaked whale; German: Blainville-Schnabelwal.

PHYSICAL CHARACTERISTICS

Between 15 and 16 ft long (4.5–5 m), with a relatively long beak and a noticeable arch midway along the lower jaw. In



adult males, this arch becomes enlarged and two large tusks erupt from the top. Younger animals are gray or dark gray on top and pale underneath, however adult animals are often brown, gray, or dark all over. In adult males, the head and back can be covered in a very large number of white scars caused by the tusks of other males.

DISTRIBUTION

Found in all tropical to warm-temperate waters around the globe, although they are most commonly recorded around oceanic tropical islands.

HABITAT

This species is recorded in shallower waters than most other beaked whale species and can be seen in water depths of as little as 330 ft (100 m). Around oceanic islands, most sightings are in water depths of less than 3,300 ft (1,000 m).

BEHAVIOR

Relatively little is known about behavior other than the fact that they are deep-divers and often dive for up to 30 minutes or more. However, the heavy scarring found on adult males indicates that they engage in aggressive combat, presumably over access to females.

FEEDING ECOLOGY AND DIET

Deepwater squid and fish have been recorded in the stomachs of Blainville's beaked whales, and they are thought to forage at or close to the seabed.

REPRODUCTIVE BIOLOGY

Apparently polygamous, with adult males competing aggressively with each other for access to females. Groups with more than one adult male are rarely recorded. However, males do not appear to remain with a single female group and may rove between them looking for receptive females. Calves remain close to their mothers for the first year, with weaning occurring after 12 months. Both sexes mature at around 10 years of age.

CONSERVATION STATUS

Classified as Data Deficient by the IUCN. Although occasionally killed by fishermen, either purposefully or accidentally in fishing nets set for other species, this species has never been hunted commercially.

SIGNIFICANCE TO HUMANS

Generally unknown to most humans and, when encountered, few people even identify them correctly, most thinking they are large dolphins. \blacklozenge

Shepherd's beaked whale

Tasmacetus shepherdi

TAXONOMY

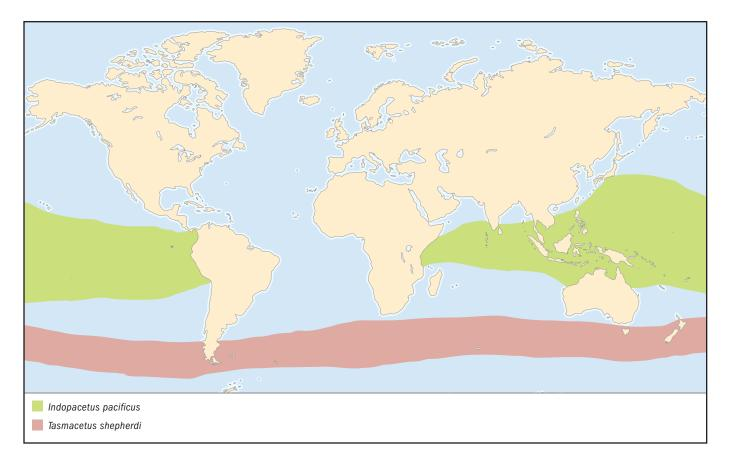
Tasmacetus shepherdi Oliver, 1937, New Zealand.

OTHER COMMON NAMES

English: Tasman beaked whale.

PHYSICAL CHARACTERISTICS

Up to 23 ft (7 m) in length, with a long beak and rounded forehead. They are dark on the back, with lighter sides and belly. Has numerous small, peg-like teeth in both the upper and lower jaws as well as a pair of large sexually dimorphic tusks at the tip of the lower jaw.



Family: Beaked whales

DISTRIBUTION

All records come from the colder waters of the Southern Hemisphere; the majority of records come from New Zealand, with additional records from southern Australia, the Chatham Islands, Juan Fernandez Islands, Argentina, and South Africa.

HABITAT

With no confirmed sightings at sea, nothing is currently known about its habitat preferences.

BEHAVIOR

Little is known about its behavior.

FEEDING ECOLOGY AND DIET

It is thought that deepwater fish may make up a greater proportion of the diet of Shepherd's beaked whale than other beaked whales, although this is based on stomach contents analysis from a single animal.

REPRODUCTIVE BIOLOGY

Nothing is known about its reproductive biology.

CONSERVATION STATUS Classified as Data Deficient by the IUCN.

SIGNIFICANCE TO HUMANS

Shepherd's beaked whale was only discovered in 1937, and has had little significance to humans. \blacklozenge

Longman's beaked whale

Indopacetus pacificus

TAXONOMY

Indopacetus pacificus (Longman, 1926), Queensland, Australia.

OTHER COMMON NAMES

English: Indopacific beaked whale.

PHYSICAL CHARACTERISTICS

The only two definite records consist of two skulls. From this, it has been estimated that this species is about 23 ft (7 m) long. Possible sightings are of animals about 23-26 ft (7–8 m) long, with a moderately long beak and bulbous forehead and varying in color from tan to grayish brown.

DISTRIBUTION

The two definite records of Longman's beaked whale were found on a beach in Queensland, Australia, and in a fertilizer factory in Somalia. However, possible sightings have been recorded from the tropical waters of the Pacific and Indian Oceans.

HABITAT

This species' habitat is not known.

BEHAVIOR

Sightings of possible Longman's beaked whales are of groups of animals usually between 15 and 20 animals, although some groups number up to 100.

FEEDING ECOLOGY AND DIET Nothing is known, as it has never been seen in the wild.

REPRODUCTIVE BIOLOGY Nothing known.

CONSERVATION STATUS Classified as Data Deficient by the IUCN.

SIGNIFICANCE TO HUMANS None known. ◆

Common name / Scientific name/	Physical	Habitat and	Distribution	Dist	Conservation
Other common names Arnoux's beaked whale Berardius arnuxii English: Southern four-toothed whale, southern giant bottlenosed whale; French: Bérardien d'Arnoux; Spanish: Ballena de pico de Arnoux	characteristics Dark or dark brown, often covered with many long, thin white scars. Long beak and steeply sloping forehead. Both males and females have only two pairs of teeth, found in the lower jaw. These erupt to become functional only in adults. Body length 25–30 ft (7.8–9.7 m).	behavior Groups of up to 80 individuals. Found in deep open waters, along the ice edge, and in open areas within seasonal ice fields.	Distribution Southern oceans from Brazil, South Africa, and Australia south to the Antarctic ice edge.	Diet Deepwater squid and fish.	status Lower Risk/ Conservation Dependent
Southern bottlenosed whale <i>Hyperoodon planifrons</i> English: Antarctic bottlenosed whale, flathead; French: Hyperoodon austral; Spanish: Ballena hocico de botella del sur	Dark brown, dark or slate gray. Short beak and bulbous forehead, particularly in adult males. Reduced dentition with only one pair of teeth at the tip of the lower jaw that erupt beyond the gums only in adult males. Body length 19–25 ft (6–7.5 m).	Generally seen in groups of one or two. Found in deep waters. May dive to great depths to feed.	Southern oceans from Brazil, South Africa, and Australia south to the Antarctic ice edge.	Deepwater squid and fish.	Lower Risk/ Conservation Dependent
Andrew's beaked whale <i>Mesoplodon bowdoini</i> English: Splay-toothed beaked whale, Bowdoin's beaked whale; French: Mesoplodon de Bowdoin; Spanish: Ballena de pico de Andrew	Dark blue-black or brown with white tip to beak, males may have long, thin, white scars on body. Short beak and gently sloping forehead, adult males have two large tusks in middle of lower jaw. Body length 13–16 ft (4–4.7 m).	There are no confirmed sightings of this species in the wild, so habitat use and behavior remain unknown.	Most of the 35 known records are from New Zealand, with additional records from the south- ern coast of Australia, the Falkland Islands and Tristan da Cunha. Apparently restricted to southern temperate waters south to the Antarctic Convergence.	Unknown.	Data Deficient
Sowerby's beaked whale <i>Mesoplodon bidens</i> English: North Sea beaked whale; French: Mesoplodon de Sowerby; Spanish: Ballena de pico de Sowerby	Dark gray or brown on top, paler under- neath. Long, narrow beak, gently sloping forehead. Reduced dentition with only a single pair of teeth in the middle of the lower jaw that form tusks in adult males. Body length 14.8–18.2 ft (4.5–5.5 m).	Generally seen in groups of fewer than ten animals. Found in deep waters of several thousand feet (meters) or more and may dive to great depths to feed	Temperate to subpolar North Atlantic from Norway, Iceland, and Labrador south to the Azores and northern United States.	Deepwater fish and squid.	Data Deficient
Hubbs' beaked whale <i>Mesoplodon carlhubbsi</i> English: Arch-beaked whale; French: Mesoplodon de Hubbs; Spanish: Ballena de pico de Hubbs	Dark gray or black with a white tip to the beak and a white cap, males may have high levels of thin white scars all over the body. Relatively short beak with a noticeable arch in the middle of the lower jaw. Reduced dentition with only a single pair of teeth in the middle of the lower jaw that form tusks in adult males. Body length 16.5–18.2 ft (5.0–5.5 m).	Rarely seen in the wild; habitat use and behavior remain unknown.	Temperate waters of the North Pacific along the coast of Japan and continental North America from Mexico to southern Canada.	Deepwater squid and fish.	Data Deficient
Gervais' beaked whale Mesoplodon europaeus English: Antillean beaked whale, Gulf Stream beaked whale, European beaked whale; French: Mesoplodon de Gervais; Spanish: Ballena de pico de Gervais	Dark gray or brown on top, paler under- neath. Relatively short beak and steep forehead. Reduced dentition with only a single pair of teeth in the one third of the jaw length from the tip of the lower jaw. Body length 14.8–17.2 ft (4.5–5.2 m).	Rarely seen in the wild; habitat use and behavior remain unknown.	Warm temperate to tropical waters of the Atlantic on both sides of the equator.	Deepwater squid, fish, and crustaceans.	Data Deficient
Ginkgo-toothed beaked whale <i>Mesoplodon ginkgodens</i> English: Japanese beaked whale; French: Mesoplodon de Nishiwaki	Dark gray or brown all over. Relatively short beak and smoothly sloping forehead. Reduced dentition with only a single pair of teeth in the middle of the lower jaw that only barely erupt in adult males. Body length 14.8–17.2 ft (4.5–5.0 m).	Rarely seen in the wild; habitat use and behavior remain unknown.	Recorded from Mexico, southwestern United States, Galápagos Islands, Japan, Taiwan, Sri Lanka, Malaysia, New South Wales, Australia, and New Zealand.	Unknown.	Data Deficient
[continued]					

Common name /	Dissignal	Heli'det en d			0
Scientific name/ Other common names	Physical characteristics	Habitat and behavior	Distribution	Diet	Conservation status
Gray's beaked whale <i>Mesoplodon grayi</i> English: Southern beaked whale; French: Mesoplodon de Gray; Spanish: Ballena de pico de Gray	Dark gray or brown with a white beak and face in some individuals. Long, narrow beak, gently sloping forehead. Reduced dentition with only a single pair of teeth in the middle of the lower jaw that form tusks in adult males. Body length 14.8–18.2 ft (4.5–5.5 m).	Groups of four or five have been sighted, but one stranding had about 28 animals. Generally seen in deep water far from shore.	Temperate to subpolar waters of the Southern Hemisphere.	Deepwater squid.	Data Deficient
Hector's beaked whale <i>Mesoplodon hectori</i> English: Skew-beaked whale; French: Mesoplodon d'Hector; Spanish: Ballena de pico de Héctor	Dark gray or brown on top, paler underneath with a white beak. Short beak with only two triangular teeth close to the tip of the lower jaw that erupt only in adult males. Body length 13.2–14.9 ft (4–4.5 m).	Rarely seen in the wild; habitat use and behavior remain unknown.	Very small number of records from Tasmania, New Zealand, South Africa, Argentina, and the Falkland Islands.	Unknown, but probably deepwater squid and fish.	Data Deficient
Strap-toothed whale <i>Mesoplodon layardii</i> English: Layard's beaked whale; French: Mesoplodon de Layard; Spanish: Ballena de pico de Layard	Dark gray or black with white areas on belly, throat and on the back behind the head. Long, narrow beak, gently sloping forehead. Adult males have two tusks that emerge from the middle of the lower jaw and cross over the upper jaw. Body length 16.5–20.5 ft (5.0–6.2 m).	Occasionally sighted in deep waters far from shore in small groups.	Throughout the South- ern Hemisphere from 30°S to the Antarctic Convergence.	Deepwater squid.	Data Deficient
True's beaked whale <i>Mesoplodon mirus</i> French: Mesoplodon de True; Spanish: Ballena de pico de True	Dark gray or brown on top, paler under- neath with a dark patch around the eyes. Relatively short beak and steeply sloping forehead beak. Reduced dentition with only a single pair of teeth of conical teeth at the tip of the lower jaw that form tusks in adult males. Body length 16.2– 17.5 ft (4.9–5.3 m).	Few, if any, positive sightings at sea; habitat use and behavior remain unknown.	Temperate North Atlantic from Ireland to the Canaries and the eastern seaboard of the United States and Nova Scotia, Canada, as well as records in South Africa and Australia, indicating that a separate Southern Hemisphere population also exists.	Deepwater squid.	Data Deficient
Perrin's beaked whale <i>Mesoplodon perrini</i>	Dark gray or brown on top, paler underneath with a white beak. Short beak with only two triangular teeth close to the tip of the lower jaw that only erupt in adult males. Body length $13.2-14.9$ ft (4–4.5 m).	Known only from five stranded animals and two possible sightings; habitat use and behavior remain unknown.	All currently known records come from the waters of California, United States, but the species may have a wider distribution.	Unknown.	Not listed by IUCN
Pygmy beaked whale <i>Mesoplodon peruvianus</i> English: Peruvian beaked whale lesser beaked whale; French: Mesoplodon pygmée	Dark gray or brown on top, paler underneath. Males may have a pale flank and back as well as numerous pale white scars. Short beak and gently sloping forehead. Slight curve in lower jaw and only a single pair of teeth set on a slightly raised area of the lower jaw. Body length up to 12.8 ft (3.9 m).	Groups of one to five animals have been seen in deep oceanic waters.	Most records come from the eastern tropical Pacific from Peru to Mexico out to about 126°W, with an additional record from New Zealand.	Deepwater fish.	Data Deficient
Stejneger's beaked whale <i>Mesoplodon stejnegeri</i> English: Bering Sea beaked whale; French: Mesoplodon de Stejneger; Spanish: Ballena de pico de Stejneger	Dark brown, gray, or black all over with the exception of white on the beak and underside of the tail. Males may have many narrow, pale scars on the back. Long, narrow beak grading into a gently sloping forehead. Single pair of teeth set in the middle of the lower jaw that are visible only in adult males. Body length 16.5–17.5 ft (5–5.5 m).	Groups of up to 15 animals have been seen in deep waters ranging from 2,500 to 5,000 ft (750–1500 m) deep over continental slope areas	Cold temperate to subpolar North Pacific from as far south as California and Japan to Siberia, the Aleutian Islands, and Alaska.	Deepwater squid.	Data Deficient
Spade-toothed whale <i>Mesoplodon traversii</i> French: Zifo de travers; Spanish: Baleine a bec de Travers	Known only from three skulls. The most distinguishing feature is a single pair of spade-shaped teeth set in the middle of the lower jaw.	Habitat use and behavior remain unknown.	Of the three currently known records, two are from New Zealand and one is from Robinson Crusoe Island, Chile.	Unknown.	Not listed by IUCN

Resources

Books

- Balcomb, Kenneth. "Baird's Beaked Whale Berardius bairdii, Stejneger, 1883; Arnoux's Beaked Whale Berardius arnuxii." In Handbook of Marine Mammals. Vol. 4, River Dolphins and Larger Toothed Whales, edited by Samuel Ridgway and Richard Harrison. London: Academic Press, 1989.
- Heyning, John. "Cuvier's Beaked Whale Ziphius cavirostris." In Handbook of Marine Mammals. Vol. 4, River Dolphins and Larger Toothed Whales, edited by Samuel Ridgway and Richard Harrison. London: Academic Press, 1989.
- Mead, James. "Beaked Whales of the Genus Mesoplodon." In Handbook of Marine Mammals. Vol. 4, River Dolphins and Larger Toothed Whales, edited by Samuel Ridgway and Richard Harrison. London: Academic Press, 1989.

——. "Bottlenose Whales Hyperoodon ampullatus (Forster, 1770) and Hyperoodon planifrons (Flower, 1882)." In Handbook of Marine Mammals. Vol. 4, River Dolphins and Larger Toothed Whales, edited by Samuel Ridgway and Richard Harrison. London: Academic Press, 1989.

——. "Shepherd's Beaked Whale *Tasmacetus shepherdi* Olivier, 1937." In *Handbook of Marine Mammals*. Vol. 4, *River Dolphins and Larger Toothed Whales*, edited by Samuel Ridgway and Richard Harrison. London: Academic Press, 1989.

Reeves, Randall, Brent Stewart, Phillip Clapham, and James Powell. *Sea Mammals of the World*. London: A&C Black, 2002.

Colin D. MacLeod, PhD



Class Mammalia Order Cetacea Suborder Odontoceti Family Physeteridae

Thumbnail description

Small to large whales, with distinctive, barrelshaped heads, blowholes left of center, narrow, underslung lower jaws with uniform teeth, and paddle-shaped flippers

Size

Sperm whale: 34–60 ft (10.4–18.3 m), 26,000–125,000 lb (12,000–57,000 kg); pygmy sperm whale: 11 ft (3.4 m), 900 lb (400 kg); dwarf sperm whale: 9 ft (2.7 m), 600 lb (270 kg)

Number of genera, species

2 genera; 3 species

Habitat

Mainly deep waters off edge of continental shelf, but also continental shelf and slope

Conservation status

Vulnerable: 1 species

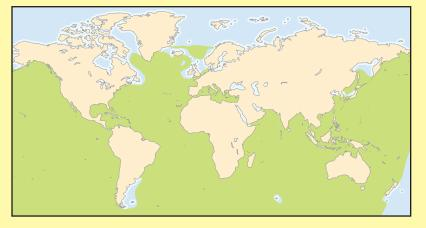
Evolution and systematics

The family Physeteridae is about 30 million years old and among the oldest of living families of whales and dolphins. They are thought to have separated quite early from the main odontocete (toothed whale) line, and retain many of the characteristics that are considered primitive in odontocetes. Some of their features are highly derived, however. There is little similarity to the primitive Eocene cetaceans from which they descended.

The earliest physeterid (*Ferecetotherium*), appearing in the late Oligocene, was small with a reduced head size. It represents the earliest record of a living odontocete family. By the middle of the Miocene, the physeterids were fairly diverse, and the family is moderately well documented in the fossil record. The sperm whale (*Physeter macrocephalus*) is the only surviving species of the genus (*Physeter*) and is the most phylogenetically distinct of all the species of living odontocete. The pygmy and dwarf sperm whales (*Kogia* species) are often placed in a separate family, Kogiidae, as they emerged much later, about 7 million years ago in the late Miocene.

Physical characteristics

All three species are characterized by a highly asymmetrical rostrum, but *Kogia* has a lesser developed melon (fat-filled forehead), which makes up a much smaller proportion of their body length than in the sperm whale. The blowhole is also more posterior, the head more conical, and the rostrum is



Distribution

Worldwide in tropical and temperate waters reaching latitudes of about 40°; mature male sperm whales up to edges of pack ice

shorter in *Kogia* (indeed, this genus has the shortest rostrum of all the living cetaceans). At least two structures contained within the forehead are unique to the Physeteridae: the spermaceti organ and the *museau de singe*. The spermaceti organ is an elongated structure made up of spongy tissue containing a liquid or semi-liquid waxy oil, and the *museau de singe* is a valve-like clapper system that lies at the end of the right nasal passage. Both are believed to be involved in sound production. The right nasal passage is much smaller than the left; the former is thought to be used for sound production, and the latter, for respiration.

Members of this family are dark gray in color, with a lighter-colored belly. None of the three species has teeth in their upper jaw, though small, unerupted teeth (around 10 on each side of the sperm whale jaw) remain in the upper jaw during their lifetime. The teeth of the lower jaw all erupt around the time of sexual maturity. The sperm whale has 17–29 teeth on each side of its lower jaw; the pygmy sperm whale, 12–16; and the dwarf sperm whale, eight to 11. *Physeter* teeth are large and conical. In contrast, the teeth of *Kogia* are thin, very sharp and curved, and lack enamel.

The sperm whale is the largest odontocete and the most sexually dimorphic one. Adult females are about 36 ft (11 m) in length and weigh 33,000 lb (15,000 kg), but can reach 41 ft (12.5 m) and 53,000 lb (24,000 kg). Physically mature males are roughly 52.5 ft (16 m) long and 100,000 lb (45,000 kg), though maximum sizes are 60 ft (18.3 m) and 125,000 lb (57,000 kg). In the *Kogia* spp., the sexes are roughly the same size.



Side profile of a sperm whale (Physeter macrocephalus). (Photo ©Tony Wu/www.silent-symphony.com. Reproduced by permission.)

Distribution

The distributions of the Physeteridae family members are cosmopolitan. Few animals in the world have such wide distributions as the sperm whale, occurring in all oceans, from the pack ice to the Equator. The ranges of the pygmy and dwarf sperm whales are perhaps somewhat smaller than that of the sperm whale, but they are found worldwide in warmtemperate and tropical waters of the Atlantic, Pacific, and Indian Oceans. The dwarf sperm whale seems to prefer warmer waters than the pygmy sperm whale. Knowledge of *Kogia* distributions is sketchy, however, as most records are based on stranded animals.

Habitat

The Physeteridae occupy mainly deep, oceanic waters over 3,300 ft (1,000 m) in depth, (off the edge of the continental shelf. However, the *Kogia* spp., particularly the dwarf sperm whale, live in shallower water over the continental shelves and shelf edges.

Behavior

All three species are known to strand, but the pygmy sperm whale is one of the most commonly stranded cetacean species. Much of what is known of *Kogia* is based solely on information from strandings. When surfacing for air, all of the Physeteridae produce a low, relatively inconspicuous blow.

dwarf sperm whales, as there have been no comprehensive behavioral studies. Group sizes in the Kogia spp. range from single individuals to a maximum of six (pygmy sperm whale) or 10 (dwarf sperm whale) animals of varying age and sex composition. Groups of dwarf sperm whales can be composed of adults of both sexes with calves, females with calves, or immatures only. The Kogia spp. rise slowly and deliberately when they are surfacing and dive without showing their flukes. They spend a considerable amount of time lying motionless at the surface, with their tail hanging limply down and the back of their head exposed. The Kogia spp. are reported to have an interesting adaptation, presumably used in predator defense. When startled or distressed, they discharge a quantity of reddish brown intestinal fluid. This may function like octopus ink to confuse predators, enabling their escape. Neither Kogia is known to be highly vocal, though they do use echolocative, directional clicks.

Very little is known about the behavior of pygmy or

The sperm whale, in contrast, is much more social and vocal than *Kogia*. Indeed, female sperm whales are exceptionally colonial. Sperm whale society is complex and built around the long-term unit, which is made up of around 10 females and their young. These units are generally matrilineal, but consist of more than one matriline. Most females probably spend their lives in the same unit, surrounded by close female relatives like aunts, cousins, and grandmothers. Two or more units may join together for several days at a time, forming a group of 20–30 animals.



A sperm whale (*Physeter macrocephalus*) spy-hopping in the Gulf of California, Mexico. (Photo by © Michael S. Nolan/Seapics.com. Reproduced by permission.)

Female sperm whales regularly gather at the surface to socialize or rest for several hours a day, or 25% of their time. Whales can be tightly aggregated, lying quietly and parallel to one another, a behavior called "logging," or they may vigorously twist and turn about one another, often touching one another. Breaches (leaps from the water), lobtails (hitting the water with tail flukes), and spyhops (raising the head vertically out of the water) can also be observed during these social times.

These are also the circumstances in which sperm whales typically are either silent or emit "codas," which is a patterned series of around three to 20 clicks that are somewhat reminiscent of the Morse code. Codas are less than two seconds long and can often be heard as exchanges between individuals; codas clearly represent communication in *Physeter*. Groups vary in their usage of different coda types, thus exhibiting dialects, and these dialects are stable over time. Moreover, units can be clustered into "vocal clans" based on the similarity of their dialects. Variation in vocal behavior between clans is likely cultural, passed down from mother and clan to offspring.

The most commonly heard sounds from sperm whales, though, are the usual clicks, which are long trains of regularlyspaced clicks, produced at rates of about two clicks per second. These very loud, highly directional clicks most likely represent echolocation used in food-finding behavior. Slow clicks, or clangs, are distinctively ringing clicks produced by large males, generally on the breeding grounds. They are emitted every six seconds or so, and may advertise a breeding male's presence and/or fitness. Male sperm whales leave their natal units at an age of about six years. They then form bachelor schools, which are loose aggregations of males of about the same size and age. As males grow, they are found in progressively smaller schools, with the largest males being mostly solitary.

Feeding ecology and diet

All of the Physeteridae feed principally on mid- and deep-water squid, although they also eat some fish and octopus. Their anatomy suggests that they use powerful suction feeding. The sperm whale eats mainly deep-ocean squid, 0.2-15.5 lb (0.1-7 kg) in weight, but occasionally, it will prey on giant and jumbo squid, over 50 ft (15 m) in length. Scars from the squids' sucker marks can be found on sperm whales' heads as proof of these undersea battles. Males are more likely to eat fish, but will also feed on larger species and larger individuals of the same species of squid that females eat.

Kogia have an anterior-ventrally flattened snout, which points to a tendency to bottom-feed at least some of the time. Indeed, bottom-dwelling fish and crabs have been found in their stomachs. The *Kogia* spp. eat some of the same species as the sperm whale, but because they also inhabit the continental shelf region, they feed on shelf-living squids and octopods.

The Physeteridae are deep divers, with the sperm whale being the champion in this department. It can dive to depths



Underwater view of a sperm whale (*Physeter macrocephalus*). (Photo by François Gohier/Photo Researchers, Inc. Reproduced by permission.)



A freediver with a sperm whale (Physeter macrocephalus). (Photo by © 2003 Jonathan Bird/Seapics.com. Reproduced by permission.)

of 3,300–6,500 ft (1,000–2,000 m), possibly even 10,000 ft (3,000 m). More typical are dives to 1,000–2,600 ft (300–800 m). Dives are usually 30–45 minutes in length with seven to 10 minutes at the surface between dives to breathe. Dives can last over an hour, however. Females spend about 75% of their time foraging. The pygmy and dwarf sperm whales are also probably capable of diving to greater than 1,600 ft (500 m), judging by the prey they ingest.

Reproductive biology

In the sperm whale, the sexes show an unusual pattern of distribution, where females and immatures inhabit warmer waters at latitudes below 40° and males are found at higher latitudes. As males mature, they move to higher and higher latitudes, with the largest males found close to the edge of the pack ice. Mature males in their late twenties and older make the long migrations to the tropics to mate. The sperm whale is polygynous. On the breeding grounds, large males rove between groups of females, most likely searching for receptive females. They spend only minutes to hours with each female group. Rare fights occur between mature males.

Very little is known of the mating system of the pygmy or dwarf sperm whales. Little or no sexual dimorphism is apparent in either species, so they may have a different reproductive strategy from the highly sexually dimorphic sperm whale.

Sperm whales give birth about once every five years. Calves can ingest solid food by the age of one year, but continue to suckle for two or more years. This species exhibits one of the longest periods of parental care among marine mammals, as calves can be suckled for as long as 13–15 years. The calves are the probable reason behind female sperm whale sociality. Young calves seem unable to make the prolonged dives to the depths their mothers do to feed. Left alone at the surface, they would be vulnerable to attacks by killer whales or sharks. Thus, calves are "babysat" by other members of the group re-



Sperm whale (*Physeter macrocephalus*) showing the bulbous spermaceli organ at the front of its head. (Photo by Tui De Roy. Bruce Coleman, Inc. Reproduced by permission.)

maining at the surface. Groups containing calves stagger their dives, leaving some adults available to stand guard at the surface at all times, while groups without calves dive more synchronously. In addition to this communal care for the young, there is strong evidence for females suckling calves that are not their own.

Gestation is 14–16 months for sperm whales; 11 months for pygmy sperm whales; and nine months for dwarf sperm whales.

Conservation status

All three species are reported to ingest ocean debris such as plastic bags, causing death on occasion. This family is also vulnerable to ship strikes. Population sizes for *Kogia* are unknown, though they are apparently not common. The global population of sperm whales is very roughly 360,000. The sperm whale is listed as Endangered under the U.S. Endangered Species Act and Vulnerable by the IUCN. All three species are listed on CITES Appendix I or II.

Sperm whales were heavily whaled around the world in the eighteenth and nineteenth centuries, but especially by the New Englanders. In the twentieth century, a second wave of whaling took place, using mechanized catcher vessels and explosive harpoons. Up to 30,000 sperm whales were killed



Eye of baby sperm whale (*Physeter macrocephalus*). (Photo by © Doug Perrine/Seapics.com. Reproduced by permission.)



Sperm whales (Physeter macrocephalus) surfacing for air. (Photo by François Gohier/Photo Researchers, Inc. Reproduced by permission.)



A pygmy sperm whale (*Kogia breviceps*) baby, about two weeks old. (Photo by © Doug Perrine/Seapics.com. Reproduced by permission.)

every year, particularly the large males. Commercial whaling more or less ceased in 1988 with the International Whaling Commission's moratorium.

The sperm whale, with a maximal rate of increase of just 1%, is slow to recover from past whaling. Additional threats include chemical pollution, evident in its blubber, and noise pollution, because of its dependence on sound for all aspects of its life.

Significance to humans

The sperm whale is memorialized in Herman Melville's novel, *Moby Dick*. Japan has restarted sperm whaling in 2000, taking five to eight sperm whales a year. Whale-watching for sperm whales is a profitable business around the world, bringing in substantial revenue from tourists. Pygmy and dwarf sperm whales are occasionally taken in commercial harpoon fisheries in the Indian and Pacific Oceans, and the Caribbean.

Species accounts

Sperm whale

Physeter macrocephalus

TAXONOMY

Physeter macrocephalus Linnaeus, 1758, "Oceano Europaeo."

OTHER COMMON NAMES

French: Cachalot; German: Pottwal; Spanish: Cachalote.

PHYSICAL

CHARACTERISTICS Square forehead makes up one quarter to one third the body length. Body dark gray, but mouth has bright, white lining. Skin corrugated, except for head and flukes.



Physeter macrocephalus

DISTRIBUTION

Cosmopolitan.



HABITAT

Deep water near productive areas; often near steep drop-offs or strong oceanographic features. Males more likely in shallower waters.

BEHAVIOR

Females highly social, males solitary. Very vocal.

FEEDING ECOLOGY AND DIET

Eats mainly deep-ocean squid. Dives vertically, raising flukes in air. Females forage in rank abreast of each other.

REPRODUCTIVE BIOLOGY

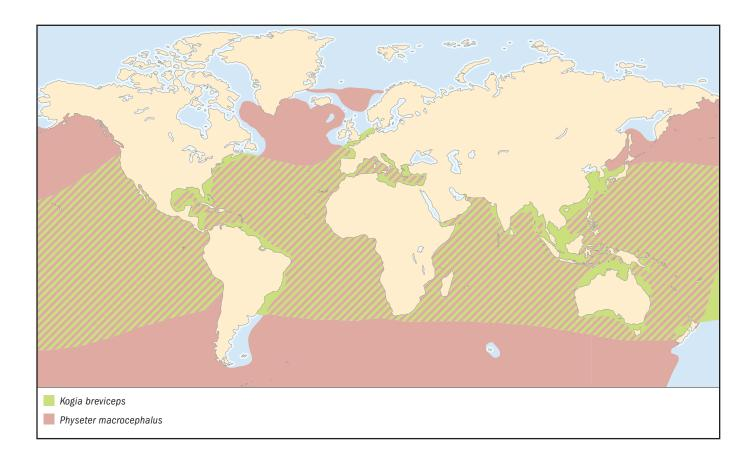
Polygynous. Breeding season in northern hemisphere, January-August; in southern hemisphere, July-March.

CONSERVATION STATUS

Listed as Vulnerable by the IUCN. In 2002, global population size was about 32% of pre-whaling numbers. Large, breeding males scarce, and calving rates below sustainability in southeast Pacific. Still widespread, however.

SIGNIFICANCE TO HUMANS

In the past, whalers used the valuable oil from the spermaceti organ and blubber to fuel the industrial revolution. Minimal sperm whaling since 2002. Sperm whale-watching operations off New Zealand, West Indies, Norway, Madeira, the Azores, etc. •



Kogia breviceps

TAXONOMY


Kogia breviceps (Blainville, 1838), Cape Province, South Africa.

OTHER COMMON NAMES

French: Cachalot pygmée; German: Zwergpottwal; Spanish: Cachalote pigmeo.

PHYSICAL

CHARACTERISTICS Bluish steel gray on back. Shark-like appearance. Bracketshaped mark on side of head, resembling gill slit.



DISTRIBUTION

Kogia breviceps

Worldwide in warm-

temperate and tropical waters.

HABITAT

Deep, oceanic waters and over the continental shelf.

BEHAVIOR

Difficult to observe at sea. Easily approached, timid and slow-moving.

FEEDING ECOLOGY AND DIET

Deep-ocean and shelf-dwelling squid and octopus; fish and crabs.

REPRODUCTIVE BIOLOGY

May give birth two years in succession, i.e., can be pregnant and nursing simultaneously. Calves nurse for about one year. Mating believed to occur in summer, births in spring. Mating system unknown.

CONSERVATION STATUS

Population size unknown, though not common. Not listed by the IUCN.

SIGNIFICANCE TO HUMANS

Sometimes taken in commercial harpoon fisheries.

Resources

Books

- Berta, A., and J. L. Sumich. *Marine Mammals: Evolutionary Biology.* San Diego: Academic Press, 1999.
- Perrin, W. F., B. Würsig, and J. G. M. Thewissen, eds. *Encyclopedia of Marine Mammals*. San Diego: Academic Press, 2002.
- Rice, D. W. Marine Mammals of the World: Systematics and Distribution. Lawrence, Kansas: Allen Press, 1998.
- Ridgway, S., and R. J. Harrison, eds. *Handbook of Marine Mammals.* Vol. 4, *River Dolphins and the Larger Toothed Whales.* London: Academic Press, 1989.
- Whitehead, H. Sperm Whales: Social Evolution in the Ocean. Chicago: University of Chicago Press, 2003.

Periodicals

- Gosho, M. E., D. W. Rice, and J. M. Breiwick. "The Sperm Whale (*Physeter macrocephalus*)." *Marine Fisheries Review* 46, 4 (1984): 54–64.
- Weilgart, L., H. Whitehead, and K. Payne. "A Colossal Convergence." *American Scientist* 84 (1996): 278–287.
- Whitehead, H. "Estimates of the Current Global Population Size and Historical Trajectory for Sperm Whales." *Marine Ecology Progress Series* 242 (2002): 295–304.

Organizations

- American Cetacean Society. P.O. Box 1391, San Pedro, CA 90733-1391 United States. Phone: (310) 548-6279. Fax: (310) 548-6950. E-mail: info@acsonline.org Web site: <http://www.acsonline.org>
- Cetacean Society International. P.O. Box 953, Georgetown, CT 06829 United States. Phone: (203) 431-1606. Fax: (203) 431-1606. E-mail: rossiter@csiwhalesalive.org Web site: http://csiwhalesalive.org
- European Cetacean Society. Web site: http://web.inter.nl .net/users/J.W.Broekema/ecs>
- Society for Marine Mammalogy. Web site: http://www.marinemammalogy.org>
- Whale and Dolphin Conservation Society. P.O. Box 232, Melksham, Wiltshire SN12 7SB United Kingdom. Phone: 44(0)1249 449500. Fax: 44(0)1249 449501. E-mail: info@wdcs.org Web site: ">http://www.wdcs.org>

Other

- The Quest for Moby Dick. Videotape. Dokumente des Meeres, 1992.
- Audiotape of Sperm Whale Sounds. Cornell Laboratory of Ornithology, Library of Natural Sounds. 159 Sapsucker Woods Road, Ithaca, NY 14850. Phone: (607) 254-2405.

Lindy Weilgart, PhD

Belugas and narwhals

Class Mammalia Order Cetacea Suborder Odontoceti Family Monodontidae

Thumbnail description

Medium-sized toothed whales with robust bodies, small bulbous heads, no dorsal fins, short rounded flippers, and elegantly butterflyshaped tail flukes

Size

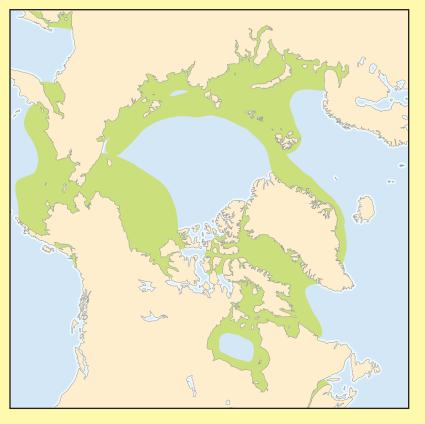
13-16 ft (4-4.9 m); 1,500-3,500 lb (680-1,590 kg)

Number of genera, species 2 genera; 2 species

Habitat

Marine, estuaries, deep, shallow, benthic, pelagic

Conservation status Vulnerable: 1 species; Data Deficient: 1 species



Distribution

Arctic and subarctic, with isolated remnant populations of belugas in a few cold temperate areas


Evolution and systematics

Only a single fossil monodontid is known, and it came from the late Miocene of Baja California, Mexico. Fossils found in Pleistocene clays of eastern North America indicate that belugas underwent large range extensions and contractions in response to glacial processes. In the case of narwhals, the low level of nucleotide diversity found in animals from the eastern Canadian Arctic, west Greenland, and east Greenland has been interpreted as indicating a rapid and recent expansion from a small founding population ("recent" meaning, in this context, perhaps several tens of thousands of years ago).

Past formulations of monodontid systematics have included: two subfamilies (Delphinapterinae and Monodontinae) either under Delphinidae or sequestered into the family Monodontidae; two genera in family Delphinapteridae; Monodontidae as a family within its own superfamily Monodontoidea; or assignment of the two genera to separate families, Monodontidae and Delphinapteridae, with the latter including the genus *Orcaella*. Most recent authorities agree that the monodontids comprise a single family in the superfamily Delphinoidea. No subfamilies or subspecies are recognized. The two genera are well differentiated and have long been recognized as separate taxa. However, at least one example of a narwhal-beluga hybrid has been documented from west Greenland.

Physical characteristics

The two living species in the family Monodontidae are medium-sized toothed whales (odontocetes) with almost no beak and a small head. Their melon (forehead) is rounded and can appear bulbous. The cervical vertebrae are unfused, allowing considerable lateral and vertical flexibility—a characteristic readily noticed by anyone observing a beluga in captivity. Another interesting feature of the beluga (*Delphinapterus leucas*) is the malleability of its rostral bulge, or melon—described by one scientist as reminiscent of a balloon filled with warm lard. The flippers of both species are broad, short, and rounded at the tips, and their outer margins tend to curl upward in adult males. There is no dorsal fin, and this lack of a dorsal fin is exceptional among the cetaceans. Both species have a low, fleshy ridge along the back in the area where the dorsal fin would normally be situated. The tail



Underwater viewing of a beluga whale (*Delphinapterus leucas*) at the Vancouver Aquarium in British Columbia, Canada. (Photo by Terry Whittaker/ Photo Researchers, Inc. Reproduced by permission.)

flukes are relatively small in relation to the rest of the body. In young animals the rear margins are straight, but as the animals age these become strongly convex, giving the flukes a butterfly shape in dorsal view. In old animals, the flukes may overlap in the region of the notch that separates them.

Both species exhibit marked ontogenetic changes in coloration. Newborn animals are uniformly gray or brownish gray. Belugas become progressively lighter as they age and are pure white by about seven (females) to nine (males) years of age. Narwhals (*Monodon monoceros*) become black and then begin to acquire white patches and streaks on the belly and sides. Adults are spotted or mottled dorsally, white ventrally, with black areas persisting on the head and nape. Very old male narwhals are almost completely white.


A major difference between the two species is their dentition. Belugas have rows of eight or nine simple, peg-like teeth in both upper and lower jaws, while narwhals have no erupted teeth within the buccal cavity. Rather, they have only two pairs of maxillary teeth, all of which remain concealed within the jaws of females. In males, one of the teeth in the left side of the upper jaw erupts and protrudes forward from the front of the head, as the leftward-spiraled "unicorn" tusk for which the narwhal is famous. The tusk can be nearly 10 ft (3 m) long and weigh more than 20 lb (10.5 kg). Some males have two tusks ("double-tuskers") but the left member of the pair is often larger.

Distribution

Monodontids occur only in high latitudes of the Northern Hemisphere, i.e., entirely north of 45°N and mostly north of 55°N. Although their total distribution can be considered circumpolar, gaps exist in areas with heavy year-round ice cover. Numerous stocks have been identified on the basis of differences in distribution and migration patterns, morphology (including body size), tissue contaminant profiles, trends in abundance (e.g., depletion by whaling in one area with no observed decline in other areas), and genetics. There are more than 20 such stocks of belugas and at least three of narwhals, which are less well studied. Although the two species generally do not occur in mixed schools, they are broadly sympatric in portions of their range. For example, both species become concentrated along the pack ice blocking westward movement into Lancaster Sound during spring; their routes then diverge as the ice breaks up and they move to their respective summering grounds.

The principal areas of beluga distribution are: Alaska, USA (Cook Inlet, Bristol Bay, Norton Sound and Yukon Delta, Kotzebue Sound, and North Slope coast); Canada (Mackenzie Delta, Beaufort Sea, Peel Sound, Barrow Strait, Prince Regent Inlet, Lancaster Sound, Jones Sound, Cumberland Sound, Frobisher Bay, Ungava Bay, Hudson and James Bays, Foxe Basin, and St. Lawrence River); Greenland (all along west coast); Norway (mainly Barents Sea coast of Svalbard); Russia (Barents Sea: Franz Josef Land coast; Kara Sea: Ob and Yenisey Gulfs; White Sea: Onezhsky, Dvinsky, and Mezhensky Bays; southwestern Laptev Sea; ice edge of Chukchi and East Siberian Seas, Anadyr Gulf; Okhotsk Sea: Shelikov and Shantar Bays, Amur Lagoon and River).

The principal areas of narwhal distribution are limited to the Nearctic between the eastern Canadian Arctic and the western Russian Arctic. Animals that winter in the pack ice of Davis Strait and Baffin Bay move through Lancaster and Jones Sounds into the Canadian Arctic archipelago for the summer, while those that winter in and at the eastern entrance of Hudson Strait move west into northern Hudson Bay and Repulse Bay in summer. Similarly, at least some of those that winter in the pack ice of the Greenland Sea move inshore along the east coast of Greenland in summer, particularly into Scoresby Sound and Kangerlussuaq.



A beluga whale (*Delphinapterus leucas*) with its head out of the water. (Photo by Tim Davis/Photo Researchers, Inc. Reproduced by permission.)



Narwhals (*Monodon monoceros*) spouting at the surface of the Arctic Ocean. (Photo by © Goran Ehlme/Seapics.com. Reproduced by permission.)

Wandering belugas have been observed as far south as Japan and Washington State in the Pacific, and New Jersey and France in the Atlantic. Narwhals observed in the Beaufort, Chukchi, and Bering Seas are essentially strays, as no permanent population is known to inhabit those seas. Both narwhals and belugas have been recorded in the Arctic Ocean in latitudes as high as 80 to 85°N.

Habitat

Monodontids are ice-adapted and typically spend at least several months, if not most of the year, in close proximity to pack ice. Narwhals, in particular, are often encountered in heavy offshore ice where the only access to air is in shifting cracks and leads between floes. In general, the beluga is a more inshore, coastal species, tending to congregate in very large numbers (hundreds to thousands of individuals) in estuaries to molt. Nevertheless, some belugas have been radiotracked moving up to 680 mi (1,100 km) from shore and penetrating 435 mi (700 km) into the dense polar ice cap where more than 90% of the surface is ice-covered. These



Hundreds of whales may be confined to small breathing holes in solid ice cover, making them vulnerable to hunters, polar bears, or suffocation. (Illustration by Patricia Ferrer)

same individuals may have spent time earlier in the same season in turbid, shallow estuaries or lagoons. As migratory animals with strong diving abilities, monodontids range across varied habitat in the course of a given year.

As a rule, belugas arrive in summering areas by June and July, and move out to wintering areas by the end of September before freeze-up. In early spring they can be seen in the narrow leads along the edge of the fast-ice. Their presence can be detected by the breathing holes that they make when the ice is thin enough. During periods of maximum ice cover, pods of whales frequent isolated areas of open water, called "polynyas," and are usually separated from one another by large areas of impenetrable ice. Individuals that become trapped in ice fields try to break through the ice by ramming it from the underside and the cushion located on top of the head lessens the shock.

Behavior

Belugas and narwhals usually occur in pods of two to 10 individuals, but these pods are often traveling or milling in close proximity so that they appear as large schools or herds. A pod may consist only of adult males or only of females and young males. Monodontids are not particularly fast swimmers, and their traveling speeds average only about 3 mph (5 km/hr).

Some populations of monodontids migrate long distances each year in response to seasonal changes in ice cover. Their migrations are not necessarily latitudinal; often the movement is inshore-offshore, or involves passing in spring through connecting corridors to reach particular estuaries (belugas) or fjords (narwhals), then returning in autumn along the same route as ice formation drives them away from the summering grounds. Both species are vulnerable to entrapment when wind-driven or fast-forming ice blocks them from moving to seasonal refugia. Ice-entrapped whales become easy prey for polar bears or human hunters. If not discovered, however, they can survive for weeks or months on fat reserves as long as they are able to maintain breathing holes in the ice.

Like other toothed cetaceans, belugas and narwhals are vocal animals and probably rely more upon sound than any other sense to detect and capture prey, to communicate, and to navigate in a harsh (and often dark) environment. Both emit pulsed series of high-frequency clicks for echolocation, and belugas, in particular, have a varied repertoire of pure tones and modulated whistles that appear to be used for communication.

Feeding ecology and diet

Both belugas and narwhals dive to the sea bottom, even in areas deeper than 3,300 ft (1,000 m). They can remain submerged for 25 minutes but usually do not stay down for longer than about 20 minutes. There is some overlap in their diets, as both species prey upon shrimp, squid, and schooling pelagic fish, such as arctic cod (*Boreogadus saida*). They forage in the water column, at times on organisms associated with the undersurface of sea ice, but also on demersal and benthic species. Narwhals in some areas may feed exclusively on the squid *Gonatus fabricii*. They also consume deepwater species such as Greenland halibut (*Reinhardtius hipposlossoides*) and redfish (*Sebastes marinus*). The list of prey items of belugas is considerably longer that that of narwhals, perhaps because they are more widely distributed and occupy a greater range of habitat types. In some areas, belugas take advantage of seasonal concentrations of anadromous and coastal fish, such as salmon (*Oncorbynchus spp.*), herring (*Clupea harengus*), and capelin (*Mallotus villosus*).

Reproductive biology

Like other whales, monodontids give birth to single young at relatively long intervals, and the period of calf dependence is prolonged. The newborn calf is about 5 ft (1.5–1.6 m) long and weighs 175–220 lb (80–100 kg). Lactation lasts for one to two years. Mating takes place in late winter and early spring when the whales are generally inaccessible for observation. As a result, little is known about the social organization and behavior associated with conception. The gestation period is estimated at between 13 and 16 months. Thus, the average calving interval for both belugas and narwhals is thought to be about three years.



Fluke of a beluga whale (*Delphinapterus leucas*) in Cunningham Inlet, Somerset Island, Canada. (Photo by Animals Animals © Stefano Nicolini. Reproduced by permission.)



The tusk of the narwhal (Monodon monoceros) can be up to 10 ft (3 m) long. (Photo by o John K.B. Ford/Ursus/Seapics.com. Reproduced by permssion.)

Belugas give birth between March and August, with a peak occurring in June and July. Calving is believed to take place in warm shallow rivers. Some well-known calving areas are the Mackenzie Delta at Inuvik, Cunningham Inlet on the north coast of Somerset Island, and the Seal and Nelson rivers in western Hudson Bay. Calves are delivered in bays and estuaries, where the water is relatively warm: about 50 to 60°F (10 to 15°C). They are born either tail-first or head-first. Observers of wild beluga populations have estimated that beluga calves average 5.2 ft (1.6 m) and weigh about 176 lb (80 kg). Beluga calves are generally dark gray to bluish or brownish gray, and darken about one month after birth. Like other whales, they can swim at birth. As other mammals do, mother belugas nurse their calves. A calf suckles below the water from nipples concealed in abdominal mammary slits. The calf may begin nursing several hours after birth and then nurses at hourly intervals thereafter. Beluga calves depend upon nursing for their first year, until their teeth come out. They then supplement their diets with shrimps and small fish. Most calves nurse on average for 20 to 24 months.

Sexual maturation, defined as first pregnancy, is attained in belugas at 4–7 years of age. Males become sexually mature at 7–9 years but may not be socially adept, and thus capable of successful reproduction, until somewhat older. Less is known about age-length relationships in narwhals because their embedded teeth do not provide a complete record of annual growth layers, as beluga teeth do (although uncertainty remains as to whether one or two growth-layer-groups are formed annually in beluga teeth). Male narwhals are adolescent when their tusk begins to erupt at a body length of 8.5 ft (2.6 m), and they are sexually mature by the time the tusk has reached a length of about 5 ft (1.5 m). Body lengths at sexual maturity in narwhals are around 11.9 ft (3.6 m) and 13.8 ft (4.2 m) for females and males, respectively. The mating systems for both belugas and narwhals are unknown, although it is suspected that beluga males mate with multiple females.

Conservation status

The IUCN listing of the beluga as Vulnerable reflects the fact that many populations have been depleted by overhunting. Although the aggregate world population of the species is well over 100,000, several stocks are close to extinction. For example, the Ungava Bay stock, once numbering more than 1,000, is represented by only a few scattered survivors. Many thousands of belugas used to assemble each summer in the mouths of the Great Whale and Little Whale Rivers of eastern Hudson Bay, but large concentrations no longer occur in these areas. In fact, there may be no more than about 1,000 belugas remaining along the entire east coast of Hudson Bay. Similar major declines, also due to overhunting, have been documented in Cook Inlet and off west Greenland. The population in the St. Lawrence River numbered at least 5,000 in the late nineteenth century, whereas today there are no more than about 1,200 there. Tissue concentrations of contaminants in St. Lawrence belugas are extremely high, and environmental conditions have changed considerably over the past 100 years.

Narwhals have also been intensively hunted in many parts of their range, and it is reasonable to assume that their numbers have been reduced considerably as a result. However,



Underwater pod of beluga whales (*Delphinapterus leucas*). (Photo by François Gohier/Photo Researchers, Inc. Reproduced by permission.)



Beluga whales (Delphinapterus leucas) in the shallows of Somerset Island, Canada. (Photo by Animals Animals ©D. Allan, OSF. Reproduced by permission.)

much less is known about stock identity (population structure), numbers, and trends for narwhals than for belugas. Abundance estimates for areas that have been surveyed total about 40,000. Allowing for negative bias in the estimation procedures, there are likely at least 50,000 narwhals in the waters bordering Canada and Greenland, plus unknown numbers in the Eurasian Arctic.

Many of the rivers that formerly provided estuarine habitat for belugas have been dammed. Although it has not been possible to establish direct cause-and-effect links between such development and beluga declines, the changed ecological conditions downstream of dams are likely to have made at least some of the estuaries and nearby waters less hospitable to the whales. Another major concern for belugas and narwhals is climate change. Given their close association with sea ice, effects of some kind can be expected.


Significance to humans

Belugas and narwhals have played, and continue to play, a prominent role in the subsistence economy of Inuit. Whale skin, called muktuk or mattak, is a northern delicacy. The desire to obtain this valued food drives the continued hunting of these animals in much of their range. In the case of narwhals, the cash value of the ivory tusk is an added incentive. Narwhal tusks are sold as curios in international trade, and the ivory is used extensively to make carved jewelry and ornaments.

Belugas have been taken extensively in commercial drive fisheries by non-indigenous hunters, especially in Russia and Canada. Such operations were responsible for large and rapid



A beluga whale (*Delphinapterus leucas*) in Arctic waters. (Photo by Animals Animals ©Zig Leszcznski. Reproduced by permission.)



A narwhal (*Monodon monoceros*) mother with pup near Baffin Island, Canada. (Photo by Animals Animals ©D. Allan, OSF. Reproduced by permission.)


declines in abundance. In contrast, narwhals were taken only occasionally by commercial whalers and have not been subjected to industrial exploitation in the same way as belugas.

For more than a century, belugas have been popular animals in captive displays. They adapt relatively well to capture, handling, and confinement, and they can be trained to perform in shows or to engage in research tasks. There have been numerous captive births of belugas. Narwhals, in contrast, have been brought into captivity on only a few occasions, and their survival was poor.

A limited amount of tourism has focused on both species in specific areas, notably the St. Lawrence River in southeastern Canada and the Churchill River in western Hudson Bay for belugas, and the Pond Inlet area of northern Baffin Island (Canada) for narwhals.



Beluga whales (*Delphinapterus leucas*) have seven vertebrae that are not fused, giving it a flexible neck. (Photo by Bruce Coleman, Inc. Reproduced by permission.)



1. Beluga (Delphinapterus leucas); 2. Narwhal (Monodon monoceros). (Illustration by Patricia Ferrer)

Species accounts

Beluga

Delphinapterus leucas

TAXONOMY

Delphinus leucas (Pallas, 1776), mouth of Ob River, northeastern Siberia, Russia.

OTHER COMMON NAMES

French: Belouga, marsouin blanc; German: Weissfisch; Spanish: Beluga.

PHYSICAL CHARACTERISTICS

Length 13–16 ft (3.9–4.9 m); weight 1,500–3,500 lb (700–1,600 kg).

DISTRIBUTION

Circumpolar in Arctic and subarctic; relict populations in St. Lawrence River, Canada; Cook Inlet, Alaska.

HABITAT

Marine and estuarine waters of almost any depth, depending on season and circumstance. Concentrate in shallow estuaries to molt, but also move into deep trenches where they dive to depths in excess of 3,300 ft (1,000 m). Occasionally ascend rivers. Tend to stay in polynyas and large coastal expanses of open water in winter, but can also be found in cracks and lanes in dense pack ice.

BEHAVIOR

Usually occur in pods of two to 10 animals, often with several associated pods. Swim slowly and roll at surface, usually without lifting head or flukes clear of water. Pure whiteness of



adults makes them conspicuous, but also can make it difficult to tell them apart from whitecaps and small ice floes. Varied vocal repertoire; known to some whalers as "sea canary."

FEEDING ECOLOGY AND DIET

The diet includes shrimp, squid, octopus, marine worms, and many species of fish.

REPRODUCTIVE BIOLOGY

Single calf born in late spring or early summer, following gestation period of 14 to 14.5 months. Calves nurse for up to two years. Inter-birth interval averages three years. Female likely to bear first calf at age six or seven, male likely to mate successfully at age seven or older. Mating system is unknown.

CONSERVATION STATUS

Overall, still relatively abundant (over 100,000 individuals), but many populations reduced from past and continuing hunting pressure. Damming of northern rivers for hydroelectric power; industrial pollution of riverine, estuarine, and coastal habitat; and rapid climatic warming likely to have discrete and cumulative effects on populations.

SIGNIFICANCE TO HUMANS

Subsistence use of skin, plus some blubber and meat, is important to maritime Inuit of Canada, Alaska, and Greenland. Livecapture continues to supply animals for display; most new captive stock in recent years has come from Sea of Okhotsk, Russia. Limited amount of nature tourism in specific areas. ◆

Narwhal

Monodon monoceros

TAXONOMY

Monodon monoceros Linnaeus, 1758, northern seas of Europe and America.

OTHER COMMON NAMES

French: Narval; German: Narval; Spanish: Narval.

PHYSICAL CHARACTERISTICS

Length 14–15.5 ft (4.2–4.7 m); weight 2,200–3,500 lb (1,000–1,600 kg).

DISTRIBUTION

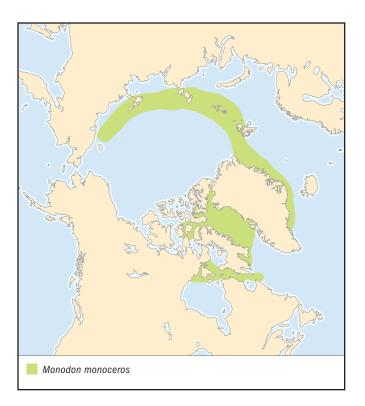
Disjunct Arctic circumpolar; main concentrations in Greenland Sea, Davis Strait/Baffin Bay, Hudson Strait, northern Hudson Bay, and their adjacent sounds and inlets.

HABITAT

Deep marine waters, including inshore fjords and sounds in summer and offshore heavy pack-ice zone in winter.

BEHAVIOR

Roll at surface showing back but generally not head or flukes; same-sex pods (e.g., groups containing only males with large tusks); strongly migratory, moving in large groups of associated pods, totaling hundreds of animals. Reports of males crossing their tusks above the surface ("fencing") are difficult to interpret. Scars on head region and high incidence of broken tusk tips imply aggressive tusk use, perhaps in dominance interactions.



Resources

Books

- Hay, K. A., and A. W. Mansfield. "Narwhal Monodon monoceros Linnaeus, 1758." In Handbook of Marine Mammals. Vol. 4, River Dolphins and the Larger Toothed Whales, edited by S. H. Ridgway and R. Harrison. London: Academic Press, 1989.
- Heide-Jørgensen, M. P. "Narwhal Monodon monoceros." In Encyclopedia of Marine Mammals, edited by W. F. Perrin, B. Würsig, and J. G. M. Thewissen. San Diego: Academic Press, 2002.
- O'Corry-Crowe, G. M. "Beluga Whale *Delphinapterus leucas.*" In *Encyclopedia of Marine Mammals*, edited by W. F. Perrin, B. Würsig, and J. G. M. Thewissen. San Diego: Academic Press, 2002.
- Reeves, R. R., B. S. Stewart, P. J. Clapham, and J. A. Powell. National Audubon Society Guide to Marine Mammals of the World. New York: Alfred A. Knopf, 2002.

FEEDING ECOLOGY AND DIET

Deep divers that feed on shrimp, squid, schooling pelagic fish, and deepwater species such as halibut and redfish.

REPRODUCTIVE BIOLOGY

Single calf born in summer after gestation period of 13 to 16 months; lactation one to two years; inter-birth interval three years, on average. Mating system is unknown.

CONSERVATION STATUS

Present and historical abundance uncertain, but recent estimates for main areas of distribution in Canada and Greenland total close to 40,000, without adjusting for negative bias. Continued hunting, with no quotas, growing human populations in hunting districts, and no expected reduction in demand for products, signals the need for closer monitoring and management to prevent further depletion.

SIGNIFICANCE TO HUMANS

"Unicorn" tusks of adult males give species a special place in history and mythology. While intact, tusks continue to have high commercial value as curiosities in international trade, and the ivory is also used for carving, especially in Greenland. Skin a much-valued human food among Inuit. ◆

Periodicals

- Born, E. W., R. Dietz, and R. R. Reeves, eds. "Studies of White Whales (*Delphinapterus leucas*) and Narwhals (*Monodon monoceros*) in Greenland and Adjacent Waters." *Meddelelser om Grønland*, *Bioscience* 39 (1994): 1-259.
- International Whaling Commission. "Report of the Subcommittee on Small Cetaceans." *Journal of Cetacean Research and Management 2* Suppl. (2000): 235–263.
- Reeves, R. R., and D. J. St. Aubin, eds. "Belugas and Narwhals: Application of New Technology to Whale Science in the Arctic." *Arctic* 54, 3 (2001): 207–353.
- Smith, T. G., D. J. St. Aubin, and J. R. Geraci, eds. "Advances in Research on the Beluga Whale, *Delphinapterus leucas.*" *Canadian Bulletin of Fisheries and Aquatic Sciences* 224 (1990): 1–206.
- Stewart, B. E., and R. E. A. Stewart. "Delphinapterus leucas." Mammalian Species 336 (1989): 1–8.

Randall Reeves, PhD



Class Mammalia Order Cetacea Suborder Mysticeti Family Eschrichtiidae

Thumbnail description

Medium-sized, bottom-feeding baleen whales with black or slate-gray skin, much blotched, mottled and encrusted with barnacles; gray whales are distinguished by their short, coarse baleen plates and by having a dorsal ridge instead of a dorsal fin

Size

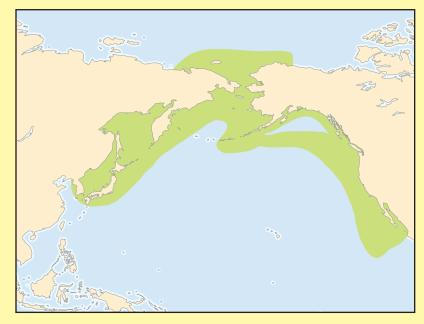
43-46 ft (13-14.1 m); 44,000-81,500 lb (20,000-37,000 kg)

Number of genera, species

Habitat Shallow coastal waters

1 genus; 1 species

Conservation status Lower Risk/Conservation Dependent



Distribution

Extant populations migrate seasonally between Arctic and warm temperate waters of the North Pacific; western population summers in the Sea of Okhotsk and winters off the coasts of South Korea and Japan; eastern population summers in the Bering, Chukchi, and Beaufort Seas off northeastern Alaska, then migrates south along the west coast of North America to winter on calving and breeding grounds in coastal Baja California and western Mexico

Evolution and systematics

The gray whale, *Eschrichtius robustus*, is the only species in the family Eschrichtiidae (formerly Rhachianectidae). Escrichtidae is one of four families in the suborder Mysticeti (the other three are Balaenidae, the right whales; Neobalaenidae, the pygmy right whale; and Balaenopteridae, the rorquals). Of these groups, Eschrichtiidae is considered to be the most primitive. Evidence suggests that gray whales, rorquals, and right whales diverged from a common ancestor during the Miocene (26 to 7 million years ago). Concerning the fossil record, only a single fossil gray whale specimen, dating to the Pleistocene (50,000 to 120,000 years ago) has been found in southern California.

The taxonomy for this species is *Eschrichtius robustus* (Lilljeborg, 1861), Sweden. Other common names include: English: devil-fish, desert whale, the friendly whale; French: Baleine grise; Spanish: Ballenna gris.

Physical characteristics

Although they are called "gray," these whales are actually black—at least, they are at birth. The skin color changes with time, primarily because of scarring caused by barnacles. These sedentary marine crustaceans attach to whale skin after it has been scraped during feeding bouts; they mostly cluster on the head but may occur anywhere on the body. A large whale may carry hundreds of pounds of barnacles. Although scarring is what changes the skin color, the presence of so many barnacles and also sea lice (orange or yellow in color and which also routinely infest gray whales) contributes to a gray whale's overall light, mottled appearance.

Gray whales have been described as "living fossils" and as "the most primitive of the great whales" (Nollman 1999) because of their short, coarse baleen plates and their lack of a dorsal fin. On the back, toward the tail, where most other baleen whales have a dorsal fin, gray whales have a series of 8 to 14 bumps that form a "dorsal ridge". The short baleen plates are less than 20 in (50 cm) long (compare this to bowhead whales, which have the longest baleen, 14 ft [4.3 m] long). The plates are ivory to yellow in color; thicker than the baleen plates of other baleen whales; and arranged in two groups of 130 to 180 plates each on either side of the mouth; the two rows of baleen plates do not meet at the front of the mouth, as they do in members of the closely related family Balaenopteridae. The mouth itself is slightly arched and the outside of the jaw is studded with small, sensitive hairs. Gray whales have two or three (rarely four) shallow furrows on their throats; these "throat pleats" are shorter and less numerous



Gray whales have a unique heart-shaped spray when they blow. (Illustration by Michelle Meneghini)

than those of many other baleen whales (for example, Bryde's whales have as many as 70).

Baleen whales as a group include large species and small; the largest living animal on earth, the blue whale (*Balaenoptera musculus*), is 90 ft (27.5 m) long, whereas the minke whale measures a mere 25–30 ft (7.9 m). Compared to these relatives, gray whales are considered medium-sized. Adult females average 46 ft (14 m) in length with an average weight of almost 70,000 lb (32,000 kg); adult males are somewhat smaller than females, averaging 43 ft (13 m) in length. Gray whales are comparatively slender for their size, with narrow heads that are small in relation to the total body length. The pelvis is relatively large, however.

Other distinguishing traits include two blowholes; 56 vertebrae (with the neck vertebrae being separate, not fused); and flippers with only four digits (the first finger [thumb] is absent; some baleen whales have five digits in the flippers). Male gray whales have very large testes for their body size, and are assumed to produce large volumes of sperm.

Distribution

Historically, gray whales occurred both in the North Atlantic and North Pacific basins; however Atlantic populations were extinct by the mid-1700s due to whaling. The eastern Atlantic population is thought to have spent the summer in the Baltic Sea and wintered off the Atlantic and Mediterranean coasts of southern Europe and also North Africa. The western Atlantic population of gray whales may also have summered in the Baltic sea; this population migrated south along the eastern coast of North America to breed and bear young in shallow lagoons and bays off southeastern Florida.

The Pacific basin continues to support two genetically distinct gray whale populations, one in the western Pacific and one in the eastern Pacific. Members of the eastern population spend the summer on feeding grounds in the Bering, Beaufort, and Chukchi Seas between northern Alaska and Siberia (although some whales do feed farther south in summer, off the coasts of southeast Alaska, British Columbia, Washington, Oregon, and California). Starting in October and continuing through January, whales in the Arctic move south along the east side of the Bering Sea and through Unimak Pass in the Aleutian Islands, then continue down the western coast of North America. By January or February a significant portion of the population has arrived at breeding and calving grounds in warm, shallow, nearly landlocked lagoons and bays along the west coast of Baja California and the eastern side of the Gulf of California in western Mexico. (Some members of the population do pass the winter farther north along the coast.)

Members of the western or Korean gray whale population are thought to spend summer months feeding in the sea of Okhotsk and then move south to breed in winter somewhere along the coast of southern Korea or Japan. (A western population that bred in the Inland Sea of Japan was extinct by the



A gray whale (*Eschrichtius robustus*) spy-hopping. (Photo by Tui De Roy. Bruce Coleman, Inc. Reproduced by permission.)



A gray whale (Eschrichtius robustus) calf. (Photo by François Gohier/Photo Researchers, Inc. Reproduced by permission.)

beginning of the twentieth century; a population that bred off southern Korea was all but wiped out by the 1930s.)

Habitat

Gray whales are notable for their habit of migrating and feeding in very shallow water; they are typically found closer to shore than any other large whale—usually within 1.9 to 3.1 mi (3–5 km) of land.

This species is sometimes referred to as "the desert whale" because it leaves the open sea to breed and calve in shallow desert lagoons—the only whale to do this routinely. As of 2003, the gray whales' most important winter breeding habitat consisted of just four areas on the coast of Baja California: Guerrero Negro Lagoon, Scammon's Lagoon, San Ignacio Lagoon, and Magdalena Bay.

Behavior

Gray whales make the longest known migration of any whale—and indeed of any mammal. Members of the eastern Pacific population travel as much as 10,000–12,000 mi (16,000–19,300 km) round-trip each year. In contrast to their relatives,

the humpbacks and blue whales, which migrate across the open ocean, gray whales migrate exclusively in coastal waters.

Gray whales swim slowly, averaging 4.4–5.6 mph (7–9 km/hr), but can speed up to 8 mph (13 km/hr) when pursued. The "spout" or "blow" (exhalation) is described as low and spreading; it rises only about 118 in or about 10 ft (300 cm) above the ocean surface (in comparison, the blow of a blue whale rises more than twice as high).

Swimming whales follow a characteristic pattern; they make a series of short surface dives followed by a longer, deeper dive; observers will see three to five blows, 30 to 50 seconds apart, followed by a dive that typically lasts for 4 to 5 minutes; the whale blows three to five times when it surfaces. Gray whales do not arch their backs before diving the way humpbacks (*Megaptera novaeangliae*) do; their tail flukes rise above the surface of the water at the start of a deep dive but not a shallow one. The deepest documented dive by a gray whale was to a depth of 248 ft (75.6 m). To put this in context, sperm whales—the deepest-diving whales—are known to reach depths of 6,560 ft (2,000 m) when they feed.

Whales on migration dive to shallower depths than do feeding whales. Diving whales sometimes engage in a behav-



A gray whale (Eschrichtius robustus) snout covered in barnacles. (Photo by Animals Animals @Bob Cranston. Reproduced by permission.)

ior called "bubble-blasting" —they submerge, then release air underwater, so that it bubbles to the surface. It is not clear whether this behavior is a stress response or a mechanism for regulating buoyancy.

Although female gray whales accompany their calves on the northward migration, migrating gray whales do not otherwise appear to travel in family groups. Whales on migration may swim alone, in groups of two or three, or in pods of up to 16 animals; a typical migration group has about nine animals. The composition of these groups is not stable; instead the group make-up changes constantly (shifting social alliances are typical of baleen whales).

Of all migrating gray whales, female whales and their calves often swim the farthest. On their northward migration, they continue past the Bering Sea—where the majority of gray whales congregate to feed—until they reach the Chukchi Sea. Here, food may not be quite so abundant, but neither are predatory killer whales, or orcas (*Orcinus orca*).

Gray whales seem to be able to detect their orca enemies from a distance, by their vocalizations. In one study conducted along the coast of California, researchers broadcast killer whale vocalizations underwater; migrating gray whales avoided the sounds by rapidly changing course, swimming toward shore, and moving into concealing beds of kelp. Females with calves defend their young fiercely—not just from killer whales but from any perceived threat. This behavior caused nineteenth-century whalers working the breeding lagoons off Baja California to give gray whales the nickname of "devilfish." They were described as "a cross between a sea-serpent and an alligator," as American whaleboat captain Charles Scammon wrote in his landmark 1874 book on whale behavior, adding, "The casualties from coast and kelp whaling are nothing to be compared with the accidents that have been experienced by those engaged in taking the females in the lagoons. Hardly a day passes but that there is upsetting or staving of boats, the crews receiving bruises, cuts, and, in many instances having limbs broken; and repeated accidents have happened in which men have been instantly killed, or received mortal injury."

Though fierce when threatened, gray whales that feel secure will allow humans to approach remarkably close. Since the latter half of the twentieth century, whale-watching has been a popular activity in the lagoons of Baja California. In 1975, tour operators first noticed that some whales would actually approach whale-watch boats and allow themselves to be petted. This behavior has earned them a new nickname: "the friendly whale."

Gray whales display such common cetacean behaviors as breaching (in which the whale leaps above the water's surface,

then falls back into the water, landing on its back or side) and spy-hopping (positioning the body vertically in the water, with the head raised above the sea surface, sometimes while turning slowly). Gray whales rarely breach outside of their southern breeding lagoons, however, leading some researchers to hypothesize that this behavior is a component of courtship. Alternately, breaching may represent an effort to get rid of itchy parasites, or it may be an expression of stress, or a form of play. The function of spy-hopping also is not known. One idea is that it helps whales to orient while on migration; however whales sometimes spyhop while allowing their eyes to remain underwater.

Among the baleen whales, humpback whales are known for their long, complex courtship songs. Gray whales do not make such sustained or complex vocalizations. Most vocalizations are at a frequency range of less than 1500 Hz. Researchers have described several types of calls, including "pulses" that sound like clangs, pops, and croaks; low-frequency "moans" that, to human ears, sound like a cow mooing; "rapid upsweeps"; and grunting and groaning sounds, like a zipper being pulled open. Bubble blats and bubble trails are also categorized as vocalizations. Field observations suggest females use pulses to communicate with their calves.

Feeding ecology and diet

Like all mysticete whales, gray whales use their comb-like baleen plates the way humans use a tea-strainer or colander to collect small food items from the water. Most baleen whales strain free-floating plankton out of the water column, and gray whales are capable of doing this too—but usually, they take their prey from the sea floor. A feeding whale dives to the bottom, rolls onto its side—usually the right side—then shoves its body forward and upward, taking in a mouthful of soft sediment and water. Then, with its large, muscular tongue—which is the size of a compact car—the whale pushes the muddy mouthful forward against its baleen. Mud and water filter through, leaving edible components caught against the baleen strands. This unusual bottom-feeding behavior



A gray whale (*Eschrichtius robustus*) spouting near Baja California, Mexico. (Photo by Joe McDonald. Bruce Coleman, Inc. Reproduced by permission.)



A gray whale (*Eschrichtius robustus*) calf surfacing for air. (Photo by François Gohier/Photo Researchers, Inc. Reproduced by permission.)

earned gray whales the nicknames of "hard head" and "mud digger" from nineteenth-century whalers.

Amphipods make up the major part of a gray whale's diet. These small crustaceans, which are related to shrimp, live in burrows on the ocean floor. Amphipods are particularly plentiful in the cold waters off the northern Pacific Coast, where whales spend the summer; a single species, Ampelisca macrocephala, can account for 95% of the whales' intake on their Arctic feeding grounds. Gray whales do eat various other small, bottom-dwelling invertebrates, however, including clams, crabs, and marine worms; a study of whales feeding in Clayquot Sound, British Columbia, documented mysid shrimp, pelagic porcelain crab larvae, and benthic ghost shrimp as part of the diet. Other studies of gut contents reveal that gray whales sometimes consume small fish, as well as kelp and other marine vegetation; however it is not clear whether the whales eat algae on purpose or accidentally, simply because it happens to be growing on the bottom.

Gray whales do most of their feeding between May and November, while they are in Arctic waters. This means the insides of their mouths are constantly exposed to freezing water; however a network of blood vessels at the base of the tongue functions as a highly effective countercurrent exchange mechanism to reduce the loss of body heat. In one study, scientists measuring heat loss by a captive gray whale calf were surprised to discover that the animal lost more heat through the thick, insulating layer of blubber covering its entire body than it did through its tongue.

A lone adult whale may eat as much as 65 tons (59 tonnes) of food per year—except that feeding is not spread out over an entire year but is concentrated in the five months spent on the summer feeding grounds in the Arctic. The whales accumulate a thick layer of blubber during the summer, then eat very little on migration and while at the breeding lagoons, living off the stored energy in their blubber. Pregnant female whales store enough calories that they can make the long

southward migration, give birth, nurse a calf, and swim north again—all while fasting.

Reproductive biology

Gray whales are one of the three species of baleen whales (right whales [*Eubalaena* spp.] and humpback whales are the other two) that form "breeding aggregations," in other words, gather in large numbers to mate and give birth. The other eight mysticete species do not gather to breed.

Gray whales use different habitats for mating than for calving. Mating typically occurs at the entrances to the lagoons, or just outside (although courtship and mating can also occur while on migration); while this frenzied courtship goes on outside, the females and their calves stay well inside the lagoons. Although gray whales are not particularly social, there are some reports of whales supporting laboring females or injured animals so they can stay at the surface and breathe.

Courting gray whales are very active; they can be seen rolling and breaching and swimming in line. These whales are not monogamous; observations suggest each female probably mates with a number of different males. This, along with the fact that males have large testes and produce large amounts of sperm, suggests that sperm competition occurs.

Gray whales are sexually mature at the age of six to eight years; however the average age of females when they first give birth is nine years. The breeding cycle takes two years, with gestation lasting for 13.5 months of that period. Pregnant females are the first members of the population to leave the breeding lagoons; they depart in mid-February. During the more than year-long gestation period, females make the long trip north to the feeding grounds and then back to the breeding lagoons.

Most gray whale calves are born in the Baja lagoons between early January and mid-February (a few newborn calves have been also sighted along the California coast, suggesting that some births occur outside of the lagoons). A typical newborn calf may be 15 ft (4.6 m) long and weigh about 1,100 lb (500 kg). It drinks 50 gallons of milk (190 l) a day and grows rapidly. By the end of winter most calves reach a length of 18–19 ft (5.5–6 m).

If pregnant females leave the breeding lagoons early, mothers with calves are the last to leave, sometimes heading north as late as May or June. By spending the maximum possible amount of time in protected habitat, they give their calves



A gray whale (Eschrichtius robustus) passes through kelp. (Photo by Animals Animals ©Bob Cranston. Reproduced by permission.)



A gray whale (Eschrichtius robustus) breaching. (Photo by François Gohier/Photo Researchers, Inc. Reproduced by permission.)

time to grow large enough and strong enough to evade killer whales on the trip north. (Killer whales will not enter the shallow lagoons.) Like most female baleen whales, gray whales nurse their calves for about six to seven months. This means the calves are nursing throughout the northbound migration. They are weaned in late summer, on the Arctic feeding grounds where food is plentiful. Maximum longevity is reported at 70 years.


Conservation status

The eastern population of Atlantic gray whales is thought to have become extinct as early as A.D. 500; the western Atlantic population, which migrated seasonally along the eastern coast of North America, became extinct in the eighteenth century. As of 2003, the western Pacific or Korean population of gray whales is critically endangered, with fewer than 100 individuals remaining.

In contrast to these sad stories of extinction, the eastern Pacific population of gray whales represents one of the few success stories in whale conservation—indeed in the conservation of any endangered species. The exploitation that came with the European settlement of North America led to nearextinction of the eastern Pacific population by the middle of the twentieth century, but the species made a remarkable and rapid recovery once it was protected, with populations returning to pre-exploitation levels by the mid-1990s. In 1946, the International Whaling Commission banned the commercial take of gray whales; they were later additionally protected under the U. S. Endangered Species Act in 1973. With these protections gray whales made a remarkable recovery. In 1994, when the population numbered about 22,000 individuals, the U. S. Fish and Wildlife Service removed the gray whale from the U. S. Endangered species list. Experts hypothesize that the gray whale's habit of forming breeding aggregations helped the species to make this remarkable recovery; in species that breed solitarily, such as blue whales, it's thought that individuals have a hard time finding a mate when populations are very small.

The western Pacific population of gray whales does remain very small, despite having been protected at the same time as the eastern population. The probable reason this population failed to recover was that illegal whaling continued. The World Conservation Union (IUCN) listed the western gray whale as Critically Endangered in 2000.

Habitat quality is of concern. The Mexican government and Mitsubishi Corporation have proposed joint development of a salt-production facility in San Ignacio Lagoon, which is



Gray whale (*Eschrichtius robustus*) flukes. (Photo by George D. Lepp/Photo Researchers, Inc. Reproduced by permission.)

one of the whales' key calving grounds. However experience suggests the noise and activity associated with this development would be harmful to the whales; when dredging for a salt works was conducted in Guerrero Negro Lagoon for several years, breeding whales deserted it. As of 2003, a coalition of Mexican and U. S. environmental groups has been able to prevent development in San Ignacio.

As whale populations have rebounded, animals have started to move back into the waters around such major cities as San Diego, San Francisco, and Seattle, where they historically occurred, and this has led to more concerns; decades of industrial discharge, discharge from sewage treatment facilities, and agricultural runoff have left the sediments in these coastal areas highly polluted—a potential problem for a bottomfeeding whale that wallows in sediment. Offshore oil exploration and oil production are other issues. In controlled experiments, gray whales actively avoided the noise from these activities and, as a result, sometimes moved into very shallow water, risking stranding.

Even though gray whales were removed from the Endangered Species list in 1994, researchers have continued to monitor populations. A significant increase in gray whale strandings was noted in 1999 and 2000. The population estimate in 2001–2002 was 17,500 individuals—significantly down from a high of 26,635 in 1997–98; however, researchers estimate the total carrying capacity for the western Pacific at 20,000 to 24,000 whales and say the most recent decline is probably within normal fluctuation parameters—and possibly due to a natural climate cycle that has temporarily put food in short supply. Population monitoring continues.


Significance to humans

Indigenous peoples of northwestern North American and eastern Siberia hunted gray whales for oil, meat, hide, and baleen for hundreds if not thousands of years; indeed, indigenous whaling was the major economic activity along the Chukchi, Bering, and Okhotsk seas before Europeans came on the scene and began taking large numbers of whales.

Indigenous peoples of Europe and Japan probably hunted gray whales as well. The indigenous peoples of eastern North America and Baja California are not thought to have hunted the whales, but evidence shows they did take advantage of stranded whales as a source of food and other materials. Images of gray whales can easily be identified in cave and rock paintings made by indigenous people northeast of San Ignacio Lagoon.

In Baja California, Magdelena Bay was the center of American whaling from 1845 to 1874. In the United States and Europe at this time, whale oil was a valuable commodity, burned in lamps for household illumination and used to lubricate machinery.

With the recovery of eastern Pacific populations, whale watching has replaced whaling as a major money-making industry in Baja California and along North America's West Coast. Millions of people watch these whales on migration each year. Magdelena Bay has sponsored a major gray whale festival since 1994.



Gray whale (Eschrichtius robustus). (Illustration by Michelle Meneghini)

Resources

Books

- Dedina, Serge. Saving the Gray Whale: People, Politics, and Conservation in Baja California. Tucson: University of Arizona Press, 2000.
- Mann, Janet, Richard C. Connor, Peter L. Tyack, and Hal Whitehead. *Cetacean Societies: Field Studies of Dolphins and Whales.* Chicago: University of Chicago Press, 2000.
- Mead, James G. *Whales and Dolphins in Question*. Washington, DC: The Smithsonian Institution, 2002.
- Nollman, Jim. The Charged Border: Where Whales and Humans Meet. New York: Henry Holt and Company, 1999.
- Simmons, Mark P., and Judith D. Hutchinson. The Conservation of Whales and Dolphins: Science and Practice. New York: John Wiley & Sons, 1996.

Periodicals

- Buckland, S. T., and J. M. Breiwick. "Estimated Trends of Eastern Pacific Gray Whales from Shore Counts (1967/68 to 1995/96)." *Journal of Cetacean Research and Management* 4, no. 1 (2002): 41–48.
- Dunham, Jason S., and David A. Duffus. "Foraging Patterns of Gray Whales in Central Clayquot Sound, British Columbia, Canada." *Marine Ecology Progress Series* 223 (2001): 299–310.

- Heyning, John E. "Thermoregulation in Feeding Baleen Whales: Morphological and Physiological Evidence." *Aquatic Mammals* 27, no. 3 (2001): 284–288.
- Moore, Sue E., and Janet T. Clarke. "Potential Impact of Offshore Human Activities on Gray Whales (*Eschrichtius robustus*)." *Journal of Cetacean Research and Management* 4, no. 1 (2002): 19–25.
- Weller, David W., Alexander M. Burdin, Bernd Wursig, Barbara L. Taylor, and Robert L. Brownell, Jr. "The Western Gray Whale: A Review of Past Exploitation, Current Status, and Potential Threats." *Journal of Cetacean Research and Management* 4, no. 1 (2002): 7–12.
- Wolff, Wim J. "The South-eastern North Sea: Losses of Vertebrate Fauna During the Past 2000 Years." *Biological Conservation* 95, no. 2 (2000): 209–217.

Other

Gray Whales (*Eschrictius robustus*): Eastern North Pacific Stock. National Marine Fisheries Service. December 10, 2000. <http://www.nmfs.noaa.gov.prot_res/PR2/Stock_Assessment _Program/Cetaceans/Gray_Whale_(Eastern_N._Pacific)/AK 00gray whale_E.N.Pacific.pdf>.

Cynthia Berger, MS



Class Mammalia Order Cetacea Suborder Mysticeti Family Neobalaenidae

Thumbnail description

Smallest baleen whale, with sickle-shaped dorsal fin, arched rostrum, inconspicuous blow, and coloration ranging from black or gray above to pale below

Size

16.4-21.3 ft (5-6.5 m); maximum weight is 7,562 lb (3,430 kg)

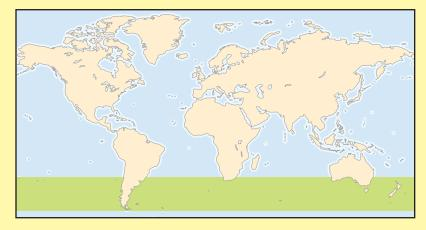
Number of genera, species

1 genera; 1 species

Habitat

Coastal and pelagic waters of the Southern Hemisphere, 31–52° S of the equator

Conservation status Not listed by the IUCN



Distribution

Circumpolar, from about 30-55° S of the equator

Evolution and systematics

The pygmy right whale, *Caperea marginata*, is the smallest baleen whale and the only member of family Neobalaenidae. In the past, it was placed among the right and bowhead whales (Balaenidae). It is now considered to be a closer relative to the rorquals (Balaenopteridae) and gray whales (Eschrichtiidae). DNA research from 1992 and 1993 by Úlfur Árnason and colleagues, as well as morphological evidence, have supported its membership in a separate family.

Caperea marginata differs from other right whales in having a proportionally smaller head and humerus, a different type of baleen, a dorsal fin, four digits instead of five, and 44 or fewer vertebrae. The skull is also very different from those of the Balaenidae. The occipital shield is larger, and projects farther to the fore. The rostrum is shorter, wider, and although it forms less of an arch, the arch becomes more pronounced with age. The supraorbital processes are shorter. The nasal bones are smaller. The glenoid fossae and the orbits are less ventrally placed than on the Balaenidae.

No studies of geographic variation have been conducted, and there are no recognized subspecies. No fossils are known.

The taxonomy for this species is *Caperea marginata* (Gray, 1846), temperate waters of the Southern Hemisphere.

Physical characteristics


Caperea marginata is the smallest of the baleen whales. The greatest length and weight ever recorded are 21.3 ft (6.5 m) and 7,562 lb (3,430 kg).

Caperea marginata is streamlined. Adults are heftier than rorquals but not as wide as bowhead or right whales. The relatively large head comprises about one-fourth of total length. The jawline arches and then reverses direction just northwest of the eye, somewhat like a scythe or a question mark that has been laid over to the left and the sharp angle smoothed into a gentle curve. The flippers, located just aft of and below the posterior end of the jawline, are small and narrow.

Features that distinguish *C. marginata* from other right whales include a small and strongly hooked dorsal fin 25-30% of body length forward from the tip of the flukes, and two throat grooves.

The color is dark gray or black on the back, shading to paler on the belly. The inside of the mouth and tongue are ivory colored, as is the gum at the base of the baleen. The baleen is long and narrow, with very fine bristles, and it is creamy white in color except for the margin, which varies from brown to black. Each side of the jaw has 213 to 230 baleen plates, which measure up to 33 in (840–850 mm). The area of the filtering apparatus is relatively large for the body size.

The skeleton and skull are different from those of all other cetaceans. *Caperea marginata* has the most ribs (34–36) and the least number of vertebrae (40–44) of any cetacean. The ribs, wide and flat, become more so posteriorly, presumably to protect internal organs, and they extend farther aft than those of any other genera, leaving only two ribless vertebrae anterior to the tail. The seven cervical vertebrae are all fused.



Pygmy right whale (*Caperea marginata*). (Illustration by Brian Cressman)

C. marginata can easily be confused with the minke whale (*Balaenoptera acutorostrata*) when seen from the rear.

Distribution

The pygmy right whale appears to inhabit the Southern Hemisphere between latitudes 31° and 52°, in both coastal and pelagic waters of the Atlantic, Pacific, and Indian Oceans. More sightings—more than one-third of the total—have taken place off the coast of southeastern Australia, primarily off Tasmania, than anywhere else. Sightings and strandings have also occurred in South Africa, southern South America, New Zealand, The Falkland Islands, the Crozet Islands, and the south Atlantic Ocean.

Habitat

Caperea marginata inhabits temperate and sub-antarctic waters in coastal and pelagic zones, between the 5° and 20° isotherms.



A pygmy right whale (*Caperea marginata*) off New Zealand. (Photo by © Robert L. Pitman/Seapics.com. Reproduced by permission.)



The dorsal fin of the pygmy right whale (*Caperea marginata*) distinguishes it from true right whales. (Photo by © Robert L. Pitman/ Seapics.com. Reproduced by permission.)

Behavior

Little is known about this small, obscure species, because living animals have been observed only rarely. There have been fewer than 20 observations of individuals or groups at sea, partly due to the animal's inconspicuous behavior, and to the paucity of activity at the surface. Pods of up to ten animals have been seen, and in one instance, roughly 80 individuals were spotted together in pelagic waters, but most live pygmy right whales have been observed singly or in pairs.

Caperea marginata have been viewed in the company of dolphins and pilot (*Globicephala melas*), sei (*B. borealis*), and minke whales.

Caperea marginata usually swims slowly, around three to five knots, but can accelerate and swim very quickly if necessary, propagating a notable wake. It swims by flexing its body laterally, in waves. It does not appear to jump, and the blow is inconspicuous. *Caperea marginata* has been observed to dive for only up to four minutes at a time, surfacing briefly between dives.

Vocalizations are characterized as sounding like intense thumps or tone bursts, the volume of each quickly rising, then slowly falling, while the frequency drops. They come in cycles of 11–19, each with a mean duration of 180 m/sec, separated from each other by a mean of 460 m/sec.

Strandings can occur at any time of year, suggesting that pygmy right whales may not migrate seasonally. However, increased sightings and strandings in the waters off the Cape Peninsula of South Africa during December, January, and February have suggested a seasonal migration during these months.

Feeding ecology and diet

Diet appears to consist almost entirely of copepods, and possibly other plankton. Observations and comparisons with other copepod eaters (sei and right whales) suggest that *C. marginata* may use a surface-skimming technique for feeding.



waters off the Cape Peninsula of South Africa from December to February have suggested a seasonal inward migration during these months, which coincides with an increase in the biomass of zooplankton that occurs during the Southern A stranded pygmy right whale (Caperea marginata). (Photo by Tui De Hemisphere's spring and summer.

As mentioned, increased sightings and strandings in the

Reproductive biology

Little is known about reproductive biology. The mating season, the mating system, the gestation period, and the calving interval are all unknown. Some researchers believe that calving may take place year-round. Newborns are around 6.5 ft (2 m) and reach 9-11.5 ft (3.0-3.5 m) at weaning. Sexual maturity is reached at 16-20 ft (5-6 m).

Conservation status

Caperea marginata is now listed on appendix I of the CITES, meaning it is considered "Threatened, though it is not listed by the IUCN." Though it is the only baleen whale to escape large-scale commercial whaling, it is thought to be

Roy/Minden Pictures. Reproduced by permission.)

comparatively rare. It may be at risk due to the difficulty of distinguishing it from the Antarctic minke whale (B. bonaerensis), 440 of which the Japanese harvested annually in the Southern Ocean. The International Whaling Commission has estimated population size due to lack of data. Caperea marginata is thought to be threatened by global climate change, but not by toxic contamination.

Significance to humans

Though C. marginata have never been caught commercially, individuals have been caught deliberately by inshore fisheries, and accidentally in fishing nets.

Resources

Books

Jefferson, T. A., S. Leatherwood, and M. A. Webber, eds. Marine Mammals of the World. Heidelberg: Springer-Verlag, 1993.

Kemper, Catherine M. "Pygmy Right Whale Caperea marginata." In Encyclopedia of Marine Mammals, edited by William F. Perrin, Bernd Würsig, and J. G. M. Thewissen. San Diego: Academic Press, 2000.

Resources

Periodicals

- Árnason, Úlfur, Sólveig Grétarsdóttir, and Bengt Widegren. "Mysticete (Baleen Whale) Relationships Based upon the Sequence of the Common Cetacean DNA Satellite." *Molecular Biology Evolution* 9 (1992): 1018–1028.
- Árnason, Úlfur, Anette Gullberg, and Bengt Widegren. "Cetacean Mitochondrial DNA Control Region: Sequences of All Extant Baleen Whales and Two Sperm Whale Species." *Molecular Biology Evolution* 10 (1993): 960–970.
- Dawbin, William H., and Douglas H. Cato. "Sounds of a Pygmy Right Whale (*Caperea marginata*)." *Marine Mammal Science* 8, no. 3 (July 1992): 213–219.
- Kemper, Catherine M. "Sightings and Strandings of the Pygmy Right Whale *Caperea marginata* Near Port Lincoln,

South Australia and a Review of other Australasian Sightings." *Transactions of the Royal Society of South Australia* 121 (1997): 79–82.

——. "Distribution of the Pygmy Right Whale, *Caperea marginata*, in the Australasian Region." *Marine Mammal Science* 18, no. 1 (2002): 99–111.

——. "New Information on the Feeding Habits and Baleen Morphology of the Pygmy Right Whale *Caperea marginata.*" *Marine Mammal Science* 8, no. 3 (July 1992): 288–293.

Other

David Holzman, BA

[&]quot;Pygmy Right Whale." In *Walker's Mammals of the World* Online 5.1, by Ronald M. Nowak. Baltimore: Johns Hopkins University Press, 1997.

Right whales and bowhead whales

(Balaenidae)

Class Mammalia Order Cetacea Suborder Mysticeti Family Balaenidae

Thumbnail description

Large, mainly black, baleen whales with proportionally large heads, narrow rostra, strongly arched mouthlines, broad flippers, and no dorsal fins

Size

43-65 ft (13-20 m); 168,000-224,000 lb (76,200-101,600 kg)

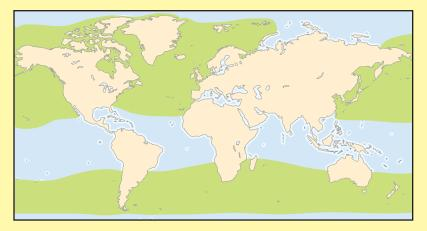
Number of genera, species 2 genera; 4 species

Habitat

Marine, coastal, pelagic, shallow, and deep waters

Conservation status

Endangered: 1 species; Lower Risk/ Conservation Dependent: 2 species



Distribution

Arctic and subarctic (bowhead), temperate Northern and Southern Hemispheres, with movement into Antarctic and subarctic waters in summer (right whales); largely absent from tropical belt

Evolution and systematics

The balaenids diverged from the other mysticetes relatively early, possibly around 30 million years ago (mya). The oldest fossil is *Morenocetus parvus*, a primitive balaenid from the early Miocene of Argentina (23 mya). Numerous fossils of more derived balaenids have been reported from deposits of late Miocene and Pliocene ages, especially in Europe. In fact, species in the extinct genus *Balaenula* have more highly derived crania than either of the living genera.

Balaena was the only genus in the suborder Mysticeti recognized by Linnaeus, and early classification systems generally placed all baleen whales within it. For more than 100 years, however, there has been a firm consensus that bowhead and right whales belong to a separate family of mysticetes, the Balaenidae. The pygmy right whale (*Caperea marginata*) was assigned to a family of its own, Neobalaenidae, in the 1920s.

There has been considerable disagreement until recently about whether bowheads and right whales should be assigned to one genus, *Balaena*, or instead the right whales should be in a separate genus, *Eubalaena*. In addition, there has been difficulty agreeing on the number of right whale species. Two had long been recognized: southern, *Eubalaena australis*, and northern, *E. glacialis*. Current convention is to recognize two genera, one containing only *B. mysticetus*, or the bowhead whale; the other containing three species of right whales: North Atlantic, *E. glacialis*, North Pacific, *E. japonica*, and southern, *E. australis*, although there is some debate on whether *E. japonica* is a separate species. Referring to the balaenids generically as right whales causes some confusion. As recently as the nineteenth century, whalemen and scientists referred to the bowhead as the Greenland or Arctic right whale, and to the other species in the family as black right whales. Given the difficulties, it seems more appropriate, or at least less confusing, to refer to the family as a whole as balaenids, and to reserve the term "right whales" for the genus *Eubalaena*.

Physical characteristics

The most obvious distinguishing characteristics of the family Balaenidae are the large head (up to one third of the total body length), the narrow, arched rostrum, the complete absence of a dorsal fin, and the broad flippers. The body is rotund, and the mouth-line greatly arched to accommodate long baleen plates (to 9 ft [2.8 m] in right whales, 13 ft [4 m] in bowheads) that hang from the roof of the mouth. There is a space at the front of the upper jaw separating the rows of baleen plates into a left and a right series. The blows of bowheads and right whales are more consistently V-shaped than those of other whales.

The body color is basically black. Bowheads have a white chin patch and a light gray-to-white band around the base of the tail, sometimes extending onto the flukes. Right whales often have irregular white ventral patches.

The most conspicuous difference in appearance between bowheads and right whales is that the latter have callosities



Close-up of a southern right whale (Eubalaena australis) head. (Photo by Jen & Des Bartlett. Bruce Coleman, Inc. Reproduced by permission.)




The North Atlantic right whale (*Eubalaena glacialis*) showing its V-shaped spout. (Photo by Sam Fried/Photo Researchers, Inc. Reproduced by permission.)



A southern right whale (Eubalaena australis) feeding at dusk with baleen exposed. (Photo by $^{\odot}$ Doug Perrine/Seapics.com. Reproduced by permission.)





by François Gohier/Photo Researchers, Inc. Reproduced by permission.)

on their heads, especially on the rostrum, lower lips, and chin, and above the eyes. These irregular, thickened patches of hard skin are colonized by small amphipod crustaceans, called cyamids, or "whale lice." The skin of both bowhead and right whales is generally free of barnacle infestation, although the callosities of southern right whales are colonized by the barnacle genus Tubicinella.

Distribution

Balaenids have a nearly cosmopolitan distribution in marine waters, or at least they did before being drastically depleted by commercial whaling. They are absent only between the tropics of Cancer and Capricorn and in the far southern reaches of the Antarctic. The only large marine area poleward of 30° of latitude where they are not known ever to have been common is the Mediterranean Sea, although there have been a few records there. Bowheads occurred historically throughout the Arctic, including the Sea of Okhotsk, Hudson Bay, and Gulf of St. Lawrence. Ice massifs along the northern coasts of Asia and North America periodically blocked their passage between ocean basins.

Right whales were widely distributed across the North Atlantic and North Pacific north of 30°N, but are now almost entirely absent in the eastern portions of those basins. In the Southern Hemisphere, right whales occur in summer throughout most of the sub-Antarctic zone between 35-40°S and 55-60°S. Their wintering grounds are centered in discrete areas of coastline along the South American, African, and Australian continents as well as around certain oceanic islands, including St. Paul and Tristan da Cunha.



A North Atlantic right whale (Eubalaena glacialis) surfacing for air. (Photo by François Gohier/Photo Researchers, Inc. Reproduced by permission.)

Habitat

The defining characteristic of balaenid feeding habitat is zooplankton productivity, as these filter-feeding whales need very high-density concentrations of prey on which to forage efficiently. Thus, their summer distribution centers on coastal and offshore areas where physical processes, involving bottom topography, water column structure, and currents, aggregate plankton.

All balaenid populations appear to have large ranges and to migrate over fairly long distances. Bowheads are exceptionally adapted to coping with the annual formation and disintegration of sea ice in high latitudes. They travel through areas where cracks and pools of open water are widely and irregularly spaced, and they can break through new ice 9 in (22 cm) thick.

Known right whale calving grounds tend to be in warm temperate bays and shallow coastal regions. While such areas have been identified in the North Atlantic and Southern Hemisphere, none have been specifically located for North Pacific right whales or bowheads.

Behavior

The slow swimming speeds of balaenids made them vulnerable to capture by early whalers who could approach in small open boats powered by hand or sail. They were, nevertheless, dangerous quarry because of their powerful tails.



A southern right whale (Eubalaena australis) breaching. (Photo by Tom Brakefield. Bruce Coleman, Inc. Reproduced by permission.)

Numerous whaleboats were "stove," that is, broken and splintered by the thrashing tail of a harpooned bowhead or right whale. The tail is also used to defend against attempts at predation by killer whales (*Orcinus orca*). Besides fighting back, bowheads move into heavy ice to elude killer whales. The general distribution and migration patterns of bowheads may have been strongly influenced, via selection pressure, by the need to reduce frequency of encounters with killer whales.

These whales typically raise their flukes above the surface at the beginning of a long dive. They probably do not dive deeper than a few hundred feet (meters), and most dives do not last longer than 10–20 minutes. Bowheads under duress (e.g., when harpooned, or perhaps when transiting long distances under solid ice) can remain submerged for much longer, possibly up to an hour.

Balaenids are fairly vocal, producing low-frequency moans, grunts, belches, and pulses. Some bowhead calls have been described as growls, roars, trumpet sounds, or wild complex screams. They occasionally make high-frequency whines or squeals. During spring, bowheads produce songs that typically consist of one to three themes, composed of one- to fivenote phrases. These songs are believed to serve a reproductive function, perhaps to attract females or dominate rival males. Loud, sharp sounds reminiscent of gunshots are sometimes heard from southern right whales and bowheads. It has been suggested that reverberations from their calls are used by bowheads to sense the undersides of ice floes and thereby navigate under sea ice.

Feeding ecology and diet

Balaenids prey exclusively on zooplankton, mainly copepods and euphausiids. Their long, finely fringed baleen and capacious mouths are well adapted to filter huge quantities of very small organisms. As skim-feeders, they swim forward with the mouth open, allowing water to flow in through the front of the mouth and pass out through the baleen filter, trapping food organisms on the inside fringed surfaces. The prey are then swept off the baleen and into a narrow digestive tract by the massive tongue.

Reproductive biology

Like other cetaceans, balaenids give birth to single young. Gestation takes at least a year and calves are nursed for six months or longer. The inter-birth interval is generally three years for prime-aged females, and probably increases as they approach senescence. Female right whales generally do not



A North Atlantic right whale (Eubalaena glacialis) courting group. (Photo by François Gohier/Photo Researchers, Inc. Reproduced by permission.)

give birth to their first calf until they are eight or nine years old. One photo-identified individual gave birth to seven calves over a 29-year period. While right whales are known to be capable of living for close to 70 years, bowheads live even longer, and thought to reach ages of well over 100.


Right whales have the largest testes of any animal (6 ft [2 m] long and nearly 2,000 lb [900 kg]). It is therefore assumed that sperm competition is a central feature of their reproductive strategy. There is no evidence to suggest long-term pairing between males and females. The mating system is polygamous, with multiple males engaging in what behaviorists call "scramble competition" for opportunities to copulate with a focal female.

Conservation status

All balaenids have been legally protected from commercial whaling since the 1930s, but aboriginal people in the Arctic are exempted and continue to hunt bowheads. Most ongoing whaling is subject to management by the International Whaling Commission (IWC) in cooperation with national and local authorities, and the limits on removals appear adequate to ensure continued population recovery. The hunting in eastern Canada, however, takes place outside the IWC's purview, and there is no assurance that the populations hunted there will be allowed to recover. Although the bowhead is still reasonably abundant in the western Arctic, its numbers in the eastern Arctic are much less than 5% of what they were when commercial whaling began.

Several populations of southern right whales are making strong recoveries from the depletion caused by commercial whaling, but aggregate abundance is still only about 10% of what it was in the late sixteenth century. The situation is much less hopeful in the Northern Hemisphere. A few hundred right whales remain in the western portions of the North Pacific and North Atlantic, but the populations on the east sides of these basins are all but extirpated, consisting of only scattered individuals and small groups. Even with best-case reasoning, one cannot escape the fact that there are less than 5% as many Northern Hemisphere right whales alive today than there were when commercial whaling began.

The clearest threat to right whales today is incidental mortality, caused mainly by collisions with ships and by entanglements in fishing gear such as set or drifting gillnets and lines connecting surface buoys with bottom traps for crustaceans (crabs, lobsters, etc.). There is also uncertainty whether some very small populations, such as bowheads around Svalbard and right whales in the eastern North Pacific and eastern North Atlantic, have the intrinsic capacity to recover, given their loss of genetic and demographic diversity, changes in their ecological circumstances, and the pos-



A southern right whale (Eubalaena australis) mother and calf. (Photo by Jen & Des Bartlett. Bruce Coleman, Inc. Reproduced by permission.)

sibility that they or their prey are being affected by chemical pollution.

The IUCN lists the bowhead and one of its populations as Lower Risk/Conservation Dependent, one of its populations as Critically Endangered, two as Endangered, and one as Vulnerable. The southern right whale is listed as Lower Risk/Conservation Dependent and the northern right whale and its populations are listed as Endangered.

Significance to humans

Northern people traditionally used bowhead baleen to construct toboggans, baskets, and traps and snares for catching birds and mammals. They also depended on bowheads for food, for oil to produce light and heat, and for construction materials. Bowhead bones supported the walls and roofs of ancient Thule-culture dwellings across the Arctic. In the present day, Eskimos in Alaska continue to organize much of their cultural life around the annual bowhead hunt, and bowhead meat and blubber remain staples in their diet.

Right whales and bowheads were the chief targets of early Basque, and eventually other European and American whalers. The tough, flexible baleen, known to whalemen as whalebone or bone, had great commercial value. It was used as a stiffener for hoop skirts, shirt collars, and corsets, and to make horse whips and umbrella ribs. Brooms and brushes were fashioned from the fibrous fringes. Discovery of spring steel, and later plastics, obviated the need for baleen, which was, in any event, in short supply by the end of the nineteenth century due to the depletion of balaenid stocks. The blubber oil of right whales and bowheads lighted streets and homes in Europe and North America, and its value did not decline significantly until the advent of electricity and petroleum in modern times.

Today, right whales are the focus of intensive research in North and South America, South Africa, Australia, and New Zealand. Special legislation exists to ensure their protection, and regulations have been implemented to prevent ship strikes and entanglements, especially off the eastern United States and Canada. The accessibility of right whales near shore during winter makes them popular tourist attractions in South Africa, Argentina, and Australia, and their summer presence in eastern Canada's Bay of Fundy supports a number of local tour enterprises.



A southern right whale (Eubalaena australis) breaching. (Photo by Jen & Des Bartlett. Bruce Coleman, Inc. Reproduced by permission.)



1. Southern right whale (*Eubalaena australis*); 2. North Atlantic right whale (*Eubalaena glacialis*); 3. Bowhead whale (*Balaena mysticetus*); 4. North Pacific right whale (*Eubalaena japonica*). (Illustration by Michelle Meneghini)

Species accounts

Bowhead whale

Balaena mysticetus

TAXONOMY

Balaena mysticetus Linnaeus, 1758, Greenland Sea.

OTHER COMMON NAMES

French: Baleine du Groenland; German: Grönlandwal; Spanish: Ballena polar, ballena de Groenlandia.

PHYSICAL CHARACTERISTICS

Length 46–65 ft (14–20 m); weight 168,000–224,000 lb (76,200–101,600 kg). Rotund shape, but with a distinct "neck" region. No dorsal fin or ridge, very broad back. Flippers have blunt tips and flukes wide with smooth contours. Muscular bulge (the stack) in the blowhole area. Predominantly black; a white patch at the front of the lower jaw may have several dark gray to black spots indicating chin hair. Light gray to white band around tail stock, just in front of the flukes. 250 to 350 baleen plates in each side of the jaw up to 17 ft (5.2 m) long, longest of all whales.

DISTRIBUTION

Arctic circumpolar; largely separate populations (stocks) centered in Sea of Okhotsk, Bering-Chukchi-Beaufort Seas, Hudson Bay-Foxe Basin, Davis Strait, Baffin Bay, and Greenland-Barents Seas; waters bordering northern Russia, United States (Alaska), northern Canada, Greenland, and Norway (Svalbard).

HABITAT

Marine waters of any depth in high northern latitudes, often associated with pack ice, including very dense (greater than 90%) ice coverage, but also found in open water during summer.

BEHAVIOR

Strongly migratory in response to ice formation and disintegration; slow-swimming; generally found alone or in small groups that converge on feeding areas and when several males are attempting to mate with a female.

FEEDING ECOLOGY AND DIET

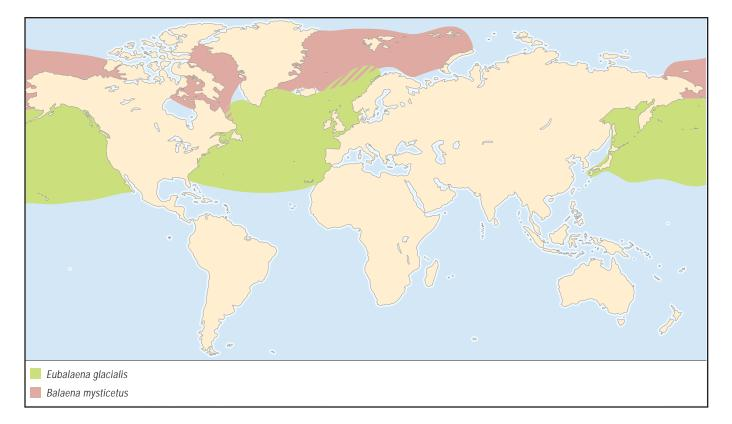
Forage at surface, in water column, and on sea floor; 60 different species have been identified in stomach contents; copepods and euphausiids are preferred prey; mysids and gammarid amphipods also eaten.

REPRODUCTIVE BIOLOGY

Mating season late winter and spring, calving season spring or early summer, gestation 13–14 months, lactation less than a year. Single calves are born at intervals of three to four years. Females believed to reach sexual maturity at roughly 15 years of age.

CONSERVATION STATUS

About 10,000 bowheads still exist, most in the western Arctic population. Numbers in the other stocks are in the hundreds or less. The once large (25,000) Svalbard stock may number only tens and is considered Critically Endangered. There is concern that habitat deterioration caused by climate change in the Arctic will impair recovery. Also, resumed hunting by Inuit in eastern



Canada is controversial because bowhead numbers there are a small fraction of what they were historically.

SIGNIFICANCE TO HUMANS

Hunting of bowheads probably influenced early human settlement patterns and was a major impetus for Arctic exploration. European countries competed for ascendancy on the Spitsbergen and Davis Strait grounds, while the American fleet dominated in Hudson Bay and the western Arctic. The species continues to be a cultural icon in some Arctic communities with a whaling tradition, and contributes to the Eskimo diet in Alaska and, to a much smaller degree, in Russia and Canada. •

North Atlantic right whale

Eubalaena glacialis

TAXONOMY

Eubalaena glacialis (Müller, 1776), North Cape, Norway.

OTHER COMMON NAMES

French: Baleine de Biscaye; German: Nordkaper; Spanish: Ballena franca del Atlántico Norte.

PHYSICAL CHARACTERISTICS

Length 43–53 ft (13–16 m); weight 200,000 lb (90,000 kg). One of the stockiest of all whales. Flippers are broad and tend to be more fan-shaped than for most other cetaceans. No dorsal fin or ridge on the broad back. Flukes are very wide and smoothly tapered, with a smooth trailing edge and a deep notch. Most predominantly black, but large white splotches on the belly and chin may be present. Head is covered with areas of roughened skin (callosities) to which whale lice and sometimes barnacles attach, the largest of which is called the bonnet. 200 to 270 baleen plates up to nearly 10 ft (3 m) long.

DISTRIBUTION

Originally across rim of North Atlantic from Florida in west to northwestern Africa in east, with large numbers on feeding grounds in Gulf of Maine, Gulf of St. Lawrence, off southeastern Greenland, Iceland, and northwestern Europe. Presently seen regularly only off eastern North America in coastal waters from northern Florida to Nova Scotia.

HABITAT

Shallow coastal waters in low latitudes used for calving and nursing in winter months; migratory routes partly coastal but individuals travel long distances offshore as well; summer feeding habitat in cooler northern waters with dense plankton concentrations.

BEHAVIOR

Courtship groups can involve more than 20 males boisterously competing for access to an adult female, amid much pushing, nudging, and rolling at the surface. In resting state, whales log at surface for long periods, broad backs exposed. Feeding dives last 10–20 minutes.

FEEDING ECOLOGY AND DIET

Large calanoid copepods are primary prey; also eat smaller copepods, euphausiids, pteropods, barnacle larvae, and salps. Mouth open and baleen visible while surface skim-feeding. Mud on head after surfacing from extended dive implies foraging near sea bottom in some instances.

REPRODUCTIVE BIOLOGY

Females occasionally bear first calf at five years of age, but average closer to nine to 10 years. Most calves born in winter, weaned by about one year of age. Normal calving interval about three years, but this has been increasing, which raises concern about possible reproductive dysfunction in this population.

CONSERVATION STATUS

Endangered. Only about 300–350 survive, compared with many thousands, and possibly tens of thousands historically. High incidence of ship strikes and entanglement in fishing gear along east coast of North America is preventing recovery. Other concerns include chemical pollution and genetic or demographic effects of small population size.

SIGNIFICANCE TO HUMANS

Basque and possibly Norse whalers began whaling for this species about a thousand years ago. Oil and baleen (whalebone) from these whales were valuable commodities, and shore whalers in New York and North Carolina continued to hunt them until the early twentieth century. Given its low numbers and lack of recovery, the small remnant population in the western North Atlantic now commands multi-million dollar annual investments by government agencies and conservation groups. Right whales support economically significant whale-watching in Nova Scotia and New Brunswick, eastern Canada. ◆

North Pacific right whale

Eubalaena japonica

TAXONOMY

Eubalaena japonica Lacépède, 1818, Japan.

OTHER COMMON NAMES

French: Baleine japonaise; German: Pazifischer Nordkaper; Spanish: Ballena franca del Pacífico Norte.

PHYSICAL CHARACTERISTICS

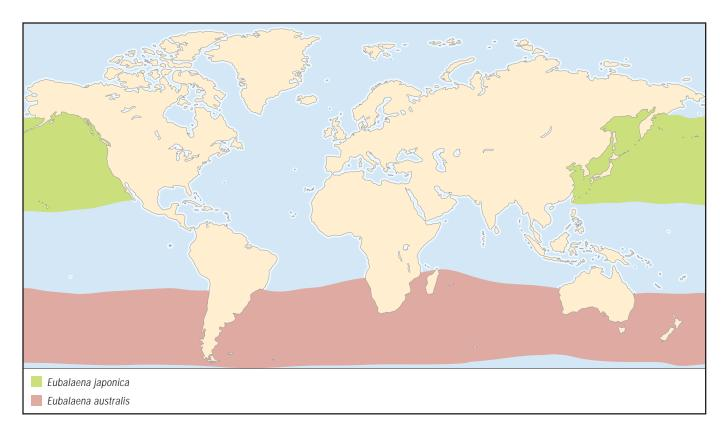
Length 46–59 ft (14–18 m); weight 220,000 lb (100,000 kg). One of the stockiest of all whales. Flippers are broad and tend to be more fan-shaped than for most other cetaceans. No dorsal fin or ridge on the broad back. Flukes are very wide and smoothly tapered, with a smooth trailing edge and a deep notch. Most predominantly black, but large white splotches on the belly and chin may be present. Head is covered with areas of roughened skin (callosities) to which whale lice and sometimes barnacles attach, the largest of which is called the bonnet. 200 to 270 baleen plates up to nearly 10 ft (3 m) long.

DISTRIBUTION

Throughout temperate and subarctic North Pacific; to central Bering Sea in north, to Baja California (Mexico) in east, to Taiwan and Bonin (Ogasawara) Islands (Japan) in west, occasionally south to Hawaiian Islands in central Pacific. Most sightings in recent years have been in southeastern Bering Sea (outer Bristol Bay) and southern Okhotsk Sea.

HABITAT

Unlike for other species of *Eubalaena*, specific near-shore calving areas have not been identified. General distribution appears to extend all across North Pacific basin, with major feeding areas (at least historically) in Gulf of Alaska, Bristol Bay, south-



ern Okhotsk Sea, and around Aleutian and Commander Islands.

BEHAVIOR

Similar to other right whales. The few recent observations have been of small groups and lone individuals, the latter sometimes associated with humpback whales.

FEEDING ECOLOGY AND DIET

Diet dominated by calanoid copepods and larval stages of some euphausiids.

REPRODUCTIVE BIOLOGY

Similar to other Eubalaena species.

CONSERVATION STATUS

Commercial whalers killed 21,000–30,000 between 1840 and 1849, amounting to about 80% of the total killed between 1839 and 1909. Eastern population almost extinct, having been dealt a final blow by illegal Soviet whaling during 1960s, when more than 370 were killed in the Bering Sea and Gulf of Alaska. Now threatened by effects of small population size. Western population may still be viable, numbering in hundreds. Entanglement in fishing gear a continuing threat.

SIGNIFICANCE TO HUMANS

As true of all balaenids, hunted to very low levels by end of nineteenth century for oil and baleen. Now only significant as a focus of conservation and recovery efforts. \blacklozenge

Southern right whale

Eubalaena australis

TAXONOMY

Eubalaena australis Desmoulins, 1822, Algoa Bay, South Africa.

OTHER COMMON NAMES

French: Baleine du Cap; German: Südkaper; Spanish: Ballena franca del sur.

PHYSICAL CHARACTERISTICS

Length 43–53 ft (13–16 m); weight 200,000 lb (90,000 kg). One of the stockiest of all whales. Flippers are broad and tend to be more fan-shaped than for most other cetaceans. No dorsal fin or ridge on the broad back. Flukes are very wide and smoothly tapered, with a smooth trailing edge and a deep notch. Largely black, but may have white patches on the belly or back. Some blue-black, light brown, and nearly white individuals have been noted. Callosities on the head are present, as for all right whales. Whale lice are common in creases and folds of the body. 200 to 270 baleen plates up to nearly 10 ft (3 m) long.

DISTRIBUTION

Circumpolar in temperate to subpolar Southern Hemisphere; South Africa, Namibia, southern Mozambique, Madagascar (formerly at least), southern Angola, western and southern Australia, New Zealand (formerly at least), Chile, Argentina, southern Brazil, around numerous oceanic islands such as Crozet, Kerguelen, Amsterdam, and St. Paul (France), Prince Edward (South Africa), Auckland and Campbell (New Zealand), Falkland, South Georgia, Tristan, and Gough (United Kingdom).

HABITAT

Very widely distributed from near-shore waters to pelagic zone, and from temperate waters south to Antarctic. Main determinant of offshore habitat appears to be availability of dense concentrations of zooplankton. Near-shore wintering grounds typically have a gently sloping sandy bottom, relatively sheltered. Avoidance of unwanted attention by male suitors may help explain female's choice of nursery.

Family: Right whales and bowhead whales

BEHAVIOR

Migratory, moving south and offshore in summer, north and inshore in winter, with at least portions of population congregating in coastal calving areas. Generally occur in small groups with no obvious social structure apart from close affiliation between mothers and calves. Aggregations form in productive feeding areas and when numerous males attempt to mate with focal female. Breaching (leaping clear of surface) and lobtailing (slapping water with flukes) are common on wintering grounds. Behavior called "tail-sailing" observed off Patagonia, with flukes high above surface acting as a sail to propel whale horizontally. Playful and curious behavior toward buoys, tide gauges, and kelp fronds.

FEEDING ECOLOGY AND DIET

Zooplankton, mainly copepods and euphausiids, must be found in dense concentrations to allow right whales to feed efficiently. Whales surface skim-feeding on krill (*Euphausia superba*), which are relatively fast-swimming and adept at predator avoidance, can engage in high-speed bursts (8 knots) and create considerable turbulence.

REPRODUCTIVE BIOLOGY

Average age at first calving about nine years, some individuals giving birth at six, others not until 13 years old. Single calves

Resources

Books

- Best, P. B., J. L. Bannister, R. L. Brownell Jr., and G. P. Donovan, eds. "Right Whales: Worldwide Status." *Journal* of Cetacean Research and Management, Special Issue 2. Cambridge, UK: International Whaling Commission, 2001.
- Burns, J. J., J. J. Montague, and C. J. Cowles, eds. *The Bowhead Whale*. Lawrence, KS: Special Publication No. 2. Society for Marine Mammalogy, 1993.
- Brownell, R. L. Jr., P. B. Best, and J. H. Prescott, eds. "Right Whales: Past and Present Status." *Report of the International Whaling Commission*, Special Issue 10. Cambridge, UK: International Whaling Commission, 1986.
- Kenney, R. D. "North Atlantic, North Pacific, and Southern Right Whales *Eubalaena glacialis*, *E. japonica*, and *E. australis*." In *Encyclopedia of Marine Mammals*, edited by W. F. Perrin, B. Würsig, and J. G. M. Thewissen. San Diego: Academic Press, 2002.
- McLeod, S. A., F. C. Whitmore Jr., and L. G. Barnes. "Evolutionary Relationships and Classification." In *The*

are born at intervals of three years. Calving occurs over a period of about four months during austral winter. Calves closely associate with mothers for at least several months but are weaned by one year of age. Gestation assumed to last about 12 months.

CONSERVATION STATUS

Lower Risk/Conservation Dependent. Although severely depleted by commercial whaling throughout range, strong recoveries underway in some areas, notably southern Africa, Argentina, and Australia. Numbers there total approximately 7,000, with annual increase rates of 7–8%. In other areas such as New Zealand, Chile, and Madagascar, there is little or no evidence of recovery. An important factor limiting recovery was unreported and only recently disclosed: illegal killing of more than 3,200 southern right whales by Soviet factory ships between 1951 and 1970, a period during which the species was legally protected.

SIGNIFICANCE TO HUMANS

Like other right whales, hunted relentlessly for oil and baleen. For last 30 years, interest in whale-watching has grown rapidly in South Africa, Argentina, and Australia. Marine-protected areas exist in all three countries to protect winter concentrations of right whales and facilitate exploitation as objects of tourism and study. \blacklozenge

Bowhead Whale, edited by J. J. Burns, J. J. Montague, and C. J. Cowles. Lawrence, KS: Special Publication No. 2, Society for Marine Mammalogy, 1993.

- Reeves, R. R., and R. L. Brownell Jr. "Baleen Whales Eubalaena glacialis and Allies." In Wild Mammals of North America: Biology, Management, and Economics, edited by J. A. Chapman, and G. A. Feldhamers. Baltimore: Johns Hopkins University Press, 1982.
- Reeves, R. R., and R. D. Kenney. "Baleen Whales: The Right Whales, *Eubalaena* spp., and Allies." In *Wild Mammals of North America: Biology, Management, and Conservation*, 2nd ed., edited by G. A. Feldhamer, B. C. Thompson, and J. A. Chapman. Baltimore: Johns Hopkins University Press, in press.
- Rugh, D. J., and K. E. W. Shelden. "Bowhead Whale Balaena mysticetus." In Encyclopedia of Marine Mammals, edited by W. F. Perrin, B. Würsig, and J. G. M. Thewissen. San Diego: Academic Press, 2002.

Randall Reeves, PhD



Class Mammalia Order Cetacea Suborder Mysticeti Family Balaenopteridae

Thumbnail description

Large-sized whales with furrows or pleats on their undersides, and baleen instead of teeth. Unlike other baleen whales, rorquals have pointed dorsal fins, longer, streamlined bodies, and relatively small heads

Size

32-102 ft (10-31 m); 22,000-400,000 lb (9,980-181,440 kg)

Number of genera, species

2 genera; 7 or 8 species

Habitat

Marine, estuaries, aquatic, deep, benthic, and pelagic

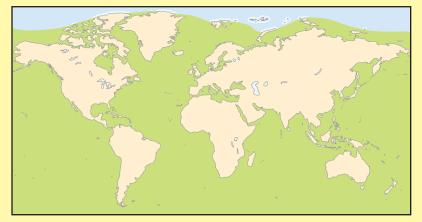
Conservation status

Endangered: 3 species; Vulnerable: 1 species; Lower Risk/Conservation Dependent: 1 species; Lower Risk/Near Threatened: 1 species; Data Deficient: 1 species

Evolution and systematics

The oldest fossil whales are often grouped together in a taxon known as the archaeocetes. They exhibit several features that modern whales lack, such as teeth of different types and nostrils near the tip of the nose. For many years, paleontologists thought that whales evolved from a group of nowextinct, wolf-like hoofed mammals called mesonychians. The similarities in the shape and construction of the skull and in the shape of the teeth were the best evidence for this. However, several phylogenetic studies of gene sequences of living mammals have argued that whales are most closely related to artiodactyls, which are the hoofed mammals with an even number of toes, such as cows, pigs, camels, deer, and hippopotamus. In fact, the genetic evidence suggests that whales are most closely related to hippos and are thus actually a subgroup of artiodactyls. One of the main synapomorphies (a shared character that originated in their last common ancestor) linking all living and extinct artiodactyls is an anklebone that has rounded, pulley-shaped joints on each end. This anklebone allows only front-to-back motion between the leg and ankle, and the ankle and toes. The front-and-back motion is well suited for efficient running. Recent descriptions of the ankle bones of Eocene whale species from Pakistan and India show that whales have the double-pulley anklebone of artiodactyls, suggesting that the ancestor of whales and hippos may have ventured into the water more than 55 million years ago.

In 1978, the earliest known well-preserved cetacean, a 52million-year-old skull, was discovered in Pakistan. The new



Distribution All oceans and adjoining seas of the world

bones, dubbed *Pakicetus*, proved to have key features that were transitional between terrestrial mammals and the earliest true whales, including an ear that was modified for directional hearing underwater. An amphibious animal, *Pakicetus* was found in near-shore marine sediments. *Basilosurus* is another Eocene archaeocete, from the Gulf Coast, which retained tiny hind limbs that projected from the body, although there was no joint between the pelvic bones and the vertebrae.

By the late Oligocene, the two modern lineages of cetaceans had evolved from archaeocete ancestors. The late Oligocene whale, *Aetiocetus* from Oregon, has skull and jaw features typical of baleen whales and is considered the earliest mysticete, yet it also bares a full set of teeth. By the late Miocene, rorquals were relatively common fossils in many marine deposits.

Gray created this family (the Balaenopteridae) in 1864 to include all the rorqual whales—defined as those that have a number of throat grooves. All except the humpback whale (*Megaptera novaeangliae*) share a strong family resemblance.

Physical characteristics

Rorqual whales are relatively streamlined in appearance and have pointed heads and small pointed fins. They can be distinguished from other whales by many (25–200) deep groves along their throats that expand when they feed. The tongue is soft and fleshy, well adapted for licking food off



A fin whale (Balaenoptera physalus) expelling through its blowhole. (Photo by François Gohier/Photo Researchers, Inc. Reproduced by permission.)

their baleen. There are eight species of rorqual whales: humpback whale (*Megaptera novaeangliae*), fin whale (*Balaenoptera physalus*), Bryde's whale (*Balaenoptera edeni*), blue whale (*Balaenoptera musculus*), northern minke (*Balaenoptera acutoros-trata*), Antarctic minke (*Balaenoptera bonaerensis*), and sei whale (*Balaenoptera borealis*). *Balaenoptera deni* may represent two species, *B. edeni* and *B. brydei*, though this is not yet determined.

Rorquals range in size from 32 to 102 ft (10–31 m) and weigh 22,000-400,000 lb (9,980–181,440 kg). Females grow slightly larger than males.

Major distinctive features of the rorquals are a white right lower lip and a white edge on the upper jaw in fin whales; a single rostral ridge extending from the base of the blowhole in sei whales; three prominent ridges on the rostrum (upper jaw or snout) in Bryde's whale; and a triangular-shaped rostrum with a single prominent ridge in the minke whales. The blue whale, the largest of all whales, possesses a small dorsal fin, a flat rostrum that appears U-shaped when viewed from above, and a tall, dense spout. In the Antarctic, a yellowish film of diatoms is often present on the ventral and lateral surfaces of these whales, prompting the whaler's term "sulfur-bottom."

Distribution

Bryde's whale is found in tropical and temperate waters around the world. They are especially abundant in areas of high food productivity. In the western Pacific, Bryde's whale occurs from Japan to New Zealand, and in the eastern Pacific, from Baja California to Chile. In the northeast Pacific, they move between Bonin Islands and the coast of Japan, west Kyushu, and further north. In the Atlantic, the species is reported from Virginia to the Gulf of Mexico and the Caribbean, south to Brazil. In the east, reports range from the Canaries and Morocco south to the Cape of Good Hope. In the Indian Ocean, their north-south range is from the Persian Gulf to the Cape of Good Hope, and from Myanmar to Australia.

Minke whales, the most widespread of the rorquals, are found in tropical, temperate, and polar waters of both hemispheres. The species is frequently seen in inshore northern and western coastal waters of the United Kingdom, and occasional records have been reported from the channel coast of mainland Europe, the Mediterranean, and the Azores and Portugal. In the Pacific, they range from the tropics (Vietnam, Baja California) to the Bering Sea. During summer, minke whales are found from temperate waters all the way up



A blue whale (Balaenoptera musculus) calf breaching. (Photo by François Gohier/Photo Researchers, Inc. Reproduced by permission.)

to the ice pack. Their winter movements are poorly known; some may stay in temperate waters year-round, and there is recent acoustic evidence that some minke whales in the North Atlantic may move into tropical waters in the Caribbean during winter. Within their range, they are widely distributed, and are found over a more widespread area than their larger relatives.

Fin whales migrate to polar waters in summer for feeding and return to warmer seas in winter for breeding. Photoidentification work indicates that fin whales in the North Atlantic have been detected to move throughout the New England/Nova Scotia region, but have never been sighted off of Newfoundland or the Gulf of St. Lawrence. Similarly, genetic work indicates that fin whales in the Mediterranean, on the other side of the North Atlantic, are a separate population. No wintering concentration area is known anywhere in the world; the speculation is that these animals go to deep waters and disperse. There is a year-round resident group in the Gulf of California in Mexico.

In the eastern North Pacific, fin whales winter from at least central California southward, and summer from central Baja California into the Chukchi Sea. In the western North Pacific they winter in the Philippine Sea, including concentrations in the East China Sea and the Sea of Japan. In the western North Atlantic, they winter from the ice-edge south to Florida and the Greater Antilles, and into the Gulf of Mexico, primarily in offshore waters. They summer from below the latitude of Cape Cod to the Arctic Circle. They are present in the Mediterranean Sea and in the eastern North Atlantic from the Strait of Gibraltar to southwestern Norway in winter. Although fin whales are in the Mediterranean Sea year-round, they apparently migrate to more northerly waters along the eastern European coasts. In the southern hemisphere, fin whales migrate from summering grounds in the Antarctic past New Zealand into the southwestern Pacific, along South America to Peru on the west coast and Brazil on the east coast, to the central Atlantic off the west coast of Africa, and to the southern Indian Ocean.

Sei whales are largely oceanic, and widely distributed in temperate and polar waters of both hemispheres. Blue whales are found closer to shore, often near deep coastal canyons. Humpback whales migrate between their breeding and feeding grounds, moving mainly along the continental coasts in the Northern and Southern Hemispheres.

Habitat

Rorquals are found in open seas, but mainly over continental shelves, and sometimes in bays, inlets, and estuaries.



A minke whale (*Balaenoptera acutorostrata*) surfacing. (Photo by François Gohier/Photo Researchers, Inc. Reproduced by permission.)

Behavior

The social organization of rorquals is still poorly understood. Groups generally only include two to five individuals, although larger, temporary aggregations occur on rich feeding grounds and during the breeding season. Rorquals are not deep divers, generally feeding within 330 ft (100 m) of the surface.

Because of the loud, low-frequency sounds made by fin whales, animals may remain in vocal contact over long distances, making it difficult to know when whales are or are not associated. The fin whale is sometimes called the "greyhound of the sea" because of its fast swimming speed; it can swim up to 23 mph (37 km/hr) in short bursts.

Some minke whales undertake lengthy migration, totaling 5,590 mile (9,000 km) or more, but others may move little. There are many regions where minkes are found year-round. However, seasonal variation in abundance and distribution suggests that the whales probably do undergo some migration, from higher latitudes in summer to lower latitudes in winter. Pregnant females seem to move farther north in summer than lactating and immature females, but in some temperate waters these animals are present yearround.

Long migrations are probably not typical of Bryde's whales, although there are indications that some animals may shift towards the equator in winter and toward more temperate waters in summer. They are not, however, one of the species that frequents the Antarctic Ocean each year. Bryde's whales mainly make local seasonal movements, and may form resident populations in some regions. In certain areas, for example, off South Africa, two forms of the species are found: one is resident year-round, and found within 25 miles (40 km) of the coast, and the other generally occurs about 62 miles (100 km) from the shore and appears there in autumn and spring. The offshore form undertakes north-south migrations as it follows shoals of fish throughout the year. In the northwest Pacific, Bryde's whale moves from the Bonin Islands north to the coast of Japan, a seasonal migration of only about 342 miles (550 km). In the Gulf of California, Bryde's whales probably make limited north-south migrations on a local scale, following sardine and herring concentrations. They seem to be relatively resident in the area year-round.

Minke whales are more likely to be seen close-up than other rorquals, as they often approach boats, especially stationary vessels, and are notoriously inquisitive. They are fast moving and may swim at speeds in excess of 13 miles (20 km) per hour. The surfacing and blow rates of minke whales tend to be less regular than those of the large baleen whales, and may be affected by the presence of vessels, time of day, activity of the animal, and/or the environmental conditions. A typical dive sequence is five to eight blows, at intervals less than one minute, followed by a dive, lasting from two to six minutes, although minkes can stay underwater for 20 minutes or longer. They are also known to breach more often than other baleen whales, leaping clear of the surface and reentering the water head-first or with a splash.

Bryde's whales also seem to breach often and, when feeding, often change direction and splash and roll around at the surface. They generally take four or five short breaths before starting a long dive. They may dive for 20 minutes or so, and rarely show their tail flukes as they dive. They often surface steeply, like the fin whale, with the blow becoming visible well before the dorsal fin is exposed. They have been observed to exhale underwater, surfacing with little or no visible blow. They are known to be inquisitive and sometimes approach boats, circling them or swimming alongside. Its lifespan is approximately 50 years.



A minke whale (*Balaenoptera acutorostrata*) near Great Barrier Reef, Australia. (Photo by François Gohier/Photo Researchers, Inc. Reproduced by permission.)



A humpback whale (*Megaptera novaeangliae*) bubble-net feeding (cooperative feeding) in Alaska. (Photo by François Gohier/Photo Researchers, Inc. Reproduced by permission.)

Rorquals produce four types of sounds: low-frequency moans, including the "songs" of the humpback whale; gruntlike thumps and knocks of short duration; high-frequency chirps, cries, and whistles; and low-frequency clicks or pulses. Though few sounds are known to be linked with specific behaviors, it is thought that the sounds are social, for greeting, courtship, threat, individual identification, and other purposes. The origin of these sounds is suspected to be the larynx, although whales have no vocal cords.

Humpback whale "songs" are sung only by solitary males, and they all sing the same song during each breeding season. The specific function of the song is not known, but likely communicates information to other male and female humpbacks. When the solitary males join social groups they no longer sing their song.

Feeding ecology and diet

Rorquals feed with the help of their baleen, curtains of horny fronds hanging from the top of their giant, bowed upper jaws. Most rorquals drop their pleated lower jaws and engulf schools of small fish or invertebrates. Closing their mouths, they ram their tongues against the baleen, squeezing out the water through their lips, while leaving the food behind. Dives for food rarely last longer than 10 minutes, to depths less than 660 ft (200 m).

The main food of rorquals is various species of krill (euphasiids). Rorquals also eat animals such as small squid, lantern fish (Myctophidae), and certain amphipods. Sei whale prefer copepods if available. Bryde's whales feed on krill in pelagic waters and fish in coastal areas. Blue whales feed almost exclusively on swarms of krill. However, off Baja California, Mexico, they also eat seagoing crabs in the winter. In the Antarctic, daily food consumption for a single blue whale is up to 8 tons (7.3 tonnes) of krill.

In certain feeding areas, one or two humpbacks swim in an upward spiral around swarms of krill found on or below the surface. As they circle the krill, they expel a chain of bubbles from their blowholes. The rising bubbles form a "bubble net" that forces the krill to mass to the center of the bubbles.

Because of their relatively small size, and lowered energetic needs, minke whales consume a wider variety of fish than the larger fin and humpback whales. At times, they may even take single larger fish rather than large quantities of smaller fish. Feeding minke whales are often seen near the surface chasing fish. The species has been reported to feed in one of two ways: lunge feeding or "bird association" feeding (depending mainly on the feeding areas). Most individuals seem



A humpback whale (*Megaptera novaeangliae*) family feeding, Inside Passage, southeasten Alaska, USA. (Photo by John Hyde. Bruce Coleman, Inc. Reproduced by permission.)

to specialize in just one of these methods. Bird-associated foraging exploits the concentration of fish fry below flocks of feeding gulls and auks, while lunge feeding consists of the whale actively concentrating the prey against the air-water interface with no feeding birds involved. The minke whale is often seen turning on its side when lunge feeding. In the North Pacific, the minke whale feeds on krill and sand lance.

Bryde's whale often exploits the activities of other predators, swimming through and engulfing the fish they have herded. Therefore, it is frequently found in areas of high fish abundance, along with seabirds, seals, sharks, and other cetaceans. When feeding, Bryde's whales often roll onto their sides or churn the water at the surface by pinwheeling or halfheartedly breaching. They also frequently accelerate and change direction suddenly. So their movements when feeding look more like those of feeding dolphins than those of the other large whales. Bryde's whales feed actively year-round.

Reproductive biology

The entire reproductive cycle is correlated with the migrations of the whales between rich feeding areas and breeding/ calving grounds. Mating usually occurs with the pair swimming on their side, belly to belly. The male's testes are retained permanently inside the abdominal cavity. Most rorquals have a polygamous mating system, with both males and females being promiscuous.

The gestation period is a year or slightly longer in all rorquals, except in minkes, which is about 10 months. The mean length at birth ranges from 9 ft (2.7 m) for the minke whale to about 23 ft (7m) for the blue whale. Only a single young is born. The teats of the mammary glands are found within paired slits on either side of the female reproductive opening. Contact with the teats during suckling causes the milk to spurt freely into the mouth of the calf. The milk of rorquals is unusually high in fat content: 30-53%. The highfat content likely accounts for the rapid growth of the calf during the suckling period (usually one year), during which it can increase its body weight five to eight times. The larger, mature rorquals breed every two to three years; smaller minke whales breed almost every year. Sexual maturity is attained in both sexes between five and 15 years. Whales in depleted populations attain sexual maturity at an earlier age than those in populations at their carrying capacity. Rorquals average a life span of 50 to 80 years.

Conservation status

In 1946, 20 whaling nations set up the International Whaling Commission (IWC) in an attempt to regulate whale hunt-



An adult humpback whale (*Megaptera novaeangliae*) near Cierva Cove, Antarctic Peninsula. (Photo by Rod Planck/Photo Researchers, Inc. Reproduced by permission.)

ing to stop over-fishing. It collected data on the number of whales, though the numbers came mostly from the whalers themselves. The commission set annual quotas for the number of whales to be killed. These quotas, however, were non-binding and could not be enforced. Furthermore, some whaling nations did not belong to the IWC. The blue whale, for example, was not completely protected by the IWC until the 1965–1966 season, long after its numbers had been drastically reduced. And even under the protection of the IWC, blue whales were hunted at least until 1971 by the fleets of countries that did not belong to the IWC.

Under mounting pressure from conservationists, the IWC gradually banned the hunting of other whales. The United States Congress separately passed the Marine Mammal Protection Act of 1972, which bans the hunting of all marine mammals (except in the traditional fisheries of Alaskan natives) and the importation of their products. By 1974, the IWC had included the blue whale and the humpback whale under its protection. Minke whales, sei whales, and fin whales were still being hunted in large numbers, but worldwide catches began to dwindle. Catches fell from 64,418 in 1965 to 6,623 in 1985. A moratorium on all commercial whaling was finally declared by the IWC in 1985, a move considered long overdue by conservation groups. Japan, Iceland, and Norway, however, opted in 1988 to continue to hunt minke, fin, and sei whales, a fishery permitted by the IWC under the controversial guise of "scientific whaling."

The fin whale, blue whale, and sei whale are listed as Endangered by the IUCN; the humpback whale is Vulnerable; the northern minke whale is Lower Risk/Near Threatened; the Antarctic minke whale as Lower Risk/Conservation Dependent; and Bryde's whale as Data Deficient.



A humpback whale (*Megaptera novaeangliae*) breaching, Frederick Sound, Inside Passage, southeast Alaska, USA. (Photo by John Hyde. Bruce Coleman, Inc. Reproduced by permission.)


Significance to humans

Historically, demand for whale blubber, mostly oil used in the manufacture of margarine, soaps, and lubricants, and as a substitute for kerosene, was high. By the 1980s, artificial substitutes had been found for whale oil. Whale meat, however, remains valued as both a pet food and as human food, mostly in the *kujiraya*, or whale-meat bars, of Japan. About 70% of the cetacean products from market surveys in Japan and South Korea have proven to be from minke whales (about 19% *Balaenoptera acutorostrata* and 51% *B. bonaerensis*). The Japanese surveys included collections organized by Earthtrust, Whale and Dolphin Conservation Society, TRAFFIC Japan, and Greenpeace Germany from 1999 and 1998.

Blue whales, the largest of them all, were especially sought for their blubber. A large specimen yielded more than 9,000 gal (34,000 l) of oil. It has been estimated that more than 200,000 blue whales were taken worldwide between 1924 and 1971, close to 30,000 during the 1930–1931 whaling season alone. Soon catches pushed way above optimal yield level. As many as 80% of all blue whales caught by 1963 were sexually immature, meaning that there were even less individuals in the ocean to perpetuate the species.

Fin whales, the second largest of all whales, became the next major target as blue whales became scarcer. The 1950s and early 1960s saw annual catches of 20,000–32,000 fin whales per year, mostly from Antarctica. As their stocks dwindled, whalers shifted once again in the mid-1960s, this time to the smaller sei whale.

Whale watching has become, in many cases, an economically beneficial alternative to hunting. In 2000, it attracted some nine million enthusiasts in 87 countries, and generated a record-breaking \$1 billion in revenue, according to the World Wildlife Fund. The income earned by the industry has doubled in only six years. In Iceland, whale-watching passenger numbers have grown from just 100 in 1991 to 44,000 in 2000.



1. Northern minke whale (Balaenoptera acutorostrata); 2. Fin whale (Balaenoptera physalus); 3. Bryde's whale (Balaenoptera edeni). (Illustration by Brian Cressman)

Species accounts

Fin whale

Balaenoptera physalus

SUBFAMILY Balaenopterinae

TAXONOMY

Balaenoptera physalus (Linnaeus, 1758), Spitsbergen Sea, near Svalbard, Norway.

OTHER COMMON NAMES

English: Finback, herring whale, razorback; French: Baleine fin, rorqual commun; Spanish: Ballena aleta, ballena boba.

PHYSICAL CHARACTERISTICS

Grows to 78 ft (24 m) and 88.5 ft (27 m) in the Northern and Southern Hemispheres, respectively. A full-grown adult weighs about 30–80 tons (27–73 t). Females are generally larger than the males. The dorsal fin—which often slopes backwards—is set about two-thirds back along the body. The flukes are broad and triangular; the head is pointed. It is dark gray to brownish black, with white undersides. Has an asymmetrical head; the bottom lip is dark on the left side and white on the right side. There are 520–950 baleen plates per animal, the largest of which is 35 in (90 cm) in length, and 50–200 pleats on the lower jaw that expand during feeding.

DISTRIBUTION

Distributed worldwide, with three major distinct populations: the North Atlantic, North Pacific, and southern oceans.

HABITAT

Rare in tropical waters and among pack ice; is rarely seen inshore.

BEHAVIOR

Gregarious, and are usually found either in pairs (as in mother and calf) or in groups of six to 10 animals. Although individuals are also common, congregations of approximately 100 can be found on the feeding grounds. Dives to a maximum of about 984 ft (300 m) and communicates via moans, pulses, clicks, and grunts, as well as breaching.

FEEDING ECOLOGY AND DIET

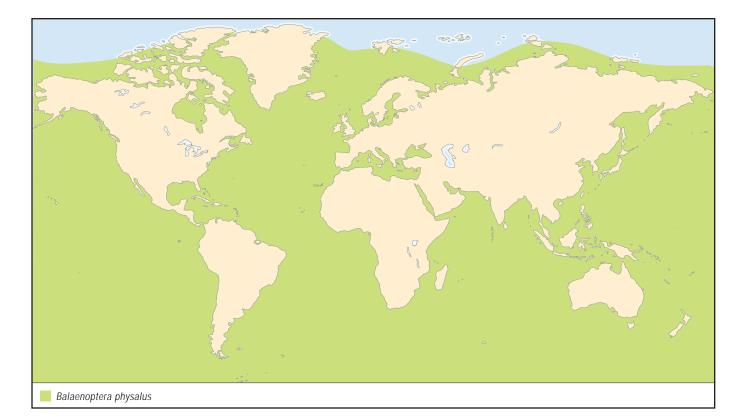
A wide variety of small fish, with some krill (their primary diet in the southern hemisphere). Some fish, such as herring and capelin, as well as squid, are also taken as food. It is unknown whether this species fasts through the winter months.

REPRODUCTIVE BIOLOGY

Born during the winter at 15–18 ft (4.6–5.5 m) and approximately 3,000 lb (1,360 kg) after a 12-month gestation. The calf stays with its mother for six to eight months. Maturity is believed to take place at six to eight years of age, and females produce a single calf every two to five years. May live 60–100 years.

CONSERVATION STATUS

Fin whales were killed extensively once whalers had virtually extinguished blue whales. Between the 1930s and the 1960s,



more than 500,000 fin whales were killed worldwide, mostly in the Antarctic. Although whaling for fin whales took place as recently as 1989, kills were highly limited after 1970. Now protected worldwide, fin whales are estimated to number 50,000–90,000, and are listed as Endangered on the IUCN Red List. Currently, the largest threats to fin whales are development and habitat destruction, entanglement, and the interest in several countries for resumed whaling.

SIGNIFICANCE TO HUMANS

None known. \blacklozenge

Northern minke whale

Balaenoptera acutorostrata

SUBFAMILY Balaenopterinae

TAXONOMY

Balaenoptera acutorostrata Lacépède, 1804, Manche, France. A subspecies was identified by Burmeister in 1867.

OTHER COMMON NAMES

English: Piked whale, finner, lesser rorqual; French: Petit rorqual; Spanish: Ballena minke.

PHYSICAL CHARACTERISTICS

Smallest of the rorqual whales, ranging 26-33 ft (8–10 m) as adults and weighing about 5–8 tons (4.5–7.2 t), they are sleek, small, and dolphin-like; a streamlined body and a tall, falcate dorsal fin; the rostrum is very narrow and pointed, with a single ridge from the blowhole. They sport a white stripe across each flipper; sometimes also have a light chevron on the back,

behind the head, and two regions of light gray on each side. The broad tail flukes may be pale gray, blue-gray or white on the underside, usually with a dark margin. The baleen plates (between 230 and 330 pairs) are white, gray, or cream. Between 50 and 70 thin ventral pleats. Generally, they are black, gray, or brown dorsally and light ventrally.

DISTRIBUTION

Distributed from the tropics to the ice edges worldwide, with two major distinct populations: the North Atlantic and North Pacific. They range from Florida to Labrador and Greenland and from North Africa to north of Spitsbergen.

HABITAT

Of all baleen whales, they are found closest to the edge of the polar ice, sometimes entering the ice fields. In general, they approach close to shore and often enter bays, inlets, and estuaries.

BEHAVIOR

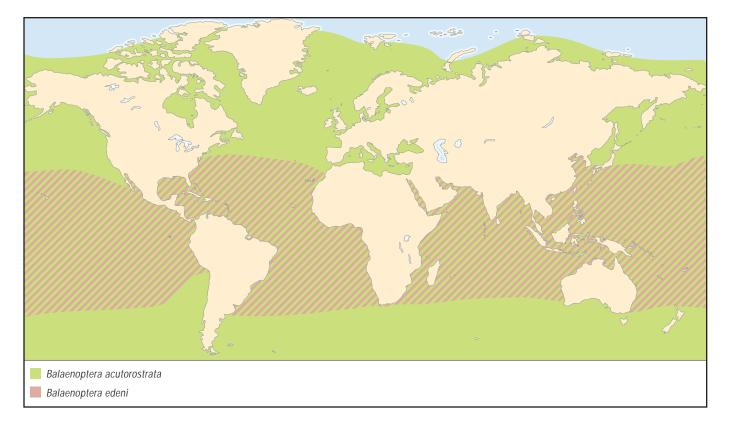
Almost always seen by themselves or in pairs or threes, although they appear to aggregate in concentrations that can number up 50 in productive food areas. While true side-byside associations are unusual, they may work in small bands where individuals stay in each other's general vicinity. Have feeding strategies that are specialized within the locality.

FEEDING ECOLOGY AND DIET

Feed on whatever food source is most abundant in a given area, primarily krill and small schooling fish, but occasionally larger fish such as mature Arctic cod and haddock. In the North Atlantic, the northern minke whale is known to feed on sand lance, sand eel, krill, salmon, capelin, mackerel, cod, herring, and a number of other fish species.

REPRODUCTIVE BIOLOGY

Very little is known. Breeding may occur throughout the year, but there seems to be a calving peak in winter. The gestation



period is thought to be about 10 months and lactation probably occurs for three to six months. The newborn calf is only about 8.5 ft (2.6 m) long and stays with its mother for about two years. In the Pacific, females are thought to give birth to one calf at a time once every one to two years. Females become sexually mature at ages six to eight and males at five to eight years. In the North Atlantic, females may give birth every year. The age at sexual maturity has been estimated at 7.1 years in females and six years in males. They live to approximately 60 years.

CONSERVATION STATUS

The most abundant whale in the world today, numbering between 103,000–204,000 animals. They are listed as Low Risk/ Conservation Dependent on the IUCN's Red List. They are still commercially hunted by Norway, where about 500 are killed per year, and the Japanese take up to 800 minke whales per year. Current threats include expansion of the current hunt (which is being promoted by Japan, Norway, and Iceland), entanglements in fishing gear, and degradation of their habitat from pollution.

SIGNIFICANCE TO HUMANS

Despite the IWC's Moratorium on Commercial Whaling that came into effect in 1986, meat from these whales—and many other species—still ends up on many butchers' slabs. The meat is considered a delicacy in Japan, where it sells for several hundred dollars per pound. The Korean fishery is now the largest coastal minke whale fishery in the world. Individuals are also taken sporadically for food by Eskimos on St. Lawrence Island, Alaska. \blacklozenge

Bryde's whale

Balaenoptera edeni

SUBFAMILY

Balaenopterinae

TAXONOMY

Balaenoptera edeni Anderson, 1879, Burma. (Pronounced "brude's.")

OTHER COMMON NAMES

English: Tropical whale; French: Rorqual de Bryde; Spanish: Ballena de Bryde.

PHYSICAL CHARACTERISTICS

Length 43-50 ft (13-15.3 m); females are slightly larger than males. The color is variable, but usually the dorsal side is bluish black and the ventral side white or yellowish. A dark

bluish gray area extends from the throat to the flippers. The flippers are slender and somewhat pointed. The dorsal fin is pointed and falcate. The ventral grooves extend to the umbilicus. Unique to the Bryde's whale is the presence of two lateral ridges that run from the tip of the snout to the blowholes. The baleen is about 7.5 in (19 cm) wide and about 20 in (50 cm) long. The inner margin is concave. They usually have 250–280 fully developed baleen plates. In some populations, whitish gray, oblong spots occur over much of the body surface, which may be scars from parasites or sharks.

DISTRIBUTION

Found in the tropical and temperate areas of the southern Pacific, Atlantic, and Indian Oceans. On the northern hemisphere, this species can be found in the tropical and temperate areas of the Pacific and the western Atlantic, as well as in the Indian Ocean.

HABITAT

Tropical to warm temperate inshore and offshore waters, following food.

BEHAVIOR

Either swim alone or in pairs; the largest group sizes of 10–23 animals are usually in loose congregations when feeding. Dives to a maximum of 980 ft (300 m) and communicates via moans, pulses, clicks, and grunts, as well as breaching. Its life span is approximately 50 years.

FEEDING ECOLOGY AND DIET

Feeds predominantly on krill, schooling fish such as pilchards, anchovies, herring, and mackerel; also bonito, shark, and squid.

REPRODUCTIVE BIOLOGY

Females become sexually mature at 10 years of age. Males become sexually mature at the age of 9–13 years. Breed throughout the year; gestation lasts about one year. Calves are weaned at about six months. Females probably give birth less than once every two years.

CONSERVATION STATUS

The IUCN recognizes the species as Data Deficient. Population size is estimated between 40,000–80,000 animals.

SIGNIFICANCE TO HUMANS

Bryde's whales are regularly captured in the artisanal whale hunt of the Philippines and in Indonesia. They have only been systematically exploited in this region of the world and this ceased when the IWC's Moratorium on Commercial Whaling was introduced in 1986. Therefore, Bryde's whale is not believed to be in danger nor at depleted levels. \blacklozenge

Common name / Scientific name/ Other common names	Physical characteristics	Habitat and behavior	Distribution	Diet	Conservation status
Blue whale Balaenoptera musculus French: Baleine bleue, rorqual bleu; German: Blauwal; Spanish: Ballena azul, rorcual azul	Largest mammal. Coloration is slate or grayish blue, mottled with light spots. Underparts may acquire yellowish coating of microorganisms. About 90 ventral grooves extend to navel. Head and body length 73.8–78.7 ft (22.5–24 m).	Found in temperate and subtropical zones during the winter, and around the poles in the spring. Does not eat for a period of up to 8 months and lives off stored fat. Mating and calving take place in late spring and summer.	All oceans and adjoin- ing seas.	Consists almost entirely of shrimp-like crusta- ceans of the family Euphausiidae.	Endangered
Antarctic minke whale Balaenoptera bonaerensis French: Petit rorqual austral; German: Südlicher Zwergwal, Antarktischer Zwergwal; Spanish: Ballena minke Antárctica	Coloration of back is dark gray, belly and area under flippers is white. There is a white diagonal band on each flipper. May be pale chevron on back behind head or pale gray bracket marks above each flipper. Row of about 300 baleen plates on each side of the upper part of the mouth, mostly yellowish white in color. Head and body length, males 24 ft (7.3 m), females 25.9 ft (7.9 m). Females are slightly larger than males.	Found within 100 mi (160 km) of coastline, often in bays and estuaries. Moves far into the polar ice fields. Fast swimmer, very acrobatic. Generally solitary or in groups of two to four individuals. Usually one offspring produced each year.	All oceans and adjoin- ing seas.	Mainly plankton, but also squid, herring cod, sardines, and various other kinds of small fish.	Lower Risk/ Conservation Dependent
Sei whale Balaenoptera borealis French: Baleinoptere de Rudolphi; German: Seiwal; Spanish: Rorcual norteño	Coloration is typically dark steel gray with irregular white markings ventrally. Ventrum has 38–56 deep grooves, side of upperpart of mouth contains 300– 380 baleen plates. Head and body length 40–50 ft (12.2–15.2 m).	These whales are found far from shore. They are among the fastest cetaceans and can travel up to speeds of 31 mph (50 kph). Typical groups consist of 2 to 5 individuals. Mating occurs during winter months.	Atlantic, Pacific, and Indian Oceans.	Consists of copepods, amphipods, euphausiids, and small fish.	Endangered
Humpback whale <i>Megaptera novaeangliae</i> French: Baleine à bosse, mégaptére; German: Buckelwal; Spanish: Ballena jorobada, gubarte	Coloration is black, white on ventral part, flippers, and throat. Small dorsal fin on hump. Head, jaw, and flippers are covered with bumps. Head and body length 37.7– 49.2 ft (11.5–15 m), weight 27.6–33.1 tons (25–30 tonnes). Males are smaller.	Groups consist of 2 to 5 individuals. Breeding takes place in tropical waters in the winter, usually once every two years. Known for males' detailed songs. May live up to 77 years.	Atlantic and Pacific Oceans.	Consists mainly of fish caught through baleen.	Vulnerable

Resources

Books

Ellis, Richard. The Book of Whales. New York: Knopf, 1985.

Evans, Peter G. H. *The Natural History of Whales and Dolphins.* New York: Facts On File, 1987.

Periodicals

- Baskin, Yvonne. "Blue Whale Population May Be Increasing Off California." *Science* 260, 5106 (1993): 287.
- Olsen, E., and O. Grahl-Nielsen. "Blubber Fatty Acids of Minke Whales: Stratification, Population Identification and Relation to Diet." *Marine Biology* 142 (2003): 13.
- Tennesen, Michael. "Biggest Animal that Ever Lived. Scientists Attempt to Solve the Many Riddles Posed by the Blue Whale." *International Wildlife* 31, no. 2 (2001): 22–29.

Young, Emma. "Minke Whales Are Out for the Count." New Scientist 170, 2295 (2001): 12.

Organizations

- International Whaling Commission. Website: http://www.iwcoffice.org>
- Society for Marine Mammalogy. Web site: http://www .marinemammalogy.org>
- The Whale Center of New England. Web site: http://www.whalecenter.org>
- WhaleNet. Internet Marine Mammal Resource List. Web site: http://whale.wheelock.edu/whalenet-stuff/interwhale.html

Gretel H. Schueller

The ungulates (Hoofed mammals)

. . . .

Introduction

Ungulates or hoofed mammals are a large, diverse, and highly successful group of terrestrial mammals classified into a series of superorders and orders. Originally the term "ungulate" referred to plant-eating animals with hooves on the terminal digits (toes) of their legs. This foot structure is their unique morphological adaptation and defining characteristic. In all species, the size of at least one toe has decreased, and in many, the number of toes has been reduced through natural selection. In addition, as their common name indicates, most have evolved hooves, which are modified claws or nails at the tips of the toes. There are two basic specialized foot plans in the ungulates: mesaxonic, in which the main weight is borne on the third digit (toe) as in horses, for example; and paraxonic, in which the weight is borne equally by the third and fourth digits as seen in cattle.

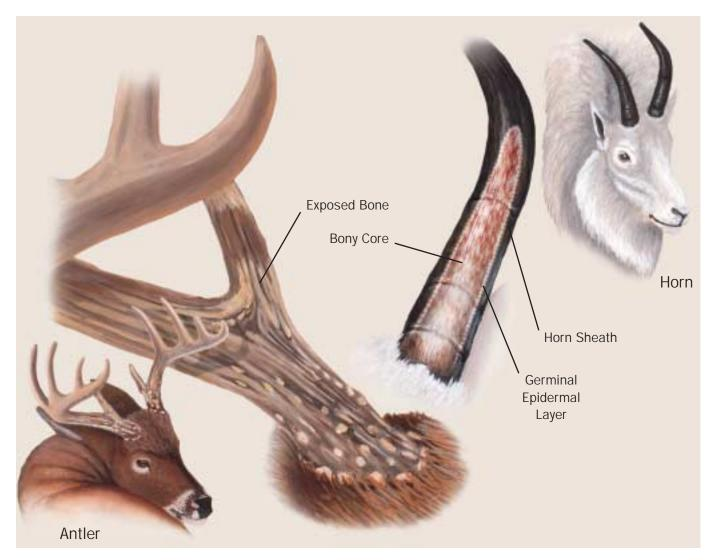
Ungulates are not only the most successful and widespread group of large mammals in the world today, but they are also the single most important group of animal species directly beneficial to humans. Almost all the important domestic animals are ungulates, including horses, pigs, cattle, sheep, goats, camels, and water buffalo. From these species, humans obtain meat, milk, hides, fibers, draft animal power, and much more. These animals, along with domestic plants, fostered development of modern civilizations and continue to support humankind across the globe.

Evolution and systematics

The evolutionary story of the ungulates is complex and not always taxonomically clear. It revolves around changes towards herbivory and accompanying changes to morphology of skulls, teeth and digestive systems. The story also involved evolution of the limb structure in response to predation pressure such that the limbs became increasingly adapted for fast running (cursorial locomotion). The early evolution is particularly challenging to understand, so it is difficult to provide a clear account of their history. Many of the mammals included in the grand order Ungulata are not necessarily closely related. However, even widely separated forms show many cases of parallel evolution, often more than once and often to a remarkable degree of similarity. The evolutionary story is also problematic because ancestral ungulates are poorly represented in the fossil record resulting in an incomplete history; thus it is sometimes difficult to determine with confidence whether or not a particular fossil was an ancestral form. The taxonomy of ungulates will always change as new fossils are discovered and new evidence based on DNA and other molecular analyses help reconstruct their evolutionary history.

Traditionally, five superorders of ungulates have been recognized based on morphological evidence from fossil remains, encompassing up to 16 orders. The superorders consisted of: the Protoungulata, comprised of the primitive ungulates within the Condylarthra, the tillodonts, the litopterns, notoungulates and the Astrapotheria, as well as the Tubulidentata; the Amblypoda with three or four orders, the Dinocerata, Pyrotheria, and Desmostylia, and possibly the Pantodonta; the Paenungulata or near-ungulates, which include the Sirenia, Proboscidea, and Hyracoidea, along with extinct and distantly related Embrithopoda and Desmostylia; the Paraxonia containing the Artiodactyla; and the Mesaxonia with the Perissodactyla. Of these 16 orders, only six are extant: Tubulidentata (aardvarks), Sirenia (manatees and dugongs), Proboscidea (elephants), Hyracoidea (hyraxes), and the two modern ungulate orders, the Artiodactyla and Perissodactyla. Recent interpretations of the grand order Ungulata include the order Cetacea (whales and dolphins), while the Pantodonta, formerly included in the Amblypoda, are probably not ungulate. Of the remaining previous members of the amblypods, the uintatheres (Dinocerata) are thought to be more closely related to the paenungulates and perissodactyls, and the desmostylians are placed closer to the proboscidean root.

The following synopsis of the history of modern ungulates is best understood within the context of broad groups that included other extant orders and their common ancestry. Based almost solely on the number of digits, a large portion of modern ungulates can be placed in two morphological groups: the even-toed Artiodactyla (e.g., sheep and deer) and the oddtoed Perissodactyla (e.g., horse and rhinoceros). Although even-toed and odd-toed ungulates are about as closely related as are the rodents and primates, both ungulate orders most probably arose from within the Condylarthra. Artiodactyla were previously considered to have evolved from the mesonychids, which were themselves thought to be derived from the



Antlers are exposed bony outgrowths, while horns have a covering over their bony core. (Illustration by Jarrod Erdody)

raccoon-like arctocyonids. Artiodactyls are now considered to have arisen from an arctocyonid ancestor, and though the most successful and numerous of the living ungulates, this order is also probably one of the most "primitive" in terms of its origins. The arctocyonids are some of the oldest of the condylarths that first appeared in the fossil record of the late Upper Cretaceous, and eventually dispersed throughout North America and Eurasia. These primitive mammals were probably omnivores based on their teeth structure which resembled that of modern-day bears. The Perissodactyla are generally thought to have evolved from the Phenacodontidae. These were early condylarths ranging in size from modern foxes to tapirs, probably with claws on their terminal phallanges and dental adaptations towards herbivory, but otherwise showing typically primitive mammalian characteristics. The earliest phenacodontid considered leading to the perissodactyl lineage was Tetraclaenodon. This fox-sized mammal appeared in middle Paleocene and gave rise to three main groups, one of which is presumed to be a proto-perissodactyl. However, so far, fossil intermediates have not been found between *Tetraclaenodon* and what Leonard Radinsky considers to the earliest known primitive perissodactyl, *Hyracotherium* of the early Eocene.

The earliest ancestors of ungulates are poorly represented in Paleocene strata. The generally accepted picture is that ancestral ungulates evolved from a group of primitive, smallbodied mammals belonging to the order Condylarthra, the most primitive of which was probably Protungulatum. Condylarths themselves first appeared in the late Cretaceous but are one of the most characteristic groups of mammals of the Paleocene. Unlike earlier insectivorous mammals, most condylarths were probably omnivorous having bunodont cheek teeth suitable for crushing and grinding, differentiated canines, and elongated skulls. The name "condylarth" was originally given to the earliest fossil herbivores considered ancestral to ungulates by the American paleontologist E. D. Cope (1840–1897). Later it came to encompass a wide array of ancient mammals, leading some paleontologists to question the order's validity. It contains a diverse, paraphyletic as-



A moose (*Alces alces*) cow feeds on a pond's bottom in the evening. (Photo by YVA Momatiuk & John Eastcott/Photo Researchers, Inc. Reproduced by permission.)

semblage even amongst extant taxa, including the ancestors of artiodactyls, perissodactyls, cetaceans, sirenians, proboscideans, and hyraxes.

Later in the Paleocene, the Paenungulata, also called primitive or sub-ungulates, diverged from the Condylarthra. Except for the embrithopods and desmostylians, the other three orders within this superorder persist to this day, forming an interesting and diverse grouping; the aquatic Sirenia (dugong, sea cow and manatees), the Proboscidea (elephants), and the Hyracoidea (hyraxes or dassies). The relationship of cetaceans (whales) within the ungulates is somewhat controversial. Until the application of molecular techniques, morphological and fossil evidence suggested that whales had probably evolved from the mesonychids, an offshoot of the condylarthran arctocyonids considered to have given rise also to the early ungulates. In 2000, the discovery of early fossil whales in Eocene deposits from Pakistan, show that they had a doublepulley astragalus (anklebone) suggesting that cetaceans were closely related to the artiodactyls. Molecular evidence also pointed to the cetaceans being most closely related to the predecessor of the modern hippopotamus. This has led some to suggest that cetaceans should be included in the Artiodactyla and the name changed to the Cetartiodactyla. However, the earliest fossil hippos do not appear until much later than these early cetaceans, and computer analyses using morphological data from living and fossil forms also cast doubt on the hippowhale connection. No matter whether morphological or molecular analyses are used, whales are still most closely related to artiodactyls and belong in the Ungulata.

Besides providing the ancestors of the modern ungulates, paenungulates and cetaceans, the Condylarthra also probably gave rise to several other ungulate groups including the tillodonts, litopterns, notoungulates, tubulidents and astrapotherians. The Tillodontia is an order with uncertain affinities that is found in deposits from Asia, Europe and North America. It probably evolved from the condylarths and its members had a pair of enlarged rodent-like incisors. The condylarths also gave rise to three orders that were restricted almost entirely to South America. The Litopterna, ecologically and morphologically reminiscent of modern camels and horses, had a mesaxonic limb with the weight borne by the third digit. This order included two major families: the proterotherids which evolved one- and three-toed species, illustrating another case of parallel evolution this time with the equids; and the macrauchenids, which also showed a reduction to three toes, and in some later species, the suggestions of an elongated, trunk-like upper lip that would have been used for feeding. A second order was the diverse Notoungulata, containing some of the oldest South American mammals. Notoungulates evolved a great diversity of species and form from small, rabbit-sized creatures to the giant rhinoceros-like toxodonts. This was a long-lasting order that spanned into the Pleistocene until artiodactyls, perissodactyls and proboscideans migrated into South America and out-competed the resident notoungulates. The third South American order of primitive ungulates was the Astrapotheria represented by the rhinoceros-sized Astrapotherium, which lived in the



A male Thomson's gazelle (*Gazella thomsonii*) drinking. (Photo by Leonard Lee Rue III. Bruce Coleman, Inc. Reproduced by permission.)



Mountain goats (*Oreamnos americanus*) on the slopes near the Athabasca River in Jasper National Park, Canada. (Photo by Animals Animals ©Victoria Mc Cormick. Reproduced by permission.)

Miocene, and based on cranial anatomy, most probably had a trunk.

The last two groups, Notoungulata and Astrapotheria, are in many ways so unlike the other early ungulates that they were not always classed with them. Although its origins are unknown, the order Tubulidentata (aardvarks) is included within the primitive ungulates based on various anatomical features. At one time, its specialized food habits, enamel-free teeth, tubular skull and long tongue, led taxonomists to class aardvarks together with the New World edentates (anteaters), but this was not supported by other key anatomical features. Much of their specialized morphology for termite feeding had been acquired by the Miocene. Besides the Tubulidentata, a second order, the Periptychoidea, differed significantly from other primitive ungulates in their dentition, brain morphology, and structure of the limbs. They sometimes were classed with pantodonts. Although some members resembled tubulidentates, the periptychoids were herbivores, lacking the characteristic skull and teeth of the termite-eating aardvark. In North America, they were the dominant condylarths in the early Paleocene ranging in size from rat- to sheep-sized forms.

The generally accepted interpretation of the phylogenetic relationships of ungulates described above was based on morphological evidence provided by fossil remains. This is now being challenged by new evidence based on genetic distances, which present a quite different view of mammalian phylogeny. Genetic data suggest that there are four superorders of mammals, Afrotheria, Xenarthra, Eurarchintoglires, and Laurasiatheria. The Sirenia, elephants, hyraxes and aardvarks are separated from the rest of the ungulates and placed into the Afrotheria, while all other modern ungulates would be placed in the superorder Laurasiatheria.

The evolutionary history of the ungulates has taken place against a backdrop of major climatic and environmental changes. These changes and their effects on plant life and habitats have driven the evolution of ungulates and other mammals. Starting in late Cretaceous and early Paleocene when primitive mammals considered ancestors of ungulates appeared, the world's temperature began increasing with only a slight cooling phase around 58 million years ago (mya) towards the end of the Paleocene. The warming trend continued, with mean annual temperatures reaching a maximum about 50 mya between the early and middle Eocene. After this, temperatures declined, at first steadily but around 35 million years ago, they dropped dramatically at the Eocene-Oligocene boundary. This was probably the result of major changes in the patterns of oceanic circulation, brought about by continental drift that had separated Greenland from Norway, and Australia from Antarctica. As vertebrate paleontologist Professor Christine Janis described, it was a "transition from the Mesozoic 'hothouse' world to the 'ice house' world" of the Neogene (Miocene and Pliocene). A much slower warming of global temperatures followed, peaking in the late Middle Miocene, but at a temperature only about half that of



Guanacos (*Lama guanicoe*) can run at speeds of up to 35 mph (56 kph). (Photo by Hans Reinhard. Bruce Coleman, Inc. Reproduced by permission.)



A giraffe (Giraffa camelopardalis) with its young. (Photo by St. Myers/OKAPIA/Photo Researchers, Inc. Reproduced by permission.)

the Eocene maxima. Thereafter, global temperatures once again began to cool, and from the Pliocene to present they have continued to fluctuate, but with a significantly lower amplitude and with lower maxima than in the previous epochs. Such fluctuations exerted changes to terrestrial plant communities and acted as selective pressures upon the ungulates that exploited those communities in terms of adaptations of their teeth and digestive systems to cope with the problems of eating plants.

In the northern continents, the Middle Paleocene saw the appearance of small herbivorous condylarths (phenacodontids, meniscotheriids), and also larger herbivores such as the pantodonts (including Barylamda estimated to weigh over 1,323 lb or 600 kg). Even larger were the rhinoceros-like and possibly semi-aquatic uintatheres, of which Uintatherium was estimated to weigh as much as 9,900 lb (4,500 kg). Condylarths, pantodonts, and uintatheres were present in both Asia and North America, while Tillodonts migrated into North America from Asia in the late Paleocene. In South America,

the Paleocene ungulate fauna included small condylarths, the dilododontids, rhinoceros-like astrapotheres, xenungulates, litopterns, and notoungulates. By the middle Paleocene, new ungulates had appeared, some with mesodont cheek teeth, and by the late Paleocene, early South America ungulates had evolved cheek teeth that showed dental adaptations to a more fibrous diet, indicating a probable shift to more temperate, open forested habitats as the world climate became warmer. At this time, palaeanodonts, uintatheres and arctostylopids (hyrax-like notoungulates), might have dispersed from South to North America.

The warming trend continued from the Paleocene into the beginning of Eocene, and faunas indicate generally tropical habitats in the north. Conditions appeared to shift towards drier environments than in the Paleocene, creating more diverse understory habitats in which browsing ungulates could flourish. The first artiodactyls and perissodactyls appear relatively abruptly in fossil record at the beginning of the Eocene in strata from Asia, Europe, and North America. This is a ma-



A male steenbok (*Raphicerus campestris*). (Photo by Jen & Des Bartlett. Bruce Coleman, Inc. Reproduced by permission.)

jor mystery in mammalian evolutionary history. It is speculated that that their "sudden" appearance in Holarctic strata might have been because they originated elsewhere, such as in Africa, Central or South America, or India, and that the disappearance of physical barriers or the warming climate in the early Eocene allowed them to disperse. A significant faunal exchange did take place between North America and Europe starting in the early Eocene and continuing until the middle Eocene, but no evidence has yet been found for any faunal interchange with South America during the Eocene. In South America at this time, ungulates and condylarths became rare and xenungulates disappeared, while small to medium-sized litopterns and notoungulates and larger astrapotheres and pyrotheres all diversified.

Ungulates with browsing and frugivorous feeding habits also appeared, and became established by the late Eocene. At this time in North America, there was an increase in ungulates with cursorial adaptations and hypsodont cheek teeth with high crowns and short roots. Similarly in South America, a change to more fibrous vegetation is suggested by notoungulate cheek teeth because they show a greater degree of hypsodonty.

Towards the end of the Eocene, major extinctions occurred within the North American fauna, almost certainly the result of the climate change that brought about a pronounced seasonality in plant production, and hence in food supply. Many archaic ungulate groups were lost including condylarths, uintatheres, and protoungulates such as tillodonts, as well as some artiodactyls and perissodactyls. Body size increased in surviving ungulates, and the chewing surface of their cheek teeth became more complex, both probably reflecting a diet that was more fibrous, hard to digest, and less nutritious. This was the time when the artiodactyls began to flourish and diversify with the establishment of three major lineages: suines, tylopods, and ruminants. However, the perissodactyls still dominated despite having generally declined through the late Eocene in both diversity and abundance. In Europe, the impacts of climate change were not expressed until into the Oligocene, but when the climate change occurred, it too was accompanied by significant faunal extinctions. Asia, on the other hand, seemed to miss the Eocene-Oligocene extinctions and archaic forms such as condylarths, along with the more advanced pantodonts, brontotheres and tapiroids, which lingered until the mid-Oligocene.

The Oligocene was drier and cooler than the preceding Paleocene and Eocene epochs, especially in North America. The extent of tropical forests was restricted and large areas of open habitats had yet to develop, while in the northern latitudes, the broad-leaved deciduous forests in the polar region were replaced with temperate broad-leaved deciduous woodlands. Conditions were relatively stable through much of the Oligocene, although there was a gradual shift towards more seasonal vegetation types. This probably accounts for the replacement of many Eocene perissodactyl herbivores by folivorous artiodactyls (eating mainly leaves), which might have been able to feed more selectively. The most common artiodactyls were goat-sized browsers resembling modern capybaras. Hippo- and equid-like rhinocerotoids were found throughout Asia, Europe and North America, while true rhinos were small to medium-sized, either lacking horns or having horns with bony cores unlike extant species. Llama-sized camels and browsing, pony-sized equids were common in North America. Other early ungulates included anthracotheres and small, hornless pecoran ruminants in Eurasia, and oreodonts in North America. Most Oligiocene ungulates with their shorter limbs were not as well-adapted to cursorial locomotion than are modern forms. It was not until about 26 mya at the beginning of the Late Oligocene, that a second period of mammalian extinctions began. For the ungulates, this was marked mainly by the disappearance of Eocene forms including archaic rhinocerotoids, and anthracotheres in North America and paleotheres and tylopod artiodactyls in Europe.

The Miocene climate became much drier and warmer. Subtropical and tropical forest zones expanded once more, and a dry thorn-scrub developed on the western edges of the continents. In general, mammalian faunas were somewhat comparable to modern-day savanna-woodlands. Lowered sealevels towards the end of the Early Miocene, allowed faunal exchanges between North America and Eurasia and between Africa and Eurasia. Ungulate migrations included browsing horses from North America to Eurasia, cervoid percoran ruminants and rhinos from the New to the Old World, and proboscidians from Africa to Europe. Bovids, cervids, giraffids, and giraffe-like palaeomerycids appeared in the early Miocene of Europe. These relatively large animals, which replaced the earlier, smaller ruminant forms, were notable for the diversity of their species-specific horns or antlers. Suids diversified at this time to include browser-types with tapir-like incisors. While the traguloid ruminants declined, other artiodactyls became more diverse by the middle Miocene and the bovids developed hypsodont cheek teeth. Size also increased, especially in the bovids and giraffids. In North America, camel diversity increased and the earliest equine Merychippus appeared, both groups later developing hypsodont dentition. Later in the Miocene of North America, the antilocaprids diversified as did the deer-like dromomerycids. Although there was a trend to more open grassland savannas in North America during the Miocene, sufficient productive woodlands remained for browsing peccaries and tapirs to survive. In South America, woodlands gave way to more open habitats as indicated by the trend towards increased hypsodonty (high-crowned teeth), which characterized Miocene herbivores on this continent. Litopterns adapted to these open habitats evolving single-toed forms, and although the notoungulates showed similar dental adaptations, their diversity declined during this epoch. In mid-Miocene Africa, woodland ungulates diversified including rhinos, bovids, giraffoids, suids, and traguloids.

The steady cooling trend and further drying in the late Miocene was accompanied by an expansion of savannas and a decrease in mammalian faunal diversity. Grasses had been gradually spreading since their appearance in the Eocene, but open savannas were probably not extensive until the Late Miocene, which was about the time that C₄ grasses (photosynthesis takes place in chloroplasts) are first recorded. While C₄ grasses were taking over from C₃ grasses (photosynthesis occurs within the mesophyll) in Asia, the dominance of C₄ grasses in temperate regions occurred later in the Pliocene. True grasslands did not appear until much later, probably in the Pleistocene, but savanna grasslands were extensive in North and South America. The development of Late Miocene open savanna-like habitats in Eurasia was accompanied by hipparionid horses developing hypsodont dentition and threetoed feet, and by hypsodont bovids. Interestingly, however, the hypsodont dentition was not indicative of predominantly grazing diets. Examination of the micro-wear patterns on the teeth of these and other herbivorous ungulates suggest that feeding habits were predominantly mixed grazing-browsing. Presumably the habitat was of an open wooded savanna-type, rather than being primarily grassland. The rise of C₄ grasses and the increasing aridity of habitats are suspected to be a main selective force towards full hypsodonty. C4 grasses contain up to three times as much silica as do C3 species and hence teeth of animals feeding on them will wear down more quickly. In Africa around this time, more modern forms of bovids giraffes and hippos evolved, while North American hipparionid horses entered the continent via Asia and Europe.



Oryx (*Oryx gazella*) calf and nursing mother in Samburu, Kenya. (Photo by K & K Ammann. Bruce Coleman, Inc. Reproduced by permission.)

The close of the Miocene was accompanied by major extinctions, especially of savanna-dwelling mammalian fauna, across Eurasia and North America in association with colder climates and habitat changes. Tundra and taiga ecosystems developed in the northern latitudes, and extensive dry grasslands to the south, and by the beginning of the Pliocene an ice cap may have existed in the Arctic. Global temperatures had begun to rise before the beginning of the Pliocene, leading to the development of desert and semi-desert habitats. Modern *Equus* took the place of hipparionid horses in Eurasia, and along with camels, both originating in North America, entered Africa around 2.5 mya.

Around the beinning of the Pliocene, 3 to 2.5 mya, continental processes and possibly a lowering of the sea level created the Panamanian land bridge between North and South America. Animals were once more able to move between the two continents that had been separated for over 100 million years. What followed is referred to by paleontologists as the "Great American Interchange." These faunal exchanges of large mammals, which peaked in the middle Pleistocene, involved equids, tapirs, peccaries, llamas, and deer moving from North to South America along with gompotheres (related to elephants) and some large carnivores. Of the South American ungulates only a few notoungulates moved north, although two other large herbivores, glyptodonts and giant ground sloths, also entered North America. Among the ungulates that emigrated to South America, the equids eventually became extinct, as they did in North America, although these perissodactyls did survive in Africa and Eurasia.

By the end of the Pliocene global temperatures were dropping, and the following Pleistocene was a time of alternating glacial and interglacial periods repeated on a roughly 41,000year cycle. Apart from Antarctica, most of the ice accumulation on land was in the northern hemisphere especially in North America. As this ice formed huge glaciers and ice caps, sea level fell and a land bridge formed once more between



Takin (*Budorcas taxicolor*) family group in Bhutan. (Photo by Harald Schütz. Reproduced by permission.)

Eurasia and North America. The interchange between Eurasia and North America was not symmetrical, with more species moving into the New World than moved in the other direction. Bovids such as bison, mountain sheep and mountain goats, mammoth along with other mammals such as wolves and cave lions, migrated across the Bering land bridge from Siberia into Alaska, and when the ice masses retreated, made their way south into the rest of the continent. Humans also entered North America around this time over the land bridge and perhaps also down the west coast of the continent. Modern horses and camels were the two ungulates that moved to the Old World and survived to the present day.

Towards the end of the Pleistocene, many species of large mammals became extinct, including many large herbivores. Eurasia lost mammoths and the woolly rhinoceros; North America lost mammoths, all but one member of the Antilocapridae, woodland musk ox, horses, and camels; and North and South America lost ground sloths, mastodons and glyptodonts. In South America, the litopterns-the last of the indigenous ungulates on this continent-finally vanished. Other species of mammals besides ungulates disappeared, and in North America, a total of between 35 and 40 large mammal species vanished between 12,000 and 9,000 years ago. Three main hypotheses have been proposed to explain these megafaunal extinctions: climate, overkill by humans, and disease (epizootic). Each has supporting evidence and some scientists suspect that the extinctions might have resulted from a combination, at least of the first two factors. Certainly climate change and the appearance of humans in North America, coincide with extinctions of large mammals.

Physical characteristics

The largest land mammal that has ever existed was an ungulate, *Paraceratherium Indricotherium transouralicum*. This was a Perissodactyl that belonged to the rhinoceros family and it roamed central Asia about 35 mya during the late Eocene. Although not as big as the largest dinosaurs, *Paraceratherium* stood over 15 ft (5 m) at the shoulder with a skull 4 ft (1.3 m) in length. It could probably browse tall vegetation to a height of 25 ft (8 m). *Paraceratherium* was estimated to have weighed about 20 tons (18 tonnes), or about four times heavier than the largest weight recorded for modern African elephants. This feature of relatively large body size extends to modern ungulates although some species are small. Weighing around 1.6 tons (1.5 tonnes), the hippopotamus is the heaviest of the living ungulates, while the smallest are the mouse deer or chevrotains (Tragulidae), which can weigh less than 2 lb (1 kg). The tallest living mammal, the giraffe, which stands almost 19 ft (6 m) tall, is also an ungulate. Living perissodactyls are all large animals from 440 to 7,700 lb (200–3,500 kg). The largest artiodactyls are heavier and their weights span a greater range, from 2 to 10,000 lb (less than 1 kg to about 5,000 kg).

As stated earlier, hooves surrounding the terminal toe bones or phalanges of their feet, are unique at least to modern ungulates. The hooves are composed of a hard protein material called keratin that creates a tough outer sheath protecting the terminal toe bones. Immediately under the hoof is the softer sub-unguis, and behind this is the pad. The hard outer sheath is technically the *unguis* and derives its name from the Latin *ungula* for claw or nail. The word "ungulate," the alternative name for hoofed mammals, also originates from the Latin word *ungula*, meaning hoof. Hooves are modified claws or nails found in most other groups of mammals.

Besides their feet, other characteristic adaptations of ungulates include their limbs, eyes, digestive systems, and teeth. They also show a wide diversity of weapons and head ornamentation such as tusks, horns, and antlers, although amongst the modern perissodactyls, only the various species of horned rhinoceroses have such specialized weapons. All of these morphological adaptations evolved to help ungulates avoid predators, gather and process food, and to interact with other members of their species for survival and reproduction.

Two of the biggest challenges facing ungulates are to avoid being killed by predators and to extract sufficient nutrients from the plants they eat. Ungulates are the main prey of large mammalian predators, and the resulting intense and constant selection pressure has led to several adaptations that help ungulates reduce the risk of being killed by a predator. The position and structure of their eyes are adapted for predator detection, their pelage and other features can make them more difficult to detect by predators, and finally, their limbs are adapted for running fast which helps them escape from predators.

Disruptive or camouflaged coats that help hide from predators are common in forest-dwelling ungulate species. Coat color can blend with the surroundings, while disruptive color patterns such as light stripes against a dark background, help break up body form in the dappled light of the tropical forest or savanna bushlands; both make detecting potential prey more difficult. Disruptive striping is seen in many tragelaphins such as the bongo (*Tragelaphus eurycerus*), and in the tiny forest-dwelling chevrotains (Tragulidae). Small size can also make it easier to hide and some species, such as duikers (Cephalophinae), literally dive into dense vegetation to hide from predators. This behavior has given rise to their common name which, is derived from the Dutch word for diver.

It is more difficult for large species, especially those living in open habitats, to hide. Instead, they rely primarily on vision to detect predators well in advance, and then on speed to outrun them. Ungulate vision is adapted for detecting movement over a wide field of view. The basic anatomy of their eye is similar to that of other mammals, but in the ungulate there is no central focusing spot or fovea, which allows discrimination of fine details. Also, the ungulate pupil is elliptical rather than round, and oriented horizontally, while the eyes are located on the sides, rather than on the front of the head. Eyes in this position, together with elliptical pupils, give most ungulates a field of view over 200°, and some can probably see almost as well behind as in front or to the side. So while ungulates might not easily distinguish fine details, they readily detect movements almost anywhere around them and so have a good chance of detecting approaching predators. Whether ungulates have color vision is uncertain, but based on the internal structure of their eye, they probably can distinguish some colors, but not as well as do humans, for example. It is also suggested that in some forms, the elongated skull (especially the muzzle region) not only aids with feeding, but at the same time allows an ungulate to keep its eves above the vegetation and wary for predators. Extreme examples of elongated skulls and high placement of the eyes is seen in the hartebeests (Beatragus, Damaliscus, Alcelaphus) of Africa.

Very few species of ungulates are large enough, compared to their common predators, to be able to defend themselves physically. This is especially true if the predator normally attacks as a group. African buffalo, a large-bodied species with heavy horns, will sometimes cooperatively defend themselves against a predator such as a lion. Similarly, musk oxen will form a defensive ring against a wolf pack, shielding the young calves between their bodies. Defense, however, is the least common anti-predator strategy used by ungulates.

Instead of defense, most ungulates flee from their predators. Their limbs are adapted to allow them to run fast. The evolution of ungulate limbs is one of a gradual change towards longer, lighter limbs, with smaller, lighter feet, and specialized limb joints. Long limb bones provide an obvious advantage for speed because they provide a longer lever action, and thus longer stride length. The greatest increase in leg length came through elongation of the metapodials, the bones between the wrist/ankle and the fingers/toes. Lighter limbs also help improve speed because they require less effort to overcome the inertia of locomotion. Lightness results from musculature in the lower extremities being replaced with tendons and ligaments, and by smaller feet resulting from a decrease or loss of the lateral toes. Although the rhinoceros and hippopotamus do not show the extreme limb adaptations common in other modern ungulates, their limbs still illustrate the same basic patterns and they are capable of surprising speed.

Ancestral ungulates had the basic vertebrate plan of five digits, but during their evolution between one and four outer toes were lost, and often the outer metapodial bones were also lost or reduced in size. The number of functional toes remaining is key to whether the ungulate is classified as perissodactyl or as artiodactyl. Artiodactyls have lost the first toe and three metapodials. What remains are the two central



Lone red hartebeest (*Alcelaphus buselaphus*) pronking to attract the attention of a nearby herd of springboks (*Antidorcas marsupialis*) in Kalahari Gemsbok Park, South Africa. (Photo by Animals Animals ©Francois Savigny. Reproduced by permission.)

metapodials fused into a single unit, two functioning toes (the third and fourth), and two greatly reduced outer toes (the second and fifth) called lateral hooves or dew claws. All the toes including the dew claws are covered by hooves. A similar reduction in the number of toe bones occurred in perissodactyls, with the most extreme found in the modern horses. Zebras, asses, and horses have only the third metapodial, the cannon bone, and the associated single toe has been retained, though vestigial metapodials or splint bones may persist. In rhinos, the number of toes has been reduced to three. The result of all these reductions in the number of toes is that most modern ungulates walk with their weight on their hooves or tips of their toes. This type of gait is referred as unguligrade, and it helps the animal to move quickly over hard ground. This contrasts with plantigrade found in bears and humans which walk on the soles of their feet, and digigrade found in cats and dogs and many other species where the weight of the body is taken by the entire digits not just by the tips. The very heavy-bodied ungulates which rely less on speed, such as the rhinoceros and hippopotamus, have feet that are rather short and wide, with splayed digits that are needed to support their mass.

Increased speed and efficiency for cursorial locomotion have also been achieved through adaptations of the limb joints, and the way that they attach to the vertebral column. Many ungulate limb joints restrict movement to a strong and efficient forward-backward movement, which means that power is transferred more effectively to forward movement. For example, the ungulate astragalus is grooved, on the distal end in perissodactyls and at both ends in artiodactyls, to minimize lateral movement of the ankle joint during articulation.

The ungulate hind legs are firmly attached to the sacral section of the vertebral column via a strong ball-and-socket joint between the femur and the pelvis. In this way, the force of the limb motion is transferred directly to the body through the backbone, propelling the animal forward with each powerful stroke of the hind limbs. The front limbs in ungulates are not firmly attached to the rest of the skeleton. As in most cursorial mammals, the last upper bone of the forelimb, the scapula or shoulder blade, is not attached to the backbone, but is attached only by muscles to the upper thorax. This cushions the running animal when its forelimbs hit the ground. Additionally, flexibility is gained because ungulates, and other cursorial mammals, have lost the clavicle or collar-bone. Its absence allows the shoulder blade to move relatively freely when the forelimbs swing forward, increasing stride length and thus speed.

Besides evading and outrunning predators, ungulates also have to acquire energy and because most are herbivores, this energy must be extracted from plants. Plants are difficult to digest, and to help maximize the nutritional value of their food, ungulates not only have specialized teeth to crop and chew plants, but also unique digestive systems. In some species, even their body shape helps them feed more effectively (e.g., giraffes and gerenuks). Last, ungulates are generally social species forming small groups to large herds that lead to a range of communication systems, mating strategies, and fighting styles.

At a broad evolutionary level, herbivores can choose one of two approaches: they can feed on low-quality but abundant forage, or they can feed on high-quality but uncommon forage. These different approaches to the exploitation of plants have morphological consequences that affect feeding efficiency and thus energy acquisition. High-quality forage is typically sparse, hence many ungulates depend heavily on grasses and shrubs, which are usually abundant but generally low in nutritional quality. To help them gather sufficient quantities of food, the largest species have wide mouths and spatulate cropping incisors, allowing them to take large bunches of forage into their mouths. Many smaller species have narrower mouths that permit them to feed more selectively on the lowabundance but high-quality forage.

Ungulates, like most mammals, have heterodont dentition: incisors, canines, premolars, and molars. Except for the Suidae and Tayassuidae, which have less specialized teeth, most ungulates have highly specialized dentition that reflects their wholly herbivorous diet. To meet their energy requirements, these obligate herbivores must eat a lot of vegetation relative to their body size. Large browsing and grazing species such as the giraffe or bison use their tongue, wrapping it around a clump of vegetation to pull it into their mouth. Grazing Perissodactyls such as the Equids have retained the upper incisors and use these with the lower ones to crop grasses close to the ground. By contrast, grazing Artiodactyls lack upper incisors and instead grasp the food between their modified spatulate lower incisors and their hardened upper palate, and by jerking their mouth upward tear off a mouthful of forage. Browsers generally have narrower muzzles and incisor tooth rows than do grazing species. The former's narrow muzzle allows them to select the more nutritious parts of plants such as leaves and tips of twigs.

In most ungulates, there is a characteristic space between the lower canines and the first of the premolars, called the diastema. This might aid browsers to strip off leaves or simply be a result of an elongated jaw that evolved to allow greater feeding selectivity, and perhaps helps keep their eyes above the vegetation while feeding so they can watch for predators.

Besides the muzzle and incisors, the cheek teeth of herbivorous ungulates also show diet-related adaptations. Plants not only need to be chewed into small pieces to help digestion, but some plants such as grasses are highly abrasive. The crown of a mammalian tooth is covered in a layer of enamel, which is the hardest and most wear-resistant part of the tooth. The cheek teeth, or premolars and molars, are used for chewing, and these teeth show the greatest specialization. The molars of Suidae and Tayassuidae have bunodont teeth in which the crown consists of low conical cusps covered by a layer of enamel. These teeth are suited to masticating their diverse and generally softer, less abrasive foods. In the obligate herbivorous ungulates, however, the crown enamel of the cheek teeth is highly modified and formed into lateral or vertical folds. The tips of these enamel folds wear off quickly, creating several hard cutting edges juxtaposed to layers of softer dentine. Differential wear allows these self-maintaining ridges of enamel to create a rough surface that helps grind plants into small pieces. When the grinding surface is examined, two general enamel patterns are seen in the herbivorous ungulates: the selenodont or crescent-shaped pattern, and the lophodont or convoluted pattern. The selenodont pattern is found in artiodactyls but not in modern perissodactyls. The lophodont pattern, though typical of modern perissodactyls, is also found in premolars of some artiodactyls.

Tooth wear, especially in herbivores, is a major determinant of an animal's life span. Abrasive foods naturally wear teeth more quickly, thus potentially shortening the time that cheek teeth function to grind vegetation. Browsers (e.g., moose) consume mainly leaves, twigs, fruits, buds, and young shoots of woody plants—all foods that are much softer than tooth enamel. Species with these food habits have brachydont or low-crowned teeth, with selenodont or lophodont enamel patterns. Grazers (e.g., gnu), on the other hand, eat primarily grasses and forbs, and most grasses have phytoliths in their epidermal cells. These phytoliths are comprised of silica that abrade even the hard tooth enamel. This abrasion problem is compounded for ungulate species living in relatively dry areas, because plants growing there are invariably coated with a fine layer of silica dust that further abrades the teeth. Grazers have evolved two main adaptations to resist tooth wear. First, the diameter of the premolars and molars is enlarged, increasing the grinding surface so that the tooth takes longer to wear away. Second, in the most highly specialized grazers, the molars and sometimes premolars are hypsodont or high-crowned, having tall crowns and short roots, so again these teeth take longer to wear away, thus extending the life of the animal.

Feeding ecology

Pigs and peccaries are not obligate herbivores and eat foods other than plants. Although they mainly eat vegetation, they consume everything from roots, bulbs, and fruits to bird's eggs and insects. Of greater relevance to the evolution and radiation of ungulates are the specializations in the exploitation of plants. All other artiodactyls and perissodactyls feed almost exclusively on plants, although the types of plants eaten vary greatly. These obligate herbivores can be divided into either grazers, browsers, or mixed grazer-browsers.

The leaves and twigs of plants contain a great deal of potential energy, but they are difficult to digest because their cell walls contain cellulose and sometimes lignin. This energy is not directly accessible because no ungulate (nor any other mammal) has enzymes that can digest these two constituents. Ungulates evolved adaptations to overcome this problem by using microorganisms and fermentation to digest cellulose and some lignins. The mainly bacterial microorganisms produce the enzyme cellulase that breaks down cellulose, while the fermentation process continues the breakdown of cellulose into simpler compounds called volatile fatty acids. The main fatty acids, acetic and propionic acid, are absorbed directly into blood vessels in the gut wall, transported to the liver, and metabolized as the ungulate's primary energy source.

Artiodactyl and perissodactyl ungulates evolved distinctly different strategies for where this symbiotic microbial fermentation occurs in their digestive systems. In artiodactyls, it takes place at the front of the digestive system, referred to as fore-gut fermentation. Depending on species, there are between one and three chambers or false stomachs located before the true stomach. In the first of these, in the fore-stomach or rumen, the microbes ferment ingested plants. The most successful of the artiodactyls have evolved an added adaptation: regurgitating food (cud) to rechew it into smaller food particles, thus increasing the surface area on which digestion by microorganisms can occur.

In perissodactyls, microbial fermentation does not occur until the food has passed through the stomach, along the small intestine, and has reached the enlarged cecum located towards the end of the digestive system. Not surprisingly, this approach is referred to as hind-gut fermentation. Perissodactyls only chew their food once, and have a single stomach where digestive enzymes are released. Food is further digested in the intestines where proteins are broken down to amino acids, and sugars and carbohydrates to glucose, before being absorbed. The remaining undigested food reaches the cecum and there it is further digested by bacterial fermentation which



Bongos (*Boocercus euryceros*) have distinctive white spots on the sides of their faces. (Photo by David M. Maylen III. Reproduced by permission.)

breaks down cellulose and other plants components into volatile fatty acids. As in the ruminant, these microbial byproducts are then absorbed and used for energy.

These two fermentation systems differ in their relative benefits and costs. There are at least two and possibly three significant benefits enjoyed by the ruminant artiodactyls. First and probably most important is the ability to regurgitate and rechew food. This increases digestive efficiency simply because it more effectively breaks the consumed plant material into very small particles, increasing the surface area on which microbes can operate and thus facilitating digestion. A second benefit comes from having the fermentation occur at the beginning of the digestive system. It means that the ruminant can obtain a valuable protein source by digesting the microorganisms themselves when they are transported out of the rumen with the digestia. Artiodactyls with greatly enlarged fore-stomachs gain a third benefit: they can harvest a large amount of food and then move to safer areas to digest it. The main cost of the fore-gut fermentor system occurs when food is of low quality. Rumen fermentation is slowed when lowquality food is ingested because crude protein in the diet limits microbe population growth and thus microbial digestion is impeded. This slower fermentation diminishes the amount of energy available to the ruminant. The ruminant is faced with being more selective in its feeding. In constrast, the hindgut fermentors, such as some perissodactyls (e.g., modern horses), are able to increase the rate that food passes through their gut, so they extract only the most readily digestible fraction of the food and excrete the undigestible material. As a result, although they must feed almost continuously, they can be much less selective in what they eat. This allows horses to survive on poorer-quality food than artiodactyls are able to do.

Body size and feeding strategy

To survive, any animal must balance its energy budget by meeting its energy requirements through food intake and by limiting energy losses or expenditures. There are three principal constraints to meeting energy requirements through food intake: 1) the quality of available food, 2) the animal's metabolic requirements, and 3) the animal's physical capacity to eat (primarily regulated by its mouth size and stomach capacity).

The energy requirements of any mammal are approximately proportional to its body weight to the power 0.75 $(W^{0.75})$, and are closely linked to heat transfer and hence to surface area of the body. This general relationship has been shown to hold for comparisons among species, but not necessarily within species (e.g., between sexes, or between juveniles and adults). This relationship is partly explained by considering that heat transfer is a function of surface area and so larger animals have a smaller surface area-to-volume ratio than do small animals. Also, not all parts of an animal metabolize energy (heat) at the same rate. In larger animals, a higher proportion of their body is made up of structural components with relative low metabolic rates. As a consequence, small animals have a greater maintenance cost per unit body weight than do large animals.

Many aspects of the body relate to metabolic size and energy requirements, but at some point they are limited by the animal's physical size. This is true of the gastrointestinal capacity of the digestive system. One consequence is that smaller herbivores cannot develop a sufficiently large gastrointestinal tract to match their needs. Ideally, animals evolve a gastrointestinal capacity that match their metabolic requirements, but because of the link between gastrointestinal capacity and physical size, small herbivores cannot use this strategy. Small herbivores need more energy per unit of body size because of higher metabolic requirements, but their small gastrointestinal capacity limits the amount of food they can process. There are least three ways to meet this need, but because of their relatively high metabolic requirement and small gastrointestinal capacity, small herbivores (including ungulates) gain the greatest benefit from consuming higher-quality diets than do larger herbivores. This relationship between selection for high-quality foods and small body size is apparent within the Artiodactyla, especially the Bovidae. Small species of antelope, such as dik-dik, feed primarily on plants and plant parts with high nutrient quality, whereas large species such as African buffalo have broader diets and consume large quantities of low-quality forage such as grasses.

Social behavior

Ungulates are social mammals; most live in groups that can range from a pair to several thousands, although a few can be relatively solitary. Group size seems generally related to the visual density of the habitat; large groups form in open areas, and smaller ones in more closed habitats. In most species, males and female are sexually segregated and live in separate groups for most of the year, coming together during the mating season. However, in some species (e.g., equids, vicuñas) an adult male will live with a group of females and young throughout the year. The most likely reason for sexual segregation is that the sexes have different requirements for food and security habitat. Adult females need areas for raising their young that are relatively safe from predators, even if this means feeding in areas with poorer forage conditions. Males require abundant, high-quality food so they can maximize their growth and body condition for competing with other males for females. Often these different requirements can only be met in different habitats, leading to sexual segregation.

Ungulates enjoy at least two main benefits from living in groups: reduced predation and greater feeding efficiency. Reducing the chances of being killed by a predator is the main reason ungulates live in groups. Group living means that an individual can use other group members to hide behind when a predator attacks, and it also means greater vigilance because there are many pairs of eyes to keep watch for predators. Because there will always be several group members scanning for predators, other individuals can spend more time feeding than if they were alone. In species that are large compared their common predators, they might have a better chance to defend themselves collectively as a group than if they tried to defend themselves alone. However, the most important benefit ungulates gain from group living is the dilution effect. This arises simply because for each group member, the probability of being killed when a predator attacks, is inversely proportional to group size. Even in a group of two, when attacked by a single predator, the probability of an individual being killed is reduced by 50%.

Many ungulates use chemicals to communicate with each other, often depositing them on the ground, bushes or other places where conspecifics will encounter them. This means that an animal can make its presence known without actually having to be present, which can be useful for species defending large territories. Urine and feces are commonly used chemical signals, but many species also possess glands. Many of these are called epithelial glands because they are modifications of the skin or epithelium. Glands produce odoriferous chemical secretions as either volatile chemicals or waxy material, and they use these chemicals to communicate with each other for a variety of purposes. The glands themselves can be found at different locations on the body depending on species. Typical paired glands are ant- or pre-orbital glands seen as depressions, pits or slits just in front of the eye. Others are found between the hooves of some artiodactyls (pedal glands), while others can be associated with the tail (caudal glands) and hind legs.

Reproduction and mating systems

Most wild ungulates breed only once each year and the timing of birth is the main determining factor, which in turn is related to the annual cycle of plant growth. The seasonal pattern of plant growth is governed primarily by moisture and temperature. In temperate regions, this means that plants begin to grow in spring when warmer days lead to higher soil temperatures and snow melt or rainfall is also sufficient. In warmer arid areas, plant growth begins with the rainy season. Newborn ungulates need to grow rapidly so they can minimize the chances of falling prey to predators, and consequently they need to be born as early in the plant-growing season as possible. Hence, they are born either in early spring or at the beginning of the rainy season. Gestation period and birth season effectively determine when mating takes place. In some species, this is up to nine months before births and often when the adults are in their best physical condition.

Ungulates have evolved a variety of mating systems, almost all based on polygynous mating in which one male mates with several females. Basically males either defend and court a single female (tending pair), or defend a group of females (harem), mating with each as they come into heat (estrus). Only a few species form pair bonds.

The mating period in ungulates is often referred to as the rut, and is the period when males seek females coming into heat, and when females try to select a suitable mate. Courtship helps both genders achieve their goals. Professor Niko Tinbergen, one of the founders of modern ethology (animal behavior), suggested that there are up to four main functions in courtship in animals: orientation, persuasion, synchronization, and reproductive isolation. In ungulates, persuasion is probably the most important, the rest have minor roles. Although male ungulates seem to be the most active using often elaborate courtship patterns and rituals, the apparently passive females play an important role.

When a female comes into heat, chemicals in her urine act as signals that males use as cues to her reproductive condition. Males seeking females coming into estrus usually approach in a submissive or non-aggressive posture, so they can get close to investigate her. Quite often the female urinates when the male approaches and the male then tests the urine using a behavior called flehmen or lip curl. It appears that by doing this, the male is using his paired vomeronasal organs located in his upper palate to test the urine. These organs are sensitive to the chemical cues found in an estrous female's urine. Once a female coming into heat is located, the male begins to court her with species-specific courtship patterns that, if she chooses, leads to copulation. The female's role in selection of her mate, while not overt, is critical to the evolution of the mating system.

Sexual dimorphism and elaborate weapons are both usually indications of competition for mates or for attracting mates, commonly associated with polygynous mating systems. In polygynous mating, a male will usually mate with more than one female, so only a few males in a population will have the opportunity to breed. This can lead to intense competition among males, often involving ritual displays and fighting. Charles Darwin was one of the first to recognize that animal weapons function primarily for intraspecific competition (competition between members of the same species), and are used only occasionally for defense against predators (interspecific interactions between different species). Besides their use in fighting, ungulates also frequently use their weapons for displays.

Four basic weapons systems are recognized in ungulates. The simplest are the hard, often sharp hooves, though obviously these did not evolve primarily for fighting. Some species have long canine teeth that they use for fighting. Suoids have sharply pointed upper and lower canines (tusks), camels have smaller but sharp canine teeth, and some cervoids have relatively long, dagger-like upper canines. A third weapon type are antlers typical of modern cervid deer, though not all species have them. Finally, there are horns, which are found in four living families, each with its own unique type; the rhinoceroses, the giraffes, the bovids, and the pronghorn "antelope."

The various aspects of ungulate's lives are intertwined. The habitats a species uses influence food selection and impose constraints on body and group size. In turn these affect antipredator strategies as well as mating systems. The intricacies of these various ecological processes provide the rich morphological and behavioral differences characteristic of ungulates in modern times. Also, it is these diverse and large herbivores that sustain large predator species. The ungulate herbivores and carnivores define the mammalian assemblages that form communities throughout the world except Australia. It is from these diverse ungulates that humans have drawn sustenance and domestic animals that have supported their development.

Resources

Books

- Bubenik, G. A., and A. B. Bubenik, eds. Horns, Pronghorns, and Antlers: Evolution, Morphology, Physiology, and Social Significance. New York: Springer-Verlag, 1990.
- Feldhamer, G. A., L. C. Drickamer, S. H. Vessey, and J. F. Merritt. Mammalogy: Adaptation, Diversity and Ecology. Boston: WCB/McGraw-Hill, 1999.
- Geist, V. Mountain Sheep: A Study in Behavior and Ecology. Chicago: The University of Chicago Press, 1971.
- Gosling, L. M. "The even-toed ungulates: order Artiodactylasources, behavioural context, and function of chemical signals." In Social Odors in Mammals, Vol. 2, edited by R. T. E. Brown and D. W. Macdonald, pp 550-618. Oxford: Clarendon Press, 1985.
- Krebs, J. R., and N. B. Davies. An Introduction to Behavioural Ecology. 3rd edition. Oxford: Blackwell Scientific Publications, 1993.

- Macdonald, D., ed. The Encyclopaedia of Mammals. New York: Facts On File Publications; and Oxford: Equinox (Oxford) Ltd., 1984.
- Nowak, R. M. Walker's Mammals of the World, 5th edition, Vol. 2. Baltimore and London: The John Hopkins University Press, 1991.
- Pough, F. H., C. M. Janis, and J. B. Heiser. Vertebrate Life, 6th edition. Upper Saddle River, NJ: Prentice Hall, 2002.
- Van Soest, P. J. Nutritional Ecology of the Ruminant. 2nd Edition. Ithaca: Cornell University Press, 1994.
- Vaughan, T. A. Mammalogy. 3rd edition. New York: Saunders College Publishing, 1986.
- Walther, F. R. Communication and Expression in Hoofed Mammals. Bloomington: Indiana University Press, 1984.

Periodicals

- Bleich, V. C., R. T. Bowyer, and J. D. Wehausen. "Sexual segregation in mountain sheep: Resources or predation?" *Wildlife Monographs* 134 (1997): 1–50.
- Fortelius, M., J. Eronen, J. Jernvall, L. Liu, D. Pushkina, J. Rinne, A. Tesakov, I. Vislobokova, Z. Zhang, and L. Zhou. "Fossil mammals resolve regional patterns of Eurasian climate change over 20 million years." *Evolutionary Ecology Research* 4 (2002): 1005–1016.
- Gore, R. "The rise of mammals." *National Geographic* 203 (2003): 2–37.
- Graur, D. and D. G. Higgins. "Molecular evidence for the inclusion of the Cetaceans within the order Artiodactyla." *Molecular Biology and Evolution* 11 (1994): 357–364.
- Janis, C. M. "New ideas in ungulate phylogeny and evolution." Trends in Ecology and Evolution 3 (1988): 291–297.
- MacFadden, B. J. "Cenozoic mammalian herbivores from the Americas: Reconstructing ancient diets and terrestrial communities." *Annual Review of Ecology and Systematics* 31 (2000): 33–59.

- Main, M. B., F. W. Weckerly, and V. C. Bleich. "Sexual segregation in ungulates: New directions for research." *Journal of Mammalogy* 77 (1996): 449–461.
- Montgelard, C., F. M. Catzeflis, and E. Douzery. "Phylogenetic relationships of artiodactyls and cetaceans as deduced from the comparison of cytochrome b and 12S rRNA mitochondrial sequences." *Molecular Biology and Evolution* 14 (1997): 550–559.
- Nikaido, M., A. P. Rooney, and N. Okada. "Phylogenetic relationships among cetartiodactyls based on insertions of short and long interpersed elements: Hippopotamuses are the closest extant relatives of whales." *Evolution* 96 (1999): 10261–10266.
- Radinsky, L. B. "The adaptive radiation of the phenacodontid condylarths and the origin of the Perissodactyla." *Evolution* 20 (1966): 408–417.
- Rose, K. D. "On the origin of the order Artiodactyla." Proceeding of the National Academy of Sciences, U.S.A. 93 (1996): 1705–1709.

David M. Shackleton, PhD Alton S. Harestad, PhD

Ungulate domestication

. . . .

What is domestication?

The domestication of animals, especially the hoofed mammals, has been practiced for centuries and has profoundly shaped the course of human history in the last 13,000 years. It contributed to the rise of civilization, single-handedly transformed global demography, and provides a sizable amount of our food and clothing today.

A prime example are horses, which were domesticated in southeast Europe 6,000 years ago. While their original purpose was riding, they also provided meat, milk, and long-distance transportation and warfare capabilities that led to the spread of Indo-European languages and culture and the transformation of ancient social orders.

In 1984, Price defined domestication as "that process by which a population of animals becomes adapted to man and to the captive environment by some combination of genetic changes occurring over generations and environmentally induced developmental events recurring over each generation." Price himself admits that this rather simplified definition of domestication does not allow for the possibility that genes and the environment may operate as independent factors that acted additively on each other. Lickliter and Ness in 1990 pointed out that the development of domestic physical characteristics can only be understood in terms of the complex interplay of organic and environmental factors during embryo development.

Both these definitions assume that the animals have been plucked from their ancestral wild environments and placed into a different, captive one. It also supposes that certain animal management and housing practices have been applied over time in rearing and maintaining each species in captivity.

How animals were selected for domestication

Both cultural and practical reasons have determined which animals were domesticated and where or when their domestication occurred. With the possible exception of the dog, domestication occurred when humans were faced a specific need and requirement that could only be fulfilled through corralling and breeding a certain animal population.

Although food supplies were available through hunting, fishing, and gathering in tropical regions, animals in those re-

gions were domesticated as work animals or to provide fiber, as well as for food. The water buffalo (*Bubalus bubalis*), for example, was used primarily as a beast of burden and not for meat or milk.

Another issue that comes into play is whether the animal can be domesticated or not. Most wild animals avoid close human contact unless they have been habituated to the presence of people. The interaction of captive animals with humans thus plays a key factor in the domestication process. The degree of *tameness* in individual animals determines, to a large extent, the nature of that interaction.

Tameability, like tameness, is a desirable trait in animals undergoing domestication. We can surmise that some species, breeds, and individuals are more tameable than others, and that tameability is a heritable trait. The component of tameness, some argue, is not transmitted from mother to offspring.

In 1974, Blaxter determined that the offspring of handreared (very tame) ungulates, when exposed to people in the absence of members of their own species, exhibit similar flight distances from humans as the mother-reared (relatively untamed). Still, relatively untamed animals often show less fear of people in the presence of tame members of the same species. Lyons, Price, and Moberg reported that relatively untamed mother-reared dairy goats (*Capra bircus*) exhibited shorter flight distances from humans when exposed to people in the presence of tame herd-males.

The question of tameability may provide an answer to why, in a world that has provided 148 species weighing 99 lb (45 kg) or more, only 14 of those species have actually been domesticated. There are many cases in which only one out of a closely related group of species was successfully domesticated. Horses and donkeys, for example, were one of the first domesticates, but none of the four zebra species that are able to interbreed with them have been actually tamed. At the same time, while five of the most valuable domestic mammals—the goat, sheep, cow, pig, and horse—had all been domesticated repeatedly by 4,000 B.C., the sole addition within the last millennium has been the reindeer.

Ongoing efforts at domesticating other large wild mammals have often resulted in failure, as in the cases of the eland, elk, moose, musk ox, and zebra, or at best, have led to ranched



The donkey (Equus asinus) was domesticated about 6,000 years ago and is used throughout the world. (Photo by © Hanan Isachar/Corbis. Reproduced by permission.)

animals such as the deer and American bison that still cannot be herded and that have trivial economic value in comparison to the five most valuable domesticated mammals.

According to Diamond, the obstacle lies with the species itself, not with the local people. In the case of zebras, European horse breeders who settled in South Africa in the 1600s, like the African herders of previous millennia, gave up trying to domesticate zebras after several centuries. Zebras are exceptionally and incurably vicious, for one thing. Diamond recounts their nasty habit of biting a handler and not letting go until the handler is dead. They also have better peripheral vision than horses, which makes them impossible to lasso since they can see the rope coming and will flick away their head.

Other examples of species characteristics that stand in the way of domestication include: the tendency of gazelle and deer to grow territorial and violent against their keepers; the absence of follow-the-leader dominance hierarchies in antelope; and the fierce dispositions of rhinoceroses. Though elephants have been tamed and domesticated, their slow growth rate and long birth spacing provides an impediment to large-scale domestication.

Not all wild animals were recognized for their domestic value, however. The quagga (Equus quagga), a small, horse-


like animal from South Africa, was regarded as a pest and hunted to extinction despite its docile nature, potential ease of tameability, and resistance to diseases that plagued imported horses of European descent.

Domestication of the goat and sheep

Goats were first domesticated in the highlands of western Iran 10,000 years ago and were probably the first ruminants to be domesticated because of the presence of wild goats in regions where agriculture was developing. Archaeological evidence and carbon dating show a distinct shift toward the selective harvesting of young male goats. This probably marks initial human management and the transition from hunting to the herding of the species.

The ancestry of the domestic goat (*Capra hircus*) can be traced to wild goats (*C. aegagrus*) and the Nubian ibex (*C. ibex*) native to the canyon system. As it is difficult to distinguish between the bones of these two species, the exact percentages of each species in today's domestic goats are difficult to determine. According to Luckart and his co-workers, the earliest unambiguous fossil evidence of domestic goats was found in southwest Iran dating 9,000 years ago and in the Iranian plateau dating 10,000 years ago.





A domestic goat (*Capra hircus*) nursing her young. (Photo by Hans Reinhard. Bruce Coleman, Inc. Reproduced by permission.)

Sheep are bred for their quality of wool. (Photo by $^{\odot}$ Chris Lisle/Corbis. Reproduced by permission.)

In the case of domestic sheep (*Ovis aries*), DNA sequencing and analyses carried out in 2002 provided strong evidence that they originated from two subspecies of the mouflon (*O. musimon*). The mouflon is a rare breed of primitive domestic sheep whose population is shrinking on the Mediterranean islands of Sardinia, Corsica, and Cyprus. However, it has been successfully introduced into central Europe, including Germany, Austria, Czech Republic, Slovak Republic, and Romania.

Many morphological, physiological, and behavioral traits characterize and distinguish domestic sheep and goats from their wild ancestors, such as diminished sexual dimorphism, decreased brain, body, and horn size, changes in horn shape, and even in the color of the coat. In 1998, Zohary and his colleagues proposed that these differences were shaped largely by unconscious selection. Once the founder herd had been assembled and controlled by humans, the transfer of these animals from their wild environments into the markedly different human-made husbandry system resulted in drastic changes in selection pressures. Several adaptations that were vital for survival in the wild then lost their fitness under the new conditions, subsequently breaking down through lack of use. New traits, which now characterize domestic sheep and



The United States produces over 46 million lb (20 million kg) of wool a year from domesticated sheep. (Photo by $^{\odot}$ Stephanie Maze/Corbis. Reproduced by permission.)



The cow (Bos taurus) can be used for dairy production, meat, or to move heavy loads. (Photo by © Dave G. Houser/Corbis. Reproduced by permission.)

goats, were selected for instead. Protection from predators, culling of young males, protection from the elements, and changes in land use and in food and water supplies are considered the main ecological factors introduced by humans at the start of sheep and goat domestication.

Variation in the behavior patterns of different breeds of sheep, including level of tameness, has also been attributed to breeding under the control of humans as well as selection for productivity. Selection of rams for domestic behavior, for instance, often leads to hereditary changes of behavior diversity. When Lankin studied the domestic behavior of 11 breeds of sheep (O. aries) in 1997, he came to the conclusion that breeds subjected to intensive selection for commercial purposes tended to be tamer toward humans than "wilder" breeds. The East Fresian breed, which has been intensively selected for meat and milk production, for instance, is particularly tame toward humans. A few years later, Lankin found that "wild" ewes showed increased levels in the stress hormone corticosteriod when they were isolated, transported, or competing for feed. On the other hand, "domestic" ewes showed the greatest stress hormone response to being paired with another sheep in a cage.

Domestication of the cow

It is generally believed that cattle were first domesticated in southwest Asia, particularly Anatolia, or in southeast Europe, where their remains have been found in several sites dated between 9,000 and 8,000 years ago. Large bovid bones discovered at several small sites in the Western Desert of Egypt have been identified as belonging to domestic cattle. The bones were radiocarbon dated to between 9,500 and 8,000 years ago, raising the possibility that there was a separate, independent center for cattle domestication in northeast Africa. There remains, however, some contention about the identity and therefore, the validity of the bones.

A 2003 study suggests that Britons were harvesting milk as early as 6,000 years ago. Evershed and his University of Bristol colleagues examined over 950 broken pieces of crockery from 14 archaeological sites in Britain that date to the Neolithic, Bronze Age, and Iron Age. They found evidence of dairy consumption, although the ages of the milk-spotted pieces of pottery varied from site to site. The authors concluded that animals were already being exploited for milk at the time farming arrived in Britain in the late fifth millennium B.C.

Domestication of the pig

Domestication of the pig is likely to have occurred first in the Middle East about 9,000 years ago and may have occurred repeatedly from local populations of wild boars. The wild boar population, with at least 16 different subspecies proposed, is widespread in Eurasia and occurs in Northwest Africa. His-



Oxen are used to pull heavy loads, such as this cart loaded with sugar cane. (Photo by © Tony Arruza/Corbis. Reproduced by permission.)

torical records indicate that Asian pigs were introduced into Europe during the eighteenth and early nineteenth centuries.

Modern domestic pigs show marked morphological differences when compared to their wild ancestors. However, it has not yet been established whether domestic pigs have a single or multiple origin.

In 1868, Darwin described two major forms of domestic pigs—a European and an Asian form. The former was assumed to originate from the European wild boar, while the wild ancestor of the latter was unknown. Darwin considered the two forms as distinct species on the basis of profound phenotypic differences. It is well documented that Asian pigs were used to improve European pig breeds during the eighteenth and early nineteenth centuries but to what extent Asian pigs have contributed genetically to different European pig breeds is unknown.

A 1998 study using microsatellite markers estimated the divergence between major European breeds and the Chinese Meishan breed at about 2,000 years. Some mitochondrial DNA studies during that time also indicated genetic differences between European and Asian pigs, but provide no estimate of the time the breeds diverged.

Finally, in 1999, an investigation aiming to provide a more comprehensive molecular analysis of the origin of domestic pigs evaluated wild and domestic pig populations from Asia and Europe. Giuffra and his fellow researchers came to the conclusion that the European and Asian subspecies of the wild boar were independently domesticated, and estimated the time since divergence of the ancestors for European and Chinese Meishan domestic pigs at 500,000 years ago. Their data showed that European domestic pigs and Chinese Meishan pigs are closely related to existing subspecies of the Eurasian wild boar (*S. scrofa*).

Domestication of the horse

The domestication of the horse facilitated the development of human civilization by providing the means of effective transport, agriculture, industry, and warfare.

Wild horses were widely distributed throughout the Eurasian steppe during the Upper Paleolithic around 35,000 to 10,000 years ago, but in many regions, they disappeared from the fossil record about 10,000 years ago. Today, only one supposed wild population, the Przewalski's horse (*Equus caballus przewalskii*), remains. Przewalski's horse is Extinct in the wild, but has lived in captivity and efforts are underway to reintroduce it into the wild.

Horse remains are common in archaeological sites of the Eurasian grassland steppe dating from about 6,000 years ago,



The domestic pig (Sus scrofa) has a wide variety of uses for humans, the main use being for food. (Photo by © Macduff Everton/Corbis. Reproduced by permission.)

suggesting the time and place of their first domestication. Evidence from bit wear patterns on the teeth suggests that some horses could have been ridden.

There are two different hypotheses for the origin of the domestic horse (*E. caballus*) from wild populations. The "restricted origin" hypothesis suggests that the domestic horse was selectively and multigenerationally bred from a limited wild stock from a few domestication centers. The domestic horses were then distributed to other regions.


Another school of thought suggests that domestication involved a large number of founder animals recruited over an extended period of time throughout the extensive Eurasian range of the horse. In this "multiple origins" scenario, horses may have been captured from diverse wild populations and then increasingly bred in captivity as wild populations declined.

In 2001, an analysis of mitochondrial DNA from 191 domestic horses revealed a high diversity of matrilines, or lines of descent traced exclusively through female members from one founding female ancestor. This suggests that wild horses from a large number of populations were utilized as founders of the domestic horse. A single, geographically restricted population would have limited the founding lineages. The results also showed a bias toward females in ancient breeding and trade. This is consistent with modern breeding practices in which select studs are used for a much larger population of females.

Domestication of the camelids

Information on the presence and utility of camels in India from the proto-historic period to the present is supported by archaeological evidence, literature, and the arts. The camel in India has been an animal of utility from early Harappan level of civilization (c. 3000–1800 B.C.). One hypothesis suggests that the single-humped camel, or dromedary (*Camelus dromedarius*), was independently domesticated by the Indus people, while others are of the opinion that the domesticated double-humped camel was the species present in the Indus Valley during the third millennium B.C.

Because of the absence of detailed analysis of bones excavated from archaeological sites, scientists and archaeologists are hard-pressed to reach any conclusive identification regarding the species level of the ancient Indian camel. Today, the domestic bactrian camel (*C. bactrianus*) is on the verge of extinction in India, while the dromedary, boasting population



The camel (*Camelus* sp.) can go many days without food or water, which made it a viable resource for desert travelers. (Photo by Corbis. Reproduced by permission.)

numbers of 1.1 million, is an important domesticate widely distributed throughout the northwestern parts of India.

Some debate rages over the origins of the guanaco (*Lama guanicoe*) and llama (*L. glama*) and if faunal remains from Andean archaeological sites can resolve this issue. Changes in incisor morphology during the domestication process suggest that the alpaca may be descended from the vicuña (*Vicugna vicugna*). A comparison of fiber production characteristics in preconquest and extant llama and alpaca breeds, however, indicates that extensive hybridization between the two species is likely to have occurred since European contact.

Consequences of domestication

The transition from the hunter-gatherer lifestyle to food production beginning around 8,500 B.C. enabled people to adopt a more sedentary lifestyle, rather than migrating to follow seasonal shifts in wild food supplies. (Some movement was still necessary with herds of domestic animals.) The production of food led to a human population explosion, since this lifestyle allowed shorter birth intervals.

Animal production did not come without a cost as it meant that humans had to share disease-causing microbes with the animals. Molecular studies of microbes have revealed the presence of their closest relatives in the domesticated animal species. The measles virus may have evolved from the rinderpest virus found in cattle. Smallpox virus may have evolved from cowpox virus. It has also been postulated that human influenza virus may have arisen from a mixture of influenza viruses in ducks and pigs.

The future of domestication?

In his 2002 paper on the past, present, and future of domestication, Diamond wondered aloud if the rise of molecular biology, genetics, and improved understanding of animal behavior might not allow the domestication of species that have proven undomesticable in the past. On the other hand, challenges exist with our existing varieties of domesticates, even as science and technology becomes increasingly sophisticated.

A study published online by the journal *Nature Biotechnology* provides a sneak peek into the possible future of dairy farming. Brophy and her coworkers at the Ruakura Research Center in New Zealand, took cells from female dairy cows and altered them to include additional copies of two genes that are instrumental in the production of the milk protein casein. The cells were then fused with donor eggs and implanted into surrogate mothers to bring to term. Out of the 11 cloned cows that managed to survive, only nine yielded milk with elevated levels of two casein molecules. Their milk had 8–20% more beta-casein and nearly twice as much kappa-casein as milk from regular dairy cows.

These enhanced properties of the milk should speed up the cheese manufacturing process and increase the cows' productivity. This was the first time that scientists have modified cow's milk solely to improve its quality instead of altering it to manufacturing proteins of pharmaceutical interest. The authors concluded that "the magnitude of the observed changes highlights the potential of transgenic technology to tailor milk composition in dairy cows."



Horses (*Equus caballus caballus*) are some of the most important domesticated animals. (Photo by @ Gunter Marx Photography/Corbis. Reproduced by permission.)

Resources

Books

- Anthony, D.W. Horses Through Time, edited S. L. Olsen. Boulder, CO: Roberts Rinehart for the Carnegie Museum of Natural History, 1996.
- Bökönyi, S. History of Domestic Mammals in Central and Eastern Europe. Budapest: Akademiai Kiado, 1974.
- Clutton-Brock, J. A Natural History of Domesticated Mammals. 2nd ed. Cambridge: Cambridge University Press, 1999.
- Darwin, C. The Variation of Animals and Plants under Domestication. London: John Murray, 1868.
- Hale, E. B. "Domestication and the Evolution of Behavior." In *The Behavior of Domestic Animals*, edited by H. S. E. Hafez. London: Bailliére, Tindall, and Cox, 1969.
- Isaac, E. Geography of Domestication. Englewood Cliffs, NJ: Prentice-Hall, 1970.
- Price, E. O. *Animal Domestication and Behavior*. Cambridge, MA: CAB International, 2002.
- Ridgeway, W. The History and Influence of Thoroughbred Horses. Cambridge: Cambridge Biological Series, 1905.
- Ruvinsky, A., and M. F. Rothschild, eds. *The Genetics of the Pig.* Wallingford, Oxon, UK: CAB International, 1998.
- Zeuner, F. E. A History of Domesticated Animals. New York: Harper and Row, 1963.

Periodicals

- Anthony, D. W. "The Kurgan Culture. Indo-European Origins, and the Domestication of the Horse: A Reconsideration." *Current Anthropology* 27 (1986): 291.
- Blaxter, K. L. "Deer Farming." Mammal Review 4 (1974): 119–122.
- Brisbin, L. L., Jr. "The Ecology of Animal Domestication: Its Relevance to Man's Domestic Crisis—Past, Present and Future." Association of Southeastern Biologists Bulletin 21 (1974): 3–8.
- Diamond, J. "Evolution, Consequences and Future of Plant and Animal Domestication." *Nature* 21, no. 418 (2002): 700–707.
- Downs, J.F. "Domestication: An Examining of the Changing Social Relationships Between Man and Animals." University of California, Berkeley, Anthropological Society Papers 22 (1960): 18–67.
- Giuffra, E., J. M. H. Kijas, V. Amarger, Ö Carlborg, J.-T. Jeon, and L. Andersson. "The Origin of Domestic Pigs: Independent Domestication and Subsequent Introgression" *Genetics* 154 (2000): 1785–1791.
- Hediger, H. "Tierpsychologie und Haustierforschung." Zeitschrift für Tierpsychologie (1938): 29-46.
- Hiendleder, S., B. Kaupe, R. Wassmuth, and A. Janke "Molecular Analysis of Wild and Domestic Sheep Questions Current Nomenclature and Provides Evidence for Domestication from Two Different Subspecies." *Proceedings of the Royal Society of London* 269, no. 1494 (2002): 893–904.

- Khanna, N. D. "Camels in India from Protohistoric to the Present Times." *Indian Journal of Animal Sciences* 60, no. 9 (1990): 1093–1101.
- Lankin, V. "Factors of Diversity of Domestic Behavior in Sheep." *Genetics Selection Evolution* 29, no.1 (1997): 73–92.
- ———. "Domesticated Behavior in Sheep. Role of Behavioral Polymorphism in the Regulation of Stress Reactions in Sheep." *Genetics Selection Evolution* 35, no. 8 (1999): 1109–1117.
- Lickliter, R., and J. W. Ness. "Domestication and Comparative Animal Psychology: Status and Strategy." *Journal of Comparative Pyschology* 104 (1990): 211–218.
- Luckart, G., L. Gielly, L. Excoffier, V. Curry, N. Pidancier, J. Bouvet, and P. Taberlet. "Domestication Origins and Phylogenetic History of Domestic Goats." *Proceedings of the* 7th International Conference of Goats in Tours 104 (May 15–18, 2002).
- Lyons, D. M., E. O. Price, and G. P. Moberg. "Individual Differences in Temperament of Dairy Goats: Constancy and Change." *Animal Behavior* 36 (1988a): 1323–1333.
- Paszek, A. A., G. H. Fluckinger, L. Fontanesi, C. W. Beattie, and G. A. Rohrer. "Evaluating Evolutionary Divergence with Microsatellites." *Journal of Molecular Evolution* 46 (1998): 121–126.
- Price, E. O. "Behavioral Aspects of Animal Domestication." Quarterly Review of Biology 59 (1984): 1–32.
- Vilà, C., J. A. Leonard, A. Götherström, S. Marklund, K. Sandberg, K. Lidèn, R. K. Wayne, and H. Ellegren.
 "Widespread Origins of Domestic Horse Lineages." *Science* 291 (2001): 474–477.
- Watanabe, T., Y. Hayahsi, J. Kimura, Y. Yasuda, and N. Saitou. "Pig Mitochondrial DNA; Polymorphism, Restriction Map Orientation, and Sequence Data." *Biochemical Genetics* 24 (1986): 385–396.
- Wendorf, F., and R. Schild. "Are the Early Holocene Cattle in the Eastern Sahara Domestic or Wild?" *Evolutionary Anthropology* 3 (1994): 118–128.
- Wheeler, J. C. "Evolution and Present Situation of the South American Camelidae." *Biological Journal of the Linnean Society* 54, no. 3 (1995): 271–295.
- Yuichi, T. "The Roles of Domesticated Animals in the Cultural History of the Humans." *Asian-Australasian Journal* of Animal Sciences 14 (2001): 13–18.
- Zeder, M. A., and B. Hesse. "The Initial Domestication of Goats (*Capra hircus*) in the Zagros Mountains 10,000 Years Ago." *Science* 287, no. 5461 (2000): 2254–2257.
- Zohary, D., E. Tchernov, and L. K. Horwitz. "The Role of Unconscious Selection in the Domestication of Sheep and Goats" *Journal of Zoology* 245, no. 2 (1998): 129–135.

Other

- Graham, S. "Dairy Farming Old and New." *Scientific American Online*, January 28, 2003. http://www.sciam.com/article .cfm?articleID=0008EBF9–AB8B–FC809EC5880000>.
- Brophy, B., G. Smolenski, T. Wheeler, D. Wells, P. L'Huiller, and Götz Laible. "Cloned Transgenic Cattle Produce Milk

with Higher Levels of β-casein and κ-casein." *Nature Biotechnology Online*, January 27, 2003. http://www.nature.com/cgi-taf/DynaPage.taf?file=/nbt/journal/v21/n2/full/nbt783.html

Jasmin Chua, MS

© **Tubulidentata** <u>Aardvarks</u> (Orycteropodidae)

Class Mammalia Order Tubulidentata Family Orycteropodidae Number of families 1

Thumbnail description

Small- to medium-sized stocky anteater with short, powerful limbs (front shorter than back) with claws used for digging; tapering, muscular tail, pig-like snout, elongated head, and pale, yellowish gray sparsely haired bodies; long, tubular ears are held upright

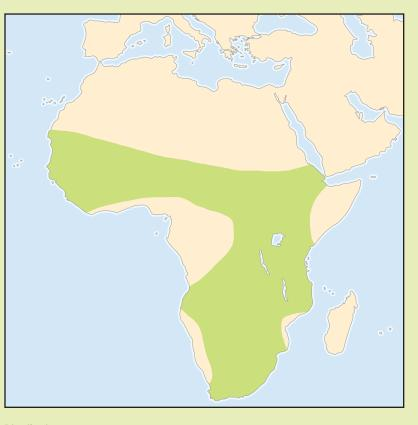
Size

Length 67-79 in (170-200 cm); tail length 18-25 in (45-63 cm); weight 99-139 lb (45-65 kg)

Number of genera, species 1 genus; 1 species

Habitat Savanna and woodland

Conservation status Vulnerable



Distribution Sub-Saharan Africa

Evolution and systematics

The Tubulidentata are the last living group of primitive ungulates. The only extant species in the order, the aardvark, was once thought to be an edentate. However, it has no phylogenetic ties with this group, and the similarities between the aardvark and the South American anteater result from convergent evolution since both animals feed on termites and ants. The Tubulidentata arose in Africa, and the modern aardvark existed as early as the middle Tertiary (Miocene). In the Pliocene, there were aardvarks in southern Europe and western Asia, and during the Pleistocene they were on Madagascar as well. All modern aardvarks belong to one species, *Orycteropus afer*. None of the 18 subspecies are considered of taxonomic importance any longer.

The taxonomy for this species is *Orycteropus afer* (Pallas, 1766), Cape of Good Hope, South Africa.


Physical characteristics

The head is elongated and the snout is long and pig-like. The ears are tubular, and the yellow-gray colored body has little hair. The fore feet have four toes and well-developed claws, while the hind feet have five toes. The tail is well developed and resembles the tail of a kangaroo.

The name aardvark, Afrikaans for earth pig, is derived from the pig-like snout and digging behavior. The aardvark is uniquely shaped: the short neck joins the massive body with an elongated head and a narrow, rounded snout. The nasal openings can be closed. The muscular tail has a circumference of 18 in (40 cm) at its base. The legs are short, with the hind legs longer than the fore legs. The fore feet have toes adapted for digging; the claws of the five toes on the hind feet are somewhat shorter and weaker. Although the hind feet have soles, aardvarks always move on their toes. The soles do rest on the ground when the aardvark assumes its characteristic stooped position as it digs up termite hills.

There are many embryonic teeth, which rest in tooth cavities, but adults have teeth only in the rear of the jaw. They are columnar and rootless, and have hexagonal prisms of dentine. The tooth formula is $0\ 0\ 2\ 3/0\ 0\ 2\ 3$. The teeth are unusual in that they grow throughout life and are not coated in

Monotypic order: Tubulidentata



Aardvark (Orycteropus afer). (Illustration by Joseph E. Trumpey)

enamel. Instead, each tooth has numerous hexagonal prisms of dentine surrounding tubular pulp cavities. The largest tooth, the second molar, is composed of 1,500 such hexagonal prisms. An aardvark typically has five functional molars in each jaw half, though sometimes as few as four or as many as seven. The canines are usually missing.

Distribution

Aardvarks have a wide distribution on the continent of Africa alone, but are not common anywhere and, as a result of their secretive nocturnal habits, are rarely seen. They occur across Africa south of the Sahara, but generally avoid true forests (although they have been recorded in the northeastern parts of the Congo Basin forests) and extremely arid areas.

Habitat

Aardvarks are found in a variety of habitats in their range, although their local occurrence is determined by the availability of food and the distribution of sandy soils. They are also capable of utilizing heavier soils, but will avoid rocky terrain, preferring more open areas.

Behavior

Aardvarks usually live alone and are never found in large numbers. Being nocturnal animals, they are rarely seen in the wild. They normally emerge from their burrows shortly after nightfall, though they may emerge late in the afternoon during winter. They forage on both dark and bright moonlit nights, but may take shelter in one of several burrow systems within their home range during spells of adverse weather or when disturbed. They forage over distances varying 1.2–3 mi (2–5 km) per night at a speed of about 1,640 ft (500 m) per hour. In the arid Karoo (South Africa), home ranges vary from 321–988 ac (130–400 ha). Although the ranges of neighboring aardvark overlap, individuals spend about half their time



An aardvark (*Orycteropus afer*) burrowing at night. (Photo by Rudi van Aarde. Reproduced by permission.)

in a core area represented by one-quarter to one-third of their home range.

Aardvarks can dig with astonishing speed in suitable soil. The burrow can be 6.5-9.8 ft (2–3 m) long, on a 45° angle, and with a diameter of about 16 in (40 cm). It terminates in a rounded chamber where the aardvark sleeps coiled up and where the female bears her young. There is typically just one entrance, but some aardvark burrows form tunnel systems with numerous entrances; the main burrow may have several side tunnels. Abandoned aardvark burrows are used as dens by creatures such as warthogs, porcupines, wild dogs, viverrids, jackals, hyenas, birds (such as ant thrushes), and the bat *Nycteris thebaica*.



An aardvark (*Orycteropus afer*) in its burrow. (Photo by Alan Root/OKAPIA/Photo Researchers, Inc. Reproduced by permission.)



An aardvark (*Orycteropus afer*) foraging for ants and termites in Tussen de Riviere Reserve, South Africa. (Photo by Nigel J. Dennis/Photo Researchers, Inc. Reproduced by permission.)

Enemies of aardvarks, besides man (some do eat aardvark meat), include lions, hyenas, and leopards. Pythons occasionally enter aardvark burrows and may eat the young. An aardvark can defend itself only with the claws on its fore feet. When it is threatened, it lies on its back, raises up all four legs, and threatens with its claws. When it is pursued, it starts running in leaps and bounds to gain speed, then continues at a trot.



An aardvark (*Orycteropus afer*) resting during the heat of the day. (Photo by N. Myers. Bruce Coleman, Inc. Reproduced by permission.)



An aardvark (*Orycteropus afer*) emerging from its burrow in South Africa. (Photo by Animals Animals ©Anthony Bannister. Reproduced by pemission.)

Feeding ecology and diet

In the wild, practically the only food for aardvarks is termites and ants. In the savanna, they feed chiefly on the termite genera Trinervitermes, Cubitermes, and Macrotermes. In the semi-arid Karoo (South Africa), the ant Anoplolepis custodiens is the main food item throughout the year, followed by a termite (T. trinervoides). In the Karoo, termites are fed on more often in winter than in summer, coinciding with a decrease in the availability of ants. Aardvarks cannot fully satisfy their hunger by breaking open termite hills. The only way they can get enough termites is to find termite colonies making mass movements on the ground. Swarms of harvester termites (Trinervitermes) contain thousands of individuals marching in armies with columns 33–130 ft (10–40 m) long; Macrotermes and Hodotermes form similar nocturnal marches. Aardvarks usually dig up the termite hills at the base, using the sharp claws of the fore feet. As soon as termites appear at the surface, the aardvark extends its long tongue and licks the termites, which stick to the tongue. Aardvarks even press their disc-shaped snout against termite hills and suck the termites in.



An aardvark (*Orycteropus afer*) entering a burrow, showing its tapered tail. (Photo by Rudi van Aarde. Reproduced by permission.)

Aardvarks occasionally consume the underground fruits of the cucumber species, *Cucumis humifructus*, a plant that in South Africa is known as the "aardvark pumpkin" or the "aardvark cucumber." The plant fruits underground and occasionally thrives in the vicinity of abandoned aardvark burrows. The Kung San people know the plant as "aardvark dung." The aardvark buries its feces outside the burrow, and thereby also the seeds of this plant, enabling the plant to reproduce.

Reproductive biology

Little is known about aardvark reproduction or raising of the young. The gestation period is about seven months. Usually one young of less than 4.4 lb (2 kg) is born at a time. In the southern Congo region, aardvarks mate between April and May, and the young are born in October or November. Females in Ethiopia bear their young in May or June. Anecdotal accounts from Africa suggest that aardvarks do not construct a birth nest in the burrow. A newborn aardvark is naked and has tender, flesh-colored skin. After about two weeks the young aardvark begins accompanying its mother on forays. Once the young



A close-up of an aardvark's (*Orycteropus afer*) snout, showing its circular nostrils and tapered tongue. (Photo by © Anthony Bannister; Gallo Images/Corbis. Reproduced by permission.)

aardvark is six months old it digs its own burrow, just a few feet (meters) from the mother's, although it continues hunting with her. During the next breeding season, the young male aardvark leaves its mother, but the young female stays with her until after the next offspring is born. The males roam about, associating with females only during the short mating period. Due to the fact that only the females keep a consistant home range, aardvarks are thought to be polygamous.

Conservation status

In being a specialized feeder, aardvarks are extremely vulnerable to habitat changes. While intensive crop farming over vast areas may reduce their numbers, increased cattle herding, whose trampling creates better conditions for termites, may increase their numbers. However, although they are widely distributed, aardvarks are not common anywhere. Though not listed by the IUCN, the aardvark is considered worthy of protection, according to the South Africa Red Data Book. There are no known conservation efforts directed primarily at aardvarks, but they do occur in most large conservation areas in Africa.

Significance to humans

Apart from aardvark flesh, which is said to taste like pork, various parts of the aardvark's body are prized. Its teeth are worn on necklaces by some tribes of the Democratic Republic of the Congo (Zaire) to prevent illness and as a good-luck charm. Its bristly hair is sometimes reduced to powder and, when added to local beer, regarded as a potent poison. It is also believed that the harvest will be increased when aardvark claws are put into baskets used to collect flying termites for food.

Resources

Books

- Lindsey, Andrew P. *The Feeding Ecology and Habitat Use of the Aardvark* Orycteropus afer. Pretoria: MSc thesis, University of Pretoria, 1999.
- Skinner, John D., and Reay H. N. Smithers. *The Mammals of the Southern African Sub-region*. Pretoria: University of Pretoria, 1990.
- Taylor, Andrew. *The Ecology of the Aardvark* Orycteropus afer (*Tubulidentata-Orycteropodidae*). Pretoria: MSc thesis, University of Pretoria, 1999.
- van Aarde, Rudolph J. "Aardvark." In *The Complete Book of Southern African Mammals*, edited by Gus Mills and Lex Hes. Cape Town: Struik, 1997.

Periodicals

- Melton, D. A. "The Aardvark at Night." *Animals' Magazine* 16 (1974): 108–110.
- ——. "The Biology of the Aardvark (Tubulidentata-Orycteropodidae)." Mammal Review 6 (1976): 75–88.
- Melton, D. A., and C. Daniels. "A Note on the Ecology of the Aardvark Orycteropus afer." South African Journal of Wildlife Research 16 (1986): 112–114.
- Taylor, Andrew, Peter A. Lindsey, and John D. Skinner. "The Feeding Ecology of the Aardvark Orycteropus afer." Journal of Arid Environments 50 (2002): 135–152.
- van Aarde, Rudolph J., et al. "Range Utilization by the Aardvark, Orycteropus afer (Pallas, 1766) in the Karoo, South Africa." Journal of Arid Environments 22 (1992): 387–394.

Rudi van Aarde, PbD

O Proboscidea Elephants (Elephantidae)

Class Mammalia Order Proboscidea Family Elephantidae Number of families 1

Thumbnail description

The largest living land animals, entirely herbivorous, characterized by the presence of a proboscis (trunk) and greatly elongated incisor teeth (tusks)

Size

Height at shoulder 6.5–13 ft (2–4 m); weight 2.2–7.7 tons (2–7 tonnes)

Number of genera, species

2 genera; 2 species (3 according to some authorities)

Habitat Forest, savanna, and semi-desert

Conservation status Endangered: 2 species



Distribution Southern and Southeast Asia; Africa south of the Sahara

Evolution and systematics

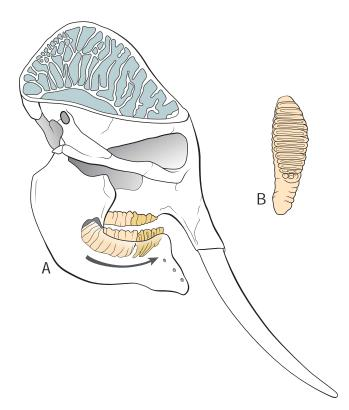
The living elephant species are contained within a single family, the Elephantidae, and are the sole remaining representatives of the mammalian order Proboscidea. The name Proboscidea derives from the proboscis, or trunk; the name elephant derives from the Greek words for a large arch, referring to the elephant's arched back supported by pillarlike legs.

Both DNA and anatomical data indicate that the closest living relatives of elephants are the Sirenia—dugongs and seacows. Recently, it has become clear that elephants and sirenians fall within a larger grouping, including hyraxes, tenrecs, golden moles, elephant shrews (whose long nose is, however, independently acquired from that of the elephant), and the aardvark. Together, this diverse assemblage of mammals has been named "Afrotheria," since all are believed to have arisen in Africa from a common ancestor, 70 million or more years ago.

Approximately 165 fossil species of Proboscidea have been identified. The majority of early proboscidean fossils, 60–40 million years old, have been found in North Africa, and several of them appear to have been amphibious in habit. Moeritherium probably lived on a diet of aquatic plants, rather like a small modern day hippopotamus, which it resembled in build. Recent research has suggested that elephants retain some features reflecting a distant semi-aquatic ancestry. These include internal testicles, primitive embryonic kidney structures called nephrostomes, and the arrangement of the embryonic respiratory system. However, the suggestion that the trunk arose as a snorkeling device is probably not correct, as no living aquatic mammal has developed a "snorkel," and the trunk was only fully developed in later, fully terrestrial proboscideans.

In early Oligocene times, about 36–30 million years ago (mya), *Palaeomastoden* and *Phiomia* show the beginnings of an elephant-like appearance, with enlarged body size (up to about 6.5 ft [2m] shoulder height), distinct upper and lower tusks, and a short trunk. They may have been woodland browsers. The peculiar adaptive complex of features characterizing elephants developed during the course of proboscidean evolution. The increase in body size to massive proportions supported a huge gut for fermentation of large quantities of poor-quality forage. The massive molar teeth and heavy tusks are supported within a very large head and held on a very short neck, easing the task of raising and lowering it. But with a head high above the ground, short neck, and cumbersome tusks, feeding with the mouth (especially on low-growing plants) would be difficult; hence, the evolution of the trunk.

Among the diverse fossil proboscidean groups that evolved from about 25 million years onwards, the stegodons are the best known and regarded as the sister-group (closest relatives) of the elephants. Common fossils of Africa and Asia from



A. An elephant skull. The upper shaded section shows the air spaces that lighten the skull. Also shown are two upper and lower teeth, the front ones wear out and the back ones move forward to take their place. B. The chewing surface of an elephant molar. (Illustration by Patricia Ferrer.)


about 7–0.5 mya, the stegodon achieved tremendous size (11.5 ft; 3.5 m shoulder height) and sported extremely long, parallel, closely-spaced tusks.

True elephants (Elephantidae) are differentiated from their ancestors by detailed skull characters as well as by the loss of enamel covering the tusks, multiplication of enamel ridges on the molars, and heightening of the molar tooth crown. Since the earliest fossil representatives, 7–4 million years old, are found almost exclusively in Africa, it is reasonable to assume that the group originated there. *Primelephas* was the earliest member of the subfamily Elephantinae. It stood about as tall as a female Asian elephant, had upper and lower tusks, and is believed to have lived in an open wooded savanna.

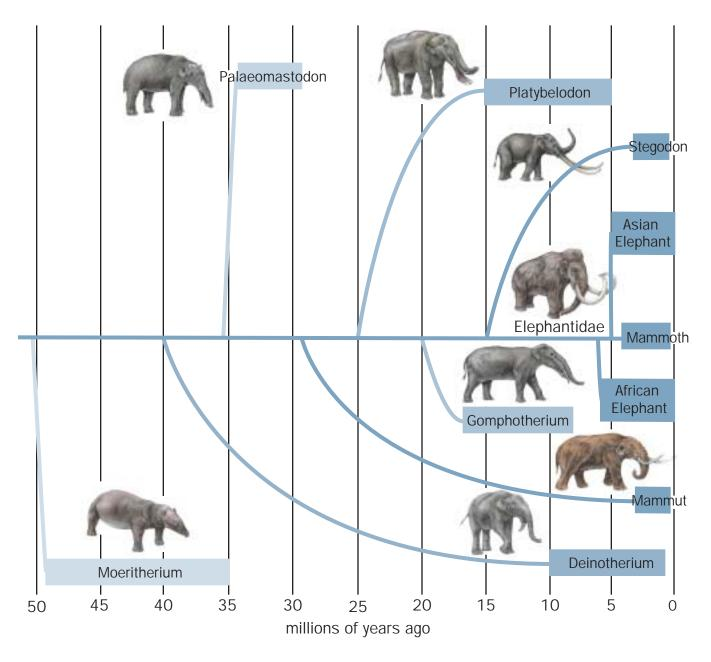
Three great branches of the elephant family can be recognized in the fossil record of the last 4 million years or so. These are *Elephas* and its relatives (including the living Asian elephant), *Loxodonta* (including the living African elephants), and *Mammuthus* (including the woolly mammoth, not to be confused with the very distantly related but similarly named proboscidean *Mammut*, the American mastodont).

The earliest *Loxodonta* appears at 7.3–5.4 mya in Kenya and Uganda. It subsequently divided into two apparently coexisting species, *L. adaurora* and *L. exoptata*. The living species, *L. africana* presumably derived from one of these forms, and initially coexisted with a further species, *L. atlantica*, with grazing-adapted dentition and small tusks. The relationships among all these forms are unclear, but recent genetic evidence has cast new light on the history of the African elephant. The ancestors of the living species almost certainly lived in the forests of central Africa. Between about 3.5 and 2.5 mya, drying of the climate led to the development of savanna-adapted populations in the south and east. This division led to the modern subspecies, *L. africana cyclotis* (the forest elephant) and *L. africana africana* (savanna elephant). *L. a. cyclotis* is today the more primitive of the subspecies; its skull is similar to that of *L. adaurora*.

Today, the bush or savanna elephant, *L. a. africana*, is distributed in eastern and southern Africa, while the forest elephant, *L. a. cyclotis*, occupies much of central and western Africa. The physical differences between them are very marked. In *L. a. africana*, the body size is larger and rangier, the ears are very large and triangular, the tusks are massive and curve outwards



An African bull elephant (*Loxodonta africana*) estimated at 55 to 60 years of age. The tattered ears are probably a file of history of conflict with other elephant bulls. Older elephant bulls roam widely, and at times come into conflict with other bulls. In general they are not aggressive except when in musth. (Photo by Rudi van Aarde. Reproduced by permission.)



Elephant evolution. (Illustration by Patricia Ferrer)

and forwards, and the back is distinctly saddle-shaped. In *L. africana cyclotis*, the body is distinctly smaller and more compact, the ears are smaller and rounded, the tusks are narrow, long, and downward-pointing, and the back is straighter.

These forms have been treated as subspecies of *L. africana*, but recent research has raised the possibility that they are separate species, *L. africana* and *L. cyclotis*. There are pronounced differences in skull and mandible anatomy, while DNA sequence studies found that forest elephants from central Africa were genetically quite distinct from those of the east and south African savannas, the genetic distance between the two groups being more than half as great as that between them and the Asian elephant. Finally, there are clear differences in habitat,

feeding, social behavior, and communication. Hybridization, if it occurs at all, is limited and has not destroyed the integrity of the two forms.

However, the precise geographical limits of the two forms have yet to be established. Moreover, the forest elephants of West Africa, although they appear visually similar to *L. a. cyclotis* of central Africa, have been found to differ from them genetically. For these reasons, the IUCN's African Elephant Specialist Group decided in 2002 to provisionally retain the designations at subspecies level, pending further research, and this policy will be followed here. Thus, the elephants are named *L. africana africana* for the savanna elephants of southern and eastern Africa and the West African sahel, and *L*.



Two male African elephants (Loxodonta africana) sparring. (Photo by Peter Oxford/Naturepl.com. Reproduced by permission.)

africana cyclotis for the forest elephants of central and West Africa. Records of the so-called pygmy elephant, *L. pumilio*, are almost certainly *L. a. cyclotis*.

The genus *Elephas*, leading ultimately to the *E. maximus*, the living Asian elephant, first appears as a fossil in Ethiopia 6.7-5.2 mya. This lineage produced a diversity of species in Africa, Europe, and Asia. The African Elephas ekorensis, from around 4.5-4 mya, appears to be close to the common ancestry of this radiation. Elephants entered Asia about 3 mya. One species, Elephas hysudricus, inhabited northern India and Myanmar between about 2 and 1 mya, and is believed to be close to the ancestry of E. maximus. E. bysudricus was of large size, massive tusks, and, like E. maximus, had a well-developed double head dome. There are remains of the *hysudricus-max*imus lineage about half a million years old in the Middle East, and by 120,000 years ago, E. maximus is recorded on Java. An earlier form on Java, E. bysudrindicus, lived from about 1 to 0.5 mya, but its skull and dental anatomy appear too specialized to have given rise to the living species.

A recent study of DNA sequences has identified two main genetic groups among Asian elephants. Although now widely dispersed and co-occurring in many areas, these may have originated in separate populations, one in Indonesia, and one on the mainland of Asia, which subsequently intermingled. Since the two genotypes are different enough to have separated a million or more years ago, researchers speculate that these two populations may be those identified in the fossil record as *E. hysudricus* (continental) and *E. hysudrindicus* (island Indonesia). This interesting theory must, however, be weighed against the anatomical differences between *E. hysudrindicus* and *E. maximus* as well as the observation that *maximus* replaced *hysudrindicus* on Java as part of a wave of colonization from the mainland.

There are three currently recognized subspecies of *Elephas maximus*: *E. m. maximus* of Sri Lanka and southern India, *E. m. sumatrensis* of Sumatra, and *E. m. indicus* throughout the rest of the range. The differences are a matter of degree and are expressed as gradual changes across the range. Elephants from Sri Lanka are the largest, have the darkest skin color, the largest ears, and are most prone to pink depigmentation of the skin on the face, trunk, and ears. Animals from Sumatra are the smallest, lightest in color, and least prone to depigmentation. Those in-between generally show



An African elelphant (Loxodonta africana) family. (Photo by David M. Maylen III. Reproduced by permission.)

intermediate characters. However, there are exceptions: for example, elephants from western Nepal are perhaps the largest living anywhere today. And there are other particularities of the populations: most male elephants in Sri Lanka today are tusk-less, while the Sumatran subspecies is said to possess an extra pair of ribs (20 instead of 19 in the other subspecies).

Studies of Asian elephant genetics have not so far provided much insight into the systematics of the modern subspecies, probably due to genetic mixing resulting from the extensive historical movements of animals in captivity. In mitochondrial DNA, at least, there appears to be nothing distinctive about *E. m. maximus* of Sri Lanka, although the current population of Sumatra is genetically distinctive and may have been isolated for a hundred thousand years or more.

The mammoth was an elephant, and not the ancestor of living elephants but their cousin: the earliest mammoth fossils date from 4.5 to 4 mya in southern Africa and Ethiopia. Some time after that date, populations migrated north, arriving in Europe about 3 mya. They ultimately spread throughout northern Eurasia and North America, producing several species. The woolly mammoth, *M. primigenius*, probably arose in northern Siberia about 750,000 years ago in response to ice age conditions, later spreading to Europe and North America. Its adaptations included a furry coat, small ears and tail to prevent heat loss and frostbite, and teeth adapted to a grass-dominated diet.

There has been debate over the relationships among *Elephas, Loxodonta,* and *Mammuthus.* Anatomical studies of the skulls and other features initially suggested that *Elephas* and *Mammuthus* were more closely related to each other, and this was supported by some DNA sequence data. However, further studies of anatomy and DNA have cast doubt on this conclusion. Shared features of *Elephas* and *Mammuthus*, such as the higher skull and increased number of molar enamel bands, may have arisen independently, and the DNA data suggest that all three elephants may have diverged relatively close together some time in the interval 7–5 mya, a conclusion not inconsistent with the fossil record.

Physical characteristics

Elephants weigh 200–265 lb (90–120 kg) at birth. Unlike other mammals, they continue to grow well into adult life. Females cease growth at 25–30 years, males at 35–45. Adult weights range typically from 3.3 tons (3 tonnes) in a female Asian elephant, to 7.7 tons (7 tonnes) in a large African savanna bull; typical respective shoulder heights are 7.2–11.8 ft (2.2–3.6 m).

The elephant's head is proportionately very large, weighing up to half a ton/tonne; the neck is short. The body is supported on four extremely strong pillar-like legs. The elephant has five splayed toes buried within its foot, and stands on tiptoe; the first visible joint, some distance above the ground, is not the elbow or knee, but the wrist or ankle. The foot contains a pad of springy tissue that causes the elephant's foot to



A forest elephant (*Loxodonta cyclotis*) with young in Dzanga Ndoki National Park in central Africa. (Photo by Animals Animals ©Peter Weismann. Reproduced by permission.)

swell sideways when it bears the animal's weight. The tail is long, extending to below the knee, and ends in a tuft of very coarse hairs. Otherwise, the body is sparsely covered by short hair, more pronounced in very young animals. As far as is known, there are no sweat glands. The ears are very large and thin, except for a thicker supporting ridge along the top. They are richly supplied with blood vessels for heat loss, and are flapped mainly for this purpose. The skin of both species is a uniform gray. Elephants may take on brown or other hues after wallowing in mud.

The elephant's trunk is, anatomically, a fusion between its nose and upper lip. The trunk is remarkably sensitive, flexible, and maneuverable, as well as being immensely strong. It contains no bone or cartilage, but is principally composed of muscle, in eight main sets (four on each side) comprising a total of about 150,000 separately moveable muscle units. Two nostrils run the entire length of the trunk for breathing.

The tusks are, anatomically, greatly expanded lateral incisor teeth. They are comprised almost entirely of dentine. About a third of their length is buried within a socket in the animal's skull. The tusks are solid, except the upper part within the socket, where there is a pulp cavity. The tusks grow by addition of dentine there, pushing them out by up to 6 in (15 cm) a year. The tusks of a large bull can extend 79 in (200 cm) in total length and weigh 110 lb (50 kg) each, although such figures are rare nowadays.

Distribution


The current range of the African elephant is Africa, south of the Sahara; it formerly extended into North Africa up to the Mediterranean coast. The Asian elephant currently occupies the Indian subcontinent and Southeast Asia, formerly extending from the Near East to the Pacific coast of China.

Habitat

Although occupying exclusively tropical and subtropical zones, elephants live in a wide range of habitats, including evergreen rainforests, dry deciduous forests, savannas (mixed woodland and grassland mosaics), and semi-deserts. They are essentially mixed feeders, so accessibility to a wide range of plants, and to water within one day's walk, are essential prerequisites.

Estimates of natural animal density are hard to make. The carrying capacity will also vary enormously with the environment. In general, an area of about 2 mi² (5 km²) per animal is probably typical in the wild, although the figure may be as high as 7.7 mi² (20 km²) in rainforest habitats.

In many areas where they live, elephants are the dominant mammalian species in terms of biomass, and have a major ecological role. Their massive dung production recycles nutrients back into the soil. They can disperse seeds and fruits over wide distances. Elephants seem quite resistant to the tannins present, for example, in acacia bark and, by consuming a wide variety of species, they limit the intake of toxic defensive compounds specific to particular plant types.



Dominant African elephant (*Loxodonta africana*) bull threat display. (Photo by Harald Schütz. Reproduced by permission.)



An African elephant (*Loxodonta africana*) bull feeding on tree branches. (Photo by Tom & Pat Leeson/Photo Researchers, Inc. Reproduced by permission.)

The elephants' habit of destroying trees has led to debate about their role in changing their own environment. In some parts of Africa, elephants have transformed wooded areas into open grassland. However, it is likely that in the formerly natural situation, such phenomena formed part of a natural cycle, with long-term balance between different habitats. If a high number of elephants in one area caused a reduction in the tree density, either the elephant population would limit its own reproduction, or the animals would migrate to another area, allowing regeneration of woodland. In some areas even today, vegetation regeneration seems to keep pace with elephant feeding; it is primarily in savanna habitats, and particularly where elephants have been constrained within the boundaries of reserves, that problems arise, and in the present situation these are certainly important issues for conservation. Many other factors such as fire and climate change also contribute to the balance between elephants and their habitats. In the severe drought of 1970-71, thousands of elephants died in Africa as a result of food and water shortage.

Behavior

The understanding of the complex social lives of elephants has been built up thanks to long-term studies over 20 or 30 years by dedicated field researchers, notably Cynthia Moss and colleagues in East Africa, and Raman Sukumar in India. By learning to recognize individual animals, much has been learned about social organization and the factors influencing the status and success of families and individuals.

Elephant society has a structure that has been termed matriarchal. The core element is the family unit, a group of 3-25individuals, comprising related adult females and their young. Females within the family unit are closely bonded for life. By contrast, adult males tend to be solitary, or may form temporary associations of two or three unrelated bulls. They leave the family of their birth at 12-15 years of age and, after that time, although they may frequently associate with female groups for feeding or mating, they have no long-term bonds with them, or with each other.

Within the female groups, a few older individuals, and in particular the lead individual, termed the matriarch, are instrumental in deciding the group's pattern of movement, in defending the group against danger, and in monitoring and responding to other approaching elephants. Calves, especially when very young, stay close to their mother, but all females in the group will aid in its upbringing. At the approach of a predator, adult females wheel round to face the source of danger, protecting the calves that stay close behind. The members of a family unit may separate for short intervals during the day, but will soon regroup. Family units also form looser associations or "bond groups," with more distantly related families. Occasionally, very large herds of 500 or even 1,000 elephants can be seen, primarily during migration. Even then, within the mass of animals, individual family groups maintain their integrity.

Elephants are highly intelligent animals with a complex repertoire of social interactions. Within a family group, individuals of all ages greet, and maintain bonding, by touching their trunk tips to each other's bodies, rubbing together, and with sound communication and scent. In calves, play is a dominant behavior. They mock charge, chase each other, or wrestle with their trunks. Males, from an early age, engage in mock sparring matches. They are also more independent of their mothers than the females, a trend that increases as they get older.

There is a dominance hierarchy among bulls, generally related to their age, size, and power. If two bulls of roughly equal size meet, they may assess each other through intertwining trunks, pushing and pulling, or lightly engaging their tusks. Rarely, sparring may lead to a full-scale fight, sometimes (but not always) for access to an oestrus female. The combatants will charge each other with ears outstretched, or cross tusks and attempt to twist the opponent off-balance, all accompanied by loud vocalizations. Each tries ultimately to gore the other with his tusks, sometimes resulting in fatal wounds by deep penetration of the head or chest. Broken tusks may result from twisting with the full body weight. The fight



Mother and adolescent African elephants (*Loxodonta africana*) assisting a young elephant climbing up the bank of Mara River in Kenya. (Photo by Charles V. Angelo/Photo Researchers, Inc. Reproduced by permission.)

will end either by withdrawal of the weaker animal, or with death.

Male elephants enter a periodic state called "musth." The temporal gland, located on the side of the head between the ear and the eye, produces a dark musky fluid (temporin) with a strong, musky odor. Musth males also intermittently dribble urine. A male elephant generally enters musth once a year, for a period of anything up to a month, the time of year varying with the animal. Musth bulls have heightened levels of testosterone and are very aggressive, especially toward other bulls. Musth is associated with heightened sexual activity, although non-musth bulls also mate. Females also have a temporal gland, which can occasionally be seen to ooze secretion, and elephants have been observed rubbing their cheeks against trees, so temporin may have broader communication functions. Recent research has indicated that subordinate bulls produce a different chemical signal, with a sweet aroma, which may be used to signal submissiveness to the dominant bulls and so avoid attack.

Elephants have relatively poor vision, but highly developed senses of taste and smell. They obtain chemical cues by using their trunks to touch each other's genitals, mouths, temporal glands, dung, and urine. They also often lift their trunks and rotate the open tips, testing the air for the scent of other animals in the vicinity. It is very likely that they can identify different individual elephants from these cues.

Elephants also have acute hearing and communicate through a wide variety of vocalizations. At least 25 different calls, audible to the human ear, have been identified in African elephants, 15 of them in a low-frequency group termed rumbles. Some of them are known to be associated with different events such as musth in a bull and oestrus or copulation in a female. In addition, a range of infrasound vocalizations extends down to 5 Hz, well below the frequency of human hearing. Low-frequency sound is less subject to environmental attenuation, and elephant rumbles and infrasound are audible to other elephants over a range of up to 3 mi (5 km). It has also been suggested that elephants may communicate over even longer distances as they stamp their feet on the ground; this theory remains to be tested.

An elephant can live to around 60 years; many die before this age, from disease, injury, starvation, drought, or predation (though the latter is rare for healthy adult animals). A remarkable aspect of elephant behavior is their response to injured, sick, and dead members of their species. Many accounts have been recorded: adult females immediately circling around a wounded animal to prevent further attack; lifting a wounded animal to its feet and shouldering it away to safety; jumping into water where a wounded animal has fallen, and heaving it out again; pulling and pushing a calf out of mud where it had become stuck; standing guard over a stricken, but living, animal lying on the ground; covering the body of the relative with grass and leaves as soon as it had died; returning to the carcass or even skeleton of a dead relative; and tasting, picking up, and moving the remains with their trunks.

The idea of an elephant graveyard, a place where elephants go to die, is a myth. Sick and dying elephants often go to a lakeside or river, where there is a ready supply of food and water within easy reach, and several might die in one area for that reason. In times of drought, animals congregate around water holes and many may die there.

Elephants are not territorial. Although individuals or family units have home ranges, those of different animals overlap and are not defended as such. There are daily and seasonal activity patterns within the home range. They sleep lying down, usually for two to four hours in the early morning. They may also, in the hottest part of the day, stand motionless in the shade, but even when the eyes are closed, they are most likely dozing rather than sleeping.

Seasonal movements, especially in open country, may see large aggregations of hundreds of animals. In other situations, particularly in forest environments, matriarchs lead their families along the same paths that have been used for generations; these elephant trails, trampled, barren ground 3–6 ft (1–2 m) wide, can extend for tens of miles (kilometers).

Elephants walk or amble, but cannot canter or gallop. A charging animal can attain 16 ft (5 m) per second, or 12.4 mph (20 kph), while walking speed ranges 1.6–8.2 ft (0.5–2.5 m) per second, or 1.2–6.2 mph (2–10 kph). Elephants walk cautiously, appearing to place each foot with care to avoid ground that is too soft or cobbled, for example. Even so, they can maneuver very dense terrain and can climb up and down remarkably steep, slippery slopes. They are also adept swimmers, paddling with all four feet and using the trunk as a snorkel.

Feeding ecology and diet

Elephants consume a huge range of plant types, including grasses, herbs (forbs), shrubs, broadleaved trees, palms, and vines. Depending on the plant, they can take every conceivable part, including leaves, shoots, twigs, branches, bark, flowers, fruit, pods, roots, tubers, and bulbs. The range of plants taken by an elephant can be anything between 100–500 species, although in a given time and place the animals may concentrate on a few species.

Patterns of consumption change with the seasons. In the savanna-woodland habitats of Africa, and in the dry forests of Asia, new growth grasses are favored in the rainy season, comprising 50–60% of the diet, but as these become tough in the dry season, the elephants switch to browse, so that the leaves and fruit of trees and shrubs now comprise 70% of the intake. In the forests of Asia, bamboo is an important component throughout the year. For elephants in rainforest habitats such as those of central Africa and Malaysia, for example, the



Young male Asian elephant (*Elephas maximus*) digging for salt in India. Photo by Animals Animals @A. Desai, OSF. Reproduced by permission.)

year-round supply of succulent leaves and fruits ensures that grass plays a lesser part in their diet.

Tree bark is eaten because it provides essential minerals and fatty acids, as well as roughage. Elephants also frequent salt licks, those patches of soil or exposed rock high in minerals such as sodium.

Food consumption is 220–660 lb (100–300 kg) per day. Elephants spend 12–18 hours per day eating, most intensively in the morning and in the late afternoon to evening. In food-rich forest areas, elephants will typically move slowly through the day, browsing on a variety of plants, and eventually covering several miles (kilometers). In many areas, there are daily rhythms: where both woodland and open grassland are available, for example, the elephants may spend the morning and early afternoon browsing in the woodland, emerging in the cool of the late afternoon to graze. Fluid consumption can be 53 gal (200 l) of water per day in hot weather. When water is scarce, elephants will dig holes in dry stream or lake beds, using their feet, trunk, and tusks, until water seeps in and can be sucked up.

When plants become ready at particular times of year, such as fruits or new shoots, elephants will gravitate towards them, using both smell and a memory from past years. Generally speaking, the poorer the quality, abundance, or predictability of food and water, the greater the distances elephants must travel to find it. Home ranges, measured by radio-collaring individuals, vary from 23 mi² (60 km²) in a rich rainforest habitat in Malaysia, to 1,158 mi² (3,000 km²) in the Namib Desert, where individuals can easily walk 50 mi (80 km) in a day. In many areas, migrations are seasonal. Where water is a key issue, elephants tend to accumulate in the dry season in areas it can be found, dispersing more widely when this constraint is lifted during the wet season.



An Asiatic elephant (*Elephas maximus*) chewing on vegetation. (Photo by Harald Schütz. Reproduced by permission.)

Small items can be plucked or picked up with the terminal "fingers" of the trunk, the larger items, such as branches, by curling the trunk around them and pulling or twisting. Elephants are highly inventive and can be seen, for example, kicking up sods of dry turf with their feet, picking up the resulting grassy clump with the trunk, banging it against their leg to shake off the earth, and putting in the mouth. To reach high branches where young, succulent leaves are to be found or up in acacia trees, which have fewer thorns, they can rear up on their back legs, giving a total reach of up to 26 ft (8 m). They will also uproot or push over trees. Finally, the trunk is important in drinking; water is not sucked all the way up into the nose like a drinking straw, but is sucked into the lower part of the trunk, then the trunk is arched and water squirted into the mouth. The capacity of an Asian elephant's trunk has been measured at 2.2 gal (8.5 l). The only time in its life when an elephant feeds directly with its mouth is when suckling, the mouth being pressed directly against the breast with the trunk curled up out of the way.

The tusks are used to strip bark from trees, which is then eaten; to dig for roots or for water in the dry season; and to scrape or hack salt and other minerals from the soil or exposed rock.

The molar teeth display a series of long, thin enamel ridges running side to side; for this reason, an elephant chews by swinging its lower jaw fore and aft, so that the enamel ridges on the upper and lower teeth cut past each other, shearing the food. The tremendous wear caused by feeding long hours every day on abrasive food causes the teeth to grind down to the root, and elephants not only have high-crowned teeth, but replace their teeth five time through their life, making six sets in all. Each set, however, comprises only four massive teeth, lower and upper, left and right. As one tooth wears out, it moves forward in the jaw and is gradually replaced by another from behind.

The majority of an elephant's digestion is accomplished with the aid of cellulose-digesting microorganisms inhabiting its large intestine, especially a large blind sac opening from it, the cecum. This is a relatively inefficient method of digestion—only 40% or so of food, by weight, is utilized but it does allow the animal to process large quantities of relatively low-nutrient food. The intestine is up to 115 ft (35 m) long and may weigh up to a ton (0.9 tonnes) when full of food, releasing an average of 220 lb (100 kg) of dung per day.

Reproductive biology

Elephant reproduction is slow; a female gives birth only every four to five years or so, and usually to one calf at a time, though twinning occurs in roughly one in 100 births. Growth to adulthood is also a long process. In consequence, a tremendous amount of time and energy is expended in the rearing of the young, a task that falls entirely to the females.

Elephant cows become sexually mature at the age of 12–14, and begin to reproduce soon after that date. Bulls start producing sperm around the same time, but in practice rarely father any calves until they are approaching 30.

Female elephants come into estrus about every 16 weeks, and are sexually receptive for only a day or so during this period, so male and female behavior must be tightly attuned. A male, especially when in musth, will visit female groups, testing for estrus females by touching their vulvas with the tip of his trunk. He then touches his trunk tip on a specialized taste gland, the Jacobson's organ, on the roof of his mouth. It has recently been discovered that the females' urine contains a pheromone indicating that she is in oestrus. She will also signal her readiness by behavioral cues. Copulation begins when the male reaches over the female's shoulder with his trunk from behind. The female exerts some choice in the matter, and may run off even at this stage. Otherwise, the bull mounts, placing most of his weight on his back legs. The penis is Sshaped, up to 3.2 ft (1 m) long, and highly muscular, finding and entering the vulva without pelvic movement. The testes are internal (unusual in mammals) and situated near the kidneys; up to 1 qt (1 l) of ejaculate is produced. The bull will remain with the female for anything from a few hours to a few days, mating with her occasionally and guarding her from the advances of rival males.

Pregnancy lasts about 22 months, and birth, accomplished with the mother squatting or lying, is assisted by other females of the group. The two mammary glands are situated between the front legs (unusual for quadrupedal mammals). Calves suckle until the second or third year or even longer, depending on when the next calf is born. Male calves suckle more frequently than females and, after the first few years, the difference in size between them becomes apparent. Female calves will remain in their family unit for life, eventually taking over its leadership, while males leave at sexual maturity, often aided by increasing impatience of the mother.

In drought years, cows are unlikely to come into oestrus, naturally regulating their reproduction. Otherwise, they can conceive at any time of year, but in seasonal environments, a definite peak has been observed some weeks after the onset of the rains. With a 22-month gestation, this ensures that the calf will be born when rainy-season greening has begun two years later, providing the mother with a rich food supply for lactation.

Conservation status

Elephants are faced with a dual threat to their survival: the destruction of their habitat, and hunting. The former is common to many species; the latter is due to the elephant's possession of a precious commodity: ivory.

Habitat destruction has both reduced the total range of elephants, and has greatly fragmented it within human settlement and agriculture. The principal cause is human population growth, but also activities such as logging for financial gain. Over much of the range, the remaining habitats correspond to national parks, nature reserves, and the like. Many of these fragments retain less than 100 individuals and prospects for their long-term survival are not good. If there is no exchange of individuals with other populations, inbreeding reduces the genetic health of the population. If climatic fluctuations produce a series of stressful years, the population will suffer increased mortality and reduced birth rate, and may not recover. In West Africa through the 1980s, elephant populations in habitat fragments of less than 96 mi² (250 km²) had only a 20% chance of surviving the decade, while those in areas of more than 290 mi² (750 km²) had almost a 100% chance of survival.

The hunting of elephants for meat has been practiced since prehistoric times, but only with the use of firearms has the thirst for ivory posed a threat to the very survival of the species. By 1800, the elephant populations of southern and West Africa had already been seriously depleted. A century later, the trade from Africa alone had increased to 1,100 tons (1,000 tonnes) per year. The 1970s and 1980s proved critical: the total African population fell from an estimated 1.3 million animals in 1979, to just over 400,000 in 1987. Asian elephant populations have also suffered at the hand of humans, both through ivory hunting and the gathering of wild animals for domestic use. The effect of ivory hunting on the two species is somewhat different, since in the African elephant both males and females carry tusks and are hunted, while in the Asian species only the males have ivory. This has led to



An African elephant (*Loxodonta africana*) baby holds the tail of another elephant. Photo by Animals Animals ©Anup Shah. Reproduced by permission.)

a situation in some parts of Asia where the natural female-tomale ratio of 2:1 has risen to anything from 5:1 in the bestprotected areas, to 100:1 in the worst; in the latter cases, the survival of even sizeable populations is threatened because of lowered reproductive rate.

From its foundation in the 1970s, CITES placed Asian elephants on its Appendix I and African elephants on Appendix II. In 1989, however, the African elephant was raised to Appendix I, effectively banning all trade in elephant ivory. The policy worked: ivory prices fell, and many countries reported a drastic reduction in poaching. However, in 1997, some southern African countries with healthy elephant populations won from CITES the permission to sell ivory stocks. The market was stimulated, and in subsequent years, increased poaching has been reported by a number of African countries. Nonetheless, in 2002, CITES agreed to allow further sales of stockpiled ivory by these countries, despite almost universal opposition from conservation organizations. Combating the ivory trade is a complex issue that requires the enforcement not only of bans against hunting, but international action to trace both the organizers of poaching, the middle men, and the ultimate consumers.

The management and protection of elephant habitats is also a major goal, especially in Asia. International support enabling poor countries to maintain existing wildlife reserves, or to create new ones, is crucial. Properly managed ecotourism can be beneficial, as it provides an income underscoring the value of the reserve. Yet small reserves, even when protected, may not support enough animals to give a viable population. Raman Sukumar has suggested that 50 breeding individuals, translating into 125–150 animals, is a minimum goal, with 10 times that number an ideal. One solution to this problem is to create corridors of habitat, allowing animals to migrate between parks, so that populations are effectively merged into one, viable unit.

Elephant-human conflict is a serious issue in some areas. Elephants enter agricultural areas and can destroy the entire crop of a smallholding in a single night. They also damage buildings and annually kill dozens of villagers in Asia. Traditional countermeasures include lighting flares, throwing rocks, employing domestic elephants to chase away the marauders, or digging trenches around fields. The latter are of some use but elephants learn how to fill them with earth or logs. Electric fences are employed by rich landowners, but are too expensive to bound large national parks or small private holdings. Other measures include not planting crops favored by elephants in the area around their habitat, and relocating farms and villages (with compensation paid to the farmers). The latter may also be necessary when extending reserves or creating habitat corridors.

In some African countries, elephant populations in wildlife parks have been held in check by government-approved culling. The stated rationale is to prevent the populations increasing to the point where they turn woodland into grassland, reducing biodiversity, and leading to elephant mortality when drought hits, as happened in Tsavo National Park, Kenya, in the 1960s and 1970s. Opponents counter that culling (sometimes of entire family groups) is inhumane and causes stress to surviving animals; is a temptation for illicit ivory dealing; interferes with natural cycles; and depresses tourism. Possible alternatives include relocating animals to areas of low density and subcutaneous implants of birthcontrol hormones.

Current estimates of world population size are between 34,000 and 54,000 wild Asian elephants, with roughly 13,000–16,000 in captivity. For the African elephant, the latest estimate is between 300,000 and 500,000 animals.

Significance to humans


Elephants, especially in Asia, have a long history of interaction with people, and an important place in many cultures. Ivory carving has been practiced since at least 30,000 years ago, when Palaeolithic people in Europe made tools and ornaments out of mammoth tusk. Ivory is hard, fine-grained, and has an elasticity that makes it excellent for carving: skilled craftspeople can produce objects of great beauty. Countless functional objects have been made throughout history: in recent centuries, piano keys and billiard balls were one of the main uses in the West, and in recent decades, the ornamental "signature seal" of Japan has become a major end-product.

The earliest evidence of elephant domestication is in the third millennium B.C. in the Indus Valley of India. The initial domestication was probably for purposes of traction, tree felling, and portage; this usage continues today in parts of Southeast Asia, although it is declining. Elephants were formerly captured from the wild, either singly in pits, or as family units in stockades; now they are bred and trained from calves. An elephant can recognize and respond to 30 or more commands issued by its *mahout*, or driver.

Soon after their domestication, elephants were pressed into military service. In 326 B.C., the Indian king Porus, with 200 elephants in his army, was famously defeated by Alexander. A typical battle formation of the Vedas included 45 elephants, which were the first to charge, throwing the enemy into disorder and knocking down stockades. Kings and princes hunted from elephant-back, a practice taken over with enthusiasm by European colonizers. In general, elephants came to embody royalty, largely because of the high price of their capture and maintenance.

The elephant also plays a prominent part in the Hindu pantheon. Airavata was the elephant mount of Lord Brahma, creator of the universe. Two elephants were the massive pillars of the world and bore the earth on their enormous heads. Ganesh, the elephant god, is one of the best loved of all Hindu deities: as the Remover of Obstacles and Lord of Beginnings, he is invoked at the start of any undertaking. The worship of Lord Ganesh originated in the third or fourth century A.D. and created a strong ethos against the killing of elephants. In Buddhist countries, especially in Indochina, the very rare white elephant was revered as an incarnation of the Buddha; when captured, it was ministered to with the utmost care.

The comparative rarity of domestication in African elephants appears to be for human cultural reasons rather than any innate inability of the species to be domesticated. The Carthaginians fought the Romans with them, and Hannibal's famous crossing of the Alps was probably with the African species. In modern times, Belgian colonizers domesticated elephants for traction and other uses in Central Africa.



P. Ferrer @ 2003

1. African elephant (Loxodonta africana); 2. Asian elephant (Elephas maximus). (Illustration by Patricia Ferrer)

Species accounts

Asian elephant

Elephas maximus

SUBFAMILY

Elephantinae

TAXONOMY

Elephas maximus Linnaeus, 1758, Sri Lanka.

OTHER COMMON NAMES

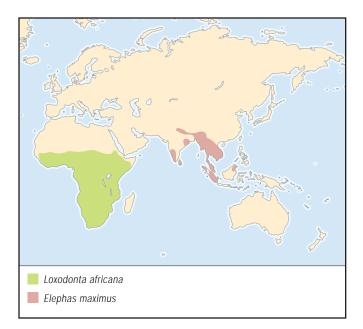
English: Indian elephant; French: Eléphant d'Asie, eléphant asiatique; German: Asiatische Elefant; Spanish: Elefante asiático.

PHYSICAL CHARACTERISTICS

Weight 3.3-5.5 T (3-5 t), shoulder height 6.6-9.8 ft (2-3 m), back convex, high double head domes, ears smaller than African species, fold forwards at top, one finger at tip of trunk. Pigment loss with age, resulting in pink speckling of the ears and eventually of the face and trunk: particularly noticeable in *E. m. maximus* of Sri Lanka. Hairier than African species. Only males bear tusks, although females frequently possess tiny tusks called "tushes," which can just be seen protruding form the lip, especially when the trunk is raised. A percentage (currently increasing) of males congenitally lack tusks: known as "mukhnas," these animals are thought to compensate by being especially strongly-built, especially in the upper trunk region.

DISTRIBUTION

Principally in Burma, Cambodia, India, Indonesia (Sumatra), Laos, Malaysia, Sri Lanka, Thailand, and Vietnam, with small populations (fewer than 500 individuals) in Bangladesh, Bhutan, southwest China, Indonesia (Kalimantan), and Nepal. About half the world population is in India, and half of that in the southwest of the country. The principal characteristic of the global distribution is its fragmentation.



HABITAT

Wet evergreen forest, montane evergreen forest and grassland, semi-evergreen forest, moist deciduous forest, dry deciduous forest, savanna woodland, bamboo forest, dry scrub, and swampy floodplain grassland.

BEHAVIOR

May spend as much as 18–20 hours a day feeding. Very social, with a matriarchal structure: the oldest female is instrumental in deciding the group's movements. There is a dominance hierarchy among bulls; they tend to be solitary. This species is not territorial.

FEEDING ECOLOGY AND DIET

Adult food consumption is 220–440 lb (100–200 kg) per day. In mixed habitats, averaged over the season, approximately 50/50 browse and graze taken. Molars with greater number of enamel ridges than African elephant.

REPRODUCTIVE BIOLOGY

Pregnancy slightly less than 22 months; birth weight 198 lb (90 kg). Courtship behavior includes female standing face to face and intertwining trunks with the male. Males are competitive.

CONSERVATION STATUS

Listed as Endangered by the IUCN, and on Appendix I of CITES.

SIGNIFICANCE TO HUMANS

Highly important in cultures of southern Asia. Revered in religion, though captured for domestic work and warfare. ◆

African elephant

Loxodonta africana

SUBFAMILY Elephantinae

Elephantina

TAXONOMY

Loxodonta africana (Blumenbach, 1797), Orange River, South Africa. Two subspecies.

OTHER COMMON NAMES

French: Eléphant d'Afrique, eléphant africain; German: Der Afrikanische Elefant; Spanish: Elefante Africano.

PHYSICAL CHARACTERISTICS

L. a. africana: weight 4.4-7.7 T (4-7 t), shoulder height 8.2-13 ft (2.5-4 m), back concave; *L. a. cyclotis*: weight 2.2-4.4 T (2-4 t), shoulder height 6-9.8 ft (1.8-3 m), back straighter. Head less high than Asian species and single domed, ears larger and fold back at top, two fingers at end of trunk. Both sexes possess tusks, those of the female being relatively smaller.

DISTRIBUTION

Occurs in about 35 African states. In West Africa, only thinly scattered, small populations remain, mostly *L. a. cyclotis*; northernmost Sahel population (Mali) probably a western extension of *L. a. africana*. Central African rainforests: still substantial, largely continuous, populations of *L. a. cyclotis*. East and southern African savannas down to northernmost Namibia,

Botswana, Zimbabwe, and South Africa (with large hole in central Angola and neighboring areas): L. a. africana.

HABITAT

L. a. africana: woodland, shrub and tree savanna, floodplain grassland, and desert; *L. a. cyclotis*: evergreen rainforest, moist semi-deciduous forest, woodland, and forest/grassland margins.

BEHAVIOR

L. a. africana, at least historically, had a tendency to aggregate in large herds, especially for seasonal migration. Social matriarchal society.

FEEDING ECOLOGY AND DIET

Daily adult food consumption 220–660 lb (100–300 kg). Molar teeth with fewer, lozenge-shaped enamel bands.

REPRODUCTIVE BIOLOGY

Female signals oestrus by a special walk, with the head held high while looking back over her shoulder, as well as loud vocalizations. In courtship, female's movements include spinning round and leading the male on a mock chase. Males are competitive. Gestation period is 22 months. Birth weight 265 lb (120 kg).

CONSERVATION STATUS

Listed as Endangered by the IUCN, and on CITES Appendix I, except some southern African countries; moved to Appendix II in 2002.

SIGNIFICANCE TO HUMANS

Hunted for meat and ivory. Rarely domesticated. ♦

Resources

Books

- Buss, Irven O. Elephant Life: Fifteen Years of High Population Density. Ames IA: Iowa State University Press, 1990.
- Delort, Robert. *The Life and Lore of the Elephant*. London: Thames and Hudson; New York: Harry N. Abrams, 1992.
- Eltringham, S.K., ed. *The Illustrated Encyclopaedia of Elephants*. New York: Crescent Books, 1991.
- Lister, Adrian, and Paul Bahn. *Mammoths: Giants of the Ice Age.* London: Marshall Editions, 2000.
- Moss, Cynthia. Elephant Memories: Thirteen Years in the Life of an Elephant Family. University of Chicago Press, 2000.
- Payne, Katy. Silent Thunder: The Hidden Voice of Elephants. Phoenix: Wiedenfeld and Nicholson, 1999.
- Shoshani, Jeheskel, and Pascal Tassy, eds. *The Proboscidea: Evolution and Palaeoecology of Elephants and their Relatives.* Oxford: Oxford University Press, 1996.
- Shoshani, Jeheskel, ed. *Elephants*. London: Simon & Schuster, 1992.

Periodicals

Eggert, Lori S., et al. "The Evolution and Phylogeography of the African Elephant Inferred from Mitochondrial DNA Sequence and Nuclear Microsatellite markers." *Proceedings* of the Royal Society of London B 269 (2002): 1993–2006.

- Fleischer, Robert C., et al. "Phylogeography of the Asian Elephant (*Elephas maximus*) Based on Mitochondrial DNA." *Evolution* 55 (2001): 1882–1892.
- Grubb, Peter, et al. "Living African Elephants Belong to Two Species: *Loxodonta africana* (Blumenbach, 1797) and *Loxodonta cyclotis* (Matschie, 1900)." *Elephant* 2, no.4 (2000): 1–4.
- Maglio, Vincent J. "Origin and Evolution of the Elephantidae." *Transactions of the American Philosophical Society* 63, no. 2 (1973): 1–149.
- Thomas, M. G., et al. "Molecular and Morphological Evidence on the Phylogeny of the Elephantidae." *Proceedings of the Royal Society of London* B 267 (2000): 2493–2500.

Other

Elephant Information Repository. http://elephant.elehost.com

- African Elephant Specialist Group (AfESG) of the IUCN. http://iucn.org/themes/ssc/sgs/afesgs
- African Elephant (*Loxodonta africana*). Eleventh Meeting of the Conference of Parties to CITES. Nairobi, 10–20 April 2000. http://www.panda.org/resources/publications/species/cites/fs_afeleph.html
- Elefriends Campaign. Born Free Foundation. http://www.bornfree.org.uk/elefriends

Adrian Lister

O Hyracoidea Hyraxes (Procaviidae)

Distribution Southwest and northeast Africa, Sinai to Lebanon, and southeast Arabian Peninsula

Class Mammalia Order Hyracoidea Family Procaviidae Number of families 1

Thumbnail description

Hyraxes are small- to medium-sized herbivores, with short legs, a rudimentary tail, and round ears

Size

Head-body length 17-21 in (44-54 cm); weight 4-12 lb (1.8-5.4 kg)

Number of genera, species 3 genera; 5–11 species

Habitat

Forests, woodlands, and rock boulders in vegetation zones from arid to alpine

Conservation status Vulnerable: 3 species

Evolution and systematics

Hyraxes were probably the most important medium-sized grazing and browsing ungulates in Africa, as investigations on the 40-million-year-old fossil beds in the Fayûm, Egypt, have shown. During this period, there were at least six genera, ranging in size from that of contemporary hyraxes to that of a hippopotamus. During the Miocene (about 25 million years ago [mya]), at the time of the first radiation of the bovids, hyrax diversity was greatly reduced, with species persisting only among rocks and in trees—habitats that were not invaded by bovids.

Fossil and morphological evidence shows that hyraxes share many features with elephants and seacows. Recent research using mitochondrial DNA provides additional support for the association of the paenungulates (elephants, hyraxes, and seacows), which, together with sengis (elephant shrews), aardvarks, tenrecs, and golden moles, are called the Afrotheria, a supraordinal grouping of mammals whose radiation is rooted in Africa. Contemporary hyraxes retain several primitive features, notably the feeding mechanism, which involves cropping with the molars instead of the incisors as with most modern hoofed mammals, imperfect endothermy, and short legs and feet.

Hyraxes are members of the order Hyracoidea, family Procaviidae. Three living genera contain five species superficially similar in size and appearance. The word hyrax derives from the Greek word *byrak*, which means shrew.

The genus *Procavia* contains two extinct and one living species (*Procavia capensis*) of Africa and southwest Asia. However, several authors have described four species for this genus: Cape hyrax (*P. capensis*), Abyssinian hyrax (*P. habessinica*), Johnston's hyrax (*P. johnstoni*), and western hyrax (*P. ruficeps*), while Bothma, in 1966, added a fifth species, the Kaokoveld hyrax (*P. welwitschii*). More recent studies on the geographic variation in mitochondrial DNA in South Africa indicate that at least two species in what conventionally has been regarded as *P. capensis*. Therefore, the monospecificity of the genus *Pro-*



Foot comparison of hyrax (top) and elephant (bottom). (Illustration by Jarrod Erdody)

cavia by Olds and Shoshani in 1982 is debatable and only further research on the genetics will provide clarification.

For the bush hyrax, genus *Heterohyrax*, a single species (*H. brucei*) and 25 subspecies have been described though some consider *H. atineae* and *H chapini* as separate species.

Tree hyraxes in the genus *Dendrobyrax* include three living species endemic to Africa: western tree hyrax (*D. dorsalis*), southern tree hyrax (*D. arboreus*), and eastern tree hyrax (*D. validus*).

As for rock hyraxes, the species level classification for bush and tree hyraxes is still uncertain; there may be more species than currently accepted. Further research on their anatomy, genetics, behavior, and bioacoustics is necessary.

Physical characteristics

Hyraxes are small- to medium-sized herbivores, with short legs, a rudimentary tail, and round ears. They have a rabbitlike appearance, hence the vernacular name, rock rabbit. Males and females are approximately the same size. The average size of the adult rock hyrax varies greatly across Africa, and it seems to be closely linked to precipitation. The odd appearance of the hyrax has caused some confusion. Their superficial similarity to rodents led Storr, in 1780, to mistakenly link them with guinea pigs of the genus *Cavia*, and he thus gave them the family name of Procaviidae, or "before the guinea pigs." Later, the mistake was discovered and the group was given the equally misleading name of hyrax, which means "shrew mouse."

The feet have rubbery pads containing numerous sweat glands, and are ill equipped for digging. The feet sweat while

the animal is running, which greatly enhances its climbing ability. Bush and tree hyraxes are very are agile climbers and good jumpers; they can ascend a smooth tree trunk up to 20 in (50 cm) in diameter. Feet are flexible and can be turned sole upwards. The forefoot has four digits, while the hindfoot has three. All digits have flat, hoof-like nails, except for the second digit of the hind foot, which has a long, curved claw for grooming.

Species living in arid and warm zones have short fur, but tree hyraxes and species in alpine areas have thick, soft fur. The pelage is dense, with short, thick underfur, and black guard hairs (tactile hairs or vibrissae) up to 1.2 in (30 mm) long are widely distributed over their bodies, probably for orientation in dark fissures and holes. Vibrissae are evident on the snout, above the eyes, under the chin, along the back and sides, on the abdomen, and on fore- and hind limbs.

A dorsal gland lies beneath a raised patch of skin approximately 0.6 in (1.5 cm) long that is surrounded by the dorsal spot of erectile hairs. These hairs are erected during mating behavior, when animals are aroused, and may function as an alarm or threat signal to other hyraxes. The gland in sexually active, mature adults consists of lobules of glandular tissue, is odiferous, and may function in mating and recognition of the mother by young. During courtship, the male erects the hairs of the dorsal spot, exposing the dorsal gland. This probably provides olfactory stimulation and allows dissemination of scent that may communicate the identity and status of the individual. The erectile hairs around the dorsal gland is a light cream to yellow-colored circle of hairs in all species, with the exception of the rock hyrax of southern Africa, in which it is not conspicuous.

Coat color of rock hyrax is light to dark brown. Bush hyraxes have a light gray to brown fur, ventral color is white or creamy, in distinct contrast to the sides, back, head, and rump. Eyebrows are strikingly white to creamy and conspicuous at a distance. In tree hyraxes, the coat is thick, coarse, dark brown, gray-brown, or black, and with scattered lighter yellowish hairs. *D. dorsalis* can be distinguished from other members of the genus by a shorter, coarser hair, longer dorsal patch, naked rostrum, and white spot beneath the chin.

Eyes are bulging, the head is flat dorsally, and the muzzle is skunk-like. A pair of upper incisors is tusk-like, ridged, or triangular in cross-section in males. The faces of these incisors are rounded in females. A space (diastema) 0.39–0.47 in (10–12 mm) long in adults precedes the molar teeth that bear transverse cusps adapted for a herbivorous diet.

The pupil of the eye houses a shield (umbraculum) that allows a basking individual to stare into the sun to detect aerial predators.

The digestive system is complex, with three separate areas of microbial fermentation for the food: the fore stomach, the caecum, and the paired colonic appendages.

Body temperature typically ranges from 95 to 98.6° F (35–37°C), but fluctuates up to 12° F (7°C) with air temperature. At air temperatures above 77° F (25°C) body tempera-

ture is maintained by evaporative water loss from the nostrils, soles of the feet, panting, salivating, and grooming. Little free water is consumed because of the low metabolic rate, low urine volume, and thermal lability.

Hyraxes conserve energy by having a low metabolic rate and a labile body temperature. The metabolic rate is 30% lower than that predicted on a weight basis, while the labile body temperature suggests a strategy adopted by larger animals such as an eland. The labile body temperature is activated by acclimatization and not by a rhythmic daily drop in body temperature.

As hyraxes have the habit of urinating in the same place, crystallized calcium carbonate forms deposits that whiten the cliff faces below latrines. The precipitated calcium oxylate where urine soaked through the dung heaps and then crystallized where it seeped out was used as medicine (hyraceum) by several South African tribes and by European settlers.

Testes are permanently abdominal and the uterus is duplex. Average distance between anus and penis is 3.1 in (8 cm) in bush hyraxes, 1.3 in (3.5 cm) in rock hyraxes, and 0.7 in (2 cm) in tree hyraxes. Anatomy of the bush hyrax penis is complex, and the penis measures less than 2.3 in (6 cm) when fully erected.

Female rock and bush hyraxes have one pair of pectoral and two pairs of inguinal mammae. Some tree hyraxes have the same number, while other subspecies have one pair pectoral and one pair inguinal.

Individuals dust-bathe to remove external parasites. In addition to the modified claw on the second digit of the hind foot, the four lower incisors are comb-like for grooming the fur.

The adult males of all three genera produce distinctive and loud calls (territorial calls), which can be used as a simple and confident method of locating and recognizing different species. In the tree hyrax, the differences in the characteristics of calls can even be used to differentiate between subspecies.

Ears are small and rounded and may be tipped with white. The tail does not extend past end of body.

Distribution

Hyraxes are endemic to Africa with the exception of bush hyrax found in Sinai and the rock hyrax from Lebanon to Saudi Arabia. Rock and bush hyraxes are dependent on the presence of suitable refuges in rocky outcrops (kopjes), piles of large boulders, and cliffs. These rock outcrops can provide a constant, moderate temperature 62.6–77°F (17–25°C) and humidity (32–40%), and protection from fire.

Rock hyraxes live in a wide range of habitats, from arid deserts to rainforests, and from sea level to the alpine zone of Mt. Kenya (10,500–13,800 ft [3,200–4,200 m]). Bush hyrax is found in parts of north and northeast Africa and the Sinai, east and south from Egypt to South Africa, and from Namibia to Congo. *H. b. antineae* is isolated in Algeria.



Bush hyraxes (*Heterohyrax brucei*) with young, in Wankie National Park, Zimbabwe. (Photo by Animals Animals ©Bertram G. Murray, Jr. Reproduced by permission.)

Tree hyraxes are found in arboreal habitats, but in the alpine areas (up to 14,763 ft [4,500 m]) of the Ruwenzori Mountains in Uganda and Congo, they are also rock dwellers. The eastern tree hyrax (*D. validus*) might be the earliest type of forestliving tree hyrax, being a member of the primitive fauna and flora of the islands of Zanzibar and Pemba in East Africa.

Habitat

Hyraxes adapt to any shelter that provides adequate protection from predators and the elements. Their occurrence, distribution, and numbers depend upon a combination of several abiotic factors such as rainfall and availability of holes and hiding places and biotic factors such as interspecific and intraspecific competition for food, predation, and parasites.

Rock hyraxes are dependent on the presence of suitable refuges in mountain cliffs and rocky outcrops. In several parts of Africa, bush and rock hyraxes occur together and live in close associations. For example, in the Serengeti National Park, rock and bush hyraxes are the most important resident herbivores of the kopjes (rock outcrops). Their numbers depend on the size of the kopje. The population density of rock hyraxes range 5-56 individuals, for bush hyraxes from 20-81 animals per 2.5 ac (1 ha) of kopje, and group size varies 5-34 for the former and 2-26 for the latter. In the Matobo National Park in Zimbabwe, density of P. capensis was estimated at 0.5-1.1 individuals/2.5 ac (1 ha) (1.2-2.6/2.5 ac [ha] of kopje) over a five-year period. This population consisted of 19.4-27.5% juveniles, 7.2-13.1% sub-adults, and 62.9-73.7% adults. Juvenile mortality was estimated at 52.4-61.3%.

These long-term observations have shown that in the Serengeti and Matobo, hyrax populations fluctuate and small colonies are prone to extinction.



Rock hyraxes (*Procavia capensis*) live in colonies of about 50 in natural crevices of rocks or bolders. (Photo by David M. Maylen III. Reproduced by permission.)

In Karoo National Park in South Africa, a strong link between drought and increased predation seems to be the causative agents for hyrax decline. The erratic rainfall is directly responsible for annual variation in hyrax recruitment, and thus population structure. This relationship may have been more responsible for irregularities in the age distribution than the variable mortality, which can affect all age classes. As rainfall precedes the birth season, it shows a close relationship with recruitment. Recent rains have an effect on the moisture of vegetation, and thus on the quality and quantity of milk of lactating females.

Tree hyraxes are found in moist forests, moist savannas, riverine vegetation, and montane habitats. At higher elevations, they can live among rock formations and are partly diurnal. Individuals maintain territories, but population densities and structure are poorly known. In the Mau Forest in Kenya, the density of *D. arboreus* varied between 1.3–6.2 animals/2.5 ac (1 ha), depending on the type of forest. In Mt. Kilimanjaro, the density of *D. validus* at three different sites was of 13, 23, and 70 animals/2.5 ac (ha).

External parasites such as ticks, lice, mites, and fleas, and internal parasites such as nematodes, cestodes, and anthrax play a role in hyrax mortality. In the Serengeti, the sarcoptic mite, that causes mange, is an important cause of mortality for rock hyraxes. In West Africa, tree hyraxes have been found to have nematode parasites (*Crossophorus collaris, Libyostrongylus alberti, Hoplodontophorus flagellum*, and *Theileriana brachylaima*).

The most important avian predator for rock and bush hyraxes in certain parts of Africa is the black, or Verreaux's, eagle (*Aquila verreauxii*), which feeds almost exclusively on hyraxes. This eagle preys on hyrax despite low availability. They remove substantial numbers, limit their population growth, and exert hard selection on adult hyraxes as observed in Karoo National Park. Other predators are martial and tawny eagles, leopards, lions, jackals, spotted hyena, and several snake species. In South Africa, the caracal is the second most important predator of hyrax, which can comprise more than 50% of its food. Predators of the tree hyrax are the African crowned eagles (*Stephanoaetus coronatus*), leopards (*Panthera pardus*), and possibly also larger eagle owls (*Bubo* spp.) or hawk-eagles (*Hieraaetus* spp.). Chimpanzees have also been documented capturing and killing adult *D. dorsalis*, but have not been seen to eat them.

Behavior

Rock and bush hyraxes are diurnal and gregarious, but tree hyraxes are mainly nocturnal and usually solitary, although groups of two to three animals can be found.

The basic social unit of rock and bush hyraxes is a cohesive and stable polygynous harem, with a territorial adult male, up to 17 adult females, and juveniles. The territorial male repels all intruding males from an area largely encompassing the females' core area. The adult sex ratio is skewed in favor of females, but the sex ratio of newborns is 1:1.

In the Serengeti bush hyraxes, there are four classes of mature males: territorial, peripheral, and early and late dispersers. Territorial males are the most dominant. Their aggressive behavior toward other adult males escalates in the mating season when the weight of their testes increases 20-fold. These males monopolize receptive females and show a preference for copulating with females over 28 months of age. A territorial male monopolizes "his" female group year round and repels other males from sleeping holes, basking places, and feeding areas. Males can fight to the death, although this is quite rare. While his group members feed, a territorial male will often stand guard on a high rock and be the first to call in case of danger. Males utter the territorial call all year round.



A young rock hyrax (*Procavia capensis*). (Photo by Ann & Steve Toon Wildlife Photography. Reproduced by permission.)



A tree hyrax (*Dendrohyrax arboreus*) in the Serengeti National Park in Tanzania. (Photo by Animals Animals ©Bruce Davidson. Reproduced by permission.)

Peripheral males are those unable to settle on small kopjes, but on large kopjes can occupy areas on the periphery of the territorial males' territories. They are solitary, and the highest ranking among them takes over a female group when a territorial male disappears. These males show no seasonality in aggression, but call only in the mating season. Most of their mating attempts and copulations are with females younger than 28 months. The majority of juvenile malesthe early dispersers-leave their birth sites at 16-24 months old, soon after reaching sexual maturity. The late dispersers leave a year later, but before they are 30 months old. Before leaving their birth sites, both early and late dispersers have ranges that overlap their mothers' home ranges. They disperse in the mating season to become peripheral males. Almost no threat, submissive, or fleeing behavior has been observed between territorial males and late dispersers.

Larger kopjes may support several family groups, each occupying a traditional range. The females' home ranges are not defended and may overlap. Rarely, an adult female from outside a group will be incorporated into the family group. In the bush hyrax, these immigrants are responsible for bringing new alleles into local populations, preventing inbreeding, and consequently reduce the risk of local extinction.

Individuals of rock and bush hyraxes were observed to disperse over a distance of at least 1.2 mi (2 km). However, the further a dispersing animal has to travel across the open grass plains, where there is little cover and few hiding places, the greater are its chances of death, either through predation or as a result of its inability to cope with temperature stress. First results on DNA analysis of rock hyraxes in the Serengeti show almost no genetic variation between colonies.

Body temperature is maintained mainly by gregarious huddling, long periods of inactivity, and basking. Although their Where both species live together, they huddle together in the early mornings after spending the night in the same holes. They also use the same urination and defecation sites. Parturition tends to be synchronous, and the two species cooperate. Newborns are greeted and sniffed intensively by members of both species, and they form a nursery group and play together. Most of their vocalizations are also similar. However, bush and rock hyraxes do differ in key behavior patterns. They do not interbreed because their mating behavior is different, and they have different reproductive anatomy. The male territorial call, which might function as a "keep out" sign, is also different. Finally, the bush hyrax browses on leaves, but the rock hyrax feeds mainly on grass. The latter is probably the main factor that allows both species to live together.

Tree hyraxes live primarily solitary, but groups of two and three can be found (likely mother and sub-adult young). They have small home ranges, with each defended male territory overlapping those of several smaller female ranges. Individuals in captivity rubbed dorsal glands, probably used in the wild to mark territory boundaries and individual identification. Individuals use latrines, defecating repeatedly at the bases of trees. Largely inactive, they emerge regularly at dusk and have another period of activity before daylight. Tree hyraxes produce loud and distinct calls, characterized by long cries, repeated between 22 and 42 times at gradually increasing amplitude and intervals, reaching a loud crescendo at the end. They call throughout the night, but with marked peaks in late evening and early morning corresponding with the activity patterns. They are also heard to call during the day, normally after being disturbed.



A rock hyrax (*Procavia capensis*) in its rock crevice home. (Photo by Animals Animals ©Werner Layer. Reproduced by permission.)



Young tree hyrax (*Dendrohyrax arboreus*) emerging from nest in Democratic Republic of the Congo (Zaire). (Photo by Animals Animals ©Bruce Davidson. Reproduced by permission.)

Feeding ecology and diet

Hyraxes are herbivorous, consuming mostly leaves, twigs, fruit, and bark. Hyraxes do not ruminate. Their gut is complex, with three separate areas of microbial digestion, and their ability to digest fiber efficiently is similar to that of ruminants. Their efficient kidneys allow them to exist on minimal moisture intake. In addition, they have a high capacity for concentrating urea and electrolytes and excreting large amounts of undissolved calcium carbonate.

Rock hyraxes in the Serengeti were observed feeding on 79 plant species. The animals have a high seasonal adaptability: in the wet season, they showed a high preference for grasses (78%), but in the dry season when grasses became parched and poor in quality, they browsed (57%) extensively, and more or less in proportion to the foliage density of each vegetation class. As rock hyraxes feed mainly on grass, which is a relatively coarse material because of phytoliths (plant opal), their molars and premolars are hypsodont, i.e., they have high crowns with relatively shorter roots.

Bush and tree hyraxes are obligate browsers. In the Serengeti, bush hyraxes were observed feeding on 64 plant

species, but two to 11 species formed 90% of the animal's staple diet. They browsed leaves, buds, flowers, and fruits of trees, bushes, and herbs predominantly in the wet (81%) and dry (92%) season. Browse material is softer than grass. This difference is shown in the brachydont dentition (short crowns with relatively long roots) of bush and tree hyraxes.

Examination of ¹³C:¹²C ratios of carbonate and collagen fractions of bone and microwear patterns of the molariform teeth confirmed that the bush hyrax is a browser and the rock hyrax switches between grazing and browsing.

Most feeding occurs between 7:30 and 11 A.M. and 3:30 and 6 P.M., but occasionally to 9 P.M. Individuals may feed alone or in a group. Group feeding can occur up to 164 ft (50 m) from the center of the colony, although casual feeding rarely occurs at distances greater than 65.6 ft (20 m) from the den site. Feeding bouts average 20 minutes and last no longer than 35 minutes. Individuals can climb vertical trunks of trees and balance on thin branches to strip the vegetation of leaves.


Territorial male rock and bush hyraxes usually show sentinel behavior by sitting on a high rock or tree branch while the family is group feeding. This is the time when hyraxes are most vulnerable to predation because they venture furthest from shelter. The guarding animals are often the first to give a warning or alarm call in case of a sudden danger, whereupon the feeding animals take cover immediately. At group feeding times, individuals of both species may guard simultaneously; the warning or alarm call of either species is acted upon by all animals.

Reproductive biology

Females have six pairs of teats, one pair pectoral and two pairs inguinal. Females become receptive once a year, and a peak in births seems to coincide with rainfall. Before mating, a bush hyrax male emits a shrill cry while approaching the female, and she erects her dorsal spot hairs. The male sniffs the female's vulva, rests his chin on her rump, then slides onto her back as he makes thrusting movements followed by in-



A rock hyrax (*Procavia capensis*) foraging near burrow in Kenya, Africa. (Photo by Animals Animals ©Joe Mc Donald. Reproduced by permission.)



A rock hyrax (*Procavia capensis*) colony sunning in Tsitsikanna National Park, South Africa. (Photo by Animals Animals ©Anthony Bannister. Reproduced by permission.)

tromission in three to five minutes. A second copulation may occur in one to three hours.

Territorial bush hyrax males copulate more often than peripheral males and mate preferentially with females younger than 28 months of age. Peripheral males exhibit a dominance hierarchy and mate more often with young females in a polygynous system.

Gestation is between 26 and 30 weeks. Within a family group, the pregnant females all give birth within a period of about three weeks. The number of young per female bush hyraxes ranges from one to three, and in rock hyraxes from one to four. In tree hyraxes, one to two young are born. Litter size is smaller in *Dendrohyrax* than other hyrax genera. In southern Africa, a female rock hyrax with six embryos has been collected. Numbers depend on the size (age) of the mother; first breeders have only one to two.

The young are precocial, being fully developed at birth, and weigh 6.35–13.4 oz (180–380 g). Mothers suckle only their own as the young assume a strict teat order. Weaning occurs at one to five months, and both sexes reach sexual maturity at about 16–17 months of age. Upon sexual maturity, females usually join the adult female group, while males disperse before they reach

Grzimek's Animal Life Encyclopedia

30 months. Adult females live significantly longer than adult males and may reach an age of more than 11 years.

A study on shot samples in the Karoo indicated a relatively high incidence of adult males in the study population, which appears to be an effect of drought. Rock hyrax males pre dominated in age classes that were born during dry conditions, while females predominated in age classes born during wet conditions. This difference might be due to late fetal reabsorption or mummification in the uterus. The ability to reabsorb fetuses at a late stage would be highly adaptive for hyraxes in an unpredictable environment.

Play behavior of the young consists of nipping, biting, climbing, pushing, fighting, chasing, and mounting. When rock and bush hyraxes live together, young of both species will play. Young in nurseries are attended by their own mothers, mothers of other young, non-maternal conspecifics, or even individuals from the other species.

In tree hyrax, both mating and birth peaks tend to coincide with the dry season, but offspring may be born throughout the year. Females excrete cinnamon-smelling oil from their dorsal gland prior to mating. Young reach sexual maturity around 16 months of age. Lifespan is poorly known, although captive animals have been reported to live up to 12 years.



A rock hyrax (Procavia capensis) family in Kyle National Park, Zimbabwe, Africa. (Photo by Animals Animals ©Bertram G. Murray, Jr. Reproduced by permission.)

Conservation status

Dendrobyrax validus, Heterobyrax antinea, and H. chapini are currently categorized as Vulnerable in the IUCN Red List. Others have no special status for IUCN, CITES, or U.S. ESA. All three of the tree hyrax species are probably sensitive to habitat degradation, as they are mainly confined to primary forests in Africa. They are killed for their fur and for food, but apparently are widespread and common in large forest tracks. According to the African Mammals Database, only about 6% of geographical range of *D. dorsalis* is protected. *D. validus* is heavily hunted for its fur in the forest belt around Mt. Kilimanjaro.

Significance to humans


The rock hyrax is mentioned several times in the Bible: Solomon says they are "wise" (Proverbs 30:26) because "the conies are a feeble folk, yet they make their houses in the rocks." And, "The high mountains are for the wild goats; the rocks are a refuge for the conies" (Psalms 104:18).

In Phoenician and Hebrew, hyraxes are known as *shaphan*, meaning "the hidden one." Some 3,000 years ago, Phoenician seamen explored the Mediterranean, sailing westward from their homeland on the coast of Syria. They found land where they saw small mammals, which they thought were hyraxes, and so they called the place "I-shaphan-im"—Island of the Hyrax. The Romans later modified the island's name to Hispania.

Several African tribes hunt, snare, or trap hyrax as a food source and for the skin. The Hadza or Watindiga, a Bushman tribe in Tanzania, hunt rock and bush hyraxes. Hadza boys catch a newborn hyrax and, when caused some pain, the young animal emits a loud bird-like chirrup distress call, which incites adult females and males to leave the safe holes or cracks to help and are then shot with arrows. The most common principle for catching D. arboreus in the Mau Forest in Kenya was to dislodge the animals from the trees and then kill them on the ground. The meat is eaten and the skin collected. It is estimated that the total off-take for the southwest Mau area per year is 16,000 hyraxes, representing about a quarter of the annual population increment. In the forest belt around Mt. Kilimanjaro, the eastern tree hyrax is heavily hunted for its skin; 48 animals yield one rug.

The forest dwelling people of the southwest Mau use tree hyrax in the traditional medicine as a means of prevention and to cure a number of ailments. The principal medicinal use was to cure deep coughing by drinking the ash of burnt hairs mixed with water or honey. In rituals, hyrax also played a role. Some clans traditionally bless their newborn babies by wrapping them in hyrax skins to ensure good health. Hyraxes are also regarded as an omen.

In Kenya and Ethiopia, rock and tree hyraxes might be an important reservoir for the parasitic disease cutaneous leishmaniasis, which can also affect humans.



1. Eastern tree hyrax (*Dendrohyrax validus*); 2. Southern tree hyrax (*Dendrohyrax arboreus*); 3. Bush hyrax (*Heterohyrax brucei*); 4. Western tree hyrax (*Dendrohyrax dorsalis*); 5. Rock hyrax (*Procavia capensis*). (Illustration by Joseph E. Trumpey)

Species accounts

Southern tree hyrax

Dendrohyrax arboreus

TAXONOMY

Dendrobyrax arboreus (A. Smith, 1827), Cape of Good Hope, South Africa. Eight subspecies have been described.

OTHER COMMON NAMES

English: Tree dassie; French: Daman d'arbre; German: Baumschliefer; Spanish: Daman de árbol.

PHYSICAL CHARACTERISTICS

Head and body length 12.5–24 in (32–60 cm); weight 3.7–9.9 lb (1.7–4.5 kg). Males and females are approximately the same size. Coat is long, soft, and dark brown; dorsal spot light to dark yellow, from 0.9–1.2 in (23–30 mm) long. Number of mammae variable. Longevity over 10 years.

DISTRIBUTION

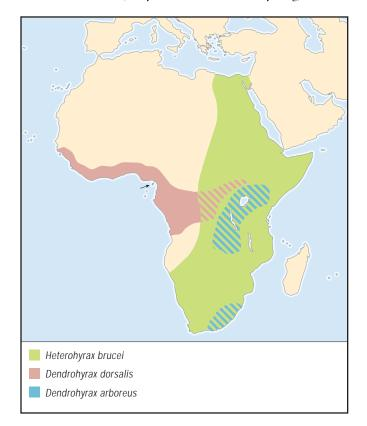
Found in the evergreen forests of the eastern Cape Province and the Natal midlands of South Africa; northwestern Zambia; northeastern and eastern Zambia; eastern Congo; northwestern Tanzania; Burundi and Rwanda; western Uganda; central and southern Kenya.

HABITAT

Evergreen forests up to about 13,500 ft (4,500 m). In the Ruwenzori, they live also among rock boulders.

BEHAVIOR

Nocturnal and live primarily solitary, but groups of two and three can be found (likely mother and subadult young). Indi-



viduals maintain territories, but population densities and structure poorly known.

FEEDING ECOLOGY AND DIET

Herbivorous, browsing leaves, buds, twigs, fruits from forbs and trees all year-round.

REPRODUCTIVE BIOLOGY

Not well known. Gestation: 220–240 days; one to two young per female.

CONSERVATION STATUS

Not threatened.

SIGNIFICANCE TO HUMANS

Certain African tribes hunt hyrax as a source of food, to collect skins, and as medicine. For some tribes it is also important in their spiritual traditions. \blacklozenge

Western tree hyrax

Dendrohyrax dorsalis

TAXONOMY

Dendrobyrax dorsalis (Fraser, 1854), Bioko, Equatorial Guinea. Six subspecies have been described.

OTHER COMMON NAMES

English: Tree dassie; French: Daman d'arbre; German: Baumschliefer; Spanish: Daman de árbol.

PHYSICAL CHARACTERISTICS

Head and body length 12.5–24 in (32–60 cm); weight 3.7–9.9 lb (1.7–4.5 kg). Males and females are approximately the same size. Coat is long, soft, and dark brown; dorsal spot light to dark yellow, from 1.6 to 2.9 in (40–75 mm) long. One pair of inguinal mammae only.

DISTRIBUTION

Found on Fernando Po; the West African coastal forests from Gambia to Angola; central and northeastern Congo, and northern Uganda.

HABITAT

Found in moist forests up to about 12,000 ft (3,650 m), moist savannas, and montane habitats.

BEHAVIOR

Nocturnal and live primarily solitary, but groups of two and three can be found (likely mother and subadult young). Individuals maintain territories, but population densities and structure poorly known.

FEEDING ECOLOGY AND DIET

Herbivorous, browsing leaves, buds, twigs, fruits from forbs and trees all year-round.

REPRODUCTIVE BIOLOGY

In the tree hyrax both mating and birth peaks tend to coincide with the dry season, but offspring may be born throughout the year. Gestation: 220–240 days; one to two young per female. **CONSERVATION STATUS** Not threatened.

SIGNIFICANCE TO HUMANS

Certain African tribes hunt hyrax for food and for their skin. •

Eastern tree hyrax

Dendrobyrax validus

TAXONOMY

Dendrobyrax validus True, 1890, Mt. Kilimanjaro, Tanzania. Two subspecies have been described: D. v. validus on the continent and D. v. neumanni on the islands of Pemba, Zanzibar and Tumbatu.

OTHER COMMON NAMES

English: Tree dassie; French: Daman d'arbre; German: Baumschliefer; Spanish: Daman de árbol; Kiswahili: Perere.

PHYSICAL CHARACTERISTICS

Head and body length 12.5–24 in (32–60 cm); weight 1.7–4.0 kg (3.7–8.0 lb). Males and females are approximately the same size. Coat is long, soft and very dark brown, dorsal spot light to dark yellow, from 0.8 to 1.6 in (20–40 mm) long. One pair of inguinal mammae. Longevity unknown.

DISTRIBUTION

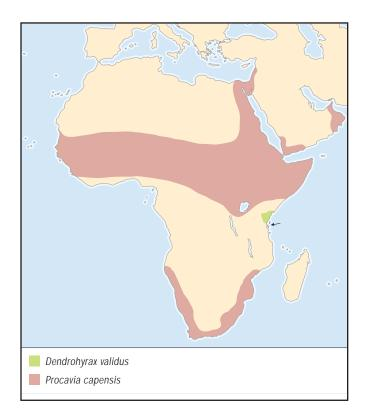
Kilimanjaro, Mt. Meru, Usambara, Zanzibar, Pemba, and the relict forests of the Kenyan coast.

HABITAT

Evergreen forests up to about 11,500 ft (3,500 m). On the Kenyan coast they live in the fossil reef area.

BEHAVIOR

Tree hyraxes are nocturnal and live primarily solitary but groups of two and three can be found (likely mother and



subadult young). Population densities in the Kilimanjaro varies 7–23 animals/2.5 acres (1 ha).

FEEDING ECOLOGY AND DIET

herbivorous, browsing leaves, buds, twigs, fruits from forbs and trees all year round.

REPRODUCTIVE BIOLOGY

Not known. Gestation: 220–240 days; one to two young per female.

CONSERVATION STATUS

Listed as Vulnerable on the IUCN Red List.

SIGNIFICANCE TO HUMANS

African tribes hunt hyraxes as a source of food. In the Kilimanjaro area, they are hunted extensively for their skins, which have commercial value. \blacklozenge

Bush hyrax

Heterobyrax brucei

TAXONOMY

Heterohyrax brucei (Gray, 1868), Ethiopia. Twenty-five subspecies have been described.

OTHER COMMON NAMES

English: Bush dassie, yellow-spotted rock hyrax, yellow-spotted hyrax, klipdassie; French: Daman d'arbuste; German: Buschschliefer; Spanish: Daman de arbusto.

PHYSICAL CHARACTERISTICS

Head and body length 12.5-18.5 in (32-47 cm); weight 2.9-5.3 lb (1.3-2.4 kg). Males and females are approximately the same size. Average distance between anus and penis is 3.1 in (8 cm). Coat is light gray to brown; ventral color is white or creamy in distinct contrast to the sides, back, head, and rump. Eyebrows are strikingly white to creamy and conspicuous at a distance.

DISTRIBUTION

Found in parts of northeast Africa and the Sinai; east to south, from Egypt to South Africa and Namibia to Congo. *H. b. anti-neae* might occur isolated in Algeria and central Sahara.

HABITAT

Adapt to any shelter that provides adequate protection from predators and the elements. Rock boulders and outcrops in different vegetation zones in Africa, sometimes in hollow trees.

BEHAVIOR

Diurnal and gregarious, the social unit being a polygynous harem, with a territorial adult male, several adult females, and juveniles.

FEEDING ECOLOGY AND DIET

Herbivorous, browsing leaves, buds, twigs, and fruits all year-round.

REPRODUCTIVE BIOLOGY

Females become receptive once a year, and a peak in births seems to coincide with rainfall. Polygynous. Gestation: 212–240 days; one to three young per female. Weaning at one to five months, and both sexes reach sexual maturity at about 16–17 months of age. Longevity: 9–12 years. Adult females live significantly longer than adult males.

SIGNIFICANCE TO HUMANS

Certain African tribes hunt hyrax for food. ◆

Rock hyrax

Procavia capensis

TAXONOMY

Procavia capensis (Pallas, 1766), Cape of Good Hope, South Africa. Four subspecies identified.

OTHER COMMON NAMES

English: Klipdassie; French: Daman les roches; German: Klippschliefer; Spanish: Damán de rocas.

PHYSICAL CHARACTERISTICS

Head and body length 17-21 in (44–54 cm); weight 4–12 lb (1.8–5.4 kg). Males and females are approximately the same size. Mean distance between anus and penis 1.3 in (3.5 cm). Coat is light to dark brown; the dorsal spot is light creamy to yellow-colored in all species, with the exception of the rock hyrax of southern Africa, where it is not conspicuous.

DISTRIBUTION

Southwest and northeast Africa, Sinai to Lebanon, and southeast Arabian Peninsula. Dependent on the presence of suitable refuges in mountain cliffs and rocky outcrops. Live in a wide range of habitats, from arid deserts to forests, and from sea level to the alpine zone of Mt. Kenya (10,500–13,800 ft [3,200–4,200 m]).

BEHAVIOR

Diurnal and gregarious, the social unit being a polygynous harem, with a territorial adult male, several adult females, and juveniles.

FEEDING ECOLOGY AND DIET

Herbivorous, consuming mostly leaves, twigs, fruit, and bark. The animals have a high seasonal adaptability: during the rainy season, they have a high preference for grasses, but in the dry season, they browse extensively.

REPRODUCTIVE BIOLOGY

Females become receptive once a year, and a peak in births seems to coincide with rainfall. Polygynous. Gestation: 212–240 days; one to four young per female. Weaning at one to five months, and both sexes reach sexual maturity at about 16–17 months of age. Longevity: 9–12 years. Adult females live significantly longer than adult males.

CONSERVATION STATUS

Not threatened.

SIGNIFICANCE TO HUMANS

Certain African tribes hunt hyraxes for food. Mentioned several times in the Bible as "conie." ◆

Common name /					
Scientific name/ Other common names	Physical characteristics	Habitat and behavior	Distribution	Diet	Conservation status
Ahaggar hyrax <i>Heterohyrax antineae</i> English: Hoggar hyrax	Coloration is brownish or grayish, sometimes suffused with black, under- parts are white. Patch of yellow, red, or white in middle of back, indicating gland. Head and body length 12.6–22 in (32–56 cm), weight 2.9–9.9 lb (1.3–4.5 kg).	Rocky kopjes, rocky hillsides, krantzes, and piles of loose boulders, particularly where there is a cover of trees and bushes on which it can feed, from sea level to at least 12,470 ft (3,800 m). Very keen and quite aggressive. Diurnal. Groups of 5–34 individuals.	Ahaggar Mountains of southern Algeria.	Many kinds of bushes and trees.	Vulnerable
Yellow-spotted hyrax <i>Heterohyrax chapini</i> French: Daman de steppe ou gris	Coloration is brownish or grayish, sometimes suffused with black, underparts are white. Patch of yellow, red, or white in middle of back, indicating gland. Head and body length 12.6–22 in (32–56 cm), weight 2.9–9.9 lb (1.3–4.5 kg).	Rocky kopjes, rocky hillsides, krantzes, and piles of loose boulders, particularly where there is a cover of trees and bushes on which it can feed, from sea level to at least 12,470 ft (3,800 m). Very keen and quite aggressive. Diurnal. Groups of 5–4 individuals.	Much of eastern Africa from western Egypt to northern South Africa, extending as far west as southern Angola.	Many kinds of bushes and trees, even those that are poisonous to most other mammals.	Vulnerable
Kaokoveld hyrax Procavia welwitschii	Small, brown body covered with thick, coarse hair. Small snout, short tail. Head and body length 9.8–11.8 in (25–30 cm), weight 5.5–7.7 lb (2.5–3.5 kg).	Montane grasslands and shrubs, usually taking shelter in rocky outcrops. Females come into heat once a year. Peak in births generally coincides with rainy season.	Southwestern Angola, and Namibia.	A wide variety of plants with emphasis on grasses.	Not threatened
Red-headed rock hyrax <i>Procavia ruficeps</i> English: Western hyrax	Small, brown body covered with thick, coarse hair. Small snout, short tail. Head and body length 9.8–11.8 in (25–30 cm), weight 5.5–7.7 lb (2.5–3.5 kg).	Rocky outcrops in arid regions. Females come into heat once a year, birthing peak follows rainy season. Average 2.4 offspring per litter.	Southern Algeria and Senegal to Central African Republic.	A wide variety of plants with emphasis on grasses.	Not threatened
Johnston's hyrax Procavia johnstoni	Small, brown body covered with thick, coarse hair. Small snout, short tail. Head and body length 9.8–11.8 in (25–30 cm), weight 5.5–7.7 lb (2.5–3.5 kg).	Rock outcroppings in arid zones. Birthing season correlates with rainy season. Average 2.4 offspring produced per litter.	Northeastern Zaire and central Kenya to Malawai.	A wide variety of plants with emphasis on grasses.	Not threatened
Syrian hyrax Procavia syriacus	Small, brown body covered with thick, coarse hair. Small snout, short tail. Head and body length 9.8–11.8 in (25–30 cm), weight 5.5–7.7 lb (2.5–3.5 kg).	Rocky outcrops in arid zones. Active during daylight. Tends to be solitary. Makes a variety of whistles, chatters, and other sounds.	Egypt to Kenya, and the southwest Asian portion of the range of the genus.	Consists of leaves, bark, and grasses, and they also eat some insects.	Not threatened

Resources

Books

- Barry, R., and H. N. Hoeck. "Heterohyrax brucei." In The Mammals of Africa: A Comprehensive Synthesis, edited by Jonathan Kingdon, David Happold, and Thomas Butynski. London: Academic Press, 2003.
- Bothma, J. P. "Du Hyracoidea." In *Preliminary Identification Manual of African Mammals*, edited by P. J. Meesters. Washington DC: Smithsonian Institution, 1966.
- Davies, R. A. G. "Black Eagle (*Aquila verrauxii*) Predation on Rock Hyrax (*Procavia capensis*) and Other Prey in the Karoo." Unpublished PhD Dissertation. University of Pretoria, Pretoria, South Africa. 1994.
- Fischer, M. S. "Hyracoidea." *Handbuch der Zoologie. Band VIII Mammalia.* Berlin and New York: Walter de Gruyter, 1992.

- Gargett, V. The Black Eagle: A Study. Randburg, South Africa: Acorn Books, 1990.
- Hoeck, H. N. Systematics of the Hyracoidea: Towards a Clarification. Pittsburgh: Bulletin Carnegie Museum of Natural History, 1978.
- Kingdon, J. East African Mammals. An Atlas of Evolution in Africa. London: Academic Press, 1971.
- Roberts, D., E. Topp-Jorgensen, and D. Moyer. "Dendrobyrax validus." In The Mammals of Africa: A Comprehensive Synthesis, edited by Jonathan Kingdon, David Happold, and Thomas Butynski. London: Academic Press, 2003.

Resources

Schultz, D., and D. Roberts. "Dendrohyrax dorsalis." In The Mammals of Africa: A Comprehensive Synthesis, edited by Jonathan Kingdon, David Happold, and Thomas Butynski. London: Academic Press, 2003.

Periodicals

Bartholomew, G., and M. Rainy. "Regulation of Body Temperature in the Rock Hyrax (*Heterohyrax brucei*)." *Journal of Mammalogy* 52, 1994: 81–95.

Barry, R. E. "Synchronous Parturition of *Procavia capensis* and *Heterobyrax brucei* during Drought in Zimbabwe." *South African Journal of Wildlife Research* 24 (1994): 1–5.

Barry, R. E., and P. J. Mundy. "Population Dynamics of Two Species of Hyraxes in the Matobo National Park, Zimbabwe." *African Journal of Ecology* 36, (1998): 221–233.

Barry, R. E., and J. Shoshani. "Heterohyrax brucei." Mammalian Species no. 645 (2000): 1–7.

Coetzee, C. "The Relative Position of the Penis in Southern African Dassies (Hyracoidea) as a Character of Taxonomic Importance." *Zoologica Africana* 2, (1966): 223–224.

De Niro, M. J., and S. Epstein. "Carbon Isotopic Evidence for Different Feeding Patterns in Two Hyrax Species Occupying the Same Habitat." *Science* 201, no. 4359 (1978): 906–908.

Gerlach, G., and H. N. Hoeck. "Island on the Plains: Metapopulation Dynamics and Female Based Dispersal in Hyraxes (Hyracoidea) in the Serengeti National Park." *Molecular Ecology* 10 (2001): 2307–2317.

Hoeck, H. N. "Demography and Competition in Hyrax: A 17year Study." *Oecologia* 79 (1989): 353–360.

——. "Differential Feeding Behaviour of the Sympatric Hyrax *Procavia johnstoni* and *Heterobyrax brucei.*" *Oecologia* 22 (1975): 15–47.

——. "Population Dynamics, Dispersal and Genetic Isolation in Two Species of Hyrax (*Heterobyrax brucei* and *Procavia johnstoni*) on Habitat Islands in the Serengeti." *Zeitschrift für Tierpsychologie* 59 (1982): 177–210.

——. "Teat Order in Hyrax (*P. johnstoni* and *H. brucei*)." Zeitschrift für Säugetierkunde 42, (1977): 112–115.

Hoeck, H. N., H. Klein, and P. Hoeck. "Flexible Social Organization in Hyrax." Zeitschrift für Tierpsychologie 59 (1982): 265–298.

Janis, C. M. "New Ideas in Ungulate Phylogeny and Evolution." Trends in Ecology and Evolution 3, no. 11 (1988).

Jones, C. "Dendrobyrax dorsalis." Mammalian Species 113 (1978): 1–4.

- Klein, R. G., and K. Cruz-Uribe. "Size Variation in the Rock Hyrax (*Procavia capensis*) and Late Quaternary Climatic Change in South Africa." *Quaternary Research* 46 (1996): 193–207.
- Milner, J. "Relationships between the Forest Dwelling People of South-West Mau and the Tree Hyrax *Dendrobyrax arboreus.*" *Journal of East African Natural History* 83 (1994): 17–29.

Olds, N., and J. Shoshani. "Procavia capensis." Mammalian Species 171 (1982): 1–7.

Prinsloo, P., and T. J. Robinson. "Geographic Mitochondrial DNA Variation in the Rock Hyrax, *Procavia capensis.*" *Molecular Biology and Evolution* 9 (1992): 447–456.

Rübsamen K., I. D. Hume, and W. V. Engelhardt. "Physiology of the Rock Hyrax." *Comparative Biochemical Physiology* 72A (1982): 271–277.

Seibt, U., H. N. Hoeck, and W. Wickler. "Dendrobyrax validus, True, 1890 in Kenia." Zeitschrift für Säugetierkunde 42 (1977): 115–118.

Springer, M. S., et al. "Endemic African Mammals Shake the Phylogenetic Tree." *Nature* 388 (1997): 61–64.

Walker A., H. N. Hoeck, and L. Perez. "Microwear of Mammalian Teeth as an Indicator of Diet." *Science* 201 (1978): 908–910.

Yang, F., et al. "Reciprocal Chromosome Painting among Human, Aardvark, and Elephant (Superorder Afrotheria) Reveals the Likely Eutherian Ancestral Karyotype." *Proceedings of the National Academy of Sciences* 100, no. 3 (2003): 1062–1066.

Other

Afrotheria Specialist Group. [April 2003]. http://www.calacademy.org/research/bmammals/afrotheria/ASG.html>.

Hoeck, H. N. "Ethologie von Busch- und Klippschliefer." Film D 1338 des Institut für den Wissenschaftlichen Film, Göttingen 1980. Publikation von H. N. Hoeck, Publikation Wissenschaftlicher Film, Sektion Biologie, Serie 15, Number 32/D1338 (1982), 24 Seiten.

——. "Nahrungsökologie bei Busch- und Klippschliefern." Sympatrische Lebensweise. Film D 1371 des Institut für den Wissenschaftlichen Film, Göttingen 1980. Publikation von H. N. Hoeck, Publikation Wissenschaftlicher Film, Sektion Biologie, Serie 15, Nr. 32/D1371 (1982), 19 S.

Hyrax: Behavioural Ecology of Two Species. [April 2003]. http://www.mpi-seewiesen.mpg.de/knauer/hoeck/klip .html>.

Hendrik Hoeck, PbD

Sirenia (Dugongs, sea cows, and manatees)

Class Mammalia Order Sirenia Number of families 2 Number of genera, species 3 genera; 5 species

Photo: A profile of a dugong (*Dugong dugon*). (Photo by © David B. Fleetham/Seapics.com. Reproduced by permission.)



Introduction

The sirenians are unique among mammals and marine mammals in that they are the only fully aquatic, herbivorous marine mammals. Their complete life cycle occurs in the water as do the life cycles of the cetaceans. Early explorers may have mistaken them for mermaids. Since sirenians eat water plants exclusively, they occur relatively close to coastlines where humans frequently are found in great numbers. Humans have exploited and over-exploited the sirenians range-wide and are responsible for the extinction of the Steller's sea cow (H_{γ} drodamalis gigas). While the remaining sirenians (dugong and manatees) are protected range-wide by a variety of laws, humans continue to have a severe impact on them, primarily through habitat destruction. Given their incredible uniqueness we still know very little about their biology. So little, in fact, that it is difficult to develop detailed conservation strategies. The Florida manatee is probably the most intensively studied of all the living sirenians, yet the information gap is massive. For example, in 1979 Daniel Hartman estimated that the Florida manatee had a gestation period of "about a year." Yet nearly 25 years later (2003) that estimate is still the only estimate. The information gap for other sirenians is greater.

Evolution and systematics

The oldest sirenian fossils date back some 50 million years to the early Eocene along the Old World shores of the Tethys

Sea. They probably evolved from primitive hoofed mammals with an ancestral line vastly different from that of the cetaceans. Their closest living relatives are the elephants (Proboscidea) with distant links to the hyraxes (Hyracoidea). While the seat of sirenian evolution was likely along what is now the eastern side of the Atlantic Ocean, the oldest fossil sirenians are from the western side of the Atlantic, namely Jamaica. The Dugongidae (dugongs and sea cows) evolved from the cosmopolitan subfamily Halitheriinae from the Eocene to the Pliocene. The subfamily Hydrodamalinae arose in the Miocene and was endemic to the North Pacific. The Dugonginae arose in the Pliocene and occurred in both Atlantic and Pacific regions. Apparently the manatees were able to out-compete the dugongs in the Atlantic. The modern manatees evolved from early dugongids in freshwater regions of northern South America in the Miocene. Expansion to Africa and North America occurred in the Pliocene or Pleistocene. The living and recent members of the order Sirenia are divided into two families, Trichechidae and Dugongidae. The Trichechidae contains three species in the genus Trichechus: T. manatus, the West Indian manatee; T. inunguis, the Amazonian manatee; and T. senegalensis, the West African manatee. The West Indian manatee is further divided into two subspecies: T. m. latirostris, the Florida manatee and T. m. manatus, the Antillean manatee. The Dugongidae has two subfamilies: Dugonginae and Hydrodamalinae. Subfamily Dugonginae has a single living species, the dugong (Dugong dugon). Likewise, the Hydrodamalinae contains a



Comparison of dugong (top) and manatee (bottom) tails. (Illustration by Wendy Baker)

single species, the Steller's sea cow, which is recently (1768) extinct.

Physical characteristics

The sirenians range in length from about 9.8 ft (3 m) for the Amazonian manatee to as much as 32.8 ft (10 m) for the extinct Steller's sea cow. Maximum body mass ranges from about 992 lb (450 kg) for the Amazonian manatee to more than 9,920 lb (4,500 kg) for the sea cow. All sirenians are nearly hairless. Their skin varies from relatively smooth (dugong) to rough (manatees) to rugose (sea cow). All lack hind limbs and vestigial pelvic bones can be found in the deep pelvic musculature. The forelimbs are short and flexible. The West Indian and West African manatees have nails, but they are absent in the Amazonian manatee and the dugong. The sea cow lacked phalanges (finger bones) and seems to have had some sort of hooked structure at the end of the flippers to provide a grasping surface. The tail is paddle-shaped in the manatees and fluke-shaped in the dugong and sea cow. External ears are absent and the eyes are small. Color varies from gray to brown and often depends on ectobionts (like algae) that may be growing on the skin. The manatees lack incisors and canine teeth, but have molars in both upper and lower jaws. These molars are replaced continually during the life of the animal. They erupt at the rear of each jaw quadrant, move forward as a result of forces generated during chewing, and fall out the front of the row as the roots are resorbed. They have been called "marching molars." The dugongs have tusks (incisors) and several peg-like molars in each row that are not replaced. Tusks generally erupt in mature males but rarely in females. Growth layer groups in dugong tusks can be used to estimate age. In manatees, growth layer groups in earbones are used for age estimation. The sea cow was toothless. All four species have "heavily whiskered faces" due to the stiff, thickened vibrissae (tactile hairs) around the lips. Sirenian bones are dense (osteosclerotic) and thick (pachyostotic) bones, particularly the ribs, that probably function in buoyancy regulation.

Distribution

The recent sirenians are distributed, with one notable exception, in tropical, subtropical, and temperate regions of the world. The exception is the recently extinct (1765) Steller's sea cow, which was found only in the frigid waters around Bering and Medney Islands in the northwestern Pacific Ocean. The manatees occur on both sides of the Atlantic Ocean. On they western side, they occur from Rhode Island (USA) southward along the U.S. coast to the Gulf of Mexico, Central America, many Caribbean islands, and along the South American coast to northeastern Brazil. The Amazonian manatee occurs only in the Amazon River basin, whereas the West Indian manatee is found throughout the described range but does not enter the Amazon basin. On the eastern side of the Atlantic the West African manatee occurs from Senegal southward to Angola. The dugong is distributed from the southeast coast of Africa northeastward along the Indian Ocean, Red Sea, Persian Gulf, the west coast of India, including Sri Lanka, and eastward to Indonesia, the Philippines, Papua New Guinea, the Caroline Islands, and Australia. The northern limit is around Okinawa and the Ryukyu Islands.

Habitat

The manatees and dugong occupy relatively shallow, warm coastal waters dominated by vegetation. The West Indian and West African manatees occur in coastal, estuarine, and riverine habitats, while the Amazonian manatee is found only in freshwater. There are good indications that that at least the West Indian manatee requires access to freshwater for drinking. Certainly Florida manatees appear to drink from various freshwater sources. The dugong occupies, to the best of our knowledge, a strictly saltwater habitat. In contrast to the manatees and dugong, the sea cow occupied an extremely cold, relatively inhospitable (compared to the tropics!) environment around a few islands in the northwest Pacific Ocean. This intertidal and subtidal habitat was dominated by macroalgae (kelp) upon which the sea cows fed. There is also some indication in the old literature that the sea cow had a preference for sites where freshwater streams entered the ocean.

Behavior

The sirenians, in general and to the best of our current knowledge (2003), may be considered as semi-social; the primary social unit is the female and her most recent calf. Breeding behavior is discussed below. Dugongs may be



West Indian manatees (*Trichechus manatus*) are endangered animals. (Photo by Brandon D. Cole. Bruce Coleman, Inc. Reproduced by permission.)

found in foraging herds numbering in the tens or hundreds of individuals. Some dugongs have been documented to travel tens to hundreds of kilometers in the matter of a few days. Florida manatees also make relatively rapid, long distance movements. Many Florida manatees typically have a north-south migratory pattern in response to water temperature. Florida manatees also congregate in natural and artificial warm water refugia in the winter. Artificial refugia are those such as the outfalls of the cooling systems of electrical generating and other industrial activities. Some Antillean manatees may make seasonal movement to and from freshwater rivers. Sirenians make sounds with fundamental frequencies in the 3-10 kHz range. These sounds appear to function, in part, to maintain the cow-calf bond. Male dugongs on leks may use sound to attract females. Sirenians are not known to use echolocation and the full extent of their hearing capabilities is not known. Little is known about the behavior of Steller's sea cow.

Feeding ecology and diet

The manatees eat a rather wide variety of submerged, floating, emergent, shoreline, and overhanging vegetation. The dugong is restricted primarily to sea grasses. However, both manatees and dugongs have been noted to consume benthic invertebrates and some manatees have even eaten fish. The West Indian and West African manatees feed from the bottom to the surface and above while the Amazonian manatee is primarily a surface feeder. In contrast, the dugong is exclusively a bottom feeder. Manatees use their flippers and oral vibrissae to manipulate vegetation. Similarly, dugongs feed on all parts of the plants they consume, often uprooting the entire plant. Both manatees and the dugong have cornified plates on the anterior portions of their upper and lower jaws to crush vegetation and move it back for further crushing by the molars. The role of dugong tusks in feeding is unclear, since they only erupt in adult males. Manatees and dugongs have a single stomach compartment with an associated digestive gland followed by an equally capacious enlargement of the upper small intestine with its associated duodenal ampullae. The small and large intestines may reach lengths of 65.6 ft (20 m) each and are joined by a relatively small caecum. The sirenians are hind-gut digesters like the horse and use a variety of anaerobic microorganisms in the large intestine to break cellulose down into volatile fatty acids that can be absorbed by the gut. Food passage time is about one week. The sea cow was toothless and presumably crushed ingested kelp using the cornified plates on its upper and lower jaws. It apparently fed only on the surface and on algae growing on rocks exposed at low tide. Manatees studied in aquaria consume about 10% of their body weight in vegetation (wet weight) per day. In the field, both manatees and dugongs spend a large portion of their time feeding.

Reproductive biology

Little information is known about sirenian reproductive biology in general, but those facts that are available are outlined here. Manatees mature at two to 11 years of age. Females may be seasonally polyestrous. Gestation is thought to be about 12 months, but this has not been confirmed. Typically, a single calf is born that is 39.4–59 in (100–150 cm) long. Twins are rare. The typical calving interval is 2.5–3



The depth of this propeller in the water shows how easily a manatee can be injured. (Photo by Douglas Faulkner/Photo Researchers, Inc. Reproduced by permission.)



A manatee (*Trichechus manatus*) eating a hyacinth. (Photo by J. Foott. Bruce Coleman, Inc. Reproduced by permission.)

years. The mating system has been described as "scramble competition polygamy or polyandry" or "scramble promiscuity." Individual estrous females are pursued by as many as 20 or more males. While males may mature at three to five years of age, they may not be able to secure mating rights until they are physically larger. In this case, size does matter. There is no pair bonding. Males play no role in care of the young.



The dugong (*Dugong dugon*) is an endangered animal. (Photo by © Doug Perrine/Seapics.com. Reproduced by permission.)

Calves may be born at any time of the year, but there may be seasonal peaks in parts of the range.

Typically, dugongs produce single calves after a gestation period of about a year; the calf remains with the cow for more than a year. Male dugongs are not known to provide any parental care. Steller's sea cow reproductive biology is speculative. Steller wrote of family groups and suggested malefemale pair bonding, which contrasts with the reproductive behavior of other living sirenians. Calves appear to have been seen at all times of the year, but may have been more common in autumn. This would suggest that mating occurred at most times of the year. Gestation period seems to have been at least one year, but may have been longer. Apparently only single calves were born. There are no data on age/size at sexual maturity or the degree of parental care. Steller's sea cows are thought to have been monogamous, but dugongs exhibit a variety of reproductive behavior, from scramble competition polygamy to lekking.

Conservation

The manatees are listed variously as endangered, threatened, or Vulnerable under international and national legislation. The Convention on Trade in Endangered Species of Flora and Fauna (CITES) lists the Amazonian manatee and



West Indian manatee (*Trichechus manatus*) in the Homosassa River, Florida, USA. (Photo by Animals Animals ©James Watt. Reproduced by permission.)



A dugong (Dugong dugon) feeding on sea grass (Halophila ovalis) accompanied by pilot jacks (Gnathanodon speciosus). (Photo by © Doug Perrine/Seapics.com. Reproduced by permission.)

both subspecies of the West Indian manatee in Appendix I and the West African manatee in Appendix II. The IUCN lists all three species, including the subspecies, as Vulnerable. The U. S. Endangered Species Act (ESA) of 1973 lists both subspecies of the West Indian manatee and the Amazonian manatee as "endangered" and the West African manatee as "threatened." The African Convention for the Conservation of Nature and Natural Resources lists the West African manatee as "protected" under Class A. The Florida manatee is protected by the Florida Manatee Sanctuary Act in the State of Florida, USA. The dugong is listed in CITES Appendix I and is considered Vulnerable under IUCN criteria. It is listed as "endangered" under the U. S. Endangered Species Act. Steller's sea cow is extinct. In general, range-wide population estimates are not available for manatees or the dugong. In Florida, the Florida manatee population in 2003 was about 3,500 individuals. In Australia, the dugong population has been estimated to be over 80,000 individuals. Similarly, with the possible exception of Florida, population trends are unknown. While hunting of manatees and dugongs still occurs, it is probably at a very low level. However, other human activities are likely having significant impacts on manatee and dugong populations. Among these, habitat destruction is probably the most pervasive. Dredging, siltation from inland runoff, and human activities that result in salinity changes

have drastic effects on sea grass beds. In Florida (and increasingly in other areas inhabited by manatees and dugongs), other human activities are directly responsible for killing manatees. Dozens of manatees are killed each year as a result of watercraft collisions, and they also are killed in flood control dams and navigation locks. Manatees become entangled in various kinds of fishing gear (crab pot float lines, monofilament fishing line, shrimp trawls) and are killed. Other fatalities have occurred when these animals have ingested fishing gear and various kinds of plastic. Dugongs in Australia have been killed as a result of entanglement in nets set to protect swimmers from sharks. The management of human population growth and associated activities in coastal and certain inland areas is essential for the protection of manatee and dugong habitat and for the long-term survival of the four species.

Significance to humans

Historically, manatees, dugongs, and the sea cow have been hunted by humans for food, hides, and bone. Hunting resulted in the extinction of Steller's sea cow, making it virtually the only marine mammal species eliminated by human activities. However, other sirenian species are close to ex-



A manatee (Trichechus manatus) nursing calves. (Photo by © Douglas Faulkner/Corbis. Reproduced by permission.)



West Indian manatee (*Trichechus manatus*) surfacing in Crystal River, Florida, USA. (Photo by William Goulet. Bruce Coleman, Inc. Reproduced by permission.)

tinction, and this dubious record may not hold for very long. Manatees and dugongs are of cultural significance to indigenous peoples in various parts of the world. The ecological significance of manatees to humans is not clear. Manatees and dugongs recycle nutrients in sea grass beds and keep the plants in a continual state of regrowth. Many other species of value to humans (e.g. sea turtles, fish, shrimp) rely on sea grass beds for shelter. This aspect of "what good are they" is often overlooked when trying to convince people to protect manatees and dugongs. A substantial ecotourism industry has developed at Crystal River, Florida, where a large number of manatees spend the winter in the clear, warm waters of natural springs. Manatee observation platforms have been set up near the effluents of power plant cooling canals where manatees congregate.

Resources

Books

- Anderson, P. K., and D. P. Domning. "Steller's Sea Cow." In *Encyclopedia of Marine Mammals*, edited by William F. Perrin, Bernd Würsig, and J. G. M. Thewissen. San Diego: Academic Press, 2002.
- Australian Parks and Wildlife Service. Management Program for the Dugong (Dugong dugon) in the Northern Territory of Australia: 2003-2008. Palmerston, Australia: Department of Infrastructure, Planning and Environment, 2003.
- Dierauf, L. A., and F. M. D. Gulland, eds. CRC Handbook of Marine Mammal Medicine, 2nd ed. Boca Raton, FL: CRC Press, 2001.
- Domning, D. P. "Desmostylia." In *Encyclopedia of Marine Mammals*, edited by William F. Perrin, Bernd Würsig, and J. G. M. Thewissen. San Diego: Academic Press, 2002.
 - ——. "Sirenian Evolution." In *Encyclopedia of Marine Mammals*, edited by William F. Perrin, Bernd Würsig, and J. G. M. Thewissen. San Diego: Academic Press, 2002.
- Hartman, D. S. Ecology and Behavior of the Manatee (Trichechus manatus) in Florida. Lawrence, KS: American Society of Mammalogists, 1979.
- Kaiser, H. E. Morphology of the Sirenia. Basel: S. Karger, 1974.
- Marmontel, M., D. K. Odell, and J. E. Reynolds III. "Reproductive Biology of South American Manatees." In *Reproductive Biology of South American Vertebrates*, edited by William C. Hamlett. New York: Springer-Verlag, 1992.
- Marsh, H. "Dugong (Dugong dugon)." In Encyclopedia of Marine Mammals, edited by William F. Perrin, Bernd Würsig, and J. G. M. Thewissen. San Diego: Academic Press, 2002.
- Odell, D. K. "Sirenian Life History." In *Encyclopedia of Marine Mammals*, edited by William F. Perrin, Bernd Würsig, and J. G. M. Thewissen. San Diego: Academic Press, 2002.
- O'Shea, T. J., B. B. Ackerman, and H. F. Percival. *Population Biology of the Florida Manatee*. Washington, DC: U.S. Department of the Interior, National Biological Service, 1995.
- Reynolds, J. E. III, and D. K. Odell. *Manatees and Dugongs*. New York: Facts On File, 1991.
- Reynolds, J. E. III, and J. A. Powell. "Manatees." In *Encyclopedia of Marine Mammals*, edited by William F. Perrin, Bernd Würsig, and J. G. M. Thewissen. San Diego: Academic Press, 2002.

- Reynolds, J. E. III, and S. A. Rommel, eds. *Biology of Marine Mammals*. Washington, DC: Smithsonian Institution Press, 1999.
- Rommel, S. A., D. A. Pabst, and W. A. McLellan. "Skull Anatomy." In *Encyclopedia of Marine Mammals*, edited by William F. Perrin, Bernd Würsig, and J. G. M. Thewissen. San Diego: Academic Press, 2002.

Rommel, S. A., and J. E. Reynolds, III. "Skeletal Anatomy." In *Encyclopedia of Marine Mammals*, edited by William F. Perrin, Bernd Würsig, and J. G. M. Thewissen. San Diego: Academic Press, 2002.

- Rice, D. W. Marine Mammals of the World: Systematics and Distribution. Lawrence, KS: The Society For Marine Mammalogy, Special Publication Number 4, 1998.
- Twiss, J. R., and R. R. Reeves, eds. Conservation and Management of Marine Mammals. Washington, DC: Smithsonian Institution Press, 1999.

Periodicals

- Anderson, P. K. "Habitat, Niche, and Evolution of Sirenian Mating Systems." *Journal of Mammalian Evolution* 9, nos. 1-2 (2003): 55–98.
- Deutsch, C. J., J. P. Reid, R. K. Bonde, D. E. Easton, H. I. Kochman, and T. J. O'Shea. "Seasonal Movements, Migratory Behavior, and Site Fidelity of West Indian Manatees Along the Atlantic Coast of the United States." *Wildlife Monographs* 151 (2003): 1–77.
- Domning, D. P. "Bibliography and Index of the Sirenia and Desmostylia." Smithsonian Contributions in Paleobiology 80 (1996): 1–611.
- O'Shea, T. J. "Manatees." *Scientific American* 271, no. 1 (1994): 50–56.

Organizations

- Save the Manatee Club. 500 North Maitland Avenue, Maitland, FL 32751 United States. Phone: (407) 539-0990. Fax: (407) 539-0871. E-mail: education@savethemanatee.org Web site: http://www.savethemanatee.org>
- Sirenian International, Inc.. 200 Stonewall Drive, Fredericksburg, VA 22401 United States. E-mail: caryn@sirenian.org Web site: http://www.sirenian.org>

Daniel K. Odell, PhD

► Dugongs and sea cows (Dugongidae)

Class Mammalia Order Sirenia Family Dugongidae

Thumbnail description

Large, fully aquatic marine herbivorous mammals

Size

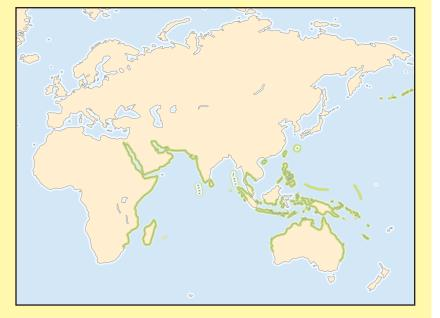
9.8–32.8 ft (3–10 m); 881–13,000 lb (400–5,900 kg)

Number of genera, species 2 genera; 2 species

Habitat

Steller's sea cow: coastal around Bering and Medney Islands; dugong: Indo-Pacific tropical and subtropical coastal waters where seagrasses occur

Conservation status Extinct: 1 species; Vulnerable: 1 species



Distribution

Steller's sea cow: western North Pacific around the Bering and Medney Islands; dugong: tropical and subtropical, coastal, Indo-Pacific

Evolution and systematics

The oldest sirenians are from the early Eocene and are related to elephants, hyraces, and the extinct desmostylids. The Dugongidae appeared at the end of the Eocene. The subfamily Dugoninae probably appeared in the early to middle Oligocene, but the subfamily Hydrodamalinae did not appear until the early Miocene and was endemic to the North Pacific.

Physical characteristics

The dugongids have a streamlined, nearly hairless body reaching a length of 9.8 ft (3 m) for the dugong (*Dugong dugon*) and 23–33 ft (7–10 m) for Steller's sea cow (*Hydrodamalis gigas*). They lack hind limbs, but do have vestigial pelvic bones embedded in the pelvic musculature. The tail is forked, similar to that of a cetacean's flukes. Forelimbs are shortened and flexible without nails. Body color is variable gray-brown; color is unknown for the sea cow. The dugong may weigh more than 881 lb (400 kg) and the Steller's sea cow is estimated to have weighed in excess of 9,920 lb (4,500 kg).

Distribution

The recent dugongids are distributed disjunctively in the tropical and subtropical Indo-Pacific (dugong) and western North Pacific (Steller's sea cow).



A dugong (*Dugong dugon*) swimming near Indonesia. (Photo by Animals Animals ©D. Fleetham, OSF. Reproduced by permission.)



A dugong (*Dugong dugon*) forages on the water's bottom. (Photo by © Ingrid Visser/Seapics.com. Reproduced by permission.)

Habitat

The dugongids occupy a coastal marine habitat dictated by the presence of sea grasses and macroalgae (sea cow only).

Behavior

In general, the dugongids may be described as "semisocial," with the primary social unit being the female and her calf. Little is known about the behavior of Steller's sea cow. The dugong may occur in herds numbering in the tens or hundreds in areas of abundant sea grass. Satellite-tracked dugongs have been shown to make regular, short distance (9–25 mi [15–40 km]) round-trip movements between feeding areas and warmer coastal areas. In tropical Australia, trips of 62–373 mi (100–600 km) have been documented over the course of a few days. Dugongs form mating herds with several males attempting to mate with a single female; males in a part of Western Australia establish and defend territories and display behaviors to attract females, a behavior known as lekking.

Feeding ecology and diet

The dugongids are marine herbivores feeding almost exclusively on sea grasses (the dugong) and on macroalgae (Steller's sea cow). Steller's sea cows apparently fed on the surface and were not known to dive. Being toothless and the kelp being avascular, the sea cows crushed the kelp fronds between horny, keratinized plates at the front of their upper and lower jaws. If their digestive process were similar to those of living sirenians, they had a simple stomach, long intestines, and digestion occurred in the large intestine (hindgut) with the aid of anerobic microorganisms. The dugong is strictly a bottom feeder and, in some parts of its range, they ingest numbers of bottom-dwelling inverte-





A dugong (Dugong dugon) with its calf. (Photo by $^{\odot}$ Doug Perrine/Seapics.com. Reproduced by permission.)

brates. In some areas, at low tide, dugong-feeding trails are observed in the exposed sea grass beds. As with other living sirenians, the dugong is a hindgut digestor with long intestines and likely uses anerobic microorganisms to digest cellulose. Details are lacking.



A typical dive for a dugong (Dugong dugon) lasts about two to three minutes. (Photo by $^{\odot}$ Doug Perrine/Seapics.com. Reproduced by permission.)

Reproductive biology

Little is known about sirenian reproductive biology in general, and the dugongids are no exception. Typically, single calves are born after a gestation period of about a year and remain with the cow for more than a year. Male dugongs are not known to provide any parental care. Steller's sea cow reproductive biology is speculative. Steller wrote of family groups and suggested male-female pair bonding, which contrasts with the reproductive behavior of other living sirenians. Calves appear to have been seen at all times of the year, but may have been more common in autumn. This would suggest that mating occurred at most times of the year. Gestation period seems to have been at least one year, but may have been longer. Apparently only single calves were born. There are no data on age/size at sexual maturity or the degree of parental care. Steller's sea cows are thought to have been monogamous but dugongs exhibit a variety of reproductive behavior, from scramble competition polygamy to lekking.

Conservation status

Steller's sea cow is Extinct, while the dugong is Vulnerable to extinction under IUCN criteria. CITES Appendix I lists the dugong as Endangered under the United States Endangered Species Act. Increasing human activity (boating, fishing, inland habitat destruction) in coastal dugong habitats has the potential for directly injuring dugongs (boat collisions, fishing gear entanglement) or for sea grass destruction from silt in river outflows. The largest dugong population is in Australia where incomplete population estimates have been 80,000 or more animals.

Significance to humans

The dugong has been hunted for meat, hides, and bone, and is of cultural significance to some indigenous peoples in the Indo-Pacific region. The Steller's sea cow was hunted to extinction. This event, in the mid-sixteenth century, shows how much pressure humans can exert on the environment.



1. Steller's sea cow (Hydrodamalis gigas); 2. Dugong (Dugong dugon). (Illustration by Wendy Baker)

Species accounts

Steller's sea cow

Hydrodamalis gigas

SUBFAMILY Hydrodamalinae

TAXONOMY

Hydrodamalis gigas (Zimmerman, 1780), Bering Island, Bering Sea.

OTHER COMMON NAMES

English: Great northern sea cow, rhytina.

PHYSICAL CHARACTERISTICS

Extremely large (23–33 ft [7–10 m] body length; 9,920–13,000 lb [4,500–5,900 kg] body mass), fully aquatic mammal; tail fluke-like; hind limbs absent; forelimbs lacking phalanges (finger bones); head relatively small; teeth absent.

DISTRIBUTION

The Steller's sea cow is unique among sirenians in that it inhabited the extremely cold waters around Medney and Bering Islands in the northwestern Pacific Ocean.

HABITAT

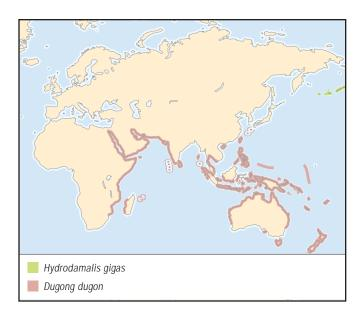
Coastal areas where macroalgae (kelp) grew.

BEHAVIOR

Seemed to be strictly coastal where the kelp grew and were reported as having some preference for the mouths of freshwater creeks. Apparently, they remained near the islands year-round and did not migrate.

FEEDING ECOLOGY AND DIET

The Steller's sea cow fed exclusively on several species of macroalgae (kelp) growing in the intertidal and subtidal areas around Bering and Medney Islands.



REPRODUCTIVE BIOLOGY

Virtually nothing is known about the sea cow's reproductive biology, and the published information is speculative at best.

CONSERVATION STATUS

Discovered 1741 and hunted to extinction by 1767.

SIGNIFICANCE TO HUMANS

Provided a ready source of meat for the stranded sailors who discovered the species and for subsequent explorers who visited the islands. This is the only recent sirenian that has been sent to extinction by human activities. \blacklozenge

Dugong

Dugong dugon

SUBFAMILY Dugonginae

TAXONOMY

Dugong dugon (Müller, 1776), Cape of Good Hope to the Philippines.

OTHER COMMON NAMES

English: Seacow; French: Dugong: Spanish: Dugong, dugon.

PHYSICAL CHARACTERISTICS

Has gray-colored, nearly hairless skin; reaches a body length of about 9.8 ft (3 m) and a body mass of about 880 lb (400 kg); body streamlined and laterally compressed to some extent; tail fluke-like; hind limbs absent; forelimbs shortened and flexible; both sexes possess tusks, but they rarely erupt in the females.

DISTRIBUTION

Tropical and subtropical Indo-Pacific margin from eastern Africa to the Philippines and the South China and East China Seas where sea grasses may occur.

HABITAT

Coastal, strictly saltwater, and relatively shallow depths (up to about 98 ft [30 m]) as determined by the presence of sea grass beds.

BEHAVIOR

The primary social unit is the female and her calf. May form large (tens to hundreds of individuals) foraging herds.

FEEDING ECOLOGY AND DIET

A bottom feeder that eats the leaves and roots of a number of species of sea grasses.

REPRODUCTIVE BIOLOGY

Female dugongs typically give birth to a single calf after a gestation period of about one year. Males compete for mating rights. Animals of both sexes mature at over 10 years of age. Calves nurse for about 18 months, but start eating sea grass within weeks of birth. Calving interval estimates range from three to seven years. Maximum longevity is 50–70 years. Listed as Vulnerable by the IUCN. Protected by various international and national regulations, but hunted by some indigenous peoples. There is no range-wide population estimate.

Resources

Books

- Anderson, P. K., and D. P. Domning. "Steller's Sea Cow." In *Encyclopedia of Marine Mammals*, edited by William F. Perrin, Bernd Würsig, and J. G. M. Thewissen. San Diego: Academic Press, 2002.
- Domning, D. P. "Desmostylia." In *Encyclopedia of Marine Mammals*, edited by William F. Perrin, Bernd Würsig, and J. G. M. Thewissen. San Diego: Academic Press, 2002.

——. "Sirenian Evolution." In *Encyclopedia of Marine Mammals*, edited by William F. Perrin, Bernd Würsig, and J. G. M. Thewissen. San Diego: Academic Press, 2002.

Kaiser, H. E. Morphology of the Sirenia. Basel: S. Karger, 1974.

- Marsh, H. "Dugong (Dugong dugon)." In Encyclopedia of Marine Mammals, edited by William F. Perrin, Bernd Würsig, and J. G. M. Thewissen. San Diego: Academic Press, 2002.
- Odell, D. K. "Sirenian Life History." In *Encyclopedia of Marine Mammals*, edited by William F. Perrin, Bernd Würsig, and J. G. M. Thewissen. San Diego: Academic Press, 2002.
- Reynolds, J. E. III, and D. K. Odell. *Manatees and Dugongs*. New York: Facts On File, 1991.
- Reynolds, J. E. III, and S. A. Rommel, eds. *Biology of Marine Mammals*. Washington, DC: Smithsonian Institution Press, 1999.
- Rommel, S. A., D. A. Pabst, and W. A. McLellan. "Skull Anatomy." In *Encyclopedia of Marine Mammals*, edited by William F. Perrin, Bernd Würsig, and J. G. M. Thewissen. San Diego: Academic Press, 2002.

SIGNIFICANCE TO HUMANS

Dugongs have been hunted for meat, fat, hides, and bones, and are of cultural significance to many indigenous peoples in the Indo-Pacific region. \blacklozenge

- Rommel, S. A., and J. E. Reynolds III. "Skeletal Anatomy." In *Encyclopedia of Marine Mammals*, edited by William F. Perrin, Bernd Würsig, and J. G. M. Thewissen. San Diego: Academic Press, 2002.
- Rice, D. W. Marine Mammals of the World: Systematics and Distribution. Lawrence, KS: The Society For Marine Mammalogy, 1998.
- Twiss, J. R., and R. R. Reeves, eds. Conservation and Management of Marine Mammals. Washington, DC: Smithsonian Institution Press, 1999.

Periodicals

- Anderson, P. K. "Habitat, Niche, and Evolution of Sirenian Mating Systems." *Journal of Mammalian Evolution* 9, 1-2 (2003): 55–98.
- Australian Parks and Wildlife Service. "Management Program for the Dugong (*Dugong dugon*) in the Northern Territory of Australia: 2003–2008." *Department of Infrastructure*, *Planning and Environment*, *Parks and Wildlife Service*, *Palmerston*, *Northern Territory*, *Australia* (2003).

Domning, D. P. "Bibliography and Index of the Sirenia and Desmostylia." *Smithsonian Contributions in Paleobiology* 80 (1996): 1–611.

Organizations

Sirenian International, Inc.. 200 Stonewall Drive, Fredericksburt, VA 22401 United States. E-mail: caryn@ sirenian.org Web site: http://www.sirenian.org>

Daniel K. Odell, PhD



Class Mammalia Order Sirenia Family Trichechidae

Thumbnail description Large, fully aquatic, nearly hairless, herbivorous marine and freshwater mammals

Size 9–13 ft (3–4 m) total length; 1,100–3,300 lb (500–1500 kg) body mass

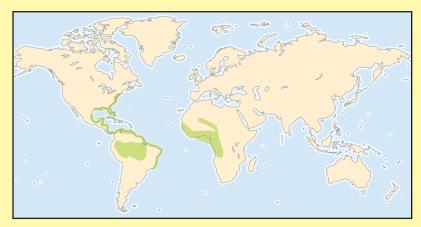
Number of genera, species 1 genus; 3 species

Habitat

Tropical and subtropical Atlantic; coastal, estuarine and riverine

Conservation status

Vulnerable: 3 species



Distribution

West coast of Africa from Senegal south to Angola; Southeastern United States, throughout the Caribbean to southeastern Brazil; Amazon River basin

Evolution and systematics

The oldest sirenians are from the early Eocene and are related to elephants, hyraxes, and the extinct desmostylids. The trichechids may have arisen from dugongids in the late Eocene or early Oligocene. The subfamily Trichechinae (modern manatees) first appeared in freshwater Miocene deposits in Colombia. It is likely that much of the early developmental history occurred in South America. The spread to North America and Africa was likely in the Pliocene or Pleistocene.

Physical characteristics

Manatees have a standard body length of 9–13 ft (3–4 m) and weigh 1,100-3,300 lb (500-1,500 kg) depending on the species. The body is nearly hairless, robust and oval in cross section. Hind limbs are absent but vestigial pelvic bones remain embedded in the pelvic musculature. The tail is a broad, rounded paddle. Forelimbs are short, flexible, and have tree to four nails except in the Amazonian manatee. Color is gray to brownish and, in the field, may depend on the epiphytes (algae, etc.) that are growing on the skin. The eyes are very small and there is no external ear (pinna). The external ear canal opening is very small and difficult to see. Testes are internal and the male genital opening is anterioventral just posterior to the umbilicus. Mammary glands are paired and there is a single nipple in each axilla. The upper lips are split, covered with stiff vibrissae, and have been described as "prehensile" from the manatee's ability to manipulate vegetation.

Distribution

The manatees are found on both sides of the Atlantic Ocean in tropical and subtropical regions. In West Africa,

they range from Senegal southward to Angola. Along the eastern Atlantic seaboard, they range from the southeastern United States (primarily Florida) southward throughout the Caribbean region to southeastern Brazil plus the Amazon River basin.



A manatee (*Trichechus manatus*) surfacing in Crystal River, Florida, USA. (Photo by M. H. Sharp/Photo Researchers, Inc. Reproduced by permission.)



A manatee (*Trichechus manatus*) eating hydrilla (*Hydrilla verticillata*) in Crystal River, Florida, USA. (Photo by Douglas Faulkner/Photo Researchers, Inc. Reproduced by permission.)

Habitat

Manatees occur in coastal, estuarine and freshwater/riverine habitats. Since two of the species depend extensively on marine vegetation (seagrasses), they rarely venture into deep waters.



A manatee (*Trichechus manatus*) floats on the water's surface at the Chassahowitzka National Wildlife Refuge in Florida, USA. (Photo by M. H. Sharp/Photo Researchers, Inc. Reproduced by permission.)

Behavior

Manatees are typically semi-social. The primary social group is the cow-calf pair that may remain intact for two years or more. There is no pair bonding between males and females. Their reproductive behavior has been described as "scramble promiscuity" wherein several males compete for mating rights with a single estrous female. Manatees may undertake local migrations in response to water temperature, water depth, or to the presence/absence of freshwater. Manatees communicate using sound, vision, taste and touch. In turbid waters, acoustic communication is important for maintaining the cow-calf bond. Most manatee sounds are in the 3–5 kHz range but have not been well studied.

Feeding ecology and diet

The manatees are the only marine mammals that are herbivorous. However, they are not obligate herbivores and will consume fish and invertebrates in some areas if they are available. The typical manatee diet consists of a wide variety of marine and freshwater vascular plants and algae as well as terrestrial vegetation that may be accessible on shorelines, overhanging and touching the water or floating such as red mangrove propagules. Manatees may feed on bottom, mid-



Vol. 15: Mammals IV

A manatee (*Trichechus manatus*) yawning in Crystal River, Florida, USA. (Photo by Douglas Faulkner/Photo Researchers, Inc. Reproduced by permission.)



Two manatees (*Trichechus manatus*) playing in Crystal River, Florida, USA. (Photo by Douglas Faulkner/Photo Researchers, Inc. Reproduced by permission.)



A group of manatees (Trichechus manatus) in Crystal River, Florida, USA. (Photo by Douglas Faulkner. Bruce Coleman, Inc. Reproduced by permission.)



A West Indian manatee (*Trichechus manatus*) nursing at the sandy bottom of a river in Florida, USA. (Photo by Animals Animals © James Watt. Reproduced by permission.)


water, or floating vegetation and they may climb partially out of the water to access shoreline vegetation.

Reproductive biology

Manatees mature at two to 11 years of age. Females may be seasonally polyestrus. Gestation is about 12 months but has not been confirmed. Typically, a single calf is born and is 3.3–4.9 ft (100–150 cm) long. Twins are rare. The mating system has been described as "scramble competition polygamy or polyandry" or "scramble promiscuity." Individual estrous females are pursued by as many as 20 or more males. While males may mature at three to five years of age, they may not be able to secure mating rights until they are physically larger. The typical calving interval is two-and-a-half to three years. There is no pair bonding. Males play no role in care of the young. Calves may be born at any time of the year but there may be seasonal peaks in parts of the range.

Conservation status

The manatees are listed variously as endangered, threatened, or vulnerable under international and national legislation. The Convention on Trade in Endangered Species of



A manatee (*Trichechus manatus*) in Crystal River, Florida, USA. (Photo by E & P Bauer. Bruce Coleman, Inc. Reproduced by permission.)



Two manatees (*Trichechus manatus*) surfacing for air. (Photo by Andrew J. Martinez/Photo Researchers, Inc. Reproduced by permission.)


Flora and Fauna (CITES) lists the Amazonian manatee and both subspecies of the West Indian manatee in Appendix I and the West African manatee in Appendix II. The World Conservation Union (IUCN) lists all three species, including the subspecies, as Vulnerable. The United States Endangered Species Act (ESA) of 1973 lists both subspecies of the West Indian manatee and the Amazonian manatee as "endangered" and the West African manatee as "threatened." The African Convention for the Conservation of Nature and Natural Resources lists the West African manatee as "protected" under Class A. The Florida manatee is protected by the Florida Manatee Sanctuary Act in the State of Florida, United States.

Significance to humans

Historically, manatees have provided humans with a meat for food and bones and hides for tools, implements, and leather. Some indigenous peoples may have used manatee parts for medicinal and aphrodisiac purposes. In Guyana and Florida, manatees have been used to clear vegetation-choked canals and waterways. As of 2003, while manatees are protected range-wide, they are still hunted for food in many areas. Ecologically, manatees may benefit humans indirectly by recycling nutrients in seagrass beds, keeping the vegetation in a constantly regenerating state and maintaining habitat for fish and invertebrates used by humans. In some regions, especially in Florida, the manatee is the basis for ecotourism.



The Amazonian manatee (top) does not have nails on its pectoral flippers, but West Indian and west African manatees do (bottom). (Illustration by Wendy Baker)



1. West African manatee (*Trichechus senegalensis*); 2. Amazonian manatee (*Trichechus inunguis*); 3. West Indian manatee (*Trichechus mana-tus*). (Illustration by Wendy Baker)

Species accounts

West Indian manatee

Trichechus manatus

TAXONOMY

Trichechus manatus Linnaeus, 1758, West Indies.

OTHER COMMON NAMES

English: Caribbean manatee, Antillean manatee, Florida manatee; French: Lamantin; German: Seekuh, manati; Spanish: Vaca marina, manatí.

PHYSICAL CHARACTERISTICS

13 ft (4 m) body length; 3,300 lb (1,500 kg) body mass; color gray; body nearly hairless and slightly compressed dorso-ventrally; no hind limbs; tail broad and spatulate; forelimbs short, flexible and with three to four nails.

DISTRIBUTION

Southeastern United States, Caribbean, to Bahia, Brazil. The Florida manatee occurs primarily in Florida and southeastern Georgia but is known from as far north as Rhode Island and as far west as Texas. A few Florida manatees have apparently crossed the Gulf Stream to the northern Bahamas. The Antillean manatee ranges from Mexico, the Caribbean, to northeastern Brazil. It apparently does not enter the Amazon River.

HABITAT

Coastal and estuarine areas, freshwater rivers connected to the coast.

BEHAVIOR

Generally considered solitary or semi-social except for mating herds or winter congregations in warm water refugia. The only long-term social unit is the female-calf pair which may last two or more years. Florida manatees migrate along a north-south axis in response to air and water temperature. In other parts of the range, manatee movements may be dictated by wet and dry seasons.

FEEDING ECOLOGY AND DIET

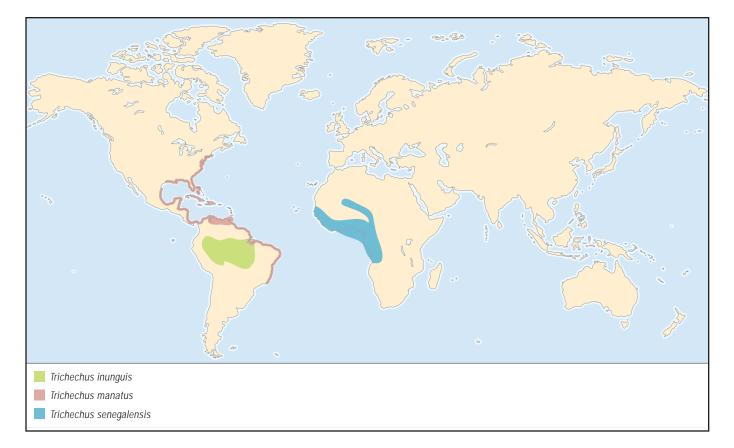
The West Indian manatee feeds on submerged, mid-water, floating, overhanging and bank vegetation. Fish and invertebrates are ingested on occasion. Individuals are estimated to consume 10% body weight in vegetation per day.

REPRODUCTIVE BIOLOGY

Males and females mature at 2.5–6 years. Calving interval is 2.5–3 years. Females are seasonally polyestrous. Both males and females are promiscuous and polygamous. Estrous females may be pursued by 20 or more males for up to a month. There is no pair bonding and males play no role in care of the young. Typically, a single calf is born but twins may account for 1-2% of pregnancies. Calving is broadly seasonal in some areas and both males and females may show seasonal patterns in sexual activity. Some Florida manatees may live for 50 years or more and reproductive senility is not known.

CONSERVATION STATUS

Protected throughout the range but laws are difficult to enforce. Unknown numbers are killed illegally each year for food.



In Florida, significant numbers are killed each year from collisions with watercraft, entanglement in fishing gear, ingestion of plastic and recreational fishing gear, or drowning/crushing in canal locks and flood gates. Actual and potential habitat (seagrass) destruction is a significant conservation factor throughout the range. Runoff of anthropogenic chemicals (pesticides, etc) may be a problem range-wide. Natural and artificial warm water refugia in Florida are key habitat components in Florida. The Florida manatee has a minimum population of 3,000–3,500 (as of 2003). Population estimates for the Antillean manatee are not available.

SIGNIFICANCE TO HUMANS

Historically, a source of meat, fat, oil, hide, bone. Some use in clearing waterway vegetation in Florida and Georgetown, Guyana. ◆

West African manatee

Trichechus senegalensis

TAXONOMY

Trichechus senegalensis Link, 1795, Senegal.

OTHER COMMON NAMES

English: African manatee; French: Lamantin; German: Seekuh, manati.

PHYSICAL CHARACTERISTICS

Similar in body shape and size to the West Indian manatee but with a blunter snout, protruding eyes, and a slimmer body. Fingernails are present. Good data are lacking.

DISTRIBUTION

West Africa from Senegal southward to Angola.

HABITAT

Coastal, estuarine, riverine, and lacustrine (lakes).

BEHAVIOR

Similar to the West Indian manatee but details are lacking. The major social unit is the cow-calf pair.

FEEDING ECOLOGY AND DIET

Feeds on submerged, mid-water, floating, overhanging, and bank vegetation. Diet may include some invertebrates.

REPRODUCTIVE BIOLOGY

Details not well known. Thought to be similar to the West Indian manatee.

CONSERVATION STATUS

Animals are still hunted throughout their range. Habitat degredation is a potential problem. Range-wide data are lacking and there are no reliable population estimates.

SIGNIFICANCE TO HUMANS

Historically hunted for meat, fat, oil, hides and bones. Culturally significant in some areas and some hunting continues to this day for food and reduce damage to fishing gear and rice fields. In some areas of Cameroon, local people fear manatees and do not hunt them. \blacklozenge

Amazonian manatee

Trichechus inunguis

TAXONOMY

Trichechus inunguis (Natterer, 1883), Rio Madeira, Brazil.

OTHER COMMON NAMES

French: Lamantin de l'amazone; Spanish: Vaca marina amazónica.

PHYSICAL CHARACTERISTICS

The smallest of the three species of manatee. Maximum body length is 9 ft (3 m) or less and body mass is less than 1,100 lb (500 kg). Color generally gray and most individuals have a white or pink abdominal patch of variable size. Fingernails are absent.

DISTRIBUTION

Throughout the Amazon River basin. No reliable population estimates are available.

HABITAT

All accessible freshwater rivers and lakes in the Amazon basin. Does not enter saltwater.

BEHAVIOR

Considered to be semi-social with the cow-calf pair being the dominant social grouping.

FEEDING ECOLOGY AND DIET

Feeds on a variety of floating, overhanging, and bank vegetation. In the dry season, some Amazonian manatees are thought to fast for several months when water levels in lakes are low and vegetation is not accessible.

REPRODUCTIVE BIOLOGY

Thought to be similar to the West Indian manatee in general terms, but good details are lacking. Gestation is about one year. Calves are 2.5–3.5 ft (85–105 cm) long and weigh 22–33 lb (10–15 kg) at birth.

CONSERVATION STATUS

Still hunted to an unknown extent. Actual and potential habitat destruction and degradation are probably the biggest threats.

SIGNIFICANCE TO HUMANS

Historically hunted for meat, fat, oil, hides and bone. Middle ear bones (stapes) thought to have aphrodisiac powers. \blacklozenge

Resources

Books

Dierauf, L. A. and F. M. D. Gulland, eds. *CRC Handbook of Marine Mammal Medicine*, 2nd ed. Boca Raton, Florida: CRC Press, 2001. Domning, D. P. "Desmostylia." In *Encyclopedia of Marine Mammals*, edited by William F. Perrin, Bernd Würsig and J. G. M. Thewissen. San Diego: Academic Press, 2002.

Resources

——. "Sirenian Evolution." In *Encyclopedia of Marine Mammals*, edited by William F. Perrin, Bernd Würsig and J. G. M. Thewissen. San Diego: Academic Press, 2002.

- Hartman, D. S. Ecology and Behavior of the Manatee (Trichechus manatus) in Florida. Lawrence, KS: American Society of Mammalogists, 1979.
- Kaiser, H. E. Morphology of the Sirenia. Basel: S. Karger, 1974.
- Marmontel, M., D. K. Odell, and J. E. Reynolds III. "Reproductive Biology of South American Manatees." In *Reproductive Biology of South American Vertebrates*, edited by William C. Hamlett. New York: Springer-Verlag, 1992.
- Odell, D. K. "Sirenian Life History." In *Encyclopedia of Marine Mammals*, edited by William F. Perrin, Bernd Würsig and J. G. M. Thewissen. San Diego: Academic Press, 2002.
- O'Shea, T. J., B. B. Ackerman, and H. F. Percival. *Population Biology of the Florida Manatee*. Washington, DC: U. S. Department of the Interior, National Biological Service, 1995.
- Reynolds, J. E. III, and D. K. Odell. *Manatees and Dugongs*. New York: Facts On File, 1991.
- Reynolds, J. E. III, and J. A. Powell. "Manatees." In *Encyclopedia of Marine Mammals*, edited by William F. Perrin, Bernd Würsig and J. G. M. Thewissen. San Diego: Academic Press, 2002.
- Reynolds, J. E. III, and S. A. Rommel, eds. *Biology of Marine Mammals*. Washington, DC: Smithsonian Institution Press, 1999.
- Rice, D. W. Marine Mammals of the World: Systematics and Distribution. Lawrence, KS: The Society For Marine Mammalogy, Special Publication Number 4. 1998.
- Rommel, S. A., D. A. Pabst, and W. A. McLellan. "Skull Anatomy." In *Encyclopedia of Marine Mammals*, edited by

William F. Perrin, Bernd Würsig and J. G. M. Thewissen. San Diego: Academic Press, 2002.

- Rommel, S. A., and J. E. Reynolds III. "Skeletal Anatomy." In *Encyclopedia of Marine Mammals*, edited by William F. Perrin, Bernd Würsig and J. G. M. Thewissen. San Diego: Academic Press, 2002.
- Twiss, J. R., and R. R. Reeves, eds. Conservation and Management of Marine Mammals. Washington, DC: Smithsonian Institution Press, 1999.

Periodicals

- Anderson, P. K. "Habitat, niche, and evolution of sirenian mating systems." *Journal of Mammalian Evolution* 9, nos. 1–2 (2003): 55–98.
- Deutsch, C. J., J. P. Reid, R. K. Bonde, D. E. Easton, H. I. Kochman, and T. J. O'Shea. "Seasonal movements, migratory behavior, and site fidelity of West Indian manatees along the Atlantic coast of the United States." *Wildlife Monographs* 151 (2003):1–77.
- Domning, D. P. "Bibliography and index of the Sirenia and Desmostylia." Smithsonian Contributions in Paleobiology 80 (1996): 1–611.
- O'Shea, T. J. "Manatees." *Scientific American* 271, no. 1 (1994): 50–56.

Organizations

- Save the Manatee Club. 500 North Maitland Avenue, Maitland, FL 32751 United States. Phone: (407);539-0990. Fax: (407) 539-0871. E-mail: education@savethemanatee.org Web site: http://www.savethemanatee.org
- Sirenian International, Inc.. 200 Stonewall Drive, Fredericksburt, VA 22401 United States. E-mail: caryn@sirenian.org Web site: http://www.sirenian.org>

Daniel K. Odell, PhD

• Perissodactyla (Odd-toed ungulates)

Class Mammalia Order Perissodactyla Number of families 3 Number of genera, species 6 genera; 16 species

Photo: Grevy's zebra (*Equus grevyi*) grazing. (Photo by K. & K. Ammann. Bruce Coleman, Inc. Reproduced by permission.)



Introduction

Perissodactyla are exclusively large terrestrial herbivores. Also commonly known as perrisodactyls, or odd-toed ungulates, this order is extremely diverse; from the robust, horned white rhinoceros (*Ceratotherium simum*) to the sleek, slender, and striped mountain zebra (*Equus zebra*).

Traditionally, there are three families within the order Perissodactyla: the Tapiridae (tapirs), the Rhinocerotidae (rhinoceroses), and Equidae (asses, horses, and zebras). These three families include six genera and 16 species.

Evolution and systematics

Despite excellent fossil records, the phylogeny of Perissodactyla is not well understood in terms of both the relationship within the order and the position among other orders of mammal. The perissodactyls as well as artiodactyls originated from the Condylarthra, the dominant mammalian herbivores of the early Paleocene (about 65 million years ago [mya]). Condylarths are considered to be ancestors of many of the other lineages of large mammals. Despite the superficial similarities between horses and cows, rhinos and hippos, tapirs and pigs, the former of each pair belongs to the Perissodactyla,





A Clydesdale horse and a miniature horse side by side. (Photo by R. Van Nostrand/Photo Researchers, Inc. Reproduced by permission.)

and the later to the Artiodactyla. The similarities between them have largely come about due to convergent evolution. However, mitochondrial genomes studies suggest that the order Perissodactyla is part of one eutherian clade, comprising also Pholidota, Carnivora, and Cetertiodactyla (Artiodactyla and Cetacea). The oldest identifiable perissodactyl fossils are from the early Eocene (about 50 mya). By this time, 14 radiated families were evident. During this epoch, perissodactyls were dominant ungulates, far outnumbering the artiodactyls. By the end of Oligocene (25 mya), eight families were extinct. By the early Miocene epoch, only the tapirids, rhinocerotids, equids, and Chalicotheriidae remained. This last family included unusual ungulates with large forelimbs and short hind limbs adapted for standing semi-erect to feed on tall trees. As the perissodactyls declined, there also seems to have been some definite ecological replacement of them by artiodactyls.

Originating in the early Eocene epoch of North America, tapirs migrated into Asia and Central and South America. Tapirs were extirpated throughout most of North America by the late Pleistocene epoch. A combination of migration and extirpation resulted in a discontinuous distribution today. The current genus *Tapirus* dates from 20 mya in the Miocene epoch. There are four extant species in the single genus *Tapirus*. Tapirs belong to among the most primitive large mammals in the world.

Fossil evidence of rhinocerotids dates from the late Eocene in Asia and North America. Most of today's genera date from the Miocene (10–25 mya). They were extinct in North America by the end of the Pliocene (2 mya). Rhinocerotids were abundant and widespread in the Old World until the late Pleistocene epoch (about 60,000 years ago). The largest land mammal that ever lived was a rhinocerotid, *Indricotherium transouralicum (Baluchitherium*) grangeri), which was at least 16.5 ft (5 m) high at the shoulder and to 44,000 lb (20,000 kg) of body mass. Mitochondrial analysis identified a basal divergence between the African and the Asian species about 26 mya. There are four extant genera (*Diceros, Rhinoceros, Dicerorhinus*, and *Ceratotherium*), with five living species.

The fossil history of equids is one of the best documented for any mammalian family. This history shows increasing body size or skull proportion and reduction of the number of digits. However, the evolution of equids was not a directed progressive process, but a complex radiation of numerous divergent and overlapping lineages. Equids passed most of their evolution in North America, with migration to Eurasia and Africa during the Miocene and to Central and South America in the Pliocene and Pleistocene epochs. The earliest of the horse-like ancestors, Hyracotherium, appeared in the Eocene, about 54 mya. It was a small dog-size mammal that browsed on low shrubs of forest floor. When grasses extended in the Miocene, equids began to radiate. Overall body size increased, which reduced relative nutritional demands. By the early Pleistocene (2 mya), the one-toed equids had spawned the genus Equus, which rapidly spread. As environment changed, populations became isolated, giving rise to the living species. The first to split off from the equid stream was the Grevy's zebra (Equus grevyi), which, despite its stripes, is only distantly related to the other two zebra species. However, the ancestor of all equines was probably striped. The horses became extinct only about 10,000 years ago in the New World, but horses were reintroduced by the Spanish conquistador Hernando Cortes in 1519. The number of extant equid species is open to debate: seven to 10 species, all in the genus Equus, are recognized. Many subspecies and regional forms (mainly in zebras) are known.

Physical characteristics

The unifying characteristic of Perissodactyla is their single toe (or three toes together) bearing the weight of the animal, with the axis of each limb passing through the enlarged third digit. Tapirs have four digits on the forefeet and three digits on the hind feet, whereas rhinos have three digits on all feet. The single third digit is the only one remaining in equids. This is a condition of maximum specialization for running. The functional toes in both Perissodactyla and Artiodactyla end in hoofs, but the structure of the foot is different. The median metacarpals and metatarsal bones are not fused into a cannon bone as in artiodactyls. Perissodactyls have a deep pulley-like groove in the proximal surface of the anklebone (astralagus), which limits the limbs to forward-backward movements. The fibula does not articulate with the heel bone (calcaneum).

The perissodactyls show great range in body size and shape. The smallest species is the mountain tapir (*Tapirus pinchaque*), which weighs to 485 lb (220 kg). The largest species, the white rhinoceros (*Ceratotherium simum*), can weigh over 7,700 lb (3,500 kg). In most species, adult males are notably larger than females, while in some tapirs, the females are bigger.

The general form of tapirs is heavy, with short and stout limbs, a short tail, medium-sized oval ears extending out and

upwards, small eyes flush with the head, and short fleshy proboscis formed by the upper lip and nose, with the nostrils located at the tip. The back of tapirs is arched, with the hind legs about 4 in (10 cm) higher than the forelegs, so the hind feet support the majority of their weight. This may be related to the fourth toe being absent on the hind feet. The compact, streamlined shape of the body is ideal for pushing through the dense undergrowth of the forest floor. Neotropical tapirs have short bristly manes extending along the back of the neck, protecting the most vulnerable part of the body against predators. Tapir skin is tough and covered with sparse hairs; only the mountain tapir has a thick coat, which protects it from the cold.

Rhinoceroses are large, heavy animals with short, stout legs. The eyes are small and pig-like, located on the sides of head. Vision is not especially acute. The ears are erect, tubular, tufted with hair, and fairly large, and hearing is excellent. The skin is thinly covered with hairs in Dicerorhinus and is nearly naked in the other species; in Rhinoceros, the skin is deeply folded across the back. One horn in Rhinoceros or two horns in all other rhinos have no bony core or keratinized sheath, but a dermal mass of agglutinated hair rest. The horns are developed upon a rough vascular cushion of bone on the midline of the nasal bones for the anterior horn and on the midline of the frontal bones for the posterior horn, when present. The horns can reach 70 in (175 cm) in length in the white rhinoceros (Ceratotherium simum). Rhinoceros horns grow throughout the animal's life, and are re-grown if lost. A further peculiarity of rhinos is that, as in elephants, the testes do not descend into a scrotum. The penis, when retracted, points backwards so that the urine is directed to the rear by both sexes.

All equids are medium sized with long heads and necks and slender legs. The ears are moderately long and erect, but can be moved to localize sounds. An erect mane covers the neck, but in the domestic horse, it falls to the side. All equids have long tails, with flowing hair in horses or with short hair only at the tip in ass and zebras. All African equids are partially striped on the legs (ass) or wholly black and white striped (zebra). The coat of Asian asses and horses are more uniform in color: dun in Przewalski's horse (*Equus caballus przewalskii*), from tan to gray in asses.

The skull in all species is elongated by the lengthening of the rostrum. The cheek teeth of all perissodactyls are brachydont (low-crowned), hypsodont (high-crowned), or lophodont (with elongated ridges), with 24–44 teeth. Three upper incisors are retained in the tapirids and equids; in the rhinos, they are reduced in numbers, or absent altogether. In tapirs, the canines are sharp, conical, and relatively short, separated by a diastema (space) from the cheek teeth. Perissodactyls have to consume large quantities of tough fibrous food, so the lower jaw is very deep and the masseter muscle is very large. The lips are thick and freely movable in all species.

In the Perissodactyla, the stomach is simple, and the cecum is enlarged to form a chamber in which microorganisms live and digest plant cellulose (hindgut fermentation). Food passes through the digestive system about twice as fast as through that of ruminating artiodactyls. Because food is retained for less time, digestion is less efficient. For example, the digestive efficiency of a horse is only about 70% of that of a cow. Perissodactyls compensate for reduced efficiency by consuming more food per unit of body weight. The enlarged cecum and colon provide storage and surface area for absorbtion of nutrients. In white rhinoceros (*Ceratotherium simum*), the cecum consists of a small chamber, whereas the colon is enlarged. The cecum may be functionally replaced by the well-developed colon, which may act as the main fermentation tank. Perissodactyls have a bicornuate uterus, diffuse placentation, and no clavicle or penis bone (baculum). The gallbladder is missing, and milk nipples are placed in groins.

Distribution

Perissodactyla have limited distribution in Africa, Asia, and America, but some hundred years ago they occupied much bigger areas of these continents, as well as Europe. The tapirs have a discontinuous distribution in the Neotropical Central and South America and in southeastern Asia. The rhinoceroses are distributed in sub-Saharan Central and East Africa and in the Indomalayan region of tropical Asia. The natural distribution of equids includes eastern and southern Africa and Asia from Near East to Mongolia. The wild horses became extinct in Europe during the nineteenth century. Only the domestic horse is found worldwide, and it has spawned feral populations in North America on the western plains and on east coast barrier islands, and in the mountains of Western Australia.

Habitat

Perissodactyls are able to occupy different habitats from the deserts to tropical rainforests. Tapirs usually do not occur far from permanent water and are associated with a variety of moist tropical forested habitat, including dry deciduous



Przewalski's wild horse (*Equus caballus przewalskii*) spends the majority of the day foraging for food. (Photo by Tom McHugh/Photo Researchers, Inc. Reproduced by permission.)



A dwarf pony at the Frankfurt Zoo, Germany. (Photo by Tom McHugh/Photo Researchers, Inc. Reproduced by permission.)

forest as well as multistratal tropical evergreen forests. Only one species, mountain tapir, is adapted to higher elevations to 14,700 ft (4,500 m) in the Andes and predominantly inhabit the paramos and dwarf forest. The other species occur in lowland and premontane forests, or in swampy grasslands. The lowland tapir (*T. terrestris*) is also common in dry parts of Paraguayan and Argentine Chaco.

Depending on the species, rhinoceroses occupy tropical rainforests, floodplains, grasslands, and scrublands. All species are dependent on a permanent water supply for frequent drinking and bathing. African rhinoceroses occupy drier savannas and arid scrublands as well as mountain rainforest. They mostly prefer edges of thickets and savannas with areas of short woody regrowth and numerous shrubs and herbs. Asian rhinos inhabit both the swamps and dense rainforests to the elevation 6,600 ft (2,000 m). Fossil forms has been found as high as 16,100 ft (4,900 m) in the Himalayas.

Equids inhabit short grasslands and desert scrublands. Only the plains zebra (*Equus burchellii*) and the mountain zebra (*Equus zebra*) occupy lusher grasslands and savannas where the vegetation is more abundant. The remaining species live in the more arid environments with sparsely distributed vegetation.

Behavior

Some perissodactyls are highly social mammals, but others live more or less solitary. Tapirs tend to move singly except for female and her dependent young. They often spend part of the day resting in mud wallows or standing water or lying in shaded thickets. Tapirs frequently use the same trail to and from wallowing and feeding sites. They mark their territories and daily routes with urine. Tapirs defecate in water or at special places near water. Communal use of trails and defecation sites permits a loose communication system within a population. Tapirs are mostly nocturnal and only partly diurnal animals. They confine much of their activity to the darkness. In the Central American tapir (Tapirus bairdii) in Costa Rica, diurnal movements could encompass as little as 7.5 acres (3 ha) or as much as 67 acres (27 ha). Nocturnal movements are larger, with activity included to 445 acres (180 ha). An adult and subadult of mountain tapir in central Colombia moved within the range of about 4.3 mi² (11 km²). Tapirs are excellent swimmers and their existence is centered close to water, which offers lush feeding grounds and escape routes from predators. Tapirs can cross deep streams by walking on the bottom. They may seek refuge in water and can stay submerged for several minutes. Tapirs have an acute sense of smell and good hearing, but seem to have poor eyesight. Tapirs walk with the proboscis close to the ground, so they can detect the scent of predators. When threatened, they usually crash off into thick brush or into the water or defend themselves by biting. Tapirs are usually silent, but communicate over distance with long whistling calls. Grunts, hiccups, and whimpers are used at close range. A low snort may be given in alarm. Density of tapirs can reached 2.1 animals per mi² (0.8 animals per km²). Males may fight ferociously to gain mating rights with sexually receptive females. Remarkable associations between tapir and a male coati exist. Tapirs can become infested with ticks and coati fed on the bloodengorged ticks by gleaning them from the tapirs' bodies.

Aside from mother and offspring pairs, rhinos generally are solitary. Small group of immature individuals may form in Indian (Rhinoceros unicornis) and white rhinos. Several individuals may come together mainly in favored wallowing areas or saltlicks. Mated pairs may form couples for a short time. The tolerance of dominant individuals, particularly males, varies by species, by region, and in response to changes in density. Rhinos display territorial behavior. Displays between males are very conspicuous: there is much strutting, broadsides with lowered head, flattened ears, and rolling eyes. Various snorts during encounters seem to have different shades of meaning. Home ranges of males can cover 50 mi² (130 km²), but some are as small as 0.4 mi² (1 km²). Females and their immediate offspring occupy home ranges 1.5-6 mi² (4–15 km²), overlapping with one or more female neighbors. When territories are maintained by resident males, their border patrolling and scent marking leave foot-scuffs, dung middens, urine spray, rubbing posts, and horned vegetation along boundaries. Males of all species sometimes fight viciously, inflicting gaping wounds. Both African species fight by jabbing one another with upward blows of their front horns. In contrast, the Asian rhinos attack by jabbing open-mouthed with lower incisor tusks, or in the case of Sumatran rhinoceros (Dicerorhinus sumatrensis), with the lower canines. Black rhinoceroses (Diceros bicornis) have a reputation for unprovoked aggression, but very often their charges are merely blind rushes designed to get rid of the intruder. Some rhinos may travel 9.5-12.5 mi (15-20 km) within 24 hours, and some individuals of the Sumatran rhinoceroses have been observed swimming in the ocean. Temperature control, digestion, and scent communication all depend upon water, and rhinos are unable to survive extreme droughts. The wallowing of rhinoceros is probably necessary to help control body temperature and to reduce insect harassment. The sense of smell is



A Persian onager (*Equus hemionus onager*). (Photo by Tom Brakefield/OKAPIA/Photo Researchers, Inc. Reproduced by permission.)

well developed. Rhinos have poor vision and are unable to detect a motionless person at a distance of more than 35 yd (30 m). Social systems can be related to differences in the density and distribution of food resources. Rhinos rarely exceed local densities of 0.4–2 animals per mi² (1–5 per km²).

Equids are highly social mammals that exhibit two basic patterns of social organization. Zebras are high-density, tropical grassland horses; asses are low-density, desert-adapted forms. The basic social units of zebras is the family group (or harems), generally 10-15 individuals made up of a highly territorial male, several females, and their offspring. Nonbreeding males, and occasionally young females, form small unstable bachelor groups. Each harem has a home range, which overlaps with those of neighbors. Home ranges vary, depending on the quality of the habitat, from 31-232 mi² (80–600 km²). In the plains zebra, temporary aggregations of 100,000 individuals may form, depending on ecological conditions. Zebras very often associate with other ungulates. Social contacts are primarily by sounds, and zebras are extremely vocal. The adult males are particularly noisy during nocturnal movements. For each social unit, the stallion's individual song (a glottal-barking bray) becomes the focal point for all harem members. The second social system, typified by the asses and Grevy's zebra, involves more ephemeral adult associations, rarely lasting longer than a few months. Temporary aggregations of one or both sexes are common, but most adult males live alone within territories from $0.8-8 \text{ mi}^2 (2-20 \text{ km}^2)$. Within this territory, owners obtain exclusive mating access to receptive females that wander through them. Other males are tolerated within the territory, but the territory holder monopolizes all access to females. The preferred range of females with offspring is often within vast territories held by mature males. Dung piles mark boundaries of territories. Estrus stimulates frequent loud braying in males. Dominance is asserted by a proud posture, with arched neck and high-stepping gait. Submission is signaled by a lower head and raised tail. The

stripes of zebra appear to serve as a visual bonding device. Black and white stripes stimulate visual neurones very strongly and appear to make them attractive to each other. The widespread theory that their strips are camouflage is therefore contradicted by the zebra behavior. The aggressively antisocial behavior of territorial animals would thus appear to be counteracted to some extent by visual attractiveness. Notwithstanding this, both males and females are mutually antagonistic and even young foals prefer members of the opposite sex. Equids are most active when the weather is cooler: at dusk, dawn, and during the night. Equid eyes are set far back in the head, giving a wide field of view. Their only blind spot lies directly behind the head, and they even have binocular vision in front. They probably can see color and, although their daylight vision is most acute, their night vision ranks with that of dogs or owls. Moods are often indicated visually by changes in ear, mouth, and tail position. Males use the flehmen, or lip-curl, response to assess the sexual states of females, and the womeronasal, or Jacobson organ, which is used for this is well developed. Reproductive competition among males for receptive females is keen. This begins with pushing contests, or ritualized bouts of defecting and sniffing, biting at necks, tearing at knees, or thrusting hind legs towards faces and chests. In contrast, amicable activities such as mutual grooming cement relationships among the females. All equids keep their coat in condition by dust bathing, rolling, rubbing, and some mutual nibbling.

Feeding ecology and diet

All perissodactyls are strictly terrestrial herbivores. The tapirs are browsers and frugivores and selectively feed on



A domesticated ass (*Equus asinus*). (Photo by St. Meyers/OKAPIA/Photo Researchers, Inc. Reproduced by permission.)

leaves, twigs, various fallen fruit, grass, aquatic vegetation, and occasionally on cultivated crops, but prefer green shoots. They follow a zigzag course in feeding, moving continuously and taking only a few leaves from any one plant. Although they may crush many seeds of fleshy fruit, the tapirs are an important disperser of seeds, since some pass through its gut unharmed. In Mexico and South America, tapirs sometimes damage young maize and other grain crops, and in Malaya, they are reputed to raid young rubber plantation.

Rhinos forage on woody or grassy vegetation and occasionally fruits, but prefer leafy material when available. They need a large daily intake of food to support their great bulk. The main rhino specialty is an ability to feed on coarse plant material. Because of large size and hindgut fermentation, rhinos can tolerate relatively high contents of fiber in their diet. Rhinos are more selective than elephants, but less so that most antelopes. In black rhinoceroses, there are special seasonal preferences for legumes, while certain other plants are always avoided. Salt is a major attraction. All rhinos are basically dependent upon water, drinking almost daily. But under arid conditions, both African species can survive up to five days



Plains zebra (*Equus burchellii*) by Mara River, Masai Mara, Kenya. (Photo by Gregory G. Dimijian/Photo Researchers, Inc. Reproduced by permission.)


without water, if their food is moist. In white rhinoceroses, a preference for short grass areas and seasonal movements to avoid waterlogged long grass confirm that this species evolved within a larger ungulate community that maintained short swards. In areas of high density, the rhinos themselves maintain grazing lawns. Linear pathways may form between grazing and water points. Frequent alterations between grazing and resting changes to long midday rest at the height of the dry season. Asian rhinos are browsers and during the course of feeding, branches up to 1 in (2 cm) thick are torn off, stems are broken or decorticated, and trees up to 6 in (15 cm) in diameter are uprooted when they lean against the tree. The rhino thus modifies the environment to meet dietary needs.

All equids forage primarily on fibrous foods. Although horses and zebras feed mainly on grasses and sedges, they will consume bark, leaves, buds, fruits, and roots, which are common for asses. Wild asses are well adapted to graze the harshest desert grasses. They used their incisors and hooves to break open tussocks. Equids can sustain themselves in more marginal habitats and on diets of lower quality than can ruminants. Equids spend most of a day and night foraging (about 60-80% of 24 hours activity). Equids are able to go without water for about three days, but zebras are totally dependent on frequent drinking. Some local populations can dig waterbeds with the hooves. Mountain zebra often occupy separate summer and winter ranges in distances up to 75 mi (120 km) apart. They move between pastures and water sources on well-worn traditional paths. The timing and intensity of grazing is strongly influenced by temperature and season, with animals taking shelter and becoming inactive during the middle of the day in summer.

Reproductive biology

Perissodactyls are long-lived, very slow breeders with low recruitment rate. Sexual maturity in tapirs is reached at two to four years of age. Breeding occurs at any time during the year and females can be sexually receptive every two months. Mating is preceded by a noisy courtship. Male and female stand head to tail, sniffing their partner's sexual parts and moving around in a circle at an increasing speed. They nip each other's feet, ears, and flanks, and prod their bellies. Usually, a single precocial young (twins are rare) is born after a gestation of 383-395 days. The average neonatal weight is about 5 lb (2.3 kg). Young have a reddish brown coat with camouflage of white spots and lines. For the first week after birth, it remains in a secluded spot while the mother feeds, and she returns periodically to nurse. The calves actively follow the mother at 10 days of age and stay with her for six to eight months, by which time the juvenile pelage is replaced with adult pelage and it is nearly adult size. A female in her prime probably produces a calf every second year. Some animals are known to live for 30 years.

Rhino females become sexually mature at three to five years of age and bear their first calves when six to eight years of age. Females are probably polyestrous, coming into heat every 46–48 days. In the African rhinos, a birth peak occurs from the end of the rainy season through the middle of the dry season. Gestation is 7–8 months in the Sumatran rhi-



Grevy's zebra (Equus grevyi) on the left and plains zebra (Equus burchellii) on the right. (Photo by K. & K. Ammann. Bruce Coleman, Inc. Reproduced by permission.)

noceros, and 15-16 months in the other species. Mating in rhinos can be a prolonged business with several hours' foreplay, and copulation often lasting for one hour. Births, usually a single non-horned calf, occur at intervals of two to five years. The body weight of newborn calves varies 55-145 lb (25-65 kg), according the species, and is about 4% of the mother's weight. Mothers produce to 5.5 gal (25 l) of milk a day and the calves gain 5.5 lb (2.5 kg) a day. Young nurse for one to four years, although the white rhinoceros begins to eat solid food by one week of age. Calves suckle milk for up one or two years and only begin to drink water after four or five months. Males first become sexually potent at seven to eight years of age, but generally do not breed before 10 years old. Nonetheless, rhinos formerly suffered low levels of natural mortality, a trait that goes with long life up to 50 years. In spite of a long lifespan, this is one of slowest recruitment rates of any large mammal.

Both young male and female equids become sexually mature at about two years age. Males do not breed until they leave the family group and gain access to other females, which is at five years of age. A single foal is born after a gestation period about a year. Only in the Grevy's zebra does gestation last slightly longer (about 400 days). Births and subsequent mating 7–10 days later occur during the wet season, when vegetation is more abundant. Neonates are precocial. Young are up and about within an hour of birth. Initially, the foal is passive and fearless and will remain alone for long periods while the mother seeks water to maintain her lactation. The offspring begin to graze at one month of age and are weaned at 6-13 months of age. Some animals are known to live for 40 years.

Conservation

There are only 16 extant species of Perissodactyla. Of these, 13 (more than 81%) are threatened with extinction and listed as endangered species (IUCN Red Data Books, CITES). A few species like the quagga (*Equus quagga*) have become extinct (the last animal died at the Amsterdam Zoo in 1883), but many other subspecies, forms, or populations also disappeared. The principal threats to perrisodactyls are the degradation of their natural habitat and human activities, mainly poaching as well as legal over-hunting. Local wars also contribute to the decline of the animals in various areas. The Special Survival Commission of IUCN—The World Conservation Union is interested in the perrisodactyls and has Specialist groups for equids, Asian rhinos, tapirs, and Afrotherian conservation.

Although tapirs have survived for millions of years, their future is not secure. All species of tapirs suffer from loss of



A black rhinoceros (*Diceros bicornis*) baby. (Photo by Christian Grzimek/OKAPIA/Photo Researchers, Inc. Reproduced by permission.)

habitat due to huge deforestation for agriculture. Most populations are declining in number and distribution. The Malayan tapir (*Tapirus indicus*) and mountain tapir are considered Endangered or threatened. Tapir meat is much prized, and tapirs are easy to locate with dogs or calls and thus vulnerable to local extinction. Tapirs avoid people and leave areas of human activities, even when hunting is controlled. The best management for survival of tapirs is forest reserves like Taman Negara in Malaya.

Populations of all rhinoceroses have declined during the last 150 years and drastic declines will probably continue. By 1970, some 70,000 black rhinoceroses were estimated to have survived in Africa. This was a fraction of the number of existing rhinos at the turn of the century. By 1990, the total number of this species living within 38 officially protected conservation areas was about 3,300. Today, the estimate is about 2,700 individuals. All species are considered to be Endangered, with the Asian species near extinction. The population of Javan rhinoceros (Rhinoceros sondiacus) is now confined to a remnant of 60 animals in the Ujung Kulon Reserve in western Java and in National Park Cat Tien in Vietnam. The Sumatran rhinoceros is now restricted to perhaps 150 animals, and the Indian rhinoceros to a few reserves in Assam, west Bengal, and Nepal, with a total number of about 1,500 animals. Rhinos are among the world's most endangered mammals. The natural habitat destruction due to the enormous increase of human population, as well as the destruction of forest by elephants, plays a significant part in the threats to the survival of these animals. Rhinos have been brought to extinction because of the very large amounts of money that people are prepared to pay for rhinoceros products. The best protection the animals have is to remain in well-managed national parks and game reserves. White rhinoceroses have been successfully translocated to parts of their former range in southern Africa and its abundance has increased from about 20 animals to 13,000. Meanwhile, strict international legislation is intended to prevent trade with rhi-

linau

222

noceros products and to punish those profiteers who deal in them. In many of the countries where rhinoceroses live, heavily armed patrols of game wardens battle with equally determined bands of poachers. Until cultural and environmental attitudes have changed, survival of rhinos will continue to depend upon captive or closely managed populations.

Despite the proliferation of domestic horses, their wild relatives are in a precarious situation. Several species are Endangered. These include Przewalski's horse and African ass (E. africanus), both of which are probably Extinct in the Wild. Their only immediate salvation lies in captive breeding and release back to available habitats in the wild. Many Przewalski's horse individuals were produced at Prague and Hellabrun zoos, and many African asses at Basel Zoo and Hai Bar Reserve in the Negev Desert. The release of Przewalski's horse to China in 1988 (from Hellabrun) and to the Mongolian desert (from Prague) is a very good example of species protection. In Europe, the last tarpans (E. caballus) died in 1806 in Poland and in 1879 in Ukraine. Almost all subspecies of Asiatic asses are seriously threatened: the Persian onager (E. *hemionus onager*), sometimes considered a distinct species, is Endangered; the kulan (E. b. kulan) occurs only in a reserve on the Barsakelmes Island in the Aral Sea; the khur (E. h. khur) occurs only in the Danghandra Reserve in India; and the Syrian onager (E. b. hemippus) is now Extinct. The true plains zebra (E. burchelli burchelli) is also Extinct since 1910. Populations of both subspecies of the mountain zebra, the Cape mountain zebra (E. zebra zebra) and Hartmann's mountain zebra (E. z. hartmanni), are small and are protected in national parks or reserves, but those of Grevy's zebra have been drastically reduced, as their beautiful coats fetch high prices. However, the primary threat to all equids has come from increased livestock farming, leading to their exclusion from traditional pastures and watering places. It would be tragic if these wonderful creatures were to go the way of the quagga.

Significance to humans

The important position of the perissodactyls in most communities of large herbivores, their use of habitat, size, social organization, and ecology, even their horns, have all exposed them to damaging interactions with humans; yet, those same characteristics have been the salvation of some. Humans are partly responsible for the dwindling numbers of perissodactyls since the Pleistocene. From the glacial and interglacial epochs in Eurasia comes a wealth of evidence from societies culturally dependent upon the hunting of perissodactyls and other ungulates. Cave paintings, drawings, and carvings made by ancient people in many areas of world bear witness to the relationship that has existed between man and perissodactyls since the dawn of human history. The crucial event in this relationship was the domestication of some equids. Despite the strong protection of most of extant wild species of perissodactyls, some of them still have a great importance for some local native nations as a food. Limited species are legally hunted for meat or for trophy.

Tapirs are hunted for food, sport, and for their thick skins, which provide good quality leather, much prized for whips



Female Indian rhinoceros (Rhinoceros unicornis) with its young. (Photo by Tom McHugh/Photo Researchers, Inc. Reproduced by permission.)

and bridles. The lowland tapir is quite easy to tame, and early colonists used them for field work.

Rhinos are illegally harvested for their horns, which, with other body parts (hide, hoof, teeth, various organs, blood, urine), are valued in traditional Asian medicine for supposed aphrodisiac and medicinal properties. While ground rhino horn is used as an aphrodisiac in parts of north India, its main use in China and neighboring counties of the Far East is as a fever-reducing agent. It is also used for headaches, heart and liver troubles, and for skin diseases. Rhino horns have also been used traditionally for making handles of daggers (jambia) worn by men in the Middle East as a sign of status. Between 1969 and 1977, horns representing the deaths of nearly 8,000 rhinos were imported into north Yemen alone. Until recent time, the hide and horn of both African species were fashioned into shields for use in battle or tribal ceremonies. As the number of rhinoceroses declines, the market value of their products naturally increases, so that today, horns are often hoarded as a good investment for the future. Under such circumstances, it is hardly surprising that rhinoceros are hunted wherever they live.

Horses and donkeys were the last of common big animals to be domesticated, and they have been the least affected by human activity. The first domestic horses appeared during the late Neolithic at about 6,000 years ago, when they may have initially been used for food. Surprisingly late, about 4,000 years ago, the use of the horse as a means of transport occurred. This event caused a revolution in the human mobility race and the development of modern techniques of warfare. All species of equids can interbreed, including the zebras, and hybrids can produce more or less viable offspring. Different species do not normally interbreed in nature and it usually requires human guile and expertise to bring it about. Hybridization between horses and donkeys occurs relatively often. The production of mules (offspring of a male donkey with a female horse) is easier than the production of hinnies (offspring of female donkey and a male horse). Today, the practical importance of domestic equids is much higher for humans than in extant wild species.

Many localities where tapirs, rhinoceroses, and wild equids occur now attract humans to observe these marvelous mammals in their mystery and beauty.

Resources

Books

- Corbet, G. B., and J. E. Hill. *The Mammals of the Indomalayan Region: A Systematic Review.* New York and Oxford: Oxford University Press, 1992.
- Eisenberg, J. F., and K. H. Redford, eds. Mammals of the Neotropics. The Central Neotropic. Volume 3. Ecuador, Peru, Bolivia, Brazil. Chicago and London: The University of Chicago Press, 1999.
- Estes, R. D., and D. Otte. *The Behavior Guide to African Mammals.* Berkeley: University of California Press, 1990.
- Feldhamer A., L. C. Drickamer, S. H. Vessey, and J. F. Merritt. *Mammalogy: Adaptation, Diversity, and Ecology*. New York: McGraw-Hill,1999.
- Kingdon, J. The Kingdon Field Guide to African Mammals. London: Academic Press, 1997.
- Reid, F. A. A Field Guide to Mammals of Central America & Southeast Mexico. New York and Oxford: Oxford University Press, 1997.

Wilson, D. E., and D. M. Reeder. *Mammal Species of the World*. Washington, DC: Smithsonian Institution Press, 1992.

Periodicals

Arnason, U., and A. Janke. "Mitogenomic Analyses of Eutherian Relationship." *Cytogenetic Genome Research* 96 (2002): 20–32.

- Eisenmann, V. "Browsers and Grazers: Symphyseal Shapes in Equids and Tapirs (Perissodactyla, Mammalia)." *Geobios*, *Lyon* 31 (1998): 113–123.
- Froehlich, D. "Quo Vadis Eohippus? The Systematic and Taxonomy of the Early Eocene Equids (Perrisodactyla)." *Zoological Journal of the Linnean Society, London* 134 (2002): 141–256.
- Norman, J. V., and M. V. Ashley. "Phylogenetics of Perissodactyla and Tests of the Molecular Clock." *Journal of Molecular Evolution* 50 (2000): 11–21
- Robinson-Rechavi, M., and Graur D. "Usage Optimalization of Unevenly Sampled Data through the Combination of Quartet Trees: A Eutherian Draft Phylogeny Based on 640 Nuclear and Mitochondrial Proteins." *Israel Journal of Zoology* 47 (2002): 259–270.

Organizations

The World Conservation Union (IUCN)/Species Survival Commission. Rue Mauverney 28, Gland, 1196 Switzerland. Phone: 41 (22) 999-0152. Fax: 41 (22) 999-0015. E-mail: ssc@iucn.org Web site: ">http://www.iucn.org>

Jaroslav Cerveny, PhD

► Horses, zebras, and asses (Equidae)

Class Mammalia Order Perissodactyla Family Equidae

Thumbnail description

Medium-sized herbivore with long legs, hard, single-toed hooves, erect mane, long tail, and short coat; some species have a striped coat color

Size

Head and body length 77–118 in (195–300 cm); shoulder height 45–63 in (115–160 cm); weight 440–990 lb (200–450 kg)

Number of genera, species

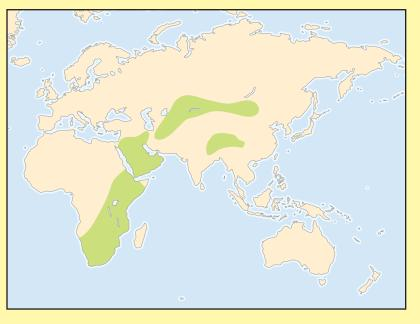
1 genus; 7 species

Habitat

Savanna grassland, shrub-land, semiarid grassland, and desert grassland

Conservation status

Extinct in the Wild: 1 species; Critically Endangered: 1 species; Endangered: 2 species; Vulnerable: 1 species; Lower Risk/Least Concern: 2 species



Distribution Sub-Saharan Africa, Middle East, Arabia, Central Asia, and Mongolia

Evolution and systematics

The fossil record of the family Equidae begins 55 million years ago in the Eocene with the small "dawn horse," *Eobippus*. The main trends in the evolution of Equidae were an increase in body size, lengthening of the legs, reduction in the



Grevy's zebra (*Equus grevyi*) is taller and heavier than the Burchell's zebra. (Photo by David M. Maylen III. Reproduced by permission.)

Equidae is in the order Perissodactyla, the odd-toed ungulates. This order also includes Rhinocerotidae and Tapiridae. Equidae has one genus, *Equus*. Current taxonomy identifies seven species in this genus. However, taxonomy is an evolving science and questions remain concerning evolutionary and genetic relationships and whether some species should be split or combined.

seven species of equids survived.

Physical characteristics

Equids are medium-sized odd-toed ungulates. Anatomically, they are adapted for moving quickly and efficiently (long legs), feeding on higher-fiber grasses (high-crowned premolars and molars), quicker digestion of high-fiber forage (single stomach and rear-gut fermentation), and moving over hard and rocky substrate (single-toed hoof).

number of toes culminating with the single-toed hoof, in-

creasing height and complexity of crown patterns in the cheek

teeth, lengthening and deepening of the skull to accommo-

date the high-crowned cheek teeth, and an increase in the size

and complexity of the brain. The mainstream of equid evo-

lution occurred in North America and during the Pleistocene, when the modern genus *Equus* appeared and spread to Eurasia and Africa. In North America, there were approximately eight equid species. However, during the late Pleistocene, there was a mass extinction of mammals in North America and all the equid species disappeared. In Eurasia and Africa,



A young plains zebra (Equus burchellii) showing submissive behavior. (Photo by Rudi van Aarde. Reproduced by permission.)

The three species of zebra each have different stripe patterns. Within a species, it is possible to identify individuals by their unique rump and side stripe patterns. The African wild ass (*Equus africanus*) has stripe patterns on its legs that make it possible to distinguish individuals. The Asiatic wild ass (*E. hemionus*) and the kiang (*E. kiang*) do not have stripes and the identification of individuals is more difficult. Przewalski's horse (*E. caballus przewalskii*) may have leg stripes. All equid species have a short coat, although in temperate latitudes (e.g., the Przewalski's horse) they may grow a thicker, longer coat. Male and female may differ by less than 10% in terms of height and weight. There is little sexual dimorphism in equid species.

Distribution

Equids are found in sub-Saharan Africa, the Middle East, Arabia, Central Asia, and Mongolia. Although most of equid evolution occurred in North America, no wild equids are found there today. The radiation of the genus *Equus* occurred in Eurasia and into Africa. Four species are found in Africa and the remaining three species occur in the Middle East, Arabia, central Asia, and Mongolia.

Habitat

Equids are mainly grazers and the different species can thrive in habitats from below sea level in extreme deserts (e.g.,

the Danakil Desert) to mesic grasslands (e.g., the Serengeti Plains) to dry mountain grassland and shrubland.

Behavior

Social organization and reproductive strategies in equids are a complex interaction of individual feeding requirements, access to females, and defense against predation. Individuals will form groups when benefits exceed costs in terms of feeding, predation, disease, and reproduction. The density, continuity of distribution, and biomass of forage are key factors in the stability of association and the spacing of equids. However, water distribution and predation pressure are also important factors. When forage and water availability allows females to be gregarious and form stable groups, then a male can attempt to control access to these females. Among equids, these female groups form strong bonds, and if a male is removed, the females often maintain a stable group. Age and fighting ability and the adult sex ratio can also affect a harem male's success in defending his female group against bachelor males. The harem-defense type of social organization is characterized by long-term, stable non-territorial groups composed of one adult male and one or more females and their offspring (e.g., plains zebra, Equus burchellii; mountain zebra, E. zebra; Przewalski's horse. Other males live in what are often termed bachelor


groups. The adult females remain in the social group through time, but another male might displace the current harem male. The group male has exclusive mating rights. Occasionally, there is a subordinate adult male within the group that is reproductively active, but has lower reproductive success. Foals born into a group usually remain with it for two to three years or longer. Dispersal time of young males and females and the causation varies. In plains zebra, a young female might be abducted during her first estrus, but young males tended to leave on their own. In mountain zebra, young females might be driven away by their mothers and young males might be chased away by the dominant male. Among equid populations that have a harem mating system (female-defense polygyny), the following have been observed:

- Multi-male harem groups in which all males defend the females and the dominant male achieves the most copulations.
- Harem males that form alliances and cooperatively defend their harems.
- Populations in which adult male sex ratio is significantly low and single-male harems encounter less intrusion/harassment from bachelor males.

Harassment involving chases and copulations can negatively affect a female's feeding rate and may even result in abortion or involve infanticide.

A prerequisite for the cost-effective viability of femaledefense polygyny (stable family/harem groups) is a spatial and temporal patterning of resource availability such that it is possible for females to feed in close proximity. In more mesic habitats, forage for ungulates tends to be more abundant with a more continuous distribution. Large stable groups are more likely to form when one individual's foraging does not adversely affect a conspecifics' foraging. Consequently, closer spacing and larger aggregations are possible when food is abundant. Conversely, food shortages will tend to limit group size and stability.

Predation pressure on large mammals, like equids, should increase the tendency to form groups in order to improve detection of and/or defense against predators. The potential for polygyny among equids is further enhanced because females are able to provide nutritional care for their young, and females do not come into estrus synchronously, which enables a male to mate with several females. Thus, in a mesic habitat, a male can control access to multiple females by virtue of their gregariousness and their non-synchronous estrus. From the female point of view, abundant food allows



A herd of Grevy's zebras (Equus grevy) grazing. (Photo by K & K Ammann. Bruce Coleman, Inc. Reproduced by permission.)



Plains zebras (*Equus burchellii*) drinking in Etosha National Park, Namibia. (Photo by Dr. Eckart Pott. Bruce Coleman, Inc. Reproduced by permission.)

closer spacing with other females and gregariousness enhances predator detection. In addition, the presence of a dominant male precludes harassment by other males in the population.

In more arid environments, limited food availability (both spatially and temporally) usually does not permit females to forage in close proximity and/or to be associated consistently. In dry habitats, equids exhibit the same nutritional and reproductive characteristics (e.g., females provide nutrition and females tend to come into estrus asynchronously), which allow males to attempt multiple matings, but indirectly control access to the females. In most cases, they actually control access to a critical resource, i.e., water. In the resource-defense type of social organization, the only stable groups are a female and her offspring. No permanent bonds persist between adult individuals (African wild asses, Grevy's zebra, E. grevyi; and Asiatic wild asses). Some males are territorial, dominate their areas for years, and have exclusive mating rights within their territories. Conspecifics of both sexes are tolerated in these territories.

Feeding ecology and diet

Equids are primarily grazers and have dental adaptations for feeding on grasses. Their high-crowned molars with complex ridges allow them to effectively grind grasses with higher-fiber content. Though individuals will select the most nutritious and lower-fiber forage, they can process senescent and higher fiber grasses. Equids also have a single stomach and hindgut fermentation. This allows them to digest and assimilate larger amounts of forage during a 24-hour period. By contrast, ruminants with a four-chambered stomach are limited in the volume of forage that can be digested in a 24-hour period. Equids are more effective in assimilating forage and can tolerate and survive on a greater breadth of diet in terms of relative forage quality/nutrition.

Reproductive biology

Equids are polyestrous and their estrous cycles are 19–35 days long. They breed seasonally and will cycle until conception or the end of the season. In the temperate zone, the breeding season is in the spring with the appearance of better forage and weather. In the tropics, breeding usually occurs during the rainy season. The mating system of equids tends to vary, depending on environmental conditions. Equid gestation is 11–12 months in duration. Soon after the birth of the foal, the female will come into postpartum estrus (7–18 days). This means that a female has the capability of producing a foal every year at approximately a 12-month interval. However, wild equids rarely produce a surviving foal every year. Normally, they will have a foal every other year if nutritional conditions permit. Natality in the African wild ass correlates significantly with rainfall during the previous 12 months, e.g., the period of gestation.

Wild equids have been observed to reach puberty at one to two years of age. However, wild equids normally produce their first foal at three to five years of age. In the more arid habitats, age of first reproduction may be five years. There is limited information on natality and survivorship in wild equids. Natality can be 0.0–1.0 in African wild ass, but with



Grevy's zebras (*Equus grevyi*) in a territorial fight. (Photo by K & K Ammann. Bruce Coleman, Inc. Reproduced by permission.)



Khurs (Equus hemionus khur) in Tann, India. (Photo by Animals Animals @Anup Shah. Reproduced by permission.)


many wild equids, the average hovers around 0.5. Data on foal and yearling survival are equally sparse. More is known about adult survival in the plains zebra. Based on aging of skulls, adult female annual survival was 0.9–1.0 and most females died by age 16. Plains zebras live in mesic grasslands, and during most years, nutrition may be less of a limiting factor. Wild equids living in more extreme arid environments may have lower survival rates. There is useful information from domestic and feral horses and donkeys. However, these data need to be used with caution as these populations have a long history of domestic breeding and have been introduced to their current habitats.

Data on recently introduced wild equids (e.g., Asiatic wild ass) indicate that, with good environmental conditions, they can exhibit a rapid growth rate. But most wild equids either have stable populations (plains zebra in the Serengeti) or exhibit severe declines due to severe winters and severe drought. Predation can also impact population growth rates and stability. Once again, there are insufficient data as to what age and sex classes are most affected. Predation normally has the most impact on the survival of foals. Disease can also be a source of major mortality in equid populations. Predation by humans, transmission of disease from domestic livestock, and competition for forage and water are major threats to the continued existence of wild equids.

Conservation status

Family Equidae contains one genus, *Equus*, and seven species. Of these, one is Critically Endangered, two are Endangered, one is Vulnerable, and one is Extinct in the Wild.

Only two species have large enough populations to be considered Lower Risk/Least Concern. But one of these, the Asiatic wild ass, illustrates the vulnerability of all wild equids. Kulan, the subspecies of Asiatic wild ass in Turkmenistan, were reduced from a population of approximately 6,000 to



A feral donkey (*Equus* sp.) in Custer State Park, South Dakota, USA. (Photo by Animals Animals ©Mickey Gibson. Reproduced by permission.)



Wild horses in the Amargosa Desert of Nevada. (Photo by Mark Newman. Bruce Coleman, Inc. Reproduced by permission.)

roughly 700 individuals in a few years time. This was attributed to human hunting.

Wild equids in their native habitats are threatened by hunting for food and medicine, competition with livestock and people for access to water and forage, fragmentation and reduction of habitat, small population size, and inter-breeding with domestic horses and donkeys.

Significance to humans


Since Paleolithic times, wild equids have been a source of inspiration to artists on cave walls and canvas. Their beauty and speed have been the personification of independence and freedom. Their domestic relatives have had major significance in the social and agricultural history of man. Less well understood is the significant role of wild equids in the ecology of multiple-grazer/browser ecosystems.



Mustangs fighting. (Photo by Jonathan Wright. Bruce Coleman, Inc. Reproduced by permission.)



A dwarf shetland pony with a foal. (Photo by Animals Animals @Robert Maier. Reproduced by permission.)



1. Asiatic wild ass (*Equus hemionus*); 2. Grevy's zebra (*Equus grevyi*); 3. African wild ass (*Equus africanus*); 4. Plains zebra (*Equus burchellii*); 5. Przewalski's horse (*Equus caballus przewalskii*); 6. Kiang (*Equus kiang*); 7. Mountain zebra (*Equus zebra*). (Illustration by Barbara Duperron)

Species accounts

African wild ass

Equus africanus

TAXONOMY

Equus africanus Heuglin and Fitzinger, 1866, Atbara River, Sudan.

OTHER COMMON NAMES

English: Somali wild ass, Nubian wild ass, Abyssinian wild ass; French: Ane sauvage; German: Wildesel.

PHYSICAL CHARACTERISTICS

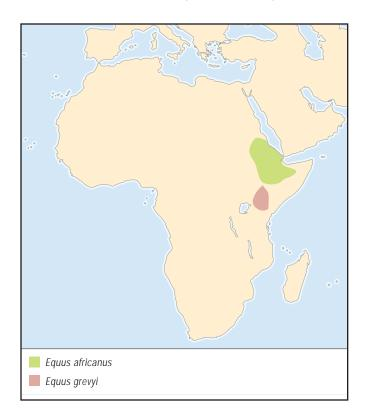
Body length 78.7 in (200 cm); shoulder height 49.2 in (125 cm); weight 615 lb (280 kg). Is a medium-sized, long-eared, long-legged, hoofed ungulate, with a short shiny coat that is tan to gray in color with white belly and chest. The mane is erect, pale in color with a dark edge. The muzzle is white with gray between and around the nostrils and on the lips. There is a stripe down the back. The Somali subspecies, *E. africanus so-maliensis*, has leg stripes and occasionally a shoulder stripe. The Nubian subspecies, *E. africanus africanus*, has a shoulder stripe, but no leg stripes.

DISTRIBUTION

Within the last 20 years its historic range has been reduced by more than 90%. They are currently found in low density in Eritrea and Ethiopia. Small populations may persist in Somalia and Sudan.

HABITAT

They live in extreme desert conditions (less than 7.8 in [less than 200 mm] of rainfall), mostly in the rift valley of the Horn



of Africa. They range from below sea level to approximately 2,000 ft (700 m). The substrate can vary from sandy soil to lava rock. Like all wild equids, they need to have access to water and it is estimated that during the dry season they stay within 18.6 mi (30 km) of permanent water sources.

BEHAVIOR

Lives in small temporary groups that are typically composed of fewer than five individuals. The only stable groups are composed of a female and her offspring. In temporary groups, the sex- and age-group structure varies from single-sex adult groups to mixed groups of males and females of all ages. Adult males typically are solitary, but on occasion associate with other males. Adult females were usually associated with their foal and/or yearling. Some adult males are territorial and only territorial males have been observed copulating with estrous females.

FEEDING ECOLOGY AND DIET

They feed primarily on available grasses, but will also utilize browse.

REPRODUCTIVE BIOLOGY

Probably polygamous. Polyestrous, and most foals are born during the rainy season from October–February. A few females have produced foals every other year, but other females have surviving foals at longer inter-birth intervals. Females have not been observed to produce their first foal before the age of five years. Natality is strongly correlated with rainfall during the previous 12-month period. Gestation is approximately 12 months.

CONSERVATION STATUS

Critically Endangered, with a 90% reduction in range in the last 20 years. Major threats are hunting for food and medicine, potential competition for water and forage with domestic livestock, and possible interbreeding with domestic donkeys.

SIGNIFICANCE TO HUMANS

In some areas where they occur, they are used for meat and medicine. In Eritrea, they are conserved by the local Afar pastoralists as an important part of the natural environment. \blacklozenge

Grevy's zebra

Equus grevyi

TAXONOMY

Equus grevyi Oustalet, 1882, Galla country, Ethiopia.

OTHER COMMON NAMES French: Zebra de Grevy; German: Grevyzebra.

PHYSICAL CHARACTERISTICS

Body length 118.1 in (300 cm); shoulder height 63 in (160 cm); weight 990 lb (450 kg). Is the largest wild equid; a mediumsized, long-legged, hoofed ungulate with large rounded ears and a short coat that is striped black and white. The belly is white and the mane is erect and striped. The muzzle is white with gray between and around the nostrils and on the lips. There is a dark stripe with white margins down the back.

DISTRIBUTION

Currently found in low density in Kenya from the Laikipia Plateau to the Ethiopian border. They are also found in southern Ethiopia in the Chalbi and Borana reserves. The northernmost population is found in the Alledeghi Wildlife Reserve of Ethiopia. A small population may persist in southeastern Sudan.

HABITAT

Live in arid and semiarid grasslands. They need to have access to water. Lactating females need access to water every one to two days.

BEHAVIOR

Has a territorial mating system; territorial males dominate on large resource territories, usually in the vicinity of permanent water sources. Lactating females with young foals (less than three months of age) tend to stay on these territories for daily access to water. Thus, when they come into postpartum estrus, the territorial male has better access to reproductive females. Live in small temporary groups and the only stable social group is composed of a female and her offspring. In temporary groups, the sex and age-group structure varies from single-sex adult groups to mixed groups of males and females of all ages. Adult males typically are solitary, but on occasion associate with other males.

FEEDING ECOLOGY AND DIET

Feed primarily on available grasses, but will also utilize browse during drought periods.

REPRODUCTIVE BIOLOGY

Polygamous. Polyestrous, and most foals are born after periods of good forage availability. During droughts, females will be anoestrous. Gestation is approximately 13 months, and age of puberty at three to four years.

CONSERVATION STATUS

Endangered, with a 70% reduction in population size in the last 30 years. Major threats are hunting for food, medicine, and hides, competition for water and forage with people and domestic livestock, and loss of habitat.

SIGNIFICANCE TO HUMANS

In some areas where they occur, they are used for meat and medicine. In recent times, they were one of the most important herbivores in the arid and semiarid grasslands of Kenya and Ethiopia. Due to their severe decline in numbers, they no longer play an important role in the biodiversity of these grassland ecosystems. \blacklozenge

Mountain zebra

Equus zebra

TAXONOMY

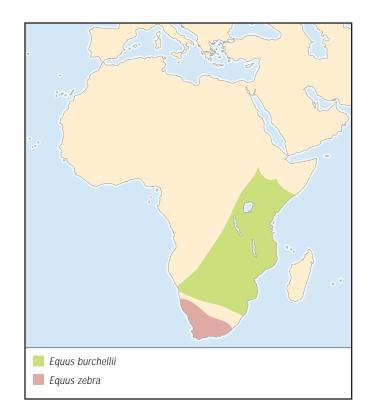
Equus zebra Linnaeus, 1758, Paardeburg near Malmesbury, southwest Cape Province, South Africa.

OTHER COMMON NAMES

English: Cape mountain zebra, Hartmann's mountain zebra; French: Zebre de montagne; German: Bergezebra.

PHYSICAL CHARACTERISTICS

Body length 102 in (260 cm); shoulder height 59.1 in (150 cm); weight 750 lb (340 kg). Is a medium-sized, long-legged, hoofed



ungulate, with a short coat that is striped black and white with wider stripes on the rump and a white belly. A dewlap gives a distinctive appearance. The mane is erect, and also striped. The muzzle is tan to dark gray between the nostrils and on the lips.

DISTRIBUTION

Occurs in small relict populations in Cape Province of South Africa. The largest populations occur in the Mountain Zebra National Park and the Karoo National Park. The Hartmann's mountain zebra occurs in small numbers in northwestern South Africa. The main population is in Namibia and occupies most of its historic range.

HABITAT

Live in semiarid mountainous grassland and shrubland. During the hotter months, Cape mountain zebra use the more open grasslands, and move to the ravine and wooded hills in the cold months.

BEHAVIOR

Has stable family (harem) groups composed of one male and one to five females and their offspring. Bachelor males are usually less than five years of age and travel in less stable groups. In the Mountain Zebra National Park family groups have overlapping home ranges.

FEEDING ECOLOGY AND DIET

Very selective in their grazing, e.g., more leaf than stalk. However, when forage quality decreases, they can feed on higherfiber, more senescent grasses. They will also feed on browse when grass availability declines.

REPRODUCTIVE BIOLOGY

Polygamous. Polyestrous, and age at puberty may range 13–30 months. Males normally do not attain harem male status until they are five years old. Gestation is about 12 months.

CONSERVATION STATUS

Endangered, due to small population size. Major threats are fragmented and small populations, droughts and reduced access to water and forage, and interbreeding between the two subspecies.

SIGNIFICANCE TO HUMANS

They are a strikingly beautiful animal and are an important ecological component of their grassland and shrubland ecosystems. In Namibia, they are used for meat and the sale of skins. \blacklozenge

Plains zebra

Equus burchellii

TAXONOMY

Equus burchellii Gray, 1824, north Cape Province, South Africa.

OTHER COMMON NAMES

English: Common zebra, Burchell's zebra, painted quagga; French: Zebre de steppe; German: Steppenzebra.

PHYSICAL CHARACTERISTICS

Body length 98 in (250 cm); shoulder height 55 in (140 cm); weight 772 lb (350 kg). Is a medium-sized, long-legged, hoofed ungulate, with a short coat that is striped black and white. The stripe patterns vary with subspecies and geographic location. The mane is erect and striped.

DISTRIBUTION

Occurs in eastern sub-Saharan Africa from Sudan and Ethiopia to Namibia, Botswana, and South Africa. The largest populations occur in Kenya and Tanzania.

HABITAT

Live in mesic grasslands and are capable of migrating long distances. Their ability to utilize coarser vegetation of poorer quality means that they can thrive and survive in a range of habitats.

BEHAVIOR

Lives in stable family (harem) groups composed of a male and one to six females and their offspring. Both male and female offspring disperse from the natal group. Young males and deposed harem males live in bachelor groups that are loose aggregations. Family groups and bachelor groups will often form into larger aggregations/herds.

FEEDING ECOLOGY AND DIET

Feed primarily on grasses. They are selective in their feeding, but can feed on higher-fiber grasses when there is no choice. They must have access to water.

REPRODUCTIVE BIOLOGY

Polygamous. Polyestrous, and most foals are born during the rainy season. Age of puberty has been estimated at 15–22 months in the female. Males can reach puberty at 24 months, but rarely take over harems until they are older. Gestation is 12 months. Normally, less than 50% of the females had foals in any year. Throughout the species range, mortality rate can vary in the first year, from 19–47%. Adult mortality is lower and varies from 3–17%.

CONSERVATION STATUS

Lower Risk/Least Concern; however, one subspecies, the quagga, is already extinct and three subspecies are Data Deficient. Threats to this species include loss of habitat and over-hunting.

SIGNIFICANCE TO HUMANS

In most parts of their range, they are used for meat and their hides are sold commercially. This utilization is potentially sustainable, but needs to be studied and closely monitored. The plains zebra is a symbol of the African savannahs and wildlife and is important to photographic tourism. This medium-sized herbivore plays an important role in grassland ecosystems.

Asiatic wild ass

Equus hemionus

TAXONOMY

Equus hemionus Pallas, 1775, Transbaikalia, Russia. There are six subspecies currently recognized.

OTHER COMMON NAMES

English: Kulan, onager, khulan, khur, dzigettai.

PHYSICAL CHARACTERISTICS

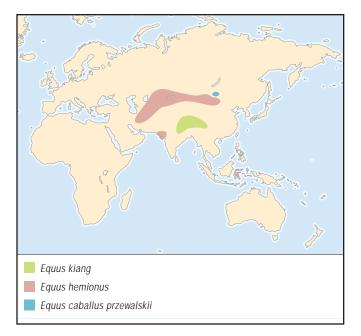
Shoulder height 43–50 in (108–126 cm); weight 441–573 lb (200–260 kg). Is a medium-sized, long-eared, long-legged, hoofed ungulate, with a short coat that is tan to reddish in color with a white belly and chest. They also have distinctive white markings on the posterior portion of the shoulder and the anterior portion of the rump. The mane is erect, and dark in color. The muzzle is white with gray between and around the nostrils and on the lips. There is a stripe down the back that is edged in white.

DISTRIBUTION

The five remaining subspecies are found in restricted ranges in Mongolia, Kazakhstan, Uzbekistan, Turkmenistan, Iran, and India. They have been reintroduced in Israel and Saudi Arabia.

HABITAT

Live in habitats ranging from semiarid grasslands to extreme salt desert conditions.



BEHAVIOR

Females live in small temporary groups that are typically composed of fewer than five individuals. The only stable groups are composed of a female and her offspring. Males may form small seasonal harem groups and hold seasonal territories near permanent water sources. Some females may stay on one territory during the entire breeding season.

FEEDING ECOLOGY AND DIET

Little is known about the feeding ecology of the Asiatic wild ass. When grass is abundant, they are primarily grazers. During drier seasons or in drier habitats, they will also feed on browse.

REPRODUCTIVE BIOLOGY

Monogamous. Polyestrous, breeding is seasonal, and gestation is 11 months. Most foals are born during a two- to threemonth period. Foaling and mating occurs during the rainy season when vegetation is most abundant.

CONSERVATION STATUS

Listed as Vulnerable. Only one subspecies, the khulan, has a substantial population size. Major threats are over-hunting, loss of habitat, and competition for forage and water.

SIGNIFICANCE TO HUMANS

In some areas where they occur, they are used for meat. In all areas where they occur, they are an important component of the grassland and desert ecosystems. \blacklozenge

Kiang

Equus kiang

TAXONOMY

Equus kiang Moorcroft, 1841, Ladak, Kashmir, India.

OTHER COMMON NAMES

English: Tibetan wild ass.

PHYSICAL CHARACTERISTICS

Shoulder height 39–56 in (100–142 cm). Is a medium-sized, long-legged, hoofed ungulate; the color of the coat changes seasonally and is red-chestnut in summer and dark brown in the winter. During the winter, the length of the hair doubles to approximately 1.2 in (3 cm). Has a white belly, whitish legs, and distinctive patches of white on the neck, chest, and shoulder. The mane is erect, short, and dark in color. The muzzle is white with gray between and around the nostrils and on the lips.

DISTRIBUTION

Found in China, India, Nepal, and Pakistan.

HABITAT

Live in alpine grasslands and arid steppes. They are found at high altitudes ranging 8,800–17,400 ft (2,700–5,300 m).

BEHAVIOR

Has a social organization similar to other arid habitat equids. Information is limited, but during the breeding season males are solitary and their spacing suggests that they are territorial.

FEEDING ECOLOGY AND DIET

Feed primarily on available grasses, in particular Stipa spp.

REPRODUCTIVE BIOLOGY

Gestation is approximately 12 months. The peak in foaling and breeding occurs from June–September when forage is most abundant. Mating system not known.

CONSERVATION STATUS

Listed as Lower Risk/Least Concern. The total kiang population is estimated to be 60,000–70,000. Major threats are commercial hunting, loss of habitat, and competition for forage and water.

SIGNIFICANCE TO HUMANS

In some areas, they are hunted as a source of meat. In the Chang Tang Reserve in the Tibet Autonomous Region, they are one of the largest herbivores and their large herds have the potential to draw admiring tourists from throughout the world.

Przewalski's horse

Equus caballus przewalskii

TAXONOMY

Equus ferus przewalskii (Groves, 1986).

OTHER COMMON NAMES

English: Przewalski's wild horse, Asiatic wild horse, Mongolian wild horse, tahki.

PHYSICAL CHARACTERISTICS

Shoulder height 49–58 in (124–146 cm); weight 772 lb (350 kg). Is a medium-sized, long-legged, hoofed ungulate. During the summer months, its coat is short and reddish-brown. During the colder winter months, hairs grow thicker and longer and provide good insulation. They have erect manes and the top of the tail has short hairs. The muzzle is white with dark gray around the nostrils and on the lips.

DISTRIBUTION

Extinct in the Wild; it has been reintroduced to Hustain Nuruu and Takhin Tal in Mongolia.

HABITAT

Last observed in the arid cold steppes of the Gobi desert. It may have also lived in the more mesic Eurasian steppes.

BEHAVIOR

Social organization and mating system is a stable family (harem) group that is composed of one male and several females and their offspring. Young males form bachelor groups. Dispersal of young males and females from their natal groups occurs 12.5–30.5 months.

FEEDING ECOLOGY AND DIET

Feed primarily on available grasses.

REPRODUCTIVE BIOLOGY

Polygamous. Reaches puberty at two to three years of age. Foaling is seasonal from April–August, with a significant peak in May. The age of first foaling is 4.5 years. In females over the age of five years, natality ranges 56–100%.

CONSERVATION STATUS

Extinct in the Wild; they are being reintroduced at several sites in Mongolia. Threats that contributed to their extinction were hunting for food, reduced access to water sources, loss of habitat and competition for water and forage with domestic livestock, and zoological capture expeditions. Currently, a major threat is loss of genetic diversity.

SIGNIFICANCE TO HUMANS

The Przewalski's horse is of great significance to the government and people of Mongolia. Concerned individuals and governments from Holland, Switzerland, and France are donating significant time, energy, and funds to make the re-introduction of the Przewalski's horse into the wild a reality. \blacklozenge

Common name / Scientific name/ Other common names	Physical characteristics	Habitat and behavior	Distribution	Diet	Conservation status
Domestic horse <i>Equus caballus caballus</i> English: Mustang; Spanish: Caballo	Stocky with short legs, short neck, massive head, long face, and powerful jaw. Eyes are set far back in skull, ears are long and erect. Stiff, erect, black mane, slender legs. Coloration is reddish brown, belly is yellowish white. Tail hairs are of graduated lengths. Head and body length 84 in (210 cm), tail length 36 in (90 cm).	Originally found in grassy deserts and plains in Western Mongolia, and reported to have lived at elevations of up to 8,000 ft (2,438 m). Not territorial. Social groups consist of only stallions or stallions and one or more mares. One offspring produced every two years.	Domestic horses occur worldwide.	Consumes mainly grass, plants and fruit. It some- times eats bark, leaves and buds.	Not threatened
Quagga <i>Equus quagga</i>	Coloration is made up of various dark bands covering the body. However, less pronounced than in other zebras, and at times found with no stripes. Head and body length 78.7–94.5 in (200–240 cm), tail length 18.5–22.4 in (47–57 cm), weight 771.6 lb (350 kg).	Could often be found in arid to temperate grasslands, and sometimes wetter pastures. Lived in herds that contained life-long family members. Mainly diurnal, very family- and safety- oriented, always having a lookout, keeping track of members, and keeping pace with the slowest in the pack.	Formerly found in South Africa.	Frequently ate from tall grass vegetation or possibly wet pastures.	Extinct

Resources

Books

- Duncan, P. Horses and Grasses. New York: Springer-Verlag Inc., 1991.
- Moehlman, P. D., ed. *Equids: Zebras, Asses and Horses. Status Survey and Conservation Action Plan.* Gland, Switzerland and Cambridge, UK: IUCN/SSC Equid Specialist Group, IUCN, 2002.
- Nowak, R. M. and J. L. Paradiso. *Walker's Mammals of the World*, 4th ed. Baltimore: John Hopkins University Press, 1983.

Wilson, D. E., and D. M. Reeder. Mammal Species of the World: A Taxonomic and Geographic Reference, 2nd ed. Washington DC: Smithsonian Institution Press, 1993.

Organizations

IUCN Species Survival Commission, Equid Specialist Group. Box 2031, Arusha, Tanzania. E-mail: tan.guides@habari.co.tz

Patricia D. Moehlman, PhD



Class Mammalia Order Perissodactyla Family Tapiridae

Thumbnail description

Large herbivores with tapered, muscular bodies; stocky, medium-sized neck; short head with flat sides, short proboscis, relatively small, deep-set eyes and round, mobile ears; short legs; tiny tail; feet with spade-like hoofs: four on front and three on rear; low-crowned teeth

Size

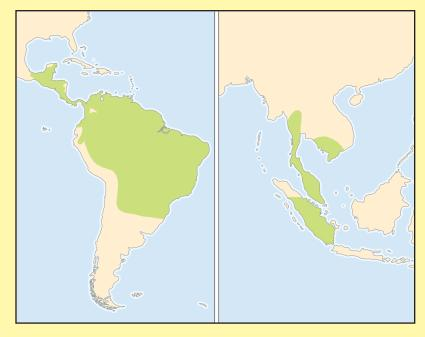
5.9-8.2 ft (1.8-2.5 m); 330-660 lb (150-300 kg)

Number of genera, species 1 genus; 4 species

Habitat

Rainforest, bushland, and paramo; lowlands and mountains

Conservation status Endangered: 3; Vulnerable: 1



Distribution

Primarily tropical; southern Mexico, Central and South America, and Southeast Asia

Evolution and systematics

During the Tertiary period, the Ceratomorpha were a large group with many divergent forms. Today there are only a few survivors in the Tapiridae and Rhinocerotidae families. The various prehistorical tapir-like forms cannot be encompassed by one family alone and are considered members of the superfamily Tapiroidea.

Today it is known that the tapir, the rhinoceros, and the horse are related in the order Perissodactyla, whose members became the dominant herbivores in North America by the end of the Eocene. Among these surviving families, tapirs most adhere to the tropical moist forests and are considered the least altered from the root ancestors of the order. In relation to other Perissodactyls, their teeth are less specialized, their limbs have more digits and hooves, and they are shorter and more plump.

Tapirs are sometimes called "living fossils," survivors from past eras, as widely separated areas of past and present distribution indicate that they originated from ancient times. In the past, the Tapiridae and the Tapiroidea were much more widespread, with a more impressive variety of species. Numerous fossil discoveries trace tapiroid history and prove the existence of several long extinct families. For example, the Isectolophidae, belonging to the geologically oldest tapiroids, hails from the Eocene of North America and Asia. True Tapiridae in North America also date from the early Eocene. Together with the Lophiodontidae of Europe and the Helaletidae of North America and Asia, these tapiroids lived approximately 50 million years ago (mya) and resembled the ancient ancestors of all ungulates within the order Condylarthra, which date from the Cretaceous and were common during the Paleocene. Condylarths made a transition between insectivorous and herbivorous lifestyles.

Anatomical modifications encountered in tapir phylogeny affect mainly the skull. The set of teeth and the limbs have been transformed only very insignificantly. Early tapiroids lacked the movable extension of the upper lip and the nose that forms a true proboscis, like an elephant's trunk. This proboscis characterizes the true Tapiridae and is considered by paleontologists to be key to their evolutionary success. All animals with a proboscis, including elephants, have an especially large nasal cavity that reaches far to the back of their skulls. Among Perissodactyls, this nasal cavity occurs only in genuine Tapiridae and is first found in the family's oldest forms in the genus Protapirus, which lived in Europe during the Oligocene, approximately 40-25 mya. Similar forms in similar timeframes, probably of the same genus, have been found in North America. These genuine Tapiridae possibly derived from the Helaletidae during the early Eocene of North America. Fossils of the giant Megatapirus from the Sichuan province of China represent the only extinct tapir from the Old World Pleistocene. It developed temporarily in Asia at the same time that tapirs became extinct in Europe. It dwarfed in size today's tapirs, including the Malayan; its large size may have been an adaptation against large predators and cold. Tapirs disappeared from all but southernmost North America about 11,000 years ago,





A four-month-old female mountain tapir (*Tapirus pinchaque*) displays the black and white stripes and spots used for camouflage. (Photo by Craig C. Downer. Reproduced by permission.)

coinciding with the extinction of many other large animal species and the arrival of ever-larger numbers of human hunters over a period of 6,000 years, as indicated by the number of hearths discovered.

In 1996, a DNA analysis of the four extant tapir species revealed three diverging lines. The Malayan tapir lineage diverged from the neotropical tapirs about 21–25 mya, while that of the Central American tapir diverged from the common ancestor of the two South American tapirs about 19–20 mya. A common ancestor of the lowland and the mountain tapirs probably immigrated to South America over the Isthmus of Panama upon its connection about 3 mya. The separation of these two species probably relates to the geologically abrupt rise of the Andes.

Physical characteristics

Slightly higher at the rump than at the shoulder, tapirs possess tapered muscular bodies that can easily wedge their way through jungle tangles. Possessing a thicker neck at maturity, the males in most cases are somewhat smaller than females. On a stocky medium-sized neck, the head is relatively short, with rather flat sides, and is slightly arched upward, with a short, movable trunk. The latter is actually an extendible proboscis, or muscular hydrostat, used in smelling, selective feeding, etc. The eyes are proportionately small. The ears are round and mobile. The rump is bulky and slightly flat at the sides. Relatively more slender than in rhinos, the legs are powerful, short, and graceful.

Concerning the forelegs, the first digit is missing. In all four feet, the third digit is extremely strong, carrying the main weight, as is typical in all Perissodactyls. The second and fourth digits gradate to a lesser size; and the fifth digit is very short, touching down only on soft surfaces such as mud or sand. Though similar to the forefeet, the hind feet differ in being three-toed, with the third and central digit the strongest and longest. The spade-shaped hooves, sharing calloused, yet quite sensitive, sole balls, are relatively stronger than the homologues in rhinoceros. There is a bald callosity at the forearm that corresponds to a horse's "chestnut" (a vestige of the first inside digit). The teeth are those of a more generalized herbivore and are not specialized for the grazing of grass as is the case with the hypsodont dentition of equids.

Fur is short in three of the extant, mainly lowland-dwelling species, but long and woolly in the mountain tapir. Coat color varies from reddish brown to whitish gray to coal black to black-and-white two-tone. In the Central American and lowland tapirs, a short mane protects vital nervous centers. Newborn tapirs always have horizontal stripes and dots of a yellow-white color for about one year.

Distribution

In South America, tapirs occur in the Amazon and Orinoco basins, northern Andes, northern Caribbean coast, also northern Argentina, the northwestern Pacific coast, and the western slope of the Andes. In Central America, they occur from southern Mexico to Panama. In Southeast Asia, they are found in parts of Myanmar, Thailand, Cambodia, Vietnam, and Sumatra.

Habitat

All but the mountain tapir (*Tapirus pinchaque*) inhabit lowland rainforest, and lower to mid- and occasionally highmontane moist forests. Mid to high cloud forests and treeless paramo are inhabited by mountain tapirs. Lowland tapirs occupy drier scrub, woodlands, and grasslands at lower elevations in southern South America. All tapirs swim in rivers and lakes and require mineral procurement sites. Females often require secluded forests during parturition and raising of young.



A lowland tapir (*Tapirus terrestris*) baby nursing. (Photo by Erwin and Peggy Bauer. Bruce Coleman, Inc. Reproduced by permission.)



The lowland tapir (*Tapirus terrestris*) is a good swimmer. (Photo by Tom Brakefield. Bruce Coleman, Inc. Reproduced by permission.)

Behavior

At first glance, a tapir's movements do not seem so similar to those of its relatives, the rhinoceros and the horse. In a slow walk, it usually keeps its head lowered, though it may bob it up and down. In a trot, it lifts its head and moves its legs in an elastic manner. The amazingly fast gallop, during which all four feet may leave the ground, is seen in flight, playing, or when it is extremely excited. The first instinct when approached by an enemy is to remain still and to rely on its camouflage to avoid detection. Some hunters consider tapirs to be deaf for this reason, but this is far from being the case, given all tapirs' acute sense of hearing. Tapirs can climb remarkably well, regardless of their bulk. Even quite steep slopes may not present obstacles. Individuals have been observed to climb slopes of 70°. Tapirs climb or jump vertical fences or walls 9.8 ft (3 m) or more, rising on their hind legs, or springing down then leaping up, and in both cases grappling with their forefeet. In zoos, they are able to squeeze themselves through unbelievably narrow gaps and between bars, and to slip out under lower bars with their backs arched. This nimbleness is of advantage in the wild when they wander through jungles of bamboo and reed, tortuous shrubbery, trees, and roots, often thus eluding their enemies.

Getting up and lying down is similar in tapirs and rhinoceros. These two movements are very instructive phylogenetically. Tapirs do not support themselves on their wrists, as do horses, but in the process of lying down they briefly assume a sitting position. Female tapirs often give birth as well as suckle young while laying down on their sides.

Tapirs are very shy and retiring animals who rely greatly on concealment for safety and prefer to stay in the vicinity of water, where bathing helps to regulate their body temperature. They are excellent swimmers and cross even wide streams without great effort, including the Amazon River. In order to feed on aquatic plants or to escape when pursued, they can dive quite well, remaining several minutes or more under water without breathing. In the presence of an enemy, a tapir may clandestinely take air with the tip of its proboscis barely emerged above water and where sealable nostrils are located. Similar to the hippopotamus, tapirs can walk on the bottom of streams and lakes for brief periods. During the hottest time of the day, they frequently extend their daily baths. Not only does this cool them off, it also protects them from biting insects. In order to remove dandruff, hair, or insects, tapirs scrub themselves on objects, or scratch their chests and front legs with their hind feet. Coatis have also been observed gleaning ticks from the Central American tapir (*Tapirus bairdii*). While lying down and resting, they sometimes lick their front legs. They also protect the surface of their body against insect bites by rolling in the mud; the dry mud remains as a thin protective film on the skin. This may also serve in predator avoidance by disguising their scent, as has been observed in the mountain tapir in Colombia's Ucumari Regional Park.

Being genuine forest animals, tapirs have an excellent sense of smell. Their eyesight, on the other hand, is less acute, but this shortsighted vision still serves in orientation, feeding, etc. The trunk, whose tip is equipped with hair-like, tactile bristles, plays an important role in exploring a new area. The trunk is also used during courtship.

All species of tapir share similar habits. Most are predominantly nocturnal in activity, though favoring the crepuscular, dawn and dusk periods, as do many animals. However, the mountain tapir is equally active both day and night. Tapirs are relatively unsocial, cautious creatures of the forest that usually avoid open territory, especially during daylight, and often depend on water for escape when threatened. They frequently use lakes, rivers, and streams to travel to separate areas within their home range, which may vary from a few to over a dozen square miles (kilometers). All tapirs are true amphibians, being excellent swimmers and waders, as well as walkers, runners, and climbers.


In more densely settled areas, lowland tapirs (*Tapirus terrestris*) become strictly nocturnal in activity. Under these circumstances, one hardly ever sees them unless they are routed out of their hiding places by dogs.

Well-established tapirs remain fairly close to one central locality and adhere to regular paths. These may eventually become tunnels in the vegetation. In a frightened state, a tapir generally clings to its path. When pursued by a predator or



A young Malayan tapir (*Tapirus indicus*) shows its changing, maturing coat. (Photo by Terry Whittaker/Photo Researchers, Inc. Reproduced by permission.)





A Malayan tapir (*Tapirus indicus*) wading in the river in Myanmar. This species of tapir is endangered. (Photo by E. & P. Bauer. Bruce Coleman, Inc. Reproduced by permission.)

suddenly confronted by hunters, it can dash with considerable speed through the forest or scrub with its head lowered. Its impetus may create a new path through the densest vegetation. In some cases, it can, thus, brush off a predator clinging to its back. Tapirs also thus manage to extract leeches. A tapir may also loosen the deadly grip of a predator by submerging under water.

Tapir paths often connect animal resting areas in dense forest with river banks or other clearings where more abundant food plants may be obtained. Major trails may also indicate migratory routes between higher, more open elevations, which are occupied during the dry season, and more densely forested lower elevations sites occupied during the wet season.

Tapir territories are frequently marked by urinated and rubbed signposts and dung piles. These discourage fellow males, but males welcome females more readily into their home ranges. A female's urine conveys general fitness, serving both to warn competitive males and to advertise to reproductive females. Social interaction occurs at salt licks and stream banks and is more common during the dry season and at full moons. Here, contesting for mates occurs between males and may entail dramatic fights, including rearing up and gnashing. After pairing, a couple engages in rambunctious courtship displays. These involve a characteristic headto-tail juxtaposition, nipping at the feet, and a carousel-like whirling. Grunting and squealing sounds may be emitted during this process. A pregnant female has a gestation of around 13 months and secludes herself in a safe and thickly vegetated area before and after parturition.

Although considered unsociable loners, tapirs are harmoniously in tune with the other species. Except during the mating season and for mother with young, an adult tapir in the wild is usually alone. However, for this very reason, it may relate more to other species that form its ecological community. It is rare to see more than three animals together. Maintaining them in pairs or even in family groups the year round, as is usual in zoological gardens, is quite atypical. Yet, even in relatively small enclosures, tapirs get along well with one another. Serious squabbles occur rarely. There also seems to be no rank order within the group.

Orienting themselves more by smell than visually, tapirs' visible expressions are relatively few. Also with their ears and mouths, they transmit signals. The ears can be moved forward or backward to detect sounds and as an expression of mood. The white-fringed ears and lips of the mountain tapir provide a gestalt pattern clearly recognizable by conspecifics, either in the dark forest shadows or at night. When two tapirs meet, their white-rimmed ears point forward. When sniffed at or enraged, their ears point backward. A type of facial expression is seen in the dramatic *flehmen* (lip-curling), often after they have sniffed or licked the urine or feces of a conspecific. The tapir then rolls its tongue inside its open mouth and around the trunk several times, thus activating the Jacobson's organ located in the upper palate.

Only occasionally do tapirs demonstrate a threatening gesture. Then their rarely used weapons are exhibited as they pull their lips apart to expose their teeth. Though these teeth are not too frightening in appearance, if a threatening tapir does attack with them, it can seriously injure an opponent. Instances are known where seemingly harmless tapirs suddenly went wild and attacked everything within their reach with their teeth. They occasionally must use these against their natural enemies, the large cats, etc., but they usually manage to escape these through flight. Shrill whistles may also issue from adults as a means of warning a mate or young of an intruder or as issued by a juvenile as a cry for help. Clicking sounds are also known to communicate location among tapirs.

Feeding ecology and diet

Tapirs feed to a large degree on leaves, fresh sprouts, and small branches, plucking and biting them from bushes and low trees with their proboscis and teeth. In addition, they eat many varieties of fruits, fallen on the ground or on a plant, grasses, and aquatic plants. They feed in a way that is widely dispersed and low impacting to the plant community as a whole. On mountains, they are observed to zigzag across long slopes, only selecting a little from each plant they visit. In folivorous tapirs, the proboscis is especially well developed for harvesting leaves. It is easily moved in all directions and may be stretched out or contracted.

When tapirs are not able to reach a favorite food, they will rise on their hind legs while planting their front feet firmly against natural objects. Thus, mountain tapirs feed from high leaves and fruits of trees and even push these over. Malayan tapirs snap off the trunks of saplings up to 4.6 ft (1.4 m) in height in order to procure favored tender leaves and sprouts. By lowering trees, bushes, and saplings, this tapir makes food accessible for the sambar, the barking deer, and two species of chevrotains. The mountain tapir similarly benefits sympatric herbivores, including white-tailed and red brocket deer and the diminutive pudu. There have been reports that tapirs there occasionally eat fish. Stranded fish are reported to be eaten by lowland tapirs, according to people who live in the Amazon.

Shared with other Perissodactyls, the post-gastric, or caecal, digestive system of tapirs allows it to feed on coarse leaves and other vegetation without expending as much metabolic energy as would a ruminant digester. This system also allows it to pass many of the seeds it consumes intact and capable of germination. This relates to the important role mobile tapirs play as seed dispersers; their decomposing feces give a nutritional advantage to these seeds and help to build humus-rich soils. Tapirs' trailing and foraging patterns also serve to open up clear areas for new forest to grow.

Reproductive biology

Tapirs tend to be monogamous during any given breeding season, but may change mating partners over the course of their individual lifetimes. Some tapir populations pair up and breed during the dry season. In zoological gardens, female tapirs become pubescent at the age of three to four years. The gestation period is around 13 months; only one young is usually born, though twins do rarely appear. Generally, female tapirs seem to come into heat every 50–80 days. Heat normally lasts two days, but can last much longer.

Before copulation, male and female are highly excited, frequently uttering short, wheezing sounds or shrill, piercing whistles, and spraying large quantities of urine. Usually a female ready for mating will be pursued by the male, although it has been noted that a Malayan female tapir may, in the beginning, pursue the male. The animals walk toward, and stand parallel to, each other, but face in opposite directions so as to smell each other's anal region. From this position, frequent circling may develop. The male tries to push with his head under the female's underside or to snap at her hind legs. The female, in turn, snaps at the male's hind legs. Simultaneously, each animal tries to get its hind legs out of the other's reach, while the partner follows with the head. This whirling behavior is exhibited only during the early phases of courtship and, phylogenetically, may have been derived from primitive fighting positions, which still occur in horses. After copulation, which may be repeated several times in short succession, the female may become aggressive and ward the male off by biting.



Central American tapir (*Tapirus bairdii*) adult and baby in Central America. (Photo by Gail M. Shumwav. Bruce Coleman, Inc. Reproduced by permission.)

Conservation status

All four tapir species are listed as Endangered or Vulnerable by the IUCN. Throughout their occupied habitats in South and Central America and Southeast Asia, forested land is being steadily cleared and cultivated, and the number of tapirs is decreasing steadily. People kill them for their skin, meat, and for medicinal uses. Indigenous South Americans use poisoned arrows and occasionally chase them with dogs, a technique commonly employed by mestizo (a person of mixed blood) and white hunters. When pursued, the animals often plunge into the water where they can be killed from a boat with spears and knives. The lowland tapir is very susceptible



An adult mountain tapir (*Tapirus pinchaque*) rests by a pond at the Los Angeles Zoo, USA. All tapirs require moist habitats with plenty of water in the form of streams or lakes. (Photo by Craig C. Downer. Reproduced by permission.)



Mountain tapirs (*Tapirus pinchaque*) mating. (Photo by R. Mittermeier. Bruce Coleman, Inc. Reproduced by permission.)

to over-hunting, which is increasing alarmingly as civilization encroaches upon its remaining rainforest redoubts. Many of the original, shifting indigenous populations did not pose a real threat to tapir survival, and some even prohibited the killing of tapirs for religious reasons, as did Muslims in Southeast Asia. Often Caucasian or mestizo settlers kill these harmless vegetarians just for sport. In many villages, one can find young pet tapirs whose mothers have been killed. They become as tame as dogs, can be petted, and even let children ride on their backs. However, as adults, they frequently turn wild during the mating season and can do great damage in effecting their escape from captivity. For this and other reasons, tapirs are not well suited for domestication. They are best preserved in those sufficiently vast wilderness stretches that will support truly viable populations of 1,000 or more inter-breeding adults. A viable population area of 725,000 acres (293,500 ha) has been recommended for the mountain tapir. Key to conserving all species of tapirs is fervently dedicated public education, coupled with the implementation of ecologically compatible lifestyles in place of ones inherently destructive of tropical habitats. In 1997, an action plan for each of the four surviving tapirs was published by the World Conservation Union, Species Survival Commission, Tapir Specialist Group.

Significance to humans


Already known to the Mayans for centuries, the Central American tapir served as their model for a human figure with a trunk, as is found on several of their temples. One of their distinctive glyphs is called the "laughing nose." The first explorers to America, Columbus, Pinzon, and Cabral, probably did not encounter tapirs. However, toward the end of the year 1500, an animal was described as, "the size of an ox, of the color of cattle, which had an elephant's trunk and hooves like a horse, but which was neither cattle, nor elephant, nor horse." Although initially oblivious as to which order it belonged, later explorers soon became familiar with the lowland tapir, whose name "tapir" derives from the word tapyra of the Brazilian Tupi language. Although the Malayan tapir had already been mentioned in old Chinese text, the Europeans, strangely enough, learned about this species much later than the lowland tapir. The mountain tapir was discovered to European culture in 1829 by French naturalist, X. Roulin, who first observed it in the high, frigid Páramo de Sumapaz, south of Bogota, Colombia. Some indigenous South American cultures (e.g., Calima) venerated tapirs, and they figured in their religious conceptions. In the northwestern part of the continent, indigenous people believed that tapirs gave the inhabitants of the world a needed impetus to dance to creation's music. In this connection, the steppe-dwelling Andean tapir could well be regarded as a master of balance.

Though the mountain tapir has a thinner skin than the other three extant species (probably due to the fact that it sprouts thick fur), all four extant tapirs possess a rather coarse, leathery skin. They are all frequently hunted in their native countries; people tan their skins and cut them into long straps



A lowland tapir (*Tapirus terrestris*) in the Brazilian rainforest. (Photo by Erwin and Peggy Bauer. Bruce Coleman, Inc. Reproduced by permission.)

for reins, whips, sandals, etc. People eat their flesh and use their hooves, snouts, and other parts as folk remedies. Placing a monetary value on their dead bodies as well as for captive tapirs for zoos greatly increases their chances of extinction, and mounting evidence of international trade in tapirs, such as has recently come to light in northern Peru, is a call to conservation action to organizations such as the IUCN and CITES.



1. Central American tapir (*Tapirus bairdii*); 2. Mountain tapir (*Tapirus pinchaque*); 3. Malayan tapir (*Tapirus indicus*); 4. Lowland tapir (*Tapirus terrestris*). 5. Lowland tapir baby. (Illustration by Joseph E. Trumpey)

Species accounts

Lowland tapir

Tapirus terrestris

TAXONOMY

Tapirus terrestris (Linnaeus, 1758), Brazil. Six subspecies.

OTHER COMMON NAMES

English: South American tapir, Amazonian tapir, Brazilian tapir, bush cow; French: Tapir d'Amerique du Sud, tapir commun; German: Flachlandtapir; Spanish: Tapir de tierra baja, danta, gran bestia.

PHYSICAL CHARACTERISTICS

Head and body length: 6–7 ft (1.8–2.2 m); tail length: 2–4 in (5–10 cm); shoulder height: 2.5–3.5 ft (77–110 cm); weight: 396–660 lb (180–300 kg). Tan to black or reddish coloring. Undersides and legs typically dark; cheeks, throat, and ear edges lighter in color. Black mane from forehead to midback. Tall crest on head. Young are dark brown and have white spots and stripes.

DISTRIBUTION

East of Andes from northern Venezuela and Colombia to southern Brazil and northern Argentina. Also crosses eastern Andes of Colombia and Venezuela to inhabit Sierra Nevada de Santa Marta region and has been reported from the Colombian side of the Darien near Panama.

HABITAT

Lowland rainforest and montane cloud forest from sea level to about 4,265–4,920 ft (1,300-1,500 m) in Ecuador; 5,575 ft (1,700 m) or more in other locations.

BEHAVIOR

Congregate around mineral seeps where they interact socially. They use trails to link major habitat components and are generally solitary. They emit loud squealing sounds when alarmed, and often stand still to avoid detection. They are excellent swimmers.

FEEDING ECOLOGY AND DIET

Eats many species of trees, bushes, and herbs, successfully disperses the seeds of many of these (particularly documented in palms) and, in general, opens up clearings important for forest renewal. Also eats aquatic plants and may walk on river bottoms, which produces beneficial mutualistic effects.

REPRODUCTIVE BIOLOGY

Gestation of 385–412 days. Generally single birth, occasionally twins. In captivity may possibly reproduce every 15 months. Estrous lasts two or three days. Monogamous through breeding season.

CONSERVATION STATUS

Upgraded to Vulnerable from Extinction. Dire threats include wholesale forest destruction and indiscriminate hunting concomitant with rampant colonization and petroleum and mineral exploitation. Studies indicate that a lowland tapir population begins to decline after 20% of its numbers has been eliminated through hunting, and that mining pollution and obliteration of traditional salt licks have a devastating effect upon them.



SIGNIFICANCE TO HUMANS

Figures in native religions as an animal with magical powers. Important for maintenance of biodiversity as a seed disperser and opener of clearings. Hunted for its meat, leather, and medicinal parts. Ecotourist attraction. ◆

Central American tapir

Tapirus bairdii

TAXONOMY

Tapirus bairdii (Gill, 1865), Panama.

OTHER COMMON NAMES

English: Baird's tapir, mountain cow; French: Tapir de Baird, tapir d'Amerique Central; German: Baird-Tapir, Mittel amerikanischer Tapir; Spanish: Tapir de Baird, tapir de America Central, danta, anteburro, macho de monte.

PHYSICAL CHARACTERISTICS

Head and body length: 6.5–6.7 ft (198–202 cm); tail length: 3–5 in (7–13 cm); shoulder height: about 4 ft (1.22 m); weight: 330–660 lb (150–300 kg). Dark brown coloring. Young are reddish-brown with white streaks and spots. Throat and cheeks light grayish-yellow; dark spot situated below and behind the eye. Edges of the ears are white. No head crest.

DISTRIBUTION

Yucatan Peninsula and Chiapas in southern Mexico; through all nations of Central America, except El Salvador where it is exterminated. South along Pacific coastal forests and swamps at least to mid elevations of western Andes, in Colombia to northern Ecuador.

HABITAT

Mainly inhabits lowland forests and swamps, but may ascend to mountainous mid elevations, and even has been reported above the tree line. It occupies a wide variety of habitats from sea level to over 6,560 ft (2,000 m) with reports as high as 11,800 ft (3,600 m). These include lowland forest, deciduous forest, montane cloud forest, swamp, marsh, mangrove, and alpine grassland. Requires plentiful water.

BEHAVIOR

This largely solitary, nocturnal tapir evinces a beautiful ecological harmony by rotating usage of portions of its annual home range. It can walk under water and has been observed completely submerged for 15 minutes. A high whistle is used to locate fellow tapirs when far apart.

FEEDING ECOLOGY AND DIET

Prefers browsing in flood plains, palm swamps, tree-fall gaps, and secondary lowland forests. Browses sparingly on selected plants, moving in zig-zag fashion. It relies more on fallen fruit during the dry season. Important seed disperser for native trees, etc.

REPRODUCTIVE BIOLOGY

Gestation period: 390–410 days. One, or rarely two, offspring. Sexual maturity occurs around two years of age. Inter-birth intervals are 18 months or more in captive females. Neonates may be hidden for brief periods while the mother is away feeding between nursing bouts. When a young reaches 10 days of age, it closely follows its mother. Association of mother with its young lasts up to two years. Monogamous through breeding season.

CONSERVATION STATUS

Upgraded to Endangered status. Most countries where it occurs list it as Endangered. Primarily habitat destruction threatens the survival of this species, but localized hunting is also a very serious menace, and a single hunter can have a devastating effect upon a population. Studies indicate that if forest settlements were spaced so as to allow more than 950 ft (290 m) of intact forest between farms, any tapir population could avoid becoming overly fragmented and entering into decline.

SIGNIFICANCE TO HUMANS

Figures in Mayan and other tribal religious beliefs. Traditionally, its meat and leather have been used, as well as parts, e.g., hoofs and snout, for folk medicine. This species aids economically important, native trees to reproduce by helping to disperse their seeds. Is also a major attraction for ecotourists. \blacklozenge

Mountain tapir

Tapirus pinchaque

TAXONOMY

Tapirus pinchaque (Roulin, 1829), Páramo de Sumapaz, Colombia.

OTHER COMMON NAMES

English: Andean tapir, woolly tapir, Roulin's tapir; French: Tapir pinchaque, tapir de Roulin, tapir des Andes, le pinchaque; German: Bergtapir, Wolltapir; Spanish: Danta de montaña, danta de Páramo, danta lanuda, danta cordillerana, danta negra, tapir de altura, gran bestia, bestia negra, pinchaque.

PHYSICAL CHARACTERISTICS

Head and body length: 6 ft (1.8 m); tail length: 2–4 in (5–10 cm); shoulder height: 30–32 in (75–80 cm); weight: 330–550 lb (150–250 kg). Coal black to dark reddish-brown coloring. Cheeks may be lighter. Young have white stripes and spots. Lips and edges of ears are white.

DISTRIBUTION

Lives from the northern Andes of Peru, including the Cordillera de Lagunillas and del Condor, through the eastern Andes of Ecuador and parts of western Andes in the north; thence, further north into Colombia in fragmented populations from the eastern, central, and, perhaps, the western Andes, to mid Colombia. Formerly occurred further north along both the central and eastern Andes of Colombia and was much more common in Ecuador and Peru as well as western Venezuela, particularly in the area of El Tama National Park near San Cristobal. Particularly the eastern flank of the eastern Andes is this endangered species' most important redoubt. Inhabit and are integral to the highland watersheds serving much of Amazonia and are associated with a global hot spot of biodiversity along the eastern Andes.

HABITAT

Montane cloud forest and paramo, and scrub ecotone from 4,920 to 15,420 ft (1,500–4,700 m) elevation, more common from 6,560 to 14,735 ft (2,000–4,500 m) elevation.

BEHAVIOR

More difficult to keep in captivity than other tapirs. Its tracks may be found up to the snow line. Adult home ranges of 1,360–2,175 acres (550–880 ha), divided between cloud forest and treeless paramo. The mountain tapir is especially active during crepuscular hours and is active half of the time during the night and half of the time during daylight hours. Shows increased nocturnal activity during the full moon.

FEEDING ECOLOGY AND DIET

Eats many different trees, shrubs, herbs, fern fronds, and horsetails, and also seeks out nitrogen-fixers, e.g., lupins and (*Gunnera* spp.). A highly significant correlation between frequency of seed germination from feces and dietary frequency indicates a mutualistic coevolution of the mountain tapir with the northern Andean flora.

REPRODUCTIVE BIOLOGY

Gestation is 390–400 days. One, rarely two, offspring, weighing 9-13 lb (4–6 kg) at birth. Young may stay with mother between one and two years. Monogamous through breeding season.

CONSERVATION STATUS

Remains Endangered with extinction. Estimated 2,500 mountain tapirs for the nation of Colombia. In captivity, they are very susceptible to disease, displaying little ability to adjust to lowlands. Global warming imposes a grave threat to them as cold-adapted, montane ecosystems are increasingly displaced. The mountain tapir is the most endangered of all tapir species due to its small numbers, its restricted global distribution, and the human onslaught against its remaining habitats and populations. It is the inhospitable cold and rain and the steepness of terrain that most preserve the mountain tapirs.

SIGNIFICANCE TO HUMANS

Hunted for meat, furry hide, and leather, and for parts such as hoofs and snout, which are used in folk medicine. Significant in Amerindian religious concepts. Important seed disperser for economically valuable trees and bushes and for maintaining bio-diversity and well-functioning of Andean ecosystems vital as watersheds. \blacklozenge

Malayan tapir

Tapirus indicus

SUBFAMILY Ceratomorpha

TAXONOMY

Tapirus indicus Desmarest, 1819, Malay Peninsula, Malaysia.

OTHER COMMON NAMES

English: Asiatic tapir, Asian tapir, saddleback tapir, Indian tapir; French: Tapir des Indes; German: Schabrackentapir; Spanish: Tapir de Malasia.

PHYSICAL CHARACTERISTICS

Head and body length: 6–10 ft (185–250 cm); tail length: 2–4 in (5–10 cm); shoulder height: 35–41 in (90–105 cm); weight: 550–825 lb (250–375 kg). This sole Old World tapir species is considerably larger than the American tapirs. The short, smooth, and slick coat is strikingly colored with the rear half above the legs being white, while the rest of the coat is black, except for white ear fringes.

DISTRIBUTION

Its range has been greatly reduced in Myanmar (Burma), Thailand, Cambodia, and Sumatra. Current populations suffer from extreme fragmentation and are found in southern Vietnam, southern Cambodia, parts of southern Myanmar, the Tak Province in Thailand, and through all the states of the Malay Peninsula to Sumatra south of the Toba highlands, a faunal boundary for many species on the island. In the Pliocene, tapirs very similar to the Malayan lived in India and Myanmar.

HABITAT

Forests of lowland, swamp, montane, and hill types from sea level to about 6,560 ft (2,000 m) elevation. In parts of Indonesia, they dwell in the lowlands during the dry season and occupy mountains during the wet season. They need streams, lakes, swamps, and other habitat types with abundant water. Virgin swamps and lowland forests with well-drained soils support highest population levels.

BEHAVIOR

Nocturnally active. Rests in thick vegetation during the day. Excellent swimmer, as well as mountain climber. Produces shrill whistles when alarmed, or to placate young. Seeks salt licks avidly. Follows paths of its own creation, often with head down, sniffing. The male marks his path with urine, indicating possible territoriality. Average straight-line distance traveled by a male in a day was 0.20 mi (0.32 km).

FEEDING ECOLOGY AND DIET

A selective browser, it favors tender leaves and branchlets of certain trees, bushes, and succulents. It eats club moss, *Selaginella willdenonii*, and a variety of fruits. Disperses its feeding



over a wide area. In a Thailand study, it preferred 39 plant species of which 86.5% were consumed as leaves, 8.1% as fruit, and 5.4% as twigs with leaves. Evidence exists for considerable successful seed dispersal through feces.

REPRODUCTIVE BIOLOGY

Gestation: 390–407 days. Earliest age for mating was three years for males and average 2.8 for females in a zoo. Monogamous through breeding season. One, rarely two, offspring produced generally every two years. As with the other three tapir species, a young Malayan tapir has horizontal stripes and dots on its coat as part of an ancient "hider" strategy for survival. Yet young tapirs also strongly exhibit the "follower" strategy. In southern Sumatra, a crude density of 0.3 (undisturbed swamp) to 0.44 (lowland forest with well-drained soils) tapirs per square kilometer was estimated.

CONSERVATION STATUS

Upgraded to Endangered. Its forest habitat is quickly being eliminated. Additionally, although Asian countries have laws protecting the species, it is often killed by market suppliers and its meat sold under the name of *mu-nam*. Its survival status should be monitored by measuring browse usage of its favorite dietary plants.

SIGNIFICANCE TO HUMANS

Hunted in non-Muslim areas of southeastern Asia for meat and other products. Frequently tracked down and killed after it invades crops. Illegally traded for parts and live individuals. A fair number of these large tapirs live in the zoos and can reach up to 29 years. Wherever they occur, they act as important seed dispersers, as their post-gastric digestive system does not degrade seeds as much as a ruminant's digestive system. Tapirs act as forest architects. Their influence is both ancient and evolving and is known and felt at their grazing centers, on their trails and wallows they fashion, at their sites of social congregation, dung depots, etc. ◆

Resources

Books

- Alvarez del Toro, M. *Los Mamiferos de Chiapas*. Tuxtla Gutierrez, Mexico: Universidad Autonoma de Chiapas, 1977.
- Blouch, R. A. Current Status of the Sumatran Rhino and Other Large Mammals in Southern Sumatra. Bogor, Indonesia: WWF Indonesia Programme, 1984.
- Brooks, D. M, R. E. Bodmer, and S. Matola, eds. Status Survey and Conservation Action Plan: Tapirs. Gland, Switzerland, and Cambridge, UK: IUCN/SSC Tapir Specialist Group, 1997.
- Gade, D. W. Nature and Culture in the Andes. Madison: University of Wisconsin Press, 1999.
- Lee, A. R. Management Guidelines for Welfare of Zoo Animals: Tapirs (Tapirus spp.). London: The Federation of Zoological Gardens of Great Britain and Ireland, 1993.
- Leigh, E. G., A. S. Rand, and D. M. Windsor, eds. *The Ecology* of a Tropical Forest: Seasonal Rhythms and Long-Term Changes. Washington, DC: Smithsonian Institution Press, 1982.
- Mares, M. A., and D. J. Schmidly, eds. Latin American Mammalogy: History, Biodiversity, and Conservation. Norman, OK, and London: University of Oklahoma Press, 1991.
- Prothero, D. R., and R. M. Schoch. *The Evolution of Perissodactyls.* New York and Oxford: Clarendon Press and Oxford University Press: 1989.
- Robinson, J. G., and K. H. Redford. *Neotropical Wildlife Use* and Conservation. Chicago: University of Chicago Press, 1991.

Periodicals

- Agenbroad, L. D., and W. R. Downs. "A Robust Tapir from Northern Arizona." *Journal Arizona-Nevada Academy of Science* 19 (1984): 91–99.
- Ashley, M. V., J. E. Norman, and L. Stross. "Phylogenetic Analysis of the Perissodactylan Family Tapiridae Using Mitochondrial Cytochrome C Oxidase (COII) Sequence." *Journal of Mammalian Evolution* 3 (1996): 315–326.
- Bodmer, R. E. "Fruit Patch Size and Frugivory in the Lowland Tapir (*Tapirus terrestris*)." *Journal of Zoology* 222 (1990): 121–128.
- Bodmer, R. E., T. G. Fang, L. Moya-I., and R. Gill.
 "Managing Wildlife to Conserve Amazonian Rainforests: Population Biology and Economic Considerations of Game Hunting." *Biological Conservation* 67 (1993): 1–7.
- Cohn, J. P. "On the Tapir's Tapering Trail." Americas 52 (2000): 40–47.
- Downer, C. C. "The Mountain Tapir, Endangered "Flagship" Species of the High Andes." Oryx 30, no. 1 (1996): 45–58.
 - ——. "Observations on the Diet and Habitat of the Mountain Tapir (*Tapirus pinchaque*)." *Journal of Zoology* 254 (2001): 279–291.
- Flesher, K., and E. Ley. "A Frontier Model For Landscape Ecology: The Tapir in Honduras." *Environmental and Ecological Statistics* 3, no. 2 (1996): 119–125.

- Fragoso, J. M. V. "Tapir-Generated Seed Shadows: Scale-Dependent Patchiness in the Amazon Rain Forest." *Journal* of Ecology 85 (1997): 519–529.
- Fragoso, J. M. V., and J. M. Huffman. "Seed-Dispersal and Seedling Recruitment Patterns by the Last Neotropical Megafaunal Element in Amazonia, the Tapir." *Journal of Tropical Ecology* 16, no. 3 (2000): 369–385.
- Henry, O., F. Feer, and D. Sabatier. "Diet of the Lowland Tapir (*Tapirus terrestris* L.) In French Guiana." *Biotropica* 32, no. 2 (2000): 364–368.
- Holbrook, L. T. "The Phylogeny and Classification of Tapiromorph Perissodactyls (Mammalia)." *Cladistics* 15 (1999): 331–350.
- Hunsaker, D., and T. Hahn. "Vocalization of the South American Tapir (*T. terrestris*)." *Animal Behavior* (1965): 69–74.
- Lizcano, D. J., and J. Cavelier. "Daily and Seasonal Activity of the Mountain Tapir (*Tapirus pinchaque*) in the Central Andes of Colombia." *Journal of Zoology* 252 (2000): 429–435.
- Lizcano, D. J., V. Pizarro, J. Cavelier, and J. Carmona. "Geographic Distribution and Population Size of the Mountain Tapir (*Tapirus pinchaque*) in Colombia." *Journal of Biogeography* 29 (2002): 7–15.
- Novaro, A. J., K. H. Redford, and R. E. Bodmer. "Effect of Hunting in Source-Sink Systems in the Neotropics." *Conservation Biology* 14 (3) (2000): 713–721.
- Overall, K. L. "Coatis, Tapirs and Ticks: A Case of Mammalian Interspecific Grooming." *Biotropica* 12 (2) (1980): 158.
- Rodriguez, M., F. Olmos, and M. Galetti. "Seed Dispersal by Tapir in Southeastern Brazil." *Mammalia* 57 (1993): 460–461.
- Santiopillai, C., and W. Sukohadi-Ramono. "The Status and Conservation of the Malayan Tapir in Sumatra, Indonesia." *Tigerpaper* 17, no. 4 (1990): 6–11.
- Schauenberg, Paul. "Contribution a l'etude du Tapir pinchaque, *Tapirus pinchaque*, Roulin, 1829." *Revue Suisse de Zoologie* 76, no. 1 (1969): 211–256.
- Terwilliger, V. J. "Natural History of Baird's Tapir on Barro Colorado Island, Panama Canal Zone." *Biotropica* 10, no. 3 (1978): 211–220.

Organizations

- Andean Tapir Fund. P.O. Box 456, Minden, NV 89423 United States. E-mail: ccdowner@yahoo.com Web site: http://www.dexlen.com/Tapir/andean_tapir.html
- IUCN Species Survival Commission, Tapir Specialist Group. E-mail: epmedici@uol.com.br Web site: http://www .tapirback.com/tapirgal/iucn-ssc/tsg>
- Tapir Preservation Fund. P.O. Box 118, Astoria, OR 97103 United States. Phone: (503) 325-3179; (503) 338-8646. Fax: (503) 325-3179. E-mail: tapir@tapirback.com Web site: http://www.tapirback.com

Craig C. Downer, PhD

Rhinoceroses (Rhinocerotidae)

Class Mammalia Order Perissodactyla

Family Rhinocerotidae

Thumbnail description

Large, heavily built ungulates with three toes on each limb, one or two horns on the snout, and skin mostly devoid of hairs

Size

Shoulder height: 54–73 in (135–185 cm); head and body length: 100–150 in (250–380 cm); body mass: 1,750–5,000 lb (800–2,300 kg)

Number of genera, species

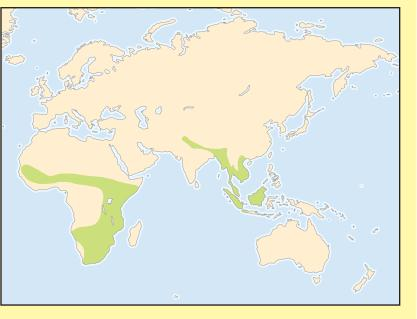
4 genera; 5 species

Habitat

From rainforest through savanna to semidesert

Conservation status

Critically Endangered: 3 species; Endangered: 1 species; Lower Risk/Near Threatened: 1 species



Distribution Africa and tropical Asia; formerly also Eurasia

Evolution and systematics

The rhinoceros lineage split from the tapirs and equids in the late Eocene. The family was far more abundant and species-rich during the later Tertiary period than today. Among the Oligocene rhinoceroses, Indricotherium asiaticum, standing 16.4 ft (5 m) tall at the shoulder, was the largest land mammal ever. Teleoceros was a squat North American form with a single small horn on the end of the nose, while the Diceratheres had two horns side by side on the snout. Elasmotherium sibiricum was a Pleistocene giant with a huge single horn in the frontal region. The five extant species of rhinoceros fall into three distinct subfamilies. The Asian twohorned rhinos, or Dicerorhinae, may be traced back 40 million years to Dicerorhinus tagicus, an animal the size of a small tapir. One of its descendants was the woolly rhinoceros, Coelodonta antiquitatis, which was widespread through northern Eurasia during the Pleistocene ice ages. This species was primarily a grazer, as attested by its lengthened head, lack of incisors and canine teeth, and high-crowned cheek teeth. Two other rhinos from this subfamily occurred in Europe during the Pleistocene: the steppe rhinoceros, Dicerorhinus hemitoechus, and Merck's rhinoceros, Dicerorhinus kirchbergensis, which was more a forest inhabitant. The sole surviving species, the Sumatran rhinoceros, Dicerorhinus sumatrensis, has changed little from the Oligocene form.

The Asian one-horned rhinoceroses in the subfamily Rhinocerotinae can be traced back to *Gaindatherium browni* from mid-Miocene deposits in India. Of the two surviving species, the Javan rhinoceros, *Rhinoceros sondaicus*, is the more


Grzimek's Animal Life Encyclopedia

ancient, having changed little during the late Pleistocene in the last two million years.

The two African rhinoceroses represent the subfamily Dicerotinae. The earliest form was *Paradiceros mukiri*, which was found in Miocene deposits at Fort Ternan in Kenya and Beni Mellal in Algeria, dated to 12 million years ago. Rhinoceroses from this subfamily were found from Spain to Turkey and Iran during the late Miocene. The genus *Ceratotherium* first appears in late Pliocene deposits at Langebaanweg in the Cape and elsewhere. The modern species



White rhinoceros (*Ceratotherium simum*) mother and calf. (Photo by Harald Schütz. Reproduced by permission.)




A newborn Sumatran rhinoceros (*Dicerorhinus sumatrensis*) rests in its pen at the Cincinnati Zoo Thursday, Sept. 13, 2001. The rhino is the first Sumatran rhinoceros to be born in captivity in 112 years. Officials at the Cincinnati Zoo and Botanical Garden hailed the birth from the only breeding pair in the United States as a historic event that could help save a species. (Photo by AP Photo/Cincinnati Zoo. Reproduced by permission.)



A black rhinoceros (*Diceros bicornis*) mother chasing away a lion. (Photo by K. & K. Ammann. Bruce Coleman, Inc. Reproduced by permission.)



A black rhinoceros (*Diceros bicornis*) charging. (Photo by Tom Brakefield. Bruce Coleman, Inc. Reproduced by permission.)



Indian rhinoceros (*Rhinoceros unicornis*) checking for enemies. (Photo by Tom & Pat Leeson/Photo Researchers, Inc. Reproduced by permission.)

Ceratotherium simum is especially numerous in Pleistocene deposits at Olduvai Gorge in Tanzania. Some workers regard the distinctions between *Ceratotherium* and *Diceros* as insufficient to warrant the generic distinction.

Physical characteristics

Together with the elephants and the hippopotamus, rhinoceroses constitute the "megaherbivores," those species weighing over 2,200 lb (1,000 kg) as adults. Rhinos are large, graviportal animals with relatively short limbs and barrelshaped bodies. The three toes on each foot leave a track resembling the ace-of-clubs. The skull includes enlarged nasal bones and an extended occipital crest, with the eyes perched strangely on the sides of the head. The cavity occupied by the nasal sinuses exceeds that of the brain. The chewing teeth comprise three molar-like premolars and three true molars in each half-jaw. In grazers like the white rhino and Indian rhino (*Rhinoceros unicornis*), these are high crowned with complex grinding surfaces, while in browsers the teeth are lower crowned with prominent cusps. The African species completely lack incisor and canine teeth, while the Indian and Javan rhinos retain a pair of tusk-like incisors in the lower jaw, and the Sumatran rhino (*Dicerorhinus sumatrensis*) has tusk-like lower canines as well as upper incisors. The skeleton is massively constructed to support the heavy body weight, with the vertebral spines greatly extended in the shoulder region and in the posterior thoracic region. The neck is short, as is the tail.

Rhino horns lack the bony core that is typical of the horns of cattle, goats, and antelope, but consist of the same proteinaceous substance, keratin, that forms the outer material of such horns, as well as the material of hooves, fingernails, and hairs. They are made up of tubular filamentous rods, resembling a mass of adherent hairs. Rather than being part of the skull, the horns adhere to roughened areas of bone. If knocked off during fighting, or through some other accident, the horns re-grow. Indeed, they continue growing throughout the life of a rhino, with increase in length counteracted by wear from the tip.


The skin thickness varies between 0.5 and 1.8 in (13–45 mm) over different regions of the body, and among species.



Black rhinoceros (*Diceros bicornis*) with raised upper lip demonstrating scenting of a tree in Masai Mara, Kenya. (Photo by Mary Beth Angelo/Photo Researchers, Inc. Reproduced by permission.)



White rhinoceros (*Ceratotherium simum*) male, female, and calf in Zululand, South Africa. (Photo by Nigel J. Dennis/Photo Researchers, Inc. Reproduced by permission.)



Black rhinoceroses (*Diceros bicornis*) mating in Ngorongoro Crater, Tanzania. (Photo by Joe McDonald. Bruce Coleman, Inc. Reproduced by permission.)

However, the outer epidermis is quite thin (about 0.04 in, or 1 mm), and well supplied with blood vessels, so that biting flies have only to penetrate this distance to draw blood. Instead of the usual type of sweat gland, rhinos have exceptionally large apocrine glands scattered over the skin, well designed for rapid and copious discharge of fluid.

The penis is muscular as in equids, and backwards pointing when retracted. There are laterally projecting lobes associated with extensions of the corpus cavernosum, and the tip terminates in an enlarged flattened flange. The testes are located close to the skin between the prepuce and the attenuated nipples, and there is no scrotum. Females possess two teats located between the hindlegs. Pedal glands are present in the genus *Rhinoceros*, but lacking in the African species. Preputial glands are present in the white rhinoceros only.

Distribution

Two species occur in Africa, and three species in Southeast Asia. All five species are much more restricted in their distribution today than they were in the past because of human impacts.

Habitat

Modern rhinoceroses occupy a diversity of habitats: dense rainforests for the Sumatran and Javan rhinos, swamplands



White rhinoceroses (*Ceratotherium simum*) form a defensive circle when a potential enemy threatens. (Photo by M. Reardon/Photo Researchers, Inc. Reproduced by permission.)

and adjoining meadows for the Indian rhino, grassy savannas for the white rhino, and dry bushland or semi-desert for the black rhino (*Diceros bicornis*).

Behavior

Rhinos are largely solitary animals, apart from the motheroffspring association, but the white rhino is more social and forms small groups. They have poor vision, and seem unable to recognize a stationary human observer at distances exceeding about 100 ft (30 m). Their hearing is good, with the ear pinnae moved independently to scan for sounds from different directions. Their sense of smell is acute, and rhinos can detect traces of human scent, and also follow the tracks of other rhinos, after many hours have passed. They can be frightening animals to encounter, because they often charge human intruders, or their vehicles, but when not threatened can be quite docile, and become very tame in captivity.

Feeding ecology and diet

The stomach is simple, and the capacious cecum and colon (or large intestine) in the hind-gut serve as the main sites of fermentation of plant food, with the help of bacteria. Large body size prolongs the period of retention, facilitating efficient digestion. Grass-feeders such as the white rhino and Indian rhino have a relatively longer colon than the other three rhino species, which are primarily browsers on the leaves and stems of woody plants.



Black rhinoceroses (*Diceros bicornis*) fighting. (Photo by Len Rue, Jr. Bruce Coleman, Inc. Reproduced by permission.)



A white rhinoceros (*Ceratotherium simum*) with muddy face and horns after digging for water during drought in Nakuru National Park, Kenya. Lake Nakuru (in background) is a soda lake. (Photo by Gregory G. Dimijian/Photo Researchers, Inc. Reproduced by permission.)

Reproductive biology

The gestation period is 15-16 months for all rhinoceros species, even the small Sumatran rhino, and the inter-birth interval is correspondingly between two and four years. Nursing generally continues for over a year, and the older calf is driven away by the mother around the time of birth of the next offspring. Estrous cycling begins while the mother is still nursing, and there is no narrow birth season. Rhinos are renowned for the extended duration of copulations, which last between 20 minutes and an hour or longer, with multiple ejaculations. They have proved surprisingly difficult to breed in zoos, with many strange features of their reproductive biology being revealed. For example, white rhinos show no reproductive activity if housed in pairs, and the presence of more than one male, or at least an exchange of males, seems necessary for females to show overt estrous behavior. For the Sumatran rhino, mating induces ovulation. Courtship behavior can be surprisingly aggressive and frequently results in injuries. Rhinos are polygynous, and generally males and females do not associate with each other outside of mating.

Conservation status


Both the Javan rhino and Sumatran rhino are Critically Endangered, with low numbers of animals persisting in just

254

a few sanctuaries in Southeast Asia. Although more numerous, the black rhino is also classed as Critically Endangered, because no area harbors a large population and because it remains extremely vulnerable to poaching. The Indian rhino is marginally less insecure in numbers, and thus classed as merely Endangered. Only the white rhino is no longer seriously in danger, having recovered amazingly from its critically low numbers at the beginning of the twentieth century in southern Africa. Nevertheless, the distinct northern subspecies persists as just a relict of 30 animals in one park in northeast Congo. The threat to all of these species comes from illegal hunting driven by the high market value and legendary powers of their horns.

Significance to humans

Rhinoceroses have fascinated humans from early times, as is shown in cave art from the Early Stone Age in Europe, depicting the extinct woolly rhino, and in rock paintings and engravings spread across Africa, from the Cape to Algeria. The engraving of an Indian rhino by Durer in 1515, received as a gift to the Portuguese king from an Indian sultan (actually intended for the Pope), brought these animals to the attention of Europeans. However, Marco Polo described the Sumatran rhinos that he had seen during his travels through the Far East early in the fourteenth century, and the early Romans had imported some rhinos of unknown affinities. Rhinoceroses have become especially valued for their horns, used for the making of prestigious dagger handles in Yemen and adjoining parts of the Middle East, and in powdered form as a fever-reducing drug in China and aphrodisiac potion in India. The horns were also carved into cups, used by Indian and Far Eastern potentates to test whether beverages contained poison. The claimed medicinal power is without pharmaceutical foundation, since the substance of the horn is no different from that of hooves or fingernails. The legends about aphrodisiac properties seem to derive from the prolonged copulations typical of the family, perhaps supported by the phallic appearance of the anterior horn.



1. Black rhinoceros (*Diceros bicornis*); 2. Sumatran rhinoceros (*Dicerorhinus sumatrensis*); 3. Indian rhinoceros (*Rhinoceros unicornis*); 4. Javan rhinoceros (*Rhinoceros sondaicus*); 5. White rhinoceros (*Ceratotherium simum*). (Illustration by Joseph E. Trumpey)

Species accounts

Sumatran rhinoceros

Dicerorhinus sumatrensis

SUBFAMILY

Dicerorhinae

TAXONOMY

Dicerorhinus sumatrensis (Fischer, 1814), Sumatra.

OTHER COMMON NAMES

English: Asian two-horned rhinoceros; French: Rhinoceros de Sumatra; German: Sumatra-Nashorn; Spanish: Rinoceronte de Sumatra.

PHYSICAL CHARACTERISTICS

The smallest living rhinoceros, body mass to 1,750 lb (800 kg); shoulder height of 48–58 in (120–150 cm); and head and body length, 100–125 in (250–315 cm). Unusual among rhinos in having the body covered with short, stiff hairs. The hide is dark red-brown in color, the dark-colored hair quite dense in young animals, but thinning out in older animals. The ears are fringed with prominent hairs. The anterior horn length is up to 20 in (50 cm), but usually much less; the posterior one is maximally 6 in (15 cm), though commonly little more than a hump. Males have larger horns with a greater basal diameter than females, but otherwise there is little sexual dimorphism. The hide forms a thick horny cover over the front of the snout, and is also thickened around the eyes.

DISTRIBUTION

Formerly widely distributed from Assam and Burma (Myanmar) through Thailand into Indochina, and southwards through the Malay Peninsula to the islands of Sumatra and Borneo. Today thinly scattered through the southern Malay



Peninsula, parts of Sumatra and Sarawak in north Borneo, plus possibly a few animals in Myanmar.

HABITAT

Occurs in regions of broken mountainous forest, but in the past may have occupied lowland forest as well.

BEHAVIOR

Generally solitary, apart from calves accompanying mothers. Animals use a network of trails through the forest, and wallow frequently in muddy pools. The hair coat helps anchor a thick armor of mud to the body, which provides protection against biting insects, and also thorns. Salt licks are also visited frequently in the Gunung-Leuser Park in Sumatra. Females occupy home ranges covering 4–6 mi² (10–15 km²), while adult males move over much larger areas up to 20 mi² (50 km²). Male ranges have core areas, which may represent territories. Both sexes urinate in a spray, commonly over a bush, and leave scrape-marks, dung piles, and urine deposits along trails; mature males seem more active in placing such marks. Sharp dagger-like canines in the lower jaw are used as weapons in fights.

FEEDING ECOLOGY AND DIET

Feeds largely on the twigs and leaves of small trees or shrubs growing in the forest understory, and at times also on some fruits, herbs, and lianas of a wide variety of species. The preferred feeding habitat is dense undergrowth along streams and lower slopes, with the protected snout and eyes and mudcovered hide helping animals penetrate such vegetation. To reach higher shoots, animals bend or break saplings by walking over the plant and pressing down on the trunk with the body.

REPRODUCTIVE BIOLOGY

The species is an induced ovulator, and courtship is quite aggressive. Gestation period is 475 days, and birth weight 14 lb (33 kg). Females confine their movements to a small region close to a saltlick while nursing the calf. Calves separate from their mothers around 16–17 months of age, whereupon the mother returns to her non-breeding range, while the calf remains close to the saltlick. The usual birth interval seems to be close to four years, with a period of a year between weaning and the next pregnancy.

CONSERVATION STATUS

An estimated 300 animals still remained in the wild in 2002, but widely scattered among a number of parks in the Malay Peninsula, Sumatra, and north Borneo, with another 40 animals being managed in a captive breeding program. The first birth occurred in September 2001 in the Cincinnati Zoo in the United States. Poaching as well as encroachment by cultivators remain serious threats despite the formal establishment of several protected areas. Listed by the IUCN as Critically Endangered.

SIGNIFICANCE TO HUMANS

Perhaps the strangest of all the rhinoceros species, a living relict from far distant times. \blacklozenge

Javan rhinoceros

Rhinoceros sondaicus

SUBFAMILY

Rhinocerotinae

TAXONOMY Rhinoceros sondaicus Desmarest, 1822, Java.

OTHER COMMON NAMES

French: Rhinoceros de al Sonde; German: Java-Nashorn; Spanish: Rinoceronte de Java.

PHYSICAL CHARACTERISTICS

A small version of the Indian rhinoceros, distinguished by minor differences in the folds of the skin, and by its browsing dentition. Body mass to 3,300 lb (1,500 kg); shoulder height 47–70 in (120–178 cm); horn length to 15 in (38 cm).

DISTRIBUTION

Formerly from Assam and Bangladesh through to Indochina and the islands of Sumatra and Java. Now restricted to the western tip of Java, plus a few animals in Vietnam.

HABITAT

Lowland rainforest, favoring transitional habitat between low secondary vegetation and the primal forest.

BEHAVIOR

Mostly solitary, although groupings of two to four animals are occasionally observed. Cows without calves move through overlapping ranges covering about 4 mi² (10 km²), those with calves use a smaller area of about 1 mi² (2–3 km²), while bulls traverse a larger area of 8 mi² (20 km²). Animals often rest lying in ponds or mud wallows. The red-orange urine of male Javan rhinos is squirted alongside trails and in wallows. Dung deposits are widely spread and not broken up by the feet. A far-reaching whistling call may serve as a contact signal.



FEEDING ECOLOGY AND DIET

Feeds on the twigs and branches of saplings, shrubs, and lianas, using the finger-like upper lip to draw food towards the mouth. Small trees may be bent or broken to bring the upper foliage within reach.

REPRODUCTIVE BIOLOGY

Very little is known.

CONSERVATION STATUS

Among the rarest of mammal species, with a mere 50–60 animals surviving in the Ujung Kulon Reserve in Java, and an unknown, but very small, number in the Cat Loc Park in southern Vietnam. Although animals in Ujung Kulon are well protected, and there have been no cases of poaching, the population is not increasing. Listed as Critically Endangered by the IUCN.

SIGNIFICANCE TO HUMANS

The least known of the rhino species. •

Indian rhinoceros

Rhinoceros unicornis

SUBFAMILY Rhinocerotinae

TAXONOMY

Rhinoceros unicornis Linnaeus, 1758, Assam Terai, India.

OTHER COMMON NAMES

English: Greater one-horned rhinoceros; French: Rhinoceros unicorne de l'Inde; German: Panzernashorn; Spanish: Rinoceronte unicornio indico.

PHYSICAL CHARACTERISTICS

Characterized by the armor-like plates formed by folds of skin on its sides and neck, and by the single horn perched on the snout. Males weigh to 4,600 lb (2,100 kg), females about 3,500 lb (1,600 kg); shoulder height in males to 71 in (180 cm), females 63 in (160 cm); head and body length in males 150 in (380 cm), females 135 in (340 cm). Maximum horn length is 18 in (45 cm) in both sexes. The hairless skin is gray in color, and shows flat bumps resembling rivets on a ship's hull. The two lower incisors are modified as short tusks used in fighting, up to 20 cm long, and thicker in males than in females. There are prominent glands on the edge of the sole of each foot.

DISTRIBUTION

Formerly from Industan through northern India and adjacent parts of Nepal and Bhutan into northern Burma. Now restricted to mostly isolated reserves in Nepal, Assam, and neighboring Bhutan.

HABITAT

Occupies floodplain and swampland habitats with tall cane-like grasses reaching heights of 13–20 ft (4–6 m), plus adjoining woodlands on drier ground.

BEHAVIOR

At Chitwan in Nepal, females occupy long, narrow home ranges bordering the river, covering up to 8 mi² (20 km²), although most time is spent within a core area of about 1 mi² (2–4 km²). Male core ranges are typically 1.1–1.5 mi² (3–4 km² in extent, and overlap without territorial exclusion. Indian rhinos are basically solitary, apart from associations being between mothers and their most recent offspring, and temporary associations among subadults. However, congregations of several animals may develop around wallows and bathing pools, and in feeding areas. Dominant males have a large head-on profile, plus prominent bibs formed by folds of skin, and perform squirt-urination and foot-dragging displays. Males respond aggressively when they meet strange intruding males, and violent fights can develop with fatal results. Submissive males may share the home ranges of dominant males, do not squirturinate, and run away when challenged. Dung deposits develop alongside trails and bordering feeding areas, and are used by animals of both sexes. They seem to serve as orientation points. Indian rhinos are highly vocal, and make a variety of sounds, from squeaks and grunts to loud roars. About 50-65% of their time is spent feeding, and the rest mainly lying down. Indian rhinos drink daily, and ingest mineral-rich soil when it is available.

FEEDING ECOLOGY AND DIET

Feeding is aided by the finger-like upper lip, used to grip grass stems and bushes. The lip is folded back when animals graze on short grasses. Tall cane-like grasses form the principal food source year-round, in particular species of Saccharum. Short grasses and herbs are favored during the monsoon period, and also aquatic plants. Woody browse becomes important during winter. Fruits of many species are also eaten, especially the hard green fruits of Trewia nudiflora, which fall to the ground in large numbers during the monsoon season. When feeding on tall grasses or shoots, animals often step over the plants, pulling the stems down between their legs and body so as to bite off the tips. The feeding activities of Indian rhinos have quite a large impact on their habitat, by trampling and breaking plants, and also by dispersing seeds in their dung. Trewia trees seem to be especially dependent on rhinos, with their hard seeds benefiting from passage through rhino gut, which increases their germination rate.

REPRODUCTIVE BIOLOGY

At Chitwan, there is a weak peak in the number of females in heat during late winter and the pre-monsoon period, with most births thus occurring during the monsoon period. A female in heat sprays urine, and makes rhythmical whistling sounds. Spectacular chases over 0.62-1.2 mi (1-2 km) are a feature of courtship, with the female making loud honking noises, and the male squeaky panting sounds. These chases attract the attention of other males, thus ensuring that the female mates with the strongest sire in the region. When the bull catches up with the cow, initial horn fighting may develop into biting, and gaping wounds can be inflicted. Several mounting attempts may be made before intromission is achieved. Copulation lasts around 60 minutes, with a maximum of 83 minutes recorded. There were as many as 56 ejaculations were recorded in one instance. Females may come on heat about 36-58 days later if conception fails.

The gestation period is 16 months. Mothers seek seclusion in thick grassland or forest to give birth, and are aggressive towards other rhinos while the calf is small. Calves weigh 140–150 lb (65–70 kg) at birth. Calves under two months of age may be left lying alone for periods of up to an hour while the mother forages several hundred feet (meters) away. Nursing continues until the offspring is about two years old. The offspring is driven away by the mother a week or two before the birth of the next calf. Young males tend to join up with other young males, and young females occasionally attach themselves to adult females, although such associations endure only a few days at most. Young males tend to disperse away from high-density areas.

Young males form shifting groups of from two to as many as 10 animals until over eight years of age, and may not achieve breeding status until 15 years of age. In the wild, females first give birth between six and eight years of age. In zoos, females can attain sexual maturity as early as three years of age, while males become sexually potent at seven years. The median inter-calving interval is 3.5-4 years in the wild. The shortest recorded calving interval is 18 months, which occurred after the newborn infant had been killed by a tiger. Birth intervals may lengthen in older animals. About 25% of all deaths of rhinos were as a result of fights, affecting especially young as well as adult males. Predation by tigers is an important cause of death among calves under eight months old. In zoos, a record longevity of 47 years has been recorded, but the oldest animal in the wild was estimated to be 30 years old, from counts of cementum lines in her teeth, when she died.

CONSERVATION STATUS

Listed as Endangered by the IUCN. As of 2002, the surviving population totaled about 2,400 free-ranging animals, including 1,550 rhinos in India's Kaziranga National Park, and 500 rhinos in the Royal Chitwan National Park in Nepal. Elsewhere in the Assam region, numbers have been declining because of social instability and associated poaching, as well as encroachment by agriculture and cattle grazing. Rhinos are vulnerable when they move out of parks to higher ground following flooding and when they raid the crops of surrounding villages. However, the situation seems to be improving, and animals have been translocated to establish populations in new parks in Nepal and India. A large stretch of the Brahmaputra River has been added to the Kaziranga National Park, which will allow the rhino access to fertile grazing on the islands in the river once cattle are excluded. This could also allow rhinos to move between Kaziranga and other nearby wildlife reserves.

SIGNIFICANCE TO HUMANS

Viewing Indian rhinos from the backs of elephants in sanctuaries like Kaziranga and Chitwan constitutes a considerable attraction to tourists. However, rhinos are costly to surrounding village people when they move out to feed on crop plants, including maize, rice, wheat, and potatoes in surrounding fields, generally at night. Fatal attacks on humans sometimes occur, with injuries inflicted by the lower incisor tusks. ◆

Black rhinoceros

Diceros bicornis

SUBFAMILY Dicerotinae

TAXONOMY

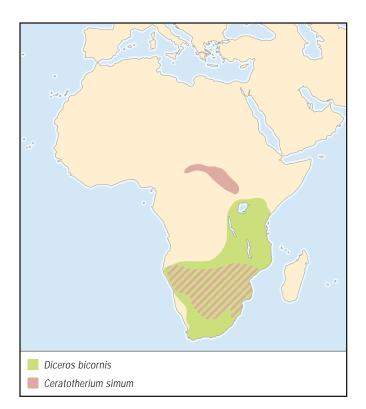
Diceros bicornis (Linnaeus, 1758), South Africa. Four subspecies: D. b. bicornis in Namibia, re-introduced into former range in northern Cape; D. b. minor from eastern South Africa to southern Tanzania; D. b. michaeli from northern Tanzania through Kenya; and D. b. longipes from Cameroon and adjoining regions.

OTHER COMMON NAMES

English: Hook-lipped rhinoceros; French: Rhinoceros noir; German: Spitzmaul-Nashorn; Spanish: Rinoceronte negro.

PHYSICAL CHARACTERISTICS

Black rhinos attain a weight of 2,100–2,900 lb (950–1,300 kg); shoulder height of 56–63 in (143–160 cm); and head and body



length of 112–120 in (286–305 cm). Male and female are of closely similar size. Despite name, the skin is gray to brownish gray in color, and devoid of hairs. The prehensile upper lip, used to grasp food, gives rise to alternate name. Anterior horn is 16.5–54 in (42–138 cm) in length, the posterior one 8–20 in (20–50 cm). Have a saddle-backed appearance, rounded ears, and tend to hold the head high, except when feeding on low vegetation.

DISTRIBUTION

Originally almost throughout Africa, from southwest Cape to Somaliland, and in the west to the border region between Cameroon and Ivory Coast, but absent from evergreen rainforest. Currently persists in fragmented remnants in parts of this range.

HABITAT

From various forms of savanna vegetation to arid shrub steppe.

BEHAVIOR

Home ranges vary enormously in size, from 1 mi² (2.5 km²) in Ngorongoro Crater to 200 mi² (500 km²) in the Namib Desert fringe in Namibia. Home ranges of males tend to be smaller than those of females, and in some populations may represent defended territories. May travel to water only at intervals of four to five days in dry areas, but drink more frequently when water is plentiful. Journeys to water usually take place during the late afternoon or early part of the night. Animals commonly lie in mud, and sometimes also in dust hollows. Saltlicks are also frequently visited. Somewhat more active at night than during the day.

Largely solitary, although groups of three to five animals may occasionally form. A cow and her calf comprise the basic social unit, and adult males are solitary, except when courting a female. Sub-adults join other rhinos more frequently, but still are more commonly alone than in groups. When adult males meet, a complex bull ceremony may take place, involving stifflegged scraping, imposing postures, and short charges sometimes accompanied by screaming groans. Males mark the environment with long drag marks made by the legs, spray urine over bushes or other objects, and deposit feces on dungheaps. Females use the same dung-heaps, or "middens," and animals of both sexes scatter their droppings with backwardly directed kicks.

Lions occasionally tackle black rhino calves, but can pay with their lives when the mother attacks back. Spotted hyenas are responsible for some mortality among small calves, which seem to be vulnerable to hyenas because of their habit of running behind the mother.

FEEDING ECOLOGY AND DIET

Predominantly low-level browsers, feeding on small saplings and shrubs under 5 ft (1.5 m) in height as well as a variety of herbs, and occasionally small amounts of grass. *Acacia* spp. are especially favored, as are various species of Euphorbiaceae, including succulent forms with milky sap reputed to be poisonous. The prehensile upper lip is used to pull twigs into the mouth, which are then bitten off with the cheek teeth. They crop branch tips up to 0.4 in (10 mm) in thickness and 4–9.8 in (100–250 mm) in length. The horns may be used to bend or break stems to reach higher branches. Bark may also be stripped from certain trees.

REPRODUCTIVE BIOLOGY

Matings and births can take place throughout the year; in South Africa, most matings take place during the early summer or wet season, with births subsequently peaking from late summer into the dry winter season. Males attach themselves to a female six to seven days prior to mating, and the courtship period may include attacks by the female on the male. Copulations last 20-40 minutes, and may be preceded by several mounting attempts before intromission is achieved. Females come on heat again after 35 days if the mating is not successful. Gestation lasts 15 months, and the birth weight is 9-11 lb (20–25 kg). The newborn infant may be left hidden for the first week after birth. When separated the mother calls with breathing pants, while the calf makes mewing squeals. Nursing continues until the calf is about 1.5 years old. Inter-birth intervals can vary widely, from as short as 2-2.5 years under favorable conditions, to four years in less favorable circumstances. Calves separate from their mothers around the time of birth of the next offspring, generally when aged 2.2-3.3 years. After leaving their mothers, sub-adults may join other sub-adults temporarily, but remain mostly solitary. Females first mate at 4.5 years of age, and give birth around six years of age, but in high-density populations the age at first parturition may be delayed until eight to 12 years. Males reach reproductive maturity around eight to nine years of age in the wild, but one captive male sired an offspring at the age of 3.5 years. The maximum longevity recorded in a zoo is 49 years, while the life span in the wild would probably not much exceed 35 years.

CONSERVATION STATUS

Listed as Critically Endangered by the IUCN. From being a common and widespread species, numbers plummeted to only 2,700 animals remaining in the wild in 2000. The largest segments are in the Kruger National Park (estimated 400), Hluhluwe-Umfolozi (about 350), and northern Namibia (around 700). Only about 400 remain in Kenya, once a major stronghold of the species. The West African subspecies, *D. b. longipes*, is Critically Endangered with only an estimated 10 animals persisting in Cameroon.

SIGNIFICANCE TO HUMANS

Renowned for their propensity to charge humans or their vehicles; many charges are merely curious advances. However, actual attacks may also result, leading to severe and sometimes fatal wounds, or damage to vehicles. ◆

White rhinoceros

Ceratotherium simum

SUBFAMILY

Dicerotinae

TAXONOMY

Ceratotherium simum (Burchell, 1817), Cape Province, South Africa. Two subspecies: *C. s. simum* in southern Africa and *C. s. cottoni* in northeast Africa.

OTHER COMMON NAMES

English: Square-lipped rhinoceros; French: Rhinoceros blanc; German: Breitmaul-Nashorn.

PHYSICAL CHARACTERISTICS

The largest rhinoceros, with males weighing to 5,000 lb (2,300 kg), females to 3,800 lb (1,700 kg); shoulder height for males 65-73 in (165-185 cm), females 61-70 in (155-177 cm); head and body length for males 140-150 in (360-380 cm), females 118-143 in (300-363 cm); anterior horn length males 20-47 in (50-120 cm), females 20-62 in (50-158 cm); posterior horn length 6.6–15 in (16–40 cm) in both sexes. The skin is battleship gray, with very sparse hairs on the body in the southern form, and none in the northern form, apart from fringes to the ears and the tip of the tail. The head is lengthened, and the lips broad, as adaptations for grazing. The ligament supporting the enormous weight of the head, and associated tissues, causes a hump on the back of the neck to form. The northern subspecies is slightly smaller, appears somewhat longer legged, and has the dorsal profile of the skull slightly less concave than the southern form.

DISTRIBUTION

Historically distributed in two discrete areas, separated by a gap of more than 1,240 mi (2,000 km). In southern Africa, they occurred south of the Zambezi to northern KwaZulu-Natal in the east, and westwards through Botswana and Northern Cape into the northern part of Namibia. The northern subspecies was distributed west of the Nile River, from northern Uganda into southern Sudan, and westwards through northeast Congo and the Central African Republic as far as the southern edge of Chad. However, teeth and rock art indicate that it formerly occurred through much of East Africa until quite recently, and extended as far north as Algeria. Hunting eliminated the southern subspecies over its entire range, except in the Hluhluwe-Umfolozi region, but subsequently animals have been reintroduced to parts of the former range. In northeast Africa, the species persists only in the Garamba National Park in the Democratic Republic of Congo.

HABITAT

Associated drier forms of savanna in southern Africa, but in the northern range occupies moist savanna, with tall grass prevalent except around termite mounds.

BEHAVIOR

Female home ranges extend over 8–16 mi² (10–20 km²), including a smaller core area, in Hluhluwe-Umfolozi, but encompass 20 mi² (50 km²) or more in low-density populations, or where habitat conditions are less favorable. Northern white rhinos cover 20–40 mi² (50–100 km²) in Uganda and 80–200 mi² (200–500 km²) in Garamba. Adult males restrict their movements to somewhat smaller areas, which constitute breeding territories. Active for about 50% of the time, both day and night, with most of this time taken up with feeding. There is generally a midday slumbering period, for which animals commonly resort to shady areas on ridge-crests. Wallowing in muddy hollows is a favorite activity, and they emerge coated with mud, which helps remove ticks and reduces the number of biting flies, and may also serve a cooling function. They sometimes lie in pools of water.

The typical group is a mother-offspring pair, but larger groups, including several subadults as well as one or more adult females, are also formed. Subadults almost invariably team up with one or more subadults of similar age, of the same or opposite sex, or with an adult female lacking a calf. Adult males are solitary, except when accompanying females.

Dominant males occupy clearly defined territories from which they exclude other dominant males, but share these with one or more subordinate adult males as well as with cows and sub-adults. These territories cover only 0.4-1 mi² (0.8-2.5 km²) in the dense Hluhluwe-Umfolozi population, but may expand hugely when there is less pressure, with territories of 20-40 mi² (50-100 km²) being patrolled in some sparsely populated localities. Males are dominant only within the boundaries of their own territory. Adult males manifest their subordinate status by uttering loud roars and shrieks when confronted by a territory holder, with curled tails indicating their nervousness. Adult females also use loud roars or snorts to deter a bull from a close approach. Occasional fights among males may lead to a change in territorial dominance. Interestingly, the defeated male may remain on in his former territory, provided he behaves submissively when challenged, and foregoes scent marking.

They largely ignore lions, even when a calf is present, although there are occasional records of lions preying on young white rhinos. Hyenas seem less a threat to calves than in the case of the black rhino, perhaps because white rhino calves run ahead of the mother and thus seem to be better protected. The longer but more slender horns of females seem designed to ward off predators.

FEEDING ECOLOGY AND DIET

The southern form is strictly a grazer, with herbs generally constituting no more than 1% of the diet, and only occasional records of munching on woody browse. Short grasses are the favored food source for most of the year. The grass can be cropped as short as 1 in (25 mm) above soil level. During the later dry season, animals turn to taller grasses, including buffalo grass (*Panicum maximum*) and red oats grass (*Themeda triandra*). The northern subspecies favors areas of short grass on termite mounds and after fires, but includes a range of medium-tall grass species in its diet.

REPRODUCTIVE BIOLOGY

Calves can be born throughout the year, but in Hluhluwe-Umfolozi there is a peak in the number of cows on heat following the first rains in early summer, and a corresponding peak in the number of calves born during the late summer/early winter period. Copulation lasts 15–30 minutes, with multiple ejaculations. The cow comes into heat again after about 30 days if the mating was not successful. Almost all matings are by territory holders. Cows seek seclusion before giving birth, either in dense bush or up on hillsides where few other rhinos travel. The gestation period is 16 months, and the newborn infant weighs about 145 lb (65 kg). The older calf is driven away shortly before the birth. Weaning is completed by 15–24 months, and cows come on heat again while the calf is still being suckled. The mean inter-birth interval is 2.5 years for Hluhluwe-Umfolozi (range 1.9–3.5 years), although somewhat longer in some introduced populations. Subadults are itinerants, living in one area for a period, later shifting somewhere else. Females begin estrous cycling around four years of age, and the sub-adult period terminates with the birth of their first calf around 6.5–7.5 years of age. Young males start showing solitary tendencies around eight years of age, and reach the stage when they can challenge successfully for a territory around 10–12 years of age. The maximum life span for a white rhino is about 40 years.

CONSERVATION STATUS

By 2000, more than 10,000 white rhinos existed in the wild, including 1,700 in Hluhluwe-Umfolozi, over 3,000 in the Kruger National Park, and about 2,300 on private land in southern Africa. However, the ease with which animals can be tracked down, coupled with the high value of their horns, has led to the elimination of some reintroduced populations. Some hunting of the species is now allowed under strictly controlled

Books

- Anonymous. Die Nashorner. Begegnung mit urzeitlichen Kolossen. Furth: Filander Verlag, 1997.
- Owen-Smith, Norman. Megaherbivores. The Influence of Very Large Body Size on Ecology. Cambridge: Cambridge University Press, 1988.
- Van Strien, N. J. The Sumatran Rhinoceros in the Gunung Leuser National Park, Sumatra, Indonesia: Its Distribution, Ecology and Conservation. Berlin: Mammalia Depicta, Verlag, Paul, and Parey, 1986.

Periodicals

- Dinerstein, E. "Effects of *Rhinoceros unicornis* on Riverine Forest Structure in Lowland Nepal." *Ecology* 73 (1992): 701–704.
- Dinerstein, E., and L. Price. "Demography and Habitat Use by Greater One-horned Rhinoceros in Nepal." *Journal of Wildlife Management* 55 (1991): 401–411.

conditions, as well as a limited trade in live white rhinos, but not in their horns. A strange new threat in some protected areas is the killing of white rhinos by young male elephants that have reached sexual maturity at an early stage in the absence of older bulls. The future of the northern subspecies is especially precarious, with a total population of only 30 animals in the wild, all in Garamba Park. The species is listed as Near Threatened by the IUCN.

SIGNIFICANCE TO HUMANS

A whiff of human scent, even at ranges of up to 2,625 ft (800 m), sends rhinos running away. The terror that humans inspire in these animals is a clear indication of the past hunting pressure that almost wiped out the species, not only during the era of guns but much earlier in East Africa. White rhino meat was highly regarded by early European hunters, and other body parts had many uses. Once guns became widely available across southern Africa, white rhinos changed from an abundant and widespread species to the brink of extinction within a few decades. The subsequent recovery of the southern subspecies, from a few score animals to the stage when populations could be reestablished in many parts of their former range, and even in East Africa, is one of the great success stories of conservation. ◆

- Dinerstein, E., and C. M. Wemmer. "Fruits Rhinoceros Eat: Dispersal of *Trewia nudiflora* (Euphorbiaceae) in Lowland Nepal." *Ecology* 69 (1988): 1768–1774.
- Laurie, Andrew. "Behavioural Ecology of the Greater Onehorned Rhinoceros." *Journal of Zoology, London* 196 (1982): 307–341.
- Owen-Smith, Norman. "The Social Ethology of the White Rhinoceros." *Zeitschrift für Tierpsychologie* 38 (1975): 337–384.
- Schenkel, R., and L. Schenkel-Hulliger. "The Javan Rhinoceros in Ujung Kulon Nature Reserve, Its Ecology and Behaviour." *Acta Tropica* 26 (1969): 98–135.
- Van Gyseghem, R. "Observations on the Ecology and Behaviour of the Northern White Rhinoceros." Zeitschrift fur Tierpsychologie 49 (1984): 348–358.

Norman Owen-Smith, PhD



Class Mammalia Order Artiodactyla Number of families 10 Number of genera, species 82–84 genera; 221–227 species

Photo: A moose (*Alces alces*) shedding velvet in the Yukon Territory, Canada. (Photo by E. & P. Bauer. Bruce Coleman, Inc. Reproduced by permission.)



Introduction

Artiodactyls are one of the two living orders of terrestrial mammals that comprise the ungulates, or hoofed mammals. These orders are distinguished primarily by the animals' feet: the Artiodactyla are known as the even-toed ungulates in contrast to the Perissodactyla, or odd-toed ungulates. The name Artiodactyla comes from the Greek words *artios*, meaning entire or even numbered, and *dactylos* for finger or toe. Artiodactyls are a highly successful order and the most abundant large land mammals living today with more than 220 species worldwide. This order includes many familiar wild species such as antelopes, deer, bison, and giraffes, along with the familiar and important domestic species such as camels, cattle, goats, pigs, sheep, and water buffalo.

Although many artiodactyl species are relatively large and well known, scientists are still discovering new species. Since 1992, five new species of artiodactyls have been described, including one (*Pseudoryx*), and possibly another (*Megamuntiacus*), making two new genera. Each of the new species occurs in Southeast Asia (Laos, Cambodia, Vietnam). In addition, the Vietnam warty pig (*Sus bucculentus*) previously thought to have become extinct, was rediscovered, and there was also a new species of Bovidae discovered based on horns of the supposed "Linh Duong" (*Pseudonovibos spiralis*), although this may be a hoax as the horns of at least some specimens have turned out to be fashioned from domestic cattle horns.

Evolution and systematics

Understanding the evolutionary beginnings of the early artiodactyls, like that of the early ungulates, is hampered by an incomplete fossil record. Also, the artiodactyls appeared abruptly, along with early perissodactyls, without any clear intermediate forms between the early ungulates and the early artiodactyls. Some aspects of the evolutionary story are difficult to follow because the characteristics used to assign taxonomic position do not fossilize. For example, modern artiodactyls are divided into three suborders—non-ruminants, tylopods, and ruminants—based on the morphology of their digestive tracts, soft internal structures that are not preserved in fossils.

The oldest known fossils, clearly referable to artiodactyls, are in early Eocene deposits from Holarctica (Asia, Europe, and North America). These earliest artiodactyls were relatively abundant and widespread, and include Diacodexis and related genera in the Dichobunidae or Diacodexeidae. All were small mammals about the size of a rabbit or hare, weighing probably less than 11 lb (5 kg). They are considered to be early artiodactyls because they had a double-pulley astragalus (part of the ankle joint), which is a defining characteristic of this order, as well as other limb adaptations such as increased length for cursorial locomotion. However, the teeth of Diacodexis were still bunodont (low-crowned with rounded cusps), suggesting omnivorous food habits, and the skull shows no other traits diagnostic of artiodactyls. The sudden and widespread appearance of the early artiodactyls at the beginning of the Eocene about 55 million years ago (mya) suggests that they might have evolved elsewhere other than Holarctica. Perhaps they arose in Africa, India, or Central or South America and entered the northern continents only when physical or climatic barriers disappeared.

What is even less certain are the ancestors of these early artiodactyls from amongst the known fossil condylarths. So far, the closest condylarths to *Diacodexis* are the raccoon-like arctocyonids of the middle Paleocene. They were also small, being probably no more than 11 lb (5 kg) with long tails and teeth, suggesting an omnivorous diet. There is a tentatively



In ancient Egypt, the hooves of pigs (*Sus scrofa*) were used to create perfect holes in which to plant seeds. (Photo by Hans Reinhard/ OKAPIA/Photo Researchers, Inc. Reproduced by permission.)

identified arctocyonid similar to *Chriacus*, a primitive oxyclaenid condylarth from the Paleocene, as being closest to the oldest artiodactyls so far discovered.

The family Dichobunidae, to which Diacodexis probably belonged, is the most primitive group of artiodactyls discovered so far. They are placed in the suborder Paleodonta, along with the closely related Leptochoeridae and the Entelodontidae. The entelodontids were much more advanced than either of the other two families and resembled giant pigs. In one genus, Archaeotherium, their elongated skulls had characteristic processes protruding from the jugal bone, as well as bony knobs on the lower jaw, reminiscent of the modern African warthog (Phacochoerus africanus). The incisors were blunt and heavy, while the canines were robust and capable of inflicting serious injury. The small molars were almost piglike and, along with the premolars, were well spaced along the jaw. Their limbs had between two and three digits, with separate metapodials, although the ulna and radius were fused. Paleodonts have been found mainly in Europe, but also North America. They appeared in the early Eocene and became extinct by the end of the Miocene.

The suborder Ancodonta, another group of primitive, presumably non-ruminant artiodactyls, includes a rather loose grouping of three families: Anoplotheriidae, Anthracotheriidae, and Caenotheriidae. The anoplotheres were medium-sized ungulates that became extinct in the Oligocene. Anthracotheres, which probably evolved in the Eocene and flourished in the Oligocene, began as dog-sized mammals that evolved to hipposize and are thought to have eaten soft plants and lived a semiaquatic life in swamps. Their remains have been found in Africa, Asia, Europe, and North America, and representatives of this family lasted until the Pleistocene. In the early Miocene (about 18 mya), they are believed to have led to the modern hippopotamuses. The caenotheres were small, four-toed ungulates ranging in size from rabbits to small antelope that became extinct in the Miocene. Although no representatives of these three families exist today, genetic evidence supports the idea that hippos did not descend from the Old World representatives of Tyassuidae as previously suspected. They are more likely to have originated from within the suborder Ancodonta and, based on morphological characteristics, thought to have evolved from the anthracotheres.

Two families, the Agriochoeridae and Merycoidodontidae, are grouped together in the suborder Oreodontae. Their remains have been found only in deposits from Central and North America. The Merycoidodontidae were a very diverse group of small- and medium-sized, stocky-built herbivores, the largest of which was said to be about the size of a wild boar. They were highly successful having appeared in the late Eocene, flourished in Oligocene and Miocene, before becoming extinct in the Pliocene. Early forms had four prominent toes on the fore and hind feet, with a small almost vestigial fifth toe on the fore feet; in later forms, this fifth toe was lost. Their teeth showed interesting and characteristic modifications. There was no diastema (gap), but the lower canines had become incisor-like, while the first premolars had replaced the lower canine in form and function. In most forms, the orbit was closed and the skull often relatively large compared to the rest of the body so that they resembled modern peccaries in many ways. At least two forms showed skull characteristics suggestive of a proboscis. Most members of this family were plains-dwellers, but some were thought to have had an aquatic lifestyle similar to modern hippos. This is based on their skulls in which the eyes and nostrils are located high on the skull, similar to aquatic species. The Agriochoeridae, while less successful, are an equally interesting group of early oreodontid artiodactyls. They shared the same modifications of the lower canines and first premolars, but had a diastema after the upper canine and lower canine-like (caniniform) first premolars. Unlike the merycoidodontids, these animals had an open orbit and a defined saggital crest. Their lumbar region suggested an animal that could leap like a cat, and they also had a long heavy tail. They had five toes, although the first digit was much reduced, and rather than hooves, the toes terminated in claws. Despite this resemblance to carnivores, the teeth suggested that they were herbivorous. They also appeared in the late Eocene, but became extinct at the end of the Oligocene.

Toward the end of the Eocene, the world's climate began to change and by the beginning of the Oligocene epoch 38 mya, the Northern and Southern Hemispheres experienced definite seasons. Seasonality of climate resulted in significant and predictable variation in the growth and abundance of plants. Under these new conditions, both plants and the herbivores feeding on them evolved rapidly. Artiodactyls especially began to diversify and many large species evolved, with all but the pigs and peccaries becoming obligate herbivores. Molars of herbivorous artiodactyls evolved selenodont (crescent-shaped) enamel patterns adapted to grind plant food into small particles, to be followed much later in the Miocene by hypsodont (high-crowned) cheek teeth when the grasslands became established as an important terrestrial ecosystem.

When grasses first flourished about 20 mya in the Miocene, open savannas became a widespread ecosystem and the first specialized grazing ungulates began to appear. Browsing was not abandoned, but many species had mixed grazer-browser habits. Large pecoran ruminants, having either horns or antlers on their skulls, appeared in the early Miocene. These included cervids, bovids, giraffids, and the okapi-like palaeomerycids. By the end of the Miocene, all modern artiodactyl families were present.

In the mid Eocene, helohyids such as *Helohyus* appeared. These were primitive artiodactyls, somewhat larger than Diacodexis and with more robust limbs. These probably gave rise to the primitive pig-like Propalaeochoerus, which appeared in the late Eocene. By the beginning of the Oligocene, about 40 mya, the pig-like mammals had split into two families, the true Old World pigs (Suidae) and the New World peccaries (Tayassuidae). Both these modern groups have bunodont, relatively low-crowned molars, although in some ancestral forms, the molars are referred to as bunoselenodont because they show similar features to the crescent-shaped molars typical of ruminants. The earliest known peccary is Perchoerus, while the first recognized true pig is Paleochoerus. The ancestor of the modern Sus is probably Hyotherium from the early Miocene, which exhibited an elongated skull and tusks oriented laterally.

The earliest primitive tylopod was probably the small, four-toed *Poebrodon* of the late Eocene, followed in the mid Oligocene by *Poebrotherium*, a taller, longer-necked species with fused metapodials and each foot reduced to two toes. Subsequently, evolution in the camels saw the pads replacing hooves and a digitigrade rather than unguligrade posture. Miocene fossil footprints indicate that they had also developed a pacing rather than trotting gait. Miocene camels included *Protomeryx* in the early Miocene and *Procamelus* later in this epoch. *Lama* appeared to have split off at this time, but the other camels continued with the Pliocene (*Pliauchenia*) and then modern camels (*Camelus*) appeared in the late Pliocene. Camels probably originated in North America before dispersing to South America and Eurasia in the late Pliocene.

The late-Eocene Hypertragulidae showed signs of selenodont enamel and higher-crowned cheek teeth and so were probably primitive ruminants. Their upper incisors were reduced in size and, while the upper canine was little changed, the lower canine was reduced and incisiform (incisor-like). Although they had only four toes on the hind feet, they still retained five on the front, but the lateral toes were reduced in size. Their limbs were elongated, which together with their foot structure suggested they were able to run fast. The tragulids proper appeared in the Oligocene, showing a further reduction in the number of toes to four, with reduced lateral digits on both front and hind feet. The most advanced ruminants appeared sometime in the late Eocene–early Oligocene.



A Cape buffalo (*Syncerus caffer*) rolls in mud in Masai Mara, Kenya. (Photo by Erwin and Peggy Bauer. Bruce Coleman, Inc. Reproduced by permission.)

They had further modifications of the foot bones, and more complex cheek teeth.

One group of these early ruminants gave rise to the Giraffidae, Bovidae, Moschidae, Antilocapridae, and Cervidae. *Eumeryx* was a deer-like animal that appeared in the Oligocene and probably gave rise to the earliest giraffes and deer. At the beginning of the Miocene, two early giraffids appeared, *Climacoceras* and *Canthumeryx*, followed shortly after by *Paleomeryx* and *Palaeotragus*. The latter was short-necked, but possessed bony projections from the skull similar to the horn structures of modern giraffes. In the late Miocene, *Samotherium*, another short-necked giraffid appeared, after which the first members of the genus *Okapia* were recognized. It was not until the Pliocene that the long-necked giraffids (*Giraffa*) were seen.

Bovids first appeared in the fossil record in the late Oligocene, however, they were represented only by teeth typical of this family. The first, more complete representative of the early bovids was *Eotragus* from the middle Miocene. It was perhaps similar in size and habits to modern duikers (Cephalophinae), with small horns and slender limbs. Following Eotragus, the Tragocerinae evolved later in the Miocene. This was a primitive bovid group with a variety of horn shapes. The closest modern forms to these are probably the chousinga (Tetracerus quadricornis) and the nilgai (Boselaphus tragocamelus), both from India. The earliest sheep (Oioceros) and gazelles (Gazella) made their appearance in the mid to late Miocene about 14 mya. Pachyporlax, another genus from the late Miocene and a relative of the nilgai, is thought to be related to the earliest wild cattle such as *Leptobos* and *Parabos*, which appeared in the early Pliocene.

Some authors suggest that pronghorns (Antilocapridae) should be included within the Bovidae, but analysis of nuclear DNA suggests that they are a unique lineage. The antilocaprids arose from the Merycodontinae in North America, with the earliest form, *Paracosoryx prodromus*, being recognized from the early Miocene, about 20 mya. The Antilocaprinae followed in the late Miocene and appear to



Tule elk (Cervus elaphus nannodes) bulls sparring. (Photo by Tom & Pat Leeson/Photo Researchers, Inc. Reproduced by permission.)

have replaced the smaller Merycodontinae. The antilocaprins evolved into a highly successful and diversified group, especially in the Pliocene, and persisted until the Pleistocene, after which only one species remained, the living American pronghorn (*Antilocapra americana*). The antilocaprids are considered to be most closely related to the cervids rather than the bovids, as was previously thought. Hence, they have been placed together with the Cervidae into the Cervoidea. The deer-like *Eumeryx* of the Oligocene was followed in the early Miocene by *Dicrocerus*. This was the first true cervid to possess antlers, but they were short simple antlers and resembled those of modern-day muntjacs. Diversification of the Cervidae occurred later in the Miocene and also in the Pliocene.

By the late Pliocene, the Artiodactyla assumed more modern forms, and included many of the groups living today. The living mouse deer, or chevrotains (family Tragulidae), are the most primitive of the true ruminants. They are thought to have changed very little and, in fact, still resemble the early ancestors of this group. Analysis of nuclear DNA suggest that the Cervidae and Bovidae appear to be sister taxa, and the Giraffidae more primitive. The Antilocapridae are probably most closely related to the Cervidae and are placed together with the Moschidae in the Cervoidea.


Based on morphological considerations, the accepted taxonomy of modern artiodactyls recognizes three suborders: Suiformes (pigs, peccaries, and hippopotamuses), Tylopoda (camels), and Ruminantia (true ruminants). However, this may soon change. Cetaceans have always been considered closely related to ancestral artiodactyls based on fossil material, but until recently the link was not clear. Whales were considered to have arisen from within the mesonychids, a member of the Condylarthra, which are considered derived from arctocyonids. A key feature used to identify artiodactyls in the fossil record is their double-pulley astragalus. In the year 2000, two fossil early whales were discovered in 47-million-year-old Eocene deposits from Pakistan. One of these whales, Artiocetus clavis, possessed such an astragalus. This find, together with genetic evidence from other studies, suggests a clear evolutionary link between cetaceans and artiodactyls. In fact, some scientists contend that the name Artiodactyla should be replaced with Cetartiodactyla to indicate that whales belong to the same order. Based on the evidence to date, the closest ancestor of the cetaceans is believed to be a forerunner of the modern hippo, a notion that is not accepted by those who consider that there is strong fossil evidence showing whales are derived from the mesonychids. If the order Cetartiodactyla is accepted, it would be comprised of five rather than three modern suborders: the monophylic Suiformes (pigs and peccaries), the hippos in the Ancodonta, the Cetacea, Tylopoda, and Ruminantia.

Since the order Cetartiodactyle is not yet accepted, the Artiodactyla is considered to be divided into three suborders with 10 families. The suborder Suina contains three families: the Suidae (pigs), Tayassuidae (peccaries and javelinas), and Hippopotamidae (hippopotamuses). The Tylopoda contains only the family Camelidae (camels and llamas), while the suborder Ruminantia is comprised of the Tragulidae (mouse deer and chevrotains), Giraffidae (giraffe and okapi), Cervidae (deer), Antilocapridae (pronghorn), and Bovidae (antelopes, cattle, sheep, and goats). The modern Artiodactyla include a total of 79–81 genera and 217–223 species. A meaningful number of subspecies is difficult because many are disputed, but there are probably more than 800 recognized.

Physical characteristics

Artiodactyls vary greatly in physical characteristics. They range in size from the diminutive mouse deer (Tragulidae) of Southeast Asia, some of which weigh less than 2 lb (1 kg) and stand no more than 14 in (35 cm) at the shoulder, to the common hippopotamus (Hippopotamus amphibius) weighing almost 10,000 lb (up to 4,500 kg). The head varies in shape from a short to long facial structure, with hairy to naked muzzle that is either large or small. The laterally positioned eyes are often large with long lashes, and the ears, with either rounded or pointed tops, can be relatively large or small compared to the head. Neck length can be short to very long. In most species the hair covering the neck is relatively short, but some species, especially adult males, have longer hairs along the ventral edge forming a clearly defined ruff. In others, a flap of skin, or dewlap, hangs from the ventral surface. The back may be straight, or the shoulders higher than the rump as in bison and gaur, or the reverse as seen in the duikers. Tail length also varies widely, from very short to long. Hair length may be long over the entire tail or long only in a terminal tuft. The legs can be relatively long to short and relatively slender in most species, except in hippos, whose legs are quite stout. Hooves also vary from narrow to broad in width and short or long in length. The body pelage, made up of longer guard hairs and shorter underfur, shows a range from short and smooth to dense and long, although the longer hairs are present usually only in certain body regions. The longest guard hairs of any mammal are found on the musk oxen of the Arctic. Hair coat usually changes with the seasons, and in some species, coloration differs between sexes and among age classes.

The skull lacks an alisphenoid canal, and there is no posterior expansion of the nasal bones. The teeth are heterodont and highly specialized according to food habits, with most being adapted for a wholly herbivorous diet. The bovids, cervids, and giraffids have all lost the upper incisors. The lower canines are usually small and modified to function as incisors (incisiform). The upper canines in bovids and giraffids are absent. They are also absent in most cervids, but in some species in this family, they are present though small and blunt (e.g., *Cervus*). In the Tragulidae, muntjacs, and some of the small antlerless deer, upper canines are enlarged, while in the Suidae, Tayassuidae, Hippopotamidae, and Camelidae both upper and lower canines are well developed. There is almost always a space, or diastema, on the lower jaw, between the



Pere David's deer (*Elaphurus davidianus*) originally occurred in northeastern and east-central China, but became extinct in the wild over 1,000 years ago. (Photo by Animals Animals ©Darek Karp. Reproduced by permission.)

canine and first premolar. The dental formulae vary: $(I0-3/3, C0-1/1, P2-4/2-4, M3/3) \times 2 = 30-44$.

Female artiodactyls have two to four teats, except Suidae, which have six to 12. The gestation period lasts from five to 11 months, depending on species. Triplets are rare, except in suids. Physiological sexual maturity is typically reached at 18 months of age in both sexes, with females generally giving birth for the first time when they are two years old, In many species, males only begin to fully participate in mating several years later than females. Longevity varies considerably with species, ranging from 10–30 years, but average age at death (life expectancy) is much lower.

The defining characteristics of the Artiodactyla are their number of toes (digits) and the structure of their astragalus. Almost all have fewer toes than the five of the ancestral vertebrate plan. Except for two species (*Pecari* and *Tayassu*) in the Tayassuidae, for which there is conflicting evidence about the number of toes on the hind feet, all other artiodactyls have an even number of functional toes, either two or four, on each



A Valais goat (*Capra aegagrus hircus*) from Switzerland. (Photo by Tom McHugh/Photo Researchers, Inc. Reproduced by permission.)

foot. The first digit of the original mammalian plan of five digits has been lost during the evolution of artiodactyls. As a result, the symmetry of the artiodactyl foot passes between the middle two digits (third and fourth), creating a limb structure referred to as paraxonic, in which the weight is born on these two central elements. In artiodactyls with two main toes, the second and fifth digits are either reduced, vestigial, or absent; when present, they are referred to as lateral hooves or dew claws. The terminal phalanges of the two weight-bearing toes and the dewclaws are covered with keratin sheaths called hooves. In species with four functional (weight-bearing) toes, the toes form a spreading foot. Usually there are no hooves, but the nails at the end of the four toes are often enlarged. Most artiodactyls also have elongated metapodials that, except in pigs, are fused into a single functional unit.

Most artiodactyls share the same adaptations for speed as do other ungulates, including lighter structured feet and limbs, reduced lower limb musculature, strong attachment of the hind limbs and loose attachment of the front limbs to the vertebral column, and leg movements restricted to a fore-aft motion. Artiodactyls have another adaptation that affects limb movements and increases running efficiency. The astragalus, a tarsal (ankle) bone in their hind limb, has deeply arched grooves on both ends where it articulates with the corresponding limb bones. These grooved joints help resist lateral motion, and also create an efficient double-pulley system that increases the flexibility and springiness of the lower hind limb.

Generally, the hard hooves, coupled with small feet and long, light limbs, provide excellent adaptations for fast running. However, some species of artiodactyls show secondary foot adaptations to travelling over soft ground. In dromedary (*Camelus dromedarius*) and Bactrian (*C. bactrianus*) camels, for example, both toes on each foot are enlarged relative to the body size, thus providing a greater surface area that helps prevent the animal from sinking deeply into loose sand. Similarly, caribou and reindeer, which travel long distances over snow in winter, have relatively large main and lateral hooves. Together, these four toes serve to increase the foot's surface area, and in effect act as snowshoes to help the animals negotiate areas of deep snow. These deer also use their large feet to paw through the snow and uncover buried lichens.

Almost all species of artiodactyls have weapons of some kind, depending on family; for example, unbranched horns are present in all Bovidae and Giraffidae, forked horns in Antilocapridae, antlers in the Cervidae, and well-developed canines or tusks are typical of the Suidae, Tayassudiae, Tragulidae, and Moschinae. Well-developed upper canines are also found in some species of deer such as the antlerless water deer (Hydropotes), while the small-antlered muntjacs (Muntiacus) and tufted deer (Elaphodus cephalophus) have both antlers and large upper canines. New antlers grow each year and are shed, usually soon after the rut (mating season). In the bovids such as argali (Ovis ammon), horns are not shed but continue to grow throughout the animal's life. However, in the pronghorn (Antilocapra americana), which also possesses horns similar in structure to bovids, the keratinized horn sheath is shed each vear.

In almost all cases, these weapons are largest in adult males and are either smaller or absent in females. Horns, antlers, and tusks are used primarily for intraspecific competition and not for defense against predators, as was first pointed out by Charles Darwin. He argued that the great variety of weapons, most of which were not particularly effective against predators, along with the fact that females either lacked or had much smaller weapons than males, and that males rarely defended females and young, supported an intra- rather than inter-specific function for these weapons. It is true, however, that under extreme circumstances, an animal might use its weapons against a predator, but this is usually a last resort and is not their primary function.

The coat or pelage consists of two parts: longer, stout guard hairs and shorter, usually finer, underfur. The guard hairs serve to shed rain and snow, and together with the underfur help control heat exchange. Most breeds of domestic sheep (Ovis aries) have been selectively bred so that they no longer have guard hairs, but have retained the underfur, or wool. Pelage color varies greatly across species, ranging from white to black, but most often varying shades of brown. The coat coloration of young artiodactyls in the first few months of life often is often distinctly different from the adults, and in some species, male coat color is related to age and social status. Species living in temperate and arctic regions shed their warm winter coat in early spring and grow a sleeker, shorter one for summer. Many species have a distinct color pattern. White spots or stripes against a dark coat can break up the animals outline, making it more difficult to see in the dappled sunlight filtering through forest vegetation. Other conspicuous coat patterns are used in social communication; for example, the erection of the hairs on a white rump patch signals danger to other members of the group.

Many species of artiodactyls have glands in different areas of the body, that they use for communication. Most are epithelial (skin) glands and are often paired, one on each side of the body. They secrete odoriferous chemical secretions either as volatile chemicals or waxy substances. Many territorial species use glandular secretions, sometimes along with urine and feces, to mark territorial boundaries. For example, adult male Thomson's gazelles (Gazella thomsonii) deposit secretions from their preorbital glands on twigs and tall grass stems along territorial boundaries. Some non-territorial species also use glandular secretions to mark objects in their environment, perhaps to advertise their presence. For example, male deer commonly rub their antlers against shrubs or small flexible trees, so species with glands on their heads probably leave olfactory signs, along with visual evidence of the scratched and broken vegetation. Muntjac use their large preorbital glands located in front of their eyes to mark conspecifics. Other species use their glands for self-marking, for communicating alarm, and possibly to advertise their physiological condition. Urination accompanied by wallowing is a common example of self-marking used by male artiodactyls in the mating season to advertise their presence. Other forms of self-marking include hock-rubbing, seen in some species of odocoilid deer, and urination spraying shown by caprid species such as alpine ibex (Capra ibex). Again, males in the rut most frequently perform these behaviors. Alarm signals may be given when the tail is raised in alarm, or from the tarsal glands when the hairs of the gland are erected on the hind legs. Interdigital or pedal glands found between the main hooves of many artiodactyls are thought to mark trails and bedding sites. In general, however, the role of most artiodactyl glands and their secretions is poorly understood.

Distribution

Artiodactyls are the most widespread of the ungulates. They are native to all continents, except for Antarctica and Australia, and are absent from the oceanic islands. However, introductions, primarily of domestic species, have been made around the world to areas outside their normal range, including to many small remote islands, where they have usually thrived.

Habitat

As Artiodactyls are widely distributed across much of the world, it is not surprising that they exhibit great variation in the habitats that they occupy. One factor that seems to define artiodactyl habitat is the presence of sufficient plant biomass to sustain their numbers. Depending on species, they inhabit most ecosystems and habitats from arctic tundra to tropical forest, including both hot and cold deserts, and they can be found at elevations ranging from valley floors to mountaintops. Four major patterns of habitat use occur. Some species (e.g., American pronghorn) specialize in exploiting open grasslands where they feed and at the same time use the excellent visibility to detect approaching predators. Rather than hiding, they simply move away relying on early detection and speed to avoid their predators. Other species (e.g., bighorn sheep, Ovis canadensis) specialize in exploiting open grasslands and meadows near the steep cliffs. This combination of habitats offers good foraging in the meadows with excellent security on narrow ledges and steep



A moose (*Alces alces*) cow feeding on aquatic vegetation. (Photo by Kerry Givens. Bruce Coleman, Inc. Reproduced by permission.)

terrain. Other species (e.g., okapi, Okapia johnstoni) dwell in forest or shrubland. In this habitat, they feed on the great variety of available plants, but also obtaining concealment from predators among the dense vegetation. The fourth pattern is shown by species (e.g., roe deer, Capreolus capreolus, from Europe or axis deer, Axis axis, from India) that inhabit the ecozone between forest and open areas. In the complex landscapes comprised of patches of forest or thickets juxtaposed with open areas, these species move between forest and open habitats, using each for different resources. They might use forest for shelter from the sun and for security cover from predators during the day, often resting along the forest edge where the have a clear view of predators and ready access to the concealment offered in dense forest. During the night, or in the early morning and late evening, they move into open areas and along the forest edge where they feed on lush forbs and other vegetation.

The habitats used by artiodactyls are linked to features of their biology and there are clear trends with body size and taxonomy. Small- to medium-sized artiodactyls often use relatively tall, dense vegetation that provides both food and cover (e.g., dik-dik, *Madoqua* spp.). Most members of the Caprinae (wild sheep and goats) inhabit mountain regions where they find security in steep cliffs and feed in adjacent grasslands. The hippopotamus (*Hippopotamus amphibius*) provides another contrast because members of this African species feed primarily on land at night, and grazing on vegetation growing away from the rivers and pools that they return to during the day.

Behavior

Few artiodactyls are truly solitary, and even though they may consist of only two or three members, most species live in groups. Typically, however, the sexes remain separate for most of the year (sexual segregation), with adult males living apart from adult females and young. The sexes often use different habitat types, different parts of the range, or both.



Caribou (Rangifer tarandus) bulls grazing in Denali National Park, Alaska, USA. (Photo by Martin Grosnick. Bruce Coleman, Inc. Reproduced by permission.)

Group living seems driven primarily by predation pressure against which it confers several advantages, but probably the most important are dilution and vigilance. Sexual segregation is most likely driven by a trade-off between food requirements and predator avoidance. Males generally require more energy in order to grow large bodies and weapons for intraspecifc competition, and because of their larger body size and the fact that they have no vulnerable young to care for, they can use areas with higher predation risk than can females. Females are responsible for rearing the young, which are highly vulnerable to predators especially in the first few month of life. Females also need sufficient high-quality food for lactation, so they must balance predation risk for their offspring against their own food requirements. When the young are small, females tend to use areas with lower predation risk than do males, even if that means using areas with poorer quality or less abundant food.

Artiodactyls have a diverse array of weapons that they employ primarily in intraspecific interactions. The weapons often function not only for offence, but also have defensive functions. Antlers of deer are an excellent example of this dual function. Most cervids have antlers with several sharply pointed branches. Although such antlers are capable of inflicting serious injury, the forked branches also allow the animal to catch an opponent's antlers and so avoid injury. As a result of this dual offensive-defensive function, male deer fight head-to-head with antlers together as they try to twist each other off balance so they can stab the opponent with the antler points. Similar fighting strategies are seen in horned ruminants as well. Horns that grow in spirals, often with ridges, act in a similar way to branched antlers. The twists and ridges help to catch an opponent's horns, and the two often wrestle head-to-head, again trying to gain the upper hand and deliver an injurious blow.

Physical combat almost always carries a high risk for artiodactyls because, even though an individual might not be injured or killed, fights cost a lot of energy that could be used for mating or for feeding. Many artiodactyls use displays instead of actual fighting in an attempt to manipulate an opponent to withdraw. Displays are behavior patterns that are characteristically conspicuous and are usually directed at a conspecific. They include, for example, postures, vocalizations, and in some species, specialized morphological features have evolved as part of the display. Displays are used as threats, and as signals of dominance or submissiveness. Threat displays are typically aggressive intention movements, indicating a readiness to fight and almost always involve the weapons and stance of fighting style. For example, weapons such as antlers or horns may be pointed towards an opponent or be used to "attack" a nearby object such as a bush. Suids, which use their sharp canine teeth for fighting, threaten by grinding their teeth. Many artiodactyls also vocalize in aggressive situations (e.g., roaring by male bison, bellowing of domestic cattle, "bugling" of wapiti). When performing a dominance display, the animal tries to appear as large as possible and often they achieve this by standing sideways to an opponent (lateral or broadside display). Species such as chamois and kudu can raise the long hairs (piloerection) that run along the upper side of the neck and along the back, which in effect increases the apparent size of the displaying animal. Others such as some of the wild cattle (e.g., gaur, bison) have evolved elongated thoracic spines, which also increase the lateral profile. Submissive displays, on the other hand, appear to function by reducing aggression in an opponent, and it is common to see a submissive animal trying to make itself as small and non-threatening as possible. Frequently, subordinate males may even mimic the behavior of females.

Coloration patterns are also typically involved in displays and other social signals, but their connection to their "message" is not always obvious. For example, aggressive individuals will drop their ears as an indication of their behavioral state. In Nile lechwe (Kobus megaceros), the ears stand out noticeably against the black head and neck, further adding to the conspicuousness of this display. Other features of the pelage may have communication functions, and are mainly directed towards conspecifics. These characteristics are the result not only of different coat coloration, but also of different hair length. White-tailed deer (Odocoileus virginianus), for instance, raise their tails, exposing the long white hairs on the underside and over the rump, then bound off waving their tail from side to side as a warning signal to other deer that a predator is present. Other species such as pronghorn and Grant's gazelle (Gazella granti) have uncovered, prominent white rump patches that are permanent displays. They continuously signal among the group and are thought to help maintain group cohesiveness and alert members to disturbances. Also, coat characteristics may develop only in mature age and sex classes-in some Asiatic wild sheep and goats, only mature males develop large neck ruffs or beards, while in the Indian blackbuck antelope, males change from a reddish- to a blackcolored coat on reaching maturity.

Feeding ecology and diet

Except for the Suidae and Tayassuidae, artiodactyls are obligate herbivores relying primarily on plants as their source of energy. The herbivorous diet of artiodactyls and the major adaptation to their anterior digestive system probably explains some of their success, because plants offer a diverse and abundant food source in most ecosystems. No mammal possesses enzymes capable of digesting cellulose or lignin, and so most obligate herbivores rely on microorganisms to breakdown these plant compounds. Within the artiodactyls, the most successful groups not only use microorganisms to help them breakdown plant tissues as do perissodactyls, but they also ruminate.

All artiodactyls have one or more chambers, or false stomachs, located just ahead of the true stomach, or abomasum. The pigs and peccaries have only one small chamber before the true stomach, hippos, camels, and tragulids have two, and Cervidae and Bovidae have three false stomachs (rumen, reticulum, and omasum) before the true stomach. Bacterial fermentation takes place in the first and largest chamber, the rumen, hence the alternative name for ruminants, the foregut fermentors. The large surface area of the cheek teeth with their selenodont enamel pattern, facilitate grinding of forage. The efficiency with which ruminant artiodactyls are able to digest plants is aided by their ability to ruminate, or chew their cud. In this process, the largest food particles move from the rumen to the reticulum where they are formed into a ball, or bolus, by the action of the honeycombed (reticulated) inner surface of this second chamber. The bolus is then regurgitated up the esophagus into the mouth, where it is once more chewed and mixed with saliva, before being swallowed once more. Together, these adaptations allow efficient digestion of vegetation and contribute to the success of artiodactyls as key components of ecosystems across much of the world.

Assisted by regrinding during rumination, the microorganisms are able to digest the smaller food particles, breaking them down into even smaller pieces. When reduced to a certain size, the particles move from the reticulum to the omasum through a small orifice that acts like a sieve and restricts the flow of food. In the omasum, most of the water is squeezed out of the food and reabsorbed through the folded and highly muscular walls. The now-drier food mass moves next into the abomasum, the true stomach where protein digestion begins. Most protein digestion, however, takes place in the intestines and the resulting amino acids are absorbed. The final step of digestion in ruminants occurs in the cecum, located towards the end of the gut where additional microbial fermentation takes place.

Ruminants are almost entirely dependant on the microorganisms for extracting nutrients from plants. Not only do the microorganisms allow the artiodactyls to extract energy from cellulose, but they are also the main protein source. The microorganisms use the plant protein to reproduce and, when they are transferred with undigested plant material from the rumen into the omasum and eventually the intestines, the ruminant digests the microbes, thereby recovering the protein that they contain. As a result, ruminants gain more valuable amino acids than if they relied on digesting plant proteins.

In addition to the benefits from the symbiotic relationship with the microorganisms for digesting their food, artiodactyls gain other advantages from rumination. They efficiently recycle nitrogen in the form of urea. During the fermentation process in the rumen, dietary protein is converted mainly to ammonia, which is either used by the bacteria or absorbed through the rumen wall and sent to the liver. Here, it is converted to urea, which is then returned to the rumen, either directly through the rumen wall or via saliva from the parotid glands. Another major advantage is that, after ruminants have filled their rumens, they can move to safer locations and habitats to digest their food. By selecting secure habitats to rest and digest, not only do they reduce predation risk, but also energy expenditures for locomotion are lowered.



A red goral (*Naemorhedus baileyi*) in Myanmar. (Photo by Tom McHugh/Photo Researchers, Inc. Reproduced by permission.)

While the majority of artiodactyls rely almost entirely on plants as a food source, there are well-documented records of this order, besides the Suidae, occasionally eating the eggs and young of ground-nesting birds as well as other sources of animal protein. These seem to be taken on a purely opportunistic basis and are a minor part of the normal diet, although it may be more frequent in the smaller-bodied artiodactyls.

There is a great range in body sizes among ruminants, and thus there are differences in both metabolic needs and the abilities to meet these needs. Small ruminants have relatively greater energy requirements than large species, and this influences the ways that they exploit plants. Although there can be exceptions, large species tend to be bulk feeders and thus less selective by gathering large quantities of low-quality vegetation. On the other hand, small species tend to be concentrate feeders and thus more selective by consuming plant species and parts that are high in nutrients and digestibility. Such feeding strategies facilitate division of resources and allow a diversity of artiodactyl species to coexist within the same ecosystem. This is especially evident in East Africa where dikdiks to African buffalo all form a species-rich community of herbivores.

Reproductive biology

All but the Suidae give birth to one, sometimes two young each year. Triplets are rare, but the pigs give birth typically to between four and eight young, with domestic pigs regularly giving birth to more than a dozen piglets per litter. Most species breed once each year, although in some tropical species there are two birth periods per year. The birth season is usually timed to coincide with onset of seasonal plant growth. As a result, most species give birth either in early spring in temperate and arctic regions or at the beginning of rainy season in tropics. The new flush of green nutritious vegetation at these times benefits milk production, which is the greatest physiological cost experienced by a healthy female. In addition, being born at the beginning of the plant-growing season allows the young a long period over which to grow while food is relatively abundant and of high quality. The faster the young grow, the lower their risk of predation.

The young of all artiodactyls are precocial, capable of walking and even running in some species within a few hours after birth. They can be classed into one of two broad types, depending on whether their mothers leave them during the day to feed elsewhere (hiders), or whether the young stay close to her (followers) during their first few weeks of life. Hider young have coat colors or patterns that help keep them concealed. Hider mothers lead their young to where they will leave them, and the young select the actual hiding site. The mother returns briefly once or twice during the day to nurse and clean her offspring. Later, when a hider young is older and more mobile, it accompanies its mother. Both are probably anti-predator tactics related to the visual density of the habitat and the size of the young. Species with the hider strategy tend to belong to smaller groups that inhabit habitats with suitable hiding places. Followers are typically larger species living in large groups and open habitats with few places to hide. Pigs show a variation of the hider strategy. The female just prior to birth builds a nest in which she has her litter of young. The piglets stay in the nest with the mother for a few days after parturition, then they are able to follow her.

The most common mating system is polygyny in which one male copulates with several females each mating season. In a few species such as the blue duiker (Cephalophus monticola), mated pairs may stay together most of the year, but such a mating system is the exception in artiodactyls. In many others, temporary mating pairs form and the male defends and courts a single female for as long as she is in estrous (e.g., Bison), or the male defends several females (harem) against other males (e.g., courting and mating with each female when she comes into heat). Both of these are forms of female defense polygyny. Another mating system, resource defense polygyny, is seen in many species such as the pronghorn (Antilocapra americana) or various African antelopes. In this system, a male defends a territory that attracts females because it contains valuable resources such as food or because it provides safety from predators. Females are also sometimes drawn to the male himself. Whether males hold territories during the rut depends on the economics of defense-whether the distribution and quality of resources that might attract females outweigh the costs of defending it. The most extreme form of mating territoriality is lekking, a behavior seen in fallow deer (Dama dama), topi (Damaliscus lunatus), and in several species of kob. In these species, large numbers of males congregate on a relatively small patch of ground where they defend territories that are no more than a few feet (meters) in diameter. When a female wanders onto one of these defended spaces, the males attempt to keep them there long enough to mate with them. Lekking does not occur in all populations of a species, but appears to depend, among other factors, on population density.

Conservation

A total of 168 artiodactyl species are listed in the IUCN Red List of threatened mammals. The listings statistics for this order are: Extinct: 7; Extinct in Wild: 2; Critically Endangered: 11; Endangered: 26; Vulnerable: 35; Near Threatened: 1; Lower Risk: 73; and Data Deficient: 13. Details of which species are threatened can be found at the IUCN Red List Web site, which is regularly updated.

Of the 155 species for which status has been determined, 53% (82 species) are in categories of conservation concern. Threats to artiodactyls range from over-harvesting (including poaching) to habitat loss and degradation (including deforestation, conversion to agricultural purposes), and competition with domestic livestock. Increased access such as roads and railways into to wildlife habitat exacerbates and precedes most of these threats. All, however, revolve around the central issue of increasing human demands for diminishing natural resources.

Significance to humans

Wild artiodactyls were the major large mammal prey for early hunter-gathers, and are still important today as sources of animal protein for many people who otherwise exist on

Resources

Books

- Byers, J. A. American Pronghorn: Social Adaptations and the Ghosts of Predators Past. Chicago and London: The University of Chicago Press, 1997.
- Sowls, L. K. Javelinas and Other Peccaries: Their Biology, Management, and Use. 2nd ed. College Station: Texas A&M University Press, 1997.
- Walther, F. R. Communication and Expression in Hoofed Mammals. Bloomington: Indiana University Press, 1984.

Periodicals

- Gingerich, P. D., M. ul Haq, I. S. Zalmout, I. H. Khan, and M. S. Malkani. "Origin of Whales from Early Artiodactyls: Hands and Feet of Eocene Protocetidae from Pakistan." *Science* 293 (2001): 2239–2242.
- Janis, C. M. "Evolution of Horns in Ungulates: Ecology and Paleoecology." *Biological Reviews* 57 (1982): 261–318.

subsistence agricultural production. Certain wild species (e.g., red deer, wild sheep and goats, kudu, antelopes, and African buffalo) are still much sought after by sport and trophy hunters. Rock and cave paintings and carvings attest to their long history of importance to humans; artiodactyls were the most common mammalian species depicted by the artists of the Paleolithic and later periods.

The most important domestic livestock species are cattle, sheep, goats, camels, pigs, all of which are artiodactyls. Sheep and goat were probably the first species to be domesticated after the dog, about 8,000–9,000 years ago. Domestic artiodactyls are key species in agriculture and food production, and as such are vitally important to all human societies throughout the world. Whether wild or domesticated, artiodactyls provide meat, fur, fiber, bones, medicinal products, antlers, and horns, while domestic species, in addition, are sources of milk, draught power, fertilizer, and wealth. Despite their usefulness, introductions of livestock, especially of domestic goats and pigs, to non-agricultural areas and islands (e.g., Isabela Island in the Galápagos) where they roamed freely, created feral populations, which, in turn, invariably lead to habitat degradation and conservation disasters.

- Janis, C. M. "New Ideas in Ungulate Phylogeny and Evolution." Trends in Ecology and Evolution 3 (1988): 291–297.
- Matthee, C. A., J. D. Burzlaff, J. F. Taylor, and S. K. Davis. "Mining the Mammalian Genome for Artiodactyl Systematics." Systematic Biology 50 (2001): 367–390.
- Montgelard, C., F. M. Catzeflis, and E. Douzery. "Phylogenetic Relationships of Artiodactyls and Cetaceans as Deduced from the Comparison of Cytochrome b and 12S rRNA Mitochondrial Sequences." *Molecular Biology and Evolution* 14 (1997): 550–559.
- Nikaido, M., A. P. Rooney, and N. Okada. "Phylogenetic Relationships among Cetartiodactyls Based on Insertions of Short and Long Interspersed Elements: Hippopotamuses Are the Closest Extant Relatives of Whales." *Evolution* 96 (1999): 10261–10266.

Other

IUCN Red List Web site. http://www.redlist.org>.

David M. Shackleton, PhD Alton A. Harestad, PhD



Class Mammalia Order Artiodactyla Suborder Suiformes Family Suidae

Thumbnail description

Medium-sized omnivores, characterized by elongated head and discoid snout, bristly pelage, tusks, and short tail

Size 34-83 in (86-211 cm); 77-770 lb (35-350 kg)

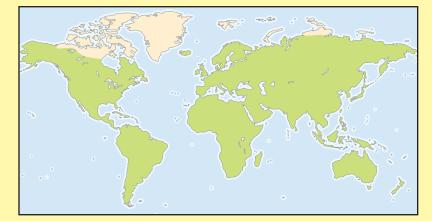
Number of genera, species 5 genera; 16 species

Habitat

Grassland, forest, steppe, desert, swamp, and agricultural fields

Conservation status

Critically Endangered: 2 species; Endangered: 1 species; Vulnerable: 2 species; Data Deficient: 1 species



Distribution Global, in association with humans; all continents, except Antarctica

Evolution and systematics

The family Suidae is one of three extant families belonging to the suborder Suiformes that has its origins about 48 million years ago (mya) in the middle to late Eocene. The Suiformes (pigs, peccaries, and hippopotamuses) are anatomically the most primitive among the Artiodactyls, being characterized by having simple stomachs, many low-crowned, bunodont teeth, and a less-advanced unguligrade limb structure.

During the Eocene epoch 60 mya, there were giant pigs (entelodonts) that may have been distant relatives of today's pig; however, there is no evidence of a direct lineage. Paleontological evidence suggests that the origin of the pig is in the Miocene about 40 mya. At this time, their distribution was restricted to the Old World, and there is not any evidence that North America was the site of origin for any modern genera. The African suids underwent a major radiation during the Pliocene and early Pleistocene epochs, with approximately 17 species known from the fossil record; most of this diversity had disappeared by the mid-Pleistocene. The African suid radiation has served as a useful tool in reconstructing hominid paleoecology because hominids and suids had some ecological characteristics in common. In addition, there are many suid taxa that appeared, evolved, and disappeared in a relatively short period of time in Africa, making them useful markers in biostratigraphy for aging archaeological sites. It has also been suggested that Pleistocene suids competed with Homo erectus for subterranean food sources.

The genus *Sus* is thought to have originated at the latest in the Miocene or near the Miocene/Pliocene boundary, 5 mya.

Genetic studies suggest that the origin of the babirusa (*Babyrousa babyrussa*) is between two and 10 mya, and that of the warthog (*Phacochoerus africanus*), between five and 15 mya; these estimates are approximately 50% more recent than those suggested by paleontological and anatomical data. The only babirusa fossils to date are from the Pleistocene, and known fossils of the warthog are no older than two million years.

The 1993 action plan of the IUCN/SSC Pigs, Peccaries, and Hippo specialist group recognizes three subfamilies of Suidae: the Suinae, or true pigs, the Phacochoerinae (warthogs), and the Babirousinae (babirusa). The Suinae comprises three genera (*Sus, Potamochoerus*, and *Hylochoerus*) and 11 species. The Phacochoerinae includes two extant species (*P. aethiopicus* and *P. africanus*), and the Babirousinae includes one species (*Babyrousa babyrussa*). However, recent reports by Groves in 2001 and 2002 suggest that some previously identified subspecies may in fact warrant full species status. Anatomical studies suggest that there may be as many as 40 subspecies within the Suidae. Approximately 16 more or less distinct subspecies have been found in the *Sus scrofa* lineage.

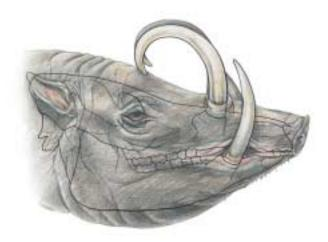
Physical characteristics

The Suidae are medium-sized mammals with stocky, sometimes barrel-shaped, bodies. Body weight ranges from 77 to 770 lb (35–350 kg) and may be as high as 990 lb (450 kg) in some domesticated breeds. The length of the body is 34–83 in (86–211 cm), while body height is 21–43 in (53–109 cm). The exception is the pygmy hog (*Sus salvanius*), which is only 20–28 in (51–71 cm) in length, 10–12 in (25–30 cm)



A warthog (Phacochoerus aethiopicus) with young. (Photo by Nigel Dennis/Photo Researchers, Inc. Reproduced by permission.)

in height, and 14.5–21 lb (6.5–9.5 kg) in weight. The neck is short, whereas the head is long and pointed with a mobile snout. The tip of the snout is cartilaginous and discoid. The eyes are fairly small, and the ears are generally long, with a tassel of hair at the end in some species. The first digit is absent. Each foot has four digits, the middle two of which are



An adult male babirusa's tusks grow through the muzzle and curve back toward the face. (Illustration by Patricia Ferrer)

flattened and bear hooves. The outer digits are higher up the leg and bear smaller hooves.

The complete dental formula is 44 teeth (3143/3143 per quadrant) in *Sus, Potamochoerus*, and *Hylochoerus*, while *Babyrousa* and *Phacochoerus* have 34 teeth (2123/3123 and 1133/3123, respectively). The upper canines are large and curve upward, protruding from the mouth to varying degrees. The exception is the babirusa, in which the upper canines protrude upwards through the skin of the head, never entering the mouth. The lower canines are generally sharper and may or may not be visible outside of the mouth. Suids have a simple, non-ruminating stomach composed of two chambers.

Skin color varies greatly in the suids, from brown to almost black, whereas the pelage may be dark gray or black to light red and of varying length. Some babirusa appear almost naked. Some species have a mane or dorsal crest of hair. The male Visayan warty pig (*S. cebifrons*) bears a long mane that is shed after the breeding season. In many species, the young bear stripes. Some members of the Suidae bear warts or fleshy ridges on the face. These are fleshy structures with no bony core or support. Females have from two to four pairs of mammae.

Distribution

Today, wild suids are found on every continent, except Antarctica, as well as on many oceanic islands. Their presence in the New World and on some islands (e.g., New Guinea, New Zealand, and possibly Madagascar) is due to introductions by humans. The domesticated pig has a global distribution due to its association with people, and has returned to a feral state in some areas (e.g., North America). The historical range of the Suidae was restricted to the Old World. Wild pigs occurred throughout much of sub-Saharan Africa, Europe, Asia, Asia Minor, India, and the East Indies as far southeast as the Philippines and Sulawesi. The ranges of many species have decreased in modern times because of expanding human populations and the associated loss of habitat and hunting pressure. In some cases, and for some species (e.g., wild boar), the conversion of land for agriculture has benefited local populations of wild pigs and allowed them to expand their range.

Habitat

The wild suids are found in a diverse array of habitats ranging from semi-arid environments and temperate woodlands to tropical rainforests and swamps. They also often take advantage of agricultural lands. They occupy altitudes ranging from sea level to over 13,000 ft (4,000 m). Habitat selection is dictated by the availability of energy-rich foods, climactic extremes, and predation pressure. Some species may occupy a range of habitat types as long as they have adequate food resources (e.g., wild boar), whereas others specialize on a particular habitat (e.g., pygmy hog). Forest type, elevation, and forest age have been found to influence habitat selection in some populations of wild boar. It has been suggested that wild pigs play an important role in forest diversity, regeneration, and structure through their depredation of seeds and young saplings. Studies of the effects of wild pigs on the environ-



The white pig has been domesticated for large-scale human consumption. (Photo by Ernest A. James. Bruce Coleman, Inc. Reproduced by permission.)



A red river hog (*Potamochoerus porcus nyassae*) burrowing for roots. (Photo by Tom McHugh/Photo Researchers, Inc. Reproduced by permission.)

ment have had varying results. Wild pigs may increase or decrease forest species' richness, negatively impact regeneration of trees, remove competitive vegetation such as weeds, and decrease soil macroinvertebrate populations. There is also evidence the Eurasian wild pigs will take advantage of acorn caches created by small mammals.

The suids can be divided into two groups in terms of territoriality or home range use. The African suids are generally more sedentary than other wild pigs, occupying small territories or home ranges that may overlap. The other suids are also more or less sedentary, but changing ecological conditions may cause these species to roam in search of better places to forage, sometimes over long distances. Whether territorial or not, areas occupied by wild suids tend to have several features in common. Resting places are one such feature, and these tend to take the form of nest sites or burrows. Most wild suids construct nests for farrowing, whereas others build nests for protection in bad weather (e.g., P. larvatus), but some construct nests all year round (S. salvanius). Most wild suids make nests of varying complexity and structure, using vegetation. Nests may be used year round or seasonally. Warthogs often occupy burrows dug by aardvarks (Orycteropus afer) and do not build their own nests. Wild suid home ranges also include tree trunks, rocks, or anthills that are used as spots for rubbing and scratching the body. These home ranges also include sources of shade and water, as well as mud wallows. These features are of critical importance as some suids do not have functional sweat glands for cooling the body. In forest hogs and warthogs, traditional defecation sites have been reported. Finally, all home ranges include sites for foraging. These features are often connected by a well-worn set of trails. Home range size fluctuates in response to food availability, reproductive condition, population density, age, and sex. Home ranges of 125-965 acres (52-390 ha) have been reported for wild boar.



The Vietnamese pot-bellied pig (*Sus* sp.) is one of many pig breeds. (Photo by Chris Sham/Photo Researchers, Inc. Reproduced by permission.)

Behavior

Suids are generally characterized by a loose social organization in which the basic unit is the mother-offspring pair. Group sizes vary from one to 15 individuals. Females may live alone or in groups with other females called "sounders." Offspring may remain in the natal group up to two years. Natal males almost always disperse, whereas natal females may sometimes remain in the group permanently. Males associate closely with females only during the breeding season; however, the African suids differ in this regard. Male forest hogs live with family groups year round, and male bush pigs associate with females longer to help rear the young. Male warthogs join females for breeding, leave, and then return after the young are born. Group size sometimes increases in proximity to fixed resources such as saltlicks or in response to availability of resources. Large groups may sometimes split into smaller ones if hunting pressure is high. Territorial or home range marking has not been well documented, but it has been suggested that the plowing behavior of babirusa may have a scent-marking function. The tusk gland has also been suggested to play a role in territorial marking. Phermones

produced in the salivary glands of boars have been shown to induce standing in estrous females.

Suids communicate using a variety of sounds and displays. Vocalizations are used to convey fear, pain, comfort or well being, warning, or for breeding and establishing contact. Olfactory investigation of the snout and genitals are common features of greetings in wild pigs. Displays are often used in aggressive encounters but also during courtship and breeding. When displays fail to diffuse aggression, body contact is made. Several combat postures have been noted, including "boxing" on the hind limbs in babirusa. Wild pigs are fast runners and good swimmers. They will generally flee when threatened, but they will fight vigorously when they are wounded or cornered. The upper and lower tusks are formidable weapons in some species. There has been some suggestion of a dominance order both within and between the sexes among babirusa. Cannibalism and infanticide have been observed in some species. Solitary, social, and object play behavior have been documented in wild piglets.

The warthog is diurnal, but other wild pigs are often more active at night or at dawn and dusk. They generally become more nocturnal when hunting pressure is high. They may be active 40–65% of the time. There is a tendency for there to be two peaks in activity; however, this is affected by climate, reproductive condition, and resource availability.

Feeding ecology and diet

Wild pigs are usually omnivorous, consuming diets of leaves, grasses, young saplings, seeds, roots, tubers, fruits, fungi, eggs, invertebrates, carrion, and small vertebrates. The suid diet fluctuates considerably during the year to take advantage of energy-rich foods such as fruits and acorns. Most species also visit mineral licks where they ingest soil or water. Warthogs will chew animal bones, possibly as a source of calcium and other minerals. Wild pigs are known for their rooting behavior, but the extent to which they do so depends on the species and the soil conditions. The babirusa lacks a well-developed rostral bone and so can only root in very soft, moist soils. Warthogs,



The giant forest hog (*Hylochoerus meinertzhageni*) is hunted for its meat. (Photo by David Madison. Bruce Coleman, Inc. Reproduced by permission.)

on the other hand, have a very strong rhinarium and will go down on their wrists to dig in the hard soil to excavate roots and tubers. Pigs will forage alone or in small groups, though in some cases they will form very large groups to feed on ephemeral resources. Bearded pigs (S. barbatus) have been known to form groups of hundreds of individuals and make mass migrations following the fruiting of dipterocarps. These migrations occur over a period of months during which the animals may travel 150-400 mi (250-650 km). Aggregations of 30-60 red river hogs (Potamochoerus porcus) have been observed in Guinea and eastern Democratic Republic of the Congo (Zaire). Studies of Eurasian wild pig and bearded pig suggest a strong link between nutritional status and reproduction in these species. The populations of both of these species will increase dramatically following mass fruiting events. Alternatively, populations will decline significantly in drought years.

It has been argued that wild suids play a significant role in forest structure. A study in Queensland, Australia found that the germinability of mesquite seeds (*Porsopis pallida*) remained very high after passing through the gut of wild boar, suggesting that wild pigs may be important agents of seed dispersal. Exclosure studies in Malaysia have demonstrated that soil rooting and seed predation by Eurasian wild pigs decrease stem density and species richness; however, other studies have concluded that the foraging behavior of wild pigs may increase species richness in forests. The amount of rooting pigs do depends on food availability. In the temperate zone, most rooting occurs in mid-autumn to spring. After this period, rooting decreases as pigs switch to foraging on herbs and foliage.

Reproductive biology

Suid reproduction differs from that of other ungulates in several ways: the gestation is relatively short, newborns are very small compared to the mother, suids are the only truly multiparous ungulates, and all show nest-building behavior prior to parturition. In some species, the young are unable to regulate their body temperature and, also in contrast to many other ungulates, mothers nurse from a recumbent position as opposed to standing. In most suids, males associate with females only during estrus. The mating system is generally polygynous, but there has been some suggestion of monogamy in warthogs.

Estrous females urinate more frequently than usual, and the voided urine is sniffed and sometimes licked by males. Courtship behavior includes broadside displays, chasing, vocalizations, female solicitation of the male, and male nuzzling of the sides and vulva of the female. Female estrus is accompanied by swelling of the labia and mucus discharge. Males also tend to salivate excessively during this time. There may also be mutual grooming of the genitals. There are multiple mounts before intromission, and copulation sessions may last from 15 to 30 minutes. Adults will copulate several times per day. The estrous cycle is 21–42 days in length, with estrus lasting one to four days. Gestation lasts 100–175 days, depending on the species. In some species, sexual maturity is reached as early as eight months whereas in others, maturity is attained at two to five years of age.



A bearded pig (*Sus barbatus*) in a tropical rainforest in Bako Park, Sarawak, Borneo. (Photo by Fletcher & Baylis/Photo Researchers, Inc. Reproduced by permission.)

Prior to parturition, sows will separate from their sounders, if they live in one, and construct a nest in which to give birth. Nests are usually located in thick cover. Females may excavate a shallow area and line it with vegetation or create a bed of vegetation on which to farrow. Babirusa sows often farrow at night in captivity. In domestic pigs, the mother does not help free the young from membranes and usually does not eat the placenta. Litter sizes in wild pigs vary from one to 12 piglets, with litters of babirusa and Visayan warty pig having the smallest litters (one to three piglets). In domesticated pigs, litter sizes generally increase with age and depend on breed and may reach 18 piglets. Piglets will compete among themselves to establish a teat order shortly after birth and will nurse from the same teat throughout lactation. In domestic pigs, sows may nurse up to 20 times per day, and they wean their litters at eight to 14 weeks of age, whereas bearded piglets are weaned at five or six weeks, and babirusa piglets are weaned at 26-32 weeks. Piglets may leave the nest with their mothers as early as a few days postpartum. Males generally provide little, if any, parental care, but may defend the young in some species. Females will vigorously defend their young and will sometimes work with other females to repel predators.

Reproduction in the temperate zone is generally seasonal with parturition occurring in spring and mating in autumn or winter; however, these periods are variable and seem to be dictated in large part by food resources. Drought conditions tend to decrease the percent of adult females that breed in a given year. Similarly in the tropics, reproduction can



A herd of young wild boars (Sus scrofa). (Photo by Uwe Walz/Jacana/Photo Researchers, Inc. Reproduced by permission.)

occur year round when the availability of energy-rich foods is high. Studies in the Cape Provinces have shown that life history characteristics reflected differences in nutrient availability. Bush pigs (*P. larvatus*) in the eastern areas of the Province had a higher quality diet and showed a higher reproductive investment (e.g., small, young females had large, frequent litters with low survival rates). Southern bush pigs bred at a later age and larger size, and their litters were smaller and had higher survival rates. In Borneo, female bearded pigs appear to require a certain thickness of subcutaneous fat in order to be responsive to mating stimuli. In this species, young born to fat mothers grow and mature quickly and can breed within one year. Among domestic pigs, it has been shown that nutritional status can affect hormone secretion and fertility.

Conservation status

Though some species of wild pigs are very widespread and abundant, others are Critically Endangered with very limited distributions. According to the 1993 Survey and Action Plan of the IUCN/SSC Pigs, Peccaries, and Hippos Specialist Group, the pygmy hog is considered Critically Endangered. Indeed, its distribution is now restricted to only one national park in Assam. The common warthog is still considered to be secure, but the remaining desert warthog subspecies (*P. a. de*- lamerei) is considered Vulnerable. The forest hog is considered Rare to Endangered depending on the subspecies. Bush pigs and the red river hog are still considered widespread and abundant, or secure. The majority of subspecies of Eurasian wild pigs are also considered widespread and secure; however, the subspecies S. s. riukiuanus from the Ryukyu Islands in southern Japan is considered Vulnerable to Endangered. The bearded pig is considered potentially at risk or rare, as is the Philippine warty pig (S. philippensis). Javan warty pigs (S. verrucosus) are considered Vulnerable, and the Visayan Warty pig is Endangered, perhaps critically. The babirusa is Vulnerable or Endangered, whereas the other species sharing its range, the Sulawesi warty pig (S. celebensis), is still considered Secure. The Vietnam warty pig (S. bucculentus) is known from only a few recent skulls and may be extinct. The babirusa and pygmy hog are listed on Appendix I of CITES and are both considered Endangered by the United States Fish and Wildlife Service. Babirusa are protected under Indonesian law, and the pygmy hog is on Schedule 1 of the Indian Wildlife Protection Act of 1972. Forest hogs are listed on Class B of the African Convention on the Conservation of Nature and Natural Resources. The babirusa is endemic to the island of Sulawesi. In terms of species diversity and endemicity of wild pigs, the Philippines is the most important country in the world. Of the three species known in this area, two are endemic (S. philippensis and S. cebifrons). Seven subspecies are

recognized, and six of these are endemic. More taxa await description as well.

The main threats to wild pigs are hunting and loss of habitat. For some species such as the Visayan warty pig, hybridization with local domesticated, feral, or wild stock of S. scrofa represents a major concern. The only way to ensure the survival of the Visayan warty pig at this point is captive breeding of pure stock. The conversion of forests to agricultural land has in some places benefited local populations of wild pigs, but in general the impact is negative, especially for forest specialists like the babirusa. Hunting generally take ones of three forms: subsistence hunting, commercial hunting, and hunting in reprisal for crop damage. Subsistence hunting is often not a significant threat for any of the wild pigs, but is being overrun in many places by a thriving market in bush meat. Some wild pigs are protected under law; however, enforcement is nonexistent in many cases. A disturbing development in the eradication of pigs as crop pests has been the use of "pig bombs," small vessels of gunpowder placed on or in the ground that explode when pigs root or chew them. Though a couple of species are listed by CITES, trade is not a significant threat for wild pigs. Population estimates for wild pigs are difficult to obtain given the types of habitats they prefer, their shy, reclusive nature, and nocturnal habits.

As of 2003, much of the conservation work being done on wild suids involves population surveys and habitat assessment as well as basic studies of behavior and ecology, though integrated conservation programs have been developed by the IUCN Pigs, Peccaries, and Hippos Specialist Group for both pygmy hogs and Visayan warty pigs under the aegis of formal agreements with the relevant national governmental authorities. There has also been a number of studies of local markets to assess the extent of the bush meat trade in wild pigs. For some wild pigs, population models have been developed to determine what sustainable levels of harvest may be. Public education campaigns have been launched in some areas to inform people that the wild pigs living around them are threatened with extinction. Some educational initiatives have also been aimed at reducing human-pig conflict. Cap-



The red river hog (*Potamochoerus porcus*), rooting for vegetation. (Photo by Mark Newman. Bruce Coleman, Inc. Reproduced by permission.)




Male babirusa (*Babyrousa babyrussa*) reaching for vegetation on Sulawesi Island, Indonesia. (Photo by Kenneth W. Fink/Photo Researchers, Inc. Reproduced by permission.)

tive breeding programs for pygmy hog, Visayan warty pigs, and babirusa have been initiated in their countries of origin; the latter two and some others are also being bred in the United States, Europe, and elsewhere. In some cases, these populations are very inbred because of small numbers of founders. Health regulations on imports of swine and other ungulates, coupled with historically little interest in suids as zoo exhibits, have contributed to this problem.

Significance to humans

Wild pigs represent either a pest or an important source of dietary protein for most humans. In places where they cooccur with people, pigs frequently do serious damage to agricultural lands through their consumption of crops and/or rooting behavior. They have also been known to do serious damage to timber plantations. Thus, they are often persecuted in reprisal for losses. However, even in areas dominated by Islam or other religions that forbid the consumption of pork, pigs are very frequently hunted for their flesh. Pigs represent a valuable resource for both subsistence and commercial hunting throughout much of their range in Asia and parts of Africa. In some areas wild pigs may be vectors of diseases that pose threats to domestic livestock. Some pig cultures still exist wherein pigs are valued as commodities, used as currency, or have ritualistic significance; however, these cultures are becoming more rare.


The earliest domestication of the pig appears to have taken place in Anatolia, Mesopotamia, and northern Iraq approximately 9,000 years ago. The domesticated pig came to Europe via the Caucasus and Balkans and is found in Aeneolithic and Bronze Age burials. The turbary is thought to be a transitional form between the wild boar and domestic pig. However, there is some evidence that other species besides *S. scrofa*



The Eurasian wild boar (*Sus scrofa*) wallowing in a pond. (Photo by Larry Ditto. Bruce Coleman, Inc. Reproduced by permission.)

were used as stock for domestication (e.g., S. celebensis in Southeast Asia). Local wild boar populations no doubt contributed to local breed development in Europe; however, Asia was the primary center of domestication, and many of today's European breeds are influenced by Asian stock. The skull of the domestic pig has changed from its wild form more than that of any other domesticated animal besides the dog. The skull is now broader, with a shortened anterior portion. The brain case is also higher. Other characteristics of this domestication include a larger body, smaller head, longer body, and shorter legs, the existence of flop ears, and a curly tail. In modern times, the major centers of domestic breed development have been England, China, and the United States, though several countries in Europe developed their own localized breeds, known as landraces. There are approximately 175 breeds and types recognized around the world. Some breeds are threatened with extinction or considered endangered, mainly because of declining popularity and changes in consumer demands (e.g., leaner pork). The American Livestock Breeds Conservancy lists nine suid breeds as critical or rare, and the Rare Breeds Survival Trust in Britain maintains populations of seven breeds of concern.

The pig is unique among domestic animals in that it has become widely used as an animal model in biomedical research given its similarity to humans in certain aspects of its anatomy, physiology, and even behavior. One of the most active areas of research involving pigs is xenotransplantation. Pigs represent a good source of organs owing to their size, availability, and limited risk of zoonosis. Potential donor organs for human recipients include porcine heart, kidney, liver, heart-lung, and pancreas tissue. Research is needed to overcome some of the immunological barriers before widespread use of porcine organs is possible; however, selective breeding and genetic engineering are also being explored as methods to reduce transplant rejection.



1. Babirusa (*Babyrousa babyrussa*); 2. Common warthog (*Phacochoerus africanus*); 3. Bush pig (*Potamochoerus larvatus*); 4. Pygmy hog (*Sus salvanius*); 5. Eurasian wild pig or boar (*Sus scrofa*); 6. Forest hog (*Hylochoerus meinertzhageni*). (Illustration by Patricia Ferrer)

Species accounts

Forest hog

Hylochoerus meinertzhageni

SUBFAMILY Suinae

TAXONOMY

Hylochoerus meinertzhageni Thomas, 1904, Kenya. Three subspecies: West African forest hog (*H. m. ivoriensis*), Congo forest hog (*H. m. rimator*), and giant forest hog (*H. m. meinertzhageni*).

OTHER COMMON NAMES

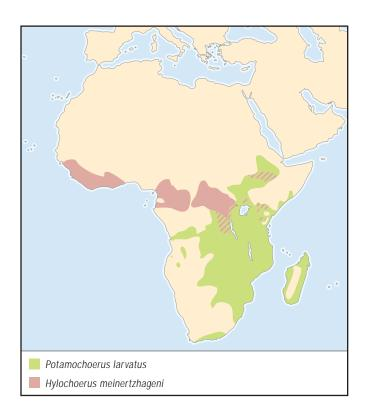
French: Hylochére; German: Riesenwaldschwein; Spanish: Hilóquero.

PHYSICAL CHARACTERISTICS

Length 51–83 in (130–210 cm); height 30–43 in (76–110 cm); males 506.5 lb (230 kg) (range 319–606 lb [145–275 kg]), females 397 lb (180 kg) (range 286–449 lb [130–204 kg]). The pelage is sparse and composed of long, coarse, dark hairs. The skin is slate to blackish gray. Young are straw colored and lack stripes. Patches of skin anterior to the eyes are relatively hairless and form large protruding cheek pads in males. The snout is large and discoid in shape. Tusks are smaller than in the warthog (12 in [30 cm] or less). There are 32–34 teeth. Females have four pairs of mammae.

DISTRIBUTION

Found in a variety of forested habitats across western, central, and east tropical África.



HABITAT

Elevations to 12,500 ft (3,800 m), subalpine forests, bamboo groves, montane, swamp, and gallery forests, savanna-forest mosaics, and wooded savannahs. More likely to occur in areas with permanent water sources, thick understorey vegetation, and a variety of vegetation types. Does well on habitat edges.

BEHAVIOR

Generally most active from dusk to midnight, but may also be diurnal in areas free of human persecution. The basic social group is a sounder containing one or more adult males, several adult females, and dependent juveniles or infants. These groups may sometimes form larger, temporary aggregations; however, males from different sounders are mutually intolerant of one another. Sounders have overlapping home ranges, with each range containing a network of well-worn trails to feeding sites, latrines, mineral licks, water holes for drinking and wallowing and sleeping sites. Home ranges may be up to 2.5 acres (1 ha) in size. Hyenas (*Crocuta crocuta*) and leopards (*Panthera pardus*) are the main predators.

FEEDING ECOLOGY AND DIET

Diet is mainly grass and dicotyledons in forested areas. Eggs and carrion may be eaten occasionally, while coprophagy and geophagy are common. Only root in soft soils.

REPRODUCTIVE BIOLOGY

Polygamous. Male-male fighting is less ritualized than in some other African suids and often leads to serious injury and sometimes death. Breeding is generally continuous, but mating is often most frequent towards the end of a rainy season. Two distinct breeding seasons have been identified in the Virunga National Park in eastern Democratic Republic of the Congo (Zaire). Copulation may last up to 10 minutes. Sows give birth in sheltered nests lined with dry grasses after a gestation of about 151 days. The litter size commonly ranges from two to four but may reach 11 piglets. Piglets remain in thick cover for about seven days, but then accompany the sow. Young are weaned at nine weeks and attain adult body size by approximately 18 months. Females may disperse from the natal group and conceive at one year of age, while males remain in the natal group until secondary sex characters such as cheek pads develop.

CONSERVATION STATUS

Main threats are excessive hunting and habitat destruction. Deforestation is particularly problematic in western Africa. Hunting pressure varies in intensity according to local religious beliefs or superstitions, but subsistence hunting is not thought to pose a serious problem. Commercial hunting is a serious problem in cities with surrounding forested areas. Forest hogs may also be eradicated in response to crop raiding. Population trends across its range are unclear in many cases. Not listed in CITES, but the West African forest hog is considered vulnerable by the IUCN.

SIGNIFICANCE TO HUMANS

Like other African suids, the forest hog is a significant source of meat for subsistence or commercial purposes. Certain tribes use the hides for war shields, while others superstitiously avoid killing them altogether in order to avoid trouble. \blacklozenge

Bush pig

Potamochoerus larvatus

SUBFAMILY

Suinae

TAXONOMY

Potamochoerus larvatus (Cuvier, 1822), Madagascar. Four subspecies: P. l. hassama from eastern Africa, P. l. koiropotamus from Angola and southeastern Africa, P. l. larvatus from Mayotte in the Comoro Islands and western Madagascar, and P. l. hova from eastern Magascar.

OTHER COMMON NAMES

French: Potamochère; German: Buschschwein; Spanish: Jabalí de río.

PHYSICAL CHARACTERISTICS

Length 39–59 in (100–150 cm); height 21.5–38 in (55–97 cm); weight 154.2 lb (70 kg) (range 101–286 lb [46–130 kg]). Snout is elongated. Animal ranges in color from light red to brown and gray to predominately black. Newborns are dark brown in color with rows of light spots. The tusks are least conspicuous among the African suids; the upper tusk averages 3 in (7.6 cm), whereas the lower tusks range from 3.5–6.5 in (9–16.5 cm) in length. Males have small warts in front of the eyes. There are six pairs of mammae.

DISTRIBUTION

Found from Somalia to east and southern Zaire down to the Cape Provinces in South Africa. It is also found on Madagascar and on Mayotte Island in the Comoros; however, it was most likely put here by humans.

HABITAT

Generally found in more moist habitats with significant vegetative cover and tend to avoid drier, more open areas. May occupy riverine, lowland, swamp, and montane forests as well as woodland savannas, scrub habitat, and cultivated areas.

BEHAVIOR

Mainly nocturnal, sleeping in self-excavated burrows or in heavy thickets of vegetation during the day. Those living in the southern Cape tend to be more diurnal during the colder months, suggesting temperature regulation may be an important factor influencing the activity rhythms in some populations. They live in single male family groups containing one or more females and their young (group size range four to 15 individuals), though both species have been observed in larger herds. Family groups are territorial, similar to other African suids. Territorial encounters are often characterized by ritualized displays and scent marking. Territory sizes vary with location and range from 0.05–2.5 acres (0.02–1 ha). Adult males play a role in rearing and defending the young. Males disperse from the natal group, whereas females may remain on the natal territory.

FEEDING ECOLOGY AND DIET

Omnivorous, consuming roots, bulbs, fungi, fruit, eggs, invertebrates, birds, small mammals, and carrion. They use their snouts to root in the ground and can do serious damage to crops in a short time. Field studies in Uganda have found that bush pigs may follow groups of monkeys as they forage and feed on the discarded fruits.

REPRODUCTIVE BIOLOGY

Polygamous. Reproduction is seasonal with young being commonly seen at the end of the dry season or beginning of the wet season. The average gestation is 120 days. Litter sizes range from one to six, with three to four piglets being the most common. Newborns weigh 24.5–28 oz (700–800 g). Females may start breeding at two to three years of age.

CONSERVATION STATUS

The IUCN has designated this species as widespread and locally abundant or relatively secure, depending on the subspecies. Though the bush pig is still relatively widespread, its distributions are patchy in certain regions. They have been reported to be rare outside of protected areas, and they are widely hunted either for subsistence or for commercial sale of the meat at local markets. In some countries, poaching inside of protected areas is a serious threat. The clearing of some forested areas and conversion to cropland has benefited this species in some areas.

SIGNIFICANCE TO HUMANS

Notorious crop raiders. They are also sometimes thought to pass diseases on to livestock. Eradication programs for these species have been largely unsuccessful because they breed quickly and are cryptic in nature. *Potamochoerus* does represent an important source of meat for food or revenue in some places, while in others the meat is avoided because it is thought to transmit epilepsy. ◆

Common warthog

Phacochoerus africanus

SUBFAMILY

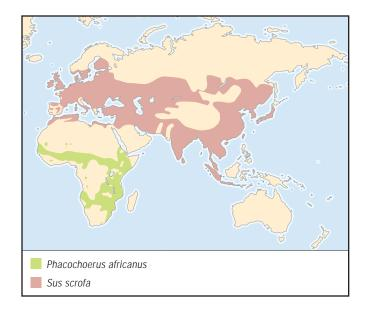
Phacochoerinae

TAXONOMY

Phacochoerus africanus (Gmelin, 1788), Senegal. Four provisional subspecies: northern warthog (*P. a. africanus*), Eritrean warthog (*P. a. aeliani*), Central African warthog (*P. a. massaicus*), and southern warthog (*P. a. sundevallii*).

OTHER COMMON NAMES

French: Phacochère commun; German: Warzenschwein; Spanish: Jabalí verrugoso.



PHYSICAL CHARACTERISTICS

Barrel-shaped body 57–75 in (145–190 cm) in length, 25.5–33 in (65–84 cm) in height; males 180.5 lb (82 kg) (range 150–220 lb [68–100 kg]), females 143 lb (65 kg) (range 99–156 lb [45–71 kg]), mostly hairless except for a long, coarse mane of dark hair on the neck, shoulders, and rump, a tufted tail, white cheek whiskers, and some bristles scattered over the body. The skin is dark brown to black in color. Young are reddish brown. The head is large and flattened with one or two pair of warts on the face beneath the eyes and near the tusks. Both sexes have well-developed tusks. The upper tusks may measure 23.6 in (60 cm) in length, whereas the lower tusks are only 5.1 in (13 cm). There are 32–34 teeth, though old animals may be missing a number of teeth. There are four pairs of mammae.

DISTRIBUTION

Found in savannas in almost all sub-Saharan countries from Senegal and southern Mauritania to northern Ethiopia and Djibouti, south to Namibia, the Cape Province, and Natal.

HABITAT

Elevations to 9,840 ft (3,000 m), open and wooded savannas, grassy plains, and semi-arid areas.

BEHAVIOR

Mainly diurnal. Males tend to live alone or in small, bachelor groups with changing membership. Males are not territorial and only associate with females for mating. Females live in sounders consisting of one to three females and their offspring. Females may remain in the natal group for several breeding seasons, whereas males disperse from the group but remain on the natal home range (67–1,194 acres [27–483 ha]), depending on locality. Lone males, bachelor groups, and several sounders may use the home range simultaneously; these individuals are collectively known as a clan. Warthogs take shelter in subterranean burrows, often excavated by aardvarks, at night. The main diurnal predators are lions (Panthera leo), leopards, cheetah (Acinonyx jubatus), and wild dogs (Lycaon pictus), though leopards and cheetah tend to prey on younger warthogs. Warthogs communicate using scent marks deposited by both sexes, though more frequently by males, and a number of visual displays and vocalizations.

FEEDING ECOLOGY AND DIET

Selective grazers whose diet consists of grass, roots, fruits and berries, bark, and sometimes carrion. Usually drink on a daily basis, but may obtain sufficient water from succulent roots and bulbs when water is scarce.

REPRODUCTIVE BIOLOGY

Likely polygamous, but possibly monogamous. Males will fight among themselves for mating opportunities, sometimes inflicting serious wounds with their upper or lower canine tusks. Estrus in females is characterized by frequent urination and discharge from the swollen vulva. Copulation may last less than a minute. While warthogs may breed throughout the year in equatorial areas, breeding behavior and farrowing are seasonal in other areas and synchronized with the end and beginning of rainy periods, respectively. Females are seasonally polyestrous with estrus occurring about every six weeks and lasting approximately three days. The gestation ranges from 160-170 days, and the average litter is three piglets (range one to eight), each weighing 14-32 oz (400-900 g). Sows will leave their sounder temporarily to give birth in a hole in the ground. The sow rarely leaves the piglets during the first week and eats less than usual during the first several weeks postpartum. Piglets remain in the hole for six to seven weeks. The young may suckle 12-17 times per day, approximately every 40 minutes. The young may begin to graze on their own after two to three weeks and are fully weaned at six months. Both sexes reach puberty at 18 months, though males usually do not breed until about four years of age.

CONSERVATION STATUS

Anthropogenic threats include over-hunting for meat and persecution in response to crop raiding, which may be a serious problem in some areas. Also viewed as competitors for forage on cattle ranches. Hunting pressure varies by region, often according to prevailing religious beliefs, and can cause a serious decline in numbers. Religious taboos relating to consumption of pork generally benefit warthog in Muslim areas, but they may still be hunted and the meat sold to other areas. There is also a small trade in warthog tusks, however not at an international level. Despite these threats, warthogs are considered widespread and abundant and their populations relatively secure, according to the IUCN. They are not included in the CITES appendices.

SIGNIFICANCE TO HUMANS

Represent either a crop pest or source of meat for subsistence or commercial trade, depending on the region. Commercial ranching and harvesting occurs in some parts of Africa (Zimbabwe, South Africa, and Burkina Faso). ◆

Pygmy hog

Sus salvanius

SUBFAMILY Suinae

TAXONOMY

Sus salvanius (Hodgson, 1847), Sikkim Terai, India.

OTHER COMMON NAMES

French: Sanglier nain; German: Zwergwildschwein; Spanish: Jabalí enano.

PHYSICAL CHARACTERISTICS

Length 20–28 in (50–71 cm); shoulder height 10–12 in (25–30 cm); weight 14.5–21 lb (6.6–9.7 kg). Aside from its smaller size, the only diagnostic characters of this species are its vestigial tail and the presence of only three pairs of mammae in females. This species has no facial warts. The hair is agoutibanded and medium brown along the sides of the animal, darkening along the back. Piglets are faintly striped at two to four weeks of age. The tusks of males are exposed, whereas those of females are not.

DISTRIBUTION

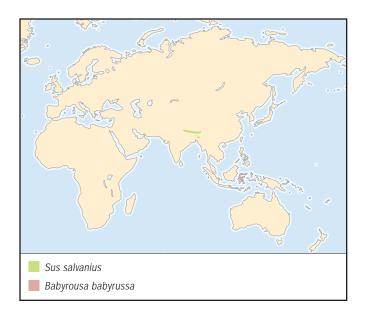
Now only found in a few isolated populations in Manas Tiger Reserve in northwest Assam, making it the rarest suid in the world.

HABITAT

Found only in tall grassland habitats associated with early successional riverine communities. Those grasslands dominated by *Narenga porphyrocoma, Saccharum spontaneum, S. bengalensis, S. munja, Erianthus ravennae, Imperata cylindrica, and Themeda* spp. are the most important for pygmy hogs.

BEHAVIOR

The main social groupings are sounders containing one or more adult females and their offspring and solitary males.



Unique among the suids in that it builds nests year round, which are made of grass leaves and built over shallow depressions in the ground. Both sexes and all age classes use nests on a nightly basis.

FEEDING ECOLOGY AND DIET

Omnivorous, feeding on roots, tubers, grass leaves, shoots, fruits, seeds, insects, worms, eggs, and small vertebrates.

REPRODUCTIVE BIOLOGY

Polygamous. Males will associate with estrous sows during the rut. Reproduction is highly seasonal with breeding beginning in late November and early December. Breeding may continue into the spring in captivity. Females are in estrus for three to four days during the 21-day cycle, and gestation lasts 120 days. In the wild, there is a clearly defined birth peak from April–June. Litters average around four piglets (range two to seven), weighing approximately 5.3 oz (150 g) at birth. Females are sexually mature at 20 months, whereas males reach maturity at two to three years of age. In captivity, both sexes reach sexual maturity at 10–11 months.

CONSERVATION STATUS

Considered Critically Endangered by the IUCN and is listed on Appendix I of CITES, as well as on Schedule 1 of the Indian Wildlife Protection Act of 1972. Also considered endangered by the U. S. Fish and Wildlife Service. The main threats are loss and degradation of habitat because of human settlements, agriculture, flood control schemes, and improper management. Tree planting in grasslands and the use of fire to open up grasslands for new growth have been detrimental. Hunting is becoming more of a threat. The survival is closely linked to the existence of the tall, wet grasslands. A conservation program was launched in 1995 as a cooperative effort among the IUCN/SSC Pigs, Peccaries, and Hippos Specialist group, the Durrell Wildlife Conservation Trust, the Forest Department (Government of Assam) and the Ministry of Environment and Forests (Government of India), and includes captive breeding, field research, and reintroduction.

SIGNIFICANCE TO HUMANS

Though they are not crop pests, hunting of pygmy hogs for meat is increasing. Their small size makes it a potentially very useful and valuable genetic resource for biomedical research and further domestication. \blacklozenge

Babirusa

Babyrousa babyrussa

SUBFAMILY

Babirusinae

TAXONOMY

Babyrousa babyrussa (Linnaeus, 1758), Borneo.

OTHER COMMON NAMES

French: Babiroussa; German: Hirscheber; Spanish: Babirusa.

PHYSICAL CHARACTERISTICS

May weigh 132–220 lb (60–100 kg), and measure 34–39 in (87–100 cm) in length and 25–32 in (65–80 cm) in height, depending on the subspecies. The length, thickness, and distribution of the pelage vary with location with some individuals appearing almost naked, while others have a long, coarse coat. Unlike most pigs, the young bear no stripes. The skin is brownish gray in color. The most striking features are the male's canines, which emerge vertically through the top of the snout and curve backwards toward the head. Females have two pair of mammae.

DISTRIBUTION

Endemic to the island of Sulawesi where it is still found in many areas. Also present on the Togian islands of Batudaka, Togian, and Talatakoh, the Sula islands of Mangole and Taliabu, as well as the island of Buru.

HABITAT

Are found in tropical rainforests, canebrakes, and on the banks of rivers and lakes where water vegetation is abundant.

BEHAVIOR

Diurnal with a peak in activity in the morning hours. Females may live in groups with one to five other adult females and their young. Males tend to be solitary. The most frequent type of grouping seen at a natural saltlick was solitary males followed by single females with young, but groups as large as 15 individuals have been observed. Construct nests for sleeping and shelter from the rain. Adult females are dominant to subadult males but subordinate to adult males. Larger females are dominant to smaller ones. Predators include pythons (Python reticulatus and P. molurus), and possibly civets (Viverra spp.). Agonistic behavior takes the form of displays, body pushing and rubbing, as well as boxing. The lower tusks may be used for attack or defense, whereas the upper, protruding canines seem to be used to protect the face from the lower canines of opponents. It has been suggested that ploughing behavior, wherein the individual pushes its head into the ground, slides forward, and rolls from side to side, has a scent-marking function.

FEEDING ECOLOGY AND DIET

Omnivorous, consuming a diet of fruit, nuts, leaves, roots, and some animal material. Also consume soil and rock fragments at saltlicks. Roots only in very soft, moist soil because it lacks a rostral bone in its snout. In captivity, both sexes have been known to opportunistically cannibalize young. A unique feature of the digestive tract is a large area of mucous-producing cardiac glands that are thought to aid in fermentation.

REPRODUCTIVE BIOLOGY

Females will give birth year round in captivity, but may do so less frequently in the wild. Sexual maturity may be attained at five to 10 months of age. The estrous cycle is 28–42 days, with estrus lasting one to three days. Males may mount the female multiple times before intromission, and copulation bouts may last 15–30 minutes; average copulation lasts three minutes. The reproductive lifespan of females may begin at one year of age and continue through age 14. The gestation period is 155–175 days (mean 163 days) and the usual litter is one to two piglets. In captivity, females often give birth at night. Females separate from the group to give birth in nests. Young are weaned at 26–32 weeks, though they begin to nibble solid foods at one week of age. Nursing frequency is highest in the first month postpartum and declines thereafter. The average nursing bout length is 10 minutes, longer than most suids.

CONSERVATION STATUS

Considered Vulnerable or Endangered by the IUCN, depending on the subspecies, and it is on Appendix I of CITES. Designated as endangered by the United States Department of the Interior in 1980; given full protection under Indonesian law in 1931. The main threats are hunting, both commercial and subsistence, and loss of habitat. A 1997 census estimated that there were 5,000 babirusa remaining in the wild.

SIGNIFICANCE TO HUMANS

Most hunting activity is focused on the Sulawesi warty pig; however, babirusa are also taken as a source of protein. This species has not been reported to be a crop pest. Babirusa skulls are sold in local markets to tourists and in large department stores in Jakarta. ◆

Eurasian wild pig

Sus scrofa

SUBFAMILY

Suinae

TAXONOMY

Sus scrofa Linnaeus, 1758, Germany. Sixteen subspecies, which can be divided into four subspecies groupings: the western (Europe, Africa), eastern (Mongolia, Far East), Indian, and Indonesian races.

OTHER COMMON NAMES

French: Sanglier; German: Wildschwein; Spanish: Jabalí.

PHYSICAL CHARACTERISTICS

Body weight ranges 77–770 lb (35–350 kg); however, some domestic breeds of this species may reach 990 lb (450 kg). Height ranges 22–43 in (55–110 cm). The pelage is coarse and is typically composed of short bristles of varying color over the entire body. Animal has no facial warts. Males have canine tusks, whereas the canines of females are smaller.

DISTRIBUTION

Found on all continents, except Antarctica, in wild or in a barely modified feral form. It also inhabits many islands.

HABITAT

Found in many types of habitat from semi-arid areas to tropical rainforests, including temperate woodlands, grassland, steppe, broadleaf forests, and agricultural lands.

BEHAVIOR

Mainly diurnal, being most active in the morning and afternoon; however, they may shift to a more nocturnal activity pattern in disturbed areas or areas with significant hunting pressure. The basic social unit is a small group of females and their current litters. Adult males are solitary, and young from previous years are peripheral to the group. These groups may occasionally form larger (up to 100 individuals) aggregations. Home range size varies 48–4,950 acres (60–2,000 ha) across the species distribution in response to availability of resources, reproductive status, and hunting pressure. Active 40–65% of the time.

FEEDING ECOLOGY AND DIET

Omnivorous, with vegetable matter constituting about 90% of the diet. Consume roots, tubers, grasses, fruits, nuts, seeds, agricultural crops, soil, invertebrates, carrion, vertebrates, and mollusks. The composition of the diet shifts during the course of the year in many places in response to the fluctuating availability of energy-rich foods such as acorns. Animal has been known to migrate in response to food shortages.

REPRODUCTIVE BIOLOGY

Polygamous. Puberty occurs between eight and 24 months. Age of first breeding is generally 18 months for females and five years for males. The estrous cycle is 21 days, with estrus lasting two to three days. Gestation averages 112–120 days, and the average litter size is four to six piglets, eight to 12 in domestic pigs. Breeding is generally seasonal, occurring mostly in the fall, but reproduction appears to be heavily dependent on the availability of food and, thus, body condition in females. Most births are in the spring. Females separate from their group to give birth and return later with their young. Births tend to be synchronous within social groups; however, during bad conditions often only the dominant female will give birth. Weaning occurs at three to four months of age.

CONSERVATION STATUS

The IUCN has designated this species as widespread and abundant, known or believed relatively secure, or potentially at risk or rare, depending on the subspecies. The subspecies known from the Ryukyu Islands in southern Japan has been designated as Vulnerable by the IUCN. Most threatened by hunting and habitat destruction, but the survival of some subspecies is also threatened by hybridization with domesticated forms.

SIGNIFICANCE TO HUMANS

Consumed by humans more than any other species of suid and, in Asia, more than any other domesticated species. Represents a significant source of protein for subsistence and commercial hunters, and are persecuted in most of their range due to the significant damage they do to crops. Pig skulls and jaws are displayed as symbols of the hunter's ability and as protection from evil spirits. Some cultures use the intestines to read omens. In some island cultures, the domestic pig is treasured and has acquired significant cultural importance. Domesticated pigs may be used as currency for the payment of fines or fees for brides. ◆

Common name / Scientific name/ Other common names	Physical characteristics	Habitat and behavior	Distribution	Diet	Conservation status
Bearded pig <i>Sus barbatus</i> Spanish: Jabalí barbudo	Slim torso and long head. Two pairs of warts on face, first pair covered by beard. Large head, short neck, powerful and agile body. Coloration is dark brown- gray with white beard on face. Eyes are small, and long nose has set of tusks. Head and body length 3.3–5.5 ft (1–1.7 m), tail length 8–12 in (20.3–30.5 cm).	Rainforests, mangrove thickets, and secondary for- ests. Generally 2–8 offspring per litter. Pigs usually live in stable family groups through- out the year.	Malay Peninsula, Sumatra, Bangka, Borneo, Rhio Archipelago, and Palawan and Balabac Islands (Philippines).	Consume earthworms, roots, fruits, and gum tree seedlings.	Not threatened
Javan pig <i>Sus verrucosus</i> English: Javan warty pig; German: Pustelschwein; Spanish: Jabalí javanés	Coloration varies from reddish yellow to black, underparts are yellow. Long haired mane covers the nape of the neck. Slender legs, flat back, tail is long and simply tufted. Large ears, three pairs of warts on face. Shoulder height 27.6–35.4 in (70–90 cm), weight 77.2–330.7 lb (35–150 kg).	Secondary forests, predomi- nantly teak forests. When threatened, the pig raises the long hairs that make up the mane. Uses shrill whistle as an alarm call. Groups consist of a sow and her current young, as adult males are usually solitary.	Java, Sulawesi, Molucca Islands, and Philippines.	Vegetation, including human crops.	Endangered
Red river hog <i>Potamochoerus porcus</i> Spanish: Jabalí de río	Coloration is predominantly reddish with white dorsal stripe. White facial masks are present. Ventrally pointed upper tusks on both sexes, long, white whiskers and ear tufts. Head and body length 3.3– 4.9 ft (1–1.5 m), tail length 11.8–15.7 in (30–40 cm), average weight 101.4– 286.6 lb (46–130 kg).	Primary and secondary for- ests, thickets in savanna, swamps, and steppes. They also congregate around human villages. Social ani- mals, can live in groups of up to 11 individuals. Average litter contains four offspring.	West and central sub- Saharan Africa to northern South Africa and Madagascar.	May consume roots, fruit, seeds, water plants, nuts, grasses, crops, fungi, insects, bird eggs, snails, reptiles, carrion, and as piglets, goats, and sheep.	Not threatened
Warthog <i>Phacochoerus aethiopicus</i> English: Desert warthog; Spanish: Jabalí verrugoso	Long legs, large shovel-shaped head, broad muzzle with tusks. Females are smaller than males with shorter tusks. Coat is made up of sparse, bristly hair with a long mane running down the middle of the black. Few whiskers on lower jaw. Head and body length 3.5– 4.5 ft (1.1–1.4 m), weight 110.2–330.7 lb (50–150 kg).	Grasslands and sparse for- ests. Prefer open plains of the savanna, with a nearby water source for drinking and wallowing. Gregarious ani- mals. Live in small groups of 4–6 individuals. Not terri- torial, but competition does occur, followed by highly ritualized fighting.	Most open country of Africa south of the Sahara.	Graze on short grasses, feed on fruits and carrion, and also dig up bulbs, roots, and tubers.	Not threatened
Vietnam warty pig <i>Sus bucculentus</i> Spanish: Jabalí vietnamita	Coloration is brown or dark gray to black. The coat hair is coarse, bristle-like, and becomes heavier in winter for increased insulation. A narrow mane of long hair exists along the spine.	Habitat considered grass- lands to forest. Piglets are usually seen in the dry season. The average number of piglets is 3–4 per litter.	Vietnam.	Graze on short grasses, feed on fruits and carrion, and also dig up bulbs, roots, and tubers.	Data Deficient
Cebu bearded pig <i>Sus cebifrons</i> English: Visayan warty pig; German: Visayas- Mähnenschwein	Long mane that extends to rump, large facial warts, white hairs on shoulders and sides. Skull length 11.7 in (29.9 cm). Little known of physical appearance.	Primary and secondary forest from sea level to mossy for- est at 5,250 ft (1,600 m); now found only above 2,625 ft (800 m).	Visayan Islands of	Consists of roots, fruits, leaves, shoots, carrion, and insects.	Critically Endangered
Celebes pig <i>Sus celebensis</i> English: Sulawesi warty pig; Spanish: Jabalí celebiano	Coloration is black, often with yellow or white intermixed. Reddish brown or yellow specimens have also been recorded. Underparts are light to creamy yellow. Dark dorsal stripe. Striking yellow band encircles snout. Head and body length 31.5–51.2 in (80– 130 cm), weight 88–154 lb (40–70 kg).	Variety of habitats, from rain- forest to swamp. Primarily diurnal, actively feeding dur- ing the day. Often interbreed with other pigs. Groups con- sist of family members and other individuals.	Presently throughout Indonesia.	Consists of roots, fruits, leaves, shoots, carrion, and insects.	Not threatened
[continued]					

Common name / Scientific name/ Other common names	Physical characteristics	Habitat and behavior	Distribution	Diet	Conservation status
Philippine warty pig <i>Sus philippensis</i> German: Vietnam- Pustelschwein; Spanish: Jabalí filipino	Males typically develop three pairs of warts: on the cheek swellings, on the jaw angle, and above the canine root flanges. Coloration is dark brown to blackish brown. Very small body with whitish to yellowish stripes. Long trunk, small tusks.	Formerly abundant from sea level to at least 9,190 ft (2,800 m), in virtually all habitats, but is now only common in remote forests. Habitat considered grasslands to forest. Piglets are usually seen in the dry season (January–March in the Western Visayan Islands). The average number of piglets is probably about 3–4 per litter.	Luzon, Mindoro, Catanduanes, Mindanao and associated islands, and Polillo and Patnanungan.	Includes cultivated vegetables and fallen fruits.	Vulnerable
Timor wild boar <i>Sus timoriensis</i> English: Feral Celebes pig; Spanish: Jabalí de Timor	Coloration is black, often with yellow or white intermixed. Reddish brown or yellow specimens have also been recorded. Underparts are light to creamy yellow. Dark dorsal stripe. Striking yellow band encircles snout. Head and body length 31.5–51.2 in (80–130 cm), weight 88–154 lb (40–70 kg).	Variety of habitats, from rain- forest to swamp. Primarily diurnal, actively feeding during the day. Often interbreed with other pigs. Groups consist of family members and other individuals.	Lesser Sunda Island Chain in Indonesia.	Consists of roots, fruits, leaves, shoots, carrion, and insects.	Not threatened

Resources

Books

- Estes, Richard D. *The Behavior Guide to African Mammals.* Berkeley: University of California Press, 1991.
- Oliver, William L. R., ed. *Pigs, Peccaries, and Hippos: Status Survey and Conservation Action Plan.* Gland, Switzerland: International Union for Conservation of Nature and Natural Resources, 1993.
- Pond, Wilson G., and Harry J. Mersmann, eds. *Biology of the Domestic Pig.* Ithaca, NY: Cornell University Press, 2001.

Periodicals

- Cosgrove, J. R., S. T. Charlton, S. J. Cosgrove, L. J. Zak, and G. R. Foxcroft. "Interactions between Nutrition and Reproduction in the Pig." *Reproduction in Domestic Animals* 30 (1995): 193–200.
- Groves, C. P. "Taxonomy of Wild Pigs (*Sus*) of the Philippines." *Zoological Journal of the Linnean Society* 120 (1997): 163–191.

Organizations

- The American Livestock Breeds Conservancy. P.O. Box 477, Pittsboro, NC 27312 United States. Phone: (919) 542-5704. Fax: (919) 545-0022. E-mail: albc@albc-usa.org Web site: http://www.albc-usa.org>
- Rare Breeds Survival Trust. National Agricultural Centre, Stoneleigh Park, Warwickshire, CV82LG United Kingdom. Phone: 024 7669 6551. Fax: 024 7669 6706. E-mail: alderson@rbst.demon.co.uk Web site: http://www .rare-breeds.com>

Other

- American Zoo and Aquarium Association, Pig and Peccary Taxon Advisory Group. http://www.pigpectag.org>.
- IUCN Pigs, Peccaries, and Hippos Specialist Group. http://www.iucn.org/themes/ssc/sgs/pphsg/home.htm>.
- Asian Wild Pig Research and Conservation Group. http://arts.anu.edu.au/awpn/>.

David M. Powell, PhD



Class Mammalia Order Artiodactyla Suborder Suiformes Family Tayassuidae

Thumbnail description

Pig-like mammals whose skin is covered in coarse bristles, with longer dorsal bristles and shorter side bristles; well-developed snout and nasal muscles; stout legs with a fused ulna and radius; relatively large, sharp, vertically directed canine teeth; a scent gland located approximately 5.9 in (15 cm) cranial to the base of the tail on the dorsal midline; a complex stomach with four sacculated compartments

Size 24.2-92.5 lb (11-42 kg)

Number of genera, species

3 genera; 3 species

Habitat

Desert, dry tropical forest, chaco, rainforest, Brazilian Atlantic forests, low Andean forests, Ilanos, pantanal, and cerrado

Conservation status

Endangered: 1 species



Distribution

Southwestern portion of North America; Central America; northern and central portions of South America


Evolution and systematics

The first peccaries were believed to have evolved during the Oligocene, with ancestral forms of peccary species migrating across the land bridge from North to South America around 2.5 million years ago. *Platygonus* is an example of an upper Pleistocene peccary genus that has been described in both North and South America, and *Catagonus wagneri* is proposed to be its closest extant relative. Out of the many ancestral peccary forms, there are three extant species: *Tayassu pecari* (white-lipped peccary), *Tayassu tajacu* (collared peccary), and *Catagonus wagneri* (Chacoan peccary).

Cladistic analysis suggest that white-lipped peccary and Chacoan peccary ancestors diverged in North America before coming to South America during the late Pliocene, and that white-lipped and Chacoan peccaries are more closely related to each other than white-lipped peccaries are to collared peccaries. Studies suggest that white-lipped and Chacoan peccaries are from a single clade that diverged about 1.7 million years ago (mya), with the white-lipped peccary clade separating from collared peccaries around 3.4–7.4. Although common taxonomic nomenclature places whitelipped and collared peccaries in the genus *Tayassu*, and Chacoan peccaries in their own genus *Catagonus*, this classification is controversial based on evolutionary and genetic considerations. The "two-genera peccary theory" proposes that whitelipped and collared peccary are more similar to each other morphologically than to the Chacoan peccary, justifying the placement of white-lipped and collared peccaries in the genus *Tayassu* and the Chacoan peccary in *Catagonus*. The "threegenera peccary theory" breaks the Tayassuidae into three genera: *Tayassu* for white-lipped peccaries, *Dicotyles* for collared peccaries, and *Catagonus* for Chacoan peccaries. Genetic analysis of mitochondrial DNA supports the three-genera theory. Genetic studies place white-lipped and Chacoan peccaries in the same clade, separate from collared peccaries.

Physical characteristics

Tayassuids show few sexual dimorphisms, but skull measurements, particularly in the canine teeth and zygomatic processes, for male and female peccaries may differ. Unique



A collared peccary (*Tayassu tajacu*) chases away a mountain lion. (Photo by J & D. Bartlett. Bruce Coleman, Inc. Reproduced by permission.)

anatomical features of the Tayassuidae distinguishing them from other Suiformes include their skin, skull, and dentition, specialized digestive tract, dorsal scent gland, and hind leg structure. Peccary skin is covered in coarse bristles, with longer dorsal bristles and shorter side bristles. Color patterns differ among the three species, and there are intraspecific color variations in white-lipped and collared peccaries. Another unique feature of peccary skin is the dorsal scent gland, located approximately 5.9 in (15 cm) cranial to the base of the tail on the dorsal midline. This gland contributes to the very strong, musky odor that permeates peccary herds and meat. This dorsal gland appears to be used, in part, as a mechanism for social cohesion and herd territory definition. Additionally, peccaries do not have a thick layer of subcutaneous fat or dense fur and are poorly equipped to deal with low ambient temperatures.

Peccaries, like pigs, have well-developed snout and nasal muscles to facilitate rooting behavior. They have 38 teeth with a dental formula of I 2–2/3–3, C 1–1/1–1, P 3–3/3–3, M 3–3/3–3. Unlike swine, peccaries have interlocking canines with upper canines that point vertically downward, and a fused

radius and ulna, as well as fused median metacarpals and metatarsals. Peccaries also possess a complex stomach with four sacculated compartments: two non-glandular blind sacs, a non-glandular gastric pouch, and a glandular hind stomach. This fore stomach comprises 85% of the total stomach volume of the peccary, 3–6% less than the fore stomach/stomach volume ratio of sheep or cattle. Because microbial fermentation with the formation of high volatile fatty acid levels have been observed in the peccary fore stomach, it has been proposed that their fore stomachs are a means to slow digestive passage and increase digestive efficiency for microbial fermentation of structural components of fruits, nuts, and herbaceous material. Peccaries do not have a gallbladder.

The legs are more highly evolved for running than those of the suids; the metatarsals are fused into a stout canonbone and the fifth digit is lost. The metacarpals III and IV are very stout, but unfused. The radius and ulna are co-ossified (fused together).

Distribution

The tayassuid family has a wide distribution, ranging from the southwestern portion of North America to Mexico and Central America; Pacific coasts of Colombia; tropical forests of northeastern and southeastern Peru; Venezuela and the Guianas; Amazon basin; southern Brazil; and Paraguay, northern Argentina, and lowland Bolivia. Large-bodied peccary species existed throughout the Pleistocene in North America, but vansihed with megafaunal extinction.

Habitat

Peccaries inhabit a wide range of habitat types, including desert regions of southwestern United States and northern



A collared peccary (*Tayassu tajacu*) youngster, tasting cactus. (Photo by Leonard Lee Rue III. Bruce Coleman, Inc. Reproduced by permission.)



Collared peccaries (Tayassu tajacu) fighting in south Texas. (Photo by G. C. Kelley/Photo Researchers, Inc. Reproduced by permission.)

Mexico; moist and dry tropical forests of Central America; Central American rainforests; choco; llanos; Amazon rainforest; wetlands and forests of the Pantanal region of South America; cerrado; Brazilian Atlantic forests; and the South American dry tropical thorn forests of Bolivia, Paraguay, and Argentina known as the Chaco.

Behavior

Peccaries are social herding animals with group sizes between three to more than 500, depending on the species. Peccaries show a classical kin-selected social structure, similar to chimpanzees.

In south Texas, collared peccary herd home ranges expand from 288–300 acres (116.5–121.4 ha) in dense chaparral to 550–757 acres (222.5–306.3 ha) in open mesquite habitat. In Costa Rica, a smaller home range may be attributed to higher habitat productivity or greater food quality. However, in Brazilian Amazonian forests, collared peccaries had home ranges that were relatively large. Peripheral areas of the home range of a collared peccary herd are often shared by other herds. Home ranges of collared peccary can also vary seasonally or in relation to forage conditions.

In general, collared peccaries are diurnal, with the greatest feeding activity in southwestern United States during the morning and late afternoon until dark. Peccaries in the Paraguayan Chaco rise at dawn, then rest during the hottest part of the day. In Arizona and Texas, collared peccaries are more nocturnal in summer and primarily diurnal in winter. They are very territorial and live in mixed sex groups of adult males and females, juveniles, and sub-adults. These groups are relatively cohesive and stable. Herds often are composed of subgroups, with individuals infrequently separating from the herds. When threatened by predators such as dogs, collared peccaries disperse and flee, often running into burrows or logs.

In order to define and mark their territory, collared peccaries use aggressive behavioral interactions and mark territorial boundaries on the ground or vertical structures with secretions from their dorsal scent glands, as well as by fecal deposition. Within their territory, collared peccaries paw the ground and create small dust beds where they often rest. When territory overlaps occur between collared peccary groups, males may display aggressive behavior in areas of overlap. Aggressive behavior includes vocalizations and gestures. Aggressive vocalizations include a continuous growl, tooth clicking, squeals, and alarm-like "woofs." Vocalizations are an important component of white-lipped peccary intragroup communication. In addition to aggressive vocalizations, white-lipped peccaries also have elaborate protocols of to-



A collared peccary (*Tayassu tajacu*) mother with two babies in Choke Canyon, Texas, USA. (Photo by G. C. Kelley/Photo Researchers, Inc. Reproduced by permission.)

getherness vocalizations. White-lipped peccaries tend to emit more aggressive vocalizations when they are spaced close together during feeding or resting as compared to when they are traveling in loosely spaced groups. When in danger, whitelipped peccaries clack their teeth, sniff loudly, and may let out a woof-like bark. Inter-individual interactions between peccaries can be quite aggressive, and consist of 14 reported agonistic behaviors, including teeth grinding and clacking, snorting, yawning or gaping, and grimacing. Fighting is relatively common in white-lipped peccary herds. In collared peccaries, the most common agonistic interaction is the squabble, which consists of two animals facing each other in a fighting position and chattering their teeth with their ears flattened back. When frightened, tayassuids bristle the hairs along their neck and back. When alarmed or when making social contact, white-lipped peccaries bristle their hairs, primarily along the dorsum and flank. Overall, intragroup aggression in collared peccary herds is less than in white-lipped peccary herds, and serious fighting is proposed to be rare within herds. Although there is relatively less aggression within collared peccary herds, there is a great deal of friendly interaction such as mutual grooming and rubbing. Similar to other species of peccaries, white-lipped peccaries exhibit allogrooming and mark each other extensively, often rubbing their head in the region of the dorsal gland of each respective partner (mutual marking).

White-lipped peccary females guard their young aggressively from other animals, including herd members, and it is very difficult to separate females from their newborns. Unlike white-lipped peccaries, collared peccary dams allow their young to nurse from other females, and young who have lost their mother may suckle other lactating females. Collared peccary newborns are also visited and touched by other members of the group. In the case of juvenile-adult interactions, a juvenile may pass underneath and between the hind legs of a dominant adult.

Feeding ecology and diet

Members of the Tayassuidae are primarily frugivorous and omnivorous. The ability of collared peccaries to subsist on a wide variety of food sources is likely an important factor in its ability to live in such a wide range of habitats. In southern Texas, prickly pear cladophils are a main staple of the collared peccary. In Texas and Arizona, *Opuntia engelmannii* is the most abundant food item eaten often during drought. Collared peccaries can also live in areas where there are no prickly pears. In the southwestern United States, collared peccaries need other plants for nutritional support, such as grass, forbs, acorns, pine nuts, and animal matter. They also eat plants and roots such as thistles (*Cirsium arvense*), gourds (*Cucurbita* spp.), and lechuguilla (*Agave lechuguilla*).

However, in Neotropical forests, collared peccaries are primarily frugivorous. Among fruits, the most common eaten by collared peccaries in the Peruvian Amazon are members of the Leguminosae, Sapotaceae, Menispermaceae, and the palms (*Iriartea* sp., *Jessenea* sp., and *Astrocaryum* sp.). As fruit availability decreases, collared peccaries shift to a more omnivorous diet.

When collared peccaries forage, they often root deeply into leaf litter, soil, base of trees, and mud of stream beds. Understanding the dietary composition of collared peccaries throughout their geographic range is very important, because collared peccary productivity is apparently very sensitive to their nutritional state.

White-lipped peccaries have efficient mechanisms for seed predation to exploit entire fruit resources including both the pulp and the seed. White-lipped peccaries are able to overcome the protective strategies of seeds by cracking seeds using their strong adductive jaw muscles, thick skull bones, strong resilient teeth, and interlocking canines. The strong adductive jaw muscles are attached to a large sagittal crest and



A four-day-old Chacoan peccary (*Catagonus wagneri*) infant explores its grassy habitat with its mother at the San Diego Zoo, USA. (Photo by AP Photo/San Diego Zoo. Reproduced by permission.)

large mandible, allowing the peccary to exert massive pressure on the seeds. The thick bones of the skull can withstand the pressure required to crack palm nuts. Premolar and molar teeth of peccaries are extremely strong and difficult to dislocate from the jaw. Interlocking canines are an adaptation to prevent the jaw from dislocating during the excretion of massive pressure.

The peccaries have a sacculated fore stomach that has microbial fermentation, similar to the deer rumen. Microbial fermentation in the stomach of peccaries occurs in three blind sacs, while gastric digestion occurs in the central main sac. These blind sacs are efficient at fermenting low-fiber plant products, but not plant material with high concentrations of cell wall. The blind sacs probably help soften and digest the hard palm seeds once they are cracked into small pieces by peccaries. However, since peccaries do not ruminate, they must crack the seeds into small pieces before ingesting them into the blind sacs.

Reproductive biology

The peccary reproductive tract is bicornuate, and each uterine horn is short compared to swine, and coiled caudally. Peccaries have diffuse epitheliochorial placentation. Regarding reproductive cyclicity, peccaries are polyestrous and can breed and give birth year-round. Males are also believed to be fertile year-round. Peccary litter sizes range from one to a maximum of four precocial young, but the litter size of most peccaries is one to two. A litter the size of one is much more common than a litter size of four for all peccary species. Mat-



A Chacoan peccary (*Catagonus wagnerl*) in southeast Bolivia. (Photo by Kenneth W. Fink/Photo Researchers, Inc. Reproduced by permission.)



The white-lipped peccary (*Tayassu pecari*) is primarily nocturnal. (Photo by © Theo Allofs/Corbis. Reproduced by permission.)

ing in peccaries is not well known, but they may be promiscuous.

Conservation status

All Tayassuidae species are listed in CITES (Commission for International Trade of Endangered Species) appendices, and the Chacoan peccary is listed as Endangered by the IUCN. Hunting for bush meat is a major potential threat to peccaries. Determining sustainability of peccary harvests in hunted areas is crucial to future peccary conservation. Habitat loss, fragmentation, and degradation also pose severe threats to peccary populations. The World Conservation Union (IUCN) has established a Pig and Peccary Specialist Group. Group leaders convene and propose priority projects for study and of each species and harvest management. The IUCN Action Plan for human use of Tayassuidae advocates the development of rational and sustainable harvest management strategies by subsistence hunters, the improvement of local legislation and enforcement for harvest management, the outlaw of peccary hunting for solely commercial purposes, and to encourage the return of profits from the sale of sub-



A collared peccary (*Tayassu tajacu*) pair in a self-dug hole. (Photo by Kenneth Fink. Bruce Coleman, Inc. Reproduced by permission.)

sistence-byproduct peccary hides. This Action Plan also recommends further studies of peccary population dynamics, harvest monitoring and trade, and the development of management programs.


Significance to humans

Tayassuids are hunted throughout their range for sport, subsistence bush meat, commercial bush meat, and for com-

mercial sale of their pelts. They are some of the most common species used for bush meat in Central and South America. In lowland South America, peccaries are the first ranked game in terms of biomass in seven out of eight indigenous groups and three out of four mestizo communities. In 12 out of 13 studies of hunting by rural inhabitants of Amazonia, peccaries rank first in terms of mammalian biomass hunted. Their meat is consumed locally in rural sectors and sold in city markets. Peccaries are also an important source of income for many rural inhabitants of the Neotropics. Game meat comprises more than 11% of the financial returns for rural inhabitants of the Peruvian Amazon.

In addition to meat, peccary skins are also a significant source of income for many rural inhabitants of the Neotropics. From 1946–1966, more than three million collared peccary skins and more than 800,000 white-lipped peccary skins were exported from Iquitos, Peru, to international leather markets. Currently, peccary skins are in demand in Europe, particularly Germany, for the manufacture of fine leather goods such as gloves. However, in the past decade, the peccary hide trade has declined in South America. Currently, Peru is the only country exporting peccary pelts. Since the peccary pelt trade became less profitable and more controlled, the exportation of pelts fell to the current level of around 35,000 peccary skins per year.

In accord with their economic and subsistence importance, peccaries also play an important cultural role in many indigenous societies. Peccaries are often associated with spiritual guardians of game animals in many indigenous communities of Amazonia. Many indigenous peoples in the Neotropics have myths and other spiritual beliefs relating to peccaries, and raise wild-caught juvenile peccaries as pets.



1. White-lipped peccary (*Tayassu pecari*); 2. Chacoan peccary (*Catagonus wagneri*); 3. Collared peccary (*Tayassu tajacu*). (Illustration by Patricia Ferrer)

Species accounts

Collared peccary

Tayassu tajacu

TAXONOMY

Tayassu tajacu (Linnaeus, 1758), Mexico.

OTHER COMMON NAMES

English: Javelina; French: Pecari a collier; German: Halsband-Pekari; Spanish: Sajino, chancho de monte, taitetu, jabalí, báquiro de collar, chácharo.

PHYSICAL CHARACTERISTICS

The smallest of the three peccary species, and adult animals range in size from approximately 24–88 lb (11–40 kg). Have a characteristic "collar" of pale hairs that cross behind the neck and extend bilaterally in front of the shoulders. The rest of the body hairs are gray or black with some whitish rings on individual hairs. The dorsal snout is relatively narrow.

DISTRIBUTION

The most wide-ranging of the Tayassuidae occurring from the southwestern United States through Central America, the entire Amazon forest region, the Pacific coasts of Colombia, Ecuador, and Peru, and the dry tropical thorn forests (Chaco) of Paraguay, Bolivia, Brazil, and northern Argentina.

HABITAT

Exploit the widest range of habitats of the Tayassuids, from dry, open deserts, mesquite bosques, and oak forests in the



northern part of their range to moist and dry tropical forests in the southern part of their range. In the southwestern United States, they focus their activity in feeding areas, watering sites, and bedding grounds. In tropical forests of the Amazon, they use primarily moist terra firme habitat, and are uncommonly found in floodplain habitat.

BEHAVIOR

The herd size varies depending on their habitat, from 5–30 in the deserts of the southwestern United States and 2–15 in Neotropical forests. Territorial, with relatively well-defined home ranges that vary depending on the habitat; there is little exchange of animals between herds. Although they have relatively stable territories, herds in the southwestern United States often separate into subgroups more than 328 ft (100 m) apart from one another. Occasional solitary peccaries may be observed, but is relatively rare. Diurnal, with the greatest feeding activity during the morning and late afternoon until dark; they live in mixed sex groups of adult males and females, juveniles, and sub-adults.

FEEDING ECOLOGY AND DIET

Primarily grazers and rooters, with much of their diet comprised of spiny cacti, succulent plants, a few shrubs, forbs, grasses, tubers, beans, seeds, herbivores, as well as some small lizards and mammals.

REPRODUCTIVE BIOLOGY

Probably promiscuous. Ovarian cycles showed an average length of approximately 27.6 days. Behavioral estrus lasts for approximately of 5.7 days. Although lactational anoestrus does occur, an ovulatory postpartum oestrus has been observed. Males are fertile year-round, despite marked differences in rainfall between wet and dry seasons. Approximate age at first breeding is 16 months to two years. The average gestation period is 145 days. The average litter size is two fetuses/pregnant female.

CONSERVATION STATUS

Legally hunted in many Central and South American countries and the United States, and are listed on Appendix II of CITES, which permits international trade in their products so long as harvests do not overexploit natural populations.

SIGNIFICANCE TO HUMANS

The most frequently exploited Tayassuidae, they are hunted from southern North America through to Argentina. Peccary meat is an important resource and popular game meat for many rural people in northeastern Peru as a source of both food and monetary income. ◆

White-lipped peccary

Tayassu pecari

TAXONOMY Tayassu pecari (Link, 1795), Cayenne, French Guiana.

OTHER COMMON NAMES

English: Wari; French: Pécari à Lévres blanches; German:

Weißbart-Pekari; Spanish: Huangana, pecari labiado, tropero, báquiro, puerco de monte, chancho de monte, chancho cariblanco.

PHYSICAL CHARACTERISTICS

Adult animals weigh 55–88 lb (25–40 kg). Has a characteristic growth of white hairs under the jaw and around the mouth. Body hairs range from gray to black, and younger animals often have a reddish tan hair color. Have a relatively broad snout, and have the strongest jaws of the Tayassuidae.

DISTRIBUTION

Restricted to Central and South America, occurring from eastern and southern Mexico to Panama, through the Amazon regions of Colombia, Venezuela, the Guianas, Suriname, Brazil, Boliva, and Peru, the Atlantic forests and Pantanal of Brazil, and south through the tropical dry thorn forests (Chaco) of Paraguay, Brazil, and northern Argentina.

HABITAT

In tropical rainforests, they use lowland moist terra firme, wet terra firme, stream beds, and floodplain habitats. Often visit water sources such as ponds or streams and saltlicks, palm swamps, and wallow in mud. Excellent swimmers that tend to forage near trees, roots, and other objects, and also appear to search for seeds scatter-hoarded by rodents.

BEHAVIOR

As herds move through their habitats, they give off a very strong odor, due to dorsal scent gland secretions. They make a great deal of noise by clacking their teeth, cracking palm nuts, snorting, grunting, and wheezing. They superficially graze the soil beneath the leaf litter as they forage. Herds are composed of males, females, and juveniles of various ages. They are diurnal, and forage and travel in the morning and afternoon, often resting near



water sources and saltlick wallows during the midday heat.

FEEDING ECOLOGY AND DIET

Primarily frugivorous, but they also supplement their diet with insects, particularly insect larvae and worms, carrion, amphibians, bird, and reptile eggs, and occasionally fish.

REPRODUCTIVE BIOLOGY

May be polygynous. Ovarian cycles have an average length of 29.7 days. Behavioral oestrus has a mean of four days. Approximate age at first breeding is 1.5 years. The average gestation is 156–162 days. Breed and give birth year-around.

CONSERVATION STATUS

Legally hunted in many Central and South American countries, and are listed on Appendix II of CITES, which permits international trade in their products so long as harvests do not overexploit natural populations. However, in many regions, populations are rare or have been locally extirpated due to over-hunting or habitat loss. Although they are locally abundant in some regions, they are apparently susceptible to the effects of hunting. Because they often travel in large herds, hunters may kill many animals at once. There are historical and anecdotal reports of indigenous peoples and colonists killing large numbers while herds were swimming across rivers.

SIGNIFICANCE TO HUMANS

Socially and economically significant to many indigenous peoples and colonists throughout the Neotropics; meat is also an important source of protein for indigenous peoples, particularly in lowland, non-flooded tropical forests. Pelts are also sold in the peccary skin trade. They also play an important role in indigenous mythology and beliefs. Indigenous peoples in Central and South America occasionally capture juvenile white-lipped peccaries and keep them as pets. ◆

Chacoan peccary

Catagonus wagneri

TAXONOMY

Catagonus wagneri (Rusconi, 1930), Argentina. Believed to be a peccary species that became extinct during the Holocene, the Chacoan peccary was rediscovered by Western scientists in 1975. However, indigenous peoples in the Chaco have recognized the Chacoan peccary and other Tayassuids well before it was rediscovered. Chacoan peccaries are believed to be a relict species that survived in a thorn forest and scrub Pleistocene refugium.

OTHER COMMON NAMES

English: Giant peccary; French: Pecari du Chaco; German: Chaco-Pekari; Spanish: Tágua, pecari del Chaco, chanco quimilero.

PHYSICAL CHARACTERISTICS

Largest of the three peccary species, with adult animals weighing 66.1–94.7 lb (30–43 kg). They have relatively long, mulelike ears and large head, and well-developed sinuses, an apparent adaptation to dry, dusty environmental conditions. They have a whitish collar of hair that passes across the shoulder and extends under the chin. The rest of the body is covered in brown to gray hairs. They have relatively long bristles, giving them a shaggy appearance. Their legs are also relatively long.

DISTRIBUTION

The most limited geographic range among the Tayassuids, ranging in thorn forest and steppe of the Gran Chaco in Northern Argentina, southeastern Bolivia, and Paraguay.

HABITAT

Preferentially range in thorn forest. They show an apparent selection for forested ecosystems during wet and dry seasons, but also use open savannas to a lesser extent. They require areas of low rainfall and high temperatures, making their range the smallest of the three peccary species.

BEHAVIOR

Live in stable, mixed-age and sex groups of approximately 4.5–4.6 animals; territorial. Often wallow in dust and/or mud. They are active from dawn to sunset, and move continally within their home range. Young have been observed to nurse from more than one female.

FEEDING ECOLOGY AND DIET

Cactus is a preferred food, likely due to its high water content. Although cactus is low in protein and high in oxalates, they can survive almost exclusively on this food source; they eat the giant cactus (*Opuntia quimilo*) known as *quimil*. The winter diet consists primarily of cactus (i.e., *Cleistocactus baumannii, Eriocereus* spp., *Opuntia* spp.), and flowers from *Stetsonia coryune, Cereus validus*, and *Quiabentia chacoensi*. They also eat a smaller amount of Acacia legumes, vine fruits, bromeliads, roots, and grubs, as well as soil from leaf-cutting ant mounds, likely due to its enriched mineral contents.

REPRODUCTIVE BIOLOGY

Probably promiscuous. Reach sexual maturity at over two years of age, and have between two and three young per litter. The gestation period is five months. The farrowing season is between July and December, with most young born in August–September.

CONSERVATION STATUS

The most endangered and least understood Tayassuid species, estimates are that the Paraguayan Chaco had a population of only 4,000 adult Chacoan peccaries in 1991. Unfortunately, little is known about Chacoan peccary population dynamics. The major threats are considered to be habitat loss to agricultural development, over-hunting, and disease. The species is listed as Endangered by the IUCN, and CITES classifies them as an Appendix I species, threatened by extinction. Appendix I species may not be traded between countries for commercial purposes. Chacoan peccaries may be exported and imported under highly regulated conditions for non-commercial purposes such as captive breeding in zoological collections. Recently, conservation groups and zoological parks have developed captive breeding programs for Chacoan peccaries in Paraguay, the United States, and Europe as a potential conservation strategy.

SIGNIFICANCE TO HUMANS

There is little information on the history of their socioeconomic and cultural significance. Despite their Endangered status, Chacoan peccaries are reported to be an occasional source of meat for local peoples and colonists in the Chaco. \blacklozenge

Resources

Books

- Bodmer, R., R. Aquino, P. Puertas, C. Reyes, T. Fang, and N. Gottdenker. *Manejo y Uso Sustentable de Pecaríes in la Amazonía Peruana*. Quito and Geneva: IUCN Sur and CITES, 1997.
- Bodmer, R. E., L. K. Sowls, and A. B.Taber. "Economic Importance and Human Utilization of Peccaries." In *Pigs*, *Peccaries, and Hippos, Status Survey and Conservation Action Plan*, edited by W. L. R. Oliver. Gland, Switzerland: IUCN, 1993.
- Emmons, L. H. *Neotropical Rainforest Mammals, a Field Guide.* Chicago: University of Chicago Press, 1990.
- Sowls, L. K. The Peccaries. College Station: Texas A&M Press, 1997.

Periodicals

Altrichter, M., J. C. Saenz, E. Carrillo, and T. K. Fuller "Seasonal Diet of *Tayassu pecari* (Artiodactyla:Tayassuidae)in Corcovado National Park, Costa Rica." *Revista de Biologia Tropical* 48 (2002): 689–701.

- Barreto, G. R., O. E. Hernandez, and J. Ojasti. "Diet of Peccaries (*Tayassu tajacu* and *Tayassu pecari*) in a Dry Forest of Venezuela." *Journal of Zoology* 1 (1997): 241–256.
- Carrillo, E., J. C. Saenz, and T. K. Fuller. "Movements and Activities of White-lipped Peccaries in Corcovado National Park, Costa Rica." *Biological Conservation* 108, no. 3 (2002): 317–324.
- Fragoso, J. M. V. "Home Range and Movement Patterns of White-lipped Peccary (*Tayassu pecari*) Herds in the Northern Brazilian Amazon." *Biotropica* 30 (1998): 458–469.
- Kiltie, R. W. "Bite Force as a Basis for Niche Differentiation between Rain Forest Peccaries (*Tayassu tajacu* and *Tayassu pecari*)." *Biotropica* 14 (1982): 188–195.
- Taber, A. B, C. P. Doncaster, N. N. Neris, F. H. Colman. "Ranging Behavior and Population Dynamics of the Chacoan Peccary, *Catagonus wagneri.*" *Journal of Mammalogy* 74, no. 2 (1993): 443–454.
- Theimer, T. C., and P. C. Keim "Phylogenetic Relationships of Peccaries Based on Mitochondrial Cytochrome b DNA Sequences." *Journal of Mammalogy* 79, no. 2 (1998): 566–572.

Nicole Gottdenker Richard Bodmer, PhD

► Hippopotamuses (Hippopotamidae)

Class Mammalia Order Artiodactyla Suborder Suiformes Family Hippopotamidae

Thumbnail description

Rotund, barrel-shaped body with short legs; large head with wide gape; eyes, ears, and nostrils high on the face; small tail flattened at the base

Size

Weight: female 500-3,000 lb (230-1,500 kg), male 600-4,000 lb (270-1,800 kg); length: female 58-106 in (150-270 cm), male 60-106 in (152-270 cm)

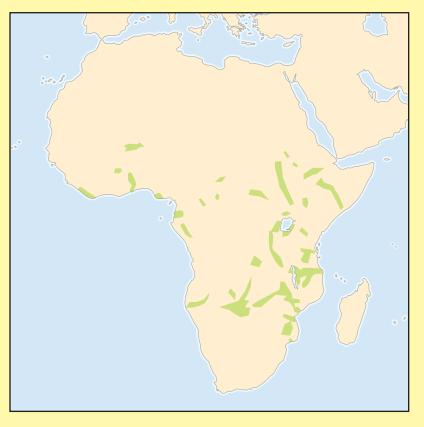
Number of genera, species

1 genus; 2 species

Habitat

Ponds, lakes, rivers, and wallows by day; grasslands and forests at night

Conservation status Vulnerable: 1 species



Distribution Sub-Saharan Africa


Evolution and systematics

The fossil record of hippos provides little evidence of their ancestry. All fossils can be readily assigned to one or other of the modern genera, except for a dwarf hippo from the Pleistocene of Cyprus, which has been placed in a separate genus, *Phanourios*, although it is considered to be of the genus *Hippopotamus* on the basis of its skull anatomy. Its limbs, however, are quite distinct and appear to be adapted for running over stony ground. It has been suggested that the differences are sufficiently great to justify its status as a separate genus.

There are numerous fossil *Hexaprotodon*, but none that can be equated with the modern pygmy hippo. Size is not a good criterion as there are dwarf *Hippopotamus* as well as full-sized *Hexaprotodon*. The former are usually found on islands, particularly those in the Mediterranean, and are probably examples of the phenomenon known as "island dwarfing," which occurs when herbivores are stranded without a predator on marine islands and subsequently shrink in body size. Simultaneously, they lose their abilities as saltors or cursors and evolve wide-ranging food habits as indicated, among others, by enlarging teeth to grind out what little nutrition there is from depleted and severely conditioned plant food supply. Island populations are inevitably small and, hence, are vulnerable to natural catastrophic events such as volcanic eruptions, as well as to human hunting. It is not surprising that dwarf hippos did not long survive the arrival of humans.



Threat display by a dominant bull (*Hippopotamus amphibius*). (Photo by Harald Schütz. Reproduced by permission.)



Hippopotamuses graze mostly at night at some distance from the water. (Illustration by Katie Nealis)

Most of the early fossil hippos of both genera are found in East Africa, suggesting that the family originated on that continent. But by the late Miocene, hippos had spread from Africa to most of Eurasia, though they did never reached Australia or the Americas. Some extinct species survived well into historical times. For example, *Hippopotamus lemerlei* was present in Madagascar as recently as A.D. 1000. As with the Mediterranean species, its extinction occurred soon after the arrival of man. In the case of Madagascar, this happened around 1,500 years ago.

The classical assumption is that hippos (Hippopotamidae) are related to pigs (Suidae) and peccaries (Tayassuidae), with the three families constituting the suborder Suiformes within the order Artiodactyla. Nine other families, containing only extinct forms, are recognized as belonging to the Suiformes, but none is obviously an ancestor to hippos. However, one superfamily, Anthracotheroidea, includes fossils that have been suggested as possible ancestors as they show some resemblance to hippos in their dentition. The anthracotherids resembled large pigs and were probably semi-aquatic. If they are ancestors, the hippo lineage branched off from them between the Oligocene and Miocene, about 25 million years ago. Hippos themselves date from the middle to late Miocene.

Some recent research points to a different evolutionary history as DNA analysis and gene sequencing suggest that the closest relatives to the hippo are whales (Cetacea). This



Fighting hippopotamuses (Hippopotamus amphibius) by the Rutshuru River, Uganda. (Photo by Animals Animals ©Bruce Davidson. Reproduced by permission.)




A mother hippopotamus (*Hippopotamus amphibius*) with a newborn baby in the Masai Mara National Reserve, Kenya. (Photo by Stephen J. Krasemann/Photo Researchers, Inc. Reproduced by permission.)



A hippopotomus (*Hippopotamus amphibius*) mother and baby in the river in Masai Mara National Reserve, Kenya. (Photo by Animals Animals ©Anup Shah. Reproduced by permission.)



Congregation behavior of the hippopotamus (Hippopotamus amphibius). (Photo by Harald Schütz. Reproduced by permission.)




Hippopotamuses scatter dung with their tails to mark territory. (Illustration by Katie Nealis)

relationship is not evident from comparative anatomy or from the fossil record, however, the evolutionary history of whales is about as poorly known as that of hippos. It is now generally accepted that whales evolved from ungulate stock. One 1994 study suggested a link with hippos from their sequencing of the mitochondrial DNA cytochrome b gene, though other research found no support for such a relationship from the mitochondrial DNA sequencing, although a link was demonstrated between cetaceans and artiodactyls. There is, therefore, no general agreement on a hippo/whale link, though if such a link exists, it is probably a weak one.

DNA analyses have also questioned the position of the Hippopotamidae within the Suiformes. Two separate studies did not find a close relationship between pigs and peccaries on the one hand and hippos on the other. The mitochondrial sequence comparisons support the relationship between pigs and peccaries, with hippos forming a separate evolutionary line. The conclusions from these genetic studies, however, differ from those of their morphological analyses, which support the monophyly of the Suiformes. With opposite conclusions from the two techniques, the question of the ancestry of hippos remains open.

Physical characteristics

Hippos have rotund bodies and short legs. Unlike other artiodactyls, which have only two functional hooves, there are four toes on each foot with slight webbing between them. The thick skin appears hairless apart from a few bristles around the mouth and on the tail, but there is a covering of



A hippopotamus (*Hippopotamus amphibius*) threatens a human intruder with a wide gape, Okavango Delta, Botswana. (Photo by Gregory G. Dimijian/Photo Researchers, Inc. Reproduced by permission.)

very fine hairs at low density over the whole of the body. There are no sweat glands as such, but there are large skin glands that secrete a viscous liquid that turns pink on exposure to air. The secretion probably acts as a sunscreen; it is also thought to have antiseptic properties. The skin needs to be kept wet, and cracks appear if the hippo is prevented from entering water.

The head is large with a wide mouth. The canines and incisors are tusk-like with open roots so that the teeth grow continuously, somewhat like the teeth of rodents. The lower canines are curved and are particularly large. They are kept sharp by rubbing against the upper canines. The incisors are straight and peg-like. The lower incisors point forward, but the shorter upper incisors point downward. There are six molariform (grinding) teeth in each half-jaw, with a pattern of cusps that is diagnostic of the species. The full dental formula for the family is (I3/3, C1/1, P4/4, M3/3) $\times 2 = 44$. The nostrils, eyes, and ears are placed high on the face. Consequently, the animal can remain submerged with very little of its body in view, while at the same time being able to breath and sur-



A pygmy hippopotamus (*Hexaprotodon liberiensis*) courtship encounter in West Africa. (Photo by Rod Williams. Bruce Coleman, Inc. Reproduced by permission.)



A hippopotomus (*Hippopotamus amphibius*) with newborn and afterbirth, in Kazinga Channel, Zambia. (Photo by Animals Animals ©Anthony Bannister. Reproduced by permission.)

vey its surroundings. The ears are small but highly moveable and wag vigorously on surfacing.

The alimentary canal shows what is known as the pseudoruminant condition, i.e., digestion takes place through fermentation of food in a multi-chambered stomach, as in ruminants, but there is no chewing of the cud. The post-gastric gut is typical of a large herbivore. There is no cecum, which is not typical of large herbivores, but there is a gall bladder despite statements to the contrary.

The reproductive organs show some peculiarities. Unlike most mammals, the male lacks a scrotum as the testes do not fully descend at birth. The penis is normally retracted, so it is difficult to tell the sex of a hippo. The female reproductive tract shows two marked peculiarities, one being the series of ridges in the upper vagina and, the other, two large sacs that project from the vestibule. The functions of these organs remain obscure.

Distribution

The common hippo occurs in many sub-Saharan countries, but some of the populations are extremely small, especially in West Africa. The pygmy hippo is confined to West Africa with Liberia containing the majority of the population.

Habitat

The common hippo is found in shallow freshwater aquatic habitats during the day, but at night it emerges to graze some distance from water. The pygmy hippo is a forest animal, although it too spends the day in or near water.

Behavior

Although it is highly colonial in the water, the common hippo is not a social animal and the only social bond is that between a female and her dependent calves. Males are territorial in the water and maintain mating rights over the females within a defended length of shoreline. In addition to their aerial calls, common hippos vocalize under water. Some of the sounds are amphibious and pass through the air and water simultaneously. The pygmy hippo is usually found alone; although pairs occur; the duration of the pair bond is not known. There is no evidence that males are territorial.

Feeding ecology and diet

Hippos are herbivorous, although carnivory through scavenging has been reported in the common hippo on a few occasions. Grass is the principal food of the common hippo,



A pygmy hippopotamus (Hexaprotodon liberiensis) cow with calf. (Photo by Tom Brakefield. Bruce Coleman, Inc. Reproduced by permission.)



Hippopotamuses (Hippopotamus amphibius) protecting their young. (Photo by K & K Ammann. Bruce Coleman, Inc. Reproduced by permission.)



Two young male hippopotamuses (*Hippopotamus amphibius*) play-fight. (Photo by Erwin and Peggy Bauer. Bruce Coleman, Inc. Reproduced by permission.)

while the pygmy hippo has a much wider diet that includes fruits and ferns. Both species feed by nipping off the vegetation with their muscular lips.

Reproductive biology


The common hippo mates in the water as does the pygmy hippo, which also copulates on land. Births occur in the water in both species, although the pygmy hippo sometimes calves on land. Usually, only one calf is produced at a time, though twins do occur at a low rate. Births may take place throughout the year, but there are peaks associated with increased rainfall. Hippopotamuses are polygamous.

Conservation status

The common hippo is placed on Appendix II of CITES and the pygmy hippo on Appendix I. The common hippo is not in immediate danger over much of its range in southern and east Africa, but it is vulnerable to extinction in West Africa. The conservation status of the pygmy hippo is not clear, though the IUCN lists it as Vulnerable.

Significance to humans

The common hippo impinges on human affairs as it is a dangerous animal that also raids crops, particularly rice. The pygmy hippo is not a threat to people, although it does sometimes raid crops. Both species are hunted for meat.



1. Pygmy hippopotamus (Hexaprotodon liberiensis); 2. Common hippopotamus (Hippopotamus amphibius). (Illustration by Joseph E. Trumpey)

Species accounts

Common hippopotamus

Hippopotamus amphibius

TAXONOMY

Hippopotamus amphibius Linnaeus, 1758, Nile River, Egypt. Five subspecies have been described, though it is doubtful that they are valid. No external differences between them have been noted.

OTHER COMMON NAMES

English: River hippopotamus; French: Hippopotame; German: Grossflusspferd; Spanish: Hipopotamo.

PHYSICAL CHARACTERISTICS

The common hippo has a shoulder height of 54-60 in (137-152 cm), length up to 106 in (270 cm), and weighs up to 4,000 lb (1,800 kg). It has a rotund body with disproportionately short legs. The thick purple-brown skin appears hairless, with only a few bristles around the mouth and on the tail, but there is a covering of very fine hairs at low density over the whole of

the body.

The head is large with a wide mouth that opens to a gape of nearly 180°. The number of teeth is slightly reduced in the common hippo to (I2/2, C1/1, P3/3, M3/3) \times 2 = 36, although sometimes the fourth milk premolar is retained in the adult jaw.

DISTRIBUTION

The common hippopotamus occurs in some 35 sub-Saharan countries, but many populations are extremely small, especially in West Africa, where the hippos are fragmented into isolated groups each containing a few dozen at the most. Countries with substantial populations are situated in the eastern and southern parts of the continent of Africa and include Zambia, Democratic Republic of the Congo (Zaire), and Tanzania.

HABITAT

During the day, the hippo is found in shallow freshwater aquatic habitats, which may be rivers, lakes, wallows, or any wetland that keeps the skin moist. Wet mud is suitable, and hippos often occur in wallows that are drying out. At night, the hippo leaves the water to graze in grasslands that may be a mile (1.6 km) or more from its daytime retreat. It reaches the grazing areas by following well-worn trails.

BEHAVIOR

There have been few investigations into the behavior of the hippo as it is a difficult species to study and conclusions about its activities may not be of general applicability. The most detailed study, set in Uganda, reported that although the hippo is highly colonial in the water, it shows little in the way of a social life and is essentially solitary when grazing at night. The only social bond is that between a female and her dependent calves. Males are territorial in the water and maintain mating rights over the females within a defended length of shoreline. It is not a harem system, however, for the females do not necessarily return to the same territory every day. The territory may contain bachelor groups, which are tolerated by the territorial male provided they behave submissively on meeting. Fierce fighting may occur if a bachelor challenges the territory holder and the death of one of the combatants may follow. Hippos are not territorial on land. The spraying of bushes with feces occurs when the hippo vigorously wags its tail while defecating, thus spreading the droppings far and wide. The purpose is not clear but it may have a social function as a dominance display or possibly the deposits may serve to orientate the hippo during its nocturnal wanderings.

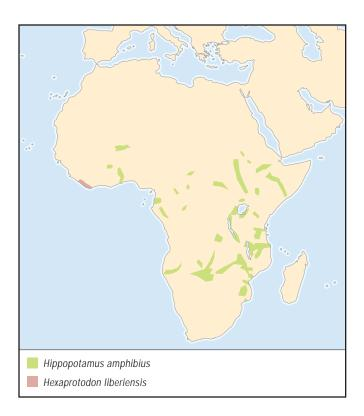
The bellows of hippos are well-known, though their role in communication is not clear. In addition to the aerial sounds, hippos vocalize under water, producing at least three types of call, including tonal whines, pulsed croaks, and clicks, all of which appear to be associated with communication. Some calls are amphibious and pass through the air and water simultaneously.

FEEDING ECOLOGY AND DIET

The common hippopotamus is predominantly a grazer. It plucks the grass with its lips, nipping it off close to the ground thereby creating short-grass patches known as hippo lawns. Relative to its weight, the hippo consumes less food than other herbivores, possibly reflecting its lower metabolic rate. The hippo is able to extend its grazing range in the wet season by making use of temporary wallows for daytime resting thus obviating the need to trek back to permanent water every day. However, it does not feed on aquatic vegetation to any extent. Carnivory, mainly through scavenging, has been reported several times, including a case of cannibalism.

REPRODUCTIVE BIOLOGY

Polygamous. The hippo mates in the water with the female remaining submerged other than when she breaks surface to



breathe. The gestation period of 240 days is short for such a large animal. The female withdraws from the herd before giving birth, which usually takes place in the water. The weight of the neonate is about 110 lb (50 kg). Normally, only one calf is produced at a time, though twins do occur at a low rate, which in Uganda was found to be 0.7%. The sex ratio at birth is 1:1.

Births occur throughout the year on the equator, but there are peaks associated with rainfall, with most births taking place at the beginning of the wet season. Away from the equator, where rainfall is more seasonal, there are some dry season months when there are no births at all.

The duration of lactation is unknown; it is probably of the order of one year. The calf remains with its mother after the second calf is born, but leaves before the onset of puberty, which in Uganda was estimated to be at about 7.5 years of age in the male and nine years in the female.

CONSERVATION STATUS

The common hippo is placed on Appendix II of CITES. It is not in immediate danger over much of its range in southern and east Africa, but the outlook in West Africa is bleak. The total number is low, and the remaining animals are scattered in small groups in which genetic problems resulting from inbreeding may be expected.

SIGNIFICANCE TO HUMANS

The hippo is a dangerous animal that is responsible for numerous human deaths each year, particularly of fishermen. It also raids crops, particularly rice. It is, in turn, hunted for meat and ivory; some of the human deaths occur during attempts to harpoon the animal. The hippo features in African folklore. ◆

Pygmy hippopotamus

Hexaprotodon liberiensis

TAXONOMY

Hippopotamus minor (Morton, 1849), St. Paul's River, Liberia. Two subspecies, *Hexaprotodon liberiensis liberiensis* and *H. l. hes-lopi*, but the latter is most probably extinct.

OTHER COMMON NAMES

French: Hippopotame nain; German: Zwergflusspferd; Spanish: Hipopotamo enano.

PHYSICAL CHARACTERISTICS

Length 5–6 ft (1.5–1.8 m); weight 350–600 lb (159–272 kg). The pygmy hippo is similar to its larger cousin in its general

body shape; its head, however, is proportionately smaller with less protuberant eyes, which, with the ears and nostrils, are not so high on the head. Its limbs and neck are relatively longer, and the back slopes forward instead of being parallel with the ground as in the common hippo. The skin is darker than that of the larger species—a blackish color. The dental formula is $(I2/1, C1/1, P3/3, M3/3) \times 2 = 34$.

DISTRIBUTION

The pygmy hippo is confined to West Africa with Liberia containing the majority of the population. Other countries with pygmy hippos are Guinea, Ivory Coast, and Sierra Leone.

HABITAT

A forest animal that spends the day in or near water, usually a river or stream, which it leaves at night to forage. Some, at least, occupy burrows in the banks of rivers; it is not clear whether the hippo excavates the burrow itself or merely enlarges an existing hole.

BEHAVIOR

Its behavior in the wild is insufficiently known. It is usually found alone, although pairs occur. It is not clear whether the species is monogamous or promiscuous. It follows game trails and spreads its feces with its tail.

FEEDING ECOLOGY AND DIET

Feeds with its lips; its diet is varied, with fruits and ferns figuring prominently. Grass is readily eaten when available.

REPRODUCTIVE BIOLOGY

Polygamous. Copulates either on land or in the water after a consorting period; it is not known how long the pair bond persists. Estimates of the gestation period vary from 188 to 210 days. Births occur in water or on land, and singletons are the rule. Birth weights of 35 calves in Basel Zoo averaged 12.61 lb (5.73 kg). Sexual maturity in zoo specimens occurs between three and five years of age; it is probably later in the wild. The calf does not follow its mother when she is foraging, remaining in hiding and visited at intervals to be suckled.

CONSERVATION STATUS

Listed on Appendix I of CITES, and the IUCN lists it as Vulnerable to extinction, mainly through loss of habitat. It adapts well to captivity and breeds readily so that it could, if necessary, be maintained indefinitely in zoos.

SIGNIFICANCE TO HUMANS

Not normally a threat to human beings, although it is a formidable animal and can cause injury to hunters. It occasionally raids crops. It is the subject of much folklore. \blacklozenge

Resources

Periodicals

- Barklow, W. E. "Some Underwater Sounds of the Hippopotamus (*Hippopotamus amphibius*)." *Marine and Freshwater Behavioral Physiology* 29 (1997): 237–249.
- Coryndon, S. C. "The Taxonomy and Nomenclature of the Hippopotamidae (Mammalia, Ardiodactyla) and a Description of Two New Fossil Species." *Proceedings of the Koninklijke Nederlandse Akademie Wetenschappen Series B* 80 (1977): 61–88.

- Gansberger, K., and G. Forstenpointer. "On the Existence of a Gall Bladder in the Hippopotamus." *Wiener Tieraerztliche Monatsschrift* 82 (1995): 157–158.
- Hasegawa, M., and J. Adachi. "Phylogenetic Position of Cetaceans Relative to Artiodactyls—Reanalysis of Mitochondrial and Nuclear Sequencies." *Molecular Biology* and Evolution 13 (1996): 710–713.
- Houtekamer, J. L., and P. Y. Sondaar. "Osteology of the Forelimb of the Pleistocene Dwarf Hippopotamus from

Resources

Cyprus with Special Reference to Phylogeny and Function." Proceedings of the Koninklijke Nederlandse Akademie Wetenschappen Series B 82 (1979): 411–448.

- Irwin, D. M., and U. Amason. "Cytochrome b Gene of Marine Mammals: Phylogeny and Evolution." *Journal of Mammalian Evolution* 2 (1994): 37–55.
- Klingel, H. "The Social Organisation and Behaviour of *Hippopotamus amphibius.*" *African Wildlife: Research and Management, International Council of Scientific Unions* (1991): 73–75.
- Lang, E. M., M. vK. Hentschel, and W. Bulow. "Zwergflusspferde (Gattung *Choeropsis*)." *Grzimeks Enzyklopädie: Saugetiere* (1988): 62–64.

- Laws, R. M., and G. Clough. "Observations on Reproduction in the Hippopotamus *Hippopotamus amphibius* Linn." *Symposia* of the Zoological Society of London 15 (1966): 117–140.
- Montegelard, C., S. Ducrocq, and E. Douzery. "What is a Suiform (Artiodactyla)? Contribution of Cranioskeletal and Mitochondrial DNA Data." *Molecular Phylogenetics and Evolution* 9 (1998): 528–532.
- Randi, E., V. Lucchini, and C. H. Diong. "Evolutionary Genetics of the Suiformes as Reconstructed Using mtDNA Sequencing." *Journal of Mammalian Evolution* 3 (1996): 163–194.

Stewart K. Eltringham, PhD

Camels, guanacos, llamas, alpacas, and vicuñas (Camelidae)

Class Mammalia Order Artiodactyla Suborder Tylopoda Family Camelidae

Thumbnail description

Medium- to large-sized mammals with a long and thin neck, small head, and a slender snout with a cleft upper lip; they bend their legs beneath the body and rest on the stomach, the toes bear nails rather than hooves, and there are no hornlike structures on their low and elongated skull

Size

Bactrian and dromedary camels: average height 6–7.5 ft (183–229 cm); 1,000–1,800 lb (454–816 kg); vicuñas, guanacos, llamas, and alpacas: average height 3–4.3 ft (90–130 cm); 88.8–265.5 lb (40–120 kg)

Number of genera, species

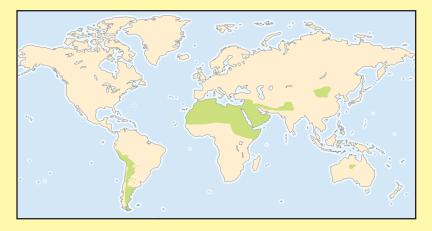
3 genera; 6 species

Habitat

Semiarid to arid plains, grasslands, and deserts

Conservation status

Critically Endangered: 1 species; Vulnerable: 2 species



Distribution

Bactrian camels and dromedaries found in the arid plains and hills of Africa, Asia, and Australia; vicuñas, guanacos, llamas and alpacas located in the Andean high plateau and the arid plains of western and southern South America

Evolution and systematics

The family Camelidae originated in North America during the Eocene period, 45 million years ago. At the end of this period, camelids migrated to Africa and Asia through the Bering Strait, where after successive changes they evolved into the Camelini tribe, which includes the Bactrian, or twohumped camel, and the dromedary, or one-humped camel. The population also spread into South America through the Panama Isthmus, where it evolved into the Lamini tribe that gave way to the species now known as vicuña, guanaco, llama, and alpaca.

The camelidae family developed in North America from the late Eocene to the late Pleistocene, while in Europe it was present from the mid Pliocene to the Pleistocene. After many migrations and transformations, camelids became extinct in both. Members of the family are still present, however, in North Africa, where the family has developed from the late Pliocene until Recent in Asia, which it inhabits since the mid Pliocene until Recent, and in South America, where it has developed since the Pleistocene until Recent. There are currently six camelid species throughout these regions.

Two species belong to the genus *Camelus (Camelus bactrianus* and *Camelus dromedarius*); and three species to the genus *Lama (Lama guanicoe, Lama glama*, and *Lama pacos)*. Only one species belongs to the genus *Vicugna (Vicugna vicugna)*. Some authors place *Camelus* under the species *Camelus ferus bactrianus* and *Camelus ferus dromedarius*, but this taxonomic classification is no longer in use. Both species of the genus *Camelus* have been domesticated. Although there is still some controversy among several authors regarding when domestication started, it is estimated that it began some 6,000 or 5,000 years ago. The only known wild ancestor of *Camelus bactrianus* is a very small population found in the western Gobi Desert. However, taxonomists still hold the same genus and species for both wild and domestic populations in all its range. No wild ancestor is known for *Camelus dromedarius*.

The members of the Camelidae family found in South America include the wild guanaco (*Lama guanicoe*) and vicuña (*Vicugna vicugna*) as well as the domestic llama (*Lama glama*) and alpaca (*Lama pacos*). The origins of the alpaca are somewhat confusing, mainly due to a high level of hybridization and the lack of genetic analyses. However, recently, Kadwell et al. confirmed through mitochondrial and microsatellite DNA analysis that vicuña is the wild ancestor of alpaca. Therefore, this domestic species should be reclassified as *Vicugna pacos*. According to Kadwell et al., the domestication of this South American camelid began approximately some 7,000 to 6,000 years ago.

A similar situation occurred with the llama, which originated from the domestication of the guanaco, according to



The Ilama's (*Lama glama*) main use for humans today is for its wool. (Photo by © Corbis Images/PictureQuest. Reproduced by permission.)

osteological remains from Andean archaeological sites approximately 6,000 years old.

Physical characteristics

There is a great difference in size between the genus *Camelus* in Africa and Asia, and *Lama* and *Vicugna* in South America. However, all three genera are characterized by a long and thin neck, a small head, and a slender snout with a cleft upper lip. Their mouths are tough, in order to allow them to eat thick grasses and thorny desert plants without hurting themselves.

The skull is long and elongated, and there are no horns or antlers. The usual dental formula in *Camelus* is: (I1/3, C1/1, P3/2, M3/3) \times 2 = 34. In *Lama* and *Vicugna*, it is: (I1/3, C1/1, P2/1, M3/3) \times 2 = 30. However, there is some variation depending on their age. The premaxilary bones of the skull bear the full number of upper incisors in the young, but only the outer incisors in the adult.

The hind part of the body is contracted and all of their limbs are long. The forelimbs have naked callosities in the



A vicuña (*Lama vicugna*) in Altiplano, Peru. (Photo by Sullivan & Rogers. Bruce Coleman, Inc. Reproduced by permission.)

guanaco, and prominent kneepads are present in *Camelus*, since they bend their legs beneath the body and rest on the stomach. In *Vicugna*, the knee joint is low in position, because of the long femur and its vertical placement. All camelids run with a swinging stride, as the front and hind legs move in unison on each side of the body.

Each foot has only two digits (the third and fourth). The proximal digital bones are expanded apart from the center. The other digital bones are small, not flattened on the inner surface, and not encased in hooves, bearing nails on the upper surface only. The digits are spread nearly flat on the ground. The feet are broad in *Camelus* and slender in *Lama* and *Vicugna*.

Both *Camelus* species have humps that help them survive in the desert, since they serve to store fat as a source of energy in times of need. When they are well fed, the hump is erect and plump, but when they do not have adequate food, the hump shrinks and often leans to one side. Dromedaries have only one hump, while Bactrian camels have two.

All Camelidae species have thick coats to protect them from the cold, but only the species of the genus *Camelus* shed



A Bactrian camel (*Camelus bactrianus*) yawning in the Gobi Desert. This species of camel is endangered in the wild. (Photo by Erwin and Peggy Bauer. Bruce Coleman, Inc. Reproduced by permission.)

their hair when temperatures rise. Both Bactrians and dromedaries have special muscles that allow them to close their nostrils and lips tightly for long periods, in order to avoid breathing large amounts of sand or snow.

Distribution

Camelidae are found in the wild since ancient times, from the Arabian Peninsula to Mongolia and in western and southern South America. There has been a drastic reduction in the range of wild camelids, but domesticated members of the family have spread over much of the world.

The distribution of the wild Bactrian camel (*Camelus bactrianus*) in historic times extended from about the great bend of the Yellow River at 110°E westward across the deserts of southern Mongolia and northwestern China to central Kaza-khstan. Populations of wild Bactrians are currently restricted to three reduced areas in Mongolia and China: the Taklimakan Desert, the deserts surrounding Lop Nur, and the region in and around Great Gobi Strict Protected Area.

The domesticated dromedary (*Camelus dromedarius*) is mainly found in the Sahara Desert, but its presence is also common in arid regions of the Middle East through northern India. In central Australia, there is a population composed of individuals that were introduced into the dry and arid regions and live in feral state.

The vicuña is distributed throughout the southern Andes of South America. In Peru, it is found in the Ancash, Ayacucho, and Arequipa Departments. In Chile, the species is located in the Tarapaca, Antofagasta, and Atacama regions. In Bolivia, vicuñas inhabit the La Paz, Oruro, Potosi, and Tarija Departments. In Argentina, the species is found in the San Juan, La Rioja, Catamarca, Salta, and Jujuy Provinces.

The llama is distributed in Argentina from the northeast, southward through the Pampa, to as far as Tierra del Fuego. In Chile, the species is irregularly distributed in the northern regions of Tarapaca, Copiapo, and La Serena, and the cen-



Guanacos (*Lama guanicoe*) grazing in Chile. (Photo by Frank Krahmer. Bruce Coleman, Inc, Reproduced by permission.)

tral O'Higgins region. However, the largest population is found in the southernmost areas of the Magallanes region. In Peru, the population is represented by small numbers in the departments of La Libertad, Arequipa, and Ayacucho. In Bolivia, individuals are located on the Mochara Range and in the Chaco region. In Paraguay, a small population is found in the northern section of the boreal Chaco in the Paulo Lagerenza area.

Alpacas and llamas are found throughout the southern Andes of South America, where they are kept in herds by the Andean local people. A significant number of both alpacas and llamas has been taken to the United States and Australia to be traded as pets.

Habitat

Wild camelids inhabit desert and semi-arid environments covered by sparse vegetation, some drought-resistant shrubs, and with a rigorous climate presenting a long dry season and a short rainy season.



Dromedary camels (*Camelus dromedarius*) drink from a stream in Tunisia. (Photo by Raymond Tercafs. Bruce Coleman, Inc. Reproduced by permission.)



Guanaco (Lama guanicoe) mother and young. (Photo by Wolfgang Bayer. Bruce Coleman, Inc. Reproduced by permission.)

The habitat of wild Bactrians is located in the arid continental areas in the temperate zone, where summer is hot and winter is severely cold, with large daily differences in temperature. Annual precipitation is less than 3.9 in (100 mm), and most of the distribution area presents aridity.

The dromedary inhabits desert environments where thorny plants, dry grasses, and saltbush are found.

The guanaco inhabits both warm and cold grasslands and shrublands, from sea level to approximately 13,120 ft (4,000 m). In some areas, the species inhabits forests during the winter.

The vicuña is more specific in its habitat and only occupies the grasslands of the Andes above 11,482 ft (3,500 m).

Behavior

All species are diurnal, adapted to harsh climates, and may spit, or occasionally kick, when threatened.

In the Gobi desert wild herds of Bactrians move widely in search of water. The animals tend to concentrate in and around the mountain areas where there are springs and snow on the slopes, which can provide the only moisture in winter. They also move to areas where a local shower has created a green spot. During October and November, large concentrations of Bactrians occur near the mountains. Most of them gather in herds of up to 30 individuals, while a few individuals of both sexes remain solitary.

In the Sahara, the domestic dromedary is left on its own for four or five months each year, coinciding with the mating season. The dromedaries form three types of herds during that time: bachelor males; adult females with their newborns; and up to 30 adult females, along with their one- and two-yearold offspring, each group led by a single adult male. Rival males that approach one another first employ dominance displays, including defacating, urinating, and slapping their tails on their backs. If neither male retreats from the display, the two animals fight by biting and thrashing with their forefeet.

The vicuña is a social animal. Territorial males maintain family groups consisting of the male adult and subadults, females, and young less than one year old. Adult males without territories form non-reproductive groups. Membership in these groups is limited to subadult males one to four years old, which have been expelled from their family groups, and of aging males, which have lost their territories.

There are three social groups in guanaco populations: family groups, male groups, and solitary males. Family groups consist of an adult male and one or several females with their



Mother vicuña (*Lama vicugna*) feeding a one-month-old baby in Pampa Galeras National Reserve, Peru. (Photo by Animals Animals ©Mark Jones. Reproduced by permission.)

year's offspring; young females may also be present. The number of animals found in this group may vary from a minimum of two to a maximum of 30 members. Male groups are entirely formed by males, both young and adult, whose number may amount to 50 individuals, but usually ranges from 5–20 animals. Solitary males are physically and sexually mature males prepared to form a family group and control a territory, or old, sick, or wounded males.

Alpaca and llama are raised as domestic stock and, as such, have lost their sense of social structure.

Feeding ecology and diet

Camelidae are grazers that feed on many kinds of grass and need very little water. They thrive on salty plants that are rejected by other grazing animals and need to eat halophytes, because although they are adapted for conservation of water, and since they hardly sweat or urinate, they will lose weight and strength if they go for long periods without drinking water. Dromedaries and guanacos have been seen drinking salty water, which no other animal could tolerate.

Both *Camelus* species eat practically any vegetation that grows in the desert or semiarid regions and are able to convert thorny desert shrubs and salty plants into highly nutritious food. They do not chew their food completely before swallowing it. After eating, they bring up the partly digested food, and then they re-chew it, swallow it again, and digest it.

Contrary to what is commonly believed, there is no evidence that *Camelus* store water in the stomach or in the humps. Humps are really masses of fat that nourish the animals when food is scarce. With this energy supply on their backs, they can go several days without eating. Both camel species can store up to 80 lb (36 kg) of fat in their humps. As camels use this fat, their humps shrink.

Reproductive biology

Females of the genus *Camelus* give birth to only one offspring after approximately 12–13 months of pregnancy. The newborn can stand shortly after its birth and can walk within a few hours. It stays with its mother until it is almost two years old, but it is not full-grown until the age of five.

Females of the genera *Lama* and *Vicugna* give birth to a single young after a gestation period of approximately 11 months. The offspring stay with their mothers until they are about one year old.

Because of their long gestation period and the high mortality rate of their newborns, females of all Camelidae species have an early estrous period that begins approximately one or two weeks after giving birth. Guanacos are polygamous, but the mating system for domesticated species is not well known.

Conservation status

The population of wild Bactrian camels has been reduced in Mongolia since the 1960s, due to heavy hunting and competition with domestic animals for water and grasses. This species is currently classified as Critically Endangered by the IUCN Red List.

Vicuña has shown a remarkable recuperation since its precarious existence during the 1960s, and guanaco shows the



A Ilama (*Llama glama*) herd in Lake Titicaca, Bolivia. (Photo by Norman Tomalin. Bruce Coleman, Inc. Reproduced by permission.)



Guanaco (*Lama guanicoe*) spitting at young in Patagonia, Chile. (Photo by Animals Animals ©Birgit Koch. Reproduced by permission.)

most stable population of all wild camelids. At present, the IUCN Red List has placed both species in the Vulnerable category.

Domestic Bactrian camel, dromedary, alpaca, and llama are not given a conservation status because they are grazing domestic animals, and unlikely to need protection.

Significance to humans

Camelids have been used for transportation as well as to obtain meat and fiber for clothes since approximately 7,000–6,000 years ago until today. Ancient civilizations in the Arabian Peninsula, Mongolia, and the South American Andes flourished thanks to these animals.

It is estimated that both bactrian and dromedary were domesticated at approximately the same time, some 6,000 years ago, in Mongolia and Arabia. This brought about an increase in trade that linked the Indus Valley civilization with Mesopotamian city-states along the Tigris and Euphrates rivers and even reached the waters of the Indian Ocean.

Human populations living in the hot deserts of North Africa and Asia have especially benefited from these species, using them to travel in caravans, since they may travel about 100 mi (161 km) without water and keep up a steady pace despite the heavy burdens they carry. Some desert peoples measure wealth by the number of camels a person owns. These species also provide their owners with food, clothing, and fuel. *Camelus* milk is thick and rich, and people sometimes eat camel meat. The fat contained in their humps can be melted and used for cooking. Also, when the animals shed their coats,

their owners gather up the woolly hair and weave it into clothing, blankets, and tents.

Llama and alpaca domestication began thousands of years ago before the Inca Empire. Nevertheless, detailed knowledge of llama and alpaca breeding and pastoralism is available only from the Inca period, when the ownership of these animals was a symbol of wealth. Therefore, herds were owned by the state, the priests, the community, and certain individuals. The animals that were part of community herds pastured freely and mingled. To identify their owner, they were marked with a piece of wool tied to their ears, a practice that still exists today in the Andes.


Pastoralism specialists, who constituted a well-identified social level, controlled the herds belonging to the state and the priests and concentrated on the reproduction of animals of certain colors, which were later sacrificed to specific deities.

Unlike the llama and alpaca, the use of vicuña was limited to specific ritual practices. This restriction was very strict in the Inca Empire, therefore specialists improved upon a method of capturing animals, which had been used long before the Empire. This method was known as *chaku*, and consisted in rounding up the vicuñas toward the end of ravines or mountain slopes where there were stone corrals with enough space to capture a large number of animals without injuring them. Several hundred people participated in this ancestral management technique. After the animals were captured, they were sheared. Only a few were sacrificed in rituals, and the rest were set free to be used later on.

The guanaco's wide distribution allowed its existence without domestication. Many cultures in the southernmost areas of South America benefited from this species to obtain meat for food, hides for clothing and shelter, bezoar stones for medical purposes, fibers for sewing, domesticated juveniles for entertainment, a stimulus for the creation of myths, and several words to designate age, sex, color, etc.



An alpaca (*Llama pacos*) herd in Peru. (Photo by G. Gualco/F. Lane. Bruce Coleman, Inc. Reproduced by permission.)



1. Llama (Lama glama); 2. Dromedary camel (Camelus dromedarius); 3. Guanaco (Lama guanicoe); 4. Vicuña (Vicugna vicugna); 5. Alpaca (Lama pacos); 6. Bactrian camel (Camelus bactrianus). (Illustration by Joseph E. Trumpey)

Species accounts

Bactrian camel

Camelus bactrianus

TAXONOMY

Camelus bactrianus Linnaeus, 1758, Uzbekistan. No subspecies known.

OTHER COMMON NAMES

English: Two-humped camel; French: Chameau; German: Kamel; Spanish: Camello.

PHYSICAL CHARACTERISTICS

Measure an average of 7 ft (213 cm) tall at the hump and weigh about 1,800 lb (816 kg). The wild Bactrian camel has a sandy, gray-brown coat, rather than the predominately dark brown coat like that of the domestic Bactrian. Its body is small and slender, rather than large and bulky like that of the domestic Bactrian camel. The two humps of the wild Bactrian camel are small and pyramid-shaped, with a round base and a pointed end, while the two humps of the domestic Bactrian are distinctively large and irregular. Both Bactrians have very tough feet, especially adapted for crossing the rocky deserts of Asia.

DISTRIBUTION

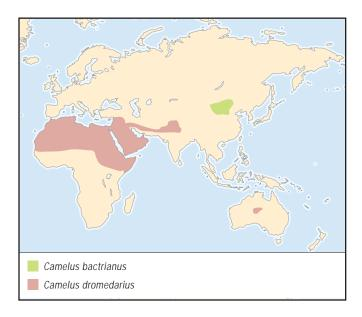
Wild populations are restricted to three small areas in the Gobi desert of southwestern Mongolia and northwestern China. In contrast, the domestic Bactrian is widely bred in Mongolia and China.

HABITAT

Lives in arid plains and hills where there are scattered water sources and scarce vegetation. In these environments, temperatures may reach 100°F (38°C) in summer and -20°F (-30°C) in winter.

BEHAVIOR

Wild herds concentrate near mountains because it is where most springs are found, and snow on the slopes may at times be the only moisture available in winter.



FEEDING ECOLOGY AND DIET

Consists of shrubs, grasses, and forbs. In winter, these plants provide enough moisture for bactrians to go without drinking for several weeks, although a thirsty individual can consume up to 30 gal (114 l) of water in just 10 minutes.

REPRODUCTIVE BIOLOGY

May be polygamous. Female Bactrians give birth at five years old. With a gestation period of approximately 406 days, the birth rate is two years between births and these usually take place during March and early April. Newborns can walk after two hours and can follow their mothers after 24 hours, but they reach independence when they are one year old. Life expectancy varies from 35–40 years.

CONSERVATION STATUS

Wild Bactrians are considered Critically Endangered, according to the IUCN Red List. The main threats it faces are heavy hunting and competition with domestic animals for water and pasture, as well as hybridization with domestic Bactrian stock. It is estimated that no more than 350 wild Bactrians survive in the Gobi desert. On the contrary, the domestic Bactrian has an estimated population of 2.5 million in Central Asia.

SIGNIFICANCE TO HUMANS

Starting some 6,000 years ago, people in Mongolia began using the Bactrian camel to transport themselves and to carry burdens, as well as a source for food, clothing, and fuel. \blacklozenge

Dromedary camel

Camelus dromedarius

TAXONOMY

Camelus dromedarius Linnaeus, 1758, Africa. No subspecies known.

OTHER COMMON NAMES

English: Arabian camel; French: Dromedaire; German: Dromedar; Spanish: Dromedario.

PHYSICAL CHARACTERISTICS

Stands 7 ft (213 cm) tall at the hump and weighs 1,600 lb (726 kg). The neck is long and curved, and they have a deep-narrow chest and a single hump. Their broad and thickly padded feet are especially adapted for traveling on sand. The hair is longer on the throat, shoulders, and hump area, and its color is usually caramel brown or sandy brown, although shades can range from almost black to nearly white. Its coating helps to block out the heat of the sun.

DISTRIBUTION

Found in arid regions of the Middle East through northern India, and arid regions in Africa, particularly the Sahara Desert. Introduced into Australia.

HABITAT

Desert environments with a long dry season and a short rainy season, where temperatures often rise above 120°F (49°C).

BEHAVIOR

Form a family group of usually two to 20 individuals, including one dominant male, females, juveniles and young. Males have an inflatable soft palate that they use to attract females. The dominant male prevents contact between females and competitor males by driving them away. Confrontations consist in pushing each other with their whole body or lowered neck and head, snapping each other without biting, and occasionally spitting when they are hurt or excited.

FEEDING ECOLOGY AND DIET

Feed on thorny plants, dry grasses, and saltbush that grow in the desert, primarily browsing with shrubs and forbs that account for up to 70% of their diet. When foraging, they tend to spread over large areas and select only a few leaves from each plant to reduce the stress on the plant communities and ease competition with other region herbivores. They need six to eight times as much salt as other animals to absorb and store water, which they obtain mostly from halophytes. Since they do not easily sweat, they lose the moisture in their bodies slowly.

REPRODUCTIVE BIOLOGY

May be polygamous. Females reach sexual maturity at age three, while males do so at age six. Seasonal breeders in winter, though sometimes overlaps with the rainy season, depending on the group's geographic location. The gestation period can last up to 15 months.

CONSERVATION STATUS

Since the dromedary is domesticated, it has no special status in conservation. There are approximately 14 million dromedaries in its entire range of distribution.

SIGNIFICANCE TO HUMANS

Tribal peoples of the Arabian Peninsula hunted the native onehumped dromedaries for thousands of years, and started to use them mainly to carry people and things. It is also a source of milk, meat, wool, leather, and fuel from dried manure. Thus, it has become a key element for the survival of human populations in the seemingly inhabitable desert. ◆

Vicuña

Vicugna vicugna

TAXONOMY

Vicugna vicugna (Molina, 1782), Chile. One subspecies.

OTHER COMMON NAMES

French: Vigogne; German: Vikunja; Spanish: Vicuña.

PHYSICAL CHARACTERISTICS

Average height of 3 ft (90 cm) at the shoulder and weighs 99.2 lb (45 kg). Has a slender body, with a relatively long neck. The fur on the chest is long, of an off-white color, which serves to protect the animal when it is resting on the ground. The neck, back, and sides are a light brown color. The ventral and inner thigh surfaces are white. The head is relatively small, with prominent ears and eyes; the lower lip has a central crevice. The lower incisors of vicuña are unique among the Artio-dactyla, because they are always growing and have the enamel on only one side. Sometimes, the canines are absent in the lower jaw. The front premolars are simple and usually separated from the other cheek teeth.

DISTRIBUTION

In the Andes of Peru, Bolivia, Chile, and Argentina.

HABITAT

Inhabits semiarid grasslands and plains at elevations ranging 11,480–18,860 ft (3,500–5,750 m) in the Andes.



BEHAVIOR

Territorial males maintain family groups consisting of the male adult and subadults, females, and young less than one year of age. Adult males without territories form non-reproductive groups, composed of subadult males from one to four years of age that have been expelled from their family groups and of aging males that have lost their territories. Establishes and defends a year-round feeding territory and a separate sleeping territory.

FEEDING ECOLOGY AND DIET

A grazer; its diet consists of almost all perennial grasses.

REPRODUCTIVE BIOLOGY

May be polygamous. Mating occurs in March and April, and births take place in February and March. The gestation period lasts 330–350 days, and a single young weighs 8.8–13.2 lb (4–6 kg) at birth. The young can stand and walk 15 minutes after being born. Most females mate at about two years, and some are reproductive until 19 years old.

CONSERVATION STATUS

The entire population remains Vulnerable, according to the IUCN Red List. Certain populations are on the CITES Convention, with the provision that only cloth woven from the sheared wool of a live vicuña may be traded. Otherwise, the vicuña is on Appendix I of the CITES Convention.

SIGNIFICANCE TO HUMANS

Vicuña produces one the finest wools in the world. Today, vicuña fiber is preferred for weaving fine cloaks and the cloths obtained from it are expensive in the international markets. At present, Peru and Chile have sustainable use programs based in the capturing, shearing, and release of these wild animals.

However, this sustainable use is allowed only on those populations placed in Appendix II of the CITES Convention. \blacklozenge

Guanaco

Lama guanicoe

TAXONOMY

Lama guanicoe (Müller, 1776), Chile. Three subspecies.

OTHER COMMON NAMES

French: Guanaco; German: Guanako; Spanish: Guanaco.

PHYSICAL CHARACTERISTICS

Average height of 3.7 ft (112 cm) and weighs 330.6 lb (150 kg); 5 ft (150 cm) long, including head and body; tail 9.8 in (25 cm) long. Slender body, with a relatively short wooly pelage that is a light brown with blackish tones on the head, while the area around the lips is whitish, as are the edge of the ears, the lower part of the body, and the inner side of the legs. The feet are brown, and there is a collar of white hair at the lower part of the neck.

DISTRIBUTION

Found throughout most of Argentina, the high Andes of Peru, and northeastern and southern latitudes of Chile; a small population is restricted to the Chaco region of Bolivia and Paraguay.

HABITAT

Grasslands and shrublands from sea level to over 11,482 ft (3,500 m). In southern latitudes, inhabits forests during the winter.

BEHAVIOR

Forms family groups of two to 30 individuals, consisting of an adult dominant male and females with their year's offspring. Young females may also be present. The dominant male defends the territory from other males. Males groups are made up of young and adult males whose number may amount to 50 individuals. Solitary males are physically and sexually mature males prepared to form a territory. Neither male groups nor solitary males are tolerated in family group areas and are violently expelled, so they are forced to cover a wider range in search of food.

FEEDING ECOLOGY AND DIET

Feeds on grasses, shrubs, epiphyte plants, lichens, fungi, and particularly halophyte plants.

REPRODUCTIVE BIOLOGY

Polygamous. Females reach sexual maturity when they are one year old, while males are sexually mature when they reach three to four years of age. After a gestation period that lasts 320–340 days, a single young is born, weighing 17.6–26.4 lb (8–12 kg). Conception generally takes place a week after the female has given birth. Within a month of age, the young starts grazing and is nursed by its mother until it is six to eight months old.

CONSERVATION STATUS

All populations remain Vulnerable, according to the IUCN Red List, and are on Appendix II of the CITES Convention. At present, there are more than 600,000 guanacos throughout its range of distribution.

SIGNIFICANCE TO HUMANS

Indigenous cultures in the southernmost areas of South Amer-



ica traditionally benefited from this species, obtaining meat for food, hides for clothing and shelter, bezoar stones for medical purposes, fibers for sewing, and domesticated juveniles for entertainment. At present, a commercial value is being assigned only to the pelts of young and adult hides. This commercial use is regulated in the CITES Convention. The three subspecies of guanaco are listed as Vulnerable or Endangered by the IUCN.◆

Alpaca

Lama pacos

TAXONOMY

Lama pacos (Linnaeus, 1758), Peru.

OTHER COMMON NAMES

French: Alpaga; German: Alpaka; Spanish: Alpaca.

PHYSICAL CHARACTERISTICS

Reaches 3 ft (90 cm) high and weighs 154.3 lb (70 kg). Has a small head, short ears with thin points, and a very long neck. The entire body, except the face and legs, is covered by long, thick, and soft wool. The legs are short and the hair can extend on the head, forming a tuft that, in males, covers the eyes. It presents a uniform color, generally dark chocolate or almost black.

DISTRIBUTION

Found in the Andes of Peru, Bolivia, and Chile at elevations ranging 9,840–15,750 ft (3,000–4,800 m). The largest populations are located in Peru.

Humid places of the Andean high plateaus or Altiplano known as *bofedales*, where tender grass can grow.

BEHAVIOR

Docile and gregarious, and show no social behavior.

FEEDING ECOLOGY AND DIET

Tender grasses.

REPRODUCTIVE BIOLOGY

Female alpacas reach maturity when they are two years old, while males do so when they are three years of age. One male usually copulates with 10 females, and the gestation period lasts 342–345 days.

CONSERVATION STATUS

Because it is domesticated, it has not been classified in any special conservation status. There are approximately 3.5 million alpacas throughout its entire geographic range.

SIGNIFICANCE TO HUMANS

Since before the arrival of the Incas, inhabitants of the High Andes have benefited from the alpaca's fine wool, hide, meat, and dung, which is used as fuel. During the Inca Empire, the species was bred specifically to utilize its soft fiber for fine textiles, and there was a great emphasis on the quality of the yarns, the fibers being carefully selected. Today, it is raised to provide fine wool that is commercialized on a large scale, especially in Peru and Bolivia. Most of the Andean people prefer alpaca meat to that of the llama. The dung is an important source of fuel in areas where there are no trees to supply wood. ◆

Llama

Lama glama

TAXONOMY Lama glama (Linnaeus, 1758), Peru.

Resources

Books

- Bonavia, D. Los Camélidos Sudamericanos (Una introducción a su estudio). Lima, Peru: IFEA, UCH, Conservation International. 1996.
- Gilmore, R. Fauna and Ethnozoology of South America. Handbook of South American Indian. Washington, DC: Smithsonian Institution, 1955.
- Schaller, G. B. *Wildlife of the Tibetan Steppe*. Chicago: University of Chicago Press, 1998.
- Tan, B. J. Into the Wild—The Rare and Endangered Species of China. Beijing, China: New World Press, 1996.
- Torres, H. South American Camelids. An Action Plan for their Conservation. Gland, Switzerland: IUCN, 1992.

—. Distribution and Conservation of the Guanaco. Cambridge, Cambridge, UK: University Press, 1985. French: Lama; German: Lama; Spanish: Llama.

PHYSICAL CHARACTERISTICS

Average height 3.8 ft (115 cm) and weighs 308.6 lb (140 kg). Its legs are long, and it also has inwardly curved tips of the ears. Presents a reddish brown color that is almost uniform over its entire body, with the face, ears, and legs tainted black, though they can also be black, white, or of mixed coloring.

DISTRIBUTION

Found in Bolivia, Peru, Argentina, Chile, and also in Ecuador and Colombia from 7,550–13,120 ft (2,300–4,000 m).

HABITAT

Lives in high, arid environments formed by grasses.

BEHAVIOR

Herds of up to 100 animals are driven by herders to grasslands every day.

FEEDING ECOLOGY AND DIET

Feeds on grasses and halophyte plants.

REPRODUCTIVE BIOLOGY

May be polygamous. Females become fertile when they reach between two and three years of age. One male can copulate with up to 30 females. The gestation period lasts an average of 11 months.

CONSERVATION STATUS

Since the llama is domesticated, it has not been classified with any special conservation status. There are approximately 2.5 million llamas throughout its entire geographic distribution.

SIGNIFICANCE TO HUMANS

Llama fiber is used to manufacture ropes and packing bags, the skin to produce leather goods, and the bones to make instruments for looms. The bezoaric stones, the fets, the blood, the fat, etc., are necessary elements in rituals to ensure the fertility and well being of the herds. The llama is an important source of meat, which may be consumed either fresh or salted and dried in the sun, a form known as *charqui* (jerky).

Periodicals

- Afshar, A. "Camels at Persepolis." *Antiquity* LII (November 1978).
- Kadwell, M., et al. "Genetic Analysis Reveals the Wild Ancestors of the Llama and the Alpaca." *The Royal Society Journal* 268 (2001): 2575–2584.
- Wheeler, J., A. Russel, and H. Reden. "Llamas and Alpacas: Pre-conquest Breeds and Post-conquest Hybrids." *Journal of Archaeological Science* 22 (1995): 833–840.
- Zarius, J. "The Camel in Ancient Arabia: A Further Note." Antiquity LII (March 1978).

Hernán Torres, PbD



Class Mammalia Order Artiodactyla Suborder Ruminantia Family Tragulidae

Thumbnail description

The most ancient living representatives of early ruminants; rabbit-sized ungulates, among the smallest of the even-toed ruminants; resembles a diminutive hornless deer; slender legs, stocky body, and arching back; reddish brown to brown pelage (coat) may be striped or spotted

Size

Head and body length: 17-19 in (44-85 cm); weight 4.4-29 lb (2-13 kg)

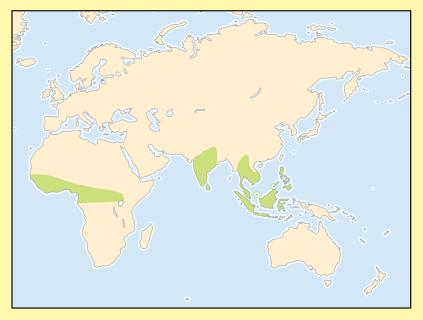
Number of genera, species

2 genera; 4 species

Habitat

Rainforests, secondary forests, and mangrove forests and thickets

Conservation status Data Deficient: 1 species



Distribution

Genus *Hyemoschus* (true chevrotain) indigenous to eastern Africa; genus *Tragulus* (mouse deer) indigenous to south and southeastern Asia

Evolution and systematics

Chevrotains (genera *Hyemoschus* and *Tragulus*) are regarded as living fossils, the most ancient living representatives of early ruminants. Traditional classifications place the family Tragulidae between non-ruminating ungulates such as pigs and hippos and ruminating artiodactyls like deer antelope and cattle. Two genera are recognized: true chevrotain is represented by one species in Africa (*Hyemoschus aquaticus*); the mouse deer by three species in Asia (*Tragulus napu*, *T. javanicus*, and *T. meminna*).

Throughout the Eocene, some 54–38 million years ago (mya), Artiodactyls radiated into diverse families. Today's chevrotains are descendants of early Tragulids (*Archaeotraguludus krabiensis*) that appeared in Eocene. Based on fossil records, chevrotains similar to modern species did not appear until the Miocene (beginning 15 mya).

Like all ruminant artiodactyls, chevrotains evolved features that are adaptive for life on open grasslands. Global climate changes during the Miocene resulted in widespread cooling and drying, leading to the transition of many forest habitats to extensive grasslands. Ruminants such as chevrotains evolved specialized digestive systems and dentition that enabled them to use the nutrients in grasses and leaves—nutrients not available to non-ruminants that lack the ability to breakdown/ digest cellulose and silica in the grasses and leaves. The multichambered ruminant gut is capable of digesting/breaking down cellulose and silica that are indigestible for non-ruminant mammals.

However, chevrotain feeding patterns and stomach structure differ from those of larger ruminants. Although they eat plants, chevrotains and other small ungulates tend to be more selective feeders than their larger grazing and browsing cousins. Since they do not need to gather large quantities of food daily, they can afford the time to carefully pick more digestible leaves, shoots, flowers, and fruits. Like all ungulates, they have a multi-chambered stomach in which the first two chambers, named the rumen and reticulum, mainly function as microbial fermentation vats for cellulose-rich plant cellwall material that their own enzymes cannot breakdown. But, because more of their food is easy to digest, relative to the diet of the larger ruminants, their multi-chambered stomach structure permits easy-to-digest material to slip past the rumen and reticulum through a special groove and proceed directly into their conventional stomach, called the abomasum. In chevrotains, the chamber that connects the first two chambers to the abomasum, called the omasum, is absent.

A second adaptation that permits artiodactyls to thrive on grasslands is the evolution of molar teeth with crescentshaped ridges (selenodont molar teeth) for more efficient grinding of plants. Like all Artiodactyl ruminants, chevrotains lack incisors and canines in the upper jaw as well. Their dentition resembles that of higher ruminants.



A water chevrotain (*Hyemoschus aquaticus*) resting among the vegetation. (Photo by Devez-CNRS/Jacana/Photo Researchers, Inc. Reproduced by permission.)

Modern-day chevrotains share many features with ancestral primitive ruminants. These small animals never developed antlers or horns. Instead, they grow tusk-like upper canines that are used by males in interspecific combat.

Of the four chevrotain species, the water chevrotain (*Hyemoschus aquaticus*) is regarded as the most primitive, due to several anatomical features that resemble pigs more than modern cervides. For example, the forelimbs lack a cannon bone and skin on the rump is especially tough, making it difficult for predators to bite into.

Physical characteristics

As their common name suggests, mouse deer (chevrotain) resemble diminutive hornless deer with their small heads, tapered snouts, pencil-thin legs, and stocky bodies. Yet, these rabbit-sized ungulates are in a separate family. The chevrotain family (Tragulidae) has all of the following distinguishing features, including short, slender legs; even toes; a small, pointed head; a tapered snout; large eyes; slit-like nostrils; and medium-sized rounded ears covered with a thin layer of hair. Their backs are rounded and rise toward the rear quarters. This slipper body-shape facilitates moving through dense forest undergrowth. Chevrotains also bear a strong physical resemblance to the South American agouti.

The pelage is short and thick, reddish brown to brown, with contrasting patterns of white and brown spots and stripes on the neck, chest, sides, and underbelly, depending on the species. In three of the four species, females are larger than males.

Unlike true deer, chevrotains lack horns or antlers. Male chevrotains fight with tusk-like teeth—enlarged upper canines that protrude downward from the mouth. These upper canines are only small studs in females. Beyond the canines, most chevrotain dentition resembles that of higher ruminants. They lack upper incisors; the lower canine resemble incisors; and the cheek teeth have crescent-shaped ridges (seledontic). The dentition pattern is: (I0/3; C1/1; P3/3; M3/3) $\times 2 = 34$.



A greater Malay mouse deer (*Tragulus napu*) in forest undergrowth. (Photo by Kenneth W. Fink. Bruce Coleman, Inc. Reproduced by permission.)

Another distinct chevrotain feature is its less-specialized ruminant gut. The chevrotain has only three fully developed stomach chambers, as compared with the four-chambered stomach of larger ruminants. The omasm, the chamber that connects the first two chambers to the fourth chamber, is absent.

The female has four mammae, leading some researchers to suggest that chevrotains may be capable of larger litters than the small litters usually observed (one to two young). The chevrotain male's penis is spiral-shaped. Chevrotains have a gallbladder.



A greater Malay mouse deer (*Tragulus napu*) male with tusks. (Photo by Tom McHugh/Photo Researchers, Inc. Reproduced by permission.)



A greater Malay mouse deer (*Tragulus napu*) is about the same size as a rabbit. (Photo by Anthony Mercieca/Photo Researchers, Inc. Reproduced by permission.)

The skull is similar to true deer, except that the chevrotains have a unique ossified plate. There are four digits on each foot, but the second and fifth digits are short and slender.

Distribution

Distribution of the Tragulidae family was worldwide during the Oligocene and Miocene. At present, tragulids are restricted to the Old World. The three species of mouse deer (genus *Tragulus*) are endemic to Southeast Asia, while the single true chevrotain species (genus *Hyemoschus*) is found along east central Africa.

Habitat

Chevrotains inhabit rainforests, lowland forests, mangrove forests, and thickets. The three Asiatic species are found in dense vegetation during the day, occasionally frequenting open areas at night. These small mammals flee from disturbances by darting into dense vegetation or water. The African chevrotain is found in tropical rainforests, underbrush, and thick growth almost always along water courses where it can escape predators by diving into water.

Behavior

Chevrotains are extremely difficult to observe due to a timid behavior, have primarily nocturnal sleeping patterns and a preference for dense forests. These shy animals are flighty, easily excited, and prone to jumping in response to the slightest disturbance. They escape predators by darting into dense vegetation or water.



A spotted mouse deer (*Tragulus meminna*) foraging on the ground. (Photo by M. K. Ranjitsinh/Photo Researchers, Inc. Reproduced by permission.)

Chevrotains are regarded as extremely solitary, when compared with other forest species. Most chevrotains live alone, except during brief social periods when mating occurs or while raising young. One exception is the lesser Malay mouse deer, which is monogamous. Chevrotains are territorial. Even when



The lesser Malay mouse deer (*Tragulus javanicus*) is well camoflauged in the fallen leaves in Southeast Asia. (Photo by Art Wolfe, Inc./Photo Researchers, Inc. Reproduced by permission.)



Lesser Malay mouse deer (*Tragulus javanicus*) is 8–12 in (20–30 cm) in length. (Photo by Erwin & Peggy Bauer. Bruce Coleman, Inc. Reproduced by permission.)

home ranges are densely populated, chevrotains rarely come into contact with one another.

Chevrotains communicate through scent marks and vocalizations. When frightened, mouse deer make soft bleating sounds. Vocalizations are used to signal intent to approach, followed by answer calls.

Chevrotains mark their home territory with scent marks of urine, feces, or glandular secretions. The male water chevrotain has anal and preputial glands. Male water chevrotains and male and female greater Malay mouse deer mark objects by rubbing their chins over a leaf branch end or a tree root.

Males fight with sharp canines, although fighting between males is brief and infrequent. Fighting between females is rare. Some researchers suggest that the lack of more frequent fighting patterns may indicate a lack of social hierarchy.

Early observations suggest that all chevrotains are nocturnal, or crepuscular; however, more recent observations of the lesser Malay mouse deer indicate that some mouse deer may be diurnal.

Only mothers with young clean their offspring with their tongues, otherwise there is no mutual licking. Female chevrotains are more active than males. To rest, they sit on their hind legs or crouch with folded forelegs and hind legs.

Feeding ecology and diet

As ruminants, chevrotains are able to digest grasses and leaves that are indigestible to most non-ruminants. However, small ungulates such as chevrotains can afford to eat more selectively because they need less food than their larger ruminant cousins that must consume large quantities of food daily. As a result, the chevrotain diet tends to favor young shoots, forbs, fruits that have fallen to the ground, and seeds, in ad-



A greater Malay mouse deer (*Tragulus napu*) resting among foliage. (Photo by $^{\odot}$ John White. Reproduced by permission.)

dition to occasional leaves and grasses. Some chevrotains have been observed eating arthropods and small animals.

Reproductive biology

The reproductive biology of most chevrotain species is poorly known, though most are polygamous. Chevrotains reach sexual maturity sometime between five to 26 months. When a female enters estrus, males seek out and follow her while making cry-like vocalizations. In the case of water chevrotains, the male's cry causes the female to stop moving, allowing the male to lick her genital area. Among greater and lesser Malay mouse deer, males also stroke females with a special gland located between the rami of the male's lower jaw. After repeating a pattern of cries and physical contact, copulation takes place. Female greater and lesser Malay mouse deer can mate 85–155 minutes after giving birth; as a result, they are capable of almost continuous pregnancy through most of their adult lives.


Gestation lasts six to nine months, depending on the species, and females give birth to one young a year. The female has four mammae, leading some researchers to suggest that chevrotains may be capable of larger litters. Females ingest the placenta after giving birth. Offspring are precocial, capable of standing within an hour after birth, yet the young remain hidden on the forest floor. Females do not stay with young, except for brief feeding/suckling periods. Young are weaned at three to six months and disperse from the mother's home range when they reach sexual maturity between nine to 26 months. Individuals live to an age of 11–13 years.

Conservation status

Knowledge concerning the status of the four chevrotain is far from satisfactory. The combination of their shy, flighty behavior, small size, and their nocturnal activity patterns makes these diminutive ungulates especially difficult to study. All four chevrotain species are threatened by hunting and habitat destruction. The IUCN Red List classifies only one subspecies as Endangered, and the water chevrotain as Data Deficient.

Significance to humans

In all parts of its range, chevrotains are hunted by indigenous people for food. Although there is interest in using chevrotain as pets and for basic research on ungulates, most chevrotain are difficult to breed and care for in captivity. Zoos have had some success in breeding water chevrotain in captivity.



Water chevrotain (Hyemoschus aquaticus); 2. Lesser Malay mouse deer (Tragulus javanicus); 3. Greater Malay mouse deer (Tragulus napu);
 Spotted mouse deer (Tragulus meminna). (Illustration by Amanda Humphrey)

Species accounts

Water chevrotain

Hyemoschus aquaticus

TAXONOMY

Hyemoschus aquaticus (Ogilby, 1841), Sierra Leone.

OTHER COMMON NAMES

English: African chevrotain; French: Chevrotain aquatique; German: Afrikanisches Hirschferkel; Spanish Antilope amizclero enano de agua; cervatillo almizclero acuatico.

PHYSICAL CHARACTERISTICS

Considerably larger than its Asian counterparts: head and body length: 28–31 in (70–80 cm); tail length: 4–5.5 in (10–14 cm); shoulder height: 14–16 in (35–40 cm); weight: 22–33 lb (10–15 kg). Males are slightly smaller than females. Males average 4.4 lb (9.7 kg); females average 5.1 lb (12 kg). The weight at birth is unknown.

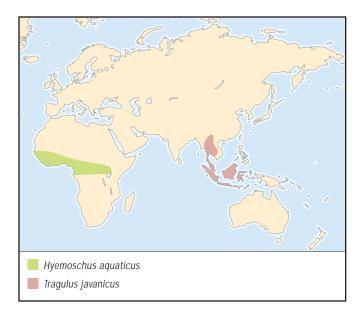
The coat has an unmistakable pattern of spots and stripes that may provide camouflage in the shade of dense forests. The body is reddish brown with six or seven vertical rows of white spots along the back and a white line along each side from shoulder to rump. The head is covered with black and white bands.

DISTRIBUTION

Africa's single chevrotain species, it is endemic to lowland tropical forest zones of eastern Central Africa. While much of its range hugs the coast, this species has a disjointed distribution from Sierra Leone to western Uganda. The current range includes scattered regions of east Sierra Leone, Liberia, west Côte d'Ivoire, and south Ghana. There is a single record from southeast Nigeria.

HABITAT

Inhabit dense tropical rainforests and tropical scrub forests, always near water. These shy ungulates escape predators by diving into water. During the day, they hide in dense forest



undergrowth; at night, they have been observed along exposed clearings and river banks.

BEHAVIOR

May be the only exclusively nocturnal member of the chevrotain family. It hides in dense forest vegetation during the day and forages at night. As its name suggests, it is a capable swimmer although it may not be capable of swimming for extended periods of time. It always lives within 820 ft (250 m) of water. When disturbed, it escapes by plunging into the water.

These solitary forest animals are rarely seen together other than during mating and while females rear young. Few play behaviors have been observed. Males occasionally engage in brief fights consisting of short rushes and biting. Their population density ranges between 19.25–70 individuals per mi2 (7.7–28 individuals per km2). Females have small home ranges, approximately 32–34.5 acres (13–14 ha) in area, and may occupy the same range through their adult life. Male ranges often include the ranges of two or more females 49.4–74.1 ac (20–30 ha); males can be displaced from their home ranges several times in one year. Females are much more active than males. Lifespan is 10–14 years.

FEEDING ECOLOGY AND DIET

An herbivorous browser, primarily feeds on fallen fruit, along with occasional leaves, buds, trees, and shrubs. It has been observed eating insects, crustaceans, and small animals. Like all ruminants, it has a multi-chambered ruminating stomach that facilitates digestion of a low-nutrient diet.

REPRODUCTIVE BIOLOGY

Polygamous. When a female enters estrus, males follow her movements while making vocalizations. The cry of the male causes the female to stop moving and hold still, while he licks her genital area. The pattern of movement, cries, and licking is repeated until the male mounts the female and copulation takes place.

Gestation lasts six to nine months, after which the female gives birth to one or two young. The youngster is precocial, capable of standing within an hour after birth. Young remain hidden on the forest floor with the mother. Females do not stay with the young except for brief feeding/suckling sessions. Lactation lasts three to six months and the young disperse from the mother's home range when they reach sexual maturity (between nine and 26 months). Individuals live to an age of 11–13 years.

CONSERVATION STATUS

Overall numbers are currently decreasing due to hunting by humans and habitat destruction for timber resources. The 2000 IUCN Red List: Data Deficient. This is a change of status from 1996 Red List: Lower Risk/Near Threatened. This species is listed under Appendix III of CITES in Ghana.

SIGNIFICANCE TO HUMANS

Hunted by humans throughout its range. \blacklozenge

Lesser Malay mouse deer

Tragulus javanicus

TAXONOMY

Tragulus javanicus (Osbeck, 1765), west Java, Indonesia.

OTHER COMMON NAMES

French: Petit chrotain malais; German: Kleinkantschil.

PHYSICAL CHARACTERISTICS

The name mouse deer refers to the diminutive size of this deer-like ungulate, although it is not a true deer or mouse. The smallest living artiodactyl, it weighs only 4.4 lb (2 kg). Head and body length: 18-22 in (45–55 cm); tail length 2 in (5 cm); shoulder height 8–10 in (20–25 cm); weight 3.3–5.5 lb (1.5–2.5 kg).

It has a delicate black nose and large eyes surrounded by a lighter ring. The ears are sparsely covered with black hair. The upper coat is brown with an orange tinge, while the underside (including the belly, inner legs, and chin) is white. The neck has a series of white vertical markings. Females are slightly smaller than males.

DISTRIBUTION

Malaysia (Peninsular Malaysia), Range Brunei Darussalam, Cambodia, southwestern China (Yunan province), Indonesia, Borneo, Laos, People's Democratic Republic, Malaysia, Myanmar, Singapore, and Thailand.

HABITAT

Primary and secondary lowland forests. Found near water in dense vegetation, hollow trees, or among rocks.

BEHAVIOR

While it is more common than the other three chevrotain species, little has been published regarding its behavior and ecology. Previously it was assumed that it is nocturnal and solitary. However, recent studies suggest that at least some are diurnal and form monogamous pairs. Males are territorial, marking territory with urine feces and secretions from an intermandible gland under the chin; it fights with sharp canines, protecting itself and its mate against threatening rivals. When frightened, they beat their hooves on the ground as fast as seven times per second, creating a drum roll. Otherwise silent, a frightened mouse deer also makes a shrill cry.

FEEDING ECOLOGY AND DIET

Primarily herbivorous; its diet consists primarily of leaves, buds, grass, and fruits that have fallen from trees. In captivity, they have been observed eating arthropods.

REPRODUCTIVE BIOLOGY

Monogamous. Reach sexual maturity at five to six months. The female is able to conceive only 85–155 minutes after giving birth, so it has the potential to be constantly pregnant throughout its adult life. Gestation lasts 4.5–5 months and produces one fawn, occasionally two. Young are precocial, fully developed, and can stand within 30 minutes of birth. Fawns are exceptionally shy. Mothers nurse their young while standing on three legs. Offspring are weaned at 10–13 weeks. Lifespan is up to 12 years.

CONSERVATION STATUS

Since 1975, its range and density have increased, due to conservation efforts to rehabilitate native ecosystems. However, it remains threatened by hunting and habitat destruction. Predators are carnivorous mammals, large birds, and snakes. IUCN: not listed; ESA: Threatened; CITES: Appendix II.

SIGNIFICANCE TO HUMANS

Hunted and traded for its smooth skin. Due to the ease of taming mouse deer, it is sometimes used as a pet. \blacklozenge

Greater Malay mouse deer

Tragulus napu

TAXONOMY

Tragulus napu (F. Cuvier, 1822), south Sumatra, Indonesia.

OTHER COMMON NAMES

French: Grand chevrotain malais; German: Grosskantschil.

PHYSICAL CHARACTERISTICS

Similar to, but larger than its cousin, the lesser Malay mouse deer: head and body length: 2.3–2.5 ft (70–75 cm); tail length: 3.2–4 in (8–10 cm); shoulder height: 12–14 in (30–35 cm); weight: 11–17.6 lb (5–8 kg). Upper coat is brown to orangebrown, and the underparts are white. The underside of the chin is white with a series of white markings. The hindquarters are lightly grizzled with black.

DISTRIBUTION

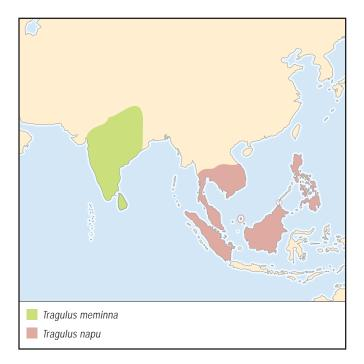
Southern Thailand and Indochina, Malay Peninsula, and several nearby islands, Sumatra, Borneo, North and South Natuna island, Balabac Island, Brunei Darussalem, Cambodia, Indonesia, Myanmar, Philippines, Singapore, and Vietnam.

HABITAT

In dense undergrowth at the edge of dense lowland forests, usually close to water.

BEHAVIOR

Nocturnal and rarely seen, it travels through small tunnel-like trails through thick brush. Both males and females are territorial and regularly mark their territories with urine, feces, and



secretions from an intermandibular gland under the chin. Adult females with young occupy range of 32.5-35 ac (13-14 ha); adult males range is 50-75 ac (20-30 ha). When agitated, they drum on the ground with their hooves at a rate of four times per second.

FEEDING ECOLOGY AND DIET

Primarily herbivorous, choosing buds, leaves, and fruit that has fallen to the ground. Presumably, it also feeds on arthropods and other animals when available, based on observations of other chevrotains.

REPRODUCTIVE BIOLOGY

Polygamous. Gestation lasts for about five months, after which the female generally gives birth to one or two young. Life expectancy is unknown. A single deer has lived for more than 16 years in captivity.

CONSERVATION STATUS

Tragulus napu and its subspecies are threatened by habitat loss and hunting. Subspecies T. n. nigricans is classified as Endangered by the IUCN (2000). The subspecies occurs on Balabac Island in the southwest Philippines and is threatened by intense hunting pressure and habitat destruction.

SIGNIFICANCE TO HUMANS

Hunted for food. Although it is also easy to tame as a pet or for research, it may be too delicate to survive in captivity for any length of time. \blacklozenge

Spotted mouse deer

Tragulus meminna

TAXONOMY

Tragulus meminna Hodgson, 1843. Very little is known about the Indian or spotted mouse deer. On the basis of its anatomical and morphological differences from the two other Asian mouse deer, systematists have placed it into its own subgenus (*Moschiola*, Erxleben, 1777, Sri Lanka). English: Indian spotted chevrotain; French: Chevrotain tachete indien; German: Flecken kantschil.

PHYSICAL CHARACTERISTICS

Head and body length: 20–23 in (50–58 cm); weight: 6.6 lb (3 kg). As its name suggests, the upper side of the coat is finely speckled. The flanks and rump have a pattern of spots and stripes: five to seven white lines on the throat, and the underparts are whitish. The male has a black coat with a red or orange shoulder-patch; females heavily barred below.

DISTRIBUTION

Southern India, Nepal, and Sri Lanka.

HABITAT

Equatorial tropical rainforests, including rocky sites.

BEHAVIOR

Little information is available. This timid, nocturnal animal is extremely difficult to observe in the wild; even slight disturbances cause it to disappear into dense vegetation. Solitary, except for the mating period and when raising young.

FEEDING ECOLOGY AND DIET

Has a highly varied diet that includes both plants and small animals.

REPRODUCTIVE BIOLOGY

Polygamous. Gestation lasts for about five to six months, after which the female generally gives birth to one or two young.

CONSERVATION STATUS

Possibly endangered, though not listed by the IUCN. Both heavy hunting and habitat loss threaten its survival.

SIGNIFICANCE TO HUMANS

Hunted by indigenous people for food. ♦

Resources

Books

- Geist, V., and F. Walther, eds. *The Behavior of Ungulates and Its Relation to Management*. Gland, Switzerland: IUCN, 1974.
- Kingdon, Jonathan. *East African Mammals*. Vol. 3. New York: Academic Press, Inc., 1979.
- Lydekker, R. Catalogue of the Ungulate Mammals in the British Museum (Natural History). London: Trustees of the British Museum of Natural History, 1913–1916.
- Putman, R. *The Natural History of the Deer*. Ithaca, NY: Cornell University Press, 1988.
- Robin, Klaus. "Chevrotains." In Grzimek's Encyclopedia of Mammals. New York: McGraw-Hill Publishing Company, 1990.
- Van Soest, P. J. Nutritional Ecology of the Ruminant. 2nd ed. Ithaca, NY: Cornell University Press, 1994.

- Vrba, E. S., and G. B. Schaller, eds. Antelopes, Deer and Relatives: Fossil Record, Behavioral Ecology, Systematics and Conservation. New Haven: Yale University Press, 2000.
- Wemmer, C. M., ed. "The Comparative Behavior and Ecology of Chevrotains, Musk Deer, and Morphologically Conservative Deer." In *Biology and Management of Cervidae*. Washington, DC: Smithsonian Institution Press, 1987.
- Wilson, D. E., and DeeAnn M. Reeder, eds. *Mammal Species of the World*. 2nd ed. Washington, DC: Smithsonian Institution Press, 1993.

Periodicals

- Coley, P. D., J. P. Bryant, and F. S. Chapin. "Resource Availability and Plant Antiherbivore Defense." *Science* 230 (1985).
- Dubost G. "Comparison of the Diets of Frugivorous Forest Ruminants of Gabon." *Journal of Mammalogy* 65, no. 2 (1984): 298–316.

Resources

- Hofmann, R. "Evolutionary Steps of Ecophysiological Adaptation and Diversification of Ruminants: A Comparative View of Their Digestive System." *Oecologia* 78, no. 4 (1989).
- Janis, C. M. "A Climatic Explanation for Patterns of Evolutionary Diversity in Ungulate Mammals." *Paleontology* 32 (1989): 463–481.
- Matsubayashi, H., E. Bosi, and S. Kohshima. "Activity and Habitat Use of Lesser Mouse Deer (*Tragulus javanicus*)." *Journal of Mammalogy* 84, no. 1 (2003): 234–242.
- Metais, G., Y. Chaimanee, and J. J. Jaeger, "New Remains of Primitive Ruminants from Thailand: Evidence of the Early

Evolution of Ruminants." Zoological Scripta 30, no. 4 (2001): 231–248.

- Murphy, W. J., et al. "Molecular Phylogenetics and the Origins of Placental Mammals. Home Range, Activity Patterns and Habitat Relations of Reeves Muntjacs in Taiwan." *Journal of Wildlife Management* (June 2002).
- Vidyadaran, M. K., R. S. Sharma, S. Sumita, I. Zulkifli, and Mazlan Razeem. "Male Genital Organs and Accessory Glands of the Lesser Mouse Deer, *Tragulus javanicus.*" *Journal of Mammalogy* 80, no. 1 (1999): 199–204.

Corliss Karasov



Class Mammalia Order Artiodactyla Family Cervidae Subfamily Moschinae

Thumbnail description

Small-sized deer without antlers, coat color is grizzled brown with whitish yellow spots and stripes on the chest; both males and females have well-developed upper canines; in males, long and protruding as fangs, up to 3 in (7 cm) long; hind legs are longer than forelegs, thus the rump of the body is elevated and withers slope forward; animals move by jumps; males have a musk bag, externally visible near its reproductive organs

Size

Shoulder height: 20.8–31.4 in (53–80 cm); body length: 33.8–39.3 in (86–100 cm); tail length: 1.5–2.3 in (4–6 cm); weight: 22–39.6 lb (10–18 kg)

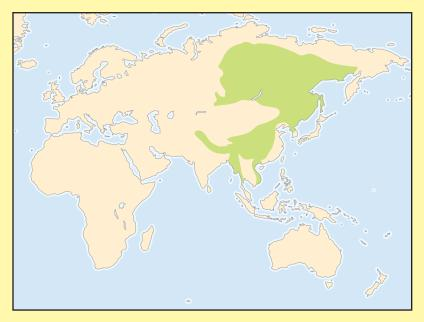
Number of genera, species 1 genus; 4 species

Habitat

Mountain forest

Conservation status

Vulnerable: 1 species; Lower Risk/Near Threatened: 3 species



Distribution

Confined to the Old World: eastern Asia from the limits of forested zone at 70°N to Myanmar and Himalayas

Evolution and systematics

Musk deer are different from all other deer. They include a combination of primitive features (long tusks, lack of antlers) and advanced features (a four-chambered stomach). Unlike other Cervidae, musk deer have gallbladders. As for other ungulates that feed on concentrated fodder, musk deer are selective in their diet, sedentary, defend their home ranges, their diurnal rhythm of feeding and rest interchange up to 12 times, and they have a high reproductive rate. There are four species of musk deer: *Moschus chrysogaster*, *M. moschiferus*, *M. berezovskii*, and *M. fuscus*.

Physical characteristics

Musk deer are small-sized deer without antlers. Due to long and strong hind legs and shorter and weaker forelegs, musk deer look asymmetric, with heavy rump, banded back, and sloped withers. The distinctive body construction restricts the movement style of the animals: they walk or jump, and never run. The small head is adorned by a pair of big, sensible, hare-like ears. The muzzle around the black nostrils is hairless. Both sexes have long canines; in males, these tusks are protruding, in females, they are hidden in the mouth. Dewclaws on hooves are nearly the same size as central ones and their prints are visible in tracks.

The preputial gland is a protrusion of preputial skin with a separate opening; it has two layers of glands (inner and outer ones) around the mouth. Secretion starts as males reach the age of 8–9 months, and when males are around 15–16 months old, their sac is full of secretion. The maximum of secretion occurs from May–June, when the sac is filled. In addition, epithelium cells from the inner layer of the sac as well as masses of bacterium mix with the secretion. After short period of ripening, the sac is filled with a strongly odorous, granulated, reddish brown substance. This secretion of the preputial gland induces estrus in females and is very important in the course of mating.

Musk deer have many fragrant glands: on the nose mirror, pre-orbital, tarsal, metatarsal, circum anal, around the tail basement as well as on upper and side tail surfaces, and on the shanks of the hind legs. Secretion of all these glands is important in animal communication, in marking of home range, in individual distinguishing (mostly nasal glands), and in stimulation of a sexual partner.



The Siberian musk deer (Moschus moschiferus) uses its strong hind legs to jump instead of run. (Photo by Zoological Society of San Diego. Reproduced by permission.)

Distribution

The western edge of their distribution is the Altai Mountains. Eastward from there, musk deer are distributed in the mountains of southern Siberia. Musk deer range expands over the mountain crests of Siberia and eastern Siberia to the shores of the Japan Sea and the Okhotsk Sea. Musk deer are also distributed in China, Korea, Myanmar, and Vietnam; a wide area covers the Himalayas (Bhutan, China, India, and Nepal).

Habitat

Musk deer occur mostly on mountain slopes and on terraces, foothills, in mountain valleys, and on river bank escarpments. There are habitats at altitudes from 1,300–14,400 ft (400–4,400 m). Dense coniferous and broadleaved forests with rich undergrowths are common habitats of musk deer. Solitary rocks or rock pendants with very steep escarpments where musk deer, when necessary, can remain inaccessible to predators.

Behavior

Musk deer live solitarily, sedentary, and they keep strictly to their home ranges year-round, and never migrate. Home

range borders are confined to natural margins like ridge crests and rivulets. There are feeding paths, watering places, and resting points, as well as defecation and urination points. Resting places are chosen for their access for their clear views: hilltops, anthill tops, ridge crests. In bad weather, animals take cover under branched trees or under protruding rocks.

They mark home range year-round with the secretion of their nasal and tail glands, by urine and pellets, and by scratching the ground with their hooves, which are also supplied with odorous glands to make scent-marks. Musk deer use the same latrines over and over, only for defecation (never to urinate). Home range includes rocky escarpments (usually small patches to 8–16 in [20–40 cm] wide) that are inaccessible to predators. Otherwise, animals hide in bushy thickets or under sloped trees and in piles of wooden trash. The home range of a male overlaps with home ranges of several does.

During mating season, the musk secretion issued by males in the urine is highly concentrated and marks snow with dark pink or red spots. During the rut (mating season), three or four animals make a group. Males start battles that are not especially fierce.

Musk deer have excellent vision and hearing, though their communication is predominantly by olfaction as they have an



The Siberian musk deer (*Moschus moschiferus*) is found in Siberia, Mongolia, northeast China, North Korea, South Korea, and Sakhalin Island. (Photo by Kenneth Fink. Bruce Coleman, Inc. Reproduced by permission.)

nursing is three to four months. At the end of this period, a calf is nursed only once every five days. Calves younger than three months remain hidden and do not follow their mother. Young

acute sense of smell. Once disturbed, musk deer freeze motionless, or jump to escape.

Feeding ecology and diet

Musk deer eat arboreal lichens, forbs, leaves, flowers, moss, needles of conifers shoots, twigs, and grass. They only nibble a small proportion of food at a time, as it minimizes the pressure on vegetation so that they can return to the same feeding place many times. Musk deer can also rise on hind legs or climb on bent trunks to reach leaves.

Reproductive biology

A polygamous group, musk deer have relatively a high reproductive rate, and twins and even triplets are not unusual. The mating season varies with locality and altitude, from November–January. After a gestation of 178–198 days, fawning takes place from May–June. Calves are born in hidden places, and within 25–30 minutes, will suckle its mother for the first time. Newborns will weigh 15.5–16.6 oz (440–470 g). Duration of



The Siberian musk deer's (*Moschus moschiferus*) highly arched back separates it from other deer. (Photo by M. K. Ranjitsinh/Photo Researchers, Inc. Reproduced by permission.)


grow quickly; females become sexually mature and capable of breeding in their first year.

Conservation status

Recently, the slaughter of the animal for its musk, which is used in medicine and perfume, has greatly reduced the numbers of Siberian musk deer (*Moschus moschiferus*), a species that used to be very numerous not so long ago. The IUCN lists it as Vulnerable. A high reproductive rate, its hidden mode of life, and breeding at farms has minimized the pressure of hunting. The other three musk deer species are Lower Risk/Near Threatened.

Significance to humans

Musk is highly valued in Chinese medicine, as it is used for the alleged improvement of health, treatment of inflammation, fever, and in the manufacture of soaps and perfumes. For cosmetic and alleged pharmaceutical properties, musk can fetch \$24,000–45,000 per 2.2 lb (1 kg). Japan annually imports 220 –1,650 lb (100–750 kg) of musk; China 1,100–2,200 lb (500–1,000 kg); Taiwan 77 lb (35 kg); and the Republic of Korea 290 lb (130 kg). Since 1958, many farms have appeared in China where musk deer are bred and musk can be taken from the preputial sac without harm to the animal.



1. Himalayan musk deer (Moschus chrysogaster); 2. Siberian musk deer (Moschus moschiferus). (Illustration by Brian Cressman)

Species accounts

Himalayan musk deer

Moschus chrysogaster

TAXONOMY

Moschus chrysogaster (Hodgson, 1839), Nepal.

OTHER COMMON NAMES

English: Alpine musk deer; French: Porte-musk; German: Moschushirsch; Spanish: Ciervo almizclero de montana.

PHYSICAL CHARACTERISTICS

Shoulder height: 20-21 in (51–53 cm); body length: 2.8-3.3 ft (86–100 cm); tail length: 1.6-2.4 in (4–6 cm); weight: 24-40 lb (11–18 kg). General color is light grizzled brown; on the chest is a wide vertical whitish yellow stripe, which extends up the throat to the chin. Tail is hairless, but has a small tuff at the end. Ears are long.

DISTRIBUTION

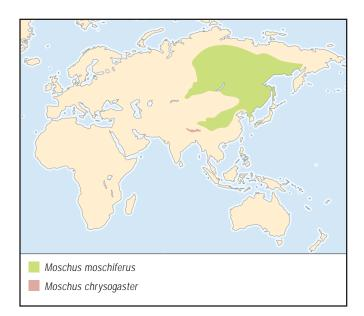
Along Himalayas in Nepal, northern India, southern China, Afghanistan, Bhutan, and Pakistan.

HABITAT

Elevations of 6,600–14,100 ft (2,000–4,300 m). They use forest and shrub land, dwarf rhododendron, alpine woods, low shrubs on eastern and southern edges of Tibet, and the slopes of the Himalayas. They choose slopes that are not very steep in oak and fir woods with birch, pine, juniper, and bushes. Grasses and lichens in under story are very important for their habitats.

BEHAVIOR

Home range of a buck overlaps home ranges of several does; bucks fiercely defend their territories from rivals. Musk deer are active from dusk to dawn when they alternate feeding and rest; they are vigilant for predators. They dare to appear in clearings at night, though remain hidden in thickets during the day. When they hear a signal of danger, they make a loud double hiss, and flee.



Musk deer stay in their home ranges the entire year, using an area of 2,200 acres (900 ha) for bucks and 740 acres (300 ha) for does. Home range comprises traditional trails, feeding places, watering points, and rocky promontories to escape from predators. Sometimes, several neighbors share the only steep outcrop in an area. Piles of wood and shrub thickets also serve as a cover from enemies. Main predators are yellow-throated marten, fox, wolf, and lynx.

FEEDING ECOLOGY AND DIET

In winter and autumn, they feed mostly on forbs, leaves of oak, gaultheria, and shrubs. In spring and summer, forbs, lichens, herbs, and moss are main food.

REPRODUCTIVE BIOLOGY

Polygamous. Gestation lasts 6.5 months, with one or two fawns per birth. Rut goes in December–January, calving in May–June. Fawns stay hidden in thickets where mother comes to nurse them. Weaning occurs at three to four months. Sexual maturity is reached at 1.5 to two years. Life expectancy high, 12–20 years, but actual lifespan is about three years in the wild and two to four years on farms.

CONSERVATION STATUS

Lower Risk/Near Threatened.

SIGNIFICANCE TO HUMANS

Commercial game species, mainly due to musk. •

Siberian musk deer

Moschus moschiferus

TAXONOMY

Moschus moschiferus Linnaeus, 1758, southwestern Siberia, Russia.

OTHER COMMON NAMES

French: Porte-Musc; German: Moschushirsch; Spanish: Ciervo almizclero.

PHYSICAL CHARACTERISTICS

Body length: 24–39 in (60–100 cm); tail length: 1.2–2.4 in (3–6 cm); weight: 18–36 lb (8–16 kg). General color of the coat varies from dark brown to grizzly brown. They have fuzzy whitish yellow spots on neck and chest, with rows of brighter spots on both sides of the body. Observers use these spot patterns to distinguish one animal from another. A light-colored band goes beneath neck to divide the chest. Newborns have thick pattern of yellowish spots. At the beginning of winter after shedding, calves obtain common color; though spots on their skin look brighter. Adult coat appears by their second winter.

DISTRIBUTION

Inhabit a wide area in eastern Asia from the border of the forest zone at the north (71°N) to Hindu Kush and Himalayan regions of Afghanistan, Nepal, Pakistan, and India to the south, and from the Altai Mountains eastward to the shores of Japan Sea and Okhotsk Sea.

HABITAT

Two factors are critical to their habitats: abundant tree lichens for fodder and shelter from predators. They inhabit dark coniferous forests with rich undergrowths and ground moss cover; in light coniferous forests (larch), and sometimes in coniferousbroadleaf forest. Solitary rocks or rock promontories are important. Sometimes, there is only one such point for all deer in the area.

In winter, they escape to areas with snow cover deeper than 23.6–27.5 in (60–70 cm). Due to their low weight and peculiar hoof structure (footing on all four fingers), they exert low pressure on snow, which is why they move easily on crusted snow surfaces. Deep and loose snow impedes their movement and causes mortality.

BEHAVIOR

Usually five to seven females, some with fawns, make a commune and their individual home ranges are overlapped by the home range of a dominating male. The stronger a female, the more central position in the commune area it occupies. As old animals perish, younger ones move closer to the center. Home ranges of males never overlap; the male marks his home range. There are seven to 10 latrines at each home range, each used many times by a host deer. Latrines serve also as important territory marks.

Musk deer are nocturnal, mostly active in twilight and at night. Daily home range reaches 4.9–24.7 acres (2–10 ha). To escape from predators, musk deer can jump 16.4–19.6 ft (5–6 m), landing to all four legs, as well as jump and turn in the air 90°. These deer are very vigilant and spend some 55% of feed-

ing time listening for danger. Once approached, they rush away; when chased, they use many tricks to escape. Predators are yellow-throated marten, lynx, wolverine, less wolves and foxes.

FEEDING ECOLOGY AND DIET

Arboreal lichens and some terrestrial bushy lichens are their main food sources (more than 80% of the diet) in winter, as well as fir needles (either larch or pine needles, depending on type of coniferous forest), and twigs, leaves, dry cereals, berries, and mushrooms. Food is available on the snow surface and on tree branches; they can also dig in the snow for food. To reach lichens, an animal can stretch up to 55 in (140 cm). When snow is heavy, musk deer, otherwise sedentary, were observed to migrate up to 20 mi (35 km) for food. Lichens are constantly consumed in summer as a remedy to help digest green herbaceous plants. Also in summer, they feed on forbs, leaves, flowers, moss, shoots, twigs, and grass. Their daily input is 5.6–9.3 oz (160–265 g) of forage.

REPRODUCTIVE BIOLOGY

Polygamous. Rut occurs in November–December; calving in April–May in the Amur basin or in June in Yakutia.

CONSERVATION STATUS

Vulnerable. Subspecies (*M. m. sachalinensis*) inhabiting Sakhalin Island is in the most troublesome position. In Russia, *M. m. sachalinensis* is Endangered. According to 1997 estimations, there were about 50,000 *M. m. moschiferus*, 5,000 *M. m. parviceps*, and 300 *M. m. sachalinensis*.

SIGNIFICANCE TO HUMANS

An important hunting species.

Resources

Books

- Baskin, Leonid, and Kjell Danell. *Ecology of Ungulates. A Handbook of Species in Eastern Europe, Northern and Central Asia.* Heidelberg: Springer Verlag, 2003.
- Bedi, Ramesh. *Wildlife of India*. New Delhi: Bridgebasi Printers Private Ltd., 1984.

Flerov, Konstantin K. *Musk Deer and Deer*. Moscow: Izdatelstvo Akademii Nauk SSSR, 1952.

- Geist, Valerius. Deer of the World: Their Evolution, Behavior, and Ecology. Mechanicsburg, PA: Stackpole Books, 1998.
- Hudson, Robert J., Karl R. Drew, and Leonid M. Baskin. Wildlife Production Systems. Economic Utilization of Wild Ungulates. Cambridge: Cambridge University Press, 1989.
- Schaller, George B. *Wildlife of the Tibetan Steppe*. Chicago: University of Chicago Press, 1998.
- Sokolov, Vladimir E., and Olga F. Chernova. Skin Glands of Mammals. Moscow: GEOS, 2001.
- Sheng, Helin, and Lu Houji. *The Mammalian of China*. Beijing: China Forestry Publishing, 1999.

Leonid Baskin, PhD



Class Mammalia Order Artiodactyla Family Cervidae Subfamily Muntiacinae

Thumbnail description

Small grazing ungulates, described as Asian deer, characterized by short, two-tined antlers, and by upper canine teeth that are prolonged into tusks in the adult males; they lift their feet high when walking; always vigilant, and because they bark in response to predators and other disturbances, they are also commonly called barking deer

Size

Head and body length: 24–62 in (609.6–1,575 mm); tail length: 2.6–9.5 in (65–240 mm); shoulder height 15.8–30.7 in (401–780 mm); weight 24.3–110.2 lb (11–50 kg)

Number of genera, species

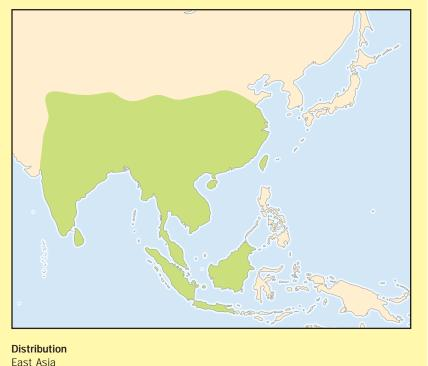
2 genera; 11 (recent) species

Habitat

Areas of dense vegetation, forests; tropical and subtropical

Conservation status

Vulnerable: 1 species; Data Deficient: 2 species



Evolution and systematics

The beginning of the Tertiary epoch marked the beginning of ungulates that came from order Condylarthra ancestors; this gave rise to the Eparctocyon line, which includes the recent order Artiodactyla. In late Eocene or early Oligocene epochs, the *Lophiomeryx* appeared. It was a ruminant, called "gelocid," which possessed an efficient and compact ankle, small side toes, complicated premolars, and almost completely covered mastoid bone. In late Eocene or early Oligocene epochs it split off into four families, one including *Dicrocerus* (early Miocene) with the first antlers (similar to living muntjacs). Cervids arose later from Palaeomerycid ancestry during the Oligocene epoch.

The subfamily Muntiacinae (muntjacs) belongs within the family Cervidae. The Cervidae is described as deer where the males possess bony antlers that molt annually, except in the Chinese water deer, and where the females lack antlers, except in the reindeer. They range in North and South America, Europe, Asia, and northern Africa. Included with the Muntiacinae are the other three subfamilies: Cervinae (deer and fallow deer), Hydropotinae (*Hydropotes inermis*, or Chinese water deer), and Capriolinae (such as moose and reindeer).

Previous phylogenetic studies for the Muntiacinae have shown that its species originated in the Pleistocene epoch. Specifically, the earliest fossil record of *Muntiacus reevesi* shows that it evolved in early Pleistocence (with paleontological specimens recovered from Nihewan, Xuanhua, and Hebei), *Muntiacus feae* in mid Pleistocene (with records from Yanjing and Sichuan), *Muntiacus rooseveltorum* in late Pleistocence (with records from Ziyang, Sichuan Province, Yuanmou, and Yunnan), *Muntiacus muntjak* in late Pleistocence (with records from Tongnam and Sichuan), and *Elaphodus cephalophus* from an indeterminate time in the Pleistocence epoch.

Physical characteristics

The body is covered with soft, short hairs, except for the ears that are barely covered. Coloration changes from dark brown to yellowish and grayish brown with markings that are whitish or creamy.

Antlers are possessed only by males and are shed annually in most species. The antlers rarely exceed 1-2 in (25–52 mm) in length and are usually positioned above long, bony, hair-covered pedicels. The females possess small, bony knobs and tufts of hair in the area where the antlers occur in the males.

The males possess upper canine teeth that are elongated into tusks, curving sharply outward from the lips. Such a





Reeve's muntjac or barking deer (*Muntiacus reevesi*) rubbing horns as part of the rutting behavior. (Photo by E & P Bauer. Bruce Coleman, Inc. Reproduced by permission.)

An Indian muntjac (*Muntiacus muntjak*). (Photo by Anup Shah/Naturepl .com. Reproduced by permission.)

configuration allows them to inflict serious injuries to small animals.

Distribution

They are the most widespread but least known of all the Asian animals. Generally found throughout eastern Asia, they are specifically from southern to eastern China and extending north through into Tibet; Taiwan; from China southwest to Laos, Vietnam, Myanmar (formerly Burma), and Thailand; Indonesia, Malay Peninsula, Borneo, India, and Sri Lanka. They adapt well to captivity, and have been incorporated into zoos and private collections throughout the world.

Habitat

They are usually found in areas of dense vegetation and forests, from an altitude of sea level to medium elevations, up to 9,800 ft (3,000 m), in hilly country. They generally do not wander very far from water. The territory of males is usually exclusive of one another, but generally overlaps the territories of one or more females.

Behavior

The most obvious behavior is a deep, bark-like sound when danger is sensed from predators or when a stressful situation occurs. Barking may occur for an hour or more from a single incident. It also occurs most often when visibility is re-



The black muntjac (*Muntiacus crinifrons*) has upper tusk-like canines. (Photo by Helen Williams/Photo Researchers, Inc. Reproduced by permission.)



North Indian muntjacs (*Muntiacus muntjak vaginalis*) shed their short antlers annually. Photo by Animals Animals ©Michael Dick. Reproduced by permission.)



A Reeve's muntjac (*Muntiacus reevesi*) peering out from foliage. (Photo by © Nano Calvo/VW/The Image Works. Reproduced by permission.)



Reeve's muntjac (*Muntiacus reevesi*) is very territorial. (Photo by © George McCarthy/Corbis. Reproduced by permission.)

duced because of environmental conditions. In the past, barking was believed to be a means of communication during the mating season, but recent research shows this probably is untrue. Instead, distinctive barking most likely serves to identify different animals and to cause its predators to reveal themselves, to realize that they have been detected, and to provoke them to move away.

Both diurnal and nocturnal activities have been observed. Most sightings are of lone animals, with infrequent sightings of two to four individuals in a group. Males mark territory at intervals by lowering the head and rubbing the frontal gland on the ground and by scraping their hooves against the ground. They also mark trees by scraping the bark with the lower incisors and rubbing the base of their antlers.

Feeding ecology and diet

Muntjacs are herbivorous; their diet includes grasses, ivy, prickly bushes, low-growing leaves, bark, twigs, and tender shoots. They rarely feed in one place for very long, and prefer foods low in fiber, and rich in protein and nutrients.



A male Indian muntjac (*Muntiacus muntjak*). (Photo by David Kjaer/ Naturepl.com. Reproduced by permission.)

Reproductive biology

Muntjacs are polygamous. Males often fight among themselves for possession of harem. Females reach sexual maturity sometime within the first year or two of life. There is no definite evidence of a specific breeding season, but in Thailand mating occurs frequently in December and January; general gestation period is 6–7 months. Females are polyestrous; the estrous cycle lasts 14–21 days, and estrus is about two days long. Females usually give birth to one young (infrequently two), generally in dense growth in order to remain hidden until it can move about with its mother. At birth young weigh 19.4–22.9 oz (550–650 g).

Conservation status

Muntiacus feae and Muntiacus gongshanensis are listed as Data Deficient, and Muntiacus crinifrons is considered Vulnerable, while Muntiacus reevesi, Muntiacus muntjak, Muntiacus atherodes, Muntiacus gongshanensis, Elaphodus cephalophus, Muntiacus truongsonensis, Megamuntiacus vuquangensis, and Muntiacus putaoensis are not listed by the IUCN. New muntjac species have been discovered since 1990, and it is likely that additional information about these species will help determine their conservation status in the future.

Significance to humans

They are hunted for their meat, skins, and sometimes antlers. They generally thrive in captivity and are found in many zoos. They play a vital ecological role in many ecosystems, and their economic importance in rural communities is significant. Phylogenetic relationships are of great interest because of their suitability for the study of evolutionary processes. They are also considered to be a nuisance in some areas, because they mutilate trees by tearing off the bark.



1. Black muntjac (*Muntiacus crinifrons*); 2. Indian muntjac (*Muntiacus muntjak*); 3. Gongshan muntjac (*Muntiacus gongshaniensis*); 4. Giant muntjac (*Megamuntiacus vuquangensis*); 5. Tufted deer (*Elaphodus cephalophus*). (Illustration by Brian Cressman)



1. Fea's muntjac (*Muntiacus feae*); 2. Leaf muntjac (*Muntiacus putaoensis*); 3. Truong Son muntjac (*Muntiacus truongsonensis*); 4. Roosevelt's muntjac (*Muntiacus rooseveltorum*); 5. Bornean yellow muntjac (*Muntiacus atherodes*); 6. Reeve's muntjac (*Muntiacus reevesi*). (Illustration by Brian Cressman)

Species accounts

Reeve's muntjac

Muntiacus reevesi

TAXONOMY

Muntiacus reevesi (Ogilby, 1839), Guangdong, China.

OTHER COMMON NAMES

English: Chinese muntjac.

PHYSICAL CHARACTERISTICS

Body length: 31.5-39 in (80-99 mm); tail length: 4.5-7 in (11-18 cm); shoulder height: 15.8-17.7 in (40-45 cm); weight: 24.3-35.3 lb (11-16 kg). Small, dainty, but fierce deer with rounded body, slender legs, and short tail. Adult male grows rudimentary, moderate-sized antlers about 2.4-3.2 in (60-80 mm) long; antlers are grown, averaging 2.75-3.2 in (69.9-81.3 mm), from bony, short pedicles that extend from the frontal bone on the skull and are shed annually; adult females have bony knobs on the forehead covered with tufts of hair. Tusks, which can grow up to 1 in (25 mm), are formed from the upper canine teeth; females have smaller tusks than males. They have a long tongue that is used to strip leaves from low bushes. Ranges in color from deep brown and reddish brown to yellowish or gravish brown with creamy markings; the short, soft coat is reddish brown in color; dorsal side is light red-brown with dorsal cervical stripe; undersides, including the lower legs and the ventral surface of the neck and chin, are creamy white. The nose and forehead are black, while the rest of the face is a pale tan; cranial coloring is dark red with a black stripe at center, extending to the neck.

DISTRIBUTION

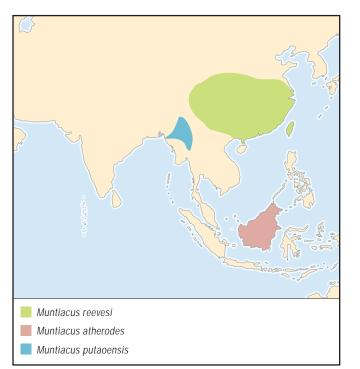
Generally, eastern Asia; specifically, natural range is from southern to eastern (mainland) China (from Yunnan to Fujian) and extends north through Palaearctic China and Taiwan; introduced in Great Britain and the western region of Europe, especially France.

HABITAT

Especially temperate to tropical deciduous forest dweller because it requires large amounts of cover; ranges from areas of dense vegetation and hilly country from sea level to medium elevations; prefers to stay near water sources (especially streams). It does not hibernate in any way and remains active throughout the winter. It makes its home out of pine boughs and other large broken off branches.

BEHAVIOR

Limited amount information is available on its native habitats because of the difficulties in long-term observation doe to its timid nature; its ability to hide is primary means of defense. It is usually found alone or in groups of fewer than four individuals (it rarely forms herds). It is territorial, rarely leaving its home range; home ranges of males and females usually overlap. It prefers to stay under cover of vegetation, and is primarily nocturnal (and especially active during twilight), but may be active in the morning in quiet, undisturbed areas. During mating season, females emit a mewing noise. When competing for females, males fight with their canines (tusks), rather than their antlers, and make dog-like barking noises. Main predators are wolves, leopards, tigers, dhole (Asiatic wild dog), jackals, crocodiles, pythons, and birds of prey.



FEEDING ECOLOGY AND DIET

Herbivorous; usually forages for grasses, leaves (mostly of lowgrowing plants), tender shoots, fallen fruit and berries, and soft and hardwood tree bark.

REPRODUCTIVE BIOLOGY

Polygamous. Females sexually mature within their first year of life; mating can take place throughout the year, but primarily from January–March; gestation period is from 209–225 days (about seven months); birth is to one young (sometimes two) that weighs 19.4–23.8 oz (550–675 g); young fawns are usually born in dense jungle growth in order to hide until able to move around with mother, usually after two months; fawns have white spots on its coat for camouflage, which later disappear; Chinese populations number about 650,000. Lifespan can be up to 17 years.

CONSERVATION STATUS

Not considered threatened, and not listed by the IUCN. Humans have established wild populations throughout southern England, while some occur on private estates in France.

SIGNIFICANCE TO HUMANS

Its bark helps to alert humans as well as other muntjacs to potential danger, hunted for meat and skins; it is of interest because of its conservation and ungulate lineage importance. Some damage inflicted on agricultural lands, most damage onto young hardwood plantations in western Europe. ◆

Roosevelt's muntjac

Muntiacus rooseveltorum

TAXONOMY

Muntiacus rooseveltorum Osgood, 1932, Laos.

OTHER COMMON NAMES

None known.

PHYSICAL CHARACTERISTICS

Body length: 39-40 in (99-102 cm); shoulder height: approximately 21.1 in (53.5 cm). Relatively light colored brown-black stripes are present at the anterior section of the frontals that extend posterior to the ears, but do not converge. Body coloration is red-brown with very slight mottling. Hoofs are small. White bands on the posterior legs extend medially to the anterior side of the tarsal joint.

DISTRIBUTION

From western Yunnan and Yuanjiang in China southwest to Laos and Vietnam.

HABITAT

Very little is known about the animal's habitat. One of its few records was of one immature male specimen collected during Theodore Roosevelt's expedition to Indochina.

BEHAVIOR

Nothing is known.

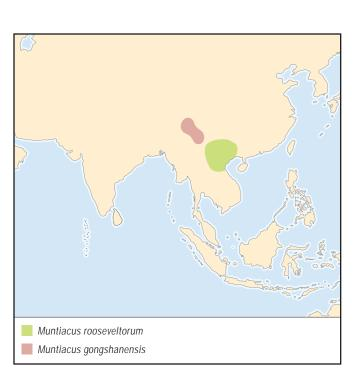
FEEDING ECOLOGY AND DIET Nothing is known.

REPRODUCTIVE BIOLOGY

Nothing is known, though other muntiacs are polygamous.

CONSERVATION STATUS

Generally assumed endangered, though not listed by the IUCN. Only recently rediscovered it is extremely low in population and borders on extinction. Endemic and near-endemic.



SIGNIFICANCE TO HUMANS None known.

Black muntjac

Muntiacus crinifrons

TAXONOMY

Muntiacus crinifrons (Sclater, 1885), Zhejiang, China.

OTHER COMMON NAMES

English: Hairy-fronted muntjac.

PHYSICAL CHARACTERISTICS

Length: 39.4 in (100 cm); height: 18.4 in (47 cm). Body color is totally black-brown. Its head is much lighter in color than the body. Antlers are short and small with tines of 2.6 (6.5 cm) in length. Pedicle is approximately 1.9–2.2 in (4.8–5.5 cm). Long, golden yellow tufts project off the top of the frontals. Dorsal tail is black.

DISTRIBUTION

Originally in southeastern China from the lower Yangtze River to Guangdong and eastern Yunnan; today restricted to only the lower reaches of the Yangtze River in China within the Anwei, Zhejiang, and Jiangxi Province region.

HABITAT

Occurs in mixed forests and scrub ground.

BEHAVIOR

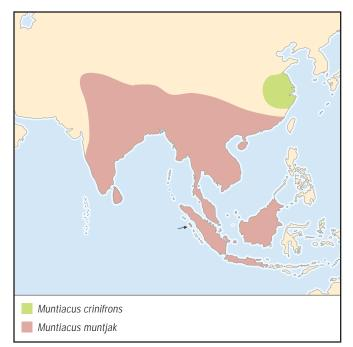
Solitary.

FEEDING ECOLOGY AND DIET

Nothing is known.

REPRODUCTIVE BIOLOGY

Polygamous. Young are born throughout the year following a gestation period of about 210 days. Sexual maturity is reached at approximately one year.



CONSERVATION STATUS

Listed as Vulnerable by the IUCN. Generally is declining in population because of habitat destruction and uncontrolled hunting. Once believed to be few in numbers, in the 1970s it was found to be living in four provinces of east Central China. Now, numbers are estimated to be about 10,000 individuals in an overall range of 29,500 mi² (76,500 km²). Endemic in China.

SIGNIFICANCE TO HUMANS

Hunted for venison and skin. ♦

Fea's muntjac

Muntiacus feae

TAXONOMY

Muntiacus feae (Thomas and Doria, 1889), Tenasserim, Burma.

OTHER COMMON NAMES

English: Fea's rib-faced deer.

PHYSICAL CHARACTERISTICS

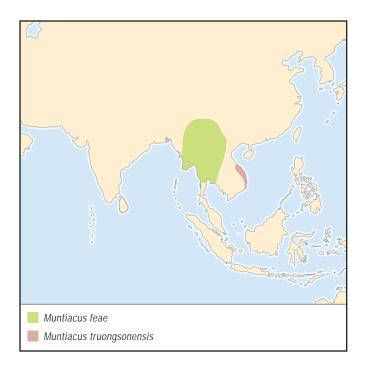
Moderate body size: body length: 39.4–40.9 in (100–104 cm); shoulder height: 23.2–26.8 in (59–68 cm); weight: 40–46 lb (18–21 kg). Tail is dark tan and frontal tufts are bright tan, and shorter than *Muntiacus crinifrons*. Antlers are short and small with tines equivalent to or shorter than the antler pedicles (there is distinct individual variation).

DISTRIBUTION

Yunnan (south Central China), Laos, eastern and peninsular Myanmar, Tenasserim, and Thailand.

HABITAT

Usually in evergreen forests in upland areas. In China, it has been found in mountainous forest comprised of a mixture of coniferous, broadleaf forest or shrub forest at an altitude to 8,200 ft (2,500 m).



BEHAVIOR

Diurnal and solitary.

FEEDING ECOLOGY AND DIET

Grasses, low-growing leaves, and tender shoots.

REPRODUCTIVE BIOLOGY

Polygamous. Gestation period is around 180 days. Young are usually born in dense growth, where they remain hidden until they can move about with the mother. It is now quite rare; total numbers are unknown, but are certainly small.

CONSERVATION STATUS

Generally considered highly endangered. Currently listed as Data Deficient by the IUCN, and listed on the U.S. Endangered Species Act. Restriction to a small roaming area and subjected to uncontrolled hunting by humans have led to its endangered status.

SIGNIFICANCE TO HUMANS

A nuisance in some areas because it destroys trees by ripping off the bark. \blacklozenge

Indian muntjac

Muntiacus muntjak

TAXONOMY

Muntiacus muntjak (Zimmermann, 1780), Java, Indonesia.

OTHER COMMON NAMES

English: Muntjac, barking deer.

PHYSICAL CHARACTERISTICS

Length: 35–53.2 in (89–135 cm); shoulder height: 15.7–25.6 in (40–65 cm); tail length: 5.2–9 in (13–23 cm); weight: 33.1–77.2 lb (15–35 kg); males usually larger than females. Males have small, simple antlers (about 6 in [150 mm]) with long burrs, only one branch with a broad and hairy pivot; females have tufts of hair and small bony knobs that are at the location of antlers in males; both have short coats of hair that can be thick and dense for those living in cooler climates, or thin and less dense for those living in warmer areas. Color of coat is golden tan on the dorsal side, white on the ventral side, and the limbs and face are dark brown to reddish brown. Ears have very little hair; also have tusk-like upper canine teeth measuring about 1 in (200 mm) in males.

DISTRIBUTION

Northeastern Pakistan, India, Sri Lanka, Nepal, southern China, Hainan (China), Vietnam, Malay Peninsula and some nearby islands, Riau Archipelago, Sumatra and Nias Island to the west, Bangka, Belitung Island, Java, Bali, and Borneo.

HABITAT

Tropical deciduous and tropical scrub forests, tropical rainforests, areas of dense vegetation, hilly country, savannas and grasslands, and monsoon forests; stays close to a water source; specifically, on the slopes of the Himalayas, they climb to more than 6,560 ft (2,000 m) of altitude.

BEHAVIOR

Adults are solitary (sometimes moving in pairs or small family groups), except during rutting when home ranges overlap for a short period of time; displays diurnal and nocturnal activity. When sensing detection of predator, they emit sounds similar to a barking dog that may last for more than an hour in order to make predator show itself or leave the area, and may bark more frequently when its environment reduces its ability to see and when the male is rutting (small cries that may approach level of barking). Predators include pythons, jackals, tigers, leopards, and crocodiles.

FEEDING ECOLOGY AND DIET

Omnivorous, typically feeds on the edges of forests or in abandoned clearings, both as a browser and as a grazer; feeding on herbs, fruit, birds' eggs, small animals, sprouts, seeds, and grasses; typically feeds on the edges of forests or in abandoned clearings, they use their canine teeth to bite and their forelegs to deliver strong blows in order to catch small warm-blooded animals.

REPRODUCTIVE BIOLOGY

Polygamous. Females sexually mature in first year of life; they are polyestrous with the estrous cycle lasting 14-21 days and the estrus lasting about two days; no distinct breeding season occurs; usually bear one young at a time; gestation period is about 180 days and birth weight is usually 19.4-22.9 oz (550–650 g). Young leaves territory of mother when it is about six months old to find its own territory; adult may allow an immature male (without complete antlers so are not aggressive and unable to mate) into its territory.

CONSERVATION STATUS

Not threatened. Believed to number about 140,000-150,000 in China.

SIGNIFICANCE TO HUMANS

Indian pheasants hunters use muntjac barking noises as warning signals of approaching predators. The muntjac is hunted for its meat and skins. Heavy populations can destroy trees by tearing off bark, leading to loss of food sources and wood for shelter and fuel.

Bornean yellow muntjac

Muntiacus atherodes

TAXONOMY

Muntiacus atherodes Groves and Grubb, 1982, Sabah, Malaysia.

OTHER COMMON NAMES None known.

PHYSICAL CHARACTERISTICS

Length: 39.4 in (100 cm); height: 19.7 in (50 cm); weight: 29.76-39.02 lb (13.5-17.7 kg). Overall coat is a yellowish orange with a diffuse dark brown line running the length of the spine, being especially prominent on the nape of the neck. The underbelly is pale yellow, buff, or whitish in color. The tail is dark brown on its upper surface (a continuation of the dark dorsal stripe). The un-branched antlers are simply spikes, growing only 0.63–1.67 in (16.0–42.5 mm) long and are rarely, if ever, shed. They are positioned on top of slender forehead pedicels that are 2.6-3.5 in (6.5-8.7 cm) in length. It does not possess frontal tufts of hair.

DISTRIBUTION

Borneo.

HABITAT

Moist forests.

BEHAVIOR

Little is known. Primarily diurnal; usually appear as breeding pair or solitary. Males make the characteristic loud alarm bark, while adult females with young may make short, high-pitched mewing sounds.

FEEDING ECOLOGY AND DIET

Herbs, grasses, leaves, fallen fruit, and seeds.

REPRODUCTIVE BIOLOGY

Polygamous. Gestation most likely around seven months, with normally one young. Young are weaned within two months, and reach sexual maturity between 6-12 months. Population in the provinces of South Anhui and West Zhegang is estimated at 5,000-6,000 individuals. Unknown lifespan.

CONSERVATION STATUS

Not threatened. It is (assumed to be) fairly populated in its territory. Endemic.

SIGNIFICANCE TO HUMANS

Hunted for meat and skins.

Gongshan muntjac

Muntiacus gongshanensis

TAXONOMY

Muntiacus gongshanensis Ma, 1990, Yunnan, China.

OTHER COMMON NAMES

None known.

PHYSICAL CHARACTERISTICS

Length: 39.4 in (100 cm); height: 19.7 in (50 cm).

DISTRIBUTION

Northwestern Yunnan (China) and adjacent (southeast) Tibet; northern Myanmar.

HABITAT

Forests.

BEHAVIOR

Diurnal.

FEEDING ECOLOGY AND DIET

Nothing is known.

REPRODUCTIVE BIOLOGY

Polygamous. Males and females become sexually mature at approximately two years. Mating season takes place during late fall and early winter. Gestation period lasts about six months, after which one or two fawns are born in late spring and early summer.

CONSERVATION STATUS

Listed by the IUCN as Data Deficient. Population has dropped due to habitat loss and hunting.

SIGNIFICANCE TO HUMANS

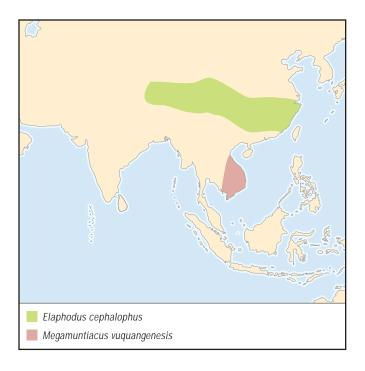
Extensively hunted by local people.

Tufted deer

Elaphodus cephalophus

TAXONOMY

Elaphodus cephalophus Milne-Edwards, 1872, Sichuan, China.



OTHER COMMON NAMES

English: Tibetan muntjac.

PHYSICAL CHARACTERISTICS

Largest muntjac species: head and body length: 43.2–62.4 in (110–160 cm); shoulder height: 19.7–27.6 in (50–70 cm); tail length: 2.8–5.9 in (7–15 cm); weight: 37.5–110.2 lb (17–50 kg). Body is covered with coarse, almost spine-like hairs that give it a shaggy look, general color of upper parts is deep chocolate brown, underbody is white, head and neck are gray; in some cases, a pale streak extends forward from the pedicel and above the eye. Tuft on forehead is blackish brown. Males have tuft of hair on the forehead at the base of the antlers; the antlers themselves are short and often almost hidden by the tuft. Bony pedicels are short and converge at tips.

DISTRIBUTION

Across southern China from eastern Tibet to Zhejiang and Fujian provinces, and northern Myanmar.

HABITAT

Mountainous forests, dense undergrowth at elevations of 980–14,700 ft (300–4,500 m); near water.

BEHAVIOR

Nocturnal, normally solitary, but occasionally travels in pairs. Both sexes bark when suddenly alarmed and during the mating season.

FEEDING ECOLOGY AND DIET

Feeds primarily on grass and other plant material; when feeding, it carries its tail high.

REPRODUCTIVE BIOLOGY

Polygamous. Females become sexually mature at about nine months. Mating occurs in late autumn and early winter; births occur in late spring and early summer; female gives birth to one young after a gestation period of about 180–210 days. Young is colored like adults, but has a row of spots along each side of the midline of the back.

CONSERVATION STATUS Not threatened.

SIGNIFICANCE TO HUMANS Hunted by local people. ◆

Truong Son muntjac

Muntiacus truongsonensis

TAXONOMY

Muntiacus truongsonensis Giao Tuoc et al, 1998, Vietnam.

OTHER COMMON NAMES

English: Dark Annamite muntjac.

PHYSICAL CHARACTERISTICS

Weighs 33 lb (15 kg), and half the size of the common muntjac.

DISTRIBUTION

Vietnam.

HABITAT

Lives in high ridges at altitudes ranging 1,300–3,280 ft (400–1,000 m), in forests with dense undergrowth (ferns and leaf litter), and in secondary wet evergreen forests; such places where its small size allows it to move freely.

BEHAVIOR

Diurnal and nocturnal.

FEEDING ECOLOGY AND DIET

Grasses, low-growing leaves, and tender shoots.

REPRODUCTIVE BIOLOGY

Polygamous. Generally, it has been found that young are born in dense jungle growth, where they remain hidden until they can move around with their mother.

CONSERVATION STATUS

Not threatened. Has not been identified previously because years of armed conflict, steep and rugged terrain, and remoteness have precluded scientific exploration of its territorial region until recently. Hunting may be a threat. As of 2002, the IUCN has not yet assessed. The Deer Specialist Group recommended in 1998 a rating of Data Deficient.

SIGNIFICANCE TO HUMANS

Although hunting is illegal in Vietnam, many people hunt, either for commercial or subsistence purposes. \blacklozenge

Giant muntjac

Megamuntiacus vuquangensis

TAXONOMY

Megamuntiacus vuquangensis Do Tuoc Vu Van Dung et al, 1994, Vietnam. DNA data suggest that the giant muntjac belongs with other muntjacs in the genus *Muntiacus* and not in a genus of its own.

OTHER COMMON NAMES

English: Large-antlered muntjac.

PHYSICAL CHARACTERISTICS

About the size of a large dog, weighs 66–100 lb (30–50 kg). Body color is gray-brown. Tail is short and broad.

DISTRIBUTION

Cambodia, Laos, and Vietnam.

HABITAT

Mostly in evergreen and semi-evergreen forests; apparently prefers primary forests, although it has been seen in second-growth areas and degraded forests. Ranges at altitudes 1,600–3,900 ft (500–1,200 m).

BEHAVIOR

Apparently solitary.

FEEDING ECOLOGY AND DIET

Nothing is known.

REPRODUCTIVE BIOLOGY

Only single young have been observed with females. Mating system not known.

CONSERVATION STATUS

Not listed by the IUCN. Threatened by heavy hunting pressure, as well as by habitat degradation due to logging and slash-and-burn agriculture.

SIGNIFICANCE TO HUMANS

None known. \blacklozenge

Leaf muntjac

Muntiacus putaoensis

TAXONOMY

Muntiacus putaoensis Amato Egan, Rabinowitz, 1999, northern Myanmar.

Resources

Books

- Feldhemer, George A., Lee C. Drickamer, Stephen H. Vessey, and Joseph F. Merritt. *Mammalogy: Adaptation, Diversity, and Ecology.* Boston, MA: WCB McGraw-Hill, 1999.
- Novak, Ronald M. *Walker's Mammals of the World*, Vol. II, 6th ed. Baltimore and London: The Johns Hopkins University Press, 1999.
- Vaughan, Terry A., James M. Ryan, and Nicholas J. Czaplewski. *Mammalogy*, 4th ed. Philadelphia, PA: Saunders College Publishing, 2000.
- Whitfield, Philip. *Macmillan Illustrated Animal Encyclopedia*. New York: Macmillan Publishing Company, 1984.
- Wilson, Don E., and DeeAnn M. Reeder, eds. *Mammal Species* of the World, 2nd ed. Washington, D.C. and London: Smithsonian Institution Press, 1993.

Other

Artiodactyla—Sudokopytníci—Even-toed Ungulates.. Savci. June 5, 2002 [cited April 19,2003]. http://savci.upol.cz/ce.

OTHER COMMON NAMES

English: Leaf deer.

PHYSICAL CHARACTERISTICS

Stands 24–30 in (60–80 cm) tall; shoulder height: 20 in (45 cm); weight: 25 lb (11 kg). Coat is a reddish brown color. Curved, thin, knife-like canine teeth hang from its mouth, with female canines just as long as male canines (very unusual in deer species). Antlers are just a single point, only 1.5 in (38 mm) long.

DISTRIBUTION

Found in northern portion of Myanmar.

HABITAT

Dense forest and high valley jungle habitats at an elevation of 1,500–2,000 ft (450–600 m). Almost always found close to water.

BEHAVIOR

Solitary; diurnal and nocturnal; females fight as much as males for territory.

FEEDING ECOLOGY AND DIET

Browsers and grazers, mostly grasses, fruit, and leaves.

REPRODUCTIVE BIOLOGY

Polygamous. Males and females become sexually mature at approximately two years of age, mating season takes place during late fall and early winter. Gestation period lasts about six months after which one or two fawns are born in late spring and early summer. Young are generally born in dense jungle growth and remain hidden until it can move around with its mother.

CONSERVATION STATUS Not threatened.

SIGNIFICANCE TO HUMANS

Hunting with snares presumably reduced its numbers during the 1990s, even though it is not considered a particularly valuable species (for food, hides, and antlers) because of its small size. \blacklozenge

- Conova, Susan. "Science Finds Smallest Deer." *ABCNews.com*, [cited April 19,2003]. http://abcnews.go.com/sections/science/DailyNews/deer990629.html.
- Datta, Aparajita, Japang Pansa, M. D. Madhusudan, and Charudutt Mishra. "Discovery of the Leaf Deer *Muntiacus putaoensis* in Arunachal Pradesh: An Addition to the Large Mammals of India." *Current Science*, vol. 84, no. 3. February 10, 2003 [cited April 19,2003]. http://www.ncf-india.org/ pubs/Datta%20et%20al%202003.pdf>.
- Hunt, Kathleen. "Transitional Vertebrate Fossils FAQ, Part 2C." *The Talk.Origins Archives*, March 17, 1997 [cited April 17,2003]. http://www.talkorigins.org/faqs/faq-transitional/part2c.html.
- Ma, Shilai, Yingxiang Wang, and Longhui Xu. "Taxonomic and Phylogenetic Studies on the Genus *Muntiacus.*" *Acta Theriologica*, vol. VI, no. 3, (August 1986): 190–209. http://www.nau.edu/qsp/will_downs/80.pdf>.
- Massicot, Paul. Animal Info—Giant Muntjac, October 26, 2002 [cited April 19,2003]. http://www.animalinfo.org/species/artiperi/megavuqu.htm.

Resources

- Massicot, Paul. Animal Info-Leaf Muntjac, October 26, 2002 [cited April 19,2003]. http://www.animalinfo.org/species/artiperi/muntputa.htm.
- Massicot, Paul. Animal Info—Truong Son Muntjac, October 26, 2002 [cited April 17,2003]. http://www.animalinfo.org/species/artiperi/munttruo.htm.
- "Microlivestock: Little-Known Small Animals with a Promising Economic Future." *The National Academies Press*, March 17, 1997 [cited April 17,2003]. http://www.nap.edu/books/030904295X/html/299.html>.
- Muntiacinae. National Center for Biotechnology Information, June 5, 2002 [cited April 19,2003]. http://www.ncbi.nlm .nih.gov/Taxonomy/Browser/wwwtax.cgi?id=34877>.
- "Muntjacs, or Barking Deer." *Walker's Mammals of the World Online*, [cited April 21, 2003]. http://www.press.jhu.edu/books/walker/artiodactyla.cervidae.muntiacus.html>.

- "Rare Endemic Mammals in the Pu Mat National Park." *MekongInfo*, [cited April 17,2003]. http://www.mekonginfo .org/mrc_en/Contact.nsf/0/D62C8A67FE8831E447256C39 002752F6/\$FILE/Endemic_Mammals_e.html>.
- "Saving Wild Places." Northern Forest Complex Project in Myanmar, Wildlife Conservation Society, [cited April 19,2003]. http://www.savingwildplaces.com/swp-home/ swp-protectedareas/61825>.
- Schaller, George B., and Elisabeth S. Vrba. "Description of the Giant Muntjac (Megamuntiacus vuquangensis) in Laos." Wildlife Conservation Society, Bronx, NY and Department of Geology and Geophysics, Yale University, [cited April 19,2003]. http://coombs.anu.edu.au/vern/species/schaller.html.
- "Taxonomy of Mammals, Birds, Amphibians and Reptiles." *Kenyalogy*, [cited April 21, 2003]. http://www.kenyalogy .com/eng/fauna/taxonmam.html>.

William Arthur Atkins

Old World deer (Cervinae)

Class Mammalia Order Artiodactyla Family Cervidae Subfamily Cervinae

Thumbnail description

Only proximal parts of metacarpal bones of the second and fourth fingers (Plesiometacarpalian deer) are retained; vomer is short and does not divide posterior nasal holes; only males have antlers

Size

Large- and medium-sized deer

Number of genera, species

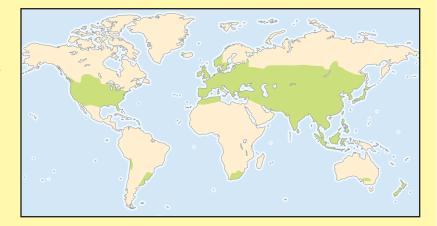
4 genera; 14 species

Habitat

Tend to stay in forests, woodlands, foreststeppe, partly in forested mountains; can adapt to varieties of habitats from marshlands to alpine meadows

Conservation status

Extinct: 1 species; Critically Endangered: 1 species; Endangered: 3 species; Vulnerable 3 species; Data Deficient: 2 species



Distribution


Most of Old World, except Africa (only in northwest and introduced into South Africa); in North America, only one species (*Cervus elaphus*), which is a newcomer

Evolution and systematic

The most ancient deer forms, similar to the modern Axis deer, appeared in early Pleistocene, about two million years ago. A comparative study of extinct and existing forms revealed some trends in body construction and ecology, which helped distinguish between ancient and recent types of Cervinae. The most primitive of deer, they are distributed in India, China, and Indochina, and inhabit tropical forests, shrub lands, and grass thickets, often close to water basins. Species more advanced in evolution adapted to forests that interchanged with clearings so that their diet preferences are wider, and include leaves, tree and bush branches, forbs, and herbs. Some species such as Siberian maral (Cervus elaphus sibiricus) feed on grasses in high numbers, though they need a mixed diet that includes tree or bush leaves and twigs. None of the Cervinae became true grass and roughage eaters like sheep or cattle. A mixed diet facilitated the adaptation to a wide variety of habitats, including forest edges (with raids to neighboring grasslands), as did red deer, fallow deer, and barasingha. Teeth developed higher crowns and so are now adapted to partial feeding of herbal forages. Lower jaws grew longer to develop a significant gape between fangs and premolars. Incisors are still wide, with asymmetric outer edges, adapted to grazing softer vegetation and to browsing. Intestines in red deer and fallow deer are 15-17 times longer than body length, while in true grass and roughage eaters, the length of intestines exceeds body length by 25-30 times.



Fallow deer (*Dama dama*) have palmate, multi-pointed antlers. (Photo by St. Meyers/OKAPIA/Photo Researchers, Inc. Reproduced by permission.)



A barasingha, or swamp deer, (*Cervus duvaucelii*) stag. (Photo by Terry Whittaker/Photo Researchers, Inc. Reproduced by permission.)


Deer that inhabited northern areas differed from southern ones by the type of their coat. They had a thick undercoat, and hair in winter become air-filled and wavy, serving as an impermeable insulate for the animals.

Pere David's deer (*Elaphurus davidianus*) and barasingha (*Cervus duvaucelii*), as inhabitants of marshlands, had long hooves. The species that occupied mountainous areas, such as white-lipped deer (*Cervus albirostris*) had shorter and higher hooves, more adapted to harder ground. As well, the heels of the feet were enlarged, adding to their resilience on hard surfaces. When they moved from a continent to archipelago island, deer usually diminished in size, such as the *Axis* deer of the Indonesian archipelago.

Most deer fawns develop white spots, probably for camouflage. Most primitive deer are often spotty in the adult state, though they manifest no color differences in winter or summer coats, or between sexes. Multicolored ornate coats and different colors in bulls and hinds distinguish the evolutionary advanced species. They also develop a bright, white rump patch (a mirror) around the tail. These color differences all relate to more complicated social behavior. Both mirror and white underparts of the tail enable the herd to more easily follow a leader when danger threatens.

Antlers have become more and more significant as weapons, with the development of one or two brow tines that are important in defending themselves in rival fights. Threepronged deer with long tails (hog deer, *Axis porcinus*; spotted deer, *Axis axis*; barasingha, *Cervus duvaucelii*; and sambar, *Cervus unicolor*) are found in the tropics; four-pronged deer in the warm, temperate zone (sika deer, *Cervus nippon*; and fallow deer, *Dama dama*), five- and six-pronged deer in the cold and alpine zones (izubr in Siberia, *Cervus elaphus xan-thopygus*, elk in northern America, *C. e. canadensis*; and white-lipped deer, *Cervus albirostris*).

Cervinae (in particular the genus *Cervus*), compared with Odocoileinae, have lower reproductive rates, though they better utilize feeding resources and are more resistant to helminth diseases. The high degree of polymorphism is good for selection. The ability of interspecies (and even intergenera) hybridism is an important evolutionary feature of Cervinae. They are well adapted for intensive husbandry.



A sambar (*Cervus unicolor*) feeding. (Photo by Eric & David Hosking/Photo Researchers, Inc. Reproduced by permission.)



A red deer (Cervus elaphus) herd grazing. (Photo by Hans Reinhard. Bruce Coleman, Inc. Reproduced by permission.)

Physical characteristics

Deer vary in size from small to very large, standing high at the shoulders from 25–59 in (63–150 cm). Body is elongated, while legs are short or medium in length. A large bald spot partly covers the nostrils. Ears vary in size from short to long. Mane is typical for some specialized forms; primitive forms have no mane. The tail varies from extremely short and hidden by hairs, to very long. Antlers are rounded, with no less than three tines, and the brow tine is always developed. Some species wear antlers palmate at the top. Incisors are wide, with high crowns, while middle incisors have an elongated outer edge. Some species lack upper fangs. Molars always have high crowns.

Distribution

They occur in Europe and Asia, excluding areas to the north of 60°N, to northwest Africa. In North America, they occur from 60°N to Mexico. They are farmed in New Zealand, Australia, and the South African Republic.

Habitat


Deer inhabit predominantly ecotone habitats such as forest edges, and tend to move to more open habitats like alpine meadows, steppes, and farmed fields, rather than deep into forests. Some species inhabit tall shrub and grass thickets or marshlands.

Behavior

Most species live in small to moderately sized groups. In places of abundant forage, aggregations of tens and hundreds of deer gather. Bulls in these aggregations behave reasonably well, though they immediately establish hierarchy, which causes young males to stay at the periphery. In many species, bulls gather and defend harems of several does during the rut, trying to keep them on their breeding patches, and defend territories against rivals. Deer that inhabited thick groves, jungles, tall grass thickets in river or lake banks behave more like the Capriolinae: they live a solitary life, often are nocturnal, and are strictly linked to their home ranges.

Feeding ecology and diet

The type of feeding in these deer is mixed—they consume both concentrated forage (leaves, soft forest herbs, and fruits) and meadow grasses. This feature facilitates the farming and park breeding of them as they find the food supply (hay) to be acceptable.



The Javan rusa deer (*Cervus timorensis rusa*) is a native of Borneo and Java. (Photo by Andrew J. Martinez/Photo Researchers, Inc. Reproduced by permission.)

Reproductive biology

The reproductive rate of Cervinae is lower than in Odocoileinae. Does give birth to one fawn, and start mating at one and half years. Stags start mating at the age of five years, when they are in full physical maturity and are strong and heavy enough to dominate rivals. Most species are polygamous, with bulls gathering and defending a harem of several does.

Conservation status

For a long time, deer of these subgenera have been game animals, some since ancient times. As a result, many species have become threatened or scarce. Schomburgk's deer (*Cervus schomburgki*) may be Extinct. Pere David's deer (*Elaphurus davidianus*) is Critically Endangered; Calamian deer (*Axis calamianensis*), Bawean hog deer (*Axis kublii*), and Philippines spotted deer (*Cervus alfredi*) are Endangered. Many are con-



Red deer (*Cervus elaphus*) calling to attract mates. (Photo by Hans Reinhard. Bruce Coleman, Inc. Reproduced by permission.)




Red deer (*Cervus elaphus*) fleeing. (Photo by Hans Reinhard. Bruce Coleman, Inc. Reproduced by permission.)


sidered Vulnerable species, including barasingha (*Cervus du-vaucelii*) and Eld's deer subspecies (*C. eldi eldi* from Manipur state in India and *C. e. siamensis* from Thailand, Vietnam, Kampuchea, Laos, and Hainan Island).

Significance to humans

Cervinae includes important game and farming deer due to venison (recently, it has become more highly esteemed due to its low-fat content) and skins (its raw material makes for the best suede). Many parts are valuable for Asian medicine (their prices have exploded since 1960), including velvet antlers, hard antlers, tail, bones, penis, heart, liver, sinews, placenta, and blood. The annual import of velvet antlers to Taiwan reaches 12 tons (11 tonnes) (including a minor percentage of reindeer velvet antlers); Korea also imports 12 tons (11 tonnes) annually and Thailand imports 1.1–3.3 tons (1–3 tonnes). The main antler manufacturer is China; its output is 44–55 tons (40–50 tonnes) per year (mostly from sika deer, and some from red deer). In Russia, which exports 13.2–15.4 tons (12–14 tonnes) per year, there are farms of red deer and sika deer. Antlers are also considered valuable trophies. Since medieval times, castles were adorned with deer heads with magnificent antlers.



1. Hog deer (Axis porcinus); 2. Fallow deer (Dama dama); 3. Chital (Axis axis); 4. Sambar (Cervus unicolor); 5. Pere David's deer (Elaphurus davidianus). (Illustration by Dan Erickson)



1. Barasingha (*Cervus duvaucelii*); 2. Eld's deer (*Cervus eldi*); 3. Red deer (*Cervus elaphus*); 4. Sika deer (*Cervus nippon*); 5. White-lipped deer (*Cervus albirostris*). (Illustration by Dan Erickson)

Species accounts

Hog deer

Axis porcinus

TAXONOMY

Axis porcinus (Zimmermann, 1780), Bengal, India.

OTHER COMMON NAMES

French: Cerf-cochon; German: Schweinshirsch; Spanish: Ciervo porcino.

PHYSICAL CHARACTERISTICS

One of the smallest deer, looks strong despite its small size and short legs. Shoulder height: 24–30 in (60–75 cm); body length: 41–46 in (105–115 cm); tail length: 8 in (20 cm); weight: 79–110 lb (36–50 kg). Coat color is yellowish brown, darkened at the belly. Fawns develop white spots, while in adults spots are concealed. Bucks wear antlers 12 in (30 cm) long with three tines.

DISTRIBUTION

Originated in Pakistan, Indochina, and northern India; was introduced to Australia, New Zealand, the United States (Florida), and to the islands of Madagascar and Mauritius.

HABITAT

In Assam, they inhabit thick grasslands, with grasses taller than 4.9 ft (1.5 m); in shrub lands of Burma, they inhabit mangroves; in Manipur, they inhabit floating islets in Langmak Lake. Usually they keep to dark, poorly observed habitats. They use also clearings with moist pastures in big flood valleys.

BEHAVIOR

Called hog deer due to their special silhouette and behavior (they run away with the head bent downward) and to the peculiar manner in which they run through grass and shrub thickets, without jumping, like a wild hog; they also have a hog-like inclination to wallow in mud. They are crepuscular, live solitarily, so that only a doe and its fawn are paired. Stags are extremely aggressive in defending their home ranges, which they mark by scent gland secretion. In rut, pairs of stag and does are often together. In areas of abundant forage, 10–20 animals gather together. They can easily hide from hunters in grass thickets.

FEEDING ECOLOGY AND DIET

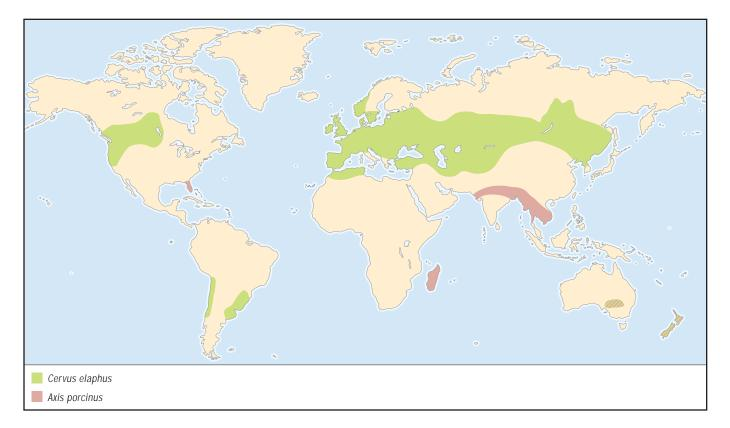
Feed on herbs, forbs, flowers, grasses, and fruits.

REPRODUCTIVE BIOLOGY

Polygamous. Bulls shed antlers in spring. Mating occurs mostly in July–October, and calving in January–April, though rut is possible year-round. Span between two births is about eight to 10 months, gestation period is 180–213 days, one fawn per birth is usual. Does become estrous a month after parturition and, if not mated, come into heat repeatedly. Life expectancy is 30 years.

CONSERVATION STATUS

Not listed by the IUCN, but the main threats are hunting and habitat loss.



SIGNIFICANCE TO HUMANS

Game species hunted for meat and antler trophies. Some species become the predominate animals of game parks: red deer and sika deer. \blacklozenge

Chital

Axis axis

TAXONOMY

Axis axis (Erxleben, 1777), Bihar, India.

OTHER COMMON NAMES

English: Spotted deer; French: Chital; German: Axishirsch; Spanish: Chital.

PHYSICAL CHARACTERISTICS

A medium-sized animal. Shoulder height: 30–38 in (75–97 cm); body length: 43–55 in (110–140 cm); tail length: 8–12 in (20–30 cm); weight: 165–220 lb (75–100 kg). Stags are bigger than hinds. Regarded as the most beautiful of the Old World deer due to ornate coloration: brown with reddish or yellow tinge. Belly, inner parts of legs, and tail are white. Beautiful bright white spots decorate deer all yearlong. There are nearly no signs of sexual dimorphism in color, no mane. Antlers are lyre-like, widely spanned, of three points at each beam with a brow tine (found just above the base) and a forked main beam, inclined backside.

DISTRIBUTION

Originally inhabited thick forests of Hindustan and Sri Lanka, later was introduced by humans to many areas in Australia, New Zealand, the United States (Texas), South America, and Europe.

HABITAT

Usually live near water, in plains and hilly lands covered by monsoon deciduous forests, in thorny shrubs or bamboo forests, sometimes in dry pastures.

BEHAVIOR

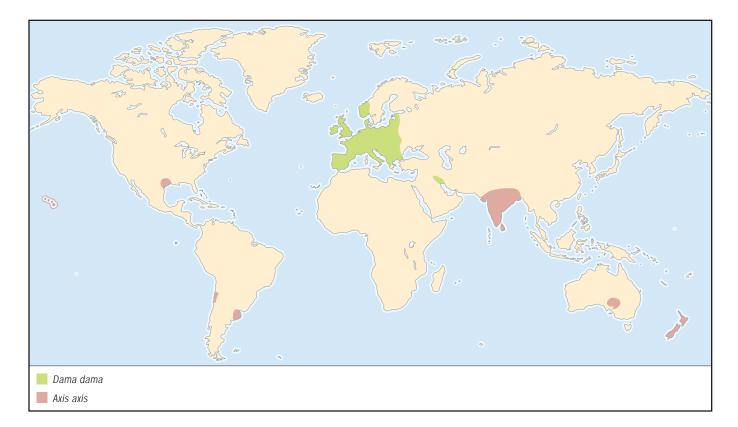
Live in herds, up to hundreds individuals. Herds comprise animals of any sex and age, but old stags live solitary life. In large grazing herds, dominant stags, easily distinguished by size, gorgeous antlers, black neck, bright contrast color of muzzle, occupy a central position; they are surrounded by does, yearlings, and fawns. Peripheral ring is made up of weak stags, young or antler-less or with velvet antlers. Stags are not aggressive, they do not mark and defend their ranges, and rate rivals by evaluating body size, dimensions of antlers, behavior, and thus never launch useless combats. Only equal rivals fight. Chital are extremely settled, they stay in their ranges, even during deadly droughts, which are repeated in India and Sri Lanka every seven to 10 years. Then they die by hundreds and thousands. Chital active at dawn and sunset, they use hot middle part of day for rest. Deer approach human settlements, use arable lands.

FEEDING ECOLOGY AND DIET

Chital feed mainly on herbs and leaves.

REPRODUCTIVE BIOLOGY

Polygynous mating takes place year-round, though mainly during winter. In the same herd, there are animals of various reproductive status: stags with cleaned, hardened antlers ready to mate; does in heat; and animals not in rutting state. Gestation period is seven to eight months, a doe gives birth to one fawn, rarely two. Fawns as old as one and half months can eat herbs, but are usually nursed to an age of six months. Most hinds start reproduction at one and a half years. Stags, due to strong competition among males, participate in breeding from four to five



years when they reach full physical maturity. Life expectation in the wild is nine to 13 years; in parks, as old as 22 years.

CONSERVATION STATUS

Not threatened.

SIGNIFICANCE TO HUMANS

Chital is a popular game deer; once released from human pursuit and predators, its numbers soon exploded to make it a pest for cultivated lands. \blacklozenge

Fallow deer

Dama dama

TAXONOMY

Dama dama (Linnaeus, 1758), Sweden (introduced).

OTHER COMMON NAMES

English: Persian fallow deer; French: Daim; German: Damhirsch; Spanish: Gamo.

PHYSICAL CHARACTERISTICS

Shoulder height: 33–39 in (85–100 cm); body length: 51–63 in (130–160 cm); tail length: 6–7 in (16–19 cm); weight: males 176–186 lb (80–125 kg), females 132–187 lb (60–85 kg).

Coat color is variable; some are reddish, some dark brown, some nearly white. Most of animals develop whitish spots, bright in summer and poorly distinguished in winter. Spots often merge to white stripes, while in some animals a black line goes along the back to tail. Color variation might be caused by domestication; from the Roman Empire times, the deer were bred in game parks throughout Europe. Males sport large palmate antlers. At the age of one, they get spiky antlers; by age three or four, bucks grow three-pointed antlers and the third tine transforms into a wide palm with multiple small tines at the edge. Total length of antlers is up to 15 in (39 cm).

DISTRIBUTION

Primarily inhabited the Mediterranean, then were brought to Europe by Romans where they adapted to wilderness and became a preferred animal to breed in parks. Later introduced to many European countries, to New Zealand, and North and South America.

HABITAT

Prefer open plains and hilly grasslands for grazing; use shrub lands and mixed and deciduous forests for shelter, shade, calving.

BEHAVIOR

Yearlong home range of bulls rarely exceeds 740 acres (300 ha); that of does with calves is about 250 acres (100 ha). In North America, female herds use range to 15 mi² (40 km²) in winter and spring, while in summer their home range decreases to 2-3 mi² (5-8 km²). Insignificant shifts of home range sizes relate to abundance or availability of forage. During rut, bulls are strictly territorial, marking off a small patch, defending it against intrusion of rivals, keeping a harem of does and their offspring, and following each doe in heat until mating. Sounds made by stags in rut resemble snoring or hoarse coughs, and thus are quite distinct from those made by red deer. Stags often fight to establish hierarchy. As soon as rut is over, bulls cease defending activity and form bachelor groups. Segregated does with fawns make own groups.

In wilderness, they are very vigilant; it is difficult to approach them due to their excellent vision, hearing, and olfaction. Fleeing deer rise a tail, displaying a bright white patch bordered by black hairs.

FEEDING ECOLOGY AND DIET

Feed on herbs, forbs, and less on leaves and fruits.

REPRODUCTIVE BIOLOGY

Polygynous. Stags shed antlers in April–May, and regrow them in August. Rut occurs from mid September–November. Gestation period lasts seven and half months, does give birth to one fawn, rarely to twins. First 15–20 days a fawn hide, afterward follows doe in a herd. Fawn is nursed until it is six to nine months old, weaning precedes a new birth. In their second autumn, young doe reach sexual maturity, and by age two can participate in breeding. Males breed at age six to seven years, after reaching full physical maturity, though they are sexually mature at 14 months. Life expectation in captivity is up to 25 years, while usual lifespan in wild is 10–15 years.

CONSERVATION STATUS

Not threatened now. At the same time, subspecies *Dama dama mesopotamica* is considered to be a very rare, Endangered deer.

SIGNIFICANCE TO HUMANS

A significant game species, its meat and antlers considered valuable trophies. The deer most adapted to breeding in game parks. Europe's annual game harvest is up to 30,000 fallow deer. ◆

Pere David's deer

Elaphurus davidianus

TAXONOMY

Elaphurus davidianus Milne-Edwards, 1866, Chihli, China.

OTHER COMMON NAMES

English: Milu; French: Cerf du Pere David; German: Davidshirsche; Spanish: Ciervo del padre David.

PHYSICAL CHARACTERISTICS

Rather large animal. Shoulder height: 47 in (120 cm); body length: 6–6.3 ft (180–190 cm); tail length: 20 in (50 cm); weight: males 500 lb (220 kg); females 300 lb (135 kg).

They look odd, like a combination of deer, camel, cow, and donkey: very long and slender head, small ears, long legs with long and narrow (cow-like) hooves adapted to soft, boggy ground, very long tail ended by a black tuft. Unlike all other deer, the brow's first tine of antlers is forked into backward points. Also unlike other deer, Pere David's deer can grow two pair of antlers during a year, shedding summer antlers in November and growing a new pair in January (to shed it in some weeks). Bulls have a mane under the neck. Coat in summer is reddish rust, and retains long wavy axial hairs yearlong. In winter, the colors change to gray with bright creamy underneath, and dorsal dark stripe.

DISTRIBUTION

One thousand years ago, they inhabited northeastern and east central China. In 1939, the last wild deer was shot near the Yellow Sea.

HABITAT

It is believed that original habitats were marshlands.

BEHAVIOR

Observations in game parks show that the deer like water, readily stay in water for many hours, are good swimmers. Live in bull clans and doe herds. Bulls fight during rut, using antlers, boxing by forelegs, and kicking with hind legs.

FEEDING ECOLOGY AND DIET

Feed on herbs and probably on aquatic plants.

REPRODUCTIVE BIOLOGY

Polygynous. Gestation period is nine months, does give birth to one, rarely, two fawns, that wean in 10–11 months. Sexual maturity appears at 14 months. Life expectancy is to 23 years.

CONSERVATION STATUS

Critically Endangered. Pere David's deer conservation is a classic story of joint efforts of scientists, enthusiastic conservationists, and game managers. To prevent the extinction of the species, owners of European zoos gathered 18 animals, good reproducers, in the Woburn Abbey Park in 1914; there, a population of 90 Pere David's deer was maintained. In spite of foraging problems caused by World Wars I and II, by 1946 the population numbers were 300. Today, hundreds of the deer are in breeding centers throughout the world. In 1986, deer were brought to China to Park Nan Hai-tsu, the center of their distribution a century ago. Reintroduction to the wilderness in a forest reserve near the Yellow Sea is expected soon.

SIGNIFICANCE TO HUMANS

Cultivated as park animals.

Sambar

Cervus unicolor

TAXONOMY

Cervus unicolor Kerr, 1792, Sri Lanka.

OTHER COMMON NAMES

French: Sambar; German: Indischer Pferdehirsch; Spanish: Sambar.



PHYSICAL CHARACTERISTICS

The largest deer in Southeast Asia. Shoulder height: 35–59 in (90–150 cm); body length: 6–9 ft (170–270 cm); tail length: 9–14 in (22–35 cm); weight: 220–300 lb (100–350 kg). Its colors are primitive, monotonous over entire body; sexual dimorphism is well displayed in some species. Antlers are simple, three pointed, later complicated by dividing.

DISTRIBUTION

India, Indochina, and Malaysia.

HABITAT

Inhabitant of moist tropical forests, visit cut clearings to feed on herbs.

BEHAVIOR

Polygynous. Live solitarily or in small family groups (does, yearlings, fawns). Stags keep strictly to their home ranges, which they mark by secretion of pre-antler glands on branches of trees and bushes. Both stags and does are aggressive; stags fight with antlers, does use teeth or start boxing matches with their rivals. They establish hierarchy only by fierce fights. In gatherings of 30–40 individuals, there is the dominating stag in the center, does around, subdominants, and young bachelors at periphery.

FEEDING ECOLOGY AND DIET

Feed on leaves, bark, fruits in woods, on grass in clearings, consuming a great variety of vegetation. Consume numbers of toxic plants, without adverse consequences due to special micro floras in intestines, big size of rumen, and many species of other plants consumed at the same time.

REPRODUCTIVE BIOLOGY

Stags grow antlers in January–April, wear hardened antlers from May–November. Rut occurs mostly in November– December. Gestation lasts six months, coinciding with rut time. Antler shedding occurs in December. Calving peak is April–May, though calving can take place nearly all year long.

CONSERVATION STATUS

Not threatened.

SIGNIFICANCE TO HUMANS

The most important game species in India and other countries. Sambar is bred in game parks of Australia (more than 5,000 deer) and elsewhere. \blacklozenge

Barasingha

Cervus duvaucelii

TAXONOMY

Cervus duvaucelii Cuvier, 1823, northern India.

OTHER COMMON NAMES

English: Swamp deer; French: Cerf de Duvaucel; German: Barasingha; Spanish: Ciervo de Duvaucel.

PHYSICAL CHARACTERISTICS

Shoulder height: 47–49 in (119–124 cm); body length: 71 in (180 cm); tail length: 5–8 in (12–20 cm); weight: 375–610 lb (170–280 kg). Its summer coat is short and pale creamy yellow. In winter, its coat is woolly and brown. Stags are darker with red shading.



DISTRIBUTION

Three subspecies are distinguished: *C. d. duvaucelii*, which inhabits Nepal and northern India; *C. d. branderi* of central India; and *C. d. ranjitsinghi* of eastern India.

HABITAT

Inhabit marshy flood plains, and move in winter to neighboring open grasslands, where deer survive on rough grasses and shrubs. Today, they also occupy broadleaved forests, both dry and moist, with under story of grasses, as well as evergreen thickets and mangroves.

BEHAVIOR

Live in small variable herds (four to 12 animals). The largest aggregations observed comprised 30 deer, though gathering only lasted a day. Breeding herds are mixed (bulls, does, young) and, at the peak of rut, are up to 50 animals. Bachelor groups were observed. Deer easily congregate or disperse, as there are no strong social bonds between animals. Only pairs of doe and a fawn younger than one year are linked.

FEEDING ECOLOGY AND DIET

Feed on grasses, less on aquatic plants in swamps.

REPRODUCTIVE BIOLOGY

Polygynous. Rut is during December–January. Females come into heat once a year, gestation period lasts 240–250 days. The breeding hierarchy is established by fighting among males, dominating males mating with females in heat.

CONSERVATION STATUS

C. d. branderi is Endangered, *C. d. ranjitsingbi* is Critically Endangered, and *C. d. duvaucelii* is Vulnerable. Decline in numbers is rapid due to poaching, drainage of wetlands, shooting to defend crops, and diseases contracted from livestock. The population range is fragmented in the limits of national parks in Nepal and India. However, in natural reserves, a steady revival and even increase in numbers occurs and numbers of *C. d. duvaucelii* currently expanded 3,500.

SIGNIFICANCE TO HUMANS

Game species. Low population numbers determine cultural significance today. Is preserved in parks. ◆

Eld's deer

Cervus eldii

TAXONOMY

Cervus eldi McClelland, 1842, Assam, India.

OTHER COMMON NAMES

English: Brow-antlered deer, thamin; French: Cerf D'Eld; German: Leierhirsch; Spanish: Ciervo de Elde.

PHYSICAL CHARACTERISTICS

Medium sized. Shoulder height: 48–51 in (120–130 cm); body length: 59–67 in (150–170 cm); tail length: 9–10 in (22–25 cm); weight: 210–330 lb (95–150 kg). Color in dorsal part is reddish brown in winter, lighter in summer; hinds lighter colored than stags. Whitish spots at back are noticeable. In adult males, thick and long hair forms a mane on the neck. Unlike other deer, the brow tine of antler forms a continuous curve with the beam (sometimes longer than 3.2 ft [1 m]) and resembles a bow from the side. Often, beam flattens at the end and forked to six to 12 tines. Hooves are adapted to boggy grounds.

DISTRIBUTION

India (Manipur state), Myanmar, Laos, and Vietnam.

HABITAT

Inhabit marshy lowlands with thick reed and grass. On Lake Longtak, wild population stays on a floating raft, formed by marshy soil, turf, and dead vegetation and overgrowth by reeds. During dry season, when the raft sinks, deer find shelter at lakeshores. Also use hilly islets in the lake for feeding and calving.

BEHAVIOR

Live in small groups of four to seven animals; gather in herds to 50 individuals. Adult stags live solitarily; join herd during rut. Wary, active at dusk, stay during heat of day resting at the edges of forests.

FEEDING ECOLOGY AND DIET

Sacharum latifoluum comprise main forage. They feed mostly on grass, while tree parts and fruits are subordinate food.

REPRODUCTIVE BIOLOGY

Polygynous. Shed antlers in June. New antlers are fully developed in three to four months, and are cleaned of velvet in November. Does reach sexual maturity at one or two years, are in heat February–September; estrus repeats each 17 days and lasts two days. Rut occurs in February–May, stags fight fiercely. Gestation period is 242 days, usually it is one young per birth. Weaning occurs in seven months.

CONSERVATION STATUS

C. e. eldii distributed in Manipur, India, in one national park is Critically Endangered, and *C. e. siamensis* distributed in Thailand and Kampuchea, total numbers estimated as 100–200 is Data Deficient. Population is threatened mainly by loss of habitat, and fawns are killed by poachers and wild dogs. Breeding in zoos followed by reintroduction to wilderness would be favorable for the species. *C. e. thamin* inhabiting Myanmar and Thailand are rather numerous, but listed as Lower Risk/Near Threatened. Poaching and loss of habitat due to farming and breeding of livestock cause its numbers to decrease.

SIGNIFICANCE TO HUMANS

Rare species. Many efforts by governments and social organizations are being made for its preservation. \blacklozenge

Sika deer

Cervus nippon

TAXONOMY *Cervus nippon* Temminck, 1838, Japan.

OTHER COMMON NAMES

French: Sika; German: Sikahirsch; Spanish: Sika.

PHYSICAL CHARACTERISTICS

Medium sized. Shoulder height: 25–48 in (65–120 cm); male body length 66–74 in (168–187 cm); female: 59–69 in (149–176 cm); tail length: 6–7 in (17–19 cm); male weight: 230–310 lb (104–139 kg); female: 132–205 lb (60–93 kg). Males sport antlers to five tines, the second brow tine lacking or represented by a small prominence. Antlers forked in upper part or develop three-tined bush. Coat color in winter is brown-olive or reddish brown. Adult deer develop whitish spots on dorsal part of body and shoulders. Rump patch in winter is rather small. Tail adorned by wide black stripe above and is white underside. Rump hair rises to enlarge the mirror surface. In summer, coat is reddish to whitish below, with distinctive white spots on dorsal part and in stripes on sides. Spots better developed in young than in adult animals.

DISTRIBUTION

East China, Taiwan, Korean Peninsula, southern part of the Russian Far East, and Japan; introduced to New Zealand, European part of Russia, and other countries.

HABITAT

Prefer deciduous forests at seashores and surrounding mountain slopes, but escape coniferous and mixed coniferousdeciduous forests, marshy flood plains. Snow cover deeper than 15.7–19.6 in (40–50 cm) is limiting, and areas with snow cover lasting no more than 140 days are preferable.

BEHAVIOR

Live in small mixed herds, four to 20 individuals, but in spring and summer, females with fawns live in separate groups. During rut, a dominating male keeps some females on the home range. The dominating male banishes young males from a herd during rut, but they return back when rut is over. Sedentary; a summer home range of an individual is about 0.4–0.8 mi² (1–2 km²), and groups ranging 1.5–1.9 mi² (4–5 km²). Winter home range is more restricted, to 49–74 ac (20–30 ha). A male arranges six to seven rutting points: by trampling down vegetation, fraying trees with antlers, urinating into a pit, wallowing in mud. At rutting points, males roar.

Excellent runners, can jump to 19.6-26.2 ft (6–8 m) and cross a sea strait as wide as 6 mi (10 km). Animals are extremely vigilant.

FEEDING ECOLOGY AND DIET

Feed in winter on twigs of trees and shrubs, on bark, buds, leaves, and in some areas on acorns. In winter and autumn, herbs and fungi comprise a main part of the diet. Deer nip off very small pieces of each forage.

REPRODUCTIVE BIOLOGY

Polygynous. Shed antlers in March–April, first adult, then young males; growth of antlers starts soon after. Rut starts in October. Gestation period is 233–241 days. The first fawns appear in April, calving lasts till the end of May; there is usually one young per birth, rarely two. Both males and females reach sexual maturity early, but take part in breeding later: males at three to four years, females at two and half years.

CONSERVATION STATUS

Eleven subspecies of sika deer are listed by the IUCN: five as Critically Endangered, two as Endangered, and four as Data Deficient.

SIGNIFICANCE TO HUMANS

Important as game species. As trophies of sport, game meat, antlers, and skin are used. Velvet antlers are valued in Asian medicine. Velvet antler crop farming is significant in China, Thailand, and Korea. At the beginning of the 1980s, there were about 195,000 animals on Chinese farms, mostly *Cervus nippon hortulorum*. In Korea, mainly *Cervus nippon taiouanus* is farmed, to 80,000 by the end of the 1980s. Velvet antlers of a single male bring about \$600 of pure profit. Also, meat, sinews, and tails from farms are used by local inhabitants. ◆

Red deer

Cervus elaphus

TAXONOMY

Cervus elaphus Linnaeus, 1758, Sweden.

OTHER COMMON NAMES

French: Cerf rouge; German: Edelhirsch; Spanish: Ciervo rojo.

PHYSICAL CHARACTERISTICS

Large sized. European red deer (C. e. elaphus) have shoulder height: 47-59 in (120-150 cm); male body length: 69-91 in (175–230 cm); female: 63–83 in (160–210 cm); tail length: 5–7 in (12–19 cm); male weight: 350–530 lb (160–240 kg); female: 264-374 lb (120-170 kg). North American wapiti (C.e. canadensis) have shoulder height: 47-59 in (120-150 cm); male body length: 83-110 in (210-280 cm); female: 70-105 in (180-270 cm); tail length 5–7 in (12–19 cm); male weight: 880 lb (400 kg); female: 570 lb (260 kg). Antlers develop at least five tines, with the second brow tine developed in most subspecies. Yearling males carry a set of long, single-point antlers, which are replaced in the subsequent year with a set of uneven, branched antlers with three or four points on each side. In their fourth year, bulls are fully matured and usually bear antlers with five or more points. Coat in adults is mostly monotonous or darkened at head, neck, lower part of body, and legs. Winter color is grayish brown; summer color is red. Rump patch is obvious, fringy.

DISTRIBUTION

Red deer in historical time inhabited temperate forests as well as plains in Europe, Asia, and North America. They were numerous in western Siberia, Kazakhstan, and the Urals. Extinguished by humans, deer survived in separated areas in mountain forests where there were more chances to survive in bushy thickets and high herbs in river valleys. Today, red deer is rapidly being restored to its distribution area, to occupy new grounds, even in very harsh climates (as in Yakutia).

HABITAT

An ecotone species whose habitat use is concentrated along relatively open areas that provide forage and densely forested areas that provide cover. About 95% of elk use of forage occurs within 650 ft (200 m) of a forage/cover edge. Patches of cover need to be at least 325 ft (100 m) and no more than 1,650 ft (500 m) wide to provide optimum elk habitat. Also inhabit shores of rivulets, open plains, hills, marshlands, and reed thickets in marshy river valleys, as well as mountain terraces and subalpine meadows. In middle Asia, they stay at altitudes to 7,500 ft (2,300 m) and use alpine meadows during many months. In vast monotonous coniferous (larch, less fir and spruce) forests of Siberia, they switch to more open fire-sites and cut clearings, where at the first year plenty of herbs grow and, in some years, overgrowth of broadleaf trees and regrowing of coniferous trees beneath occur. River valleys are especially important as they feed in willow shrubs and poplar groves.

In the most of their range, they meet snow problems. Animals move easily if depth of snow cover reaches 7.8-11.8 in (20-30 cm). Where it exceeds 19.6-23.6 in (50-60 cm), deer gather in limited areas with abundant forage (twigs, sprouts of trees, and shrubs) and move less. Snow depths of 27.5-29.5 in (70–75 cm) is crucial for does and calves, while strong stags survive in places with 39.3 in (100 cm) of snow.

BEHAVIOR

Live by singles (males, female with fawn), family groups (female, fawn, and yearling), and gatherings. During rut, there are either harems or bachelor groups; stags arrange, mark, and defend against invaders. Antler size is a key factor determining a bull's status and breeding privileges. When bulls are relatively equal in size, antlers are used in a pushing match. However, to avoid injuries and even death, physical combat is usually avoided in favor of visual displays to determine dominance.

Adult females often became leaders of family or mixed groups, while the biggest deer governs group of males. Leaders determine direction of movement, start of migration, raid to saltlicks, rhythm of grazing. If a predator attacks, large mixed groups often disperse in all directions.

During year, size of home range is 8–12 mi² (20–30 km²). Animal uses trails, feeding and watering points, steep rock patches to escape from predators. In winter, especially in heavy snow, home range restricted. Observations show that a deer rests (and consequently feeds) five to eight times a day. It chooses rest areas of good observation (slope, forest edge).

In mountains, they make seasonal migrations: ascending in spring to upper forest border and then to alpine meadows. In autumn, animals move back to coniferous forests where snow cover is less deep.

Red deer are good walkers, trotters, and runners. Good swimmers, they can cross wide rivers and swim into an open sea for a significant distances.

Common prey for predators including humans, they are very vigilant. Animals look around 40 times per hour. They often defend themselves against predators by keeping to a rock prominence and using antlers or fore legs. Another way to escape is swimming across a wide and turbulent river or staying in water for a long time.

FEEDING ECOLOGY AND DIET

Feeding niche is wider than in other Cervidae. Main forage comprised of twigs, stems, and leaves of broadleaved trees and shrubs, needles and branches of larch and fir, herbs and sedges, forbs, horsetails, lichens, fruits, and fungi. Some preferable plants are willows, poplar, mountain ash, oak, cowberries, and blackberries.

In North America, they use western hemlock, fir, western red cedar, Oregon grape, Pacific ninebark, red elderberry, cowberries, willows, salal, ferns, sedges, bunchberry, salmonberry, twinflower, skunk cabbage, and wall lettuce.

In many areas, they visit saltlicks and use rivulets in summer and snow in winter for watering.

aggressive behavior.

low mothers. When a calf is three months old, mother grazes elsewhere and returns to it morning and evening to nurse. Lactation lasts till the next rut. Both males and females are sexual matured at one and a half years, though females mate at two and a half years and males at 3-5 years. Young bulls are not allowed to participate in rut by dominating rivals.

Polygynous. In July and August, stags begin to clean velvet

from antlers. Rut starts at the end of August and the beginning

of September and lasts till the end of September, October, or

November. Harem of one stag includes one to five, rarely to

18, does. Harem sizes relate to population density. Elsewhere,

bulls gather to leks, up to 50 individuals; they roar and display

one, rarely two, fawns; at three or four weeks of life, fawns fol-

After a gestation period of 210–255 days, does give birth to

They keep a high reproductive rate, annually increasing in numbers to 30%. In a peak of reproduction, they extinguish forage resources, which leads to a population crash and brings trouble to other ungulates. Growth of population impeded by high mortality (some winters to 50%) due to diseases, affect of heavy and deep snow, predators, and poaching. The mortality among calves is the highest.

CONSERVATION STATUS

REPRODUCTIVE BIOLOGY

As game subjects, they can survive in densely populated countries due to skillful management and conservation measures. In Europe, they are considered endangered, as are red deer in Corsica and Sardinia. In North Africa, C. e. barbarus is Lower Risk/Near Threatened. The red deer inhabiting Central Asia and adjacent Afghanistan, the C. e. hanglu, are Vulnerable. In Sinkiang, the C. e. yarkandensis is Endangered and believed to be extinct. Four other subspecies are listed as Data Deficient.

SIGNIFICANCE TO HUMANS

Important sport game, and in New Zealand of commercial importance also. Since ancient times, value and appreciation of venison has increased, as well as for skins used for manufacturing the best suede. Since the end of 1960s, velvet antlers, tails, pizzles, and sinews are sold to Asia for traditional medicines. Red deer farm production developed so rapidly that they might be considered as a domestic animal. Today, there are more 65,000 deer at Chinese farms (Cervus elaphus xanthopygus, C. e. songarius). In Russia, mostly C. e. sibiricus are farmed.

White-lipped deer

Cervus albirostris

TAXONOMY

Cervus albirostris Przewalski, 1883, Kansu, China.

OTHER COMMON NAMES

English: Thorold's deer; French: Cerf de Thorold; German: Weisslippenhirsch.

PHYSICAL CHARACTERISTICS

Large: shoulder height: 4-4.3 ft (120-130 cm); body length: 6.3–6.6 ft (190–200 cm); tail length: 4–5 in (10–12 cm); weight: 500 lb (230 kg). The deer muzzle, as well upper and lower lips, gorge, and orbit surroundings are pure white. General brown color of coat is ornate in summer with whitish spots, which nearly disappear in autumn and change to grayish brown with creamy under parts. Hairs at the rear back grow forward, giving an appearance of a saddle. Hooves are wide, tall, hard, adapted to mobility. Antlers span is to 4.2 ft (1.3 m), and carry five to six flattened tines, each antler reaching a weight to 15 lb (7 kg).

DISTRIBUTION

Tibetan Plateau in China.

HABITAT

Inhabits forests interchanged with clearings, shrub lands, keeps to alpine meadows at altitudes more than 11,500 ft (3,500 m), and to the border of vegetation that, in Tibet, is at 16,400 ft (5,000 m).

BEHAVIOR

Sedentary, undertake small vertical migrations. Does and yearlings live in groups to 40 individuals, while stags keep solitary or in small group (to eight animals). Social bonds within groups are strong. At rut, mixed herds unite stags, does, and calves in congregations to 200–300 deer (average number 50). Each mixed herd comprises one to eight stags, very aggressive towards each other. Deer easily climb and run across steep mountain slopes due to specific features of their hooves. Often prey of hunting, they are very wary and cannot be easily observed in the wild.

FEEDING ECOLOGY AND DIET

Grasses.

REPRODUCTIVE BIOLOGY

Polygynous. Rut occurs in September–November, gestation period is 7.5–8.3 months (according to other data, 270 days), calving takes place from the end of May to beginning of July, rarely to August. Usually it is one young per birth. Does start reproduction at age three years, stags first mate at five years of age. Life expectancy is to 19 years (in captivity).

CONSERVATION STATUS

Vulnerable. Previously distributed over eastern Tibet, but currently it occurs from the vicinity of Lhasa eastward into western Sichuan and in the eastern two-thirds of Qinghai and into Gansu, where total numbers are estimated at 50,000–100,000. Low density and strong fragmentation of the population reflect both rugged mountains and human impact such as poaching and competition with livestock for pastures.

SIGNIFICANCE TO HUMANS

Hunting for venison, as well as a growing demand for antlers and other parts of body in Asian medicine. \blacklozenge

Common name / Scientific name/ Other common names	Physical characteristics	Habitat and behavior	Distribution	Diet	Conservation status
Timor deer <i>Cervus (Rusa) timorensis</i> English: Sunda sambar; French: Sambar de Timor; German: Timor-Sambar; Spanish: Sambar de Sunda	Grayish brown, coat is rough and coarse in appearance. Ears are broad and slightly rounded. Short legs give stubby appear- ance. Males have three-tined antlers. Head and body length 55.9–72.8 in (142–185 cm), tail length 7.9 in (20 cm), weight 110.2–253.5 lb (50–115 kg).	Deciduous forests, planta- tions, and grasslands on the southern Indonesian islands. Family groups consist of previously single sex groups of 25–1,500 individuals. Primarily nocturnal. Breeding occurs throughout the year, females give birth to one to two offspring.	Java, Bali, Lesser Sunda Islands, Molucca Islands, Sulawesi and Timor (Indonesia). Australia, New Zealand, Caledonia and small islands in Indonesia and off the coast of Australia.	Primarily grasses, also leaves.	Not threatened
Philippine brown deer <i>Cervus (Rusa) mariannus</i> English: Philippine sambar; German: Mähnenhirsch; Spanish: Sambar filipino	Uniformly dark brown, being darker above and paler below and on the legs. Underside of the tail is white. Head and body length 39.4–59.4 in (100–151 cm), tail length 3.1–4.7 in (8–12 cm), shoulder height 121.3–27.6 in (55–70 cm), and weight 88.2–132.3 lb (40–60 kg).	Several habitats in the Philippines, including both Iowlands and densely vege- tated mountain slopes up to elevations of 9,510 ft (2,900 m). Females give birth to one offspring.	Philippines, on Luzon, Mindoro, Mindanao, and Basilan Islands. Introduced to Mariana, Caroline, and Bonin Islands (western Pacific Ocean).	Leaves, buds, grass, berries, and fallen fruit.	Data Deficient
Schomburgk's deer <i>Cervus schomburgki</i> Spanish: Ciervo de Schomburk	Upperparts are uniform brown, under- parts are lighter. Ventral surface of tail is white, legs and crown have reddish tinge. Mane extends down front of the foreleg. Five-tine antlers. Shoulder height 39.4 in (100 cm), tail length 4.1 in (10.3 cm).	Swampy plains with long grass, cane, and shrubs. Avoids densely vegetated areas. Usually spent days resting in the shade and grazed during evening and night. Family groups gener- ally consisted of a buck, a few does, and a few fawns.	Thailand.	Leaves, buds, grass, berries, and fallen fruit.	Extinct
Visayan spotted deer <i>Cervus alfredi</i> English: Philippine spotted deer; German: Prinz-Alfred- Hirsch	Dark brown, with a dark dorsal band bordered with faint dull ochre spots. Underparts and underside of tail is buff. Shoulder height 25.2 in (64 cm).	Habitat is tropical forests. Gestation period of 8 months. Offspring born from May to June. Very little known about behavior.	Philippines, on Masbate, Panay, and Negros Islands; formerly also Seguinjor, Guimares, Cebu, Bohol and perhaps other islands.	Leaves, buds, grass, berries, and fallen fruit.	Endangered

Resources

Books

- Baskin, Leonid, and Kjell Danell. Ecology of Ungulates. A Handbook of Species in Eastern Europe, Northern and Central Asia. Heidelberg: Springer Verlag, 2003.
- Bedi, Ramesh. *Wildlife of India*. New Delhi: Bridgebasi Printers Private Ltd., 1984.
- Flerov, Konstantin K. *Musk Deer and Deer*. Moscow: Izdatelstvo Akademii Nauk SSSR, 1952.
- Geist, Valerius. *Elk Country*. Minoqua, WI: NorthWord Press, 1991.
- ——. Deer of the World: Their Evolution, Behavior, and Ecology. Mechanicsburg, PA: Stackpole Books, 1998.
- Hudson, Robert J., Karl R. Drew, and Leonid M. Baskin. Wildlife Production Systems. Economic Utilization of Wild Ungulates. Cambridge: Cambridge University Press, 1989.

- Harrington, R. "Evolution and Distribution of the Cervidae." In *Biology of Deer Production*, edited by P. F. Fennessy and K. R. Drew. Wellington: The Royal Society of New Zealand, 1985.
- Hofmann, R. R. "Evolution Digestive Physiology of the Deer—Their Morphophysiological Specialization and Adaptation." In *Biology of Deer Production*, edited by P. F. Fennessy and K. R. Drew. Wellington: The Royal Society of New Zealand, 1985.
- Schaller, George B. *Wildlife of the Tibetan Steppe*. Chicago: University of Chicago Press, 1998.
- Sheng, Helin, and Lu Houji. *The Mammalian of China*. Beijing, China Forestry Publishing, 1999.

Leonid Baskin, PhD

Chinese water deer (Hydropotinae)

Class Mammalia Order Artiodactyla Family Cervidae

Thumbnail description

Small, dainty, antlerless deer with large ears and tusks; cold adapted and territorial; a saltor and hider in dense vegetation

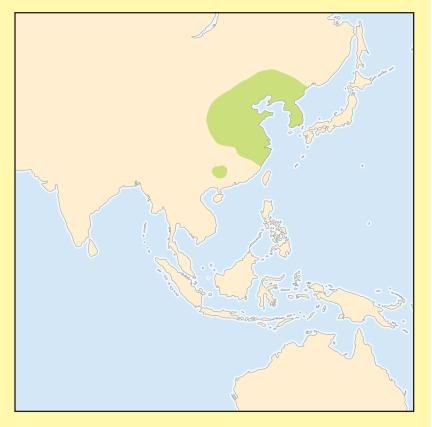
Size

Height 19.6–21.6 in (50–55 cm) at the shoulder; weight 33 lb (15 kg)

Number of genera, species 1 genus; 1 species

Habitat Riparian vegeation such as swamps, reedbeds, and grasslands

Conservation status Lower Risk/Near Threatened



Distribution Coasts and river valleys of eastern China, Korea; introduced in France and England

Evolution and systematics


In the structure of their skulls, brains, appendages, genetics, and the spotting pattern of their fawns, Chinese water deer are closely related to the European roe deer (*Capreolus*) *capreolus*) and moose (*Alces*) of the New World deer subfamily. Males lack antlers, but possess large, protruding upper canines with which they fiercely defend resource territories in fertile flood plains. Together with small cheek teeth, small and simple brains, their selection of highly digestible plant foods and their escape behavior via rapid, long bounds followed by hiding, indicate a very primitive or ancestral condition among deer.

The water deer first appeared some 30 million years ago in the Oligocene. However, it may be secondarily primitive. It may have lost its antlers in favor of large tusks while reverting back to defending small, but resource-rich territories. A similar evolutionary reversal reducing antler size in favor of tusks has been identified in the muntjacs among the Old World deer. Here, phylogenetically young species defending small territories have small, simple, or rudimentary antlers compared to phylogenetically old species with large, complex antlers found on large territories in relatively infertile landscapes. The water deer is unusual in that its primitive adaptations are normally associated with warm climates. However, it is adapted to cold-temperate seasonal climates with frost and snow. It is characterized by an exceptionally high reproductive output and early sexual maturation, which matches the ecological opportunities and dangers in flat valleys with large, flooding rivers. The genus consists of a single species, *Hydropotes inermis*, and two subspecies: *Hydropotes inermis inermis*, found in eastern China, and *Hydropotes inermis argyropus* of Korea.

The taxonomy for this species is *Hydropotes inermis* Swinhoe, 1870, Kiangsu, China.

Physical characteristics

The water deer is a small, elegant animal with narrow pectoral and pelvic girdles, long legs, and a long, graceful neck. Its powerful hind legs are longer than its front legs, so that its haunches are carried higher than the shoulders. It runs with rabbit-like jumps. In the groin of each leg is an inguinal



The Chinese water deer (*Hydropotes inermis*) has a small scent gland in front of its eyes. (Photo by D. G. Huckaby/Mammal Images Library of the American Society of Mammalogists.)

gland used for scent marking; this deer is the only member of the Cervidae to possess such glands. The short tail is no more than 1.9–3.8 in (5–10 cm) in length and is almost invisible, except when it is held raised by the male during the rut. This deer characteristically stands alert, with its head held high and its ears erect.

The most striking features are the long, curved upper canines in the male, measuring 2.1 in (5.5 cm) on average in length. At the end of the male's first winter, his canines will be about half their full size; final length is reached after about 18 months. These canines are held loosely in their sockets, with their movement controlled by facial muscles. The male can draw them backwards out of the way when eating. In aggressive encounters, he thrusts his canines out and draws in his lower lip to pull his teeth closer together. He then presents an impressive two-pronged weapon to rival males. The female, by comparison, has tiny canines measuring just over 0.2 in (0.5 cm).

In the fall, this deer's red or reddish brown summer coat is gradually replaced by a thicker, coarse-haired winter coat that varies from light brown to grayish brown. Neither the head nor the tail poles are well differentiated as in gregarious deer; consequently, this deer's coat is little differentiated.

Distribution

Formerly widespread in eastern China, the Chinese subspecies is now largely restricted to the lower reaches of the Yangtze River, coastal Jiangsu province, and islands of Zhe-



Both sexes of Chinese water deer (*Hydropotes inermis*) have tusks that protrude from their upper jaw, but neither has antlers. (Photo by © Clive Druett/Papilio/Corbis. Reproduced by permission.)

jiang. Feral populations dating to the mid-twentieth century are well established in southern England, and highly localized populations are found in France. The Korean subspecies is thought to have a wide distribution, but evidence is lacking.

Habitat

True to its name, the water deer occupies fertile river valleys as well as well-vegetated lake shores and coastal areas where tall reeds, rushes, sedges, and grasses provide it with cover. A proficient swimmer, it can swim several miles to make use of river islands.

Seasonal flooding of river deltas forces water deer to higher ground. They head up to hill grassland, where they venture into open fields, providing there is tall vegetation within easy reach. Other seasonal movements in search of better grazing may also be undertaken.

Behavior

Apart from during the rutting season, water deer are solitary animals, and males are highly territorial. Each male marks out his territory with urine and feces. Sometimes a small pit is dug and it is possible that in digging, the male releases scent from the interdigital glands on its feet. The male also scent-marks by holding a thin tree in his mouth behind the upper canines and rubbing his pre-orbital glands against it. Males may also bite off vegetation to delineate territorial boundaries.

Confrontations between males begin with the animals walking slowly and stiffly towards each other, before turning to walk in parallel 32-64 ft (10-20 m) apart, to assess each

other. One male may then succeed in chasing off his rival, making clicking noises as he pursues his vanquished foe. However, if the conflict is not thus resolved, the males will fight. Each tries to wound the other on the head, shoulders, or back, by stabbing or tearing with his upper canines. Numerous long scars and torn ears seen on males indicate that fighting is frequent. Tufts of hair are most commonly found on the ground in November and December, showing that encounters are heavily concentrated around the rut.

Females do not seem to be territorial outside the breeding season and can be seen in small groups, although individual deer do not appear to be associated; they will disperse separately at any sign of danger. Females show aggression towards each other immediately before and after the birth of their young and will chase other females from their birth territories.

Communication between these solitary animals generally takes the form of low growling barks. They are certainly used as calls of alarm, but they are also directed repeatedly at other deer or humans for reasons that are unknown.

Feeding ecology and diet

This species spends roughly half its waking hours feeding, with 20 minute periods broken by spells of rest or rumina-

tion. Peak feeding activity is recorded around dawn and dusk. The water deer feeds at night too, although it is not known how much time is spent on nocturnal foraging. It is often observed grazing in the open, where it relies on good eyesight and smell to detect danger.

The water deer is a concentrate selector, avoiding lowgrade food, but the degree of selectivity appears to vary between locations. One study in China of water deer rumens showed that the leaves of herbs made up 59% of the diet, with grasses and sedges comprising 24% and woody material 17%. Another study showed herbs constituted 93% of its diet.

Reproductive biology

During the annual rut in November and December, the male will seek out and follow females, giving soft squeaking contact calls and checking for signs of estrus by lowering his neck and rotating his head with ears flapping. Scent plays an important part in courtship, with both animals sniffing each other.

Mating among water deer is polygynous, with most females being mated inside the buck's own territory. After repeated mountings, copulation is brief. Gestation is normally around 180 days.



The Chinese water deer (*Hydropotes inermis*) is native to China. A male is shown here. (Photo by Rod Williams/Naturepl.com. Reproduced by permission.)

Water deer have been known to produce up to seven young, but two to three is normal for this species, the most prolific of all deer. The female often gives birth to her spotted young in the open, but they are quickly taken to concealing vegetation, where they will remain most of the time for up to a month. During these first few weeks, fawns come out play. Once driven from the natal territory in late summer, young deer sometimes continue to associate with each other, later separating to begin a solitary existence.

Conservation status

Although classified as a protected species in China, levels of hunting permitted during the 1990s did not appear to be sustainable. Population estimates at that time suggested a figure of no more than 10,000 individuals, yet this figure was given by the government as the annual tally hunted legally. Scientists also report at the beginning of the twenty-first century increased levels of poaching in eastern China. The IUCN lists the species as Lower Risk/Near Threatened.

Water deer are suffering increasing losses of habitat through conversion of wetlands to agriculture and aquaculture; significant losses have been recorded around the Yancheng coastal wetlands, one of the main strongholds. Construction of the Three Gorges Dam may have a huge impact on water deer habitats along the Yangtze River and associated waters. Ironically, numbers of this subspecies in southern England continue to expand following accidental introductions in the 1940s. It is feasible that numbers there may eventually exceed those in its native China.

Although the status of Siberian water deer (*Hydropotes inermis argyropus*) in Korea is not well documented (listed as Data Deficient), this subspecies is thought to be widespread and abundant. Proposals to establish a huge national park in the demilitarized zone between North and South Korea show that positive action that would protect this deer is being considered.

Significance to humans

This deer's tendency to remain standing still in the open makes it an easy target for hunters, both for meat and for its stomach colostrum, a prized ingredient in folk medicine. Formerly, it was viewed as a crop pest in China and slaughtered as such until rarity and legal protection ended this practice. Rapid growth, early maturity, and high fecundity make water deer considered for domestication. However, livestock farmers are deterred by this solitary species' reputation for territorial aggression.



Chinese water deer (*Hydropotes inermis*). (Illustration by Barbara Duperron)

Resources

Books

- Cooke, A., and L. Farrell. *Chinese Water Deer*. Fordingbridge, UK: The Mammal Society and British Deer Society, 1998.
- Geist, V. Deer of the World. Mechanicsburg, PA: Stackpole Books, 1998.
- Macdonald, D. *The New Encyclopedia of Mammals*. Oxford: Oxford University Press, 2001.
- Office of International Affairs. *Microlivestock: Little-known Small Animals with a Promising Economic Future*. Washington, DC: National Academy Press, 1991.
- Putman, R. *The Natural History of Deer.* Ithaca, NY: Comstock Publishing Associates, 1989.

Organizations

British Deer Society. Burgate Manor, Fordingbridge, NH SP6 1EF England. Phone: 1425 655434. Fax: 1425 655433. E-mail: h.q@bds.org.uk Web site: http://www.bds.org.uk

Derek William Niemann, BA

New World deer (Capriolinae)

Class Mammalia Order Artiodactyla Family Cervidae Subfamily Capriolinae

Thumbnail description

New World deer have preserved the distal rudiments of the lateral metacarpal bones; the middle parts of the lateral metacarpae are reduced; and posterior portion of the nasal cavity is divided into two chambers by the vomer, which feature is retained in South American deer, but is lacking in moose and roe deer

Size

Vary in size from very small (pudu) to the largest among Cervidae (moose)

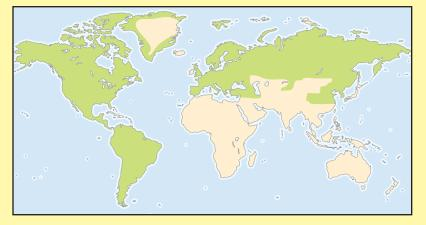
Number of genera, species 9 genera; 27 species

Habitat

Woodlands and shrublands, often forest edges; many populations of reindeer inhabit tundra or arctic desert yearlong, others migrate to openness of sub-arctic tundra for summer

Conservation status

Endangered: 1 species; Vulnerable: 2 species; Lower Risk/Near Threatened: 3 species; Data Deficient: 7 species



Distribution

North America, South America, Europe, and northern Asia

Evolution and systematics

Recent paleontological research in the high Arctic suggest that as late as mid-Pliocene times the Arctic portions of North America and Asia were covered by temperate forests. Together with the zoogeography and fossil record of New World deer species, this suggests that their origin lay in these northern land masses in late Tertiary times. From here they dispersed southward as climates cooled into periodic continental glaciations. The fossil record of New World deer is limited by the facts that huge continental glaciers destroyed Tertiary fossil deposits over enormous areas, while in unglaciated regions where rich plant fossil deposits are found, the acidic conditions favoring these dissolve bones. We have thus no idea what early New World deer looked like. When they first appear in areas south of the continental glaciations in North America or Eurasia, they are already well differentiated and close to modern genera. After they enter South America with the onset of major glaciations some 2 million years ago (mya), they evolved rapidly into a large array of diverse species, only some of which survived to the present. Here they evolved dwarfs, such as pudu (Pudu pudu, P. mephistophiles) and brocket deer (Mazama spp.); mountain climbing, short-legged specialists such as the huemul (Hippocamelus antisensis, H. bisculus); sophisticated swamp dwellers such as the marsh deer (Blastocerus dichotomus); gregarious plains dwellers such as pampas deer (Ozotocerus bezoarticus); as well as massively antlered, large-bodied steppe deer that are now extinct (Morenelaphus). In the north they evolved giants such as moose (Alces); herd forming reindeer or caribou (Rangifer tarandus); a large-bodied extinct form Torontoceros; forest and swamp dwellers such as the ancient white-tailed deer (Odocoileus virginianus), the oldest deer species in the world; rainforest and mountain dwellers such as black-tailed and mule deer (O. *hemionus*); as well as a large, short-legged, cliff adapted Rocky Mountain deer, Navaboceros, which vanished at the end of the Pleistocene. Closely related to these North Americans are the roe deer (Capreolus capreolus, C. pygargus) of Eurasia, which is a cold-climate specialist and the Chinese water deer (Hydropotes inermis). A sparse fossil record suggests that there were a few more species present in late Pliocene times. Compared to Old World deer, New World deer are more differentiated from and less related to on another. They thrived in the ecological turmoil of the Pleistocene and have often taken advantage of humanmade landscape changes in the Recent. They also suffered fewer extinctions than other groups of large mammals.

A characteristic of New World deer is that they appear in the fossil record in order of adaptation to cold climates. The



Black-tailed deer (*Odocoileus hemionus*) wading in the Pacific Ocean surf near the mouth of Ozette River, in Washington, USA. (Photo by Lee Rentz. Bruce Coleman, Inc. Reproduced by permission.)

species most tolerant of heat, and which therefore disperses into and colonizes tropical South America, is the white-tailed deer. A species very similar, if not identical, to it shows up in southern North America at the end of the Blancan period almost 4 mya. Moose appear about 2.6 mya. Roe deer appear about 2 mya, and reindeer, the most cold-adapted genus, appears about 1 mya. This genus is the sister genus to *Navahoceros*, suggesting that competition segregated these originally montane lineages, with reindeer exploiting the alpine and subalpine slopes while *Navahoceros* sought refuge in cliffs. Similar ecological division is seen in extant Asiatic goat (*Capra*) and sheep (*Ovis*).

Moose appear in the Pliocene fossil record first in western Eurasia. They are then large, plains-dwelling, long-legged runners (*Alces [Libralces] gallicus*), about the size of a red deer (*Cervus elaphus*), with a normal deer face and extraordinary long spoon-shaped antlers. There appear to be several species. Moose are next seen in mid-Pleistocene Eurasia during the major glaciations. It has grown into a massive giant (*Alces [Cervalces] latifrons*). The huge antlers are more palmate and have shorter beams than the Pliocene specimen. The skull is intermediate between that of a normal deer and contemporary moose. Such moose cross into North America, where they grow into long-legged trotters with complex large tri-lobed antlers, but retain the primitive deer-like skull (Cervalces scotti). This American stag-moose is narrowly associated with huge Pleistocene pro-glacial lakes, which were apparently its escape terrain from the many large predator species found in North America. In Siberia moose continue to evolve into the modern moose. These have even larger palms and much shorter antler beams, the muzzle became adapted to feeding on underwater vegetation, while the body changed from that of a cursor (runner) to that of a trotter. After post-Pleistocene megafaunal extinction in North America, Siberian moose colonize the northern half of that continent beginning about 10,000 years ago, where they are now widely distributed. Two fairly distinct modern moose evolved, one the west Siberian-European form, and the other the east Siberian-American form. Despite great physical differences, moose share diagnostic behaviors with white-tailed deer, mule deer, and caribou. They twin readily, and moose remained in cold climates throughout.

The Odocoileinae comprise four groups of species: North American *Odocoileus* deer and South American deer, reindeer, moose, and roe deer. They all branched early from an ancestral stem into different evolutionary radiations, but retain common features in body plan, behavior, and ecology. The *Odocoileus* and South American deer comprise one tribe, ac-



White-tailed buck (*Odocoileus virginianus*) with twigs and leaves caught in his antlers. He has been "fighting" brush, an activity related to rutting behavior. (Photo by Erwin and Peggy Bauer. Bruce Coleman, Inc. Reproduced by permission.)

cording to G. G. Simpson. These deer may be found from the Arctic Circle in Canada south to the glaciers of southern Chile, but the majority of species live in warm climates. Moose, reindeer, and roe deer are each placed into separate tribes. These deer live in the cold northern environments, including the high arctic, and have never colonized southern latitudes.


All Odocoileinae retain distal rudiments of the lateral metacarpal bones II and V, but which still retain hoof functions. Another feature is the division of the posterior portion of the nasal cavity into two chambers by the vomer. However, this feature is missing in moose and roe deer. Males have a pendular penis. Antlers are found in all genera. The dwarf deer of South America may be secondarily dwarfed, as they are exceedingly closely related to the older and more ubiquitous white-tailed deer. This species ranges from near the Arctic Circle in Canada to 18° south of the equator in South America. The short dagger-like antlers of the dwarf deer may be related to territorial defense. Reindeer and caribou have the largest antlers relative to body size among deer, while their



The pampas deer (*Ozotoceros bezoarticus*) is mostly sedentary. (Photo by François Gohier/Photo Researchers, Inc. Reproduced by permission.)



Black-tailed deer (*Odocoileus hemionus*) use their antlers to fight. (Photo by Mark Newman/Photo Researchers, Inc. Reproduced by permission.)



A key deer doe (*Odocoileus virginianus clavium*) with a cattle egret (*Bubulcus ibis*). (Photo by Claudine Laabs/Photo Researchers, Inc. Reproduced by permission.)

females also carry antlers except in some woodland populations. They also are the most cursorial and gregarious deer alive.

Physical characteristics

All Capriolinae retain distal rudiments of the lateral metacarpal bones II and V, though they are important to the functioning of lateral toes. Another feature, the posterior portion of the nasal cavity that is divided into two chambers by the vomer, is retained in South American deer, but is lacking in moose and roe deer. There are different varieties of antler structure in Odocoileinae: simple spiked (*Mazama, Pudu*), bifurcate (*Hippocamelus*), dichotomous (*Blastocerus*), or branched (*Odocoileus, Rangifer*). Moose often sport wide spade-like antlers. Normally, only males wear antlers, though reindeer females grow antlers as well.

Distribution

Six genera, including *Odocoileus*, *Ozotocerus*, *Blastocerus*, *Hippocamelus*, *Mazama*, and *Pudu*, live only in the New World. One genus, *Capreolus*, is known in Eurasia only. *Alces* and *Rangifer* inhabit both North America and Eurasia.

The Chilean pudu (*Pudu pudu*) is the smallest deer in the world. (Photo by Tom McHugh/Photo Researchers, Inc. Reproduced by permission.)

Habitat

Deer belonging to Capriolinae adapt to diverse habitats. Dwarf forms of deer with short antlers and long tails (brocket deer, *Mazama*) are inhabitants of tropical latitudes, while large



White-tailed deer (*Odocoileus virginianus*) fleeing. (Photo by Tom Brakefield. Bruce Coleman, Inc. Reproduced by permission.)



A reindeer (*Rangifer tarandus*) shedding velvet. (Photo by John Shaw. Bruce Coleman, Inc. Reproduced by permission.)

deer with dichotomous antlers (marsh deer, *Blastocerus dichotomus*) inhabit tropical and subtropical marshlands. Tropical savanna is the favored habitat for pampas deer (*Blastocerus campestris*). Subarctic dwellers are roe deer, white-tailed deer, black-tailed deer (*Odocoileus hemionus*), and moose and reindeer inhabit cold temperate subarctic forests, alpine, and subarctic tundra.

Behavior

The dwarf and mountain deer of South and Central America are classical territory defenders and hiders. Capreolus males defend large territories and bond females that live within their territory. This species is a classical saltor (jumper) that relies on short runs over obstacles and then hides. Odocoileus may defend fawning territories, but otherwise related females form clans so that they move over a shared home range. Males form unstable fraternal groups but disperse and compete individually over females during the rut. These deer rely on sprinting or specialized locomotion to escape predators as well as on hiding. They may form a large selfish herd in open grasslands. Pampas deer also rely on large selfish herds to escape predators, while swamp deer use extensive wetlands for that purpose. South American deer, unlike North American species, are exceedingly sensitive to predation by feral dogs as there are no native wolf-sized canids in South America. Moose live dispersed much of the time, but bulls may form unstable fraternal groups in spring and after the rut in fall. Female moose are likely to join bulls socially only if they are neither pregnant nor have a calf at heel. Moose escape predators primarily by running over obstacles that are low relative



A mule deer (*Odocoileus hemionus*) lip curl seen during mating season. (Photo by E & P Bauer. Bruce Coleman, Inc. Reproduced by permission.)

to the moose, but high relative to the pursuing predators, who then must expend great amounts of energy to follow the fleeing moose. In deep snow moose turn and fight predators using both front and hind legs. Reindeer and caribou form highly gregarious selfish herds and excel at sustained high speed running to escape predators. In sedentary populations females disperse and give birth in hiding. In migratory populations they move northward in spring onto open terrain where they congregate into birthing herds. This overloads pursuing wolves and grizzly bears with calves. The calves are highly developed at birth and soon follow the female, who produces the richest milk among all deer, ensuring rapid growth of the calf to a survivable size. This is the most migratory species of large terrestrial mammal. Bulls advertise with antlers during the rut. Females use antlers to ward off young bulls in winter, who might otherwise parasitize the female's work of digging craters in deep snow to reach lichens. Both Rangifer and Alces are large Ice Age giants compared to other species in their family.

Feeding ecology and diet

The Capriolinae diet comprises highly nutritive forages of low-fiber content: forbs, flowers, and leaves, but rarely



The antlers of the Mexican red brocket deer (*Mazama americana temana*) point backwards. (Photo by Kenneth W. Fink/Photo Researchers, Inc. Reproduced by permission.)

grass. The type of diet determines speciation of the digestive system: a large mouth enables the browsing of branches, while a long sensitive tongue helps to choose among forbs and foliage. Some species have a relatively small rumen, large salivary glands, and rapid digestion. Intestines are rather short—12 to 15 times longer than body. Consequently, interchanging periods of grazing and ruminating are short. If these deer, by necessity, feed on rough fibrous forage, there are fewer interchanging of grazing and ruminating periods during their diurnal activity (only five to six, rather than the usual eight to 12).

Reproductive biology

Capriolinae are polygynous, though the overall reproductive strategy of Capriolinae differs from that of Cervinae. They have a higher reproductive rate and mature sexually earlier; most genera produce two fawns per birth. Consequently, Capriolinae species have higher population densities, including mule deer, caribou, and moose. At the same time, the species are reproductively isolated: for instance, male hybrids between the European and Siberian roe deer as well as between white-tailed deer and mule deer are sterile. Hybridization between white-tailed and black-tailed deer is restricted. Capriolinae poorly resist diseases and parasites, and poorly adapt to new conditions.

Conservation status

Deer that inhabit Central and South America (pampas deer, *Ozotoceros bezoarticus*; marsh deer, *Blastocerus dichotomus*; huemul and pudu, *Pudu* spp.; brocket deer, *Mazama* spp.); and



The marsh deer (*Blastocerus dichotomus*) is the largest deer in South America. (Photo by Jany Sauvanet/Photo Researchers, Inc. Reproduced by permission.)


some subspecies from the southern part of North America have experienced severe pressure from hunters and have been on the brink of extinction. These species would greatly benefit from preservation and conservation efforts. Pampas deer, for instance, were harvested by the millions in the nineteenth century, and currently is Lower Risk/Near Threatened. The subfamily Capriolinae also includes the most numerous species on Earth, including white-tailed deer, black-tailed deer, reindeer, roe deer, and moose.

Most threatened are the Capriolinae in South America, where poor residents use subsistence hunting and do not distinguish between rare species that need to be preserved and flourishing species that need regular game management. In many South American countries, there is a fierce competition between deer and livestock for pastures. Also, a drastic decrease of habitats occurs due to drainage, farm development of grasslands, and forest cut. The Chilean huemul (*Hippocamelus bisulcus*) is considered Endangered. Marsh deer (*Blastocerus dichotomus*) and Chilean pudu (*Pudu pudu*) are considered Vulnerable. Less studied, Data Deficient are: Peruvian huemul (*Hippocamelus antisensis*), and six species (of seven known) of brocket deer (*Mazama* spp.).


Significance to humans

Roe deer, moose, and white-tailed deer benefit from successful, extremely productive game husbandry, though farming proved to be unsuccessful. Consequently, their future lies in game management.

Reindeer is the only deer species to become domesticated. It supports local cultures throughout northern Eurasia in this capacity. Wild migratory reindeer and caribou are also significant in northern economies. While moose can be tamed and used for riding, as beasts of burden, and for milking, their fickle feeding habits and susceptibility to livestock diseases makes them difficult to keep. They are a productive, highly appreciated meat source throughout their range. Whitetailed, black-tailed, and mule deer, after recovery from severe depletion at the end of the nineteenth century, support today a rich hunting economy in North America. Roe deer fulfill a similar role in Europe.



1. Siberian roe deer (*Capreolus pygargus*); 2. European roe deer (*Capreolus capreolus*); 3. Marsh deer (*Blastocerus dichotomus*); 4. Black-tailed deer (*Odocoileus hemionus*); 5. White-tailed deer (*Odocoileus virginianus*). (Illustration by John Megahan)



Reindeer (*Rangifer tarandus*);
 Chilean huemul (*Hippocamelus bisulcus*);
 Red brocket (*Mazama americana*);
 Southern pudu (*Pudu pudu*);
 Moose (*Alces alces*). (Illustration by John Megahan)

Species accounts

European roe deer

Capreolus capreolus

TAXONOMY

Capreolus capreolus (Linnaeus, 1758), Sweden.

OTHER COMMON NAMES

French: Chevreuil; German: Reh; Spanish: El corzo.

PHYSICAL CHARACTERISTICS

Small animal. Shoulder height: 24–35 in (60–90 cm); body length: males 39–54 in (100–137 cm), females 37–54 in (94–136 cm); weight: males 46–75 lb (21–34 kg), females 42–71 lb (19–32 kg). Very slender, with long, slim legs and nearly invisible tail. Preorbital gland is rudimentary. There is large bald spot on the end of the muzzle between and around nostrils. Antlers are small, usually forked in three at the end, with a lack of brow tine. Small protuberances develop along beams. Coat is monotonously colored, gray in winter (with brownish or reddish tint) and red with lighter belly in summer. Rump patch is white. Fawns develop spots.

DISTRIBUTION

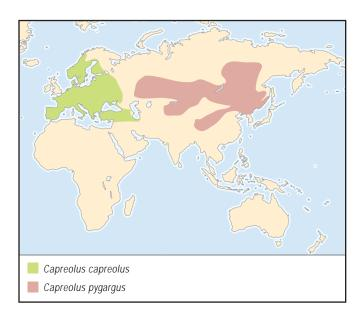
Throughout Europe, including Britain and Sicily (except in Corsica and Sardinia); none in close coniferous forests of Scandinavia and northern Russia.

HABITAT

Inhabit dry plains and mountains, in varieties of landscapes where forest islands interchange with steppe and meadows. Mature broadleaved forests also attract them, as well as shrubs and tall grass, which are used for shelter. In many countries of Central and Western Europe, they spend most time on farmed fields.

BEHAVIOR

Live solitarily or in small family groups (doe, fawn, yearling), except in rut season. Aggregations to tens of animals without social



bonds appear in areas with abundant forage. Once disturbed, animals scatter. Males defend their territories against invaders: they mark it by horning trees, as well as leaving secretions from scent glands. Does keep to their home ranges and defend it from other does. Strong bonds to home ranges are a distinguishing feature of roe deer. A male home range about 990–2,100 ac (400–850 ha) usually overlap some ranges of does (490–700 ac [200–700 ha]).

Combats between bulls are frequent, even out of rut season; males even fight females. Good swimmers and jumpers. Diurnal activity is highest at dawn and dusk. Extremely wary; looking around takes up to 50% of active time. When disturbed, they make a typical bark, strike the ground with the front leg hooves, run away showing bright white tail mirror, and making signal jumps.

FEEDING ECOLOGY AND DIET

Feed mostly on herbs, less on leaves, buds, fruits, cereals, and sedges. In winter, twigs are preferable, as well as dry grasses, fallen leaves, mosses, and tree lichens; in summer, they browse green soft shoots of cereals and sedges. Fungi are eaten yearround. To reach upper branches or highly hanging fruits, they rise on hind legs. Animals even dig at snow or soil to get to roots in farmed fields. Can stay without water, using moisture in vegetation, and snow in winter.

REPRODUCTIVE BIOLOGY

Polygynous. First signs of rut appear in July into the beginning of August, or sometimes in May–June; peak of rut lasts from mid-July to the end of September (depending on latitudes). There are no harems; mating takes place when females stay in male's home range. Does are in heat for 4–5 days, gestation period lasts about 240 days. Calving takes place in herb or shrub thickets; one to two fawns per birth; fawns stay hidden for the first 6–8 days, rising only to be nursed; they later follow mothers, start feeding on herbs and leaves at one month, and are weaned at two months. Life expectancy is 11–12 years.

CONSERVATION STATUS

Not threatened.

SIGNIFICANCE TO HUMANS

Subject of game hunting, both venison and antlers are main attractions. \blacklozenge

Siberian roe deer

Capreolus pygargus

TAXONOMY *Capreolus pygargus* (Pallas, 1771), Volga area, Russia.

OTHER COMMON NAMES

French: Chevreuil de Siberie; German: Reh von Sibirien; Spanish: Corzo siberiano.

PHYSICAL CHARACTERISTICS

Middle sized deer. Body length: males 47-61 in (120-156 cm), females 46-59 in (116-150 cm); weight: males 66-132 lb (30-60 kg), females 55-121 lb (28-55 kg). Coat in winter is grayish to

brownish on back, and creamy at belly and inside legs. Rump patch is white or cream. Summer coat is red at head and body. Fawns develop distinct spots arranged in four or five rows. Antlers to 16 in (40 cm) and long, pockmarked with bumps, some of which transform to protuberances and tines.

DISTRIBUTION

From the Volga to Russian Far East and northern China via northern Kazakhstan and north of Middle Asia.

HABITAT

Inhabit both plains and mountains to altitudes of 6,900 ft (2,100 m). The species adapt to deep snow to 20 in (50 cm) and to harsh winters, surviving in Yakutia and Transbaikal; also inhabit pine forests and mature coniferous-deciduous forests.

BEHAVIOR

In winter, they form groups of four to six, live solitary (does with fawns). Daily home range of 99 ac (40 ha) and annual range about 990 ac (500 ha). In Amur basin, home range in winter is to 34,500 ac (14,000 ha). Migrations (to avoid deep snow) to distances 62–250 mi (100–400 km) are frequent. In mountain ranges of the Caucasus, Altai, and the Urals, they make short migrations between altitudes 1,600–3,300 ft (500–1,000 m).

FEEDING ECOLOGY AND DIET

In winter, feed on tree and shrub branches, dry herbs, fallen leaves, mosses; in summer, mostly on sedges and grasses.

REPRODUCTIVE BIOLOGY

Polygynous. Rut peak is in August to the beginning of September, calving is May–June. Gestation period lasts 264–318 days. Does give birth to one, twins, or triples. Lifespan is about seven years; average age in wild is two and a half years. Strong hunting pressure and predators cause high mortality.

CONSERVATION STATUS

Not threatened.

SIGNIFICANCE TO HUMANS

Important game animal; in Russia, annual harvest is 5,000–10,000 deer, mostly in the Urals and in Amur valley. ◆

White-tailed deer

Odocoileus virginianus

TAXONOMY

Odocoileus virginianus (Zimmermann, 1780), Virginia, United States.

OTHER COMMON NAMES

French: Cerf de Virginie; German: Weisswedelhirsch; Spanish: Ciervo de Virginia.

PHYSICAL CHARACTERISTICS

Small. Shoulder height: males 39 in (100 cm), females 35 in (90 cm); body length: males 77 in (195 cm), females 67 in (170 cm); tail length: 11 in (27 cm); weight: males 128–300 lb (58–136 kg), females 110–175 lb (50–79 kg). Newborns weight 4–9 lb (1.8–4 kg); reach 55–86 lb (25–39 kg) by six months. In summer, coat is a foxy-red color, changing in autumn to tawny gray, with longer and thicker hairs. Newborns have reddish coat sprinkled with light spots. Under part of tail is bright white. Usually only bucks wear antlers. Glands producing strong scent are well developed on all four hooves.



DISTRIBUTION

Distributed from Atlantic shore to Pacific shore of North America; from central Canada to Bolivia, Guiana, and northern Brazil.

HABITAT

Recently, they have come to inhabit edges of forest clearings: burned areas, logged sites, fields, and meadows. Clumps of broadleaved and coniferous forests in the middle of fields are their favored habitats. Also inhabit rugged river valleys, sandy hills covered by grass and trees, and sometimes stay in large forests. In summer, habitats are more diverse, including fields and meadows. In winter, deer keep to forests, especially coniferous stands, where they find shelter from harsh elements. Home range is from 0.1–1.5 mi² (0.2–4 km²). Snow deeper than 17.7 in (45 cm), lasting more than two months, harsh weather, and ice crust are important elements of habitat. Use thick forest for cover from predators and hunters, as well as in tall grasses and bushes in prairies and riparian habitats.

BEHAVIOR

When deer run from danger, the tail bounces loosely from side to side, with white hairs erected; it serves as a signal of danger to all surrounding deer. It also helps a fawn following after the mother. They can run as fast as 30 mph (50 km/h), jump to 10 ft (3 m) high and to 30 ft (9 m) long.

FEEDING ECOLOGY AND DIET

Up to 70% of diet consists of tree and shrub leaves and twig ends; 19% is forbs; 11% is grasses. Agricultural crops accounted for 3% of yearlong diet. An adult needs 5–11 lb (2.5–5 kg) of forage daily. In winter, they can survive on two lb (1 kg)

Subfamily: New World deer

of food daily. If succulent plants are available, they can manage without water for a long time, though watering places often are center of home range.

Preferable winter and autumn food: blackberry (*Rubus* spp.), dogwood (*Cornus* spp.), snowberry (*Symphoricarpos* spp.), chokecherry (*Prunus virginiana*), rose (*Rosa* spp.), Oregon grape (*Berberis repens*), ponderosa pine (*Pinus ponderosa*), elms (*Ulmus* spp.), and maples (*Acer* spp.). Nuts of oaks, hickories, beech, and walnuts and fungi are important.

REPRODUCTIVE BIOLOGY

Polygynous. Bucks shed antlers annually in winter; re-growth starts at the end of April to the beginning of May. Rut begins in October, to reach peak in mid November and end in December. At the beginning of rut, bucks get a swollen neck and they clean antlers of velvet; establish dominance hierarchy in October, displaying scraping activity: pawing the ground until leaf or grass litter is removed and bare ground is exposed. The animal then urinates on the bare spot. Does are in heat only one day, those that do not breed go back into heat in 28 days. Bulls keep no harems; stay with a doe a day or two, and after breeding, they search for another one, thus having 6-8 does mated during rut. Gestation period is 188-222 days, fawns (usually twins, rarely triplets) appeared in May to the beginning of June. Within the first hours, they can suckle and follow mother; nevertheless, stay hidden in bushes or tall grass first days of their life. In 10 days, they start nibbling green shoots. Calves participate in rut from their first year. There are 40-75% of pregnant does among very young ones. High productivity goes with high mortality in this species. Annual rate of mortality in the species is 30-50%. Life expectancy is six years; some individuals in wild live to 14 years, in captivity to 20 years.

CONSERVATION STATUS

Not threatened.

SIGNIFICANCE TO HUMANS

Important game species; the most numerous of big game animal in the world. Of 15 million white-tailed deer in North America, annual harvest is about three million animals. \blacklozenge

Black-tailed deer

Odocoileus hemionus

TAXONOMY

Odocoileus hemionus (Rafinesque, 1817), South Dakota, United States.

OTHER COMMON NAMES

English: Mule deer; French: Cerf-mulet; German: Schwarzwedelhirsch; Spanish: Ciervo mulo.

PHYSICAL CHARACTERISTICS

Medium size. Shoulder height: 37–39 in (95–100 cm); bulls weigh 220 lb (100 kg) with body length to 77 in (195 cm); does weigh 143 lb (65 kg) with body length to 62 in (160 cm); tail: 7 in (18 cm). Head is narrow, elongated, with big nasal bald patch. Hairs are longer at the top of neck, no mane. Adult have a mono-color coat, mostly black tail surrounded by a smaller white rump patch. Develop long ears, big antlers, and white tail with a black end. Fawns are reddish, lighter colored at under parts, with very long tail. Only bulls wear antlers, varying from simple spikes to forked, depending on bull's age.



DISTRIBUTION

Western North America from the southernmost Yukon to Mexico.

HABITAT

Interspersion of food and cover is the major factor in habitats. Animals gather at cut clearings, rich in forage, and keep no farther than 330 ft (100 m) from edge of forest to escape when disturbed. In areas with deep snow, prefer southern slopes at altitudes less than 3,300 ft (1,000 m). Rich communities of herbs, ferns, and shrubs make the best spring ranges, usually at low elevations of less than 2,600 ft (800 m), southerly aspects, and moderate to steep slopes. Good spring range sometimes extends onto lower, gentler slopes where rich, moist soil produces more herbs and snowmelt earlier. Burned clear-cut sites often support abundant herbs-especially fireweed. Dense thickets of young cedar and hemlock provide security cover when they retain live branches within 7 ft (2 m) over the ground. Deep snow is critical for survival; though they move even through incrusted snow as deep as 20–25 in (50–60 cm), it takes too much energy.

BEHAVIOR

Live solitarily or in small groups (a mother and her young of the current and previous years) most of the year. Gather at places with abundant food or in shelters against harsh weather; no social bonds between individuals. Distance between summer and winter home range rarely exceeds 8 ft (2–3 m). Summer home range is $0.6-2.3 \text{ mi}^2$ (1.5–6 km²); winter home range is $1.4-2.3 \text{ mi}^2$ (3.5–6 km²).

In winter and spring, they live in groups comprised of both sexes and any age. As spring approaches, does wean yearlings and soon leave herd. In summer, does live isolated, nursing their fawns. Bulls in summer live in separate groups; young form temporary groups, easily scattered, and gather in new ones. At the approach of rut, in September–October, bulls become intolerant of each other. Does return to their winter groups, especially for feeding time. At the peak of rut, in November–December, bulls antagonistic toward each other, start antler fighting (mostly frequent among two-year-old males). Does in heat are driven from their groups by dominating bulls. At the end of rut, the estrous does rejoin their clans after breeding. Dominating bulls lose interest in does and search for good feeding places to graze in solitude. Later bulls return to their clans.

FEEDING ECOLOGY AND DIET

In winter, western red cedar, Douglas fir, western hemlock, blueberry, deer fern, bunchberry, salal, and the arboreal beard lichens are the most important forages. In spring, diet is Douglas fir, different species of *Rubus* (salmonberry, blackberry, thimbleberry, raspberry, bramble), salal, willows, bracken, *Pteridium acquilinum*, fireweed, horsetail, and pearly everlasting. There is a significant seasonal difference in nutritive value and digestibility of forage. In winter, they lose 20–25% of their autumn weight. During spring, most of the important nutrients in newly grown material are readily digestible.

REPRODUCTIVE BIOLOGY

Polygynous. Bucks shed antlers in January and re-grow during summer. Rut occurs from mid November to the beginning of December. Does are in heat repeatedly 22–29 days, with most does conceiving during their second ovulation. Three to four days before heat, a bull starts following a doe and stays with her three to four days after mating; during a rut, a bull can only mate three or four does. Gestation period lasts 200 days; fawns appear at the first half of June. Sometimes yearlings mate at their first year, and 45–80% become pregnant, while 90–95% of does older than two years become pregnant. By end of year, each 100 does bring 41–78 fawns. Along with high rate of productivity, display high mortality. Lifespan is six years. One-third of population perishes each year, especially after a harsh winter.

CONSERVATION STATUS Not threatened.

SIGNIFICANCE TO HUMANS

Important game species. In North America, population numbers of black-tailed deer is about 1.5 million and annual game harvest about 0.5 million.

Marsh deer

Blastocerus dichotomus

TAXONOMY

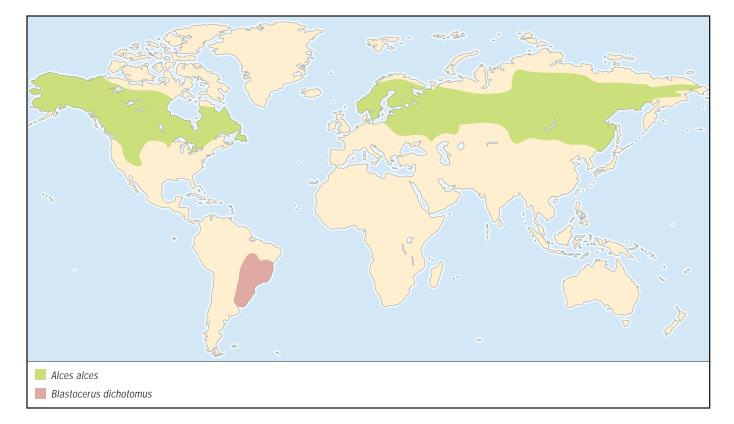
Blastocerus dichotomus (Illiger, 1815), Lake Ypoa, Paraguay.

OTHER COMMON NAMES

French: Cerf des marais, cerf de marecages; Spanish: Ciervo del los pantanos.

PHYSICAL CHARACTERISTICS

Largest of Cervidae in South America. Shoulder height: 3.6–4 ft (110–120 cm); head and body length: 70-80 in (180–200 cm); tail length: 4–6 in (10–15 cm); weight: 154–242 lb (70–110 kg), maximum 330 lb (50 kg). Male antlers: 24 in (60 cm) in length, dark yellow, doubly forked, each with four or sometimes five tines; weight of antlers 5.5 lb (2.5 kg). Harsh and longhaired coat is reddish brown to chestnut, lighter in lower parts, with



black muzzle, lips, and legs, and white orbital rounds. Large ears adorned by fluffy white hair. Tail is yellowish red above and dark brown to black underside. Fawns develop no spots, unlike other deer species. Hooves are well adapted to boggy habitats: with developed dewclaws, long hooves to 2.8–3.2 in (7–8 cm), with widely splayed middle "fingers."

DISTRIBUTION

Keeps to upper reaches of Rio Paraguay where the world's largest floodplain exists.

HABITAT

Inhabit floodplains and marshlands, sometimes interchanged with islands of wet savanna covered with high grass and small forest. Connected to riparian habitats, migrating near grasslands in flood time.

BEHAVIOR

Mostly nocturnal; start grazing at dusk at marshy clearings. They stay easily in water, though prefer shallow waters. During floods, they move to higher elevations. Live either solitarily or in small family groups (to six animals), including male, some females, and their offspring.

FEEDING ECOLOGY AND DIET

Feed on herbs, reeds, and aquatic plants.

REPRODUCTIVE BIOLOGY

Polygynous. No definite rut season or definite time of antler shed. Fawns can be found year-round. Gestation period is about 260 days; usually one young per birth. Fawn follows the mother until one year old, though weaning is usual in about five months. Both sexes reach sexual maturity at one year. Females mate again just after parturition.

CONSERVATION STATUS

Today considered an Endangered species, though in 1996 was regarded as Vulnerable. It is presumed that population of marsh deer is rapidly declining due to destruction of preferable habitats. Recent census shows that, in poorly accessible marshes in upper reaches of Rio Paraguay in south Brazil, still high density of marsh deer population. Status of marsh deer population is considered critical, as they vanished from Uruguay and became rare in Peru, Bolivia, Paraguay, and Argentina.

SIGNIFICANCE TO HUMANS

Livestock owners hunt for marsh deer to get rid of rival for livestock. \blacklozenge

Chilean huemul

Hippocamelus bisulcus

TAXONOMY

Hippocamelus bisulcus (Molina, 1782), Chilean Andes.

OTHER COMMON NAMES

English: Huemul, Chilean guemal; French: Cerf de andes méridionales, huémul des andes méridionales; Spanish: Ciervo andino meridional, huemul.

PHYSICAL CHARACTERISTICS

Small. Shoulder height: 31–35 in (77–90 cm); body length: 55–65 in (140–165 cm); tail length: 4.5–5.5 in (11–13 cm); weight: 100–145 lb (45–65 kg). Coat color of both sexes year-long is monotonous, yellowish grizzly brown with whitish

belly, a black Y-shaped stripe on muzzle, and a brown spot on rump. Bucks grow small two-pointed antlers. Both bucks and does have elongated canines, covered by a lip.

DISTRIBUTION

The Andes of central and southern Chile and Argentina.

HABITAT

Inhabit thick woods and bushes at altitudes 4,300–5,600 ft (1,300–1,700 m), on steep slopes, in rugged relief.

BEHAVIOR

Linked to constant home ranges to 90–200 ac (36–82 ha). Buck and adult does live together, sometimes in a small group of eight, comprising a buck and does. In rut, buck marks range by butting bushes, thus dispersing secretion of head scent glands. A buck defends does from rivals.

FEEDING ECOLOGY AND DIET

Grass eater, feeding on cereals and sedges.

REPRODUCTIVE BIOLOGY

Polygynous. Rut in winter (July-August). Gestation is eight months. Fawns appear at the end of rainy season February-April. Fawns stay hidden.

CONSERVATION STATUS

Now considered Endangered. Recently, deer inhabited high altitude plateaus in Andes. Hunting pressure, competition with cattle, and pursuit by wild dogs decreased population numbers to 1,300 animals living in some localities in southern Chile and Argentina.

SIGNIFICANCE TO HUMANS

Game species in the past, now preserved as rare species. •

Southern pudu

Pudu pudu

TAXONOMY

Pudu pudu (Molina, 1782), Chile.

OTHER COMMON NAMES

English: Chilean pudu; French: Pudou du sud; German: Pudu; Spanish: Ciervo enano, venadito chileno.

PHYSICAL CHARACTERISTICS

Smallest among Cervidae, with short legs and rounded body. Shoulder height: 14–18 in (35–45 cm); body length: 2.8 ft (85 cm); tail length: 3 in (8 cm); weight: 20–33 lb (9–15 kg). Thick bright coat is reddish brown, while lips and insides of ears are orangey. Fawns develop white spots. Males wear short spiked antlers, 2.8–4 in (7–10 cm) long.

DISTRIBUTION

Southern Chile.

HABITAT

Rainforests, bamboo groves, in mountains to the snow limit. Choose thickets to defend against human pursuit, though also prey of wild cats and foxes.

BEHAVIOR

Live solitarily or in pairs, rarely in small groups (to three). Home grounds to 40–65 ac (16–26 ha) are well arranged with trails connecting feeding grounds and resting points. Dung piles often mark trails. Scent marks made by secretion of preorbital and frontal glands as well as urine spots on trails and tree branches play important role in pudu communications. Crepuscular and nocturnal, they are very cautious, regularly stop feeding to listen and sniff around. When in danger, they bark and flee in zigzag pattern through inaccessible thickets and steep rocks.

FEEDING ECOLOGY AND DIET

Feed on leaves, twigs, bark, buds, fruits, seeds, and rarely on herbs, To reach food, can stand on hind legs or scramble along fallen tree trunks.

REPRODUCTIVE BIOLOGY

Polygynous. Rut starts in autumn; fawning takes place the next spring (or in November-January in Southern Hemisphere). Gestation period is 210 days, usually it is one young each birth. Weaning occurs after two months. Females are sexually matured and can participate in reproduction during first year, males on their second autumn. Life expectancy is 8-10 years, to 15 years in zoos.

CONSERVATION STATUS Endangered.

SIGNIFICANCE TO HUMANS

Game species. ♦

Red brocket

Mazama americana

TAXONOMY

Mazama americana (Erxleben, 1777), Cayenne, French Guiana.

OTHER COMMON NAMES

French: Daguet rouge; German: Grossen Roten Spiesshirsch; Spanish: Corzuela roja.

PHYSICAL CHARACTERISTICS

Small. Shoulder height: 14-30 in (35-75 cm); head and body length: 28-53 in (72-135 cm); tail length 3-6 in (8-15 cm); weight: 44 lb (20 kg). The hair on muzzle radiates in all directions from two whorls. Coat color is monotonous, light to dark brown; lighter in under parts and belly, tail end is white. The body is stout, limbs are slender, and the back is arched. Antlers are simple, spiked.

DISTRIBUTION

Mexico, Brazil, Argentina, Bolivia, and Paraguay.

HABITAT

Live in forests from sea level to altitudes of upper forest limit.

BEHAVIOR

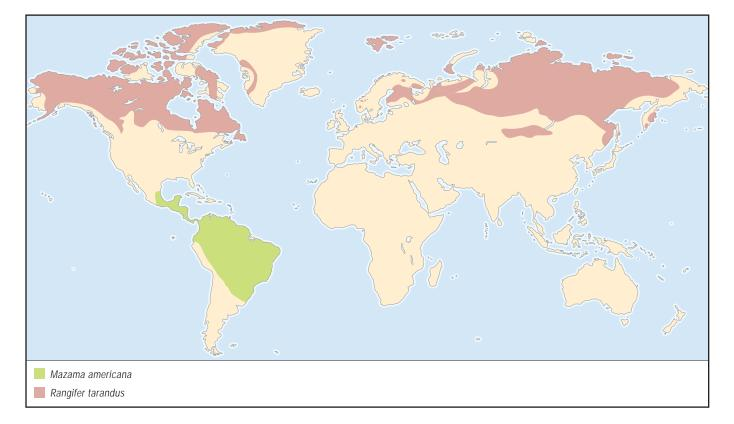
Live solitary, sedentary life; active day and night. Wary, hide when disturbed, often remain unnoticed due to camouflage colors. Easy prey for predators.

FEEDING ECOLOGY AND DIET

Grasses, vines, and tender green shoots. Important part of diet are fruits, cereals, and fungi.

REPRODUCTIVE BIOLOGY

Polygynous. Bucks and does together only during rut, which is year long, though most of mating from July-September in main rainy season. Gestation period is 225 days, calving occurs in December-January, in short rainy period; usually one young per birth. Does participate in breeding from age one year. Life expectancy in captivity to 14 years.



SIGNIFICANCE TO HUMANS

Experience severe hunting pressure and pursuit from farmers defending bean fields and corn crops. \blacklozenge

Moose

Alces alces

TAXONOMY

Alces alces (Linnaeus, 1758), Sweden.

OTHER COMMON NAMES

English: American moose; French: Elan; German: Elch; Span-ish: Alce.

PHYSICAL CHARACTERISTICS

Largest of contemporary Cervidae. European moose: bull body length 87-110 in (220-280 cm), cow body length 87-106 in (220-270 cm); weight: bull 620-930 lb (280-420 kg), cows 600-770 lb (270-350 kg). North American moose: bull body length 140 in (350 cm), cow 125 in (315 cm); weight: bull 880-1,400 lb (400-630 kg), cows 1,200 lb (550 kg). Short body with hump-like withers, sloping rump, and very short tail, all mounted on long legs to 31 in (80 cm). Head is huge, long, and narrow, with a square upper lip hangs over the lower one. Muzzle is hairy, with a small bald spot between nostrils. The ears are large, oval, and vividly express all moods from fear to aggression. Short and thick neck furnished with mane, a skinny pendant (the bell) hanging from the throat; in North American moose, bell reaches 14 in (35 cm). Hooves are long and narrow. Dewclaws are also long, functional fingers surrounded by a strong stretchable membrane that reaches ground surface while walking. There is also a stretchable web between hoof fingers. Usually moose antlers are wide, palmate, though there are individuals with deer-like antlers in the same habitats. Coat color in adults is dark-brown with lighter legs. Moose have no rump patch. Calves are reddish brown, with no spots. Teeth are adapted to soft vegetable forage. Incisors are straight, chisel-like, good at nipping off wood bark. Moose cannot feed on harsh steppe grasses.

DISTRIBUTION

In North America, moose area extends from Alaskan tundra to Minnesota. Range of moose distribution in Eurasia spans from Scandinavia and eastern Poland to Pacific Ocean.

HABITAT

Inhabits nearly total forest zone of the northern hemisphere, and penetrates along forested or bushy ravines or river valleys far to the north to tundra, or to the south to steppes. Altitude of habitats varies from seashore plains to mountain forest limits. Moose adapted to climate with drastically changing temperatures. Snow cover deeper than 28–31 in (70–80 cm) impedes traveling, though they survives in areas with snow cover deeper than 7 ft (200 cm). Inhabit vast marshlands of western Siberia where they cross the swampiest patches crawling on their belly with forelegs stretched out in front.

In winter, they prefer mature coniferous and mixed deciduous-coniferous forests, young coniferous forests, forested banks of rivulets and lakes, burnouts, and cut clearings. In northern areas of America and Eurasia, moose come to shrub tundra and reach shores of the Arctic Ocean migrating along river valleys.

BEHAVIOR

Live solitarily or in small groups: mother, calf (calves), sometimes yearling(s). Two females with calves happen to make a congregation; sometimes a bull joins them. In areas rich in forages, there are sometimes large moose congregations, to 270 animals in Altai Mountains. No social bonds exist in those gatherings and, when disturbed, moose flee independently, without following any leader. Sedentary though summer and winter; home grounds might be separated. Migrate 18–24 mi (30–40 km) searching for more suitable habitat as seasons change. In winter, the deeper snow, the less desirable a home ground.

Active mostly in mornings and evenings, and switch to nocturnal life in summer, as insect harassment increases. Moose usually walk or trot (to 9.3 mph [15 km/h]) and can rush to gallop (18.6 mph [30 km/h]) for a short distance; they are good swimmers and divers.

FEEDING ECOLOGY AND DIET

Winter diet is wood and shrub bark and branches, while in summer they feed on leaves of trees and shrubs, on aquatic plants, forest under story grasses, and various herbs. It strongly prefers willow, poplar, aspen, mountain ash, blueberry, bird cherry tree, and buckthorn. An adult in winter consumes daily 22–30 lb (10–13 kg) of forage, and more than 66 lb (30 kg) during summer and spring. Aquatic plants make an important part of diet to supply animals with necessary nutritive components. Moose easily digest many toxic plants, the latter comprising up to 30% of diet. The highly unusual structure of the moose nose is apparently a specialization for feeding on aquatic vegetation. It evolved late in the Pleistocene in Eurasia.

REPRODUCTIVE BIOLOGY

Polygynous. Beginning of rut in August is signed by broken bushes, striped bark, as bulls are getting rid of antler velvet. Bulls produce typical sounds similar with groans. After one to two days together, they part and a bull starts searching for another female. The hairy skin flap under the jaw, the bell, has been identified as a scent distribution organ. It is splashed with urine when bulls dig rutting pits and serves to attract females, which are greatly attracted to bull moose scent. From end of August to mid October, during rut, females come to heat every 18–21 days. Gestation period varies 215–243 days, calving lasts from mid April to mid July. There are average 1.2-1.6 young per birth. Females from 3–7 years old often give birth to twins. Moose reach sexual maturity at one and a half years, bulls mate from an age of two and a half years.

CONSERVATION STATUS Not threatened.

SIGNIFICANCE TO HUMANS

One of the most important game animal of the northern hemisphere. Many people use moose harvest as main source of food and skin. In Russian army of the eighteenth century, all horsemen wore trousers made of moose skin. Currently, moose became subject of sport game for sustainable use. Annual harvest in North America is more than 50,000; in Sweden 164,000; in Russia 80,000. ◆

Reindeer

Rangifer tarandus

TAXONOMY Rangifer tarandus (Linnaeus, 1758), Swedish Lapland.

OTHER COMMON NAMES

English: Caribou; French: Renne; German: Rentier, Wildren; Spanish: Reno.

PHYSICAL CHARACTERISTICS

Medium-sized. Shoulder height: 33–59 in (85–150 cm); body length: males 70–84 in (180–214 cm), females 64–81 in (162–205 cm); tail length: 6–8 in (14–20 cm); weight: males 200–460 lb (92–210 kg), females 174–256 lb (79–116 kg). A dwarf subspecies (*Rangifer tarandus platyrbynchus*) of 31–37 in (80–95 cm) shoulder height inhabits Spitzbergen Islands. Reindeer have elongated body and short legs. Muzzle is covered by hair, and a thick mane along the lower part of neck adorns both sexes. Hooves are very large, wide, and flat, accompanied by wide and long dewclaws, with long coarse hairs between fingers.

Unlike all other deer, both males and females wear antlers. Antlers are forked, reaching 39 in (100 cm) width and 53 in (135 cm) length of beam in males. Coat color is nearly white to a shady light in winter and grayish brown in summer. Tail and rump patch are white. In winter, hairs are air-filled to supply thermal insulation. Construction of teeth is particularly adapted for grazing and to eat soft lichens; teeth are not fitted for browsing on woody vegetation.

DISTRIBUTION

Wide areas in Eurasia and North America from the Arctic Ocean and arctic islands southward to 50°N in Scandinavia, Finland, European part of Russia, and to 58°N in western Siberia.

HABITAT

Inhabit arctic deserts such as on Arctic Ocean islands, in lichen or lichen-mossy tundra, covered by dwarf bushes of birch, willow, alder; in high mountains, tundra with dwarf vegetation, in forest-tundra where clearings with dwarf vegetation interchange with larch clumps. Thin coniferous forests (pine, larch) with abundant woody lichens are also common habitat as well as vast marshlands (in western Siberia) and swamps amidst forests. Reindeer are perfectly adapted to life on seaside plains as well as in coniferous forests on hillsides and in open, woodless mountain plateaus to 8,850 ft (2,700 m).

BEHAVIOR

Reindeer live in families (female with calf), herds, and gatherings. Most typical are herds of 2,500–3,000 individuals coordinated in movements and following a single leader when disturbed. Gatherings during migrations reach 80,000–100,000 animals and more, consisting of several herds; each herd coordinated in movements. Forest herd is three to eight (maximum 55) animals, as visual contact between more animals is hard in a forest.

Following the leaders is a typical behavioral reaction of disturbed deer. Actually, experienced females and bulls are the first to leave a herd's protection to escape on their own.

Herd life increases competition for feeding in snow. Adult bulls shed antlers soon after rut, in the beginning of winter. Calves follow mothers during winter to feed in their crater. Barren females and young bulls shed antlers in March, so only pregnant females wear antlers in springtime.

Reindeer make seasonal migrations. Each population uses particular calving grounds where females return year after year. Summer pastures are also constant for each population, though position of those pastures might change, depending on natural conditions of the year. Reindeer use constant migration routes, especially points of river crossings. They move to points of most favorable combinations of snow cover and abundance of food.

Reindeer run with high speed. Good swimmers, they can cross sea straits that are 75 mi (120 km) wide. In areas under high hunting pressure, deer run 1,640–1,980 ft (500–600 m), but in places of low human pressure, they will allow a human to approach within a distance of 32–39 ft (80–100 m).

FEEDING ECOLOGY AND DIET

In Eurasia tundra, winter food consists of 20–90% lichens. Daily diet of an animal is about 11 lb (5 kg) of lichens. Also, winter diet is comprised of dry plants, green shoots of cotton grass, sedges, horse-tail, and green mosses. Important source of protein in autumn are mushrooms. Feeding in winter is mostly on lichens, which consist of 50–80% carbohydrates. At the same time, animals experience crucial lack of vitamins, proteins, and fat. They consume young leaves of birch and willow, twigs, buds, and flowers, cotton grass, and sedges.

REPRODUCTIVE BIOLOGY

Polygynous. Rut time coincides with autumn migrations in September–October. Fights between bulls are frequent. Winners, the strongest animals control 7–8 females. Rutting bulls eat rarely, and soon are exhausted, changing the hierarchy. Bulls younger than one and a half years do not take part in rut due to rivalry of elder ones. Most large females take part in rut; among those, more than 80% get pregnant. Gestation period is 192–246 days, mother gives birth to one calf. A newborn stands in one hour and first suckles in five hours. After 5–7 hours, mother can leave the birthing ground, followed by calf. Strong link between mother and calf lasts three months. Lifespan of bulls is 4–5 years, maximum to 14 years; of females, 6–7 years up to 19 years.

More than 40% of calves die in the first year and about 30% of the rest die at the second year. Wolves are the main predators, then brown bear, raven, golden eagle and sea eagle. Also, calves die during spring migration while crossing big rivers or from cold.

CONSERVATION STATUS

Not threatened.

SIGNIFICANCE TO HUMANS

Reindeer is the principal source of survival for indigenous people of the north. There are more than three million wild reindeer in North America and Eurasia and, also, about 2.5 million of tame reindeer. Reindeer meat is of specific quality. Deer pelts provide clothes necessary to survive in harsh northern climate. Velvet antlers are used in Asian medicines. \blacklozenge

Common name / Scientific name/	Physical characteristics	Habitat and behavior	Distribution	Diet	Conservation status
Other common names Peruvian huemul <i>Hippocamelus antisensis</i> French: Cerf des Andes septentrionales, guémal péruvien; Spanish: Ciervo andino septentrional, guemal	Coloration is speckled yellowish gray- brown. Coat is coarse and brittle and longest on forehead and tail. Dark brow streak on face. Head and body length 55.1–65 in (140–165 cm), tail length 4.5–5.1 in (11.5–13 cm), shoulder height 30.5–35.4 in (77.5–90 cm), weight 99.2–143.3 lb (45–65 kg).	Inhabits mainly hills, rugged country, and steep mountain slopes, at elevations of 8,200–17,060 ft (2,500– 5,200 m). Active during daylight. Groups form as segments, or subpopulations, of a larger group or population. Groups consist of adult males and females, accompanied by a few young. Solitary animals uncommon.	The Andes of Peru, western Bolivia, north- eastern Chile, and northwestern Argentina	Lichens, mosses, herbs, and grasses.	Data Deficient
Northern pudu <i>Pudu mephistophiles</i> French: Pudu du nord; Spanish: Pudu norteño, sachacabra, venadito de los páramos	Coloration is generally buffy, the middle of the back is dark brown, underparts are buffy to rufous. The face, outer ears, chin, and feet are dark brown to black. Head and body length 23.6 – 32.5 in ($60-82.5$ cm), tail length $1-1.8$ in ($2.5-4.5$ cm), shoulder height $9.8-16.9$ in ($25-4.3$ cm), weight $12.8-29.5$ lb ($5.8-13.4$ kg).	Found in temperate zone forests and fringing grasslands at 6,560–13,120 ft (2,000–4,000 m). Has been found only alone or in pairs. Has a whistling vocalization.	Andes of Colombia, Ecuador, and Peru.	Herbaceous vegetation including bamboo, leaves, bark, twigs, buds, blossoms, fruit, and berries.	Lower Risk/Near Threatened
Brocket deer <i>Mazama bororo</i> English: Small red brocket; Spanish: Bororó de Sáo Paulo	General coloration is brown to dark brown. Head and body length 28.3–53.1 in (72–135 cm), tail length 2–7.9 in (5–20 cm), shoulder height 13.8–29.5 in (35–75 cm).	Usually found in woodlands and forests from sea level to elevations of 16,400 ft (5,000 m). Relatively sedentary, diurnal, and nocturnal. Extremely shy.	Presently found in Patagonia from about 39° to 45°S latitude.	Many kinds of plants, some of the preferred items include grasses, vines, and tender green shoots.	Data Deficient
Merioa brocket deer <i>Mazama bricenii</i> Spanish: Corzuela gris enana	Small, reddish coloration. Head and body length is 28.3–53.1 in (72–135 cm), tail length is 2–7.9 in (5–20 cm), and shoulder height is 13.8–29.5 in (35–75 cm).	Found in dimmed forests, evergreen forests, and deserts. Relatively sedentary, diurnal, and nocturnal. Extremely shy.	Western Venezuela and Colombia.	Many kinds of plants, some of the preferred items include grasses, vines, and tender green shoots.	Not threatened
Dwarf brocket deer <i>Mazama chunyi</i> French: Daguet gris nain; German: Kleiner Grauer Mazama; Spanish: Conzuela montera	Coloration is uniformly light to dark brown with a reddish tint. Head and body length 28.3–53.1 in (72–135 cm), tail length 2–7.9 in (5–20 cm), shoulder height 13.8–29.5 in (35–75 cm).	Usually found in woodlands and forests from sea level to elevations of 16,400 ft (5,000 m). Relatively sedentary, diurnal, and nocturnal. Extremely shy.	The Andes of southern Peru and Bolivia.	Many kinds of plants, some of the preferred items include grasses, vines, and tender green shoots.	Data Deficient
Gray brocket deer <i>Mazama gouazoubira</i> English: Brown brocket deer; Spanish: Corzuela gris	Coloration is grayish brown. Even, convex nasals. Males have slender, straight antlers that are ridged at the base. Shoulder height 17.7 in (45–61 cm), weight 37.5 lb (17 kg).	Usually solitary. Individuals of both sexes maintain stable home ranges for periods ranging from two to four years. Use urination, defecation, forehead rubbing, and thrashing to communicate and show territory.	San Jose Island (Panama); Peru, Ecuador, and Colombia east to Brazil and south to Bolivia, Paraguay, northern Argentina, and Uruguay.	Many kinds of plants, some of the preferred items include grasses, vines, and tender green shoots.	Data Deficient
Yucatán brown brocket deer <i>Mazama pandora</i>	Coloration is brown to gray-brown, underside is whitish. Males have long, divergent, and usually curved antlers. Large patch of long, dark, stiff hairs on forehead. Head and body length 28.3– 53.1 in (72–135 cm), tail length 2–7.9 in (5–20 cm), shoulder height 13.8–29.5 in (35–75 cm).	Usually solitary. Individuals of both sexes maintain stable home ranges for periods ranging from two to four years. Use urination, defecation, forehead rubbing, and thrashing to communicate and show territory.	Yucatán Peninsula, Mexico.	Many kinds of plants, some of the preferred items include grasses, vines, and tender green shoots.	Data Deficient
Little red brocket deer <i>Mazama rufina</i> French: Daguet rouge nain; German: Kleiner Roter Mazama; Spanish: Conzua chica	Coloration is brown. Head and body length 28.7 in (73 cm), shoulder height 17.7 in (45 cm).	Reside in tropical forests. Relatively sedentary, diurnal, and nocturnal. Extremely shy.	Ecuador, southern Colombia.	Many kinds of plants, some of the preferred items include grasses, vines, and tender green shoots.	Lower Risk/Near Threatened
Pampas deer <i>Ozotoceros bezoarticus</i> French: Cerf des pampas; Spanish: Ciervo de las pampas; venado de campo	Coloration of upperparts is reddish brown or yellowish gray. Face, crown, and tail are darker. Head and body length 43.3–55.1 in (110–140 cm), shoulder height 27.6–29.5 in (70–75 cm), mass 66.1–88.2 lb (30–40 kg).	Reside in open savannas and cerrado which used to be found in most of the natural grasslands of South America south of the Amazon. Seasonal breeder. Largely sedentary. Generally solitary.	Brazil, northern Argentina, Paraguay, Uruguay, and southern Bolivia.	Herbivorous, but exact diet is unknown.	Lower Risk/Near Threatened

Resources

Books

- Baskin, Leonid, and Kjell Danell. Ecology of Ungulates. A Handbook of Species in Eastern Europe, Northern and Central Asia. Heidelberg: Springer Verlag, 2003.
- Bubenik, G. A., and Anthony B. Bubenik, eds. Horns, Pronghorns, and Antlers. Evolution, Morphology, Physiology, and Social Significance. Heidelberg: Springer-Verlag, 1990.
- Flerov, Konstantin K. *Musk Deer and Deer*. Moscow: Izdatelstvo Akademii Nauk SSSR, 1952.
- Geist, Valerius. *Deer of the World*. Mechanicsburg, PA: Stackpole Books, 1998.
- Geist, Valerius, and Fritz Walther, eds. The Behaviour of Ungulates and Its Relation to Management. Gland: International Union Conservation Nature Publications, 1974.
- Hudson, Robert J., Karl R. Grew, and Leonid M. Baskin, eds. Wildlife Production Systems. Economic Utilization of Wild Ungulates. Cambridge: Cambridge University Press, 1989.
- Redform, K. H., and J. F. Eisenberg. *Mammals of the Neotropics: The Southern Cone*. Chicago and London: The University of Chicago Press, 1992.
- Serret, A. *El Huemul. Fantasma de la Patagonia.* Buenos Aires: Zagier and Urruty Publishers, 2000.

- Vislobokova, Inessa A. Fossilized Deer of Eurasia. Moscow: Nauka, 1990.
- Whitehead, G. K. The Whitehead Encyclopedia of Deer. Stillwater, MN: Voyager Press, 1993.

Periodicals

- Cowan, I. McT., and V. Geist. "Aggressive Behavior in Deer of the Genus *Odocoileus.*" *Journal of Mammalogy* 42, no. 4 (1961): 522.
- Dusek, G. L. "Ecology of White-Tailed Deer in Upland Ponderosa Pine Habitat on Southern Montana." *Prairie Naturalist* 19, no. 1 (1987): 1.
- Hershkovitz, P. "Neotropical Deer (Cervidae). Part 1. Pudus, Genus Pudu Gray." Fieldiana Zoology New Series 11 (1982): 1.
- Pac, H. I., W. F. Kasworm, L. R. Irby, and R. J. Mackie. "Ecology of the Mule Deer, *Odocoileus hemionus*, along the Cast Front of the Rocky Mountains, Montana." *Canadian Field-Naturalist* 102, no. 2 (1988): 227.
- Povilitis, A. "Characteristics and Conservation of a Fragmented Population of Huemul *Hippocamelus bisulcus* in Central Chile." *Biological Conservation* 86 (1998): 97.
- Sher, Andrey V. "History and Evolution of Moose in USSR." Swedish Wildlife Research "Viltrevy" 1, no. 1 (1987): 71.

Leonid Baskin, PhD

Resources

Books

- Baskin, Leonid, and Kjell Danell. Ecology of Ungulates. A Handbook of Species in Eastern Europe, Northern and Central Asia. Heidelberg: Springer Verlag, 2003.
- Bubenik, G. A., and Anthony B. Bubenik, eds. Horns, Pronghorns, and Antlers. Evolution, Morphology, Physiology, and Social Significance. Heidelberg: Springer-Verlag, 1990.
- Flerov, Konstantin K. *Musk Deer and Deer*. Moscow: Izdatelstvo Akademii Nauk SSSR, 1952.
- Geist, Valerius. *Deer of the World*. Mechanicsburg, PA: Stackpole Books, 1998.
- Geist, Valerius, and Fritz Walther, eds. The Behaviour of Ungulates and Its Relation to Management. Gland: International Union Conservation Nature Publications, 1974.
- Hudson, Robert J., Karl R. Grew, and Leonid M. Baskin, eds. Wildlife Production Systems. Economic Utilization of Wild Ungulates. Cambridge: Cambridge University Press, 1989.
- Redform, K. H., and J. F. Eisenberg. *Mammals of the Neotropics: The Southern Cone*. Chicago and London: The University of Chicago Press, 1992.
- Serret, A. *El Huemul. Fantasma de la Patagonia.* Buenos Aires: Zagier and Urruty Publishers, 2000.

- Vislobokova, Inessa A. Fossilized Deer of Eurasia. Moscow: Nauka, 1990.
- Whitehead, G. K. The Whitehead Encyclopedia of Deer. Stillwater, MN: Voyager Press, 1993.

Periodicals

- Cowan, I. McT., and V. Geist. "Aggressive Behavior in Deer of the Genus *Odocoileus.*" *Journal of Mammalogy* 42, no. 4 (1961): 522.
- Dusek, G. L. "Ecology of White-Tailed Deer in Upland Ponderosa Pine Habitat on Southern Montana." *Prairie Naturalist* 19, no. 1 (1987): 1.
- Hershkovitz, P. "Neotropical Deer (Cervidae). Part 1. Pudus, Genus Pudu Gray." Fieldiana Zoology New Series 11 (1982): 1.
- Pac, H. I., W. F. Kasworm, L. R. Irby, and R. J. Mackie. "Ecology of the Mule Deer, *Odocoileus hemionus*, along the Cast Front of the Rocky Mountains, Montana." *Canadian Field-Naturalist* 102, no. 2 (1988): 227.
- Povilitis, A. "Characteristics and Conservation of a Fragmented Population of Huemul *Hippocamelus bisulcus* in Central Chile." *Biological Conservation* 86 (1998): 97.
- Sher, Andrey V. "History and Evolution of Moose in USSR." Swedish Wildlife Research "Viltrevy" 1, no. 1 (1987): 71.

Leonid Baskin, PhD

Okapis and giraffes (Giraffidae)

Class Mammalia Order Artiodactyla Suborder Ruminantia Family Giraffidae

Thumbnail description

Large to very large ruminants with high shoulders, sloping backs, long legs and neck, and two skin-covered horns. Very long, black, prehensile tongue; disruptive patterned coats for camouflage

Size

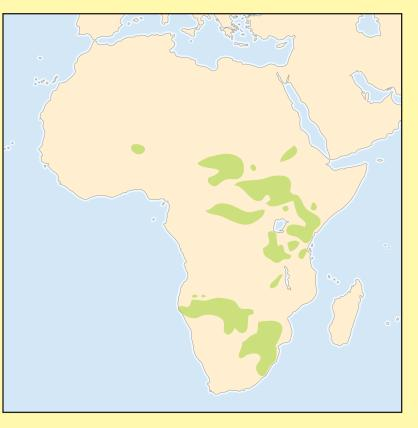
5-11 ft (1.5-3.3 m) shoulder height; up to 18 ft (5.5 m) to top of head; 460-4,250 lb (210-1,930 kg)

Number of genera, species 2 genera; 2 species

Habitat Savanna and forest

Conservation status

Lower Risk/Conservation Dependent: 1 species; Lower Risk/Near Threatened: 1 species



Distribution Sub-Saharan Africa

Evolution and systematics

Giraffes evolved relatively late, probably about 25 million years ago in the lower Miocene, from a branch of the eventoed ungulates, which was also to produce cattle, antelopes (Bovidae), and deer (Cervidae). Giraffids of various forms roamed Europe and Asia, benefiting from the climate change that saw subtropical woodland replaced by open savanna grasslands. This habitat change also allowed ruminants to spread and diversify into Africa. The most primitive form that can be distinctly classified as giraffes was Paleotraginae, which had a short neck and was about the size of red deer. They are generally considered the immediate ancestor of the modern giraffe. The okapi is very similar to this ancestral form of giraffe.


Physical characteristics

The most familiar of the two Giraffidae species, the giraffe (*Giraffa camelopardalis*), is the world's tallest mammal and largest ruminant. Males stand up to 11 ft (3.3 m) at the shoulder, but a very long neck of up to 8 ft (2.4 m) means the height

of the top of their horns may be 18 ft (5.5 m) from the ground. The neck has only seven vertebrae, like most other mammals, but these are greatly elongated and strung with tendons and muscles anchored to a shoulder hump. A male giraffe weighs up to 4,350 lb (1,930 kg). Females are about 2–3 ft (0.7–1 m) shorter, and weigh up to 2,600 lb (1,180 kg). The giraffe's body is comparatively short, with high shoulders sloping steeply to the hindquarters. Legs are long, and the dinnerplate sized hooves are cloven. The giraffe's tail is hock length (up to 39 in [1 m]), with a long tassle.

The giraffe's head tapers to a point, eyes are large, and the tongue is black and very long (18 in [45 cm]). Both male and female giraffes have horns of solid bone covered with skin and up to 5 in (13.5 cm) long. Females' horns are thin and tufted, while males have thicker horns but the hair is worn smooth by sparring. Males also have a median horn and four or more smaller bumps. Giraffes are one of the few animals born with horns.

The giraffe's forest cousin, the okapi (*Okapia johnstoni*), has a number of features in common, including two skin-covered horns up to 6 in (15 cm) long (absent in females), a long,



A créche—a single adult watches over a number of giraffe calves while adults feed at a distance. (Illustration by Joseph E. Trumpey)


prehensile, black tongue, and lobed canine teeth. But while its neck is long relative to most ruminants, it is not nearly so well developed as the giraffe's. Superficially, the okapi more closely resembles a horse. Its shoulder height is no more than 5.6 ft (170 cm) and its weight no more than 550 lb (250 kg). The okapi's body also slopes to its hindquarters, but its head is more horse-like, with large, flexible ears.

Both giraffe and okapi have patterned coats that help camouflage them in their respective habitats. The giraffe's coat varies from pale brown to rich chestnut, dissected by a tapestry of creamy buff lighter hair. Patterns not only vary among subspecies, but each individual giraffe has a unique pattern. The giraffe's scientific name, *camelopardalis*, means

400

"camel marked like a leopard." The okapi's coat is dark, chestnut to chocolate brown in color, with distinctive creamy white stripes on the upper legs, white stockings on the ankles, and dark garters at the leg joints. The head is lighter colored than the body, with a black muzzle.

The giraffe's unique evolutionary design has required adaptations of its circulatory and respiratory systems. Unusually elastic blood vessels and a series of valves help offset any sudden buildup of blood when the head is raised, lowered, or swung rapidly, keeping the animal from blacking out. Arteries near the feet are thick-walled and less elastic, with thick, tight skin around the lower leg, decreasing downward blood pressure and helping to avoid edema.



A newborn giraffe (*Giraffa camelopardalis*) can play and suckle 30 minutes after birth. (Photo by Connie Bransilver/Photo Researchers, Inc. Reproduced by permission.)

The giraffe's heart is enormous, 2 ft (60 cm) long and weighing 25 lb (11 kg). Beating up to 170 times a minute, it pumps the highest known blood pressure of any mammal, more than twice that of humans. Yet blood pressure in the giraffe's brain is similar to most other large mammals. Giraffes also breathe rapidly, around 20 times a minute, as the long neck contains partially inhaled and exhaled air that must be cleared.

Distribution

Both Giraffidae species are confined to sub-Saharan Africa. In historic times, the giraffe was found throughout arid and dry savanna zones, wherever trees occurred. That range has now been halved, and the giraffe has disappeared from most of West Africa (apart from a residual population in Niger). Elsewhere it remains fairly common, and is not confined to reserves. Okapis have a much more restricted range in rainforest in the Democratic Republic of the Congo (Zaire).

Habitat


Giraffes inhabit arid and dry savanna zones where there are adequate feed trees. Okapis, thought of as forest giraffes, require a quite different habitat of dense, moist, tropical low-land forest. They prefer secondary forest, near water, and are usually found at altitudes of 1,600–3,200 ft (500–1,000 m).

Behavior


Giraffes and okapis exhibit very different forms of social behavior. Giraffes are sociable, living in loose, open, unstable herds of up to 20 animals, with individuals joining and leaving the herd at will. Herds can be all female, all male, females with young, or of mixed genders and age. But in general, females are more sociable than males. A female giraffe is only likely to be out of sight of another female when calving, whereas mature males wander more widely in search of estrous females. Giraffes are non-territorial, but do have home ranges that can vary enormously in size, from 2 to 252 mi² (5–654 km²), depending on food and water availability. Giraffes have been known to cover 580 mi² (1,500 km²) in the Sahel of Niger looking for food in the dry season.

Okapis live mainly solitary lives, or in mother-offspring pairs, although ephemeral groupings are occasionally seen feeding together at prime food sites. Okapis have individual, overlapping home ranges of about $1-2 \text{ mi}^2$ (2.5–5 km²), with estimated population densities of 0.25–1 animals per mi² (0.1–0.4 km²).

Both species appear to have a dominance hierarchy among males. Sub-adult male giraffes spar to establish this hierarchy. Sparring may involve the animals standing stiff-legged in parallel, marching in step with necks horizontal and looking ahead, rubbing and intertwining necks and heads, and leaning against one another to assess each other's weight. Most dramatic is "necking,", in which two giraffes, standing sideby-side, swing their heads at one another, using their horns to aim blows at the rump, flanks, or neck of their opponent. The animals rock to dampen impacts, but a hard blow can knock down an opponent.



Reticulated giraffes (*Giraffa camelopardalis reticulata*) neck fighting. (Photo by K. & K. Ammann. Bruce Coleman, Inc. Reproduced by permission.)



Spotting pattern differences between three giraffe subspecies. 1. Rothschild's giraffe (*Giraffa camelopardalis rothschildl*); 2. Masai giraffe (*G. c. tippelskirchl*); 3. Reticulated giraffe (*G. c. reticulata*). (Illustration by Joseph E. Trumpey)

Mature bulls that have established their dominance rarely resort to violent conflicts, but when they do these can be serious. The head of a giraffe bull gets heavier throughout its life, as it develops protective bony deposits, and can weigh 66 lb (30 kg) by age 20. A heavy blow to the underbelly of an opponent can cause considerable damage. Giraffes have a very thick hide as a first line of defense against the severe blows they can receive from other giraffes' armored heads.

Little is known of the okapi's behavior in the wild. However, captive studies suggest a dominance hierarchy. A dominant male displays by holding his head high and neck straight, while a subordinate signals submission by placing head and neck on the ground.


The fluid nature of giraffe society reflects their need to spend a lot of time feeding and to move independently between variable-sized trees. Their height and acute eyesight allow giraffes to maintain visual contact at long distances, and herds may disperse widely, only clustering at a particularly good food tree, or if bothered by lions.

Giraffe cows spend over half of their day browsing. Bulls spend less time feeding (43%), but more time walking (22% as against 13% for cows) in their perpetual search for females to mate with. Nights are mostly spent lying down, ruminating. Okapis are also most active during the daytime, but tend to follow well-worn paths through the jungle when feeding. In such a dense habitat, scent is believed to be important in locating breeding partners—okapis have glands on their feet, and have been observed urine-marking bushes.


Both species have a similar ambling gait, walking with their weight supported alternately on their left and right legs, like camels, while their necks move synchronously to maintain balance. The name giraffe may come from the Arabic *zarafa*, or *xirapha*, meaning "one who walks swiftly" or "graceful one." Giraffes can run at up to 35 mph (60 kph), with their hind legs swinging simultaneously ahead of and outside the fore legs, like a rabbit.

Lions are the main predator of giraffes, but hyena, leopard, and wild dog can also take young animals; up to 75% of calves die in their first year. Giraffes rely on their height and vision to spot predators and will defend themselves by kicking, but a pride of lions can take even a mature, healthy bull. Giraffe meat represents a substantial portion of lions' diet in some locations. Male giraffes are more vulnerable, because being more often alone they lack the benefits of group vigilance; in lion-rich areas, the giraffe population can be heavily skewed toward a majority of females. The okapi's main predator is the leopard.

Both giraffes and okapis are usually silent, but do have a range of vocalizations. Giraffe calves bleat or make mewing calls, and cows seeking lost calves bellow. Courting bulls may



A male giraffe establishes dominance over another male, Masai Mara Game Reservation in Kenya. (Photo by E. & P. Bauer. Bruce Coleman, Inc. Reproduced by permission.)



Giraffes have a prehensile tongue, making it easy to wrap it around leaves and pull them from the trees and into their mouths. (Photo by David M. Maylen, III. Reproduced by permission.)

cough raucously. Alarm snorts, moaning, snoring, hissing, and flutelike sounds have also been heard. Research suggests giraffes may communicate with infrasonic sound, as do elephants and blue whales—which suggests their social system may be more complex than once thought. Adult okapis may cough softly during rutting, and young okapis are noisier, with a repertoire of coughs, bleats, and whistles.

Feeding ecology and diet


The giraffe's unique physical form has evolved to exploit a 6 ft (2 m) band of foliage beyond the reach of any other browser except the elephant. A large bull giraffe, with a neck joint that allows its head to be extended vertically, can reach foliage 19 ft (5.8 m) high. Giraffes are almost pure browsers, feeding mainly on broad-leaved deciduous foliage in the rains and on evergreen species near watercourses at other seasons, and only occasionally eating grass, herbs, and fruit.

The giraffe's diet includes 100 species of tree but, in any one area, 40–60 will be utilized, with acacia and combretum


being favored. They are selective feeders, using their narrow muzzles, flexible upper lip, and long, prehensile tongue to select the most nutritious leaves. The animal's molars crush acacia thorns, while smooth shoots are stripped of leaves by pulling them through a gap between the molars and canines. A male giraffe may consume 145 lb (66 kg) of food a day, but can survive periods of poor-quality fodder on as little as 15 lb (7kg). Giraffes are ruminants with a four-chambered stomach, and, unusually, they can chew cud while walking, which maximizes feeding opportunities. In mineral-deficient areas they sometimes chew on bones, and even carcasses, though this carries a risk of disease.

Okapi have also been recorded feeding on more than 100 species of plant, some of them poisonous to man. They also use their prehensile, 12-in (30-cm) tongue to pluck buds, leaves, and branches (used as well as for grooming). Okapis range about 0.6 miles (1 km) per day as they forage, and regularly eat sulfurous clay found along river banks to supplement their mineral intake.

Giraffes drink every two or three days if water is available, but extract much of their requirement from foliage. Their characteristic splay-legged, bent-kneed pose when drinking was thought to be necessary because of their long necks, but okapis adopt a similar pose, which suggests this is not the explanation. Drinking does make giraffes vulnerable to predators, and one animal will often keep watch while another drinks.



When high leafy vegetation is scarce, the giraffe (*Giraffa camelopardalis*) is able to eat from the ground. (Photo by St. Myers/OKAPIA/Photo Researchers, Inc. Reproduced by permission.)



Adult male okapi (*Okapia johnstoni*) in the forest. (Photo by Tom Brakefield. Bruce Coleman, Inc. Reproduced by permission.)

Reproductive biology

Giraffes are polygynous and breed year round, with a conception peak in the rainy season. Bulls always check the reproductive status of cows when they meet, by tasting their urine. Females reach sexual maturity at four to five years. Males compete for mating rights from age seven, but older, larger males have a strong advantage, and by the time a female in estrus is ready to mate, the local dominant male has usually asserted his rights without having to fight.

A male giraffe follows an estrous female closely, keeping other males away. The male's courtship behavior includes urine testing with a pronounced lip curl (called "flehmen"), rubbing his head on the female's rump and resting it on her back, licking her tail, and lifting his foreleg. After initially proving evasive, the female will circle, hold her tail out, and stand in a mating attitude to invite mounting.

Gestation lasts about 15 months, before a single calf (very rarely twins) is born, often in a favored calving ground. Giraffes have very long gestation periods compared to other ruminants, and bear—relative to the mother's body mass—very large young. These are very precocious, getting to their feet quite quickly. Giraffe milk is rich in fat, suggesting rapid growth of the calf. Mothers give birth standing up or even while walking, so the baby is dropped 6 ft (2 m) to the ground. A newborn calf is 6 ft (2 m) tall and weighs 110–120 lb (50–55 kg). In its first week, a calf lies out half the day and most of the night, guarded by its mother, which usually stays within 75 feet (25 m), but may leave to go to water. An absent mother

always returns before dark to suckle the calf and stay with it overnight. After a few weeks, calves form nursery groups. Young start browsing after only one month, but are not weaned until one year, and may stay close to their mother until 22 months. Cows will usually conceive again about five months after calving. Young males remain in maternal herds until about three years old, after which they join bachelor herds and eventually leave the area. Females tend to remain in the range. Life expectancy is 20–25 years.

Okapi are believed to be polygynous, though courtship and mating rituals are known only from zoos. Females, sexually mature at two years old, remain in estrous for up to a month, advertising themselves by urine marking and calling. When a male is attracted, the two animals circle, sniff, and lick each other. The female is initially aggressive, while the male asserts dominance by extending his neck, tossing his head, and thrusting one leg forward. Male courtship displays include flehmen and showing his white throat patch. Mating then takes place.

A single calf is born between August and October after a gestation period of 14–15 months. It weighs 30–65 lb (14–30 kg) at birth, has a small head, short neck, long, thick legs, and a conspicuous mane. Mothers retreat into dense forest to give birth, after which the calf lies hidden for several weeks. It may spend 80% of its first two months in a hidden nest, growing



Giraffes have to bend a long way down to drink. When they're bent over, they are more vulnerable to predators, such as crocodiles or lions. Groups of giraffes take turns drinking, presumably for this reason. (Photo by David M. Maylen, III. Reproduced by permission.)



Reticulated giraffes (*Giraffa camelopardalis reticulata*) inspecting a newborn. (Photo by K. & K. Ammann. Bruce Coleman, Inc. Reproduced by permission.)

rapidly and avoiding predators. Calves are weaned after six months, but may continue to suckle for more than a year. They reach adult size after three years. Longevity is over 30 years in captivity.

Conservation status

Neither giraffes nor okapis are considered under immediate threat, but some giraffe subspecies are subject to intense pressure. The giraffe is classified as Lower Risk/Conservation Dependent by the IUCN. It is still common in east and southern Africa, but populations have fallen dramatically in West Africa, through over-hunting and habitat degradation. It used to be found from Senegal to Lake Chad, but is now only present in parts of Niger, where its conservation has been made a priority. Elsewhere, giraffes have survived where other large mammals have disappeared, perhaps because their height allows them to compete for food with domestic animals. The okapi is classified as Lower risk, Near Threatened, but accurate assessments of population size and trends are difficult because the animal lives in dense forest. Driven to extinction in

Significance to humans

The giraffe has been revered by African cultures for millennia—it is depicted in early cave paintings and in an-



A female okapi (*Okapia johnstoni*) uses her long tongue to reach high leaves. (Photo by William Munoz/Photo Researchers, Inc. Reproduced by permission.)



Profile of an okapi (*Okapia johnstoni*). (Photo by William Munoz/Photo Researchers, Inc. Reproduced by permission.)

cient Egyptian art. A captive giraffe was recorded in Rome in 46 B.C. Giraffe tails were highly prized by the ancient Egyptians and later cultures, being used as good-luck bracelets, fly whisks, and thread for sewing. Tourist demand for giraffehair bracelets continues to account for giraffe poaching even today, though meat and hide are more common motives. Giraffe are an important tourist draw in game reserves of east and southern Africa, and in southern Africa this has encouraged private game ranchers to introduce the species to land previously farmed for cattle. Giraffe have also been reintroduced to their former range in the southern Kalahari by conservationists. They also do well in zoos throughout the world.

The okapi was unknown to Western science until 1900. Henry Stanley heard of the okapi living in the dense Congo forests in 1890, but conjectured it was some kind of African donkey. Explorer Sir Harry Johnston journeyed into the Congo in 1899 and also heard about the animal, assuming it to be a species of forest zebra. Examination of skin samples at the British Museum led to mistaken announcements of the discovery of a new species of zebra. After obtaining a complete skin and two skulls, it was finally ascertained that the new species was a forest giraffe. Excitement over this "new" animal, which quickly assumed unicorn-like status, led to a rush by zoos to obtain specimens but there was a high mortality rate during translocation, and it was not until air shipment was introduced in the second half of the twentieth century that okapis could be moved with reasonable success. Many zoos now breed okapi successfully.



1. Okapi (Okapia johnstoni); 2. Giraffe (Giraffa camelopardalis). (Illustration by Joseph E. Trumpey)

Species accounts

Giraffe

Giraffa camelopardalis

TAXONOMY

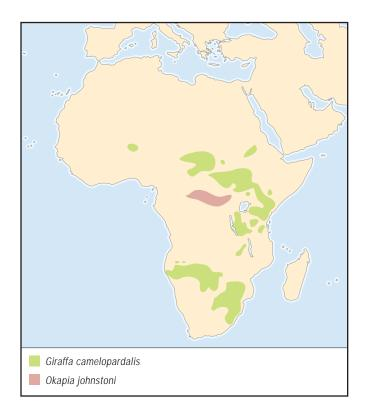
Cervus camelopardalis (Linneaus, 1758), Sudan. Up to nine subspecies, but taxonomy is not fully agreed, and some subspecies hybridize. The reticulated giraffe (Giraffa c. reticulata) of north Kenya is most distinctive with a latticework of thin pale lines separating large chestnut-colored square patches. The larger Baringo, or Rothschild's, giraffe (Giraffa c. rothschildi) of western Kenya and eastern Uganda has chestnut patches separated by broader white lines but no spotting below knees. The Masai giraffe (Giraffa c. tippelskirchi) of East Africa has the most irregular pattern of star-shaped brown or tan spots. Other races include the West African giraffe (Giraffa c. peralta) in Niger, Kordofan giraffe (Giraffa c. antiquorum) of western Sudan, Nubian giraffe (Giraffa c. camelopardalis) in eastern Sudan and Eritrea, Thornicroft giraffe (Giraffa c. thornicrofti) in Zambia, the Angolan giraffe (Giraffa c. angolensis) in southern Angola, northern Namibia, and western Botswana, and the southern giraffe (Giraffa c. capensis) of South Africa, Zimbabwe, and Mozambique. Some authorities synopsize Kordofan and West African, Nubian and Rothschild's, and Angolan and southern giraffes, respectively.

OTHER COMMON NAMES

French: Girafe; German: Giraffe; Spanish: Jirafa.

PHYSICAL CHARACTERISTICS

13–18 ft (3.9–5.5 m) tall; weight 1,200–4,350 lb (550–1,930 kg). Large eyes and long black tongue. Male and female have



skin-covered horns. Coat is pale brown to chestnut patterned with lighter creamy buff.

DISTRIBUTION

Africa, south of the Sahara.

HABITAT

Arid and dry savanna with trees.

BEHAVIOR

Gregarious, in loose-knit herds of up to 20 animals. Not territorial, but males have dominance hierarchy based on seniority.

FEEDING ECOLOGY AND DIET

A browsing ruminant that feeds selectively on leaves of more than 100 trees and shrubs, especially acacia and combretum species.

REPRODUCTIVE BIOLOGY

Polygynous. Single calf born after 15 month gestation. Females pregnant in fourth year, then at least 16 months (usually 20) between births.

CONSERVATION STATUS

Lower Risk/Conservation Dependent (IUCN). Largely eliminated from former range in western Africa, but common in suitable habitat in eastern and southern Africa. Population estimated at 141,000 (IUCN, 1998).

SIGNIFICANCE TO HUMANS

Hunted, often illegally, for meat, skin, and good luck charms. Translocated to stock game farms and zoos. Darting and translocation carries high risk of heart attack in older animals, so younger specimens preferred. ◆

Okapi

Okapia johnstoni

TAXONOMY

Equus johnstoni (P. Sclater, 1901), Zaire.

OTHER COMMON NAMES

French: Okapi; German: Okapi; Spanish: Okapi.

PHYSICAL CHARACTERISTICS

Shoulder height 5–5.6 ft (150–170 cm); weight 462–550 lb (210–250 kg.). Females slightly taller than males. Long, black tongue. Male has skin-covered horns. Coat is dark chestnut to chocolate-brown with creamy white stripes on upper legs and white stockings.

DISTRIBUTION

Rainforest in northeastern Democratic Republic of the Congo.

HABITAT

Dense, moist tropical lowland forest near water, especially secondary forest.

BEHAVIOR

Mainly solitary, except mothers with calves or mating pairs. Rarely forming temporary groups when feeding. Overlapping ranges, not territorial, but male dominance hierarchy.

FEEDING ECOLOGY AND DIET

A browsing ruminant utilizing well-trodden paths linking favorite feeding areas.

REPRODUCTIVE BIOLOGY

Likely polygynous. Single calf born August–October after 14–15 months gestation. Females sexually mature at two years.

CONSERVATION STATUS

Lower Risk/Near Threatened. Estimated at 30,000 in wild. Populations are highly localized but relatively common where they occur.

Resources

Books

- Estes, Richard D. *The Safari Companion: A Guide to Watching African Mammals*. White River Junction, VT: Chelsea Green, 1999.
- Lindsey, S. L., M. N. Green, and C. L. Bennett. *The Okapi: Mysterious Animal of Congo-Zaire*. Austin, TX: University of Texas Press, 1999.

Mills, G., and L. Hes. *Complete Book of Southern African Mammals*. Cape Town: Struik, 1997.

Periodicals

Bodmer, R. E., and G. Rabb. "Okapia jobnstoni." Mammalian Species 422 (1992): 1–8.

SIGNIFICANCE TO HUMANS

Okapi is a corruption of the native name, *o'api*. Historically, subsistence hunting using noose traps, pitfalls, and (rarely) driving animals into nets was probably at sustainable levels. Okapis are now protected, but poaching for bush meat poses a threat to long-term survival. An okapi breeding reserve was established in Epulu, Democratic Republic of Congo, to supply okapi with fresh genes for zoos and breeding centers, but the program was disrupted by war. ◆

- Henk, P., H. van der Jeugd, and H. T. Prins. "Movements and Group Structure of Giraffe (*Giraffa camelopardalis*) in Lake Manyara National Park, Tanzania." *Journal of Zoology* 251, no. 1 (2000): 15–21.
- Le Pendu, Y., I. Ciofolo, and A. Gosser. "The Social Organization of Giraffes in Niger." *African Journal of Ecology* 38, no.1 (2000): 78.

Ann and Stephen B. Toon



Class Mammalia Order Artiodactyla Suborder Ruminantia Family Antilocapridae

Thumbnail description

Small ruminant characterized by large head, elongated nose, large eyes and ears, heavily built body, long and slim but powerful limbs, and short tail

Size

Total length: 52.1–58.8 in (132.3–149.4 cm); shoulder height: 32.7–37 in (83.1–94 cm); for extant species: 87–129 lb (40–59 kg)

Number of genera, species 1 genus; 1 species

Habitat Grassland, steppe, and desert plains

Conservation status Not threatened



Distribution

Southeastern Alberta and southwestern Saskatchewan in Canada; in the 18 westernmost states (except Washington) of the United States; and in the states of Baja California Sur, Chihuahua, Coahuila, and Sonora, Mexico

Evolution and systematics

Two subfamilies, with five genera of Merycodontinae and 12 of Antilocaprinae, generally are recognized but researchers have not successfully divided them into species. Five subspecies have been named because of minor differences in color, size, and form. Mitochondrial DNA analyses since the early 1990s, plus intergrade zones among named subspecies, support the concept of clines within a wide-ranging species more than that of subspecies. Currently the subfamily Atilocapridae contains just one genus with one species.

The taxonomy for this species is *Antilocapra americana* (Ord, 1815), plains and highlands of the Missouri River, United States.

Physical characteristics

Extant antilocaprids (as were extinct antilocaprids) are long-legged runners. Merycodonts and early antilocaprins were small for ruminants: about 20 in (51 cm) high at the shoulder and weighing 26–44 lb (12–20 kg). Larger antilocaprins varied from that size to the size of pronghorn.

The pronghorn head, which varies from creamy white on the sides to various shades of brown on top, is marked in the male with brownish black patches that start just below the ears and extend downward 3-4 in (7.6-10.2 cm). Blackish markings sometimes occupy the entire face below a line connecting the horns. The throat is elegantly marked with a white crescent above a white shield; the point of the shield usually joins the white underparts at the base of the neck. Erectile hairs of the mane on the back of the neck are russet, tipped with black. A tan strip connects or nearly connects the upper surface of the short tail, about 4 in (10.2 cm) long, with the colored back. Rusty brown to tan hairs cover the back, most of the neck, and the outer sides of the limbs. White hair extends well up the sides of the body, forming a rectangular area between shoulder and hip. White hairs of twin rump patches are about 3 in (7.6 cm) long and almost gleam when erected, fanning beyond the normal contours of the body. The stalks of hairs are pithy with large central air cells that provide ex-



Pronghorn (*Antilocapra americana*) fleeing, in Arizona, USA. (Photo by Jack Couffer. Bruce Coleman, Inc. Reproduced by permission.)

cellent protection from wind and cold, and a pronghorn can regulate the insulating properties of its pelage by erecting or flattening hair.

The pronghorn is a plastic species with a variable number of chromosomes. Occasional individuals have extra horns, teats, or ribs. Females may or may not have horns, and some does have a different type of uterus than those possessed by most. The prongs that give pronghorn their name are unique, as is the annual shedding of horn sheaths. Normally, all adult bucks, and about 70% of adult does, have horns. The horns of does are small. In relation to its size, the pronghorn has the largest eyes of any North American ungulate. Pronghorn feet are long and slim and lack dewclaws common to most ruminants.

Distribution

A map of pronghorn distribution was developed in 1999, based on reports received from provincial and state wildlife agencies in Canada and the United States. Locations in Mexico were taken from a variety of publications. In 1909, E. T. Seton produced an outer delineation of what he called "primitive" range. That line agrees quite well with present knowledge concerning former distribution of the species. However, a good deal of the land within the outer delineation (high mountains, heavy forest, tall shrublands, etc.) was not pronghorn habitat.

Habitat

This small ruminant is a selective feeder adapted to succulent, high-protein vegetation. Thus, under most conditions, it does compete much with more generalized feeders such as bison (*Bison bison*) or cattle (*Bos taurus*). Excellent eyesight and great speed adapt the pronghorn to a "see and flee" existence on plains with short vegetation.

Pronghorn are most numerous in short-grass prairies where they can reach shrubs for forage when the ground is covered with snow. The next most important habitat is steppe, preferably with vegetation ranging 5-30 in (13-76 cm) in height. Deserts support less than 1% of the population.

Pronghorn are associated most frequently with treeless, undulating, or flat terrain. Herds range from near sea level to 11,000 ft (3,353 m) above sea level, but the greatest concentrations occupy landscapes 3,000–8,000 ft (914–2,438 m) above sea level.

Behavior

Pronghorn herd together for protection (especially of fawns) from predators, seasonal movements, and to feed on the best available forage during winters. Because the animals can maintain visual contact over considerable distances and come together quickly when threatened, pronghorn bands are well organized even when widely scattered. Erection of gleaming white rump patches and alarm snorts quickly alert the scattered animals.

Pronghorn produce a variety of vocalizations and mechanical sounds. Both sexes snort or blow through their noses



Pronghorn (*Antilocapra americana*) at water's edge in Yellowstone Park, USA. (Photo by Erwin and Peggy Bauer. Bruce Coleman, Inc. Reproduced by permission.)



Pronghorn (Antilocapra americana). (Illustration by Patricia Ferrer)

(sounding much like cha-oo) when they note something strange in their habitat. Fawns produce soft, mew-like bleats, which help does locate their concealed offspring. Distressed fawns and sometimes adults emit loud bleats. Does emit low grunts or clicking sounds when approaching their hidden fawns or when pursued by bucks. The buck roar sounds like a loud stomach growl and probably is caused by exhaling air. It is used principally during chases of either bucks or does. The snort-wheeze is a strictly male vocalization (a typical chaoo, followed by a series of shorter bursts of sound descending in pitch and volume). Courting males make three distinct sounds: one is vocal, while the other two result from movements of the mouth. The pitch of the whine starts high and then smoothly decreases. If a doe moves away, the whine grades into the roar. During courtship approaches, bucks lip smack or tongue flick, both of which create a low, staccato, sucking sound.

Marking by territorial pronghorn bucks is accomplished during a linked sniff-paw-urinate-defecate (SPUD) sequence. Postural changes are extreme and each element of the sequence is performed in exaggerated form. A buck performing the SPUD precedes urination by pawing and, sometimes, by *flehmen* (lip curling). He then moves each front foot ahead to take an extended stance, urinates on the pawed spot, then moves his hind feet ahead, squats, and defecates. The feces fall on or close to the urine spot.

Nearly equal numbers of studies have described pronghorn bucks as territorial (defending a breeding area) and as having a harem-type mating system in which dominant bucks controlled and defended does without regard to specific locations. Breeding systems obviously have an ecological basis. When the best resources are clumped, pronghorn tend to be territorial, and bucks holding the best territories do most of the breeding. The breeding system shifts to harem formation as resources become more uniform, when population levels are low, or when sex ratios are unusually skewed (ratios of one male to 10 or more females). According to C. R. Maher, "Spacing systems are affected as much by the animals' internal state, i.e., physiology, as by external conditions, e.g., population density and food abundance. Physiological condition is reflected in metabolic processes and hormone levels, and hormones have important effects on reproduction and aggression."

Pronghorn sleep often, but without continuity or regularity, and usually for short periods. Activity is greatest just after sunrise and before sunset. Pronghorn spent the majority of their time feeding and the next greatest proportion of time reclining and ruminating. It has been observed that their time upright almost equals time reclining and greatly exceeds both feeding and reclining time for bucks during the rut. Time upright also exceeds that for reclining, and almost equals feeding for does during the rut.

Sizes of home ranges seemingly should reflect amounts of activity. However, large variations in sizes of pronghorn home



Pronghorn (*Antilocapra americana*) one-week-old fawn hidden in the wildflowers of Big Hole River Valley, Montana, USA. (Photo by Erwin and Peggy Bauer. Bruce Coleman, Inc. Reproduced by permission.)



Pronghorn (Antilocapra americana) buck marking his territory. (Photo by Leonard Lee Rue III. Bruce Coleman, Inc. Reproduced by permission.)

ranges result from differing habitat quality, population and group sizes, density, past history of land use, and season. Thus, sizes of pronghorn home and seasonal ranges and distances moved daily or seasonally vary so much with these factors and weather conditions that results from studies in one area seldom have application to another area, or even to another year.

As reported in 1927, pronghorn of Jackson Hole traveled 150 mi (240 km) southward to the Red Desert. Those on the prairies of Saskatchewan moved 100 mi (160 km) south and west. Those on the plains near the Rockies went toward the foothills, and those on open prairies around the Black Hills flocked there from all directions. Observations of these movements between Jackson Hole and the Red Desert were later confirmed by radio-tracking.

Because environmental factors can influence or trigger moves, the timing of movements is variable. Fences, interstate highways, reservoirs, and railways complicate movements and reduce, often drastically, the carrying capacity in areas where pronghorn must move long distances to procure the year-round necessities of life. Few truly migratory herds remained by the beginning of the twenty-first century.


Feeding ecology and diet

Pronghorn prefer succulent forbs to other foods. An adequate supply of forbs during spring and early summer generally assure a good fawn crop. During snowy winters and periods of droughts, the animals depend on shrubs, mostly sagebrush (*Artemesia* spp.) Feeding pronghorn are described as walking slowly, occasionally pausing and holding their noses just above or brushing through vegetation. Food items appear to be found by scent as well as sight. Individuals commonly pass their noses along the length of a forb and then remove one or two leaves from the plant. At other times, individuals temporarily specialize in single items such as flowers, walking briskly from plant to plant, obviously guided by vision. Pronghorn use their mobile and dexterous upper lips to select plant parts, draw them into their mouths, and hold them in place until cut free by the incisiform teeth, which are jerked forward and upward by movements of the head.

Reproductive biology

Pronghorn does usually breed for the first time when 16–17 months of age, but fawns only occasionally conceive. The gestation period of approximately 250 days is unusually long for so small a ruminant. About 98% of does on good habitat produce twins. Southern pronghorn have longer rutting periods that begin earlier than those of animals on northern prairies. Northern pronghorn and those in Oregon generally breed during mid- to late September. All breeding seasons are timed so that fawns are born when nutritional content of forage is best for the does.

Pronghorn are polygynous, and a few robust bucks often do most of the breeding. Breeding and birthing generally take place in prime habitat, where the most succulent forbs are available. After giving birth, a doe licks the entire fawn, but grooming of the anogenital region soon takes precedence over



Pronghorn (*Antilocapra americana*). (Photo by [©] Joe McDonald/Corbis. Reproduced by permission.)



After four weeks, pronghorn fawns group together for most of the day. One doe often stays near the young group. (Photo by Pat & Tom Leeson/Photo Researchers, Inc. Reproduced by permission.)

generalized licking and continues after each suckling bout until the fawn is two to three weeks old. During such grooming bouts, fawns assume a distinctive rump-up posture and eliminate, while the mother ingests the urine and feces. Fawns hide for the first three weeks of life and their dams feed them about three times a day. This is a predator-avoidance behavior involving both does and fawns.

Conservation status

Pronghorn are endemic to western North America and are common in suitable habitat. Numbers were reduced to less than 30,000 early in the twentieth century. The population rebuilt to more than a million animals by the early 1980s—perhaps the carrying capacity for the reduced habitat available.

The U. S. Fish and Wildlife Service has listed as Endangered two subspecies, the peninsular pronghorn in Baja California Sur, Mexico, and the Sonoran pronghorn in Arizona and Sonora, Mexico. The federal government of Mexico has listed all endemic subspecies in Mexico as Endangered. For the total pronghorn population, unrestricted hunting and competition with millions of domestic sheep (*Ovis aries*) reduced numbers. Managed hunting, protection, and reduction in sheep numbers helped restore the population. Peninsular and Sonoran pronghorn persist in deserts where numbers were low even before the advent of European-Americans. Since then, desertification has put these animals in serious danger of extinction. The *mexicana* subspecies has



Pronghorn (Antilocapra americana) grazing in the snow in western North America. (Photo by $^{\odot}$ Joe McDonald/Corbis. Reproduced by permission.)



Pronghorn (*Antilocapra americana*) males engaging in rut jousting in Suster State Park, South Dakota, USA. (Photo by Stephen J. Krasemann/Photo Researchers, Inc. Reproduced by permission.)

suffered from habitat loss, desertification, and poaching. During the last 20 years of the twentieth century, the total number of pronghorn has varied from more than a million to about 700,000. Droughty summers and severe winters reduced numbers during some years.

A recovery plan for pronghorn in Mexico was completed in 1999. It contained an estimate of 1,200 pronghorn in all of Mexico. A 1998 U.S. Fish and Wildlife Service recovery plan for Sonoran pronghorn estimated fewer than 300 of that subspecies in the United States.

Significance to humans

For many Native Americans within historic times, pronghorn mainly personified speed, grace, vigilance, good fortune, and peace. Indian myths were used to explain how pronghorn originated, why they lived on the plains, why they had a gallbladder while the deer did not, etc.

Apparently because of their beauty, paintings of pronghorn adorned prehistoric pottery and kiva walls in what is now New Mexico. Later, cowboy artist, Charlie Russell, and others frequently featured pronghorn in their western paintings.



Pronghorn (*Antilocapra americana*) buck rubbing scent from subauricular gland on vegetation to mark territory. (Photo by Leonard Lee Rue III/Photo Researchers, Inc. Reproduced by permission.)

The importance of pronghorn in late prehistoric Native American economies depended on their abundance and the availability of other food resources. Over wide areas, the abundant bison was overwhelmingly the major food source of Plains Indians. However, pronghorn contributed to dietary diversity as well as providing hides, horns, etc., for clothing and tools. They were worthy of large cooperative hunting efforts yielding up to hundreds of animals at a time.

After the near demise of bison in the late nineteenth century when rifles became readily available, pronghorn were common fare for both red and white peoples throughout the West. Great numbers of pronghorn were slaughtered for their skins, which were dried and sold by the pound.

Family: Pronghorn

As pronghorn increased in numbers during the 1930s, Canadian provinces and U. S. states opened hunting seasons. By the end of the hunting season in 2002, nearly five million pronghorn had been legally harvested. The harvest provided many tons of meat and days of outdoor recreation besides millions of dollars of profit for businesses throughout pronghorn country.

Pronghorn occasionally damage crops, especially alfalfa (*Medicago sativa*), extensively. Wildlife agencies sometimes pay for such damage or increase hunting pressure to reduce the number of animals.

Resources

Books

- Byers, J. A. American Pronghorn: Social Adaptations and the Ghosts of Predators Past. Chicago: University of Chicago Press, 1997.
- Geist, V., and M. H. Francis. *Antelope Country, Pronghorns: The Last Americans.* Iola, WI: Krause Publications, 2001.
- Hill, R. B. Hanta Yo. Garden City: Doubleday and Co., 1979.
- O'Gara, B. W., and J. D. Yoakum. *Ecology and Management of Prongborn.* Washington, DC: Wildlife Management Institute, in prep.
- Seton, E. T. *Life-bistories of Northern Animals*. New York: Charles Scribner's Sons, 1909.

——. *Lives of Game Animals*. Garden City: Doubleday, Doran and Co., Inc., 1927.

Turbak, G. Portrait of the American Antelope. Hong Kong: Northland Publishing, 1995.

Periodicals

- Heffelfinger, J. R., B. W. O'Gara, C. M. Janis, and R. Babb. "A Bestiary of Ancestral Antilocaprids." *Proceedings of the Pronghorn Workshop* 20 (2002).
- Maher, C. R. "Quantitative Variation in Ecological and Hormonal Variables Correlates with Spatial Organization of Pronghorn (*Antilocapra americana*) Males." *Behavioral Ecology* and Sociobiology 47, no. 5 (2000): 327–338.

Organizations

- The Arizona Antelope Foundation. P.O. Box 15501, Phoenix, AZ 85060 United States. Phone: (602) 433-9077. E-mail: azantelope@aol.com Web site: http://www.azantelope.org>
- North American Pronghorn Foundation. P.O. Box 1383, Rawlins, WY 82301 United States. Phone: (307) 324-5238. E-mail: info@antelope.org Web site: <http://www.antelope.org>

Bart O'Gara, PhD

For further reading

.

Alcock, J. Animal Behavior. New York: Sinauer, 2001.

- Alderton, D. *Rodents of the World*. New York: Facts on File, 1996.
- Alterman, L., G. A. Doyle, and M. K. Izard, eds. Creatures of the Dark: The Nocturnal Prosimians. New York: Plenum Press, 1995.
- Altringham, J. D. *Bats: Biology and Behaviour*. New York: Oxford University Press, 2001.
- Anderson, D. F., and S. Eberhardt. Understanding Flight. New York: McGraw-Hill, 2001.
- Anderson, S., and J. K. Jones Jr., eds. Orders and Families of Recent Mammals of the World. John Wiley & Sons, New York, 1984.
- Apps, P. Smithers' Mammals of Southern Africa. Cape Town: Struik Publishers, 2000.
- Attenborough, D. The Life of Mammals. London: BBC, 2002.
- Au, W. U. *The Sonar of Dolphins*. New York: Springer-Verlag, 1993.
- Austin, C. R., and R. V. Short, eds. *Reproduction in Mammals*. 4 vols. Cambridge: Cambridge University Press, 1972.
- Avise, J. C. Molecular Markers, Natural History and Evolution. London: Chapman & Hall, 1994.
- Barber, P. Vampires, Burial, and Death: Folklore and Reality. New Haven: Yale University Press, 1998.
- Barnett, S. A. The Story of Rats. Crows Nest, Australia: Allen & Unwin, 2001.
- Baskin, L., and K. Danell. Ecology of Ungulates. A Handbook of Species in Eastern Europe, Northern and Central Asia. Heidelberg: Springer-Verlag, 2003.
- Bates, P. J. J., and D. L. Harrison. *Bats of the Indian Subcontinent*. Sevenoaks, U. K.: Harrison Zoological Museum, 1997.
- Bekoff, M., C. Allen, and G. M. Burghardt, eds. *The Cognitive Animal.* Cambridge: MIT Press, 2002.

- Bennett, N. C., and C. G. Faulkes. *African Mole-rats: Ecology and Eusociality*. Cambridge: Cambridge University Press, 2000.
- Benton, M. J. *The Rise of the Mammals*. New York: Crescent Books, 1991.
- Berta, A., and L. Sumich. *Marine Mammals: Evolutionary Biology.* San Diego: Academic Press, 1999.
- Bonaccorso, F. J. *Bats of Papua New Guinea*. Washington, DC: Conservation International, 1998.
- Bonnichsen, R, and K. L. Turnmire, eds. *Ice Age People of North America*. Corvallis: Oregon State University Press. 1999.
- Bright, P. and P. Morris. *Dormice* London: The Mammal Society, 1992.
- Broome, D., ed. *Coping with Challenge*. Berlin: Dahlem University Press, 2001.
- Buchmann, S. L., and G. P. Nabhan. *The Forgotten Pollinators*. Washington, DC: Island Press, 1997.
- Burnie, D., and D. E. Wilson, eds. *Animal.* Washington, DC: Smithsonian Institution, 2001.
- Caro, T., ed. *Behavioral Ecology and Conservation Biology*. Oxford: Oxford University Press, 1998.
- Carroll, R. L. Vertebrate Paleontology and Evolution. New York: W. H. Freeman and Co., 1998.
- Cavalli-Sforza, L. L., P. Menozzi, and A. Piazza. *The History* and Geography of Human Genes. Princeton: Princeton University Press, 1994.
- Chivers, R. E., and P. Lange. *The Digestive System in Mammals: Food, Form and Function.* New York: Cambridge University Press, 1994.
- Clutton-Brock, J. A Natural History of Domesticated Mammals. 2nd ed. Cambridge: Cambridge University Press, 1999.
- Conley, V. A. *The War Against the Beavers*. Minneapolis: University of Minnesota Press, 2003.
- Cowlishaw, G., and R. Dunbar. *Primate Conservation Biology*. Chicago: University of Chicago Press, 2000.

- Craighead, L. Bears of the World Blaine, WA: Voyager Press, 2000.
- Crichton., E. G. and P. H. Krutzsch, eds. *Reproductive Biology* of *Bats.* New York: Academic Press, 2000.
- Croft, D. B., and U. Gansloßer, eds. *Comparison of Marsupial* and Placental Bebavior. Fürth, Germany: Filander, 1996.
- Darwin, C. The Autobiography of Charles Darwin 1809–1882 with original omissions restored. Edited by Nora Barlow. London: Collins, 1958.
- Darwin, C. On The Origin of Species by Means of Natural Selection, or The Preservation of Favoured Races in the Struggle for Life. London: John Murray, 1859.
- Darwin, C. The Zoology of the Voyage of HMS Beagle under the Command of Captain Robert FitzRoy RN During the Years 1832-1836. London: Elder & Co., 1840.
- Dawson, T. J. Kangaroos: The Biology of the Largest Marsupials. Kensington, Australia: University of New South Wales Press/Ithaca, 2002.
- Duncan, P. Horses and Grasses. New York: Springer-Verlag Inc., 1991.
- Easteal, S., C. Collett, and D. Betty. *The Mammalian Molecular Clock*. Austin, TX: R. G. Landes, 1995.
- Eisenberg, J. F. *Mammals of the Neotropics*. Vol. 1, *The Northern Neotropics*. Chicago: University of Chicago Press, 1989.
- Eisenberg, J. F., and K. H. Redford. *Mammals of the Neotropics*. Vol. 3, *The Central Neotropics*. Chicago: University of Chicago Press, 1999.
- Ellis, R. Aquagenesis. New York: Viking, 2001.
- Estes, R. D. *The Behavior Guide to African Mammals*. Berkeley: The University of California Press, 1991.
- Estes, R. D. *The Safari Companion: A Guide to Watching African Mammals.* White River Junction, VT: Chelsea Green, 1999.
- Evans, P. G. H., and J. A. Raga, eds. *Marine Mammals: Biology* and Conservation. New York: Kluwer Academic/Plenum, 2001.
- Ewer, R. F. *The Carnivores.* Ithaca, NY: Comstock Publishing, 1998.
- Feldhamer, G. A., L. C. Drickamer, A. H. Vessey, and J. F. Merritt. *Mammalogy. Adaptations, Diversity, and Ecology.* Boston: McGraw Hill, 1999.
- Fenton, M. B. Bats. Rev. ed. New York: Facts On File Inc., 2001.
- Findley, J. S. Bats: A Community Perspective. Cambridge: Cambridge University Press, 1993.
- Flannery, T. F. *Mammals of New Guinea*. Ithaca: Cornell University Press, 1995.

- Flannery, T. F. Possums of the World: A Monograph of the Phalangeroidea. Sydney: GEO Productions, 1994.
- Fleagle, J. G. *Primate Adaptation and Evolution*. New York: Academic Press, 1999.
- Frisancho, A. R. Human Adaptation and Accommodation. Ann Arbor: University of Michigan Press, 1993.
- Garbutt, N. *Mammals of Madagascar*. New Haven: Yale University Press, 1999.
- Geist, V. Deer of the World: Their Evolution, Behavior, and Ecology. Mechanicsburg, PA: Stackpole Books, 1998.
- Geist, V. Life Strategies, Human Evolution, Environmental Design. New York: Springer Verlag, 1978.
- Gillespie, J. H. *The Causes of Molecular Evolution*. Oxford: Oxford University Press, 1992.
- Gittleman, J. L., ed. *Carnivore Behavior*, *Ecology and Evolution*. 2 vols. Chicago: University of Chicago Press, 1996.
- Gittleman, J. L., S. M. Funk, D. Macdonald, and R. K. Wayne, eds. *Carnivore Conservation*. Cambridge: Cambridge University Press, 2001.
- Givnish, T. I. and K. Sytsma. Molecular Evolution and Adaptive Radiations. Cambridge: Cambridge University Press, 1997.
- Goldingay, R. L., and J. H. Scheibe, eds. *Biology of Gliding Mammals*. Fürth, Germany: Filander Verlag, 2000.
- Goodman, S. M., and J. P. Benstead, eds. *The Natural History of Madagascar*. Chicago: The University of Chicago Press, 2003.
- Gosling, L. M., and W. J. Sutherland, eds. Behaviour and Conservation. Cambridge: Cambridge University Press, 2000.
- Gould, E., and G. McKay, eds. *Encyclopedia of Mammals.* 2nd ed. San Diego: Academic Press, 1998.
- Groves, C. P. *Primate Taxonomy*. Washington, DC: Smithsonian Institute, 2001.
- Guthrie, D. R. Frozen Fauna of the Mammoth Steppe. Chicago: University of Chicago Press. 1990.
- Hall, L., and G. Richards. *Flying Foxes: Fruit and Blossom Bats of Australia.* Malabar, FL: Krieger Publishing Company, 2000.
- Hancocks, D. A Different Nature. The Paradoxical World of Zoos and Their Uncertain Future. Berkeley: University of California Press, 2001.
- Hartwig, W. C., ed. *The Primate Fossil Record*. New York: Cambridge University Press, 2002.
- Hildebrand, M. Analysis of Vertebrate Structure. 4th ed. New York: John Wiley & Sons, 1994.
- Hillis, D. M., and C. Moritz. *Molecular Systematics*. Sunderland, MA: Sinauer Associates, 1990.

FOR FURTHER READING

- Hoelzel, A. R., ed. *Marine Mammal Biology: An Evolutionary Approach.* Oxford: Blackwell Science, 2002.
- Hunter, M. L., and A Sulzer. *Fundamentals of Conservation Biology*. Oxford, U. K.: Blackwell Science, Inc., 2001.
- Jefferson, T. A., S. Leatherwood, and M. A. Webber, eds. Marine Mammals of the World. Heidelberg: Springer-Verlag, 1993.
- Jensen, P., ed. The Ethology of Domestic Animals: An Introductory Text. Oxon, MD: CABI Publishing, 2002.
- Jones, M. E., C. R. Dickman, and M. Archer. Predators with Pouches: The Biology of Carnivorous Marsupials. Melbourne: CSIRO Books, 2003.
- Kardong, K. V. Vertebrates: Comparative Anatomy, Function, Evolution. Dubuque, IA: William C. Brown Publishers, 1995.
- King, C. M. *The Handbook of New Zealand Mammals*. Auckland: Oxford University Press, 1990.
- Kingdon, J. *The Kingdon Field Guide to African Mammals*. London: Academic Press, 1997.
- Kingdon, J., D. Happold, and T. Butynski, eds. *The Mammals* of Africa: A Comprehensive Synthesis. London: Academic Press, 2003.
- Kinzey, W. G., ed. New World Primates: Ecology, Evolution, and Behavior. New York: Aldine de Gruyter, 1997.
- Kosco, M. *Mammalian Reproduction*. Eglin, PA: Allegheny Press, 2000.
- Krebs, J. R., and N. B. Davies. An Introduction to Behavioural Ecology. 3rd ed. Oxford: Blackwell Scientific Publications, 1993.
- Kunz, T. H., and M. B. Fenton, eds. *Bat Ecology*. Chicago: University of Chicago Press, 2003.
- Lacey, E. A., J. L. Patton, and G. N. Cameron, eds. Life Underground: The Biology of Subterranean Rodents. Chicago: University of Chicago Press, 2000.
- Lott, D. F. American Bison: A Natural History. Berkeley: University of California Press, 2002.
- Macdonald, D. W. European Mammals: Evolution and Behavior. London: Collins, 1995.
- Macdonald, D. W. *The New Encyclopedia of Mammals*. Oxford: Oxford University Press, 2001.
- Macdonald, D. W. The Velvet Claw: A Natural History of the Carnivores. London: BBC Books, 1992.
- Macdonald, D. W., and P. Barrett. *Mammals of Britain and Europe*. London: Collins, 1993.
- Martin, R. E. A Manual of Mammalogy: With Keys to Families of the World. 3rd ed. Boston: McGraw-Hill, 2001.

Matsuzawa, T., ed. Primate Origins of Human Cognition and Behavior. Tokyo: Springer-Verlag, 2001.

Mayr, E. What Evolution Is. New York: Basic Books, 2001.

- McCracken, G. F., A. Zubaid, and T. H. Kunz, eds. *Functional* and Evolutionary Ecology of Bats. Oxford: Oxford University Press, 2003.
- McGrew, W. C., L. F. Marchant, and T. Nishida, eds. *Great Ape Societies*. Cambridge: Cambridge University Press, 1996.
- Meffe, G. K., and C. R. Carroll. Principles of Conservation Biology. Sunderland, MA: Sinauer Associates, Inc., 1997.
- Menkhorst, P. W. A Field Guide to the Mammals of Australia. Melbourne: Oxford University Press, 2001.
- Mills, G., and M. Harvey. *African Predators*. Cape Town: Struik Publishers, 2001.
- Mills, G., and L. Hes. Complete Book of Southern African Mammals. Cape Town: Struik, 1997.
- Mitchell-Jones, A. J., et al. *The Atlas of European Mammals*. London: Poyser Natural History/Academic Press, 1999.
- Neuweiler, G. Biology of Bats. Oxford: Oxford University Press, 2000.
- Norton, B. G., et al. *Ethics on the Ark*. Washington, DC: Smithsonian Institution Press, 1995.
- Nowak, R. M. *Walker's Bats of the World*. Baltimore: The Johns Hopkins University Press, 1994.
- Nowak, R. M. *Walker's Mammals of the World.* 6th ed. Baltimore: Johns Hopkins University Press, 1999.
- Nowak, R. M. *Walker's Primates of the World*. Baltimore: The Johns Hopkins University Press, 1999.
- Payne, K. Silent Thunder: The Hidden Voice of Elephants. Phoenix: Wiedenfeld and Nicholson, 1999.
- Pearce, J. D. Animal Learning and Cognition. New York: Lawrence Erlbaum, 1997.
- Pereira, M. E., and L. A. Fairbanks, eds. *Juvenile Primates: Life History, Development, and Behavior*. New York: Oxford University Press, 1993.
- Perrin, W. F., B. Würsig, and J. G. M. Thewissen. *Encyclopedia* of Marine Mammals. San Diego: Academic Press, 2002.
- Popper, A. N., and R. R. Fay, eds. *Hearing by Bats*. New York: Springer-Verlag, 1995.
- Pough, F. H., C. M. Janis, and J. B. Heiser. *Vertebrate Life*. 6th ed. Upper Saddle River, NJ: Prentice Hall, 2002.
- Premack, D., and A. J. Premack. *Original Intelligence: The Architecture of the Human Mind.* New York: McGraw-Hill/Contemporary Books, 2002.

- Price, E. O. *Animal Domestication and Behavior*. Cambridge, MA: CAB International, 2002.
- Racey, P. A., and S. M. Swift, eds. *Ecology, Evolution and Behaviour of Bats.* Oxford: Clarendon Press, 1995.
- Redford, K. H., and J. F. Eisenberg. *Mammals of the Neotropics*. Vol. 2, *The Southern Cone*. Chicago: University of Chicago Press, 1992.
- Reeve, N. Hedgebogs. London: Poyser Natural History, 1994.
- Reeves, R., B. Stewart, P. Clapham, and J. Powell. Sea Mammals of the World. London: A&C Black, 2002.
- Reynolds, J. E. III, and D. K. Odell. *Manatees and Dugongs*. New York: Facts On File, 1991.
- Reynolds, J. E. III, and S. A. Rommel, eds. *Biology of Marine Mammals*. Washington, DC: Smithsonian Institution Press, 1999.
- Rice, D. W. *Marine Mammals of the World*. Lawrence, KS: Allen Press, 1998.
- Ridgway, S. H., and R. Harrison, eds. *Handbook of Marine Mammals.* 6 vols. New York: Academic Press, 1985-1999.
- Riedman, M. *The Pinnipeds*. Berkeley: University of California Press, 1990.
- Rijksen, H., and E. Meijaard. *Our Vanishing Relative: The Status of Wild Orang-utans at the Close of the Twentieth Century.* Dordrecht: Kluwer Academic Publishers, 1999.
- Robbins, C. T. Wildlife Feeding and Nutrition. San Diego: Academic Press, 1992.
- Robbins, M. M., P. Sicotte, and K. J. Stewart, eds. *Mountain Gorillas: Three Decades of Research at Karisoke*. Cambridge: Cambridge University Press, 2001.
- Roberts, W. A. *Principles of Animal Cognition*. New York: McGraw-Hill, 1998.
- Schaller, G. B. Wildlife of the Tibetan Steppe. Chicago: University of Chicago Press, 1998.
- Seebeck, J. H., P. R. Brown, R. L. Wallis, and C. M. Kemper, eds. *Bandicoots and Bilbies*. Chipping Norton, Australia: Surrey Beatty & Sons, 1990.
- Shepherdson, D. J., J. D. Mellen, and M. Hutchins. Second Nature: Environmental Enrichment for Captive Animals. Washington, DC: Smithsonian Institution Press, 1998.
- Sherman, P. W., J. U. M. Jarvis, and R. D. Alexander, eds. *The Biology of the Naked Mole-rat.* Princeton: Princeton University Press, 1991.
- Shettleworth, S. J. Cognition, Evolution, and Behavior. Oxford: Oxford University Press, 1998.
- Shoshani, J., ed. Elephants. London: Simon & Schuster, 1992.

- Skinner, R., and R. H. N. Smithers. *The Mammals of the Southern African Subregion*. 2nd ed. Pretoria, South Africa: University of Pretoria, 1998.
- Sowls, L. K. The Peccaries. College Station: Texas A&M Press, 1997.
- Steele, M. A. and J. Koprowski. North American Tree Squirrels. Washington, DC: Smithsonian Institution Press, 2001.
- Sunquist, M. and F. Sunquist. *Wild Cats of the World* Chicago: University of Chicago Press, 2002.
- Sussman, R. W. Primate Ecology and Social Structure. 3 vols. Needham Heights, MA: Pearson Custom Publishing, 1999.
- Szalay, F. S., M. J. Novacek, and M. C. McKenna, eds. Mammalian Phylogeny. New York: Springer-Verlag, 1992.
- Thomas, J. A., C. A. Moss, and M. A. Vater, eds. *Echolocation* in Bats and Dolphins. Chicago: University of Chicago Press, 2003.
- Thompson, H. V., and C. M. King, eds. *The European Rabbit: The History and Biology of a Successful Colonizer*. Oxford: Oxford University Press, 1994.
- Tomasello, M., and J. Calli. *Primate Cognition*. Chicago: University of Chicago Press, 1997.
- Twiss, J. R. Jr., and R. R. Reeves, eds. Conservation and Management of Marine Mammals. Washington, DC: Smithsonian Institution Press, 1999.
- Van Soest, P. J. Nutritional Ecology of the Ruminant. 2nd ed. Ithaca, NY: Cornell University Press, 1994.
- Vaughan, T., J. Ryan, and N. Czaplewski. *Mammalogy*. 4th ed. Philadelphia: Saunders College Publishing, 1999.
- Vrba, E. S., G. H. Denton, T. C. Partridge, and L. H. Burckle, eds. *Paleoclimate and Evolution, with Emphasis on Human Origins.* New Haven: Yale University Press, 1995.
- Vrba, E. S., and G. G. Schaller, eds. Antelopes, Deer and Relatives: Fossil Record, Behavioral Ecology, Systematics and Conservation. New Haven: Yale University Press, 2000.
- Wallis, Janice, ed. *Primate Conservation: The Role of Zoological Parks.* New York: American Society of Primatologists, 1997.
- Weibel, E. R., C. R. Taylor, and L. Bolis. *Principles of Animal Design*. New York: Cambridge University Press, 1998.
- Wells, R. T., and P. A. Pridmore. *Wombats*. Sydney: Surrey Beatty & Sons, 1998.
- Whitehead, G. K. *The Whitehead Encyclopedia of Deer.* Stillwater, MN: Voyager Press, 1993.
- Wilson, D. E., and D. M. Reeder, eds. Mammal Species of the World: a Taxonomic and Geographic Reference. 2nd ed. Washington, DC: Smithsonian Institution Press, 1993.

- Wilson, D. E., and S. Ruff, eds. *The Smithsonian Book of North American Mammals*. Washington, DC: Smithsonian Institution Press, 1999.
- Wilson, E. O. *The Diversity of Life*. Cambridge: Harvard University Press, 1992.
- Wójcik, J. M., and M. Wolsan, eds. *Evolution of Shrews*. Bialowieza, Poland: Mammal Research Institute, Polish Academy of Sciences, 1998.
- Woodford, J. The Secret Life of Wombats. Melbourne: Text Publishing, 2001.
- Wrangham, R. W., W. C. McGrew, F. B. M. de Waal, and P. G. Heltne, eds. *Chimpanzee Cultures*. Cambridge: Harvard University Press, 1994.
- Wynne, C. D. L. Animal Cognition. Basingstoke, U. K.: Palgrave, 2001.

Organizations

.

African Wildlife Foundation 1400 16th Street, NW, Suite 120 Washington, DC 20036 USA Phone: (202) 939-3333 Fax: (202) 939-3332 E-mail: africanwildlife@awf.org <http://www.awf.org/>

The American Society of Mammalogists http://www.mammalsociety.org/

American Zoo and Aquarium Association 8403 Colesville Road, Suite 710 Silver Spring, MD 20910 USA. Phone: (301) 562-0777 Fax: (301) 562-0888 <http://www.aza.org/>

Australian Conservation Foundation Inc. 340 Gore Street Fitzroy, Victoria 3065 Australia Phone: (3) 9416 1166 <http://www.acfonline.org.au>

The Australian Mammal Society http://www.australianmammals.org.au/>

Australian Regional Association of Zoological Parks and Aquaria PO Box 20 Mosman, NSW 2088 Australia Phone: 61 (2) 9978-4797 Fax: 61 (2) 9978-4761 <http://www.arazpa.org>

Bat Conservation International P.O. Box 162603 Austin, TX 78716 USA Phone: (512) 327-9721 Fax: (512) 327-9724 <http://www.batcon.org/>

Center for Ecosystem Survival 699 Mississippi Street, Suite 106 San Francisco, 94107 USA Phone: (415) 648-3392 Fax: (415) 648-3392 E-mail: info@savenature.org <http://www.savenature.org/>

Conservation International 1919 M Street NW, Ste. 600 Washington, DC 20036 Phone: (202) 912-1000 <http://www.conservation.org>

The European Association for Aquatic Mammals E-mail: info@eaam.org <http://www.eaam.org/>

European Association of Zoos and Aquaria PO Box 20164 1000 HD Amsterdam The Netherlands <http://www.eaza.net>

IUCN-The World Conservation Union Rue Mauverney 28 Gland 1196 Switzerland Phone: ++41(22) 999-0000 Fax: ++41(22) 999-0002 E-mail: mail@iucn.org <http://www.iucn.org/>

The Mammal Society 2B, Inworth Street London SW11 3EP United Kingdom Phone: 020 7350 2200 Fax: 020 7350 2211 <http://www.abdn.ac.uk/mammal/>

Mammals Trust UK 15 Cloisters House 8 Battersea Park Road London SW8 4BG United Kingdom Phone: (+44) 020 7498 5262 Fax: (+44) 020 7498 4459 E-mail: enquiries@mtuk.org <http://www.mtuk.org/>

The Marine Mammal Center Marin Headlands 1065 Fort Cronkhite Sausalito, CA 94965 USA Phone: (415) 289-7325 Fax: (415) 289-7333 <http://www.marinemammalcenter.org/>

National Marine Mammal Laboratory 7600 Sand Point Way N.E. F/AKC3 Seattle, WA 98115-6349 USA Phone: (206) 526-4045 Fax: (206) 526-6615 <http://nmml.afsc.noaa.gov/>

National Wildlife Federation 11100 Wildlife Center Drive Reston, VA 20190-5362 USA Phone: (703) 438-6000 <http://www.nwf.org/>

The Organization for Bat Conservation 39221 Woodward Avenue Bloomfield Hills, MI 48303 USA Phone: (248) 645-3232 E-mail: obcbats@aol.com <http://www.batconservation.org/>

Scripps Institution of Oceanography University of California-San Diego 9500 Gilman Drive La Jolla, CA 92093 USA <http://sio.ucsd.edu/gt;

Seal Conservation Society 7 Millin Bay Road Tara, Portaferry County Down BT22 1QD United Kingdom Phone: +44-(0)28-4272-8600 Fax: +44-(0)28-4272-8600 E-mail: info@pinnipeds.org <http://www.pinnipeds.org>

The Society for Marine Mammalogy http://www.marinemammalogy.org/>

The Wildlife Conservation Society 2300 Southern Boulevard Bronx, New York 10460 Phone: (718) 220-5100

Woods Hole Oceanographic Institution Information Office Co-op Building, MS #16 Woods Hole, MA 02543 USA Phone: (508) 548-1400 Fax: (508) 457-2034 E-mail: information@whoi.edu <http://www.whoi.edu/>

World Association of Zoos and Aquariums PO Box 23 Liebefeld-Bern CH-3097 Switzerland <http://www.waza.org>

World Wildlife Fund 1250 24th Street N.W. Washington, DC 20037-1193 USA Phone: (202) 293-4800 Fax: (202) 293-9211 <http://www.panda.org/> ORGANIZATIONS

• • • • •

Contributors to the first edition

The following individuals contributed chapters to the original edition of Grzimek's Animal Life Encyclopedia, which was edited by Dr. Bernhard Grzimek, Professor, Justus Liebig University of Giessen, Germany; Director, Frankfurt Zoological Garden, Germany; and Trustee, Tanzanian National Parks, Tanzania.

Dr. Michael Abs Curator, Ruhr University Bochum, Germany

Dr. Salim Ali Bombay Natural History Society Bombay, India

Dr. Rudolph Altevogt Professor, Zoological Institute, University of Münster Münster, Germany

Dr. Renate Angermann Curator, Institute of Zoology, Humboldt University Berlin, Germany

Edward A. Armstrong Cambridge University Cambridge, England

Dr. Peter Ax Professor, Second Zoological Institute and Museum, University of Göttingen Göttingen, Germany

Dr. Franz Bachmaier Zoological Collection of the State of Bavaria Munich, Germany

Dr. Pedru Banarescu Academy of the Roumanian Socialist Republic, Trajan Savulescu Institute of Biology Bucharest, Romania

Dr. A. G. Bannikow Professor, Institute of Veterinary Medicine Moscow, Russia Dr. Hilde Baumgärtner Zoological Collection of the State of Bavaria Munich, Germany

C. W. Benson Department of Zoology, Cambridge University Cambridge, England

Dr. Andrew Berger Chairman, Department of Zoology, University of Hawaii Honolulu, Hawaii, U.S.A.

Dr. J. Berlioz National Museum of Natural History Paris, France

Dr. Rudolf Berndt Director, Institute for Population Ecology, Hiligoland Ornithological Station Braunschweig, Germany

Dieter Blume Instructor of Biology, Freiherr-vom-Stein School Gladenbach, Germany

Dr. Maximilian Boecker Zoological Research Institute and A. Koenig Museum Bonn, Germany

Dr. Carl-Heinz Brandes Curator and Director, The Aquarium, Overseas Museum Bremen, Germany

Dr. Donald G. Broadley Curator, Umtali Museum Mutare, Zimbabwe Dr. Heinz Brüll Director; Game, Forest, and Fields Research Station Hartenholm, Germany

Dr. Herbert Bruns Director, Institute of Zoology and the Protection of Life Schlangenbad, Germany

Hans Bub Heligoland Ornithological Station Wilhelmshaven, Germany

A. H. Chisholm Sydney, Australia

Herbert Thomas Condon Curator of Birds, South Australian Museum Adelaide, Australia

Dr. Eberhard Curio Director, Laboratory of Ethology, Ruhr University Bochum, Germany

Dr. Serge Daan Laboratory of Animal Physiology, University of Amsterdam Amsterdam, The Netherlands

Dr. Heinrich Dathe Professor and Director, Animal Park and Zoological Research Station, German Academy of Sciences Berlin, Germany

Dr. Wolfgang Dierl Zoological Collection of the State of Bavaria Munich, Germany Dr. Fritz Dieterlen Zoological Research Institute and A. Koenig Museum Bonn, Germany

Dr. Rolf Dircksen Professor, Pedagogical Institute Bielefeld, Germany

Josef Donner Instructor of Biology Katzelsdorf, Austria

Dr. Jean Dorst Professor, National Museum of Natural History Paris, France

Dr. Gerti Dücker Professor and Chief Curator, Zoological Institute, University of Münster Münster, Germany

Dr. Michael Dzwillo Zoological Institute and Museum, University of Hamburg Hamburg, Germany

Dr. Irenäus Eibl-Eibesfeldt Professor and Director, Institute of Human Ethology, Max Planck Institute for Behavioral Physiology Percha/Starnberg, Germany

Dr. Martin Eisentraut Professor and Director, Zoological Research Institute and A. Koenig Museum Bonn, Germany

Dr. Eberhard Ernst Swiss Tropical Institute Basel, Switzerland

R. D. Etchecopar Director, National Museum of Natural History Paris, France

Dr. R. A. Falla Director, Dominion Museum Wellington, New Zealand

Dr. Hubert Fechter Curator, Lower Animals, Zoological Collection of the State of Bavaria Munich, Germany Dr. Walter Fiedler Docent, University of Vienna, and Director, Schönbrunn Zoo Vienna, Austria

Wolfgang Fischer Inspector of Animals, Animal Park Berlin, Germany

Dr. C. A. Fleming Geological Survey Department of Scientific and Industrial Research Lower Hutt, New Zealand

Dr. Hans Frädrich Zoological Garden Berlin, Germany

Dr. Hans-Albrecht Freye Professor and Director, Biological Institute of the Medical School Halle a.d.S., Germany

Günther E. Freytag Former Director, Reptile and Amphibian Collection, Museum of Cultural History in Magdeburg Berlin, Germany

Dr. Herbert Friedmann Director, Los Angeles County Museum of Natural History Los Angeles, California, U.S.A.

Dr. H. Friedrich Professor, Overseas Museum Bremen, Germany

Dr. Jan Frijlink Zoological Laboratory, University of Amsterdam Amsterdam, The Netherlands

Dr. H. C. Karl Von Frisch Professor Emeritus and former Director, Zoological Institute, University of Munich Munich, Germany

Dr. H. J. Frith C.S.I.R.O. Research Institute Canberra, Australia

Dr. Ion E. Fuhn Academy of the Roumanian Socialist Republic, Trajan Savulescu Institute of Biology Bucharest, Romania Dr. Carl Gans Professor, Department of Biology, State University of New York at Buffalo Buffalo, New York, U.S.A.

Dr. Rudolf Geigy Professor and Director, Swiss Tropical Institute Basel, Switzerland

Dr. Jacques Gery St. Genies, France

Dr. Wolfgang Gewalt Director, Animal Park Duisburg, Germany

Dr. H. C. Viktor Goerttler Professor Emeritus, University of Jena Jena, Germany

Dr. Friedrich Goethe Director, Institute of Ornithology, Heligoland Ornithological Station Wilhelmshaven, Germany

Dr. Ulrich F. Gruber Herpetological Section, Zoological Research Institute and A. Koenig Museum Bonn, Germany

Dr. H. R. Haefelfinger Museum of Natural History Basel, Switzerland

Dr. Theodor Haltenorth Director, Mammalology, Zoological Collection of the State of Bavaria Munich, Germany

Barbara Harrisson Sarawak Museum, Kuching, Borneo Ithaca, New York, U.S.A.

Dr. Francois Haverschmidt President, High Court (retired) Paramaribo, Suriname

Dr. Heinz Heck Director, Catskill Game Farm Catskill, New York, U.S.A.

Dr. Lutz Heck Professor (retired), and Director, Zoological Garden, Berlin Wiesbaden, Germany

427

CONTRIBUTORS TO THE FIRST EDITION

Contributors to the first edition

Dr. H. C. Heini Hediger Director, Zoological Garden Zurich, Switzerland

Dr. Dietrich Heinemann Director, Zoological Garden, Münster Dörnigheim, Germany

Dr. Helmut Hemmer Institute for Physiological Zoology, University of Mainz Mainz, Germany

Dr. W. G. Heptner Professor, Zoological Museum, University of Moscow Moscow, Russia

Dr. Konrad Herter Professor Emeritus and Director (retired), Zoological Institute, Free University of Berlin Berlin, Germany

Dr. Hans Rudolf Heusser Zoological Museum, University of Zurich Zurich, Switzerland

Dr. Emil Otto Höhn Associate Professor of Physiology, University of Alberta Edmonton, Canada

Dr. W. Hohorst Professor and Director, Parasitological Institute, Farbwerke Hoechst A.G. Frankfurt-Höchst, Germany

Dr. Folkhart Hückinghaus Director, Senckenbergische Anatomy, University of Frankfurt a.M. Frankfurt a.M., Germany

Francois Hüe National Museum of Natural History Paris, France

Dr. K. Immelmann Professor, Zoological Institute, Technical University of Braunschweig Braunschweig, Germany

Dr. Junichiro Itani Kyoto University Kyoto, Japan Dr. Richard F. Johnston Professor of Zoology, University of Kansas Lawrence, Kansas, U.S.A.

Otto Jost Oberstudienrat, Freiherr-vom-Stein Gymnasium Fulda, Germany

Dr. Paul Kähsbauer Curator, Fishes, Museum of Natural History Vienna, Austria

Dr. Ludwig Karbe Zoological State Institute and Museum Hamburg, Germany

Dr. N. N. Kartaschew Docent, Department of Biology, Lomonossow State University Moscow, Russia

Dr. Werner Kästle Oberstudienrat, Gisela Gymnasium Munich, Germany

Dr. Reinhard Kaufmann Field Station of the Tropical Institute, Justus Liebig University, Giessen, Germany Santa Marta, Colombia

Dr. Masao Kawai Primate Research Institute, Kyoto University Kyoto, Japan

Dr. Ernst F. Kilian Professor, Giessen University and Catedratico Universidad Australia, Valdivia-Chile Giessen, Germany

Dr. Ragnar Kinzelbach Institute for General Zoology, University of Mainz Mainz, Germany

Dr. Heinrich Kirchner Landwirtschaftsrat (retired) Bad Oldesloe, Germany Dr. Rosl Kirchshofer Zoological Garden, University of Frankfurt a.M. Frankfurt a.M., Germany

Dr. Wolfgang Klausewitz Curator, Senckenberg Nature Museum and Research Institute Frankfurt a.M., Germany

Dr. Konrad Klemmer Curator, Senckenberg Nature Museum and Research Institute Frankfurt a.M., Germany

Dr. Erich Klinghammer Laboratory of Ethology, Purdue University Lafayette, Indiana, U.S.A.

Dr. Heinz-Georg Klös Professor and Director, Zoological Garden Berlin, Germany

Ursula Klös Zoological Garden Berlin, Germany

Dr. Otto Koehler Professor Emeritus, Zoological Institute, University of Freiburg Freiburg i. BR., Germany

Dr. Kurt Kolar Institute of Ethology, Austrian Academy of Sciences Vienna, Austria

Dr. Claus König State Ornithological Station of Baden-Württemberg Ludwigsburg, Germany

Dr. Adriaan Kortlandt Zoological Laboratory, University of Amsterdam Amsterdam, The Netherlands

Dr. Helmut Kraft Professor and Scientific Councillor, Medical Animal Clinic, University of Munich Munich, Germany Dr. Helmut Kramer Zoological Research Institute and A. Koenig Museum Bonn, Germany

Dr. Franz Krapp Zoological Institute, University of Freiburg Freiburg, Switzerland

Dr. Otto Kraus Professor, University of Hamburg, and Director, Zoological Institute and Museum Hamburg, Germany

Dr. Hans Krieg Professor and First Director (retired), Scientific Collections of the State of Bavaria Munich, Germany

Dr. Heinrich Kühl Federal Research Institute for Fisheries, Cuxhaven Laboratory Cuxhaven, Germany

Dr. Oskar Kuhn Professor, formerly University Halle/Saale Munich, Germany

Dr. Hans Kumerloeve First Director (retired), State Scientific Museum, Vienna Munich, Germany

Dr. Nagamichi Kuroda Yamashina Ornithological Institute, Shibuya-Ku Tokyo, Japan

Dr. Fred Kurt Zoological Museum of Zurich University, Smithsonian Elephant Survey Colombo, Ceylon

Dr. Werner Ladiges Professor and Chief Curator, Zoological Institute and Museum, University of Hamburg Hamburg, Germany

Leslie Laidlaw Department of Animal Sciences, Purdue University Lafayette, Indiana, U.S.A. Dr. Ernst M. Lang Director, Zoological Garden Basel, Switzerland

Dr. Alfredo Langguth Department of Zoology, Faculty of Humanities and Sciences, University of the Republic Montevideo, Uruguay

Leo Lehtonen Science Writer Helsinki, Finland

Bernd Leisler Second Zoological Institute, University of Vienna Vienna, Austria

Dr. Kurt Lillelund Professor and Director, Institute for Hydrobiology and Fishery Sciences, University of Hamburg Hamburg, Germany

R. Liversidge Alexander MacGregor Memorial Museum Kimberley, South Africa

Dr. Konrad Lorenz Professor and Director, Max Planck Institute for Behavioral Physiology Seewiesen/Obb., Germany

Dr. Martin Lühmann Federal Research Institute for the Breeding of Small Animals Celle, Germany

Dr. Johannes Lüttschwager Oberstudienrat (retired) Heidelberg, Germany

Dr. Wolfgang Makatsch Bautzen, Germany

Dr. Hubert Markl Professor and Director, Zoological Institute, Technical University of Darmstadt Darmstadt, Germany

Basil J. Marlow , BSc (Hons) Curator, Australian Museum Sydney, Australia Dr. Theodor Mebs Instructor of Biology Weissenhaus/Ostsee, Germany

Dr. Gerlof Fokko Mees Curator of Birds, Rijks Museum of Natural History Leiden, The Netherlands

Hermann Meinken Director, Fish Identification Institute, V.D.A. Bremen, Germany

Dr. Wilhelm Meise Chief Curator, Zoological Institute and Museum, University of Hamburg Hamburg, Germany

Dr. Joachim Messtorff Field Station of the Federal Fisheries Research Institute Bremerhaven, Germany CONTRIBUTORS TO THE FIRST EDITION

Dr. Marian Mlynarski Professor, Polish Academy of Sciences, Institute for Systematic and Experimental Zoology Cracow, Poland

Dr. Walburga Moeller Nature Museum Hamburg, Germany

Dr. H. C. Erna Mohr Curator (retired), Zoological State Institute and Museum Hamburg, Germany

Dr. Karl-Heinz Moll Waren/Müritz, Germany

Dr. Detlev Müller-Using Professor, Institute for Game Management, University of Göttingen Hannoversch-Münden, Germany

Werner Münster Instructor of Biology Ebersbach, Germany

Dr. Joachim Münzing Altona Museum Hamburg, Germany

Contributors to the first edition

Dr. Wilbert Neugebauer Wilhelma Zoo Stuttgart-Bad Cannstatt, Germany

Dr. Ian Newton Senior Scientific Officer, The Nature Conservancy Edinburgh, Scotland

Dr. Jürgen Nicolai Max Planck Institute for Behavioral Physiology Seewiesen/Obb., Germany

Dr. Günther Niethammer Professor, Zoological Research Institute and A. Koenig Museum Bonn, Germany

Dr. Bernhard Nievergelt Zoological Museum, University of Zurich Zurich, Switzerland

Dr. C. C. Olrog Institut Miguel Lillo San Miguel de Tucumán Tucumán, Argentina

Alwin Pedersen Mammal Research and Arctic Explorer Holte, Denmark

Dr. Dieter Stefan Peters Nature Museum and Senckenberg Research Institute Frankfurt a.M., Germany

Dr. Nicolaus Peters Scientific Councillor and Docent, Institute of Hydrobiology and Fisheries, University of Hamburg Hamburg, Germany

Dr. Hans-Günter Petzold Assistant Director, Zoological Garden Berlin, Germany

Dr. Rudolf Piechocki Docent, Zoological Institute, University of Halle Halle a.d.S., Germany

Dr. Ivo Poglayen-Neuwall Director, Zoological Garden Louisville, Kentucky, U.S.A. Dr. Egon Popp Zoological Collection of the State of Bavaria Munich, Germany

Dr. H. C. Adolf Portmann Professor Emeritus, Zoological Institute, University of Basel Basel, Switzerland

Hans Psenner Professor and Director, Alpine Zoo Innsbruck, Austria

Dr. Heinz-Siburd Raethel Oberveterinärrat Berlin, Germany

Dr. Urs H. Rahm Professor, Museum of Natural History Basel, Switzerland

Dr. Werner Rathmayer Biology Institute, University of Konstanz Konstanz, Germany

Walter Reinhard Biologist Baden-Baden, Germany

Dr. H. H. Reinsch Federal Fisheries Research Institute Bremerhaven, Germany

Dr. Bernhard Rensch Professor Emeritus, Zoological Institute, University of Münster Münster, Germany

Dr. Vernon Reynolds Docent, Department of Sociology, University of Bristol Bristol, England

Dr. Rupert Riedl Professor, Department of Zoology, University of North Carolina Chapel Hill, North Carolina, U.S.A.

Dr. Peter Rietschel Professor (retired), Zoological Institute, University of Frankfurt a.M. Frankfurt a.M., Germany Dr. Siegfried Rietschel Docent, University of Frankfurt; Curator, Nature Museum and Research Institute Senckenberg Frankfurt a.M., Germany

Herbert Ringleben Institute of Ornithology, Heligoland Ornithological Station Wilhelmshaven, Germany

Dr. K. Rohde Institute for General Zoology, Ruhr University Bochum, Germany

Dr. Peter Röben Academic Councillor, Zoological Institute, Heidelberg University Heidelberg, Germany

Dr. Anton E. M. De Roo Royal Museum of Central Africa Tervuren, South Africa

Dr. Hubert Saint Girons Research Director, Center for National Scientific Research Brunoy (Essonne), France

Dr. Luitfried Von Salvini-Plawen First Zoological Institute, University of Vienna Vienna, Austria

Dr. Kurt Sanft Oberstudienrat, Diesterweg-Gymnasium Berlin, Germany

Dr. E. G. Franz Sauer Professor, Zoological Research Institute and A. Koenig Museum, University of Bonn Bonn, Germany

Dr. Eleonore M. Sauer Zoological Research Institute and A. Koenig Museum, University of Bonn Bonn, Germany

Dr. Ernst Schäfer Curator, State Museum of Lower Saxony Hannover, Germany Dr. Friedrich Schaller Professor and Chairman, First Zoological Institute, University of Vienna Vienna, Austria

Dr. George B. Schaller Serengeti Research Institute, Michael Grzimek Laboratory Seronera, Tanzania

Dr. Georg Scheer Chief Curator and Director, Zoological Institute, State Museum of Hesse Darmstadt, Germany

Dr. Christoph Scherpner Zoological Garden Frankfurt a.M., Germany

Dr. Herbert Schifter Bird Collection, Museum of Natural History Vienna, Austria

Dr. Marco Schnitter Zoological Museum, Zurich University Zurich, Switzerland

Dr. Kurt Schubert Federal Fisheries Research Institute Hamburg, Germany

Eugen Schuhmacher Director, Animals Films, I.U.C.N. Munich, Germany

Dr. Thomas Schultze-Westrum Zoological Institute, University of Munich Munich, Germany

Dr. Ernst Schüt Professor and Director (retired), State Museum of Natural History Stuttgart, Germany

Dr. Lester L. Short , Jr. Associate Curator, American Museum of Natural History New York, New York, U.S.A.

Dr. Helmut Sick National Museum Rio de Janeiro, Brazil Dr. Alexander F. Skutch Professor of Ornithology, University of Costa Rica San Isidro del General, Costa Rica

Dr. Everhard J. Slijper Professor, Zoological Laboratory, University of Amsterdam Amsterdam, The Netherlands

Bertram E. Smythies Curator (retired), Division of Forestry Management, Sarawak-Malaysia Estepona, Spain

Dr. Kenneth E. Stager Chief Curator, Los Angeles County Museum of Natural History Los Angeles, California, U.S.A.

Dr. H. C. Georg H. W. Stein Professor, Curator of Mammals, Institute of Zoology and Zoological Museum, Humboldt University Berlin, Germany

Dr. Joachim Steinbacher Curator, Nature Museum and Senckenberg Research Institute Frankfurt a.M., Germany

Dr. Bernard Stonehouse Canterbury University Christchurch, New Zealand

Dr. Richard Zur Strassen Curator, Nature Museum and Senckenberg Research Institute Frandfurt a.M., Germany

Dr. Adelheid Studer-Thiersch Zoological Garden Basel, Switzerland

Dr. Ernst Sutter Museum of Natural History Basel, Switzerland

Dr. Fritz Terofal Director, Fish Collection, Zoological Collection of the State of Bavaria Munich, Germany

Dr. G. F. Van Tets Wildlife Research Canberra, Australia Ellen Thaler-Kottek Institute of Zoology, University of Innsbruck Innsbruck, Austria

Dr. Erich Thenius Professor and Director, Institute of Paleontolgy, University of Vienna Vienna, Austria

Dr. Niko Tinbergen Professor of Animal Behavior, Department of Zoology, Oxford University Oxford, England

Alexander Tsurikov Lecturer, University of Munich Munich, Germany

Dr. Wolfgang Villwock Zoological Institute and Museum, University of Hamburg Hamburg, Germany

Zdenek Vogel Director, Suchdol Herpetological Station Prague, Czechoslovakia

Dieter Vogt Schorndorf, Germany

Dr. Jiri Volf Zoological Garden Prague, Czechoslovakia

Otto Wadewitz Leipzig, Germany

Dr. Helmut O. Wagner Director (retired), Overseas Museum, Bremen Mexico City, Mexico

Dr. Fritz Walther Professor, Texas A & M University College Station, Texas, U.S.A.

John Warham Zoology Department, Canterbury University Christchurch, New Zealand

Dr. Sherwood L. Washburn University of California at Berkeley Berkeley, California, U.S.A.

Contributors to the first edition

Eberhard Wawra First Zoological Institute, University of Vienna Vienna, Austria

Dr. Ingrid Weigel Zoological Collection of the State of Bavaria Munich, Germany

Dr. B. Weischer Institute of Nematode Research, Federal Biological Institute Münster/Westfalen, Germany

Herbert Wendt Author, Natural History Baden-Baden, Germany

Dr. Heinz Wermuth Chief Curator, State Nature Museum, Stuttgart Ludwigsburg, Germany

Dr. Wolfgang Von Westernhagen Preetz/Holstein, Germany Dr. Alexander Wetmore United States National Museum, Smithsonian Institution Washington, D.C., U.S.A.

Dr. Dietrich E. Wilcke Röttgen, Germany

Dr. Helmut Wilkens Professor and Director, Institute of Anatomy, School of Veterinary Medicine Hannover, Germany

Dr. Michael L. Wolfe Utah, U.S.A.

Hans Edmund Wolters Zoological Research Institute and A. Koenig Museum Bonn, Germany

Dr. Arnfrid Wünschmann Research Associate, Zoological Garden Berlin, Germany Dr. Walter Wüst Instructor, Wilhelms Gymnasium Munich, Germany

Dr. Heinz Wundt Zoological Collection of the State of Bavaria Munich, Germany

Dr. Claus-Dieter Zander Zoological Institute and Museum, University of Hamburg Hamburg, Germany

Dr. Fritz Zumpt Director, Entomology and Parasitology, South African Institute for Medical Research Johannesburg, South Africa

Dr. Richard L. Zusi Curator of Birds, United States National Museum, Smithsonian Institution Washington, D.C., U.S.A.

Glossary

- **Adaptive radiation**—Diversification of a species or single ancestral type into several forms that are each adaptively specialized to a specific niche.
- **Agonistic**—Behavioral patterns that are aggressive in context.
- **Allopatric**—Occurring in separate, nonoverlapping geographic areas.
- **Alpha breeder**—The reproductively dominant member of a social unit.
- **Altricial**—An adjective referring to a mammal that is born with little, if any, hair, is unable to feed itself, and initially has poor sensory and thermoregulatory abilities.
- **Amphibious**—Refers to the ability of an animal to move both through water and on land.
- Austral—May refer to "southern regions," typically meaning Southern Hemisphere. May also refer to the geographical region included within the Transition, Upper Austral, and Lower Austral Life Zones as defined by C. Hart Merriam in 1892–1898. These zones are often characterized by specific plant and animal communities and were originally defined by temperature gradients especially in the mountains of southwestern North America.
- **Bergmann's rule**—Within a species or among closely related species of mammals, those individuals in colder environments often are larger in body size. Bergmann's rule is a generalization that reflects the ability of endothermic animals to more easily retain body heat (in cold climates) if they have a high body surface to body volume ratio, and to more easily dissipate excess body heat (in hot environments) if they have a low body surface to body volume ratio.
- **Bioacoustics**—The study of biological sounds such as the sounds produced by bats or other mammals.

Biogeographic region—One of several major divisions of the earth defined by a distinctive assemblage of animals and plants. Sometimes referred to as "zoogeographic regions or realms" (for animals) or "phytogeographic regions or realms" (for plants). Such terminology dates from the late nineteenth century and varies considerably. Major biogeographic regions each have a somewhat distinctive flora and fauna. Those generally recognized include Nearctic, Neotropical, Palearctic, Ethiopian, Oriental, and Australian.

Blow—Cloud of vapor and sea water exhaled by cetaceans.

- **Boreal**—Often used as an adjective meaning "northern"; also may refer to the northern climatic zone immediately south of the Arctic; may also include the Arctic, Hudsonian, and Canadian Life Zones described by C. Hart Merriam.
- **Brachiating ancestor**—Ancestor that swung around by the arms.
- **Breaching**—A whale behavior—leaping above the water's surface, then falling back into the water, landing on its back or side.
- **Cephalopod**—Member of the group of mollusks such as squid and octopus.
- **Cladistic**—Evolutionary relationships suggested as "tree" branches to indicate lines of common ancestry.
- **Cline**—A gradient in a measurable characteristic, such as size and color, showing geographic differentiation. Various patterns of geographic variation are reflected as clines or clinal variation, and have been described as "ecogeographic rules."
- **Cloaca**—A common opening for the digestive, urinary, and reproductive tracts found in monotreme mammals.
- **Colony**—A group of mammals living in close proximity, interacting, and usually aiding in early warning of the presence of predators and in group defense.

- **Commensal**—A relationship between species in which one benefits and the other is neither benefited nor harmed.
- **Congeneric**—Descriptive of two or more species that belong to the same genus.
- **Conspecific**—Descriptive of two or more individuals or populations that belong to the same species.
- **Contact call**—Simple vocalization used to maintain communication or physical proximity among members of a social unit.
- **Convergent evolution**—When two evolutionarily unrelated groups of organisms develop similar characteristics due to adaptation to similar aspects of their environment or niche.
- **Coprophagy**—Reingestion of feces to obtain nutrients that were not ingested the first time through the digestive system.
- **Cosmopolitan**—Adjective describing the distribution pattern of an animal found around the world in suitable habitats.
- Crepuscular—Active at dawn and at dusk.
- **Critically Endangered**—A technical category used by IUCN for a species that is at an extremely high risk of extinction in the wild in the immediate future.
- **Cryptic**—Hidden or concealed; i.e., well-camouflaged patterning.
- **Dental formula**—A method for describing the number of each type of tooth found in an animal's mouth: incisors (I), canines (C), premolars (P), and molars (M). The formula gives the number of each tooth found in an upper and lower quadrant of the mouth, and the total is multiplied by two for the total number of teeth. For example, the formula for humans is: I2/2 C1/1 P2/2 M3/3 (total, 16, times two is 32 teeth).
- **Dimorphic**—Occurring in two distinct forms (e.g., in reference to the differences in size between males and females of a species).
- **Disjunct**—A distribution pattern characterized by populations that are geographically separated from one another.

Diurnal—Active during the day.

DNA-DNA hybridization—A technique whereby the genetic similarity of different animal groups is determined based on the extent to which short stretches of their DNA, when mixed together in solution in the laboratory, are able to join with each other. **Dominance hierarchy**—The social status of individuals in a group; each animal can usually dominate those animals below it in a hierarchy.

Dorso-ventrally-From back to front.

- **Duetting**—Male and female singing and integrating their songs together.
- **Echolocation**—A method of navigation used by some mammals (e.g., bats and marine mammals) to locate objects and investigate surroundings. The animals emit audible "clicks" and determine pathways by using the echo of the sound from structures in the area.
- **Ecotourism**—Travel for the primary purpose of viewing nature. Ecotourism is now "big business" and is used as a non-consumptive but financially rewarding way to protect important areas for conservation.
- **Ectothermic**—Using external energy and behavior to regulate body temperature. "Cold-blooded."
- **Endangered**—A term used by IUCN and also under the Endangered Species Act of 1973 in the United States in reference to a species that is threatened with imminent extinction or extirpation over all or a significant portion of its range.

Endemic—Native to only one specific area.

- **Endothermic**—Maintaining a constant body-temperature using metabolic energy. "Warm-blooded."
- **Eocene**—Geological time period; subdivision of the Tertiary, from about 55.5 to 33.7 million years ago.
- **Ethology**—The study of animal behavior.

Exotic—Not native.

- Extant-Still in existence; not destroyed, lost, or extinct.
- **Extinct**—Refers to a species that no longer survives anywhere.
- **Extirpated**—Referring to a local extinction of a species that can still be found elsewhere.
- **Feral**—A population of domesticated animal that lives in the wild.
- Flehmen—Lip curling and head raising after sniffing a female's urine.
- Forb—Any herb that is not a grass or grass-like.
- Fossorial—Adapted for digging.

GLOSSARY

Frugivorous—Feeds on fruit.

Granivorous—Feeding on seeds.

Gravid—Pregnant.

Gregarious—Occuring in large groups.

- **Hibernation**—A deep state of reduced metabolic activity and lowered body temperature that may last for weeks or months.
- **Holarctic**—The Palearctic and Nearctic bigeographic regions combined.
- **Hybrid**—The offspring resulting from a cross between two different species (or sometimes between distinctive subspecies).

Innate—An inherited characteristic.

- **Insectivorous**—Technically refers to animals that eat insects; generally refers to animals that feed primarily on insects and other arthropods.
- **Introduced species**—An animal or plant that has been introduced to an area where it normally does not occur.

Iteroparous—Breeds in multiple years.

- **Jacobson's organ**—Olfactory organ found in the upper palate that first appeared in amphibians and is most developed in these and in reptiles, but is also found in some birds and mammals.
- **Kiva**—A large chamber wholly or partly underground, and often used for religious ceremonies in Pueblo Indian villages.
- **Mandible**—Technically an animal's lower jaw. The plural, mandibles, is used to refer to both the upper and lower jaw. The upper jaw is technically the maxilla, but often called the "upper mandible."
- **Marsupial**—A mammal whose young complete their embryonic development outside of the mother's body, within a maternal pouch.
- **Matrilineal**—Describing a social unit in which group members are descended from a single female.
- **Melon**—The fat-filled forehead of aquatic mammals of the order Cetacea.
- **Metabolic rate**—The rate of chemical processes in living organisms, resulting in energy expenditure and growth. Metabolic rate decreases when an animal is resting and increases during activity.

- **Migration**—A two-way movement in some mammals, often dramatically seasonal. Typically latitudinal, though in some species is altitudinal or longitudinal. May be shortdistance or long-distance.
- **Miocene**—The geological time period that lasted from about 23.8 to 5.6 million years ago.
- **Molecular phylogenetics**—The use of molecular (usually genetic) techniques to study evolutionary relationships between or among different groups of organisms.
- **Monestrous**—Experiencing estrus just once each year or breeding season.
- **Monogamous**—A breeding system in which a male and female mate only with one another.
- **Monophyletic**—A group (or clade) that shares a common ancestor.
- **Monotypic**—A taxonomic category that includes only one form (e.g., a genus that includes only one species; a species that includes no subspecies).
- **Montane**—Of or inhabiting the biogeographic zone of relatively moist, cool upland slopes below timberline dominated by large coniferous trees.
- Morphology-The form and structure of animals and plants.
- **Mutualism**—Ecological relationship between two species in which both gain benefit.
- **Near Threatened**—A category defined by the IUCN suggesting possible risk of extinction in the medium term (as opposed to long or short term) future.
- **Nearctic**—The biogeographic region that includes temperate North America. faunal region.
- **Neotropical**—The biogeographic region that includes South and Central America, the West Indies, and tropical Mexico.
- **New World**—A general descriptive term encompassing the Nearctic and Neotropical biogeographic regions.
- **Niche**—The role of an organism in its environment; multidimensional, with habitat and behavioral components.
- Nocturnal—Active at night.
- **Old World**—A general term that usually describes a species or group as being from Eurasia or Africa.
- **Oligocene**—The geologic time period occurring from about 33.7 to 23.8 million years ago.

- **Omnivorous**—Feeding on a broad range of foods, both plant and animal matter.
- **Palearctic**—A biogeographic region that includes temperate Eurasia and Africa north of the Sahara.
- **Paleocene**—Geological period, subdivision of the Tertiary, from 65 to 55.5 million years ago.
- Pelage-Coat, skin, and hair.
- **Pelagic**—An adjective used to indicate a relationship to the open sea.
- Pestiferous—Troublesome or annoying; nuisance.
- **Phylogeny**—A grouping of taxa based on evolutionary history.
- Piscivorous—Fish-eating.
- **Placental**—A mammal whose young complete their embryonic development within the mother's uterus, joined to her by a placenta.
- **Pleistocene**—In general, the time of the great ice ages; geological period variously considered to include the last 1 to 1.8 million years.
- **Pliocene**—The geological period preceding the Pleistocence; the last subdivision of what is known as the Tertiary; lasted from 5.5 to 1.8 million years ago.
- **Polyandry**—A breeding system in which one female mates with two or more males.
- **Polygamy**—A breeding system in which either or both male and female may have two or more mates.
- **Polygyny**—A breeding system in which one male mates with two or more females.
- **Polyphyletic**—A taxonomic group that is believed to have originated from more than one group of ancestors.
- **Post-gastric digestion**—Refers to the type of fermentative digestion of vegetative matter found in tapirs and other animals by which microorganisms decompose food in a caecum. This is not as thorough a decomposition as occurs in ruminant digesters.
- **Precocial**—An adjective used to describe animals that are born in an advanced state of development such that they generally can leave their birth area quickly and obtain their own food, although they are often led to food and guarded by a parent.
- **Proboscis**—The prehensile trunk (a muscular hydrostat) found in tapirs, elephants, etc.

- **Quaternary**—The geological period, from 1.8 million years ago to the present, usually including two subdivisions: the Pleistocene, and the Holocene.
- **Refugium (pl. refugia)** —An area relatively unaltered during a time of climatic change, from which dispersion and speciation may occur after the climate readjusts.
- **Reproductive longevity**—The length of an animal's life over which it is capable of reproduction.
- **Ruminant**—An even-toed, hoofed mammal with a fourchambered stomach that eats rapidly to regurgitate its food and chew the cud later.

Scansorial—Specialized for climbing.

- **Seed dispersal**—Refers to how tapirs and other animals transport viable seeds from their source to near or distant, suitable habitats where they can successfully germinate. Such dispersal may occur through the feces, through sputum, or as the seeds are attached and later released from fur, etc.
- **Semelparity**—A short life span, in which a single instance of breeding is followed by death in the first year of life.
- **Sexual dimorphism**—Male and female differ in morphology, such as size, feather size or shape, or bill size or shape.
- **Sibling species**—Two or more species that are very closely related, presumably having differentiated from a common ancestor in the recent past; often difficult to distinguish, often interspecifically territorial.
- **Sonagram**—A graphic representation of sound.
- **Speciation**—The evolution of new species.
- **Spy-hopping**—Positioning the body vertically in the water, with the head raised above the sea surface, sometimes while turning slowly.
- **Steppe**—Arid land with vegetation that can thrive with very little moisture; found usually in regions of extreme temperature range.
- Suspensory—Moving around or hanging by the arms.
- **Sympatric**—Inhabiting the same range.
- **Systematist**—A specialist in the classification of organisms; systematists strive to classify organisms on the basis of their evolutionary relationships.
- **Taxon (pl. taxa)** —Any unit of scientific classification (e.g., species, genus, family, order).

- **Taxonomist**—A specialist in the naming and classification of organisms. (See also Systematist. Taxonomy is the older science of naming things; identification of evolutionary relationships has not always been the goal of taxonomists. The modern science of systematics generally incorporates taxonomy with the search for evolutionary relationships.)
- **Taxonomy**—The science of identifying, naming, and classifying organisms into groups.
- **Territoriality**—Refers to an animal's defense of a certain portion of its habitat against other conspecifics. This is often undertaken by males in relation to one another and as a lure to females.
- **Territory**—Any defended area. Territorial defense is typically male against male, female against female, and within a species or between sibling species. Area defended varies greatly among taxa, seasons, and habitats. A territory may include the entire home range, only the area immediately around a nest, or only a feeding area.
- **Tertiary**—The geological period including most of the Cenozoic; from about 65 to 1.8 million years ago.

- **Thermoregulation**—The ability to regulate body temperature; can be either behavioral or physiological.
- **Tribe**—A unit of classification below the subfamily and above the genus.
- **Truncal erectness**—Sitting, hanging, arm-swinging (brachiating), walking bipedally with the backbone held vertical.
- Ungulate—A hoofed mammal.
- **Upper cone**—The circle in which the arm can rotate when raised above the head.
- **Viable population**—A population that is capable of maintaining itself over a period of time. One of the major conservation issues of the twenty-first century is determining what is a minimum viable population size. Population geneticists have generally come up with estimates of about 500 breeding pairs.
- **Vulnerable**—A category defined by IUCN as a species that is not Critically Endangered or Endangered, but is still facing a threat of extinction.

Mammals species list

. . . .

Monotremata [Order]

Tachyglossidae [Family] Tachyglossus [Genus] T. aculeatus [Species] Zaglossus [Genus] Z. bruijni [Species]

Ornithorhynchidae [Family] Ornithorhynchus [Genus] O. anatinus [Species]

Didelphimorphia [Order]

Didelphidae [Family] Caluromys [Genus] C. derbianus [Species] C. lanatus C. philander Caluromysiops [Genus] C. irrupta [Species] Chironectes [Genus] C. minimus [Species] Didelphis [Genus] D. albiventris [Species] D. aurita D. marsupialis D. virginiana Glironia [Genus] G. venusta [Species] Gracilinanus [Genus] G. aceramarcae [Species] G. agilis G. dryas G. emiliae G. marica G. microtarsus Lestodelphys [Genus] L. halli [Species] Lutreolina [Genus] L. crassicaudata [Species] Marmosa [Genus] M. andersoni [Species] M. canescens M. lepida

M. mexicana M. murina M. robinsoni M. rubra M. tyleriana M. xerophila Marmosops [Genus] *M. cracens* [Species] M. dorothea M. fuscatus M. handleyi M. impavidus M. incanus M. invictus M. noctivagus M. parvidens Metachirus [Genus] M. nudicaudatus [Species] Micoureus [Genus] M. alstoni [Species] M. constantiae M. demerarae M. regina Monodelphis [Genus] M. adusta [Species] M. americana M. brevicaudata M. dimidiata M. domestica M. emiliae M. iheringi M. kunsi M. maraxina M. osgoodi M. rubida M. scalops M. sorex M. theresa M. unistriata Philander [Genus] P. andersoni [Species] P. opossum Thylamys [Genus] T. elegans [Species]

T. macrura T. pallidior T. pusilla T. velutinus

Paucituberculata [Order]

Caenolestidae [Family] Caenolestes [Genus] C. caniventer [Species] C. convelatus C. fuliginosus Lestoros [Genus] L. inca [Species] Rbyncholestes [Genus] R. raphanurus [Species]

Microbiotheria [Order]

Microbiotheriidae [Family] Dromiciops [Genus] D. gliroides [Species]

Dasyuromorphia [Order]

Dasyuridae [Family] Antechinus [Genus] A. bellus [Species] A. flavipes A. godmani A. leo A. melanurus A. minimus A. naso A. stuartii A. swainsonii A. wilhelmina Dasycercus [Genus] D. byrnei [Species] D. cristicauda Dasykaluta [Genus] D. rosamondae [Species] Dasyurus [Genus] D. albopunctatus [Species] D. geoffroii D. hallucatus

D. maculatus D. spartacus D. viverrinus Murexia [Genus] M. longicaudata [Species] M. rothschildi Myoictis [Genus] M. melas [Species] Neophascogale [Genus] N. lorentzi [Species] Ningaui [Genus] N. ridei [Species] N. timealeyi N. yvonnae Parantechinus [Genus] P. apicalis [Species] P. bilarni Phascogale [Genus] P. calura [Species] P. tapoatafa Phascolosorex [Genus] P. doriae [Species] P. dorsalis Planigale [Genus] P. gilesi [Species] P. ingrami P. maculata P. novaeguineae P. tenuirostris Pseudantechinus [Genus] P. macdonnellensis [Species] P. ningbing P. woolleyae Sarcophilus [Genus] S. laniarius [Species] Sminthopsis [Genus] S. aitkeni [Species] S. archeri S. butleri S. crassicaudata S. dolichura S. douglasi S. fuliginosus S. gilberti S. granulipes S. griseoventer S. hirtipes S. laniger S. leucopus S. longicaudata S. macroura S. murina S. ooldea S. psammophila S. virginiae S. youngsoni

Myrmecobiidae [Family] Myrmecobius [Genus] M. fasciatus [Species]

Thylacinidae [Family] Thylacinus [Genus] T. cynocephalus [Species] Peramelemorphia [Order] Peramelidae [Family] Chaeropus [Genus] C. ecaudatus [Species] Isoodon [Genus] I. auratus [Species] I. macrourus I. obesulus Macrotis [Genus] M. lagotis [Species] M. leucura Perameles [Genus] P. bougainville [Species] P. eremiana P. gunnii P. nasuta Peroryctidae [Family] Echymipera [Genus] E. clara [Species] E. davidi E. echinista E. kalubu E. rufescens Microperoryctes [Genus] M. longicauda [Species] M. murina M. papuensis Peroryctes [Genus] P. broadbenti [Species] P. raffrayana Rhynchomeles [Genus] R. prattorum [Species]

Notoryctemorphia [Order]

Notoryctidae [Family] Notoryctes [Genus] N. caurinus [Species] N. typhlops

Diprotodontia [Order]

Phascolarctidae [Family] Phascolarctos [Genus] P. cinereus [Species]

Vombatidae [Family] Lasiorhinus [Genus] L. krefftii [Species] L. latifrons Vombatus [Genus] V. ursinus [Species]

Phalangeridae [Family] Ailurops [Genus] A. ursinus [Species]

Phalanger [Genus] P. carmelitae [Species] P. lullulae P. matanim P. orientalis P. ornatus P. pelengensis P. rothschildi P. sericeus P. vestitus Spilocuscus [Genus] S. maculatus [Species] S. rufoniger Strigocuscus [Genus] S. celebensis [Species] S. gymnotis Trichosurus [Genus] T. arnhemensis [Species] T. caninus T. vulpecula Wyulda [Genus] W. squamicaudata [Species] Hypsiprymnodontidae [Family] Hypsiprymnodon [Genus] H. moschatus [Species] Potoroidae [Family] Aepyprymnus [Genus] A. rufescens [Species] Bettongia [Genus] B. gaimardi [Species] B. lesueur B. penicillata Caloprymnus [Genus] C. campestris [Species] Potorous [Genus] P. longipes [Species] P. platyops P. tridactylus Macropodidae [Family] Dendrolagus [Genus] D. bennettianus [Species] D. dorianus D. goodfellowi D. inustus D. lumholtzi D. matschiei D. scottae D. spadix D. ursinus Dorcopsis [Genus] D. atrata [Species] D. hageni D. luctuosa D. muelleri Dorcopsulus [Genus] D. macleayi [Species] D. vanheurni Lagorchestes [Genus]

L. asomatus [Species] L. conspicillatus L. hirsutus L. leporides Lagostrophus [Genus] L. fasciatus [Species] Macropus [Genus] M. agilis [Species] M. antilopinus M. bernardus M. dorsalis M. eugenii M. fuliginosus M. giganteus M. greyi M. irma M. parma M. parryi M. robustus M. rufogriseus M. rufus Onychogalea [Genus] O. fraenata [Species] O. lunata O. unguifera Petrogale [Genus] P. assimilis [Species] P. brachyotis P. burbidgei P. concinna P. godmani P. inornata P. lateralis P. penicillata P. persephone P. rothschildi P. xanthopus Setonix [Genus] S. brachyurus [Species] Thylogale [Genus] T. billardierii [Species] T. brunii T. stigmatica T. thetis Wallabia [Genus] W. bicolor [Species] Burramyidae [Family] Burramys [Genus] B. parvus [Species] Cercartetus [Genus] C. caudatus [Species] C. concinnus C. lepidus C. nanus Pseudocheiridae [Family] Hemibelideus [Genus] *H. lemuroides* [Species] Petauroides [Genus] P. volans [Species]

Petropseudes [Genus] P. dahli [Species] Pseudocheirus [Genus] P. canescens [Species] P. caroli P. forbesi P. herbertensis P. maveri P. peregrinus P. schlegeli Pseudochirops [Genus] P. albertisii [Species] P. archeri P. corinnae P. cupreus Petauridae [Family] Dactylopsila [Genus] D. megalura [Species] D. palpator D. tatei D. trivirgata Gymnobelideus [Genus] G. leadbeateri [Species] Petaurus [Genus] P. abidi [Species] P. australis P. breviceps P. gracilis P. norfolcensis Tarsipedidae [Family] Tarsipes [Genus]

T. rostratus [Species] Acrobatidae [Family] *Acrobates* [Genus] *A. pygmaeus* [Species]

Distoechurus [Genus] D. pennatus [Species]

Xenarthra [Order]

Megalonychidae [Family] *Choloepus* [Genus] *C. didactylus* [Species] *C. hoffmanni*

Bradypodidae [Family] Bradypus [Genus] B. torquatus [Species] B. tridactylus B. variegatus

Myrmecophagidae [Family] Cyclopes [Genus] C. didactylus [Species] Myrmecophaga [Genus] M. tridactyla [Species] Tamandua [Genus] T. mexicana [Species] T. tetradactyla Dasypodidae [Family] Chlamyphorus [Genus] C. retusus [Species] C. truncatus Cabassous [Genus] C. centralis [Species] C. chacoensis C. tatouay C. unicinctus Chaetophractus [Genus] C. nationi [Species] C. vellerosus C. villosus Dasypus [Genus] D. *hybridus* [Species] D. kappleri D. novemcinctus D. pilosus D. sabanicola D. septemcinctus Euphractus [Genus] E. sexcinctus [Species] Priodontes [Genus] P. maximus [Species] Tolypeutes [Genus] T. matacus [Species] T. tricinctus Zaedyus [Genus] Z. pichiy [Species]

Insectivora [Order]

Erinaceidae [Family] Atelerix [Genus] A. albiventris [Species] A. algirus A. frontalis A. sclateri Erinaceus [Genus] *E. amurensis* [Species] E. concolor E. europaeus Hemiechinus [Genus] H. aethiopicus [Species] H. auritus H. collaris H. hypomelas H. micropus H. nudiventris Mesechinus [Genus] M. dauuricus [Species] M. hughi *Echinosorex* [Genus] E. gymnura [Species] Hylomys [Genus] H. hainanensis [Species] H. sinensis H. suillus Podogymnura [Genus] P. aureospinula [Species] P. truei

Chrysochloridae [Family] Amblysomus [Genus] A. gunningi [Species] A. hottentotus A. iris A. julianae Calcochloris [Genus] C. obtusirostris [Species] Chlorotalpa [Genus] C. arendsi [Species] C. duthieae C. leucorhina C. sclateri C. tytonis Chrysochloris [Genus] C. asiatica [Species] C. stuhlmanni C. visagiei Chrysospalax [Genus] C. trevelyani [Species] C. villosus Cryptochloris [Genus] C. wintoni [Species] C. zyliEremitalpa [Genus] E. granti [Species] Tenrecidae [Family] Echinops [Genus] E. telfairi [Species] Geogale [Genus] G. aurita [Species] Hemicentetes [Genus] H. semispinosus [Species] Limnogale [Genus] L. mergulus [Species] Microgale [Genus] M. brevicaudata [Species] M. cowani M. dobsoni M. dryas M. gracilis M. longicaudata M. parvula M. principula M. pulla M. pusilla M. talazaci M. thomasi Micropotamogale [Genus] M. lamottei [Species] M. ruwenzorii Oryzorictes [Genus] O. hova [Species] O. talpoides O. tetradactylus Potamogale [Genus] P. velox [Species] Setifer [Genus] S. setosus [Species]

Tenrec [Genus] T. ecaudatus [Species] Solenodontidae [Family] Solenodon [Genus] S. cubanus [Species] S. marcanoi S. paradoxus Nesophontidae [Family] Nesophontes [Genus] N. edithae [Species] N. hypomicrus N. longirostris N. major N. micrus N. paramicrus N. submicrus N. zamicrus Soricidae [Family] Anourosorex [Genus] A. squamipes [Species] Blarina [Genus] B. brevicauda [Species] B. carolinensis B. hylophaga Blarinella [Genus] B. quadraticauda [Species] B. wardi Chimarrogale [Genus] C. hantu [Species] C. himalayica C. phaeura C. platycephala C. styani C. sumatrana Congosorex [Genus] C. polli [Species] Crocidura [Genus] C. aleksandrisi [Species] C. allex C. and amanensis C. ansellorum C. arabica C. armenica C. attenuata C. attila C. baileyi C. batesi C. beatus C. beccarii C. bottegi C. bottegoides C. buettikoferi C. caliginea C. canariensis C. cinderella C. congobelgica C. cossyrensis

C. crenata

C. crossei C. cyanea C. denti C. desperata C. dhofarensis C. dolichura C. douceti C. dsinezumi C. eisentrauti C. elgonius C. elongata C. erica C. fischeri C. flavescens C. floweri C. foxi C. fuliginosa C. fulvastra C. fumosa C. fuscomurina C. glassi C. goliath C. gracilipes C. grandiceps C. grandis C. grassei C. grayi C. greenwoodi C. gueldenstaedtii C. harenna C. bildegardeae C. hirta C. bispida C. borsfieldii C. jacksoni C. jenkinsi C. kivuana C. lamottei C. lanosa C. lasiura C. latona C. lea C. leucodon C. levicula C. littoralis C. longipes C. lucina C. ludia C. luna C. lusitania C. macarthuri C. macmillani C. macowi C. malayana C. manengubae C. maquassiensis C. mariquensis C. maurisca C. maxi C. mindorus

C. minuta C. miya C. monax C. monticola C. montis C. muricauda C. mutesae C. nana C. nanilla C. neglecta C. negrina C. nicobarica C. nigeriae C. nigricans C. nigripes C. nigrofusca C. nimbae C. niobe C. obscurior C. olivieri C. orii C. osorio C. palawanensis C. paradoxura C. parvipes C. pasha C. pergrisea C. phaeura C. picea C. pitmani C. planiceps C. poensis C. polia C. pullata C. raineyi C. religiosa C. rhoditis C. roosevelti C. russula C. selina C. serezkyensis C. sibirica C. sicula C. silacea C. smithii C. somalica C. stenocephala C. suaveolens C. susiana C. tansaniana C. tarella C. tarfayensis C. telfordi C. tenuis C. thalia C. theresae C. thomensis C. turba C. ultima C. usambarae

C. viaria C. voi C. whitakeri C. wimmeri C. xantippe C. yankariensis C. zaphiri C. zarudnyi C. zimmeri C. zimmermanni Cryptotis [Genus] C. avia [Species] C. endersi C. goldmani C. goodwini C. gracilis C. hondurensis C. magna C. meridensis C. mexicana C. montivaga C. nigrescens C. parva C. squamipes C. thomasi Diplomesodon [Genus] D. pulchellum [Species] Feroculus [Genus] F. feroculus [Species] Megasorex [Genus] M. gigas [Species] Myosorex [Genus] M. babaulti [Species] M. blarina M. cafer M. eisentrauti M. geata M. longicaudatus M. okuensis M. rumbii M. schalleri M. sclateri M. tenuis M. varius Nectogale [Genus] N. elegans [Species] Neomys [Genus] N. anomalus [Species] N. fodiens N. schelkovnikovi Notiosorex [Genus] N. crawfordi [Species] Paracrocidura [Genus] P. graueri [Species] P. maxima P. schoutedeni Ruwenzorisorex [Genus] R. suncoides [Species] Scutisorex [Genus] S. somereni [Species]

Solisorex [Genus] S. pearsoni [Species] Sorex [Genus] S. alaskanus [Species] S. alpinus S. araneus S. arcticus S. arizonae S. asper S. bairdii S. bedfordiae S. bendirii S. buchariensis S. caecutiens S. camtschatica S. cansulus S. cinereus S. coronatus S. cylindricauda S. daphaenodon S. dispar S. emarginatus S. excelsus S. fumeus S. gaspensis S. gracillimus S. granarius S. haydeni S. hosonoi S. hoyi S. hydrodromus S. isodon S. jacksoni S. kozlovi S. leucogaster S. longirostris S. lyelli S. macrodon S. merriami S. milleri S. minutissimus S. minutus S. mirabilis S. monticolus S. nanus S. oreopolus S. ornatus S. pacificus S. palustris S. planiceps S. portenkoi S. preblei S. raddei S. roboratus S. sadonis S. samniticus S. satunini S. saussurei S. sclateri S. shinto

S. sinalis S. sonomae S. stizodon S. tenellus S. thibetanus S. trowbridgii S. tundrensis S. ugyunak S. unguiculatus S. vagrans S. ventralis S. veraepacis S. volnuchini Soriculus [Genus] S. caudatus [Species] S. fumidus S. *bypsibius* S. lamula S. leucops S. macrurus S. nigrescens S. parca S. salenskii S. smithii Suncus [Genus] S. ater [Species] S. dayi S. etruscus S. fellowesgordoni S. hosei S. infinitesimus S. lixus S. madagascariensis S. malayanus S. mertensi S. montanus S. murinus S. remyi S. stoliczkanus S. varilla S. zeylanicus Surdisorex [Genus] S. norae [Species] S. polulus Sylvisorex [Genus] S. granti [Species] S. howelli S. isabellae S. johnstoni S. lunaris S. megalura S. morio S. ollula S. oriundus S. vulcanorum Talpidae [Family] Desmana [Genus] D. moschata [Species] Galemys [Genus]

Condylura [Genus] C. cristata [Species] Euroscaptor [Genus] E. grandis [Species] E. klossi E. longirostris E. micrura E. mizura E. parvidens Mogera [Genus] M. etigo [Species] M. insularis M. kobeae M. minor M. robusta M. tokudae M. wogura Nesoscaptor [Genus] N. uchidai [Species] Neurotrichus [Genus] N. gibbsii [Species] Parascalops [Genus] P. breweri [Species] Parascaptor [Genus] P. leucura [Species] Scalopus [Genus] S. aquaticus [Species] Scapanulus [Genus] S. oweni [Species] Scapanus [Genus] S. latimanus [Species] S. orarius S. townsendii Scaptochirus [Genus] S. moschatus [Species] Scaptonyx [Genus] S. fusicaudus [Species] Talpa [Genus] T. altaica [Species] T. caeca T. caucasica T. europaea T. levantis T. occidentalis T. romana T. stankovici T. streeti Urotrichus [Genus] U. pilirostris [Species] U. talpoides Uropsilus [Genus] U. andersoni [Species] U. gracilis U. investigator U. soricipes

Scandentia [Order]

Tupaiidae [Family] Anathana [Genus] A. ellioti [Species]

D. melanura [Species] D. murina Ptilocercus [Genus] P. lowii [Species] Tupaia [Genus] T. belangeri [Species] T. chrysogaster T. dorsalis T. glis T. gracilis T. javanica T. longipes T. minor T. montana T. nicobarica T. palawanensis T. picta T. splendidula T. tana Urogale [Genus] U. everetti [Species]

Dendrogale [Genus]

Dermoptera [Order]

Cynocephalidae [Family] Cynocephalus [Genus] C. variegatus [Species] C. volans

Chiroptera [Order]

Pteropodidae [Family] Acerodon [Genus] A. celebensis [Species] A. humilis A. jubatus A. leucotis A. lucifer A. mackloti Aethalops [Genus] A. alecto [Species] Alionycteris [Genus] A. paucidentata [Species] Aproteles [Genus] A. bulmerae [Species] Balionycteris [Genus] B. maculata [Species] Boneia [Genus] B. bidens [Species] Casinycteris [Genus] C. argynnis [Species] Chironax [Genus] C. melanocephalus [Species] Cynopterus [Genus] C. brachyotis [Species] C. horsfieldi C. nusatenggara C. sphinx C. titthaecheileus Dobsonia [Genus]

G. pyrenaicus [Species]

D. beauforti [Species] D. chapmani D. emersa D. exoleta D. inermis D. minor D. moluccensis D. pannietensis D. peroni D. praedatrix D. viridis Dyacopterus [Genus] D. spadiceus [Species] Eidolon [Genus] E. dupreanum [Species] E. helvum Eonycteris [Genus] E. major [Species] E. spelaea Epomophorus [Genus] E. angolensis [Species] E. gambianus E. grandis E. labiatus E. minimus E. wahlbergi Epomops [Genus] E. buettikoferi [Species] E. dobsoni E. franqueti Haplonycteris [Genus] H. fischeri [Species] Harpyionycteris [Genus] H. celebensis [Species] H. whiteheadi Hypsignathus [Genus] H. monstrosus [Species] Latidens [Genus] L. salimalii [Species] Macroglossus [Genus] M. minimus [Species] M. sobrinus Megaerops [Genus] M. ecaudatus [Species] M. kusnotoi M. niphanae M. wetmorei Megaloglossus [Genus] M. woermanni [Species] Melonycteris [Genus] M. aurantius [Species] M. melanops M. woodfordi Micropteropus [Genus] M. intermedius [Species] M. pusillus Myonycteris [Genus] M. brachycephala [Species] M. relicta M. torquata

Nanonycteris [Genus] N. veldkampi [Species] *Neopteryx* [Genus] N. frosti [Species] Notopteris [Genus] N. macdonaldi [Species] Nyctimene [Genus] N. aello [Species] N. albiventer N. celaeno N. cephalotes N. certans N. cyclotis N. draconilla N. major N. malaitensis N. masalai N. minutus N. rabori N. robinsoni N. sanctacrucis N. vizcaccia Otopteropus [Genus] O. cartilagonodus [Species] Paranyctimene [Genus] P. raptor [Species] Penthetor [Genus] P. lucasi [Species] Plerotes [Genus] P. anchietai [Species] Ptenochirus [Genus] P. jagori [Species] P. minor Pteralopex [Genus] P. acrodonta [Species] P. anceps P. atrata P. pulchra Pteropus [Genus] P. admiralitatum [Species] P. aldabrensis P. alecto P. anetianus P. argentatus P. brunneus P. caniceps P. chrysoproctus P. conspicillatus P. dasymallus P. faunulus P. fundatus P. giganteus P. gilliardi P. griseus P. howensis P. hypomelanus P. insularis P. leucopterus P. livingstonei P. lombocensis

P. lylei P. macrotis P. mahaganus P. mariannus P. mearnsi P. melanopogon P. melanotus P. molossinus P. neohibernicus P. niger P. nitendiensis P. ocularis P. ornatus P. personatus P. phaeocephalus P. pilosus P. pohlei P. poliocephalus P. pselaphon P. pumilus P. rayneri P. rodricensis P. rufus P. samoensis P. sanctacrucis P. scapulatus P. seychellensis P. speciosus P. subniger P. temmincki P. tokudae P. tonganus P. tuberculatus P. vampyrus P. vetulus P. voeltzkowi P. woodfordi Rousettus [Genus] *R. aegyptiacus* [Species] R. amplexicaudatus R. angolensis R. celebensis R. lanosus R. leschenaulti R. madagascariensis R. obliviosus R. spinalatus Scotonycteris [Genus] S. ophiodon [Species] S. zenkeri Sphaerias [Genus] S. blanfordi [Species] Styloctenium [Genus] S. wallacei [Species] Syconycteris [Genus] S. australis [Species] S. carolinae S. hobbit Thoopterus [Genus] T. nigrescens [Species]

Mammals species list

Rhinopomatidae [Family] Rhinopoma [Genus] R. hardwickei [Species] R. microphyllum R. muscatellum Emballonuridae [Family] Balantiopteryx [Genus] B. infusca [Species] B. io B. plicata Centronycteris [Genus] C. maximiliani [Species] Coleura [Genus] C. afra [Species] C. seychellensis Cormura [Genus] C. brevirostris [Species] Cyttarops [Genus] C. alecto [Species] Diclidurus [Genus] D. albus [Species] D. ingens D. isabellus D. scutatus Emballonura [Genus] E. alecto [Species] E. atrata E. beccarii E. dianae E. furax E. monticola E. raffrayana E. semicaudata Mosia [Genus] M. nigrescens [Species] Peropteryx [Genus] P. kappleri [Species] P. leucoptera P. macrotis Rhynchonycteris [Genus] R. naso [Species] Saccolaimus [Genus] S. flaviventris [Species] S. mixtus S. peli S. pluto S. saccolaimus Saccopteryx [Genus] S. bilineata [Species] S. canescens S. gymnura S. leptura Taphozous [Genus] T. australis [Species] T. georgianus T. hamiltoni T. hildegardeae T. hilli T. kapalgensis T. longimanus

T. mauritianus T. melanopogon T. nudiventris T. perforatus T. philippinensis T. theobaldi Craseonycteridae [Family] Craseonycteris [Genus] C. thonglongyai [Species] Nycteridae [Family] Nycteris [Genus] N. arge [Species] N. gambiensis N. grandis N. hispida N. intermedia N. javanica N. macrotis N. major N. nana N. thebaica N. tragata N. woodi Megadermatidae [Family] Cardioderma [Genus] C. cor [Species] Lavia [Genus] L. frons [Species] Macroderma [Genus] M. gigas [Species] Megaderma [Genus] M. lyra [Species] M. spasma Rhinolophidae [Family] Rhinolophus [Genus] R. acuminatus [Species] R. adami R. affinis R. alcyone R. anderseni R. arcuatus R. blasii R. borneensis R. canuti R. capensis R. celebensis R. clivosus R. coelophyllus R. cognatus R. cornutus R. creaghi R. darlingi R. deckenii R. denti R. eloquens R. euryale R. euryotis

R. ferrumequinum R. fumigatus R. guineensis R. hildebrandti R. hipposideros R. imaizumii R. inops R. keyensis R. landeri R. lepidus R. luctus R. maclaudi R. macrotis R. malayanus R. marshalli R. megaphyllus R. mehelyi R. mitratus R. monoceros R. nereis R. osgoodi R. paradoxolophus R. pearsoni R. philippinensis R. pusillus R. rex R. robinsoni R. rouxi R. rufus R. sedulus R. shameli R. silvestris R. simplex R. simulator R. stheno R. subbadius R. subrufus R. swinnyi R. thomasi R. trifoliatus R. virgo R. yunanensis Hipposideridae [Family] Anthops [Genus] A. ornatus [Species] Asellia [Genus] A. patrizii [Species] A. tridens Aselliscus [Genus] A. stoliczkanus [Species] A. tricuspidatus Cloeotis [Genus] C. percivali [Species] Coelops [Genus] C. frithi [Species] C. hirsutus C. robinsoni Hipposideros [Genus] H. abae [Species] H. armiger

H. ater H. beatus H. bicolor H. breviceps H. caffer H. calcaratus H. camerunensis H. cervinus H. cineraceus H. commersoni H. coronatus H. corynophyllus H. coxi H. crumeniferus H. curtus H. cyclops H. diadema H. dinops H. doriae H. dvacorum H. fuliginosus H. fulvus H. galeritus H. halophyllus H. inexpectatus H. jonesi H. lamottei H. lankadiva H. larvatus H. lekaguli H. lylei H. macrobullatus H. maggietaylorae H. marisae H. megalotis H. muscinus H. nequam H. obscurus Н. рариа H. pomona H. pratti H. pygmaeus H. ridleyi H. ruber H. sabanus H. schistaceus H. semoni H. speoris H. stenotis H. turpis H. wollastoni Paracoelops [Genus] P. megalotis [Species] Rhinonicteris [Genus] R. aurantia [Species] Triaenops [Genus] T. furculus [Species] T. persicus

Phyllostomidae [Family] Ametrida [Genus]

A. centurio [Species] Anoura [Genus] A. caudifer [Species] A. cultrata A. geoffroyi A. latidens Ardops [Genus] A. nichollsi [Species] Ariteus [Genus] A. flavescens [Species] Artibeus [Genus] A. amplus [Species] A. anderseni A. aztecus A. cinereus A. concolor A. fimbriatus A. fraterculus A. glaucus A. hartii A. hirsutus A. inopinatus A. jamaicensis A. lituratus A. obscurus A. phaeotis A. planirostris A. toltecus Brachyphylla [Genus] B. cavernarum [Species] B. nana Carollia [Genus] C. brevicauda [Species] C. castanea C. perspicillata C. subrufa Centurio [Genus] C. senex [Species] Chiroderma [Genus] C. doriae [Species] C. improvisum C. salvini C. trinitatum C. villosum Choeroniscus [Genus] C. godmani [Species] C. intermedius C. minor C. periosus Choeronycteris [Genus] C. mexicana [Species] Chrotopterus [Genus] C. auritus [Species] Desmodus [Genus] D. rotundus [Species] Diaemus [Genus] D. youngi [Species] Diphylla [Genus]

D. ecaudata [Species]

Ectophylla [Genus]

E. alba [Species] Erophylla [Genus] E. sezekorni [Species] Glossophaga [Genus] G. commissarisi [Species] G. leachii G. longirostris G. morenoi G. soricina Hylonycteris [Genus] H. underwoodi [Species] Leptonycteris [Genus] L. curasoae [Species] L. nivalis *Lichonycteris* [Genus] L. obscura [Species] Lionycteris [Genus] L. spurrelli [Species] Lonchophylla [Genus] L. bokermanni [Species] L. dekeyseri L. handleyi L. hesperia L. mordax L. robusta L. thomasi Lonchorbina [Genus] L. aurita [Species] L. fernandezi L. marinkellei L. orinocensis Macrophyllum [Genus] M. macrophyllum [Species] Macrotus [Genus] M. californicus [Species] M. waterhousii Mesophylla [Genus] M. macconnelli [Species] Micronycteris [Genus] M. behnii [Species] M. brachyotis M. daviesi M. hirsuta M. megalotis M. minuta M. nicefori M. pusilla M. schmidtorum M. sylvestris Mimon [Genus] M. bennettii [Species] M. crenulatum Monophyllus [Genus] *M. plethodon* [Species] M. redmani Musonycteris [Genus] M. harrisoni [Species] Phylloderma [Genus] P. stenops [Species] Phyllonycteris [Genus]

Mammals species list

P. aphylla [Species] P. poevi Phyllops [Genus] P. falcatus [Species] Phyllostomus [Genus] P. discolor [Species] P. elongatus P. hastatus P. latifolius Platalina [Genus] P. genovensium [Species] Platyrrhinus [Genus] P. aurarius [Species] P. brachycephalus P. chocoensis P. dorsalis P. helleri P. infuscus P. lineatus P. recifinus P. umbratus P. vittatus Pygoderma [Genus] P. bilabiatum [Species] Rhinophylla [Genus] R. alethina [Species] R. fischerae R. pumilio Scleronycteris [Genus] S. ega [Species] Sphaeronycteris [Genus] S. toxophyllum [Species] Stenoderma [Genus] S. rufum [Species] Sturnira [Genus] S. aratathomasi [Species] S. bidens S. bogotensis S. erythromos S. lilium S. ludovici S. luisi S. magna S. mordax S. nana S. thomasi S. tildae Tonatia [Genus] T. bidens [Species] T. brasiliense T. carrikeri T. evotis T. schulzi T. silvicola Trachops [Genus] T. cirrhosus [Species] Uroderma [Genus] U. bilobatum [Species] U. magnirostrum Vampyressa [Genus]

V. bidens [Species] V. brocki V. melissa V. nymphaea V. pusilla Vampyrodes [Genus] V. caraccioli [Species] Vampyrum [Genus] V. spectrum [Species] Mormoopidae [Family] Mormoops [Genus] M. blainvillii [Species] M. megalophylla Pteronotus [Genus] P. davyi [Species] P. gymnonotus P. macleayii P. parnellii P. personatus P. quadridens Noctilionidae [Family] Noctilio [Genus] N. albiventris [Species] N. leporinus Mystacinidae [Family] Mystacina [Genus] M. robusta [Species] M. tuberculata Natalidae [Family] Natalus [Genus] N. lepidus [Species] N. micropus N. stramineus N. tumidifrons N. tumidirostris Furipteridae [Family] Amorphochilus [Genus] A. schnablii [Species] Furipterus [Genus] F. horrens [Species] Thyropteridae [Family] Thyroptera [Genus] T. discifera [Species] T. tricolor Myzopodidae [Family] Myzopoda [Genus] M. aurita [Species] Molossidae [Family] Chaerephon [Genus] C. aloysiisabaudiae [Species] C. ansorgei C. bemmeleni C. bivittata C. chapini C. gallagheri

C. jobensis C. johorensis C. major C. nigeriae C. plicata C. pumila C. russata Cheiromeles [Genus] C. torquatus [Species] Eumops [Genus] E. auripendulus [Species] E. bonariensis E. dabbenei E. glaucinus E. hansae E. maurus E. perotis E. underwoodi Molossops [Genus] M. abrasus [Species] M. aequatorianus M. greenhalli M. mattogrossensis M. neglectus M. planirostris M. temminckii Molossus [Genus] M. ater [Species] M. bondae M. molossus M. pretiosus M. sinaloae Mops [Genus] M. brachypterus [Species] M. condylurus M. congicus M. demonstrator M. midas M. mops M. nanulus M. niangarae M. niveiventer M. petersoni M. sarasinorum M. spurrelli M. thersites M. trevori Mormopterus [Genus] M. acetabulosus [Species] M. beccarii M. doriae M. jugularis M. kalinowskii M. minutus M. norfolkensis M. petrophilus M. phrudus M. planiceps M. setiger Myopterus [Genus]

MAMMALS SPECIES LIST

447

M. daubentonii [Species] M. whitleyi Nyctinomops [Genus] N. aurispinosus [Species] N. femorosaccus N. laticaudatus N. macrotis Otomops [Genus] O. formosus [Species] O. martiensseni O. papuensis O. secundus O. wroughtoni Promops [Genus] P. centralis [Species] P. nasutus Tadarida [Genus] T. aegyptiaca [Species] T. australis T. brasiliensis T. espiritosantensis T. fulminans T. lobata T. teniotis T. ventralis Vespertilionidae [Family] Antrozous [Genus] A. dubiaquercus [Species] A. pallidus Barbastella [Genus] B. barbastellus [Species] B. leucomelas Chalinolobus [Genus] C. alboguttatus [Species] C. argentatus C. beatrix C. dwyeri C. egeria C. gleni C. gouldii C. kenyacola C. morio C. nigrogriseus C. picatus C. poensis C. superbus C. tuberculatus C. variegatus Eptesicus [Genus] E. baverstocki [Species] E. bobrinskoi E. bottae E. brasiliensis E. brunneus E. capensis E. demissus E. diminutus E. douglasorum E. flavescens E. floweri

E. furinalis E. fuscus E. guadeloupensis E. guineensis E. hottentotus E. innoxius E. kobavashii E. melckorum E. nasutus E. nilssoni E. pachyotis E. platyops E. pumilus E. regulus E. rendalli E. sagittula E. serotinus E. somalicus E. tatei E. tenuipinnis E. vulturnus Euderma [Genus] E. maculatum [Species] Eudiscopus [Genus] E. denticulus [Species] Glischropus [Genus] G. javanus [Species] G. tylopus Harpiocephalus [Genus] H. harpia [Species] Hesperoptenus [Genus] H. blanfordi [Species] H. doriae H. gaskelli H. tickelli H. tomesi Histiotus [Genus] H. alienus [Species] H. macrotus H. montanus H. velatus *Ia* [Genus] I. io [Species] Idionycteris [Genus] I. phyllotis [Species] Kerivoula [Genus] K. aerosa [Species] K. africana K. agnella K. argentata K. atrox K. cuprosa K. eriophora K. flora K. hardwickei K. intermedia K. jagori K. lanosa K. minuta

K. muscina

K. myrella K. papillosa K. papuensis K. pellucida K. phalaena K. picta K. smithi K. whiteheadi Laephotis [Genus] L. angolensis [Species] L. botswanae L. namibensis L. wintoni Lasionycteris [Genus] L. noctivagans [Species] Lasiurus [Genus] L. borealis [Species] L. castaneus L. cinereus L. ega L. egregius L. intermedius L. seminolus Mimetillus [Genus] M. moloneyi [Species] Miniopterus [Genus] M. australis [Species] M. fraterculus M. fuscus M. inflatus M. magnater M. minor M. pusillus M. robustior M. schreibersi M. tristis Murina [Genus] M. aenea [Species] M. aurata M. cvclotis M. florium M. fusca M. grisea M. huttoni M. leucogaster M. puta M. rozendaali M. silvatica M. suilla M. tenebrosa M. tubinaris M. ussuriensis Myotis [Genus] M. abei [Species] M. adversus M. aelleni M. albescens M. altarium M. annectans M. atacamensis

M. auriculus M. australis M. austroriparius M. bechsteini M. blythii M. bocagei M. bombinus M. brandti M. californicus M. capaccinii M. chiloensis M. chinensis M. cobanensis M. dasycneme M. daubentoni M. dominicensis M. elegans M. emarginatus M. evotis M. findleyi M. formosus M. fortidens M. frater M. goudoti M. grisescens M. hasseltii M. borsfieldii M. hosonoi M. ikonnikovi M. insularum M. keaysi M. keenii M. leibii M. lesueuri M. levis M. longipes M. lucifugus M. macrodactylus M. macrotarsus M. martiniquensis M. milleri M. montivagus M. morrisi M. muricola M. myotis M. mystacinus M. nattereri M. nesopolus M. nigricans M. oreias M. oxyotus M. ozensis M. peninsularis M. pequinius M. planiceps M. pruinosus M. ricketti M. ridleyi M. riparius M. rosseti

M. ruber M. schaubi M. scotti M. seabrai M. sicarius M. siligorensis M. simus M. sodalis M. stalkeri M. thysanodes M. tricolor M. velifer M. vivesi M. volans M. welwitschii M. yesoensis M. yumanensis Nyctalus [Genus] N. aviator [Species] N. azoreum N. lasiopterus N. leisleri N. montanus N. noctula Nycticeius [Genus] N. balstoni [Species] N. greyii N. humeralis N. rueppellii N. sanborni N. schlieffeni Nyctophilus [Genus] N. arnhemensis [Species] N. geoffroyi N. gouldi N. heran N. microdon N. microtis N. timoriensis N. walkeri Otonycteris [Genus] O. hemprichi [Species] Pharotis [Genus] P. imogene [Species] Philetor [Genus] P. brachypterus [Species] Pipistrellus [Genus] P. aegyptius [Species] P. aero P. affinis P. anchietai P. anthonyi P. arabicus P. ariel P. babu P. bodenheimeri P. cadornae P. ceylonicus P. circumdatus P. coromandra

P. crassulus P. cubrosus P. dormeri P. eisentrauti P. endoi P. hesperus P. imbricatus P. inexspectatus P. javanicus P. joffrei P. kitcheneri P. kuhlii P. lophurus P. macrotis P. maderensis P. mimus P. minahassae P. mordax P. musciculus P. nanulus P. nanus P. nathusii P. paterculus P. peguensis P. permixtus P. petersi P. pipistrellus P. pulveratus P. rueppelli P. rusticus P. savii P. societatis P. stenopterus P. sturdeei P. subflavus P. tasmaniensis P. tenuis Plecotus [Genus] P. auritus [Species] P. austriacus P. mexicanus P. rafinesquii P. taivanus P. teneriffae P. townsendii Rhogeessa [Genus] R. alleni [Species] R. genowaysi R. gracilis R. minutilla R. mira R. parvula R. tumida Scotoecus [Genus] S. albofuscus [Species] S. hirundo S. pallidus Scotomanes [Genus] S. emarginatus [Species] S. ornatus

Scotophilus [Genus] S. borbonicus [Species] S. celebensis S. dinganii S. heathi S. kuhlii S. leucogaster S. nigrita S. nux S. robustus S. viridis Tomopeas [Genus] T. ravus [Species] Tylonycteris [Genus] T. pachypus [Species] T. robustula Vespertilio [Genus] V. murinus [Species] V. superans

Primates [Order]

Lorisidae [Family] Arctocebus [Genus] A. aureus [Species] A. calabarensis Loris [Genus] L. tardigradus [Species] Nycticebus [Genus] N. coucang [Species] N. pygmaeus Perodicticus [Genus] P. potto [Species] Galagidae [Family] Euoticus [Genus] E. elegantulus [Species] E. pallidus Galago [Genus] G. alleni [Species] G. gallarum G. matschiei G. moholi G. senegalensis Galagoides [Genus] G. demidoff [Species] G. zanzibaricus Otolemur [Genus] O. crassicaudatus [Species] O. garnettii Cheirogaleidae [Family] Allocebus [Genus] A. trichotis [Species] Cheirogaleus [Genus] C. major [Species] C. medius Microcebus [Genus] Microcebus coquereli [Species] Microcebus murinus Microcebus rufus

Lemuridae [Family] Eulemur [Genus] E. coronatus [Species] E. fulvus E. macaco E. mongoz E. rubriventer Hapalemur [Genus] H. aureus [Species] H. griseus H. simus Lemur [Genus] L. catta [Species] Varecia [Genus] V. variegata [Species] Indriidae [Family] Avabi [Genus] A. laniger [Species] Indri [Genus] I. indri [Species] Propithecus [Genus] P. diadema [Species] P. tattersalli P. verreauxi Lepilemuridae [Family] Lepilemur [Genus] L. dorsalis [Species] L. edwardsi L. leucopus L. microdon L. mustelinus L. ruficaudatus L. septentrionalis Daubentoniidae [Family] Daubentonia [Genus] D. madagascariensis [Species] Tarsiidae [Family] Tarsius [Genus] T. bancanus [Species] T. dianae T. pumilus T. spectrum T. syrichta Cebidae [Family] Alouatta [Genus] A. belzebul [Species] A. caraya A. coibensis A. fusca A. palliata A. pigra A. sara A. seniculus Callicebus [Genus]

Phaner [Genus]

P. furcifer [Species]

C. brunneus [Species] C. caligatus C. cinerascens C. cupreus C. donacophilus C. dubius C. boffmannsi C. modestus C. moloch C. oenanthe C. olallae C. personatus C. torquatus Cebus [Genus] C. albifrons [Species] C. apella C. capucinus C. olivaceus Saimiri [Genus] S. boliviensis [Species] S. oerstedii S. sciureus S. ustus S. vanzolinii Callitrichidae [Family] Callimico [Genus] C. goeldii [Species] Callithrix [Genus] C. argentata [Species] C. aurita C. flaviceps C. geoffroyi C. humeralifer C. jacchus C. kuhlii C. penicillata C. pygmaea Leontopithecus [Genus] L. caissara [Species] L. chrysomela L. chrysopygus L. rosalia Saguinus [Genus] S. bicolor [Species] S. fuscicollis S. geoffroyi S. imperator S. inustus S. labiatus S. leucopus S. midas S. mystax S. nigricollis S. oedipus S. tripartitus Aotidae [Family] Aotus [Genus] A. azarai [Species] A. brumbacki

A. hershkovitzi A. infulatus A. lemurinus A. miconax A. nancymaae A. nigriceps A. trivirgatus A. vociferans Pitheciidae [Family] Cacajao [Genus] C. calvus [Species] C. melanocephalus Chiropotes [Genus] C. albinasus [Species] C. satanas Pithecia [Genus] P. aequatorialis [Species] P. albicans P. irrorata P. monachus P. pithecia Atelidae [Family] Ateles [Genus] A. belzebuth [Species] A. chamek A. fusciceps A. geoffroyi A. marginatus A. paniscus Brachyteles [Genus] B. arachnoides [Species] Lagothrix [Genus] L. flavicauda [Species] L. lagotricha Cercopithecidae [Family] Allenopithecus [Genus] A. nigroviridis [Species] Cercocebus [Genus] C. agilis [Species] C. galeritus C. torquatus Cercopithecus [Genus] C. ascanius [Species] C. campbelli C. cephus C. diana C. dryas C. erythrogaster C. erythrotis C. hamlyni C. lhoesti C. mitis C. mona C. neglectus C. nictitans C. petaurista C. pogonias C. preussi C. sclateri

C. solatus C. wolfi Chlorocebus [Genus] C. aethiops [Species] Colobus [Genus] C. angolensis [Species] C. guereza C. polykomos C. satanas Erythrocebus [Genus] E. patas [Species] Lophocebus [Genus] L. albigena [Species] Macaca [Genus] *M. arctoides* [Species] M. assamensis M. cyclopis M. fascicularis M. fuscata M. maura M. mulatta M. nemestrina M. nigra M. ochreata M. radiata M. silenus M. sinica M. sylvanus M. thibetana M. tonkeana Mandrillus [Genus] M. leucophaeus [Species] M. sphinx Miopithecus M. talapoin Nasalis [Genus] N. concolor [Species] N. larvatus Papio [Genus] P. hamadryas [Species] Presbytis [Genus] P. comata [Species] P. femoralis P. frontata P. bosei P. melalophos P. potenziani P. rubicunda P. thomasi Procolobus [Genus] P. badius [Species] P. pennantii P. preussi P. rufomitratus P. verus Pygathrix [Genus] P. avunculus [Species] P. bieti P. brelichi P. nemaeus

P. roxellana Semnopithecus [Genus] S. entellus [Species] Theropithecus [Genus] T. gelada [Species] Trachypithecus [Genus] T. auratus [Species] T. cristatus T. francoisi T. geei T. johnii T. obscurus T. phayrei T. pileatus T. vetulus Hylobatidae [Family] Hylobates [Genus] H. agilis [Species] H. concolor H. gabriellae H. boolock H. klossii H. lar H. leucogenys H. moloch H. muelleri H. pileatus H. syndactylus Hominidae [Family] Gorilla [Genus] G. gorilla [Species] Homo [Genus] H. sapiens [Species] Pan [Genus] P. paniscus [Species] P. troglodytes Pongo [Genus] P. pygmaeus [Species] Carnivora [Order] Canidae [Family] Alopex [Genus] A. lagopus [Species] Atelocynus A. microtis Canis [Genus] C. adustus [Species] C. aureus C. latrans C. lupus C. mesomelas C. rufus C. simensis Cerdocyon [Genus] C. thous [Species]

Chrysocyon [Genus]

Cuon [Genus]

C. brachyurus [Species]

MAMMALS SPECIES LIST

C. alpinus [Species] Dusicyon [Genus] D. australis [Species] Lycaon [Genus] L. pictus [Species] *Nyctereutes* [Genus] N. procyonoides [Species] Otocyon [Genus] O. megalotis [Species] Pseudalopex [Genus] *P. culpaeus* [Species] P. griseus P. gymnocercus P. sechurae P. vetulus Speothos [Genus] S. venaticus [Species] Urocyon [Genus] U. cinereoargenteus [Species] U. littoralis Vulpes [Genus] V. bengalensis [Species] V. cana V. chama V. corsac V. ferrilata V. pallida V. rueppelli V. velox V. vulpes V. zerda Ursidae [Family] Ailuropoda [Genus] A. melanoleuca [Species] Ailurus [Genus] A. fulgens [Species] Helarctos [Genus] H. malayanus [Species] Melursus [Genus] M. ursinus [Species] Tremarctos [Genus] T. ornatus [Species] Ursus [Genus] U. americanus [Species] U. arctos U. maritimus U. thibetanus Procyonidae [Family] Bassaricyon [Genus] B. alleni [Species] B. beddardi B. gabbii B. lasius B. pauli Potos [Genus] P. flavus [Species] Bassariscus [Genus] B. astutus [Species] B. sumichrasti

Nasua [Genus] N. narica [Species] N. nasua Nasuella [Genus] N. olivacea [Species] Procyon [Genus] P. cancrivorus [Species] P. gloveralleni P. insularis P. lotor P. maynardi P. minor P. pygmaeus Mustelidae [Family] Amblonyx [Genus] A. cinereus [Species] Aonyx [Genus] A. capensis [Species] A. congicus Arctonyx [Genus] A. collaris [Species] Conepatus [Genus] C. chinga [Species] C. humboldtii C. leuconotus C. mesoleucus C. semistriatus Eira [Genus] E. barbara [Species] Enhydra [Genus] E. lutris [Species] Galictis [Genus] G. cuja [Species] G. vittata Gulo [Genus] G. gulo [Species] Ictonyx [Genus] I. libyca [Species] I. striatus Lontra [Genus] L. canadensis [Species] L. felina L. longicaudis L. provocax Lutra [Genus] L. lutra [Species] L. maculicollis L. sumatrana Lutrogale [Genus] L. perspicillata [Species] Lyncodon [Genus] L. patagonicus [Species] Martes [Genus] M. americana [Species] M. flavigula M. foina M. gwatkinsii M. martes M. melampus M. pennanti

M. zibellina Meles [Genus] M. meles [Species] Mellivora [Genus] *M. capensis* [Species] Melogale [Genus] *M. everetti* [Species] M. moschata M. orientalis M. personata Mephitis [Genus] M. macroura [Species] M. mephitis Mustela [Genus] M. africana [Species] M. altaica M. erminea M. eversmannii M. felipei M. frenata M. kathiah M. lutreola M. lutreolina M. nigripes M. nivalis M. nudipes M. putorius M. sibirica M. strigidorsa M. vison Mydaus [Genus] M. javanensis [Species] M. marchei Poecilogale [Genus] P. albinucha [Species] Pteronura [Genus] P. brasiliensis [Species] Spilogale [Genus] S. putorius [Species] S. pygmaea Taxidea [Genus] T. taxus [Species] Vormela [Genus] V. peregusna [Species] Viverridae [Family] Arctictis [Genus] A. binturong [Species] Arctogalidia [Genus] A. trivirgata [Species] Chrotogale [Genus] C. owstoni [Species] *Civettictis* [Genus] C. civetta [Species] Cryptoprocta [Genus] C. ferox [Species] Cynogale [Genus] C. bennettii [Species] Diplogale [Genus] D. hosei [Species] Eupleres [Genus]

E. goudotii [Species] Fossa [Genus] F. fossana [Species] Genetta [Genus] G. abyssinica [Species] G. angolensis G. genetta G. johnstoni G. maculata G. servalina G. thierryi G. tigrina G. victoriae Hemigalus [Genus] H. derbyanus [Species] Nandinia [Genus] N. binotata [Species] Macrogalidia [Genus] M. musschenbroekii [Species] Paguma [Genus] P. larvata [Species] Paradoxurus [Genus] P. hermaphroditus [Species] P. jerdoni P. zeylonensis Osbornictis [Genus] O. piscivora [Species] Poiana [Genus] P. richardsonii [Species] Prionodon [Genus] P. linsang [Species] P. pardicolor Viverra [Genus] V. civettina [Species] V. megaspila V. tangalunga V. zibetha Viverricula [Genus] V. indica [Species] Herpestidae [Family] Atilax [Genus] A. paludinosus [Species] Bdeogale [Genus] B. crassicauda [Species] B. jacksoni B. nigripes Crossarchus [Genus] C. alexandri [Species] C. ansorgei C. obscurus Cynictis [Genus] C. penicillata [Species] Dologale [Genus] D. dybowskii [Species] Galerella [Genus] G. flavescens [Species] G. pulverulenta G. sanguinea G. swalius Galidia [Genus]

G. elegans [Species] Galidictis [Genus] G. fasciata [Species] G. grandidieri Helogale [Genus] H. hirtula [Species] H. parvula Herpestes [Genus] H. brachyurus [Species] H. edwardsii H. ichneumon H. javanicus H. naso H. palustris H. semitorquatus H. smithii H. urva H. vitticollis Ichneumia [Genus] I. albicauda [Species] Liberiictis [Genus] L. kuhni [Species] Mungos [Genus] M. gambianus [Species] M. mungo Mungotictis [Genus] *M. decemlineata* [Species] Paracynictis [Genus] P. selousi [Species] Rhynchogale [Genus] R. melleri [Species] Salanoia [Genus] S. concolor [Species] Suricata [Genus] S. suricatta [Species] Hyaenidae [Family] Crocuta [Genus] C. crocuta [Species] Hyaena [Genus] H. hyaena [Species] Parabyaena [Genus] P. brunnea [Species] Proteles [Genus] P. cristatus [Species] Felidae [Family] Acinonyx [Genus] A. jubatus [Species] Caracal [Genus] C. caracal [Species] Catopuma [Genus] C. badia [Species] C. temminckii Felis [Genus] F. bieti [Species] F. chaus F. margarita F. nigripes F. silvestris

Herpailurus [Genus] H. yaguarondi [Species] Leopardus [Genus] L. pardalis [Species] L. tigrinus L. wiedii *Leptailurus* [Genus] L. serval [Species] Lynx [Genus] L. canadensis [Species] L. lynx L. pardinus L. rufus Neofelis [Genus] N. nebulosa [Species] Oncifelis [Genus] O. colocolo [Species] O. geoffroyi O. guigna Oreailurus [Genus] O. jacobita [Species] Otocolobus [Genus] O. manul [Species] Panthera [Genus] P. leo [Species] P. onca P. pardus P. tigris Pardofelis P. marmorata Prionailurus [Genus] P. bengalensis [Species] P. planiceps P. rubiginosus P. viverrinus Profelis [Genus] P. aurata [Species] Puma [Genus] P. concolor [Species] Uncia [Genus] U. uncia [Species] Otariidae [Family] Arctocephalus [Genus] A. australis [Species] A. forsteri A. galapagoensis A. gazella A. philippii A. pusillus A. townsendi A. tropicalis Callorhinus [Genus] C. ursinus [Species] Eumetopias [Genus] E. jubatus [Species] Neophoca [Genus] N. cinerea [Species]

Otaria [Genus]

O. byronia [Species]

Phocarctos [Genus] P. bookeri [Species] Zalophus [Genus] Z. californianus [Species] Odobenidae [Family] Odobenus [Genus] O. rosmarus [Species] Phocidae [Family] Cystophora [Genus] C. cristata [Species] Erignathus [Genus] *E. barbatus* [Species] Halichoerus [Genus] H. grypus [Species] Hydrurga [Genus] H. leptonyx [Species] *Leptonychotes* [Genus] L. weddellii [Species] Lobodon [Genus] L. carcinophagus [Species] Mirounga [Genus] M. angustirostris [Species] M. leonina Monachus [Genus] M. monachus [Species] M. schauinslandi M. tropicalis *Ommatophoca* [Genus] O. rossii [Species] Phoca [Genus] P. caspica [Species] P. fasciata P. groenlandica P. hispida P. largha P. sibirica P. vitulina

Cetacea [Order]

Platanistidae [Family] *Platanista* [Genus] *P. gangetica* [Species] *P. minor* Lipotidae [Family] *Lipotes* [Genus]

L. vexillifer [Species] Pontoporiidae [Family]

Pontoporia [Genus] P. blainvillei [Species]

Iniidae [Family] Inia [Genus] I. geoffrensis [Species]

Phocoenidae [Family] *Australophocaena* [Genus] *A. dioptrica* [Species] *Neophocaena* [Genus]

N. phocaenoides [Species] Phocoena [Genus] P. phocoena [Species] P. sinus P. spinipinnis Phocoenoides [Genus] P. dalli [Species] Delphinidae [Family] Cephalorhynchus [Genus] C. commersonii [Species] C. eutropia C. heavisidii C. hectori Delphinus [Genus] D. delphis [Species] Feresa [Genus] F. attenuata [Species] Globicephala [Genus] G. macrorhynchus [Species] G. melas Grampus [Genus] G. griseus [Species] Lagenodelphis [Genus] L. hosei [Species] Lagenorbynchus [Genus] L. acutus [Species] L. albirostris L. australis L. cruciger L. obliquidens L. obscurus Lissodelphis [Genus] L. borealis [Species] L. peronii Orcaella [Genus] O. brevirostris [Species] Orcinus [Genus] O. orca [Species] Peponocephala [Genus] P. electra [Species] Pseudorca [Genus] P. crassidens [Species] Sotalia [Genus] S. *fluviatilis* [Species] Sousa [Genus] S. chinensis [Species] S. teuszii Stenella [Genus] S. attenuata [Species] S. clymene S. coeruleoalba S. frontalis S. longirostris Steno [Genus] S. bredanensis [Species] Tursiops [Genus] T. truncatus [Species] Ziphiidae [Family] Berardius [Genus]

B. arnuxii [Species] B. bairdii Hyperoodon [Genus] H. ampullatus [Species] H. planifrons Indopacetus [Genus] I. pacificus [Species] Mesoplodon [Genus] *M. bidens* [Species] M. bowdoini M. carlhubbsi M. densirostris M. europaeus M. ginkgodens M. grayi M. hectori M. layardii M. mirus M. peruvianus M. stejnegeri Tasmacetus [Genus] T. shepherdi [Species] Ziphius [Genus] Z. cavirostris [Species] Physeteridae [Family] Kogia [Genus] K. breviceps [Species] K. simus Physeter [Genus] P. catodon [Species] Monodontidae [Family] Delphinapterus [Genus] D. leucas [Species] Monodon [Genus] M. monoceros [Species] Eschrichtiidae [Family] Eschrichtius [Genus] E. robustus [Species] Neobalaenidae [Family] Caperea [Genus] C. marginata [Species] Balaenidae [Family] Balaena [Genus] B. mysticetus [Species] Eubalaena [Genus] E. australis [Species] E. glacialis Balaenopteridae [Family] Balaenoptera [Genus] B. acutorostrata [Species] B. borealis B. edeni B. musculus B. physalus Megaptera [Genus] M. novaeangliae [Species]

Tubulidentata [Order]

Orycteropodidae [Family] Orycteropus [Genus] O. afer [Species]

Proboscidea [Order]

Elephantidae [Family] Elephas [Genus] E. maximus [Species] Loxodonta [Genus] L. africana [Species] L. cyclotis

Hyracoidea [Order]

Procaviidae [Family] Dendrohyrax [Genus] D. arboreus [Species] D. dorsalis D. validus Heterohyrax [Genus] H. antineae [Species] H. brucei Procavia [Genus] P. capensis [Species]

Sirenia [Order]

Dugongidae [Family] Dugong [Genus] D. dugon [Species] Hydrodamalis [Genus] H. gigas [Species]

Trichechidae [Family] Trichechus [Genus] T. inunguis [Species] T. manatus T. senegalensis

Perissodactyla [Order]

Equidae [Family] Equus [Genus] E. asinus [Species] E. burchellii E. caballus E. grevyi E. hemionus E. kiang E. onager E. quagga E. zebra Tapiridae [Family] Tapirus [Genus] T. bairdii [Species] T. indicus T. pinchaque T. terrestris Rhinocerotidae [Family] Ceratotherium [Genus] C. simum [Species]

Dicerorhinus [Genus] D. sumatrensis [Species] Diceros [Genus] D. bicornis [Species] Rhinoceros [Genus] R. sondaicus [Species] R. unicornis

Artiodactyla [Order]

Suidae [Family] Babyrousa [Genus] B. babyrussa [Species] Phacochoerus [Genus] P. aethiopicus [Species] P. africanus Hylochoerus [Genus] H. meinertzhageni [Species] Potamochoerus [Genus] P. larvatus [Species] P. porcus Sus [Genus] S. barbatus [Species] S. bucculentus S. cebifrons S. celebensis S. heureni S. philippensis S. salvanius S. scrofa S. timoriensis S. verrucosus Tavassuidae [Family] Catagonus [Genus] C. wagneri [Species] Pecari [Genus] P. tajacu [Species] Tayassu [Genus] T. pecari [Species] Hippopotamidae [Family] Hexaprotodon [Genus] H. liberiensis [Species] H. madagascariensis Hippopotamus [Genus] H. amphibius [Species] H. lemerlei Camelidae [Family] Camelus [Genus] C. bactrianus [Species] C. dromedarius Lama [Genus] L. glama [Species] L. guanicoe L. pacos Vicugna [Genus] V. vicugna [Species] Tragulidae [Family] Hyemoschus [Genus]

H. aquaticus [Species] Moschiola [Genus] M. meminna [Species] Tragulus [Genus] T. javanicus [Species] T. napu Cervidae [Family] Alces [Genus] A. alces [Species] Axis [Genus] A. axis [Species] A. calamianensis A. kuhlii A. porcinus Blastocerus [Genus] B. dichotomus [Species] Capreolus [Genus] C. capreolus [Species] C. pygargus Cervus [Genus] C. albirostris [Species] C. alfredi C. duvaucelii C. elaphus C. eldii C. mariannus C. nippon C. schomburgki C. timorensis C. unicolor Dama [Genus] D. dama [Species] D. mesopotamica Elaphodus [Genus] E. cephalophus [Species] Elaphurus [Genus] *E. davidianus* [Species] Hippocamelus [Genus] H. antisensis [Species] H. bisulcus Hydropotes [Genus] *H. inermis* [Species] Mazama [Genus] M. americana [Species] M. bricenii M. chunyi M. gouazoupira M. nana M. rufina Moschus [Genus] M. berezovskii [Species] M. chrysogaster M. fuscus M. moschiferus Muntiacus [Genus] M. atherodes [Species] M. crinifrons M. feae M. gongshanensis

MAMMALS SPECIES LIST

M. muntjak M. reevesi Odocoileus [Genus] O. hemionus [Species] O. virginianus Ozotoceros [Genus] O. bezoarticus [Species] Pudu [Genus] P. mephistophiles [Species] P. puda Rangifer [Genus] *R. tarandus* [Species] Giraffidae [Family] Giraffa [Genus] G. camelopardalis [Species] Okapia [Genus] O. johnstoni [Species] Antilocapridae [Family] Antilocapra [Genus] A. americana [Species] Bovidae [Family] Addax [Genus] A. nasomaculatus [Species] Aepyceros [Genus] A. melampus [Species] Alcelaphus [Genus] A. buselaphus [Species] Ammodorcas [Genus] A. clarkei [Species] Ammotragus [Genus] A. lervia [Species] Antidorcas [Genus] A. marsupialis [Species] Antilope [Genus] A. cervicapra [Species] Bison [Genus] B. bison [Species] B. bonasus Bos [Genus] B. frontalis [Species] B. grunniens B. javanicus B. sauveli B. taurus Boselaphus [Genus] B. tragocamelus [Species] Bubalus [Genus] B. bubalis [Species] B. depressicornis B. mephistopheles B. mindorensis B. quarlesi Budorcas [Genus] B. taxicolor [Species] Capra [Genus] C. caucasica [Species] C. cylindricornis C. falconeri C. hircus

C. ibex C. nubiana C. pyrenaica C. sibirica C. walie Cephalophus [Genus] C. adersi [Species] C. callipygus C. dorsalis C. harveyi C. jentinki C. leucogaster C. maxwellii C. monticola C. natalensis C. niger C. nigrifrons C. ogilbyi C. rubidus C. rufilatus C. silvicultor C. spadix C. weynsi C. zebra Connochaetes [Genus] C. gnou [Species] C. taurinus Damaliscus [Genus] D. hunteri [Species] D. lunatus D. pygargus Dorcatragus [Genus] D. megalotis [Species] Gazella [Genus] G. arabica [Species] G. bennettii G. bilkis G. cuvieri G. dama G. dorcas G. gazella G. granti G. leptoceros G. rufifrons G. rufina G. saudiya G. soemmerringii G. spekei G. subgutturosa G. thomsonii Hemitragus [Genus] H. hylocrius [Species] H. jayakari H. jemlahicus Hippotragus [Genus] *H. equinus* [Species] H. leucophaeus H. niger Kobus [Genus] K. ellipsiprymnus [Species]

K. kob K. leche K. megaceros K. vardonii Litocranius [Genus] L. walleri [Species] Madoqua [Genus] M. guentheri [Species] M. kirkii M. piacentinii M. saltiana Naemorhedus [Genus] N. baileyi [Species] N. caudatus N. crispus N. goral N. sumatraensis N. swinhoei Neotragus [Genus] N. batesi [Species] N. moschatus N. pygmaeus Oreamnos [Genus] O. americanus [Species] Oreotragus [Genus] O. oreotragus [Species] Oryx [Genus] O. dammah [Species] O. gazella O. leucoryx Ourebia [Genus] O. ourebi [Species] Ovibos [Genus] O. moschatus [Species] Ovis [Genus] O. ammon [Species] O. aries O. canadensis O. dalli O. nivicola O. vignei Pantholops [Genus] P. bodgsonii [Species] Pelea [Genus] P. capreolus [Species] Procapra [Genus] P. gutturosa [Species] P. picticaudata P. przewalskii Pseudois [Genus] P. nayaur [Species] P. schaeferi Raphicerus [Genus] *R. campestris* [Species] R. melanotis R. sharpei Redunca [Genus] R. arundinum [Species] R. fulvorufula R. redunca

Rupicapra [Genus] R. pyrenaica [Species] R. rupicapra Saiga [Genus] S. tatarica [Species] Sigmoceros [Genus] S. lichtensteinii [Species] Sylvicapra [Genus] S. grimmia [Species] Syncerus [Genus] S. caffer [Species] Taurotragus [Genus] T. derbianus [Species] T. oryxTetracerus [Genus] T. quadricornis [Species] Tragelaphus [Genus] *T. angasii* [Species] T. buxtoni T. eurycerus T. imberbis T. scriptus T. spekii T. strepsiceros

Pholidota [Order]

Manidae [Family] Manis [Genus] M. crassicaudata [Species] M. gigantea M. javanica M. pentadactyla M. termninckii M. tetradactyla M. tricuspis

Rodentia [Order]

Aplodontidae [Family] Aplodontia [Genus] A. rufa [Species] Sciuridae [Family] Aeretes [Genus] A. melanopterus [Species] Aeromys [Genus] A. tephromelas [Species] A. thomasi Ammospermophilus [Genus] A. harrisii [Species] A. insularis A. interpres A. leucurus A. nelsoni Atlantoxerus [Genus] A. getulus [Species] Belomys [Genus] B. pearsonii [Species] Biswamoyopterus [Genus] B. biswasi [Species]

C. adamsi [Species] C. albescens C. baluensis C. caniceps C. erythraeus C. finlaysonii C. inornatus C. melanogaster C. nigrovittatus C. notatus C. orestes C. phayrei C. prevostii C. pygerythrus C. quinquestriatus Cynomys [Genus] C. gunnisoni [Species] C. leucurus C. ludovicianus C. mexicanus C. parvidens Dremomys [Genus] D. everetti [Species] D. lokriah D. pernyi D. pyrrhomerus D. rufigenis Epixerus [Genus] E. ebii [Species] E. wilsoni Eupetaurus [Genus] *E. cinereus* [Species] Exilisciurus [Genus] E. concinnus [Species] E. exilis E. whiteheadi Funambulus [Genus] F. layardi [Species] F. palmarum F. pennantii F. sublineatus F. tristriatus Funisciurus [Genus] F. anerythrus [Species] F. bayonii F. carruthersi F. congicus F. isabella F. lemniscatus F. leucogenys F. pyrropus F. substriatus Glaucomys [Genus] G. sabrinus [Species] G. volans Glyphotes [Genus] G. simus [Species] Heliosciurus [Genus] H. gambianus [Species]

Callosciurus [Genus]

H. mutabilis H. bunctatus H. rufobrachium H. ruwenzorii H. undulatus Hylopetes [Genus] H. alboniger [Species] H. baberi H. bartelsi H. fimbriatus H. lepidus H. nigripes H. phayrei H. sipora H. spadiceus H. winstoni Hyosciurus [Genus] H. heinrichi [Species] H. ileile Iomys [Genus] *I. horsfieldi* [Species] I. sipora Lariscus [Genus] L. hosei [Species] L. insignis L. niobe L. obscurus Marmota [Genus] M. baibacina [Species] M. bobak M. broweri M. caligata M. camtschatica M. caudata M. flaviventris M. himalayana M. marmota M. menzbieri M. monax M. olympus M. sibirica M. vancouverensis Menetes [Genus] M. berdmorei [Species] Microsciurus [Genus] M. alfari [Species] M. flaviventer M. mimulus M. santanderensis Myosciurus [Genus] M. pumilio [Species] Nannosciurus [Genus] N. melanotis [Species] Paraxerus [Genus] P. alexandri [Species] P. boehmi P. cepapi P. cooperi P. flavovittis P. lucifer

P. ochraceus P. palliatus P. poensis P. vexillarius P. vincenti Petaurillus [Genus] P. emiliae [Species] P. hosei P. kinlochii Petaurista [Genus] P. alborufus [Species] P. elegans P. leucogenys P. magnificus P. nobilis P. petaurista P. philippensis P. xanthotis Petinomys [Genus] P. crinitus [Species] P. fuscocapillus P. genibarbis P. hageni P. lugens P. sagitta P. setosus P. vordermanni Prosciurillus [Genus] P. abstrusus [Species] P. leucomus P. murinus P. weberi Protoxerus [Genus] P. aubinnii [Species] P. stangeri Pteromys [Genus] P. momonga [Species] P. volans Pteromyscus [Genus] P. pulverulentus [Species] Ratufa [Genus] R. affinis [Species] R. bicolor R. indica R. macroura Rheithrosciurus [Genus] R. macrotis [Species] Rhinosciurus [Genus] R. laticaudatus [Species] Rubrisciurus [Genus] *R. rubriventer* [Species] Sciurillus [Genus] S. pusillus [Species] Sciurotamias [Genus] S. davidianus [Species] S. forresti Sciurus [Genus] S. aberti [Species] S. aestuans S. alleni

S. anomalus S. arizonensis S. aureogaster S. carolinensis S. colliaei S. deppei S. flammifer S. gilvigularis S. granatensis S. griseus S. ignitus S. igniventris S. lis S. nayaritensis S. niger S. oculatus S. pucheranii S. pyrrhinus S. richmondi S. sanborni S. spadiceus S. stramineus S. variegatoides S. vulgaris S. yucatanensis Spermophilopsis [Genus] S. leptodactylus [Species] Spermophilus [Genus] S. adocetus [Species] S. alashanicus S. annulatus S. armatus S. atricapillus S. beecheyi S. beldingi S. brunneus S. canus S. citellus S. columbianus S. dauricus S. elegans S. erythrogenys S. franklinii S. fulvus S. lateralis S. madrensis S. major S. mexicanus S. mohavensis S. mollis S. musicus S. parryii S. perotensis S. pygmaeus S. relictus S. richardsonii S. saturatus S. spilosoma S. suslicus S. tereticaudus

S. townsendii S. tridecemlineatus S. undulatus S. variegatus S. washingtoni S. xanthoprymnus Sundasciurus [Genus] S. brookei [Species] S. davensis S. fraterculus S. hippurus S. hoogstraali S. jentinki S. juvencus S. lowii S. mindanensis S. moellendorffi S. philippinensis S. rabori S. samarensis S. steerii S. tenuis Syntheosciurus [Genus] S. brochus [Species] Tamias [Genus] T. alpinus [Species] T. amoenus T. bulleri T. canipes T. cinereicollis T. dorsalis T. durangae T. merriami T. minimus T. obscurus T. ochrogenys T. palmeri T. panamintinus T. quadrimaculatus T. quadrivittatus T. ruficaudus T. rufus T. senex T. sibiricus T. siskiyou T. sonomae T. speciosus T. striatus T. townsendii T. umbrinus Tamiasciurus [Genus] T. douglasii [Species] T. hudsonicus T. mearnsi Tamiops [Genus] T. macclellandi [Species] T. maritimus T. rodolphei T. swinhoei

Trogopterus [Genus]

T. xanthipes [Species] Xerus [Genus] X. erythropus [Species] X. inauris X. princeps X. rutilus Castoridae [Family] Castor [Genus] C. canadensis [Species] C. fiber Geomyidae [Family] Geomys [Genus] G. arenarius [Species] G. bursarius G. personatus G. pinetis G. tropicalis Orthogeomys [Genus] O. cavator [Species] O. cherriei O. cuniculus O. dariensis O. grandis O. heterodus O. hispidus O. lanius O. matagalpae O. thaeleri O. underwoodi Pappogeomys [Genus] P. alcorni [Species] P. bulleri P. castanops P. fumosus P. gymnurus P. merriami P. neglectus P. tvlorhinus P. zinseri Thomomys [Genus] T. bottae [Species] T. bulbivorus T. clusius T. idahoensis T. mazama T. monticola T. talpoides T. townsendii T. umbrinus Zygogeomys [Genus] Z. trichopus [Species] Heteromyidae [Family] Chaetodipus [Genus] C. arenarius [Species] C. artus C. baileyi C. californicus

C. fallax C. formosus C. goldmani C. hispidus C. intermedius C. lineatus C. nelsoni C. penicillatus C. pernix C. spinatus Dipodomys [Genus] D. agilis [Species] D. californicus D. compactus D. deserti D. elator D. elephantinus D. gravipes D. heermanni D. ingens D. insularis D. margaritae D. merriami D. microps D. nelsoni D. nitratoides D. ordii D. panamintinus D. phillipsii D. spectabilis D. stephensi D. venustus Microdipodops [Genus] M. megacephalus [Species] M. pallidus Heteromys [Genus] H. anomalus [Species] H. australis H. desmarestianus H. gaumeri H. goldmani H. nelsoni H. oresterus Liomys [Genus] L. adspersus [Species] L. irroratus L. pictus L. salvini L. spectabilis Perognathus [Genus] P. alticola [Species] P. amplus P. fasciatus P. flavescens P. flavus P. inornatus P. longimembris P. merriami P. parvus

P. xanthanotus

Dipodidae [Family] Allactaga [Genus] A. balikunica [Species] A. bullata A. elater A. euphratica A. firouzi A. hotsoni A. major A. severtzovi A. sibirica A. tetradactyla A. vinogradovi Allactodipus [Genus] A. bobrinskii [Species] Cardiocranius [Genus] C. paradoxus [Species] Dipus [Genus] D. sagitta [Species] Eozapus [Genus] *E. setchuanus* [Species] Eremodipus [Genus] E. lichtensteini [Species] *Euchoreutes* [Genus] E. naso [Species] Jaculus [Genus] 7. blanfordi [Species] J. jaculus J. orientalis J. turcmenicus Napaeozapus [Genus] N. insignis [Species] Paradipus [Genus] P. ctenodactylus [Species] Pygeretmus [Genus] P. platyurus [Species] P. pumilio P. shitkovi Salpingotus [Genus] S. crassicauda [Species] S. heptneri S. kozlovi S. michaelis S. pallidus S. thomasi Sicista [Genus] S. armenica [Species] S. betulina S. caucasica S. caudata S. concolor S. kazbegica S. kluchorica S. napaea S. pseudonapaea S. severtzovi S. strandi S. subtilis S. tianshanica Stylodipus [Genus]

S. andrewsi [Species] S. sungorus S. telum Zapus [Genus] Z. hudsonius [Species] Z. princeps Z. trinotatus Muridae [Family] Abditomys [Genus] A. latidens [Species] Abrawayaomys [Genus] A. ruschii [Species] Acomys [Genus] A. cahirinus [Species] A. cilicicus A. cinerasceus A. ignitus A. kempi A. louisae A. minous A. mullah A. nesiotes A. percivali A. russatus A. spinosissimus A. subspinosus A. wilsoni Aepeomys [Genus] A. fuscatus [Species] A. lugens Aethomys [Genus] A. bocagei [Species] A. chrysophilus A. granti A. *bindei* A. kaiseri A. namaquensis A. nyikae A. silindensis A. stannarius A. thomasi Akodon [Genus] A. aerosus [Species] A. affinis A. albiventer A. azarae A. bogotensis A. boliviensis A. budini A. cursor A. davi A. dolores A. fumeus A. hershkovitzi A. illuteus A. iniscatus A. juninensis A. kempi A. kofordi A. lanosus

A. latebricola A. lindberghi A. longipilis A. mansoensis A. markhami A. mimus A. molinae A. mollis A. neocenus A. nigrita A. olivaceus A. orophilus A. puer A. sanborni A. sanctipaulensis A. serrensis A. siberiae A. simulator A. spegazzinii A. subfuscus A. surdus A. sylvanus A. toba A. torques A. urichi A. varius A. xanthorhinus Allocricetulus [Genus] A. curtatus [Species] A. eversmanni Alticola [Genus] A. albicauda [Species] A. argentatus A. barakshin A. lemminus A. macrotis A. montosa A. roylei A. semicanus A. stoliczkanus A. stracheyi A. strelzowi A. tuvinicus Ammodillus [Genus] A. imbellis [Species] Andalgalomys [Genus] A. olrogi [Species] A. pearsoni Andinomys [Genus] A. edax [Species] Anisomys [Genus] A. *imitator* [Species] Anonymomys [Genus] A. mindorensis [Species] Anotomys [Genus] A. leander [Species] Apodemus [Genus] A. agrarius [Species] A. alpicola A. argenteus

A. arianus A. chevrieri A. draco A. flavicollis A. fulvipectus A. gurkha A. hermonensis A. hyrcanicus A. latronum A. mystacinus A. peninsulae A. ponticus A. rusiges A. semotus A. speciosus A. sylvaticus A. uralensis A. wardi Apomys [Genus] A. abrae [Species] A. datae A. hylocoetes A. insignis A. littoralis A. microdon A. musculus A. sacobianus Arborimus [Genus] A. albipes [Species] A. longicaudus A. pomo Archboldomys [Genus] A. luzonensis [Species] Arvicanthis [Genus] A. abyssinicus [Species] A. blicki A. nairobae A. niloticus A. somalicus Arvicola [Genus] A. sapidus [Species] A. terrestris Auliscomys [Genus] A. boliviensis [Species] A. micropus A. pictus A. sublimis Baiomys [Genus] B. musculus [Species] B. taylori Bandicota [Genus] B. bengalensis [Species] B. indica B. savilei Batomys [Genus] B. dentatus [Species] B. granti B. salomonseni Beamys [Genus] B. hindei [Species]

B. major Berylmys [Genus] B. berdmorei [Species] B. bowersi B. mackenziei B. manipulus Bibimys [Genus] B. chacoensis [Species] B. labiosus B. torresi Blanfordimys [Genus] B. afghanus [Species] B. bucharicus Blarinomys [Genus] B. breviceps [Species] Bolomys [Genus] B. amoenus [Species] B. lactens B. lasiurus B. obscurus B. punctulatus B. temchuki Brachiones [Genus] B. przewalskii [Species] Brachytarsomys [Genus] B. albicauda [Species] Brachyuromys [Genus] B. betsileoensis [Species] B. ramirohitra Bullimus [Genus] B. bagobus [Species] B. luzonicus Bunomys [Genus] B. andrewsi [Species] B. chrysocomus B. coelestis B. fratrorum B. heinrichi B. penitus B. prolatus Calomys [Genus] C. boliviae [Species] C. callidus C. callosus C. bummelincki C. laucha C. lepidus C. musculinus C. sorellus C. tener Calomyscus [Genus] C. bailwardi [Species] C. baluchi C. hotsoni C. mystax C. tsolovi C. urartensis Canariomys [Genus] C. tamarani [Species] Cannomys [Genus]

C. badius [Species] Cansumys [Genus] C. canus [Species] Carpomys [Genus] C. melanurus [Species] C. phaeurus Celaenomys [Genus] C. silaceus [Species] Chelemys [Genus] C. macronyx [Species] C. megalonyx Chibchanomys [Genus] C. trichotis [Species] Chilomys [Genus] C. instans [Species] Chiromyscus [Genus] C. chiropus [Species] Chinchillula [Genus] C. sahamae [Species] Chionomys [Genus] C. gud [Species] C. nivalis C. roberti Chiropodomys [Genus] C. calamianensis [Species] C. gliroides C. karlkoopmani C. major C. muroides C. pusillus Chiruromys [Genus] C. forbesi [Species] C. lamia C. vates Chroeomys [Genus] C. andinus [Species] C. jelskii Chrotomys [Genus] C. gonzalesi [Species] C. mindorensis C. whiteheadi Clethrionomys [Genus] C. californicus [Species] C. centralis C. gapperi C. glareolus C. rufocanus C. rutilus C. sikotanensis Coccymys [Genus] C. albidens [Species] C. ruemmleri Colomys [Genus] C. goslingi [Species] Conilurus [Genus] C. albipes [Species] C. penicillatus Coryphomys [Genus] C. buhleri [Species] Crateromys [Genus]

C. australis [Species] C. paulus C. schadenbergi Cremnomys [Genus] C. blanfordi [Species] C. cutchicus C. elvira Cricetomys [Genus] C. emini [Species] C. gambianus Cricetulus [Genus] C. alticola [Species] C. barabensis C. kamensis C. longicaudatus C. migratorius C. sokolovi Cricetus [Genus] C. cricetus [Species] Crossomys [Genus] C. moncktoni [Species] Crunomys [Genus] C. celebensis [Species] C. fallax C. melanius C. rabori Dacnomys [Genus] D. millardi [Species] Dasymys [Genus] D. foxi [Species] D. incomtus D. montanus D. nudipes D. rufulus Delanymys [Genus] D. brooksi [Species] Delomys [Genus] D. dorsalis [Species] D. sublineatus Dendromus [Genus] D. insignis [Species] D. kahuziensis D. kivu D. lovati D. melanotis D. mesomelas D. messorius D. mystacalis D. nyikae D. oreas D. vernayi Dendroprionomys [Genus] D. rousseloti [Species] Deomys [Genus] D. ferrugineus [Species] Dephomys [Genus] D. defua [Species] D. eburnea Desmodilliscus [Genus] D. braueri [Species]

MAMMALS SPECIES LIST

Desmodillus [Genus] D. auricularis [Species] Dicrostonyx [Genus] D. exsul [Species] D. groenlandicus D. hudsonius D. kilangmiutak D. nelsoni D. nunatakensis D. richardsoni D. rubricatus D. torquatus D. unalascensis D. vinogradovi Desmomys [Genus] D. harringtoni [Species] Dinaromys [Genus] D. bogdanovi [Species] Diomys [Genus] D. crumpi [Species] Diplothrix [Genus] D. legatus [Species] Echiothrix [Genus] E. leucura [Species] Eropeplus [Genus] E. canus [Species] Eligmodontia [Genus] E. moreni [Species] E. morgani E. puerulus E. typus Eliurus [Genus] E. majori [Species] E. minor E. myoxinus E. penicillatus E. tanala E. webbi Ellobius [Genus] E. alaicus [Species] E. fuscocapillus E. lutescens E. talpinus E. tancrei Eolagurus [Genus] *E. luteus* [Species] E. przewalskii Eothenomys [Genus] E. chinensis [Species] E. custos E. eva E. inez E. melanogaster E. olitor E. proditor E. regulus E. shanseius Euneomys [Genus] E. chinchilloides [Species] E. fossor

E. mordax E. petersoni Galenomys [Genus] G. garleppi [Species] Geoxus [Genus] G. valdivianus [Species] Gerbillurus [Genus] G. paeba [Species] G. setzeri G. tytonis G. vallinus Gerbillus [Genus] G. acticola [Species] G. allenbyi G. andersoni G. bilensis G. bottai G. burtoni G. cheesmani G. dalloni G. diminutus G. dunni G. floweri G. gerbillus G. grobbeni G. henleyi G. hoogstraali G. juliani G. lowei G. maghrebi G. mesopotamiae G. nancillus G. nigeriae G. percivali G. poecilops G. pulvinatus G. pyramidum G. riggenbachi G. ruberrimus G. somalicus G. syrticus G. vivax Golunda [Genus] G. ellioti [Species] Grammomys [Genus] G. aridulus [Species] G. caniceps G. dolichurus G. gigas G. macmillani G. rutilans Graomys [Genus] G. domorum [Species] G. griseoflavus Gymnuromys [Genus] G. roberti [Species] Habromys [Genus] H. chinanteco [Species] H. lepturus H. lophurus

H. simulatus Hadromys [Genus] H. humei [Species] Haeromys [Genus] H. margarettae [Species] H. minahassae H. pusillus Hapalomys [Genus] H. delacouri [Species] H. longicaudatus Heimyscus [Genus] H. fumosus [Species] Hodomys [Genus] H. alleni [Species] Holochilus [Genus] H. brasiliensis [Species] H. chacarius H. magnus H. sciureus Hybomys [Genus] H. basilii [Species] H. eisentrauti H. lunaris H. planifrons H. trivirgatus H. univittatus Hydromys [Genus] H. chrysogaster [Species] H. habbema H. hussoni H. neobrittanicus H. shawmayeri Hylomyscus [Genus] H. aeta [Species] H. alleni H. baeri H. carillus H. denniae H. parvus H. stella Hyomys [Genus] H. dammermani [Species] H. goliath Hyperacrius [Genus] H. fertilis [Species] H. wynnei Hypogeomys [Genus] H. antimena [Species] Ichthyomys [Genus] I. hydrobates [Species] I. pittieri I. stolzmanni I. tweedii Irenomys [Genus] I. tarsalis [Species] Isthmomys [Genus] I. flavidus [Species] I. pirrensis Juscelinomys [Genus] J. candango [Species]

7. vulpinus Kadarsanomys [Genus] K. sodyi [Species] Komodomys [Genus] K. rintjanus [Species] Kunsia [Genus] K. fronto [Species] K. tomentosus Lagurus [Genus] L. lagurus [Species] Lamottemys [Genus] L. okuensis [Species] Lasiopodomys [Genus] L. brandtii [Species] L. fuscus L. mandarinus Leggadina [Genus] L. forresti [Species] L. lakedownensis Leimacomys [Genus] L. buettneri [Species] Lemmiscus [Genus] L. curtatus [Species] Lemmus [Genus] L. amurensis [Species] L. lemmus L. sibiricus Lemniscomys [Genus] L. barbarus [Species] L. bellieri L. griselda L. hoogstraali L. linulus L. macculus L. mittendorfi L. rosalia L. roseveari L. striatus Lenomys [Genus] L. meyeri [Species] Lenothrix [Genus] L. canus [Species] Lenoxus [Genus] L. apicalis [Species] Leopoldamys [Genus] L. edwardsi [Species] L. neilli L. sabanus L. siporanus Leporillus [Genus] L. apicalis [Species] L. conditor Leptomys [Genus] L. elegans [Species] L. ernstmayri L. signatus Limnomys [Genus] L. sibuanus [Species] Lophiomys [Genus] L. imhausi [Species]

Lophuromys [Genus] L. cinereus [Species] L. flavopunctatus L. luteogaster L. medicaudatus L. melanonyx L. nudicaudus L. rahmi L. sikapusi L. woosnami Lorentzimys [Genus] L. nouhuysi [Species] Macrotarsomys [Genus] M. bastardi [Species] M. ingens Macruromys [Genus] M. elegans [Species] M. major Malacomys [Genus] M. cansdalei [Species] M. edwardsi M. longipes M. lukolelae M. verschureni Malacothrix [Genus] *M. typica* [Species] Mallomys [Genus] M. aroaensis [Species] M. gunung M. istapantap M. rothschildi Malpaisomys [Genus] M. insularis [Species] Margaretamys [Genus] M. beccarii [Species] M. elegans M. parvus Mastomys [Genus] M. angolensis [Species] M. coucha M. erythroleucus M. hildebrandtii M. natalensis M. pernanus M. shortridgei M. verheyeni Maxomys [Genus] M. alticola [Species] M. baeodon M. bartelsii M. dollmani M. hellwaldii M. hylomyoides M. inas M. inflatus M. moi M. musschenbroekii M. ochraceiventer M. pagensis M. panglima

M. rajah M. surifer M. wattsi M. whiteheadi Mayermys [Genus] M. ellermani [Species] Megadendromus [Genus] M. nikolausi [Species] Megadontomys [Genus] M. cryophilus [Species] M. nelsoni M. thomasi Megalomys [Genus] M. desmarestii [Species] M. luciae Melanomys [Genus] M. caliginosus [Species] M. robustulus M. zunigae Melasmothrix [Genus] M. naso [Species] Melomys [Genus] M. aerosus [Species] M. bougainville M. burtoni M. capensis M. cervinipes M. fellowsi M. fraterculus M. gracilis M. lanosus M. leucogaster M. levipes M. lorentzii M. mollis M. moncktoni M. obiensis M. platyops M. rattoides M. rubex M. rubicola M. rufescens M. spechti Meriones [Genus] M. arimalius [Species] M. chengi M. crassus M. dahli M. hurrianae M. libycus M. meridianus M. persicus M. rex M. sacramenti M. shawi M. tamariscinus M. tristrami M. unguiculatus M. vinogradovi M. zarudnyi

Mesembriomys [Genus] M. gouldii [Species] M. macrurus Mesocricetus [Genus] M. auratus [Species] M. brandti M. newtoni M. raddei Microdillus [Genus] M. peeli [Species] Microhydromys [Genus] M. musseri [Species] M. richardsoni Micromys [Genus] M. minutus [Species] Microryzomys [Genus] M. altissimus [Species] M. minutus Microtus [Genus] M. abbreviatus [Species] M. agrestis M. arvalis M. bavaricus M. breweri M. cabrerae M. californicus M. canicaudus M. chrotorrhinus M. daghestanicus M. duodecimcostatus M. evoronensis M. felteni M. fortis M. gerbei M. gregalis M. guatemalensis M. guentheri M. byperboreus M. irani M. irene M. juldaschi M. kermanensis M. kirgisorum M. leucurus M. limnophilus M. longicaudus M. lusitanicus M. majori M. maximowiczii M. mexicanus M. middendorffi M. miurus M. mongolicus M. montanus M. montebelli M. mujanensis M. multiplex M. nasarovi M. oaxacensis M. obscurus

M. ochrogaster M. oeconomus M. oregoni M. pennsylvanicus M. pinetorum M. quasiater M. richardsoni M. rossiaemeridionalis M. sachalinensis M. savii M. schelkovnikovi M. sikimensis M. socialis M. subterraneus M. tatricus M. thomasi M. townsendii M. transcaspicus M. umbrosus M. xanthognathus Millardia [Genus] M. gleadowi [Species] M. kathleenae M. kondana M. meltada Muriculus [Genus] M. imberbis [Species] Mus [Genus] M. baoulei [Species] M. booduga M. bufo M. callewaerti M. caroli M. cervicolor M. cookii M. crociduroides M. famulus M. fernandoni M. goundae M. haussa M. indutus M. kasaicus M. macedonicus M. mahomet M. mattheyi M. mayori M. minutoides M. musculoides M. musculus M. neavei M. orangiae M. oubanguii M. pahari M. phillipsi M. platythrix M. saxicola M. setulosus M. setzeri M. shortridgei M. sorella

M. spicilegus M. spretus M. tenellus M. terricolor M. triton M. vulcani Mylomys [Genus] M. dybowskii [Species] Myomys [Genus] M. albipes [Species] M. daltoni M. derooi M. fumatus M. ruppi M. verreauxii M. yemeni Myopus [Genus] M. schisticolor [Species] Myospalax [Genus] M. aspalax [Species] M. epsilanus M. fontanierii M. myospalax M. psilurus M. rothschildi M. smithii Mystromys [Genus] M. albicaudatus [Species] Nannospalax [Genus] N. ehrenbergi [Species] N. leucodon N. nehringi Neacomys [Genus] N. guianae [Species] N. pictus N. spinosus N. tenuipes Nectomys [Genus] N. palmipes [Species] N. parvipes N. squamipes Nelsonia [Genus] N. goldmani [Species] N. neotomodon *Neofiber* [Genus] N. alleni [Species] Neohydromys [Genus] N. fuscus [Species] Neotoma [Genus] N. albigula [Species] N. angustapalata N. anthonyi N. bryanti N. bunkeri N. chrysomelas N. cinerea N. devia N. floridana N. fuscipes N. goldmani

N. lepida N. martinensis N. mexicana N. micropus N. nelsoni N. palatina N. phenax N. stephensi N. varia Neotomodon [Genus] N. alstoni [Species] Neotomys [Genus] N. ebriosus [Species] Nesomys [Genus] N. rufus [Species] Nesokia [Genus] N. bunnii [Species] N. indica Nesoryzomys [Genus] N. darwini [Species] N. fernandinae N. indefessus N. swarthi *Neusticomys* [Genus] N. monticolus [Species] N. mussoi N. oyapocki N. peruviensis N. venezuelae Niviventer [Genus] N. andersoni [Species] N. brahma N. confucianus N. coxingi N. cremoriventer N. culturatus N. eha N. excelsior N. fulvescens N. hinpoon N. langbianis N. lepturus N. niviventer N. rabit N. tenaster Notiomys [Genus] N. edwardsii [Species] Notomys [Genus] N. alexis [Species] N. amplus N. aquilo N. cervinus N. fuscus N. longicaudatus N. macrotis N. mitchellii N. mordax Nyctomys [Genus] N. sumichrasti [Species] Ochrotomys [Genus]

O. nuttalli [Species] Oecomys [Genus] O. bicolor [Species] O. cleberi O. concolor O. flavicans O. mamorae O. paricola O. phaeotis O. rex O. roberti O. rutilus O. speciosus O. superans O. trinitatis Oenomys [Genus] O. hypoxanthus [Species] O. ornatus Oligoryzomys [Genus] O. andinus [Species] O. arenalis O. chacoensis O. delticola O. destructor O. eliurus O. flavescens O. fulvescens O. griseolus O. longicaudatus O. magellanicus O. microtis O. nigripes O. vegetus O. victus Ondatra [Genus] O. zibethicus [Species] Onychomys [Genus] O. arenicola [Species] O. leucogaster O. torridus Oryzomys [Genus] O. albigularis [Species] O. alfaroi O. auriventer O. balneator O. bolivaris O. buccinatus O. capito O. chapmani O. couesi O. devius O. dimidiatus O. galapagoensis O. gorgasi O. hammondi O. intectus O. intermedius O. keaysi O. kelloggi O. lamia

O. legatus O. levipes O. macconnelli O. melanotis O. nelsoni O. nitidus O. oniscus O. palustris O. polius O. ratticeps O. rhabdops O. rostratus O. saturatior O. subflavus O. talamancae O. xantheolus O. yunganus Osgoodomys [Genus] O. banderanus [Species] Otomys [Genus] O. anchietae [Species] O. angoniensis O. denti O. irroratus O. laminatus O. maximus O. occidentalis O. saundersiae O. sloggetti O. tropicalis O. typus O. unisulcatus Otonyctomys [Genus] O. hatti [Species] Ototylomys [Genus] O. phyllotis [Species] Oxymycterus [Genus] O. akodontius [Species] O. angularis O. delator O. hiska O. hispidus O. hucucha O. iheringi O. inca O. nasutus O. paramensis O. roberti O. rufus Pachyuromys [Genus] P. duprasi [Species] Palawanomys [Genus] P. furvus [Species] Papagomys [Genus] P. armandvillei [Species] P. theodorverhoeveni Parabydromys [Genus] P. asper [Species] Paraleptomys [Genus] P. rufilatus [Species]

P. wilhelmina Parotomys [Genus] P. brantsii [Species] P. littledalei Paruromys [Genus] P. dominator [Species] P. ursinus Paulamys [Genus] P. naso [Species] Pelomys [Genus] P. campanae [Species] P. fallax P. hopkinsi P. isseli P. minor Peromyscus [Genus] P. attwateri [Species] P. aztecus P. boylii P. bullatus P. californicus P. caniceps P. crinitus P. dickeyi P. difficilis P. eremicus P. eva P. furvus P. gossypinus P. grandis P. gratus P. guardia P. guatemalensis P. gymnotis P. hooperi P. interparietalis P. leucopus P. levipes P. madrensis P. maniculatus P. mayensis P. megalops P. mekisturus P. melanocarpus P. melanophrys P. melanotis P. melanurus P. merriami P. mexicanus P. nasutus P. ochraventer P. oreas P. pectoralis P. pembertoni P. perfulvus P. polionotus P. polius P. pseudocrinitus P. sejugis P. simulus

P. sitkensis P. slevini P. spicilegus P. stephani P. stirtoni P. truei P. winkelmanni P. yucatanicus P. zarbynchus Petromyscus [Genus] P. barbouri [Species] P. collinus P. monticularis P. shortridgei Phaenomys [Genus] P. ferrugineus [Species] Phaulomys [Genus] P. andersoni [Species] P. smithii Phenacomys [Genus] P. intermedius [Species] P. ungava Phloeomys [Genus] P. cumingi [Species] P. pallidus Phyllotis [Genus] P. amicus [Species] P. andium P. bonaeriensis P. caprinus P. darwini P. definitus P. gerbillus P. haggardi P. magister P. osgoodi P. osilae P. wolffsohni P. xanthopygus Pithecheir [Genus] P. melanurus [Species] P. parvus Phodopus [Genus] P. campbelli [Species] P. roborovskii P. sungorus Platacanthomys [Genus] P. lasiurus [Species] Podomys [Genus] P. floridanus [Species] Podoxymys [Genus] *P. roraimae* [Species] Pogonomelomys [Genus] P. bruijni [Species] P. mayeri P. sevia Pogonomys [Genus] P. championi [Species] P. loriae P. macrourus

P. sylvestris Praomys [Genus] P. delectorum [Species] P. hartwigi P. jacksoni P. minor P. misonnei P. morio P. mutoni P. rostratus P. tullbergi Prionomys [Genus] P. batesi [Species] Proedromys [Genus] P. bedfordi [Species] Prometheomys [Genus] P. schaposchnikowi [Species] Psammomys [Genus] P. obesus [Species] P. vexillaris Pseudobydromys [Genus] P. murinus [Species] P. occidentalis Pseudomys [Genus] P. albocinereus [Species] P. apodemoides P. australis P. bolami P. chapmani P. delicatulus P. desertor P. fieldi P. fumeus P. fuscus P. glaucus P. gouldii P. gracilicaudatus P. hermannsburgensis P. higginsi P. johnsoni P. laborifex P. nanus P. novaehollandiae P. occidentalis P. oralis P. patrius P. pilligaensis P. praeconis P. shortridgei Pseudoryzomys [Genus] P. simplex [Species] Punomys [Genus] P. lemminus [Species] Rattus [Genus] R. adustus [Species] R. annandalei R. argentiventer R. baluensis R. bontanus R. burrus

Mammals species list

R. colletti R. elaphinus R. enganus R. everetti R. exulans R. feliceus R. foramineus R. fuscipes R. giluwensis R. hainaldi R. hoffmanni R. hoogerwerfi R. jobiensis R. koopmani R. korinchi R. leucopus R. losea R. lugens R. lutreolus R. macleari R. marmosurus R. mindorensis R. mollicomulus R. montanus R. mordax R. morotaiensis R. nativitatis R. nitidus R. norvegicus R. novaeguineae R. osgoodi R. palmarum R. pelurus R. praetor R. ranjiniae R. rattus R. sanila R. sikkimensis R. simalurensis R. sordidus R. steini R. stoicus R. tanezumi R. tawitawiensis R. timorensis R. tiomanicus R. tunneyi R. turkestanicus R. villosissimus R. xanthurus Reithrodon [Genus] R. auritus [Species] Reithrodontomys [Genus] R. brevirostris [Species] R. burti R. chrysopsis R. creper R. darienensis R. fulvescens R. gracilis

R. hirsutus R. humulis R. megalotis R. mexicanus R. microdon R. montanus R. paradoxus R. raviventris R. rodriguezi R. spectabilis R. sumichrasti R. tenuirostris R. zacatecae Rhabdomys [Genus] R. pumilio [Species] Rhagomys [Genus] R. rufescens [Species] Rheomys [Genus] R. mexicanus [Species] R. raptor R. thomasi R. underwoodi Rhipidomys [Genus] R. austrinus [Species] R. caucensis R. couesi R. fulviventer R. latimanus R. leucodactylus R. macconnelli R. mastacalis R. nitela R. ochrogaster R. scandens R. venezuelae R. venustus R. wetzeli Rhizomys [Genus] R. pruinosus [Species] R. sinensis R. sumatrensis Rhombomys [Genus] R. opimus [Species] Rhynchomys [Genus] R. isarogensis [Species] R. soricoides Saccostomus [Genus] S. campestris [Species] S. mearnsi Scapteromys [Genus] S. tumidus [Species] Scolomys [Genus] S. melanops [Species] S. ucayalensis Scotinomys [Genus] S. teguina [Species] S. xerampelinus Sekeetamys [Genus] S. calurus [Species] Sigmodon [Genus]

S. alleni [Species] S. alstoni S. arizonae S. fulviventer S. hispidus S. inopinatus S. leucotis S. mascotensis S. ochrognathus Sigmodontomys [Genus] S. alfari [Species] S. aphrastus Solomys [Genus] S. ponceleti [Species] S. salamonis S. salebrosus S. sapientis S. spriggsarum Spalax [Genus] S. arenarius [Species] S. giganteus S. graecus S. microphthalmus S. zemni Spelaeomys [Genus] S. florensis [Species] Srilankamys [Genus] S. ohiensis [Species] Stenocephalemys [Genus] S. albocaudata [Species] S. griseicauda Steatomys [Genus] S. caurinus [Species] S. cuppedius S. jacksoni S. krebsii S. parvus S. pratensis Stenomys [Genus] S. ceramicus [Species] S. niobe S. richardsoni S. vandeuseni S. verecundus Stochomys [Genus] S. longicaudatus [Species] Sundamys [Genus] S. infraluteus [Species] S. maxi S. muelleri Synaptomys [Genus] S. borealis [Species] S. cooperi Tachyoryctes [Genus] T. ankoliae [Species] T. annectens T. audax T. daemon T. macrocephalus T. naivashae

467

T. rex T. ruandae T. ruddi T. spalacinus T. splendens Taeromys [Genus] T. arcuatus [Species] T. callitrichus T. celebensis T. hamatus T. punicans T. taerae Tarsomys [Genus] T. apoensis [Species] T. echinatus Tateomys [Genus] T. macrocercus [Species] T. rhinogradoides Tatera [Genus] T. afra [Species] T. boehmi T. brantsii T. guineae T. inclusa T. indica T. kempi T. leucogaster T. nigricauda T. phillipsi T. robusta T. valida Taterillus [Genus] T. arenarius [Species] T. congicus T. emini T. gracilis T. harringtoni T. lacustris T. petteri T. pygargus Tscherskia [Genus] T. triton [Species] Thallomys [Genus] T. loringi [Species] T. nigricauda T. paedulcus T. shortridgei Thalpomys [Genus] T. cerradensis [Species] T. lasiotis Thamnomys [Genus] T. kempi [Species] T. venustus Thomasomys [Genus] T. aureus [Species] T. baeops T. bombycinus T. cinereiventer T. cinereus T. daphne

T. eleusis T. gracilis T. bylophilus T. incanus T. ischyurus T. kalinowskii T. ladewi T. laniger T. monochromos T. niveipes T. notatus T. oreas T. paramorum T. pyrrhonotus T. rhoadsi T. rosalinda T. silvestris T. taczanowskii T. vestitus Tokudaia [Genus] T. muenninki [Species] T. osimensis Tryphomys [Genus] T. adustus [Species] Tylomys [Genus] T. bullaris [Species] T. fulviventer T. mirae T. nudicaudus T. panamensis T. tumbalensis T. watsoni Typhlomys [Genus] T. chapensis [Species] T. cinereus Uranomys [Genus] U. ruddi [Species] Uromys [Genus] U. anak [Species] U. caudimaculatus U. hadrourus U. imperator U. neobritanicus U. porculus U. rex Vandeleuria [Genus] V. nolthenii [Species] V. oleracea Vernaya [Genus] V. fulva [Species] Volemys [Genus] V. clarkei [Species] V. kikuchii V. millicens V. musseri Wiedomys [Genus] W. pyrrhorhinos [Species] Wilfredomys [Genus] W. oenax [Species] W. pictipes

Xenomys [Genus] X. nelsoni [Species] Xenuromys [Genus] X. barbatus [Species] Xeromys [Genus] X. myoides [Species] Zelotomys [Genus] Z. hildegardeae [Species] Z. woosnami Zygodontomys [Genus] Z. brevicauda [Species] Z. brunneus Zyzomys [Genus] Z. argurus [Species] Z. maini Z. palatilis Z. pedunculatus Z. woodwardi Anomaluridae [Family] Anomalurus [Genus] A. beecrofti [Species] A. derbianus A. pelii A. pusillus Idiurus [Genus] I. macrotis [Species] I. zenkeri Zenkerella [Genus] Z. insignis [Species] Pedetidae [Family] Pedetes [Genus] P. capensis [Species] Ctenodactylidae [Family] Ctenodactylus [Genus] C. gundi [Species] C. vali Felovia [Genus] F. vae [Species] Massoutiera [Genus] M. mzabi [Species] Pectinator [Genus] P. spekei [Species] Myoxidae [Family] Dryomys [Genus] D. laniger [Species] D. nitedula D. sichuanensis Eliomys [Genus] E. melanurus [Species] E. quercinus Glirulus [Genus] G. japonicus [Species] Graphiurus [Genus] G. christyi [Species] G. hueti G. lorraineus G. monardi G. ocularis

G. parvus G. rupicola Muscardinus [Genus] M. avellanarius [Species] Myomimus [Genus] M. personatus [Species] M. roachi M. setzeri Myoxus [Genus] M. glis [Species] Selevinia [Genus] S. betpakdalaensis [Species] Petromuridae [Family] Petromus [Genus] P. typicus [Species] Thryonomyidae [Family] Thryonomys [Genus] T. gregorianus [Species] T. swinderianus Bathyergidae [Family] Bathyergus [Genus] B. janetta [Species] B. suillus Cryptomys [Genus] C. bocagei [Species] C. damarensis C. foxi C. hottentotus C. mechowi C. ochraceocinereus C. zechi Georychus [Genus] G. capensis [Species] Heliophobius [Genus] H. argenteocinereus Heterocephalus [Genus] H. glaber [Species] Hystricidae [Family] Atherurus [Genus] A. africanus [Species] A. macrourus Hystrix [Genus] H. africaeaustralis [Species] H. brachyura H. crassispinis H. cristata H. indica H. javanica H. pumila H. sumatrae Trichys [Genus] T. fasciculata [Species] Erethizontidae [Family] Coendou [Genus] C. bicolor [Species] C. koopmani C. prehensilis

C. rothschildi Echinoprocta [Genus] E. rufescens [Species] Erethizon [Genus] E. dorsatum [Species] Sphiggurus [Genus] S. insidiosus [Species] S. mexicanus S. pallidus S. spinosus S. vestitus S. villosus Chinchillidae [Family] Chinchilla [Genus] C. brevicaudata [Species] C. lanigera Lagidium [Genus] L. peruanum [Species] L. viscacia L. wolffsohni Lagostomus [Genus] L. maximus [Species] Dinomyidae [Family] Dinomys [Genus] D. branickii [Species] Caviidae [Family] Cavia [Genus] C. aperea [Species] C. fulgida C. magna C. porcellus C. tschudii Dolichotis [Genus] D. patagonum [Species] D. salinicola Galea [Genus] G. flavidens [Species] G. spixii Kerodon [Genus] K. rupestris [Species] Microcavia [Genus] M. australis [Species] M. niata M. shiptoni Hydrochaeridae [Family] Hydrochaeris [Genus] H. hydrochaeris [Species] Dasyproctidae [Family] Dasyprocta [Genus] D. azarae [Species] D. coibae D. cristata D. fuliginosa D. guamara D. kalinowskii D. leporina D. mexicana

D. prymnolopha D. punctata D. ruatanica Myoprocta [Genus] M. acouchy [Species] M. exilis Agoutidae [Family] Agouti [Genus] A. paca [Species] A. taczanowskii Ctenomyidae [Family] Ctenomys [Genus] C. argentinus [Species] C. australis C. azarae C. boliviensis C. bonettoi C. brasiliensis C. colburni C. conoveri C. dorsalis C. emilianus C. frater C. fulvus C. haigi C. knighti C. latro C. leucodon C. lewisi C. magellanicus C. maulinus C. mendocinus C. minutus C. nattereri C. occultus C. opimus C. pearsoni C. perrensis C. peruanus C. pontifex C. porteousi C. saltarius C. sericeus C. sociabilis C. steinbachi C. talarum C. torquatus C. tuconax C. tucumanus C. validus Octodontidae [Family] Aconaemys [Genus] A. fuscus [Species] A. sagei Octodon [Genus] O. bridgesi [Species] O. degus O. lunatus

Octodontomys [Genus] O. gliroides [Species] Octomys [Genus] O. mimax [Species] Spalacopus [Genus] S. cyanus [Species] Tympanoctomys [Genus] T. barrerae [Species] Abrocomidae [Family] Abrocoma [Genus] A. bennetti [Species] A. boliviensis A. cinerea Echimyidae [Family] Boromys [Genus] B. offella [Species] B. torrei Brotomys [Genus] B. contractus [Species] B. voratus Carterodon [Genus] C. sulcidens [Species] Clyomys [Genus] C. bishopi [Species] C. laticeps Chaetomys [Genus] C. subspinosus [Species] Dactylomys [Genus] D. boliviensis [Species] D. dactylinus D. peruanus Diplomys [Genus] D. caniceps [Species] D. labilis D. rufodorsalis Echimys [Genus] E. blainvillei [Species] E. braziliensis E. chrysurus E. dasythrix E. grandis E. lamarum E. macrurus E. nigrispinus E. pictus E. rhipidurus E. saturnus E. semivillosus E. thomasi E. unicolor *Euryzygomatomys* [Genus] E. spinosus [Species] Heteropsomys [Genus] H. antillensis [Species] H. insulans Hoplomys [Genus] H. gymnurus [Species] Isothrix [Genus] I. bistriata [Species]

I. pagurus Kannabateomys [Genus] K. amblyonyx [Species] Lonchothrix [Genus] L. emiliae [Species] Makalata [Genus] M. armata [Species] Mesomys [Genus] M. didelphoides [Species] M. hispidus M. leniceps M. obscurus M. stimulax Olallamys [Genus] O. albicauda [Species] O. edax Proechimys [Genus] P. albispinus [Species] P. amphichoricus P. bolivianus P. brevicauda P. canicollis P. cayennensis P. chrysaeolus P. cuvieri P. decumanus P. dimidiatus P. goeldii P. gorgonae P. guairae P. gularis P. hendeei P. hoplomyoides P. iheringi P. longicaudatus P. magdalenae P. mincae P. myosuros P. oconnelli P. oris P. poliopus P. quadruplicatus P. semispinosus P. setosus P. simonsi P. steerei P. trinitatis P. urichi P. warreni Puertoricomys [Genus] P. corozalus [Species] Thrichomys [Genus] T. apereoides [Species] Capromyidae [Family] Capromys [Genus] C. pilorides [Species] Geocapromys [Genus] G. brownii [Species] G. thoracatus Hexolobodon [Genus]

H. phenax [Species] Isolobodon [Genus] I. montanus [Species] I. portoricensis Mesocapromys [Genus] M. angelcabrerai [Species] M. auritus M. nanus M. sanfelipensis Mysateles [Genus] M. garridoi [Species] M. gundlachi M. melanurus M. meridionalis M. prehensilis Plagiodontia [Genus] P. aedium [Species] P. araeum P. ipnaeum Rhizoplagiodontia [Genus] R. lemkei [Species] Heptaxodontidae [Family] Amblyrhiza [Genus] A. inundata [Species] Clidomys [Genus] C. osborni [Species] C. parvus Elasmodontomys [Genus] E. obliquus [Species] Quemisia [Genus] Quemisia gravis [Species] Myocastoridae [Family] Myocastor [Genus] M. coypus [Species]

Lagomorpha [Order]

Ochotonidae [Family] Ochotona [Genus] O. alpina [Species] O. cansus O. collaris O. curzoniae O. dauurica O. erythrotis O. forresti O. gaoligongensis O. gloveri O. himalayana O. hyperborea O. iliensis O. koslowi O. ladacensis O. macrotis O. muliensis O. nubrica O. pallasi O. princeps O. pusilla O. roylei

O. rufescens O. rutila O. thibetana O. thomasi Prolagus [Genus] P. sardus [Species] Leporidae [Family] Brachylagus [Genus] B. idahoensis [Species] Bunolagus [Genus] B. monticularis [Species] Caprolagus [Genus] C. hispidus [Species] Lepus [Genus] L. alleni [Species] L. americanus L. arcticus L. brachyurus L. californicus L. callotis L. capensis L. castroviejoi L. comus L. coreanus L. corsicanus L. europaeus L. fagani L. flavigularis L. granatensis L. hainanus L. insularis

L. mandshuricus L. nigricollis L. oiostolus L. othus L. pequensis L. saxatilis L. sinensis L. starcki L. timidus L. tolai L. townsendii L. victoriae L. yarkandensis Nesolagus [Genus] N. netscheri [Species] Oryctolagus [Genus] O. cuniculus [Species] Pentalagus [Genus] P. furnessi [Species] Poelagus [Genus] P. marjorita [Species] Pronolagus [Genus] P. crassicaudatus [Species] P. randensis P. rupestris Romerolagus [Genus] R. diazi [Species] Sylvilagus [Genus] S. aquaticus [Species] S. audubonii S. bachmani S. brasiliensis

S. cunicularius S. dicei S. floridanus S. graysoni S. insonus S. mansuetus S. nuttallii S. palustris S. transitionalis

Macroscelidea [Order]

Macroscelididae [Family] Elephantulus [Genus] E. brachyrhynchus [Species] E. edwardii E. fuscipes E. fuscus E. intufi E. myurus E. revoili E. rozeti E. rufescens E. rupestris Macroscelides [Genus] M. proboscideus [Species] Petrodromus [Genus] P. tetradactylus [Species] Rhynchocyon [Genus] R. chrysopygus [Species] R. cirnei R. petersi

• • • • •

A brief geologic history of animal life

A note about geologic time scales: A cursory look will reveal that the timing of various geological periods differs among textbooks. Is one right and the others wrong? Not necessarily. Scientists use different methods to estimate geological time—methods with a precision sometimes measured in tens of millions of years. There is, however, a general agreement on the magnitude and relative timing associated with modern time scales. The closer in geological time one comes to the present, the more accurate science can be—and sometimes the more disagreement there seems to be. The following account was compiled using the more widely accepted boundaries from a diverse selection of reputable scientific resources.

Era	Period	Epoch	Dates	Life forms
Proterozoic			2,500-544 mya*	First single-celled organisms, simple plants, and invertebrates (such as algae, amoebas, and jellyfish)
Paleozoic	Cambrian		544-490 mya	First crustaceans, mollusks, sponges, nautiloids, and annelids (worms)
	Ordovician		490-438 mya	Trilobites dominant. Also first fungi, jawless vertebrates, starfishes, sea scorpions, and urchins
	Silurian		438-408 mya	First terrestrial plants, sharks, and bony fishes
	Devonian		408-360 mya	First insects, arachnids (scorpions), and tetrapods
	Carboniferous	Mississippian	360-325 mya	Amphibians abundant. Also first spiders, land snails
		Pennsylvanian	325-286 mya	First reptiles and synapsids
	Permian		286-248 mya	Reptiles abundant. Extinction of trilobytes. Most modern insect orders
Mesozoic	Triassic		248-205 mya	Diversification of reptiles: turtles, crocodiles, therapsids (mammal-like reptiles), first dinosaurs, first flies
	Jurassic		205-145 mya	Insects abundant, dinosaurs dominant in later stage. First mammals, lizards frogs, and birds
	Cretaceous		145-65 mya	First snakes and modern fish. Extinction of dinosaurs and ammonites, rise and fall of toothed birds
Cenozoic	Tertiary	Paleocene	65-55.5 mya	Diversification of mammals
		Eocene	55.5-33.7 mya	First horses, whales, monkeys, and leafminer insects
		Oligocene	33.7-23.8 mya	Diversification of birds. First anthropoids (higher primates)
		Miocene	23.8-5.6 mya	First hominids
		Pliocene	5.6-1.8 mya	First australopithecines
	Quaternary	Pleistocene	1.8 mya-8,000 ya	Mammoths, mastodons, and Neanderthals
		Holocene	8,000 ya-present	First modern humans

*Millions of years ago (mya)