

# ENCYCLOPEDIA OF ADDICTIONS

Volume 1 A–N

Kathryn H. Hollen



### Library of Congress Cataloging-in-Publication Data

Hollen, Kathryn H.

Encyclopedia of addictions / Kathryn H. Hollen.

p.; cm.

Includes bibliographical references and index.

ISBN 978-0-313-34737-5 (set: alk. paper)—ISBN 978-0-313-34739-9

(vol. 1 : alk. paper)—ISBN 978-0-313-34741-2 (vol. 2 : alk. paper)

1. Substance abuse—Encyclopedias. 2. Compulsive behavior—Encyclopedias. I. Title.

[DNLM: 1. Behavior, Addictive—Encyclopedias—English. 2. Substance-Related

Disorders—Encyclopedias—English. WM 13 H737e 2009]

RC563.4.H65 2009

616.86003—dc22 2008034529

British Library Cataloguing in Publication Data is available.

Copyright © 2009 by Greenwood Publishing Group

All rights reserved. No portion of this book may be reproduced, by any process or technique, without the express written consent of the publisher.

Library of Congress Catalog Card Number: 2008034529

ISBN: 978-0-313-34737-5 (set) ISBN: 978-0-313-34739-9 (vol. 1) ISBN: 978-0-313-34741-2 (vol. 2)

First published in 2009

Greenwood Press, 88 Post Road West, Westport, CT 06881 An imprint of Greenwood Publishing Group, Inc. www.greenwood.com

Printed in the United States of America



The paper used in this book complies with the Permanent Paper Standard issued by the National Information Standards Organization (Z39.48-1984).

10 9 8 7 6 5 4 3 2 1





# Contents

List of Entries	ix
Guide to Related Topics	xii
Preface	xvi
Acknowledgments	xx
The Encyclopedia	1
Appendices	403
Bibliography	553
Index	559



# LIST OF ENTRIES

Abuse Acetaldehyde

Addiction

Addiction Liability Addiction Medications Addiction Medicine Addictive Personality

Agonists

Alcoholics Anonymous

Alcoholism

Alternative Addiction Treatment

Amphetamines Anabolic Steroids Anhedonia Anorexia Nervosa Antagonists Anxiety Disorders Anxiolytics Barbiturates

Begleiter, Henri Behavioral Addictions Behavioral Sensitization

Benzodiazepines Bidis and Kreteks

Binge and Heavy Drinking

Blum, Kenneth Brain and Addiction Bulimia Nervosa

Buprenorphine (Buprenex, Suboxone,

Subutex) Butorphanol Caffeine Addiction Cannabis

Carpenter, Karen Chloral Hydrate

Cigarettes Cigars

Cocaine and Crack Cocaine Anonymous

Codeine Codependency

Compulsions and Impulses Compulsive Computer Use Compulsive Eaters Anonymous Compulsive Shopping or Spending

Conditioning Conduct Disorders

Controlled Substances Act (CSA) Costs of Drug Abuse and Addiction

Craving

CREB (cAMP Response Element-Binding)

Protein

Cross-Addiction and Cross-Tolerance

Cybersex Addiction Decriminalization Delta FosB Denial Dependence Depressants

Dextroamphetamine (Dexedrine) Dextromethorphan (DXM) Dextropropoxyphene (Darvon and

Darvocet)

Designer Drugs

Diagnostic and Statistical Manual of Mental Levo-alpha-acetyl-methadol (LAAM)

Disorders Long-Term Potentiation

Disease Model of Addiction Lysergic Acid Diethylamide (LSD)

Drug Administration

Drug Classes

Marijuana

Drug Interactions

Drug Nomenclature

Mental Disorders

Mental Disorders

Drug Screening/Testing Meperidine
Drugged Driving Meprobamate
Dual Diagnosis Mescaline

Eating Disorders Mesolimbic Dopamine System

Ecstasy (MDMA) Methadone

Ephedrine and Pseudoephedrine

Exercise Addiction

Famous Addicts

Fentanyl

Flashbacks

Flunitrazepam (Rohypnol)

Methamphetamine

Methamphetamine

Methylphenidate

Mini Cigars

Minnesota Model

Monitoring the Future

Food Addiction and Obesity Morphine

Ford, Betty Nation, Carrie Amelia
Gamblers Anonymous Neuroadaptation
Gamma Hydroxybutyric Acid (GHB) Neurotransmitters

Gateway Drugs Nicotine

Genetics of Addiction Obsessive-Compulsive Disorder (OCD)

Ghutka Online Gaming
Hallucinogens Opiates
Hangovers Opium
Hard Drugs vs. Soft Drugs Oxycodone
Hard Liquor vs. Soft Liquor Oxymorphone
Hash (Hashish) and Hashish Oil Paraphernalia

Hemp Paraphilias
Heroin Pathological Gambling Disorder

Hookah Peele, Stanton
Hydrocodone Pentazocine

Hydromorphone Phencyclidine (PCP)
Hypersexuality Pipe Smoking
Ibogaine Pornography

Impulse Control Disorders (ICDs)

Pornography Addiction
Predatory Drugs

Insurance Coverage and Addiction
Intermittent Explosive Disorder
Intervention

Prescription Drugs
Presynaptic Cell
Prevention

Intoxication Problem Drinking
Jellinek, Elvin Morton Prohibition
Jung, Carl Prometa

Ketamine Pseudoaddiction
Khat Psilocybin and Psilocin

Kleptomania Pyromania

Recovery

Relationship Addiction Reward Deficiency Syndrome

Rush, Benjamin Secondhand Smoke Self-Injury, Self-Mutilation

Serenity Prayer Sexual Addiction

Sexual Compulsives Anonymous

Shisha

Silkworth, William D.

Smith, Robert Holbrook ("Dr. Bob")

Smokeless Tobacco

Snus Stimulants

Substance Addiction

Synanon

Television Addiction Tiebout, Harry

Tobacco Tolerance Tramadol Treatment Trichotillomania

Twelve-Step Programs

Volkow, Nora War on Drugs

Wilson, William G. ("Bill W.")

Withdrawal

Women, Pregnancy, and Drugs Work Addiction ("Workaholism")



# Guide to Related Topics

## Abused and Addictive Drugs

Amphetamines Anabolic Steroids Anxiolytics

Barbiturates Benzodiazepines Bidis and Kreteks Butorphanol

Cannabis
Chloral Hydrate
Cigarettes
Cigars

Cocaine and Crack

Codeine Depressants Designer Drugs

Dextroamphetamine (Dexedrine)
Dextromethorphan (DXM)
Dextropropoxyphene (Darvon and

Darvocet) Ecstasy (MDMA)

Ephedrine and Pseudoephedrine

Fentanyl

Flunitrazepam (Rohypnol)

Gamma Hydroxybutyric Acid (GHB)

Gateway Drugs Ghutka Hallucinogens

Hard Drugs vs. Soft Drugs

Hard Liquor vs. Soft Liquor Hash (Hashish) and Hashish Oil Hydrocodone Hydromorphone

Ibogaine Inhalants Ketamine Khat

Hemp

Heroin

Levo-alpha-acetyl-methadol (LAAM) Lysergic Acid Diethylamide (LSD)

Marijuana Meperidine Meprobamate Mescaline Methadone

Methamphetamine Methcathinone Methylphenidate Mini Cigars Morphine Nicotine Opiates Opium Oxycodone Oxymorphone Pentazocine

Phencyclidine (PCP)
Prescription Drugs
Psilocybin and Psilocin

Shisha

Smokeless Tobacco

Snus

Stimulants

Substance Addiction

Tobacco Tramadol

## Addiction and Society

Addiction

Behavioral Addictions

Costs of Drug Abuse and Addiction

Drug Administration Drug Nomenclature Drug Screening/Testing Drugged Driving Gateway Drugs

Hemp Hookah

Insurance Coverage and Addiction

Monitoring the Future

Paraphernalia
Pornography
Predatory Drugs
Prevention
Prohibition
Pseudoaddiction
Secondhand Smoke
Substance Addiction
War on Drugs

Women, Pregnancy, and Drugs

# Biology and Chemistry of Addiction

Acetaldehyde Agonists Anhedonia Antagonists

Behavioral Sensitization Brain and Addiction Conditioning

Craving CREB (cAMP Response Element-Binding)

Protein

Cross-Addiction and Cross-Tolerance

Delta FosB Drug Classes Drug Interactions Drug Nomenclature Genetics of Addiction Long-Term Potentiation Mesolimbic Dopamine System

Neuroadaptation Neurotransmitters Presynaptic Cell Tolerance Withdrawal

# Compulsive, Impulsive, and Addictive Behaviors

Alcoholism Anorexia Nervosa Behavioral Addictions Binge and Heavy Drinking

Bulimia Nervosa Caffeine Addiction Codependency

Compulsions and Impulses Compulsive Computer Use Compulsive Shopping or Spending

Compansive Shopping of

Cybersex Addiction

Denial
Dependence
Drug Administration
Eating Disorders
Exercise Addiction

Food Addiction and Obesity

Hypersexuality

Impulse Control Disorders (ICDs)
Intermittent Explosive Disorder

Kleptomania

Obsessive-Compulsive Disorder (OCD)

Online Gaming Paraphilias

Pathological Gambling Disorder

Pipe Smoking

Pornography Addiction Problem Drinking

Pyromania

Relationship Addiction Self-Injury, Self-Mutilation

Sexual Addiction Substance Addiction Television Addiction Trichotillomania

Work Addiction ("Workaholism")

## Contributory Causes and Diagnosis

Abuse Addiction

Addiction Liability Addictive Personality Anxiety Disorders Conduct Disorders

Diagnostic and Statistical Manual of

Mental Disorders
Disease Model of Addiction

Dual Diagnosis Mental Disorders

## Effects of Drug Use

Addiction Alcoholism Anhedonia

Behavioral Sensitization

Craving Denial Flashbacks Hangovers Intoxication

Long-Term Potentiation Reward Deficiency Syndrome

#### Individuals

Begleiter, Henri Blum, Kenneth Carpenter, Karen Famous Addicts Ford, Betty

Jellinek, Elvin Morton

Jung, Carl Mann, Marty

Nation, Carrie Amelia

Peele, Stanton Rush, Benjamin Silkworth, William D.

Smith, Robert Holbrook ("Dr. Bob")

Tiebout, Harry Volkow, Nora

Wilson, William G. ("Bill W.")

# Regulation of Drugs

Controlled Substances Act (CSA)

Decriminalization
Drug Screening/Testing
Prohibition

Prohibition War on Drugs

# **Treating Addiction**

Addiction Medications Addiction Medicine Alcoholics Anonymous

Alternative Addiction Treatment Buprenorphine (Buprenex, Suboxone,

Subutex)

Cocaine Anonymous

Compulsive Eaters Anonymous

Gamblers Anonymous

Ibogaine Intervention Medical Marijuana Methadone Minnesota Model

Prometa Recovery Serenity Prayer

Sexual Compulsives Anonymous

Synanon Treatment

Twelve-Step Programs



# Preface

How can I explain that obsession . . . the desperate hunger, the consuming thirst, the unbearable craving, the furious yearning, the excruciating need that . . . overrides the need for food, for water, for sleep, for love.

-William Cope Moyers

Broken: The Story of Addiction and Redemption

Over 22 million Americans abuse or are addicted to drugs—3.2 million abuse both alcohol and illicit drugs, 3.8 million abuse illicit drugs but not alcohol, and 15.6 million abuse alcohol but not illicit drugs. At least 70 million Americans are addicted to nicotine. Somewhere between 8 and 38 million Americans are believed to suffer from impulse control disorders, otherwise known as "behavioral addictions," like pathological gambling and compulsive shopping. Although eating disorders are not included in these figures, they are sometimes considered behavioral addictions and afflict another 8 million Americans. Direct and indirect costs of drug use alone to U.S. society are over \$500 billion per year, with illicit drugs draining the nation's economy by an estimated \$181 billion, alcohol by \$185 billion, and nicotine-associated expenditures by \$157 billion. The costs to individual families in terms of human suffering and tragedy are incalculable. Moreover, the federal government's Substance Abuse and Mental Health Services Administration (SAMHSA) estimates that only a small percentage of those needing treatment ever receive it.

Although not everyone who abuses drugs is an addict, abuse is a precursor to addiction, and part of the obligation of this encyclopedia is to make a clear distinction between the two. In language targeted to the nonscientific general reader, these volumes define addiction based on criteria laid out by the American Psychiatric Association (APA) in its *Diagnostic and Statistical Manual of Mental Disorders (DSM)*, the authoritative reference used by mental health professionals in the United States to identify and diagnose mental illness. In most respects, the *DSM*'s criteria mirror those found in the World Health Organization's *International Statistical Classification of Diseases (ICD)*, a worldwide standard.

From alcoholism to pathological gambling to dependence on illicit or prescription drugs, the encyclopedia contains approximately 200 text entries that discuss symptoms, causes, prevalence, prevention, and treatment as well as associated terms such as compulsion, tolerance, denial, and withdrawal. It explains why the current edition of the *DSM* uses the

term "dependence" instead of "addiction" and why the APA seems likely to revert to the use of "addiction" in the upcoming fifth edition due for publication in 2012. In most cases, standard *DSM* diagnostic criteria are included as well as self-assessment questionnaires that, while not intended to be diagnostic, can help readers determine if their drug use or behavior is veering into dangerous territory. Also included are frequently asked questions, lists of facts, statistics, or a combination of these to give readers a comprehensive overview of the individual addiction. Many entries include lists of publications or Web sites for further reading.

Approximately 200 more entries cross-reference addictive drugs and medications by both generic and trade names, and Appendix B contains an index of street names by which many of the drugs are also known. For example, the encyclopedia entries for OxyContin and Percocet refer the reader to the entry for the generic drug oxycodone, where the full discussion of the opiate can be found, and Appendix B shows that common slang terms for the drug include "blue babies," "hillbilly heroin," or "killer." The cross-referencing entries for pharmaceuticals direct the reader to the "Addiction Medications" entry, where the medications are categorized by type, or to Appendix B, where their therapeutic potential as anxiolytics, agonists, antagonists, or preventive vaccines is explained more fully.

Hundreds of psychoactive substances are subject to abuse, and new ones, both legal and illegal, are being produced every day. In some cases varying from one another by as little as a single molecule, each of these substances—based on its chemical makeup and effect on the brain and body—falls into one of seven specific categories. Because some of these, such as ordinary household chemicals that users sniff or "huff," do not have individual entries, they have been addressed in the context of their overall category—in this case, "Inhalants."

In addition to those entries focusing specifically on drugs, behavioral compulsions, and the mental disorders like anxiety and depression that frequently co-occur with addiction, the encyclopedia includes biographies of pioneers in the field such as Bill Wilson, the founder of Alcoholics Anonymous (AA), and Benjamin Rush, an 18th-century physician who first pronounced alcoholism a disease. It also explores the science of addiction within the limits of current understanding. Including basic brain anatomy and neurotransmitter function, the text and accompanying illustrations show how the brain's chemical messengers operate to influence feelings, sensations, and behavior. It identifies the likely seat of addiction as the mesolimbic dopamine system (MDS), the so-called reward circuitry that produces pleasure when an organism engages in activities that support survival—such as eating or having sex. These pursuits stimulate an outpouring of dopamine and other neurotransmitters that program the brain to seek the life-sustaining stimuli again and again, thus ensuring that the species survives and reproduces itself. Psychoactive drugs overwhelm the reward pathway, triggering a euphoric reaction commonly referred to as a "high" or "rush" that is far more intense than the pleasure produced by natural stimuli. In the classic model of addiction, this phenomenon hijacks the brain by teaching it to prefer the drug-induced rewards, and as the brain adapts to the increased stimuli by reducing its own production of feel-good neurotransmitters, the addict requires more of the drug to produce the desired effect. As this neuroadaptation evolves, the addict begins to need the drug to feel normal, compelling him to engage in increasingly dangerous drug-seeking and drug-using behavior. Scientists believe this explains in large part how addicts come to neglect their responsibilities or their families, and how many reach the point of rejecting food or sleep in their desperate, single-minded pursuit of drugs.

The fierce debate about whether addiction is a disease or a choice is ongoing, having serious implications for prevention and treatment. The encyclopedia discusses the disease

and choice models from both current and historical perspectives and addresses related public health issues. Although there seems to be consensus that genetics plays as strong a role as environment in the development of addiction, at this juncture opinions begin to diverge. Proponents of the disease model, including the Director of the National Institute on Drug Abuse and many other prominent experts, believe that some people are so susceptible to the neurological effects of even casual drug use that they become physiologically unable to control subsequent use. This is especially true in adolescents; even young people with no genetic predisposition are exquisitely vulnerable to drug-induced neurological remodeling because their brain circuitry is still under development. Yet critics of the disease model contend that, no matter how profoundly drugs affect the brain, addicts consciously choose to use the substances and that, with appropriate behavioral modifications, they can learn to use them moderately or not at all. This philosophy underlies many treatment approaches that stress short-term behavioral therapy instead of the "Minnesota model" of rehabilitation typified by many 28-day residential programs. Regardless of what experts call it or how they treat it, they agree that addiction has a devastating impact on brain development, personality, and overall mental health.

Since illicit drugs are subject to federal regulatory controls, some of them severe, Appendix A explains the U.S. Drug Enforcement Administration's Controlled Substances Act that groups drugs by schedules depending on their effect on the user. It itemizes penalties for the possession or use of the scheduled drugs and many of the chemicals that are used in their manufacture.

Appendix B is a Drug Index that shows how drugs of abuse are grouped into categories, provides an in-depth explanation of how various medications treat addiction, and lists the generic and trade names as well as the street and traditional names of many abused drugs.

In the case of marijuana—which is illegal under federal law—a wide variety of state laws impose penalties ranging from mild to severe for its use, possession, or distribution. Appendix C has been included to provide a comprehensive breakdown of these state laws as they appeared on the legislative books in the spring of 2008.

Several agencies of the U.S. government collaborate to accumulate detailed data on substance use, particularly among America's youth. They track much more than the number of people who use a specific substance; they also evaluate data such as age at first use, gender differences, ethnic breakdowns, geographic trends, and the degree to which prevention strategies or perceptions of risk affect use. Although specific entries such as "alcoholism" or "eating disorders" include relevant statistical information, more comprehensive information can be found in Appendix D. As SAMHSA obtains more current information, it will be updated on the agency's Web site at http://www.oas.samhsa.gov.

Because much of the statistical data and scientific research cited in the encyclopedia was obtained from agencies of the federal government, which uses acronyms widely, a list of these has been provided in Appendix E along with other abbreviations that appear throughout. Examples of these include the National Institute on Drug Abuse (NIDA), Centers for Disease Control and Prevention (CDC), and AA.

Avoiding drug use during adolescence and young adulthood seems to be key to preventing substance addiction, even if the person experiments with highly addictive drugs later in life. Compelling evidence suggests that individuals who reject drugs during crucial developmental years are protected in two ways. First, they are more likely to develop healthy coping skills rather than depending on drugs to balance mood and emotions; second,

their fully developed brains are not as vulnerable to the structural changes that underlie abuse and addiction. To address critical prevention measures, the NIDA has prepared a guide to prevention programs for youth that can be found on its web site. Examples of some of these programs are shown in Appendix F.

Appendix G contains comprehensive lists of groups and organizations to which readers may turn for assistance or further information. A bibliography of sources and a general subject index appear at the back of the encyclopedia.

# ACKNOWLEDGMENTS

Writing this encyclopedia would not have been possible without the help of my husband, Brian. Not only was he a first-rate research and editorial assistant but he also produced the illustrations, graphics, and figures while juggling his many other business-related duties. Even more crucial was his support at home where he good-naturedly served as housekeeper, chef, and errand person so I could concentrate fully on the task at hand. Giving up numerous social and leisure activities while tolerating my intense preoccupation cannot have been easy for him, but he never complained and somehow managed to stay cheerful throughout. I am completely indebted to him.

I want to thank my family and friends for their patience during the past months, and my sisters, Jean and Martha, for their intellectual interest in my work, which has benefited from their comments and questions. I am very grateful to Mary Gustafson for the generous care and affection she showered on Jodie when I could not, and to Ben Goldberg, who regularly supplied me with organic chocolate "incentive" and always managed to make me laugh. Debby Adams at Greenwood Press also deserves my appreciation for the considerable effort she put forth to make this project feasible.

Finally, I owe a very special thanks to Lily and Jodie, who preserved my sanity simply by being themselves.



A

**Abuse** The terminology of drug use can be confusing. Although the word *abuse* is sometimes used interchangeably with *addiction*, and indeed there are significant similarities, critical distinctions must be made. According to the American Psychiatric Association, both involve a dysfunctional pattern of substance use that leads to impairment or distress manifested by intermittent failure to fulfill responsibilities at work or school; dangerous behavior while under the influence, such as driving a car; and negative consequences of continued use of the drug(s), such as legal or personal problems. What distinguishes addiction from abuse is the addict's lack of control over the frequency or amount of use, preoccupation with using, the development of tolerance to the substance, and the presence of withdrawal symptoms if the substance is discontinued. Though a hangover is in itself not a sign of alcoholism, frequent hangovers or a history of hangovers due to excessive drinking are strongly suggestive of addiction. The former director of the National Institute on Drug Abuse, Alan Leshner, has stated that, unlike abuse, addiction has moved the addict out of the realm of having free choice as his or her use of the substance has become compulsive.

Biological, genetic, and environmental factors influence an individual's vulnerability to addiction, just as the **addiction liability** of the substance in question affects the individual's response. Although many people can abuse substances for years without crossing over the line that separates abuse from addiction, **cocaine** and **heroin**, which are highly addictive, are more likely to addict someone than **marijuana**. Although these variables make it impossible to predict who will become addicted and who will not, there is no question that continued use heightens risk.

## Further Reading

American Psychiatric Association. *Diagnostic and Statistical Manual of Mental Disorders*, 4th Edition, Text Revision. Washington, DC: American Psychiatric Association, 2000.

Erickson, Carlton K. The Science of Addiction: From Neurobiology to Ttreatment. New York: Norton, 2007.

Hoffman, John, and Froemke, Susan, eds. Addiction: Why Can't They Just Stop? New York: Rodale, 2007.

**Acetaldehyde** Acetaldehyde is the byproduct of oxidation that takes place in the liver as it metabolizes the ethyl alcohol consumed in an alcoholic beverage. If acetaldehyde is allowed

to build up in the body, it can provoke toxic reactions, but the liver, under normal circumstances, breaks it down immediately into harmless substances. However, in certain Asian populations whose genetic heritage leaves them lacking appropriate enzymes, acetal-dehyde builds up in their bodies to produce extreme discomfort—rapid flushing, dizziness, nausea, and vomiting. To produce the same effect in alcoholics to discourage them from drinking, a drug called Antabuse (disulfiram) that blocks their enzymes from processing acetaldehyde is often prescribed. As long as an alcoholic takes the prescribed dose of Antabuse, he or she will become violently ill if he or she drinks. The medication is a powerful motivator to abstain from alcohol, but compliance in taking it can be a problem.

In recent decades, some researchers have presented evidence that alcoholics are born with a metabolic quirk that causes them to process acetaldehyde differently. Unlike Asian populations that inherit a protective acetaldehyde-related gene, alcoholics inherit a variant that triggers addictive drug-seeking behavior in the **brain**. In such people, according to this theory, acetaldehyde stimulates an overabundance of chemicals called tetrahydroiso-quinolines, or TIQs (also, THIQs). These are considered addictive in themselves because they interact with other **neurotransmitters** to impart a high level of stimulation to the reward pathway. This produces pleasurable feelings that compel the alcoholic to drink excessively to recapture them. Although not disproved, this theory has fallen into disfavor among many experts and has been replaced in recent years by research clarifying other mechanisms by which drugs and neurotransmitters affect the brain.

Acetylcholine. See Neurotransmitters.

Acomplia. See Medical Marijuana.

Actiq. See Fentanyl.

Adderall. See Dextroamphetamine.

Addiction Addiction is a complex disorder whose principal diagnostic feature is a repeated compulsion to take a certain substance or indulge in a certain behavior despite negative consequences. As an addicted person increasingly begins to rely on the object of addiction for physical or emotional gratification, he or she tends to neglect other, healthier aspects of life. It is generally agreed that there are two types of addiction: physical, when people become addicted to substances like drugs or alcohol, and psychological or behavioral, when people become addicted to activities like gambling or shopping. A behavioral addiction may also be called a "process" addiction. Although there is some disagreement over whether behaviors can be addictions in the same sense that drugs can be—some prefer to call such behaviors impulse control disorders or obsessive-compulsive disorders—the addict's need to indulge in them despite adverse consequences has led to their popular identification as addictions.

Both types of addiction initially provide some sort of pleasure, excitement, or gratification—often a combination of these. Addictions may range from mild to severe in degree; mildly addicted people may respond quickly to **treatment** and have relatively little difficulty refraining from the substance or behavior, whereas severely addicted people may be unable to recover.

Scientific advances over the past 30 to 40 years have revealed that addiction is based on neurochemical changes that take over or hijack a critical chemical pathway in the

**mesolimbic dopamine system** of the **brain**. Known as the reward pathway, this area is programmed to respond to certain stimuli such as food or sex with feel-good **neurotransmitters**, primarily dopamine. Scientists believe that the pleasure these stimuli produce is how organisms learn to repeat behaviors important for survival, such as eating and reproduction. In the case of addictive substances, however, this mechanism can backfire.

When someone ingests an addictive drug or engages in addictive behavior, the affected neurons are overstimulated to produce an excess of dopamine that the brain perceives as a significantly more pleasurable experience than that provided by life's natural rewards. With repeated exposure to the psychoactive stimulus, the brain compensates by reducing its neurotransmitter output and producing fewer cellular receptors to receive and transmit dopamine along the reward pathway. As **tolerance** develops, the individual begins to require more of the drug stimulus to achieve the initial effect. Eventually, his or her use or behavior takes on a compulsive quality as the individual finds him- or herself compelled to indulge more frequently—not to feel good but to avoid feeling bad. In spite of this, the person is likely to deny the problem and claim that usage or behavior falls within normal boundaries. A clear indication that the individual's judgment is impaired, this **denial** becomes a nearly automatic reflex with which one justifies pathological use or behavior. If the person is unable to indulge, he or she may undergo **withdrawal**, the physical and psychological distress that arises as the brain attempts to adjust to the absence of drugs.

Although behavioral addictions generally do not produce the more severe physical manifestations of withdrawal sometimes seen in **substance addictions**, individuals suffering from them may experience a certain level of agitation, restlessness, and depression if they cannot satisfy their need. Many drugs, such as certain antidepressants, cause physical **dependence** in the sense that they rebalance the brain's neurotransmitters, and their abrupt withdrawal can lead to distressing symptoms, but these drugs are not addictive because they do not trigger compulsive use and loss of control.

#### What Is Addiction?

A consensus exists among most scientists that addiction is the process during which the brain's neural pathways—primarily in the mesolimbic dopamine system—are hijacked by the artificial reward of drugs. It is not clear how certain combinations of genetic, biological, and environmental factors allow this to happen in some people and not others; what is known is that, for many, a drug-induced release of dopamine and other neurotransmitters overrides the brain's response to normal rewards that support survival, such as food or sex. This reaction leads to changes in the actual structure of axons and dendrites and alters synapse formation, a dysregulation that begins to affect the addicts' behavior outside of their conscious awareness. Although it is not completely understood how this physiological remodeling occurs, the distorted neurochemical messages it transmits affect learning, motivation, and memory. In time, addicts no longer respond to the drug with the same pleasure but find, instead, that they require the drug to feel normal. As their ability to enjoy other pleasures decreases and their need for the drug increases, many addicts gradually cease to care about families, homes, work, school, or health in their single-minded pursuit of the drug.

Indulging in addictive substances or behaviors does not have to occur on a daily basis for addiction to exist; weekend drinkers or those who go on monthly binges with days of remission between episodes can be addicted, just as heavy drinkers who have several

cocktails every night for years are not necessarily addicted if their drinking does not produce negative consequences and if they are able to stop without difficulty.

Recent research on mice has revealed that dopamine-releasing cells in the brain seem to learn and remember their hypersecretion of dopamine in response to addictive drugs. Called **long-term potentiation**, this cellular memory remains active for some time and may be part of the basis for **craving**. Researchers also made the intriguing discovery that although psychoactive *nonaddictive* drugs like antidepressants do not potentiate the cells in the same way, acute stress does. Although stress does not cause addiction, this finding raises questions about how the relationship of drug exposure and stress could affect the brain's chemical threshold for prolonged potentiation and increased vulnerability to addiction. It may also help explain why stress is one of the most powerful threats to abstinence and **recovery**.

The American Psychiatric Association (APA), in its *Diagnostic and Statistical Manual of Mental Disorders* (*DSM*) published in 2000, presents criteria widely used by mental health experts to diagnose addiction and distinguish it from **abuse**. Although the *DSM* uses the term *dependence* in an effort to remove the stigma associated with the word *addiction*, this practice has led to considerable confusion, and increasing pressure is on APA editors to revert to the term addiction in the next edition of the *DSM*. Some experts, however, insist that addiction is a vague, clinically inaccurate term that does not properly distinguish between the medical disease that true addiction represents and the overindulgence of drugs or other substances that represents abuse, not addiction. They believe that the term dependence remains appropriate, especially if clear distinctions are made between chemical

### Signs of Substance and Behavioral Addictions

- Anticipating the substance or behavior with increased excitement
- Feeling irritable or restless when prevented from indulging in the substance or behavior
- Devoting increasing amounts of time preparing for the substance use or activity or recovering from the effects
- Neglecting responsibilities at home, school, or work
- Indulging in the substance or behavior to manage emotions
- Thinking obsessively about the activity
- Seeking out the substance or activity despite the harm it causes (deterioration of health, complaints from family or coworkers)
- Denying the problem to self and to others despite its obvious negative effects
- Hiding the use or behavior from others
- Suffering blackouts—memory losses while under the influence or an inability when sober to remember behavior that occurred when under the influence
- Becoming depressed; often a contributory factor in the development of an addiction, depression is also a result
- Having a history of anxiety or other mental disorder, psychological or physical abuse, or low self esteem
- Experiencing some form of sexual dysfunction
- Feeling remorse or shame over use of substance(s) or activities associated with use

dependence and physical dependence. Despite this argument, there are indications that the APA will revert to addiction in the fifth edition of the *DSM* due to be published in 2012.

Evidence suggests that behavioral addictions tend to occur later in life but substance addictions usually have an earlier onset stemming from drug or alcohol use during adolescence. Some studies cite instant-onset addiction, when users report that their initial exposure makes them feel normal for the first time in their lives. Whether this phenomenon represents actual addiction or an unusual reaction to the drug is not yet clear. Late-onset addictions may occur in adulthood, although the National Institute on Drug Abuse (NIDA) reports that the likelihood of addiction is much greater among adolescents and very young adults due to the plasticity of their developing brains.

#### The Teen Brain on Drugs

According to the National Institute of Mental Health and other scientists studying the impact that drug abuse has on the brain, adolescents are more vulnerable than adults to the deleterious effects of drugs for three reasons: drugs increase the likelihood of risky behavior; they prime vulnerable areas of the brain for the development of addiction; and, in the long term, they can permanently impair mental capacity.

Once a child reaches puberty, the brain begins to thin out excessive brain-cell connections made when the child was younger and the brain was growing at a rapid rate. This thinning-out process also helps build longer chains of neural networks that are required for the more critical analytical thinking that adults require throughout their lives. The pruning can be likened to how a gardener trims out a bush to remove weaker, ineffective branches to allow the stronger limbs to develop fully so the bush will thrive. A similar process in the brain of someone roughly 11 to 25 years old represents a crucial stage of neurological development.

The final area of the brain to mature is the prefrontal cortex, where higher cognitive functions and judgment reside. With so many structures in the teenage brain set to "accelerate" mode, the inhibitory reasoning part of the prefrontal cortex might not engage well enough to adequately guide behavior. Even in their late teens, adolescents are more impulsive, aggressive, and likely to engage in novel or risky activities than people in their mid to late 20s. By the time adolescents outgrow their impulsive youth and more reckless behavior, it may be too late to reverse addictive patterns already laid down in the brain or to undo permanent damage to cognitive abilities.

Addictions for the most part are chronic, progressive, and highly destructive. Long-term drug users develop physical health problems, and interpersonal, social, and occupational relationships break down as well. The ingredients in some drugs that cut or alter the substance can be toxic; snorting—inhaling powdered forms of a drug—can erode nasal tissues; **stimulants** can cause heart attacks or respiratory arrest; and contaminated needles can transmit HIV and other serious diseases such as malaria, tetanus, blood poisoning, or deadly bacterial infections. Drugs can trigger aberrant or violent behavior, and accidents are common, particularly automobile accidents. About one-half of all highway fatalities involve alcohol alone.

Behavioral addictions such as **eating disorders** or **sexual addictions** that carry a risk of sexually transmitted diseases seriously compromise health. Others, such as pathological gambling, are devastating in other ways. Gambling addicts can squander a lifetime's accumulation

of assets as they chase the next win, neglecting eating, sleeping, families, school, and work as their lives unravel.

Although their addictive potential varies widely, legal and illegal addictive substances are generally considered to be narcotics, stimulants, **depressants**, *Cannabis*, **hallucinogens**, **inhalants**, **anabolic steroids**, **nicotine**, alcohol, and **caffeine**. Aside from their inherent chemical properties, factors that affect their addictive liability include the method of administration as well as the addict's genetic and environmental background. Addictive behaviors can arise from normal activities such as gambling, computer usage, sex, shopping and spending, and exercising, or from aberrant practices like **kleptomania** (stealing), **trichotillomania** (pulling out of one's hair), **self-injury** (cutting behaviors), and **pyromania** (starting fires).

# History of Addiction

The identification of certain activities as behavioral addictions is a comparatively recent event. Substance addiction has always been recognized, ever since humans began using mind-altering substances. In the 4th century B.C.E., Aristotle (384–322 B.C.E.) referred to drunkenness as an organic disorder, and discussions of **opium** addiction have appeared in medieval documents. Historical references to addiction focus on its negative aspects, although cultural attitudes about the more controlled use of some addictive drugs have been mixed. At one time, **cocaine**, **marijuana**, **methamphetamines**, and even opium were routinely prescribed for various conditions, and other drugs, such as peyote, are still in legal use among certain religious groups. Today, controlled substances such as **codeine** are prescribed for pain relief, and **Ecstasy** is being studied for the treatment of posttraumatic stress disorder.

Until the middle of the 20th century, addicts were usually shunned by the public or incarcerated in prisons or mental institutions. To some degree, modern attitudes have not changed: Many people avoid or ignore homeless addicts on the streets of U.S. cities. Others view addiction and the deterioration that accompanies it as behavioral aberrations that should be addressed with cognitive techniques administered through widely available social programs. Still others, increasing numbers of laypeople and professionals alike, have come to regard addiction as an illness. These differing attitudes are reflected in present-day disagreements over whether illegal drug use is best addressed with criminal, behavioral, or medical measures, or a combination of all three.

Since the 18th century, three models of addiction have emerged to explain the basis of addiction and to guide treatment strategies to address it: the moral model, the disease model, and the choice model. The disease model has received the most widespread acceptance in modern times, although many continue to support aspects of the moral and choice models.

In the United States, **Benjamin Rush** (1745–1813), a prominent physician, was the among the first to publicize the addictive potential of alcohol and to suggest that **alcoholism** was a disease, countering prevailing attitudes that drink was a nutritious tonic that promoted health. Although Rush did not necessarily favor abstinence, he suggested that excessive use of distilled spirits as opposed to beer and wine could lead to aggressive and immoral behaviors. The moral model of addiction arose partly out of this awareness, which posited that a robust sense of personal responsibility and devotion to spiritual matters were bulwarks against addiction. The underlying theme of the moral model was that the person who abused or was addicted to substances was a bad person deserving punishment. In the 1800s, the moral model helped drive the formation of early temperance societies that advocated abstinence and stigmatized those who were unable to adhere to their strict guidelines.

In 1825, the Reverend Lyman Beecher (1775-1863) of Litchfield, Connecticut, an early proponent of temperance, gave a sermon that bridged the gap between morality and medicine, linking the crime to the disease. In 1830, prominent physician Samuel Woodward (1787-1850) suggested that drunkards be housed in special asylums for treatment of their "physical disease." William Sweetser (1797-1875) argued in 1829 that intemperance affected all the organs of the body, and he was an early believer in the idea not only that alcoholism involved a physical craving that robbed the individual of choice but also that the disease was defined by the whole series of physical and social problems it produced. T. D. Crothers (1842-1918), an editor of the Journal of Inebriety published during the 1870s, argued that the disease presented itself in many manifestations that required highly individualized treatment to address one's "constitutional proclivity" toward excessive drug use. He claimed that inebriety was one of a family group of diseases, of which heredity was a prominent cause—although "bad surroundings" and "brain shocks" could be contributing factors. The American Association for the Study and Cure of Inebriety, an organization that pioneered in recognizing alcoholism as a disease, took a position very much in evidence today: that drunkenness was defined by a pathological need evolving primarily out of biological causes.

The work of these individuals and organizations helped drive the development of franchised chains of institutes claiming to cure addiction. The very cures they promulgated through their bottled medicines, however, often contained alcohol or opium. Moreover, cultural views of drug use and addiction developed racist overtones due to the influx of opium-using Chinese immigrants in the latter half of the 1800s; the U.S. practice of eating opium was considered a disease whereas the Chinese method of smoking it was labeled a vice, fueling rising public disagreement about the nature of all excessive drug use.

The moral model of alcoholism remained entrenched, however, despite the growing movement to define alcoholism as a disease. In 1874, one of the leaders of the Franklin Reformatory for Inebriates in Philadelphia renounced the disease concept and called drunkenness a habitual crime, suggesting that alcohol use was blasphemous. This same idea was earnestly promulgated by evangelical Christians who placed heavy emphasis on sin and vice as a cause of drunkenness.

By the beginning of the 1900s, the disease model was overshadowed once again by the belief that temperance was the best way to eliminate the evils of drugs and reform the people who used them. In 1914, society's efforts to marginalize "dope fiends" resulted in the Harrison Act, which brought narcotics under the control of physicians. In so doing, legislators unwittingly drove drug distribution underground and produced a criminal element more than happy to supply illegal drugs to a demanding public. Even though many physicians continued to support the **disease model of addiction**, suffering addicts were stigmatized with labels such as "carriers" that implied they were passing along dreaded contagion. **Prohibition**, a legislative act established with the 18th Amendment to the U.S. Constitution and in force by 1920, was based on the belief that total abstinence was the only way to deal with the corrupting influence of alcohol on society, and it banned alcohol entirely in the United States. Although Prohibition's failure led to its repeal in 1933 by passing of the 21st Amendment to the U.S. Constitution, the moral model still underlies many cultural attitudes toward addiction that encompass the belief that drug use is a criminal rather than a medical matter.

In the last half of the 19th century, the state of Minnesota recognized alcoholism as a disease and even instituted some tax strategies to help pay for a treatment center for alcoholics.

The disease model received a further seal of approval by **E. M. Jellinek** (1890–1963) in the *Disease Concept of Alcoholism* published in 1960.

Today, as accumulating data and brain-imaging studies reveal more about how addictions start and ultimately affect the brain's neurochemistry, the disease model has become widely accepted. The American Medical Association (AMA) declared addiction a disease in 1956; the NIDA defines it as a progressive, chronic, relapsing—and treatable—brain disease; and organizations such as the APA, the American Psychological Association, the American Society of Addiction Medicine, and the National Council on Alcoholism concur. They agree that although underlying physical or mental illness, genetics, and environmental factors coalesce in complex ways in the development of addiction, almost anyone can become addicted when compulsive behaviors or substance abuse continue long enough. In many people, especially those with a genetic predisposition, brains repeatedly exposed to the addictive substance undergo changes that leave users incapable of making the rational judgments needed to moderate addictive behavior, and so the disease worsens. Fortunately, some of the newer medications that target addiction-related neurochemistry in some cases can help restore the brain to normal functioning and reduce or eliminate craving, a major threat to recovery.

The choice model rejects this aspect of the disease model and suggests that the addict can adopt a cognitive, or rational, approach in weighing the consequences of addictive behavior. This model does not necessarily insist on abstinence, taking the view that substance use can be incorporated into new patterns of behavior that rationally balance a healthy reward system with the destructive one triggered by drugs. It promotes individually tailored approaches that combine treatments like medication and acupuncture to address unique issues facing each addict. The premise is that educating addicts about self-management techniques and providing other critical support can empower them to overcome addiction successfully. Disease proponents question why someone who is addicted would choose to repeat addictive behavior that results in such harm and suffering. **Nora Volkow** (1956–), a neurologist and director of the NIDA who firmly adheres to the disease model, has observed that the choice concept is already embodied in the disease model; her implication is that arguments in support of a separate choice concept are redundant. In 2007, she noted that many diseases are facilitated by behavioral choices, and addiction is no different—just as diabetics facilitate their diabetes by indulging in sugar, addicts facilitate their addiction by indulging in the addictive substance.

In recognition of the ongoing debate, some specialists have proposed a broad disease concept that would (1) portray addiction as a group of disorders arising from multiple causes that vary significantly, (2) define the interrelationship between addiction and other disorders to develop integrated models of care, (3) delineate the role of personal responsibility and human will in overcoming the disorder, (4) acknowledge a variety of treatment approaches, and, (5) champion chronic disease management techniques rather than acute care models. In this way, the disease model can embrace new findings in addiction science, public health priorities, and the lessons learned from clinical and recovery experience.

# Causes of Addiction

One of the most puzzling aspects of addiction is why some people become addicted and others do not; what is clear is that no one can become addicted to a drug unless he tries it first. A child who takes a few sips of a parent's beer may like the pleasurable feelings that result, but the overwhelming reason most young people indulge in drugs or alcohol

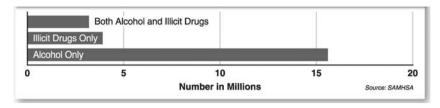
#### Addiction Is a Disease—Comparing Addiction with Type II Diabetes

Many addictions specialists compare addiction with Type II diabetes to illustrate why addiction is considered a disease. Although Type II diabetes is related to imbalances in the body's insulin production, it shares key characteristics with addiction in terms of behavioral and neurological factors.

Characteristic	Addiction	Type II Diabetes
Early Onset	Although certain forms of addiction, such as alcoholism, may not manifest discernible symptoms until adulthood, addiction usually begins with childhood or adolescent use or abuse	Although the disease may not manifest symptoms until adulthood, it is associated with obesity and poor eating habits developed in childhood or adolescence
Poor Lifestyle Choices	Excessive consumption of substances of abuse	Excessive consumption of poor food selections and lack of appropriate exercise
Compulsive Behavior Arising from Alterations to Brain's Reward Pathway	Persistent use triggers powerful neurological responses	Persistent consumption of inappropriate foods triggers powerful neurological responses
Chronicity	A lifelong condition requiring careful management to prevent relapse	A lifelong condition requiring careful management to prevent relapse

for the first time is peer pressure. Friends urge them to "just try it." Despite adverse reactions like nausea or dizziness that many first-time users experience, the disinhibitory and euphoric effects of the drugs encourage adolescents struggling with emotional or peer issues to experiment with them again and again. Some substances are more addictive than others—heroin, more addicting than alcohol, triggers a greater flood of pleasure-giving neurotransmitters. Age and gender are factors—males are more susceptible, as are young people between the ages of 15 to 25. A child or teen is statistically much more likely to escalate usage into addiction. In fact, according to the NIDA, it is rare for anyone over the age of 30 to become addicted to alcohol; an alcoholic over age 30 is most likely to have acquired the disease as a young person, even if primary symptoms do not become apparent until the addict is older. Although young brains are still developing and therefore able to recovery more readily if the disease is not too advanced, they are also more vulnerable to the effect of drugs and more likely to develop an addiction.

The tendency of addictions like alcoholism to run in families gave rise to theories for a genetic basis for the disorder, and subsequent studies have borne these out. In fact, although vulnerability to addiction varies among individuals, a multigenerational history of addiction can increase someone's risk 4 to 5 times that of general population. The ability of modern science to map the human genome has allowed researchers to pinpoint "candidate genes" with genetic variations that are implicated in the disorder. How they are switched on or triggered by environmental stimuli is not yet clear, but isolating them



Substance Dependence or Abuse in the Past Year among Persons Aged 12 or Older: 2006

could allow scientists to develop drugs that modify their activity and mitigate their contribution to the disease. These findings show that, far from earlier explanations for the origin of addiction that focused on moral weakness and deficient will power, biology seems to account for at least half of a person's predisposition to addiction and environmental influences largely account for the rest. The latter, particularly among teenagers struggling with social status and self-image, include peer pressure, family dysfunction, issues with school or work, social demands, and a permissive culture.

As many as 40 percent of addicts suffer from co-occurring mental illnesses such as **anxiety disorders**, depression, or posttraumatic stress syndrome. Affected individuals tend to self-medicate with substances like alcohol to relieve distressing symptoms or, in more severe cases, to function at all. Individuals who are compelled to use psychoactive drugs as medicine are at higher risk for addiction than those who use them solely for recreational purposes. Besides those with **mental disorders**, scientists have been able to determine that certain personality types are more susceptible to addiction—most likely those with antisocial personality disorders or **conduct disorders**. In addition, it has been shown that the more quickly a given substance enters the bloodstream, the greater its initial effect; the greater its effect, the lower the low that follows, and the sooner the addict is using again.

Examples of Risk and Protective Factors			
Risk Factors	Setting/Domain	Protective Factors	
Early aggressive behavior	Individual	Impulse control	
Poor social skills	Individual	Positive relationships	
Lack of parental supervision	Family	Parental monitoring and support	
Substance abuse	Peer	Academic competence	
Drug availability	School	Antidrug use policy	
Poverty	Community	Strong neighborhood attachment	

#### Prevention

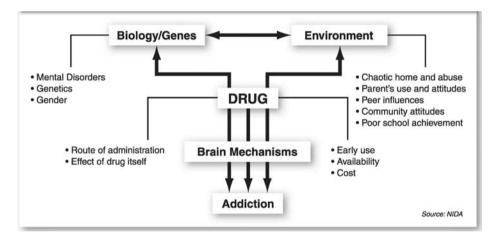
Many of the factors that lead to substance abuse and addiction take root in child-hood and erupt during adolescence when puberty and access present opportunities for teens to experiment with mood-altering substances. After decades of failed attempts to deal with this fact through morality-based approaches based on punishment and ostracism, researchers began to develop what are called science-validated programs that are

#### Risk Factors

Any of the following may increase the risk of becoming addicted to drugs or alcohol:

- · Having parents or siblings who are addicted to drugs or alcohol
- Being diagnosed with a conduct disorder or exhibiting aggressive behavior that might indicate a lack of self-control
- Having an untreated attention deficit or hyperactivity disorder
- Being depressed or anxious
- Having experienced trauma, such as exposure to violence or physical or sexual abuse
- Experiencing a stressful life transition, such as leaving home for the first time, losing a job, getting divorced, or losing someone close to you
- Having experienced conflict at home with parents, siblings, spouse, or children
- Being exposed to drugs and alcohol and peer pressure to use them
- Using drugs and alcohol before age 14

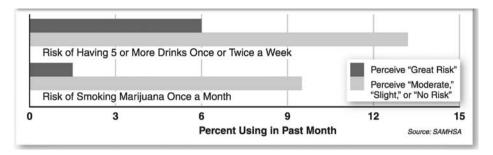
Source: Hoffman, 2007.



Multiple Risk Factors Can Lead to Addiction

producing positive results. Such programs work to balance preventive factors against risk factors for drug use by educating and working with young people, both those who use psychoactive drugs and those who have not yet begun to experiment with them. Designed to target various age groups in the school and in the home, science-validated programs have proved to be effective in reducing teen drug use and consequently are being adopted throughout the United States.

The NIDA reports that adolescent use of illicit drugs declined by 23.2 percent from 2001 to 2006, due in part to these educational approaches. As the perceived risk rose, use tended to decline. Since teens sometimes feel that drugs and alcohol are their only coping



Past-Month Binge Drinking and Marijuana Use among Youths Aged 12 to 17, by Perceptions of Risk: 2006

mechanisms, the NIDA states that it is essential to find ways to prevent them from abusing the very substances that will warp brain development and derail their ability to mature physically and emotionally. Protective factors that can reduce the risk of addiction include parental supervision and support, academic success, and local **prevention** policies. Early **intervention** is critical; by the time most addicts enter treatment, they have been sick for 20 years. Not only is it tragic for addicts to lose years of emotional and intellectual growth to their addictions but it also allows the disease to progress.

In a person with a multigenerational history of drug and alcohol abuse, vigilance and a sensible lifestyle are the best preventive measures. Such individuals should avoid addictive substances just as someone with diabetes should avoid sugar.

#### Treatment

As a chronic disease, addiction requires lifelong management. Treatment approaches vary in both methods and philosophy, due largely to the centuries-old debate about whether addiction is a disease or a choice. Despite this, most treatment specialists agree that combining medical, behavioral, and motivational techniques tailored to the specific needs and profile of the individual addict is best. Active participation in groups like **Alcoholics Anonymous** (AA) or Narcotics Anonymous helps some addicts avoid relapse and sustain recovery for life.

With severe substance addiction, initial detoxification and withdrawal must sometimes be accomplished under medical supervision. Maintenance medications such as **methadone** or antianxiety drugs (**anxiolytics**) may be used to help ease the symptoms of withdrawal and craving, especially since studies have shown that painful withdrawal can increase an addict's potential for relapse. The use of other drugs such as naltrexone and disulfiram can also be helpful because they block the brain's receptors from responding to the addictive substance or make the addict very ill if he or she uses drugs.

Behavioral therapy is generally rendered as cognitive behavioral therapy (CBT), the development of practical, day-to-day tools to help improve immediate functioning, and in this regard differs from psychological therapies that focus on long-term causes. CBT may encompass medication, counseling, and training to help motivate the addict to change behavior and to develop coping strategies to solve problems, identify harmful patterns of behavior, and manage situations that could trigger addictive use or behaviors. On a less formalized basis, these same strategies could arise out of **12-step programs**, which tend to

#### **Common Myths about Addiction**

- 1. Addiction occurs because of a lack of willpower. Although much addiction treatment involves behavioral therapy, the area of the brain affected is not under conscious control.
- 2. Addicts should be punished, not treated. Addicts can recover if they receive treatment for the neurochemical imbalances in their brain and the altered function that results. Statistics show that punitive measures do not work.
- 3. People addicted to one drug are addicted to all drugs. Addicted people may become more easily addicted to drugs that are chemically similar to one another, but not necessarily to all drugs.
- Addicts cannot be treated with medications. Many new medications that target specific brain receptors can curb craving and boost the effectiveness of other therapy.
- 5. Since addiction can be treated with behavioral modification techniques, why isn't it just a behavioral problem? Behavioral treatments don't simply change behavior; brain scans show that they also change the brain, whose chemistry and function play essential roles in the development of addiction.

Source: Adapted from Hoffman, 2007.

#### **Statistics**

The following drug-use statistics are courtesy of the U.S. Substance Abuse and Mental Health Services Administration (SAMHSA) 2006 surveys of drug use and health. For more statistics, see Appendix D.

#### Substance Dependence, Abuse, and Treatment

- In 2006, an estimated 22.6 million persons (9.2 percent of the population aged 12 or older) were classified with substance dependence or abuse in the year prior to the survey based on criteria specified in the 4th edition of the American Psychiatric Association's *Diagnostic and Statistical Manual of Mental Disorders* (*DSM*). Of these, 3.2 million were classified with dependence on or abuse of both alcohol and illicit drugs; 3.8 million were dependent on or abused illicit drugs but not alcohol; and 15.6 million were dependent on or abused alcohol but not illicit drugs.
- Between 2002 and 2006, there was no change in the number of persons with substance dependence or abuse (22.0 million in 2002, 22.6 million in 2006).
- The specific illicit drugs that had the highest levels of past-year dependence or abuse in 2006 were marijuana (4.2 million), followed by cocaine (1.7 million), and then pain relievers (1.6 million).

have greater spiritual focus and adhere to the 12 steps outlined by **Bill Wilson** (1895–1971) and Dr. Bob **Smith** (1879–1950), who founded AA in 1935.

Experts stress that it can take at least 90 days of treatment before therapy shows significantly positive results. The NIDA recommends that places to start seeking treatment are the family physician; a psychologist or psychiatrist who specializes in addiction; a pastor; an employee assistance program; 12–step programs; or county mental health centers.

See also Genetics of Addiction; Pseudoaddiction.

## Further Reading

American Psychiatric Association. *Diagnostic and Statistical Manual of Mental Disorders*, 4th Edition, Text Revision. Washington, DC: American Psychiatric Association, 2000.

Califano, Joseph A., Jr. *High Society: How Substance Abuse Ravages America and What to Do About It.* New York: Perseus Books, 2007.

Engs, Ruth C., ed. Controversies in the Addiction Field. Dubuque, Iowa: Kendall-Hunt, 1990.

Erickson, Carlton K. The Science of Addiction: From Neurobiology to Treatment. New York: Norton, 2007.

Grant, Jon E., and Kim, S. W. Stop Me Because I Can't Stop Myself: Taking Control of Impulsive Behavior. New York: McGrawHill, 2003.

Halpern, John H. Addiction Is a Disease. Psychiatric Times, October 2002: 19(10), 54-55.

Hanson, Glen R. Substance Abuse Disorders: Diseases of the Mind. Online presentation, The Utah Addiction Center Web site, July 2007. Retrieved from http://uuhsc.utah.edu/uac

Hoffman, John, and Froemke, Susan, eds. Addiction: Why Can't They Just Stop? New York: Rodale, 2007

Home Box Office (HBO). In partnership with the Robert Wood Johnson Foundation, the National Institute on Drug Abuse, and the National Institute on Alcohol Abuse and Alcoholism. Addiction: Why Can't They Just Stop? Documentary.March 2007.

Hyman, S. E., and Malenka, R. C. Addiction and the Brain: The Neurobiology of Compulsion and Its Persistence. *Nature Reviews Neuroscience* 2001: 2(10), 695–703.

Kalivas, Peter, and Volkow, Nora. The Neural Basis of Addiction: A Pathology of Motivation and Choice. *American Journal of Psychiatry* August 2005: 162(8), 1403–1413.

Kaminer, Y., Bukstein, O., and Tarter, R. The Teen Addiction Severity Index: Rationale and Reliability. *The International Journal of the Addictions* 1991: 26, 219–226.

Kauer, Julie A. Addictive Drugs and Stress Trigger a Common Change at VTA Synapses. Neuron February 2003: 37(4), 549–550.

Ketcham, Katherine, and Pace, Nicholas A. Teens Under the Influence: The Truth About Kids, Alcohol, and Other Drugs. New York: Ballantine Books, 2003.

Lemanski, Michael. A History of Addiction and Recovery in the United States. Tucson, AZ: See Sharp Press, 2001.

Lewis, D. C. A Disease Model of Addiction. In Miller, N. S., ed., *Principles of Addiction Medicine*. Chevy Chase, MD: American Society on Addiction Medicine, 1993.

Miller, Shannon C. Language and Addiction. American Journal of Psychiatry 2006: 163, 2015.

Moyers, William Cope. Broken: The Story of Addiction and Redemption. New York: Penguin Group, 2006.

National Institute on Drug Abuse. *The Science of Addiction: Drugs, Brains, and Behavior.* NIH Publication No. 07-5605, February 2007.

Nestler, Eric, and Malenka, Robert. The Addicted Brain. *Scientific American*, September 2007. Retrieved from http://www.sciam.com/article.cfm?chanID=sa006&colID=1&articleID=0001E6 32978A1019978A83414B7F0101

Nurnberger, John I., Jr., and Bierut, Laura Jean. Seeking the Connections: Alcoholism and Our Genes. *Scientific American* April 2007: 296(4), 46–53.

- Ozelli, Kristin Leutwyler. This Is Your Brain on Food. *Scientific American* September 2007: 297(3), 84–85.
- Pawlowski, Cheryl. Glued to the Tube. Naperville, IL: Sourcebooks, 2000.
- Peele, Stanton. Is Gambling an Addiction Like Drug and Alcohol Addiction? . *Electronic Journal of Gambling Issues*, February 2001. Retrieved from http://www.camh.net/egambling/issue3/feature/index.html
- Peele, Stanton. 7 Tools to Beat Addiction. New York: Three Rivers Press, 2004.
- Potenza, Marc N. Should Addictive Disorders Include NonSubstanceRelated Conditions? *Addiction* 2006: 101(s1), 142–151.
- Schaler, Jeffrey A. Addiction Is a Choice. Psychiatric Times October 2002: 19(10), 54, 62.
- Tracy, Sarah, and Acker, Caroline Jean, eds. Altering American Consciousness: The History of Alcohol and Drug Use in the United States, 1800–2000. Amherst, MA and Boston: University of Massachusetts Press, 2004.
- Trimpey, J. Rational Recovery: The New Cure for Substance Addiction. New York: Pocket Books, 1996.
- U.S. Department of Health and Human Services. Morbidity and Mortality Weekly Report: Surveillance Summaries. Centers for Disease Control and Prevention, Youth Risk Behavior Surveillance—United States. 2005.
- U.S. Department of Health and Human Services. Results from the 2006 National Survey on Drug Use and Health: National Findings. Substance Abuse and Mental Health Services Administration, Office of Applied Studies. DHHS Publication No. SMA 07-4293, 2007.
- U.S. Department of Health and Human Services, National Institute of Dental and Craniofacial Research (NIDCR), February 2008. Retrieved from http://www.nidcr.nih.gov
- U.S. Department of Health and Human Services, National Institute of Mental Health (NIMH): http://www.nimh.nih.gov
- U.S. Department of Health and Human Services, National Institute on Alcohol Abuse and Alcoholism (NIAAA), July 2007. Retrieved from http://www.niaaa.nih.gov
- U.S. Department of Health and Human Services, National Institute on Drug Abuse (NIDA), June 2007. Retrieved from http://www.nida.gov
- U.S. Department of Health and Human Services, Substance Abuse and Mental Health Services Administration (SAMHSA), August 2007. Retrieved from http://www.samhsa.gov
- U.S. Department of Justice Drug Enforcement Administration (DEA), March 2008. Retrieved from http://www.usdoj.gov/dea
- Vaillant, George. The Natural History of Alcoholism Revisited. Cambridge, MA: Harvard University Press, 1995.
- White, William. Addiction as a Disease: Birth of a Concept. *Counselor Magazine* October 2000: 1(1), 46–51, 73.
- White, William. Addiction Disease Concept: Advocates and Critics. *Counselor Magazine* February 2001, 2(1), 42–46.
- White, William. A Disease Concept for the 21st Century. *AddictionInfo.com*, June 2007. Retrieved from http://www.addictioninfo.org/articles/1051/1/
- A Disease Concept for the 21st Century/Page1.html
- White, William. Slaying the Dragon: The History of Addiction Treatment. Bloomington, IL: Chestnut Health Systems, 1998.
- Winters, Ken. Adolescent Brain Development and Drug Abuse. Philadelphia, PA: Treatment Research Institute, 2008.

**Addiction Liability** Addiction liability refers to the likelihood that a given substance will create chemical dependence. The higher the addiction liability, the greater the likelihood of addiction, although each individual brings unique variables of environment, behavior, and genetics into the mix. For example, although heroin has, on average, a high addiction liability compared to **marijuana**, its potential to addict may be much higher than average

for individuals with a genetic predisposition and environmental risks, and significantly lower than average for a mature person from a stable socioeconomic background with no genetic vulnerability. Addiction liability combined with individual susceptibility helps explain why some people develop instant onset addiction at their first exposure while others can experiment to some degree without becoming addicted.

The complexities of addiction and the many variables that lead to it caution against rigid assessments of drug's innate addictive potential. However, most experts agree, all things being equal, that the most addictive drugs are **cocaine**, **amphetamines**, **nicotine**, and **opiates** like **heroin**; second are alcohol, **barbiturates**, and **benzodiazepines**; third are **marijuana** and **hashish**; and the least addicting are **hallucinogens** and caffeine. Differences lie within each of these categories as well; for example, some tranquilizers are more potent than others.

Addiction Medications Although there are currently no medications available that prevent or cure addiction, many help reduce the cravings, obsessive thoughts, anxiety, and withdrawal symptoms that promote abusive drug use. Researchers are becoming excited about the possibilities that vaccines offer and the potential drugs that will help mediate the "executive functions" in the prefrontal cortex of the brain that affect judgment, self-control, and behavior. A cocaine vaccine will be entering trials in humans in 2008, and some believe it could be available within 2 or 3 years. Vaccines for methamphetamines, heroin, and nicotine are also in development that will mobilize the immune system to detect and shut down the activity of the drugs. Unlike other medications that work by preventing receptors in the brain from reacting to the addictive stimuli, vaccines work by preventing molecules of the addictive drug from reaching the brain at all. Not only might vaccines help treat addiction in new and important ways but they might also prevent it in the first place. Vaccine therapy is not currently under consideration as a treatment for behavioral addictions.

Among other new developments is a formulation called **Prometa** that, combined with nutritional supplements and therapy, is touted by the manufacturer as a remarkably effective treatment in removing the cravings associated with alcohol, cocaine, and methamphetamine addiction. Not suitable for addiction to **opiates** or **benzodiazepines**, Prometa has been used by some criminal justice systems and private treatment centers to address methamphetamine **abuse**. However, the formulation is still under investigation. Some therapists have significant reservations about its safety and effectiveness, and some are highly critical of the lack of controlled studies to evaluate its benefit.

Many of the newer drugs approved by the Food and Drug Administration to treat certain conditions are often prescribed off-label, which means that physicians, at their own discretion, can prescribe them to treat disorders for which they were not originally formulated. Medications specifically designed or prescribed off-label to prevent or treat various types and stages of addiction generally fall into one of several categories:

- Antidepressant/antiobsessional drugs
- Opioid partial agonists
- Opioid antagonists
- Mood stabilizers (anticonvulsants)
- Atypical neuroleptics (antipsychotics)
- Vaccines

Other drugs sometimes used off-label to treat addictions include disulfiram (Antabuse), a drug that interferes with alcohol metabolism but may help in cocaine addiction, and **methylphenidate** (Ritalin), an addictive **stimulant** that can be safely used to treat certain **impulse control disorders** if they co-occur with attention-deficit disorders. With increasing frequency, researchers are finding that many new drugs developed to treat one type of addiction are effectively treating others. This is not too surprising because all addictions are seated, at least in part, in the same mesolimbic area of the brain, so drugs affecting that area of the brain are likely to have a broad effect.

Both behavioral and **substance addictions** respond to treatment with antidepressants, which modulate serotonin and other **neurotransmitter** activity. Usually prescribed to treat obsessive-compulsive or mood disorders such as depression, they have been shown to be helpful in mediating the **impulses**, cravings, and dysfunctional behaviors seen in addictions. In the case of impulse control disorders, therapists have achieved the best results by combining an antidepressant with a neuroleptic or mood stabilizing medication. Commonly prescribed antidepressants include:

- Bupropion (Wellbutrin)
- Citalopram (Celexa)
- Clomipramine (Anafranil)
- Escitalopram oxalate (Lexapro)
- Fluoxetine (Prozac)
- Fluvoxamine (Luvox)
- Nefazodone (generic versions only available in the United States)
- Paroxetine (Paxil)
- Sertraline (Zoloft)
- Venlafaxine (Effexor)

# Medicating Impulse Control Disorders

In addition to antidepressants, therapists have found other drugs, used alone or in certain combinations, to be remarkably effective at reducing or eliminating the impulsive urges associated with behavioral addictions. Patient responses to these medications are highly individual, and it may take several weeks of therapy with different formulations or combinations before positive results are seen. However, the results can be dramatic. Many patients are freed of their impulsive urges for the first time in years, and, with counseling, can begin to resume normal lives.

See also Appendix B.

# Medicating Substance Addictions

Like symptoms of impulse control disorders, some symptoms of substance addictions respond to antidepressants, but they can also be treated with specifically formulated medications. In many cases, such drugs have proven to be effective in treating addiction to a class of drug other than the one for which they were designed. Topiramate, for example, can be used to treat alcoholism as well as addictions to nicotine and other stimulants. In most cases, these medications are used in conjunction with behavioral therapy, which is considered an essential counterpart. Otherwise, if the motivating factors that fueled the drug addiction in the first place are not removed, the behavior is likely to re-emerge

### Medications that Treat Impulse Control Disorders\*

(drug trade names are shown in parentheses)

### **Opioid Antagonists**

- Naltrexone (Depade and ReVia are oral formulations; Vivitrol is injectable)
- Nalmefene (Revex)

### **Mood Stabilizers**

- Lamotrigine (Lamictal)
- Lithium (Eskalith, Lithobid)
- Carbamazepine (Tegretol)
- Divalproex [Sodium Valproate and Valproic Acid] (Depakene, Depakote)

## **Atypical Neuroleptics**

- Olanzapine (Zyprexa)
- Quetiapine (Seroquel)
- Risperidone (Risperdal)
- Ziprasidone (Geodon)
- Clozapine (Clozaril)

#### Stimulants

• Methylphenidate (Ritalin)

when the medication is discontinued. Most of the following medications are prescribed off-label, that is, for a purpose other than that for which they were officially approved. Disulfiram, for example, has traditionally been used to treat **alcoholism**, but it is sometimes prescribed to help cocaine addicts.

### Further Reading

Erickson, Carlton K. The Science of Addiction: From Neurobiology to Treatment. New York: Norton, 2007.
Grant, Jon E., and Kim, S. W. Stop Me Because I Can't Stop Myself: Taking Control of Impulsive Behavior. New York: McGraw-Hill, 2003.

Hoffman, John, and Froemke, Susan, eds. Addiction: Why Can't They Just Stop? New York: Rodale, 2007.

### Medications That Treat Substance Addictions\*

(drug trade names are shown in parentheses)

#### Cannabis

• None

### Depressants

#### Alcohol

• Acamprosate (Campral)

<sup>\*</sup>For more detailed information about these medications, see Appendix B.

- Anxiolytics
- Baclofen (Kemstro, Lioresal)
- Disulfiram (Antabuse)
- Memantine (Namenda)
- Nalmefene (Revex)
- Naltrexone (Depade and ReVia are oral formulations; Vivitrol is injectable)
- Ondansetron (Zofran)
- Prometa
- Rimonabant (Acomplia)
- Topiramate (Topamax)
- Varenicline (Chantix)

## Benzodiazepines

• None

## Hallucinogens

• None (vaccines are in clinical trials)

### **Inhalants**

• None

## Opiates (Narcotics)

### Partial Agonists

- Buprenorphine (Buprenex, Suboxone, Subutex)
- Methadone (Dolophine)

## Antagonists

- Nalmefene (Revex)
- Naloxone (Narcan)
- Naltrexone (Depade and ReVia are oral formulations; Vivitrol is injectable)

Vaccine (in development for heroin addiction)

### Stimulants

### Cocaine

- Baclofen (Kemstro, Lioresal)
- Diltiazem
- Disulfiram (Antabuse)
- Gabapentin (Neurontin)
- Modafinil (Provigil)

- Prometa
- Topiramate (Topamax)
- Vaccines (in clinical trials)

## Methamphetamine

- Prometa
- Vaccine (in development)

### Other Stimulants

- None
- Vaccine (in development)

#### Nicotine

- Bupropion (Zyban)
- Nicotine replacements
- Rimonabant (Acomplia)
- Topiramate (Topamax)
- Vaccines (in development)
- Varenicline (Chantix)

Addiction Medicine Although early pioneers like Benjamin Rush (1745–1813) had proposed in the late 1700s that alcoholism was an illness rather than a manifestation of weak character, it was not until the middle of the 20th century that addictions like alcoholism became widely recognized as something other than moral lapses. By that time, Carl Jung (1875–1961), William Silkworth (1873–1951), E. M. Jellinek (1890–1963), Harry Tiebout (1896–1966), and others in the research and scientific communities had lent support to the work that Bill Wilson (1895–1971) and "Dr. Bob" Smith (1879–1950) were doing to define alcoholism as a physical, mental, and spiritual illness. In the latter half of the 20th century, Alcoholics Anonymous (AA) and psychiatrists provided the bulk of addiction treatment, followed by inpatient treatment that had evolved from punitive incarceration measures into therapeutic 28-day stays in rehabilitation centers based on the Minnesota model. By the 1980s and 1990s these facilities had become the standard of care for addictions of all kinds, and they continue to flourish today.

Along the way, researchers and medical professionals came to understand that chemical and **behavioral addictions** were unique, complex diseases requiring a multidisciplinary approach to address not only the psychological components but also the physiological issues surrounding detoxification, damage to the body's organ systems, and secondary infections such as HIV, hepatitis, or tuberculosis that sometimes resulted from addictive behavior. As advances in neurological research and brain-imaging techniques began to reveal how certain people react to addictive stimuli and how they develop characteristically dysfunctional behavior, newer pharmacological and behavioral approaches were adopted

<sup>\*</sup>For more detailed information about these medications, see Appendix B.

to complement traditional treatment programs. In time, physicians and other treatment professionals came to recognize that a new medical specialty needed to be created to respond to the unique challenges that the treatment of addiction required.

Over the last decades, medical societies have sought to address this need. Among them have been the American Medical Association (AMA), the American Medical Society on Alcoholism (AMSA), the American Society of Addiction Medicine (ASAM), the Association for Medical Education and Research in Substance Abuse (AMERSA), and the American Academy of Addiction Psychiatry (AAAP). Currently, the only board-certified specialty offered in addictions medicine is for addiction psychiatry, but the ASAM is seeking recognition from the American Board of Medical Specialties to create an addiction medicine specialty for physicians other than psychiatrists.

Some therapists advertise themselves as addictionologists, that is, specialists in "addictionology." This so-called specialty is not generally recognized. Instead, to receive the proper credentials for specializing in treating addictions, psychiatrists can take an examination to receive a certificate in "Added Qualifications in Addiction Psychiatry" from the American Board of Psychiatry and Neurology, and general physicians can qualify for a certificate from the ASAM.

See also Disease Model of Addiction.

**Addiction Potential.** See Addiction Liability.

Addictionology. See Addiction Medicine.

**Addictive Personality** experts do not generally use the term "addictive personality"; it is a vague, nonscientific term in popular usage intended to describe someone who overindulges in different substances. For example, a person who smokes, drinks, and eats sugary foods to excess, even if he does not suffer from a diagnosable alcohol addiction or **eating disorder**, may be regarded by friends and associates as having an addictive personality. Other people who have a combination of biological, genetic, and environmental factors associated with increased vulnerability to addiction might also be viewed as having addictive personalities, but that description has no predictive value.

Some scientists acknowledge that the term can refer to someone with a collection of certain diagnosable **mental disorders** that predispose him or her to addiction. An example is a person suffering from an **anxiety disorder** who would be more likely to self-medicate with alcohol or other drugs to alleviate his or her emotional and psychic discomfort. There is also evidence that people with antisocial or **conduct disorders** are more likely to become alcoholics or **abuse** other drugs to such a degree that addiction could easily develop. Nevertheless, the scientific community prefers to describe them as vulnerable to addiction or at higher risk for addiction than to claim that such people have addictive personalities.

**Adipex.** *See* Stimulants.

**AET.** See Psilocybin and Psilocin.

**Agonists** Drugs that enhance the action of natural **neurotransmitters** are agonists. If the natural neurotransmitter triggers specific activity at a receptor, an agonist increases that activity; if the natural neurotransmitter inhibits certain activity at a receptor, its agonist

further inhibits that activity. Agonists do this one of three ways: by increasing production of the natural neurotransmitter; by interfering with the recycling or reuptake of the neurotransmitter so it stays in the synapse where it continues to activate the receptor cell; or by replacing the natural neurotransmitter and binding directly to the receptor cell. Anti-depressants are agonists of serotonin, and stimulants like **cocaine** and **methamphetamine** are agonists of dopamine and norepinephrine.

A partial agonist like **buprenorphine** (Buprenex, Suboxone, Subutex) or **methadone** has a similar but less potent effect on the **brain**; by partially binding the receptors, it competes with agonists. For example, methadone binds to the same opiate receptors to which **heroin** has an affinity, thus preventing heroin from binding the receptors and producing the characteristic euphoria. Although methadone is an addictive drug, it is not a drug of **abuse** because it does not produce the same euphoria associated with heroin.

See also Antagonists.

Alcohol. See Alcoholism.

**Alcohol-Related Birth Defects, Alcohol-Related Neurological Disorder.** *See* Women, Pregnancy, and Drugs.

Alcoholics Anonymous Uniting its members in fellowship to share experience, strength, and hope in a common desire to abstain from alcohol is the fundamental purpose of Alcoholics Anonymous (AA). By attending frequent meetings, adhering to AA's 12 steps, extending help to other alcoholics, and refraining from drinking "one day at a time," millions of formerly hopeless alcoholics have regained their sobriety and sanity. A self-supporting organization, AA emphasizes the anonymity of its members both to protect their privacy and to ensure that no individual's personality or station outside of AA distorts the peer relationship among members; this is a critical underpinning of the organization's philosophy. Today, the organization has about 2 million members around the world.

## History

AA was formed in 1935 by **William Wilson**, known fondly within the organization as "Bill W.," an alcoholic who had been a member of the Oxford Group, an evangelical religious movement that embraced a philosophy of anonymity and service to others. During a period of hospitalization and detoxification under the care of **William Silkworth** (1873–1951), a pioneer in the belief that **alcoholism** represented a disease, Wilson underwent a spiritual experience that convinced him **recovery** lay in turning his will over to God. On his release, and with Silkworth's encouragement, Wilson began to spread his philosophy of recovery. Joining forces with a desperately struggling alcoholic named **Bob Smith** (1879–1950), a physician from Akron, Ohio, Wilson began hosting meetings at his home that focused on mutual support among attendees, acceptance of their powerlessness over alcohol, and their need to yield control of their lives to a higher power—conceived as God by most members.

By 1937, when Wilson and Smith had shown that their program had helped 40 alcoholics become sober, they decided to formalize their message. Two years later, in an effort both to raise operating funds and to publicize their successful program more widely, Wilson began writing the official text of their fledgling organization. Originally titled

Alcoholics Anonymous, the book is more familiarly known as *The Big Book* and is widely read and discussed in AA meetings worldwide. It contains stories of former alcoholics and lists the 12 steps to recovery developed by Wilson and Smith. It also states that the sole requirement for membership in AA is the desire to quit drinking.

Rather than a simple prescription for recovery, the 12 steps are principles that guide members through their lives and seek to address their spiritual, mental, and physical health. The strong focus on spiritual growth, which for some is a religious journey, is embodied in AA's philosophy of reaching out to other addicts through fellowship and service, a process that is considered critical to recovery. Exploring the 12 steps and sharing common experiences have been shown to create a solid framework on which members can attain sobriety and begin to rebuild their lives.

By 1941, public awareness of AA had spread widely and was boosted greatly by an article published in *The Saturday Evening Post*, a mainstream magazine of the era found in

### The 12 Steps of Alcoholics Anonymous\*

- 1. We admitted we were powerless over alcohol—that our lives had become unmanageable.
- 2. Came to believe that a Power greater than ourselves could restore us to sanity.
- 3. Made a decision to turn our will and our lives over to the care of God as we understood Him.
- 4. Made a searching and fearless moral inventory of ourselves.
- 5. Admitted to God, to ourselves, and to another human being the exact nature of our wrongs.
- 6. Were entirely ready to have God remove all these defects of character.
- 7. Humbly asked Him to remove our shortcomings.
- 8. Made a list of all persons we had harmed, and became willing to make amends to them all.
- 9. Made direct amends to such people wherever possible, except when to do so would injure them or others.
- Continued to take personal inventory and when we were wrong promptly admitted it.
- 11. Sought through prayer and meditation to improve our conscious contact with God as we understood Him, praying only for knowledge of His Will for us and the power to carry that out.
- 12. Having had a spiritual awakening as the result of these steps, we tried to carry this message to alcoholics, and to practice these principles in all our affairs.

\*The Twelve Steps and Twelve Traditions are reprinted with permission of Alcoholics Anonymous World Services, Inc. (AAWS). Permission to reprint the Twelve Steps and Twelve Traditions does not mean that AAWS has reviewed or approved the contents of this publication, or that AA necessarily agrees with the views expressed herein. AA is a program of recovery from alcoholism only—use of the Twelve Steps and Twelve Traditions in connection with programs and activities which are patterned after AA, but which address other problems, or in any other non-AA context, does not imply otherwise.

Source: Alcoholics Anonymous. http://www.alcoholics-anonymous.org

many U.S. homes. Written by Jack Anderson, the article was highly favorable of the organization's ability to help alcoholics quit drinking. Membership grew rapidly, and by 1946 it had become clear that some sort of governing body was required to lay out guiding principles for the organization. Because Wilson and Smith felt that handing over leadership or management of AA to an individual would undermine its egalitarian philosophy—all alcoholics were equal in their suffering and their desire to quit drinking—they resisted the establishment of a management hierarchy. Instead, they developed a governing structure whose framework is defined by 12 traditions:

## The 12 Traditions of Alcoholics Anonymous\*

- 1. Our common welfare should come first; personal recovery depends upon AA unity.
- 2. For our group purpose there is but one ultimate authority—a loving God as He may express Himself in our group conscience. Our leaders are but trusted servants; they do not govern.
- 3. The only requirement for AA membership is a desire to stop drinking.
- 4. Each group should be autonomous except in matters affecting other groups or AA as a whole.
- Each group has but one primary purpose—to carry its message to the alcoholic who still suffers.
- 6. An AA group ought never endorse, finance, or lend the AA name to any related facility or outside enterprise, lest problems of money, property, and prestige divert us from our primary purpose.
- 7. Every AA group ought to be fully self-supporting, declining outside contributions.
- 8. Alcoholics Anonymous should remain forever nonprofessional, but our service centers may employ special workers.
- 9. AA, as such, ought never be organized; but we may create service boards or committees directly responsible to those they serve.
- 10. Alcoholics Anonymous has no opinion on outside issues; hence, the AA name ought never be drawn into public controversy.
- 11. Our public relations policy is based on attraction rather than promotion; we need always maintain personal anonymity at the level of press, radio, and films.
- 12. Anonymity is the spiritual foundation of all our traditions, ever reminding us to place principles before personalities.

\*The Twelve Steps and Twelve Traditions are reprinted with permission of Alcoholics Anonymous World Services, Inc. (AAWS). Permission to reprint the Twelve Steps and Twelve Traditions does not mean that AAWS has reviewed or approved the contents of this publication, or that AA necessarily agrees with the views expressed herein. AA is a program of recovery from alcoholism only—use of the Twelve Steps and Twelve Traditions in connection with programs and activities which are patterned after AA, but which address other problems, or in any other non-AA context, does not imply otherwise.

Source: Alcoholics Anonymous. http://www.alcoholics-anonymous.org

In 1955, with AA expanding internationally, Wilson recognized that the organization needed a personnel staff to serve the growing needs of local groups by replying to questions, providing literature, and addressing problems. AA's General Services Office was established to deal with these issues, and a corporation, AA Grapevine, Inc., was formed to manage the publication and distribution of AA's monthly journal, the AA *Grapevine*. The officers of these organizations serve only as temporary trustees of AA's basic principles and as a link to local groups, and they rotate frequently to avoid the possibility that an individual or group of individuals might exercise undue influence on the autonomy of local AA groups. Unlike members of the individual self-supporting groups, the General Service officers receive salaries funded by the sale of AA books and pamphlets.

AA meetings are held every day, day and night, in church basements and other public venues throughout the United States and worldwide. As the AA Traditions explain, a meeting can consist of any two or three people who assemble with the common goal of becoming sober. Depending on the wishes of the meeting attendees, some meetings are closed to everyone but alcoholics; others are open to interested members of the public. Some may consist of a few people, others of hundreds. Some are for everyone; women or men only; straight or gay people; smokers or nonsmokers; or couples or singles. Some may be conducted by a guest member who gives a talk to the group about his or her experience; others may consist of members reading selected passages from *The Big Book*. Although the meetings are free, nominal "coffee and cookie" dues are asked of those who have the means. New members are urged to find a same-sex AA sponsor, a fellow alcoholic with a sustained period of recovery who becomes an as-needed personal mentor.

AA meeting schedules can be obtained on the Internet or by calling AA service offices listed in local telephone books.

### **Controversies**

Despite the positive impact AA has had on millions of alcoholics and their families, criticism of the organization is widespread. Many feel that its insistence on total abstinence is too rigid and ignores problem drinkers who can learn to moderate their alcohol use and better manage their lives. Others complain that the religious "groupthink" approach to **treatment** discourages the kind of maturity and personal growth that is fundamental to recovery. The medical community and other alcoholism treatment professionals contend that AA's tendency to reject medication and behavioral therapy is outmoded and destructive. Some believe AA's insistence that alcoholism is a disease diminishes the role willpower, discipline, and personal responsibility should have in the alcoholic's efforts to overcome his or her disorder. Still others claim that AA is cult-like, fostering dependent relationships in which long-term members exploit newer, vulnerable members.

Despite efforts to evaluate the success rate of AA's approach to alcoholism treatment, no firm statistics have emerged. Part of the difficulty is that people quit drinking for different reasons, and even long-term alcoholics have been known to quit permanently and entirely on their own. People who join AA may be more highly motivated than those who do not join; even if the quit-rate of members is higher than that of nonmembers, it may simply be due to motivational factors rather than the AA membership.

AA and other **12-step programs** have touted success rates as high as 70 to 90 percent, but most experts are sharply critical of these claims. They cite dubious methods of collecting data; use of short-term measures of outcome; failure to calculate the effect of relapse on overall successes; and similar factors that can skew data and render it unreliable. They also

point out that some statistics show that no treatment is as effective as AA membership. In 1992, the National Institute on Alcohol Abuse and Alcoholism conducted a survey called the National Longitudinal Alcohol Epidemiologic Survey (NLAES) to evaluate alcoholics' responses to treatment. Its startling finding confirmed that in the long-term there was little difference in recovery rates between the 2 groups. Nevertheless, most rehabilitation centers and counselors strongly recommend AA attendance for newly sober alcoholics, especially in the weeks and months after their discharge from treatment facilities when they are struggling to reestablish stable lives.

As researchers have learned more about the neurobiology of **addiction**, the entrenched, one-size-fits-all approach to alcoholism treatment that AA represents has been changing. The proven effectiveness of medications combined with cognitive behavioral therapy tailored to each individual's situation has convinced many in the alcoholism treatment field that AA and similar 12-step programs are not necessarily the only approach—or whether they should be part of treatment regimens at all. Millions of alcoholics, however, credit AA with saving their lives and believe that its teachings are the only true path to recovery.

Those who reject AA's religious focus might find a more comfortable place in secular organizations like Secular Organizations for Sobriety (SOS) and Self Management and Recovery Training (SMART) that are modeled on AA, although they are less likely to find the number and variety of meetings that AA offers in their area.

## Further Reading

Cheever, Susan. My Name Is Bill. Bill Wilson: His Life and the Creation of Alcoholics Anonymous. New York: Simon & Schuster, 2004.

Jellinek, E. M. The Disease Concept of Alcoholism. New Haven: Hillhouse Press, 1960.

Johnson, Vernon E. I'll Quit Tomorrow. Revised Edition. New York: Harper-Collins, 1980.

Ketcham, Katherine, and Asbury, William. Beyond the Influence: Understanding and Defeating Alcoholism. New York: Bantam Books, 2000.

Vaillant, George. The Natural History of Alcoholism Revisited. Cambridge, MA: Harvard University Press, 1995.

White, William. The Rebirth of the Disease Concept of Alcoholism in the 20th Century. *Counselor Magazine* December 2000: 1(2), 62–66.

Wing, Nell. Grateful to Have Been There: My 42 Years with Bill and Lois, and the Evolution of Alcoholics Anonymous. Revised Edition. Center City, MN: Hazelden Foundation, 1998.

**Alcoholism** Alcoholism is an addiction to ethanol, the intoxicant in alcoholic beverages. Also known as ethyl alcohol, it is the byproduct of fermentation, a chemical interaction between yeast and sugar. Approximately 10 to 15 percent of people who drink alcohol become addicted to the drug. Social drinking or moderate drinking (1 to 2 drinks a day for men, 1 for women) is not considered harmful for most adults and may benefit cardio-vascular function. A drink is defined as 5 ounces of wine, 12 ounces of beer, or 1 to 3 ounces of distilled spirits. Due to their significantly greater vulnerability to addiction and the permanent changes in brain function that alcohol can cause, people ages 12 to 20—the underage population—should not use alcohol at all. Acute alcoholism is characterized by episodic bursts of intoxication; chronic alcoholism is manifested in a deteriorating pattern of long-term use.

Although there is ongoing disagreement about whether alcoholism is a behavioral problem, a symptom of **mental disorders** such as anxiety or depression, or a primary disease that arises on its own, it is generally regarded as a progressive disorder characterized

by early, middle, and late stages that can ultimately destroy the drinker's life. When the disease is advanced, an untreated alcoholic can die from the immediate effects of intoxication or from related complications such as dementia, heart failure, or cirrhosis of the liver. Despite continuing controversies about the exact nature of alcoholism, both the National Institute on Alcohol Abuse and Alcoholism (NIAAA) and the National Institute on Drug Abuse (NIDA) consider alcoholism to be a disease of the brain. In their view, anyone can become an alcoholic, although those with a genetic predisposition or those who drink heavily for a long time are at significantly greater risk. So, too, are teenagers whose developing brains are more vulnerable to alcohol's effects. As the brain's circuitry becomes corrupted in service to the addiction, one's judgment, learning, memory, and control over deteriorating behavior become increasingly impaired and cause the alcoholic to pursue the irrationality of continued drinking.

Chemically, alcohol is a **depressant** that suppresses central nervous system activity. When it enters the stomach, most of it goes to the small intestine, but some enters the bloodstream where it finds its way to the brain. There, it triggers the release of the feelgood **neurotransmitters** dopamine, serotonin, and norepinephrine, which activate the brain's reward pathway to produce pleasant sensations. It also releases gamma-aminobutyric acid (GABA) that inhibits the brain's excitatory responses and allows feelings of calm and relaxation to prevail. As the amount of alcohol in the body increases and the central nervous system is further depressed, reflexes and coordination slow and speech may become slurred. Further toxicity leads to vomiting and can be complicated by choking or suffocation if the drinker inhales his or her own vomit. In more severe cases, alcohol poisoning will result in respiratory depression, coma, and death.

Depending on the stage of the disease, an alcoholic undergoing **withdrawal** will experience a whole range of symptoms that occurs from 12 to 48 hours after he or she stops drinking. In milder forms these include sleep disturbances, thirst, sweating, headache, and anxiety; in more severe forms, hallucinations, seizures, and even death. There is increasing evidence that the brain's glutamate system is involved in producing some of these symptoms; drug therapies that target this system and reduce withdrawal symptoms offer promise.

In the United States, it is illegal for minors—anyone under the age of 21—to possess or, in most cases, buy or consume alcoholic beverages. In many other countries, the legal age is 18 or even younger. Despite its legality, it is considered one of the most dangerous drugs to society and exacts high personal and social costs.

### Incidence

About a third of Americans **abuse** alcohol; of these, about 14 million are addicted and only about 24 percent of those receive **treatment**. Because it is legal and its use socially acceptable, alcohol is the drug of choice among adolescents, particularly high school seniors; the average age at which a teenager takes a first drink has declined from 17 to 14. About half of all teenagers report that they drink alcohol, and over half of those report that they have participated in binge drinking. Eighteen percent of college students have clinically significant alcohol-related problems. Some engage in extreme drinking during which they consume more than double the amount of alcohol they would consume if bingeing. Exacerbating the problem is availability; underage drinkers can easily obtain beverages containing alcohol, and "alcopops" and "malternatives" are marketed in fruity concoctions that teens enjoy. In Europe, distilled spirits are appearing in flavored beverages that appeal to younger palates.

#### How Much Is Too Much?

Alcohol can damage the entire body, especially the brain. It slows mental activity and impairs the drinker's focus, attention span, and organizational skills. In adolescents, alcohol abuse may decrease the size of the hippocampus, which affects memory and learning. Acute intoxication can lead to visual and auditory hallucinations, seizures, and poisoning, while chronic alcoholism can destroy entire organ systems.

Alcohol is metabolized in the liver at the rate of 0.25 or 0.5 ounces per hour. If alcohol is consumed faster than the liver can metabolize, it builds up in the bloodstream and brain and intoxication occurs.

These levels of blood alcohol (blood level concentration, or BAC) produce the following symptoms:

- .02-.03%: relaxation and mild mood elevation; the person feels less inhibited
- .04%: warmth, impaired reaction time, concentration and coordination become impaired
- .08-.10%: the legal drunk limit in most states; euphoria occurs; muscle coordination and reflexes are impaired; the drinker may do or say things he or she later regrets
- .15%: gross difficulty with balance and coordination; the drinker may weave and memory suffers
- .20–.25%: emotions veer out of control; the person walks with a staggered gait and may vomit or pass out
- .30–.40%: alcohol level is toxic, blood pressure drops; the drinker may go into a coma with respiratory depression and death
- .40–.50%: a lethal level for most people; alcoholics with high tolerance may be able to go to .60% BAC before reaching the lethal level

A standard drink contains about 0.6 fluid ounces or 1.2 tablespoons of ethyl alcohol. Different types of beverages vary in actual alcohol content. The following table shows the amount of alcohol in a number of standard drinks served in the United States. Moderate drinking for men under age 65 is 4 to 14 standard drinks per week; for women, 3 to 7 standard drinks per week. Pregnant women or those with certain health problems should not drink at all. All alcohol is equal: one ounce of ethanol in hard liquor is no more potent than one ounce of ethanol in beer.

Type of Beverage	Size	Number of Standard Drinks
Beer, contains ~5% ethanol	12 oz.	1
	16 oz.	1.3
	22 oz.	2
	40 oz.	3.3
Table wine, contains ~12%	5 oz.	1
ethanol	25 oz.	5
Hard liquor, contains ~40%	1 to 3 oz.	1 to 3
ethanol	16 oz.	11
	25 oz.	17
	59 oz.	39

Beginning in 1975, the NIDA began sponsoring a program that conducted ongoing studies among secondary school students, college students, and young adults in the United States. Called **Monitoring the Future**, it assesses various trends in drug use in this age group. Although alcohol use appears to have declined slightly in the last 2 or 3 years, **prescription drug** use has increased. Further, because many varieties of legal and street drugs are widely available, young people frequently use two or more in combination, and alcohol is almost always one of them. The NIDA reports that finding an alcoholic under the age of 35 who is not cross-addicted to a drug like *Cannabis* or **cocaine** is becoming increasingly rare.

The patterns of alcohol abuse and alcoholism vary across the major ethnic groups in the United States—Asian/Pacific Islander, Caucasian, African American, Native American/Alaska Native, and Hispanic. Factors such as socioeconomic background, education level, gender, age, marital status, community demographics, and religion, as well as accessibility to various treatments, skew drinking patterns and complicate statistical analysis. Further, different nationalities within ethnic groups exhibit different patterns. Hispanic Americans from South America consume less alcohol than Mexican Americans; Caribbean Blacks consume less than North American Blacks; and Korean Americans consume less than Japanese Americans. In general terms, overall statistics indicate that Caucasians—especially of Northern European heritage—have higher rates of alcoholism than other ethnic groups, and, of these, males are at higher risk than females. Trends also indicate that among high school students, alcohol use is higher among Caucasian and Hispanic youth than among African Americans. In terms of gender, females—due to complex differences in their physiology and emotional makeup that make them more sensitive to drugs—become addicted to alcohol and drugs more easily and suffer greater ill effects.

On average, an 8- to 10-year gap exists from when an individual begins abusing alcohol to the time he or she seeks treatment. This is a particularly critical issue for teenagers who drink. They may develop an earlier and quickly crippling form of the disorder because their young brains are more susceptible to the highly damaging effects of ethanol. Research shows that in teens who abuse alcohol extensively, the hippocampus is reduced in volume 10 to 35 percent. Since it is the seat of memory, this could cause serious deficits. The NIDA has reported fewer individuals developing the disease after the age of 30; alcoholism nearly always starts at a younger age even though clear symptoms may not manifest until later. The U.S. Substance Abuse and Mental Health Services Administration (SAMHSA) reports that of the 14 million adult alcoholics currently in the United States, over 90 percent reported that they starting drinking before age 21. Citing statistics showing that drinking as a teenager multiplies the risk of serious alcohol problems later in life by a factor of five, the Acting Surgeon General of the United States issued a Call to Action in 2007. The appeal urges renewed efforts to pinpoint the causes and extent of underage consumption, pursue further research studying how alcohol affects the developing brain, and adopt better surveillance strategies for preventing alcohol use among the nation's youth.

### Diagnosis

How to characterize alcoholism—the consequence of an impaired sense of personal responsibility, a deficit of willpower, a vice, a symptom of another disorder, or a primary disease—has been debated for centuries and has complicated attempts to diagnose it.

#### Statistics

The following alcohol use and abuse statistics are courtesy of the U.S. Substance Abuse and Mental Health Services Administration's (SAMHSA) 2006 surveys on drug use and health. For more alcohol statistics, see Appendix D.

#### Alcohol Use

- Slightly more than half of Americans aged 12 or older reported being current drinkers of alcohol in the 2006 survey (50.9 percent). This translates to an estimated 125 million people, which is similar to the 2005 estimate of 126 million people (51.8 percent).
- More than one fifth (23.0 percent) of persons aged 12 or older participated in binge drinking (having 5 or more drinks on the same occasion on at least 1 day in the 30 days prior to the survey) in 2006. This translates to about 57 million people, similar to the estimate in 2005.
- In 2006, heavy drinking was reported by 6.9 percent of the population aged 12 or older, or 17 million people. This rate is similar to the rate of heavy drinking in 2005 (6.6 percent). Heavy drinking is defined as binge drinking on at least 5 days in the past 30 days.
- In 2006, among young adults aged 18 to 25, the rate of binge drinking was 42.2 percent, and the rate of heavy drinking was 15.6 percent. These rates are similar to the rates in 2005.
- The rate of current alcohol use among youths aged 12 to 17 was 16.6 percent in 2006. Youth binge and heavy drinking rates were 10.3 and 2.4 percent, respectively. These rates are essentially the same as the 2005 rates.
- Underage (persons aged 12 to 20) past-month and binge-drinking rates have remained essentially unchanged since 2002. In 2006, about 10.8 million persons aged 12 to 20 (28.3 percent of this age group) reported drinking alcohol during the month prior to the survey. Approximately 7.2 million (19.0 percent) were binge drinkers, and 2.4 million (6.2 percent) were heavy drinkers.
- Among persons aged 12 to 20, past-month alcohol use rates were 18.6 percent among blacks; 19.7 percent among Asians; 25.3 percent among Hispanics; 27.5 percent among those reporting two or more races; 31.3 percent among American Indians or Alaska Natives; and 32.3 percent among whites. The 2006 rate for American Indians or Alaska Natives is higher than the 2005 rate of 21.7 percent.
- Among pregnant women aged 15 to 44, binge drinking in the first trimester dropped from 10.6 percent in combined data from 2003–2004 to 4.6 percent in combined data from 2005–2006.
- In 2006, an estimated 12.4 percent of persons aged 12 or older drove under the influence of alcohol at least once in the year prior to the survey. This percentage has decreased since 2002, when it was 14.2 percent. The 2006 estimate corresponds to 30.5 million persons.

In the 1970s, three criteria emerged that most experts agreed could be used to diagnose alcoholism: (1) large quantities of alcohol had been consumed over a period of years, (2) alcohol use had led to diminished health or social status, and (3) a loss of control over the amount and frequency of use had become evident. These criteria have changed since then. Now only a loss of control is regarded as a definitive symptom, although tolerance and withdrawal are considered by some to be classic signs. The U.S. medical community usually bases formal diagnosis on the criteria published by the American Psychiatric Association (APA) in the 4th edition of the Diagnostic and Statistical Manual of Mental Disorders (DSM). Other countries generally rely on the criteria laid out in the World Health Organization's International Classification of Diseases, 10th Revision (ICD-10), which are similar to those of the DSM. Although the NIDA reports that heavy drinking is a risk factor for developing alcoholism, the disease is not defined by the amount someone drinks. Each person metabolizes alcohol differently, so what may be an excessive amount for one is not too much for another. Women, in general, are more affected by alcohol than men; what would be a moderate amount for a man could be an intoxicating or even dangerous amount for a woman, especially if she is pregnant.

A problem many experts have with the *DSM* criteria is that they describe a late stage of alcoholism when the disease is advanced and the alcoholic is very ill. Many sufferers die from complications before they reach end-stage disease. Since most experts agree that

#### DSM Criteria for Diagnosing Alcohol Dependence

The following criteria used for diagnosing alcohol *dependence* have been adapted from the 4th edition of the American Psychiatric Association's *Diagnostic and Statistical Manual of Mental Disorders (DSM)* criteria for diagnosis of substance addiction and abuse. The manual's editors use the word dependence in this edition as a synonym for addiction. Mounting pressure is on the Association to revert to addiction in the next edition.

The person should exhibit 3 or more of the following symptoms arising out of an abusive pattern of alcohol use within a 12-month period:

- 1. developing tolerance, manifested by a) the need for more alcohol to obtain the desired effect, or b) a noticeably diminished effect with continued use of the same amount of alcohol;
- 2. undergoing withdrawal, a) by showing classic symptoms of restlessness, tremor, sleeplessness, and anxiety, or b) by needing to drink to relieve those symptoms;
- 3. drinking more frequently or in greater quantities than was originally intended;
- 4. making frequent but unsuccessful attempts to control alcohol use;
- 5. spending more time to obtain alcohol, to drink, or to recover from hangovers;
- neglecting social, academic, occupational, or recreational activities or responsibilities;
- 7. continuing to use alcohol in spite of negative consequences associated with its use, such as the development of physical or psychological problems.

Source: Adapted from American Psychiatric Association, 2000.

alcoholism is progressive, they seek ways to identify the early stage of the disorder and intervene to prevent its continued development. This can be difficult because early warning signs are not always easy to detect; if they do appear, the alcoholic—or friends and family—can easily deny their significance. Other critics worry that too many high-functioning alcoholics—those whose ability to function normally at home, work, and school has not yet begun to deteriorate in apparent ways—evade diagnosis even though their drinking patterns meet the appropriate criteria.

In early efforts to identify the different faces of alcoholism, **E. M. Jellinek** (1890–1963), a Yale University-sponsored researcher, published *The Disease Concept of Alcoholism* in 1960 in which he specified 5 types of the disorder, noting that many alcoholics might easily fit more than one category. According to Jellinek, alpha alcoholics, or Type I, drank heavily to relieve anxiety or depression but did not exhibit signs of withdrawal or loss of control. Beta alcoholics, or Type II, showed none of the mental obsession or physical **dependence** associated with drinking but developed organic damage in the form of cirrhosis of the liver or pancreatitis. Gamma alcoholics, or Type III, were those who could abstain for days or weeks but quickly lost control once they began to drink; they exhibited the progressive form of the disease. Delta alcoholics, or Type IV, drank all day and evening, topping off as necessary; while they seldom became acutely intoxicated and could withdraw from alcohol entirely for a day or two, they were seldom completely sober. Epsilon alcoholics, or Type V, engaged in intense binges during which they might inflict considerable damage on themselves or others. In the United States today, alcoholism experts and **Alcoholics Anonymous** (AA) view gamma alcoholism as the embodiment of all 5 types.

Other experts subscribe to a system of categorizing alcoholics that divides drinkers into two categories: Type I are those who have fewer risk factors for the disease, develop drinking problems later in life, lean toward psychological rather than physical addiction, and have a better prognosis. Type II are those who have a genetic predisposition and other risk factors making them more vulnerable to alcoholism, who drink more compulsively and are predominantly male; their prognosis is less favorable. Most physicians and other diagnosticians do not rely on these classifications, however. Instead, they are likely to diagnose alcoholism based on criteria laid out in the *DSM*.

# Stages of Alcoholism

The initial stage of alcoholism can be easy to miss because the symptoms resemble normal drinking patterns. Some alcoholics report a subjective difference between themselves and normal drinkers in the heightened pleasure that they take from drinking from the beginning. They often develop a greater capacity for alcohol than their counterparts and find themselves arranging opportunities to drink or continuing to drink after everyone else has quit. Another danger sign is concealing the amount consumed, keeping extra stores of alcohol hidden or becoming irritable or preoccupied when alcohol is not available.

The middle stage is marked by more frequent and severe **hangovers** that may include gastrointestinal distress, shakiness, excessive perspiration, agitation, and feelings of guilt and shame. The drinker may begin to suffer from longer memory lapses and find he or she regrets impulsive behaviors he or she engaged in while intoxicated. Withdrawal symptoms become worse, sleep may be disrupted by restlessness or vivid dreams, and the individual will increasingly find him- or herself drinking or using other substances to recover from the effects of previous excesses. Complaints from family or friends, psychological or nutritional problems, and difficulties at school or work start to pile up.

In late stages, not only has the alcoholic's behavior and social structure deteriorated, but serious physical symptoms arise from accumulated assaults to the brain and the body as well. Withdrawal can provoke tormented **craving** and intense psychological discomfort; irritated stomach and intestines can produce nausea and diarrhea; neurochemical imbalances can result in mental confusion, hallucinations, even seizures. An elevated heart rate, rapid breathing, disorientation, and blackouts can be life threatening, and if severe delirium tremens develops, then death can result. If alcoholics stop drinking before that point, many can return to health if they receive appropriate medical treatment and continue to abstain from alcohol.

### **Evaluating Alcohol Use**

A variety of questionnaires have been developed in recent decades to help determine a drinker's potential for alcoholism or whether addiction has already occurred. They are useful both for treatment professionals and for concerned drinkers to help recognize dangerous drinking patterns. These tests should not be considered diagnostic, but how an individual answers them can be a powerful indicator of whether his or her use has reached dangerous levels.

#### The Cage Questionnaire\*

This test is used nationally and internationally to help primary care physicians and other treatment specialists establish a diagnosis of alcoholism. Answering 2 or more of these questions "yes" is considered clinically significant.

- Have you ever thought you should Cut down on your drinking?

   □ Yes □ No
- 2. Have you ever been Angry if criticized about your drinking?  $\square$  Yes  $\square$  No
- 3. Have you ever felt **G**uilty about your drinking? ☐ Yes ☐ No
- 4. Have you ever had an **E**ye opener (a drink first thing in the morning to treat hangover symptoms)? ☐ Yes ☐ No

Source: Adapted from Ewing, 1984.

\*Note: A variation on this questionnaire is the CUGE, in which question #2 is replaced by "Have you ever driven a vehicle Under the influence of alcohol?"

### The Michigan Alcohol Screening Test (MAST)

The Michigan Alcohol Screening Test (MAST) is a widely used self-administered test. Scoring is indicated at the end.

- 1. Do you feel you are a normal drinker? ("normal"—drink as much as or less than most people) ☐ Yes ☐ No
- 2. Have you ever awaken the morning after drinking the night before and could not remember a part of the evening? ☐ Yes ☐ No
- 3. Does any near relative or close friend ever worry or complain about your drinking? ☐ Yes ☐ No
- Can you stop drinking without difficulty after 1 or 2 drinks?

   ☐ Yes ☐ No
- 5. Do you ever feel guilty about your drinking? ☐ Yes ☐ No

6.	Have you ever attended a meeting of Alcoholics Anonymous (AA)? ☐ Yes ☐ No
7	Have you ever gotten into physical fights when drinking? ☐ Yes ☐ No
	Has drinking ever created problems between you and a near relative or close friend? ☐ Yes ☐ No
9.	Has any family member or close friend gone to anyone for help about your
	drinking? ☐ Yes ☐ No
	Have you ever lost friends because of your drinking? ☐ Yes ☐ No
11.	Have you ever gotten into trouble at work because of drinking?  ☐ Yes ☐ No
	Have you ever lost a job because of drinking? ☐ Yes ☐ No
13.	Have you ever neglected your obligations, your family, or your work for 2 or more days in a row because you were drinking? $\square$ Yes $\square$ No
14.	Do you drink before noon fairly often? ☐ Yes ☐ No
15.	Have you ever been told you have liver trouble such as cirrhosis?  ☐ Yes ☐ No
16.	After heavy drinking have you ever had delirium tremens (DTs), severe shaking, visual or auditory (hearing) hallucinations? ☐ Yes ☐ No
17	Have you ever gone to anyone for help about your drinking? $\square$ Yes $\square$ No
	Have you ever been hospitalized because of drinking? ☐ Yes ☐ No
	Has your drinking ever resulted in your being hospitalized in a psychiatric ward? ☐ Yes ☐ No
20.	Have you ever gone to any doctor, social worker, clergyman or mental health clinic for help with any emotional problem in which drinking was part of the problem? ☐ Yes ☐ No
21.	Have you been arrested more than once for driving under the influence of alcohol? ☐ Yes ☐ No
22.	Have you ever been arrested, even for a few hours, because of other behavior while drinking? ☐ Yes ☐ No (If Yes, how many times?)
Scoring: Score	1 point if you answered the following:
1. 1	
2. \	
3. \	
4. 1	
5. Y	
6. Y	
7. t	hrough 22: Yes
Add the	scores and compare to the following score card:
3 –	2: No apparent problem 5: Early or middle problem drinker • <b>more</b> : Problem drinker
Source: 1	Adapted from Selzer, 1971.

## AUDIT (Alcohol Use Disorder Identification Test)

This test is widely used to screen heavy and addictive alcohol use and indicate when to consult a health professional. "Alcohol" includes all alcoholic beverages.

1. How often do you have a drink containing alcohol?
$\square$ Never (0)
☐ Monthly or less (1)
$\square$ 2 to 4 times a month (2)
$\square$ 2 to 3 times per week (3)
$\square$ 4 or more times a week (4)
2. How many drinks containing alcohol do you have on a typical day when
you are drinking?
□ 1 to 2 (0)
□ 3 or 4 (1)
□ 5 or 6 (2)
□ 7 to 9 (3)
□ 10 or more (4)
3. How often do you have 6 or more drinks on one occasion?
□ Never (0)
☐ Less than monthly (1)
☐ Monthly (2)
☐ Weekly (3)
☐ Daily or almost daily (4)
4. How often during the last year have you found that you were not able to
stop drinking once you had started?
$\square$ Never (0)
☐ Less than monthly (1)
☐ Monthly (2)
□ Weekly (3)
☐ Daily or almost daily (4)
5. How often during the last year have you failed to do what was normally
expected from you because of drinking?
$\square$ Never (0)
☐ Less than monthly (1)
☐ Monthly (2)
☐ Weekly (3)
☐ Daily or almost daily (4)
6. How often during the last year have you needed a first drink in the morning
to get yourself going after a heavy drinking session?
□ Never (0)
☐ Less than monthly (1)
☐ Monthly (2)
☐ Weekly (3)
☐ Daily or almost daily (4)

7. How often during the last year have you had a feeling of guilt or remorse after drinking?
□ Never (0)
☐ Less than monthly (1)
☐ Monthly (2)
□ Weekly (3)
☐ Daily or almost daily (4)
8. How often during the last year have you been unable to remember what
happened the night before because you had been drinking?
□ Never (0)
☐ Less than monthly (1)
☐ Monthly (2)
□ Weekly (3)
☐ Daily or almost daily (4)
9. Have you or someone else been injured as a result of your drinking?
□ No (0)
☐ Yes, but not in the last year (2)
☐ Yes, during the last year (4)
10. Has a friend, relative, doctor, or other health worker been concerned about
your drinking or suggested you cut down?
$\square$ No (0)
Yes, but not in the last year (2)
☐ Yes, during the last year (4)
Add the scores and compare to the following:
<b>0 − 3</b> : No apparent problem
4 – 7: Drinking should be a matter for concern
8+: Drinking has reached unhealthy levels.
16+: Seek professional help
Source: Adapted from World Health Organization.http://www.who.int/substance_abuse/publications/alcohol/en/index.html

The American Academy of Pediatrics (AAP), recognizing that the manifestations of alcoholism in children and adolescents can vary from those in older people, has broken down the progression of the disorder into 3 stages in young people. Stage 1 is the experimentation stage during which teens indulge with their friends occasionally, perhaps on weekends only, and only as a recreational pursuit. Stage 2 occurs when teens actively try to obtain alcohol, especially when it is to relieve stress or deal with negative emotions of some kind. Stage 3 involves a preoccupation with alcohol, an inability to control its use, and significant physical dependence that can result in severe withdrawal symptoms if alcohol use is discontinued.

The physical damage alcohol causes can be a diagnostic tool. In earlier stages, injuries and accidents may increase. In later stages, poor nutrition, high blood pressure, the appearance of a spidery network of facial veins, weakened bones, heart arrhythmia or congestive heart failure, anemia, and a host of other serious ailments may develop. Chronic alcoholism is responsible for over 20 percent of patients going to see their physicians, and 50 percent of emergency room visits are reported to involve alcohol. Evidence also suggests

that people genetically predisposed to alcoholism may be more vulnerable to severe forms of organ damage that drinking can cause.

## History of Alcoholism

The term "alcoholism" did not exist until 1849 when the Swedish physician Magnus Huss (1807–1890) called its group of chronic symptoms "Alcoholismus chronicus." The word did not achieve widespread use in the United States until after the Civil War. Previously, the condition was often referred to as "habitual drunkenness," "intemperance," "dipsomania," or "inebriety." The latter two terms were in most frequent use at the end of the 19th century, but the disorder itself has been documented since early recorded history. Aristotle (384–322 B.C.E.) was not the first to refer to alcoholism as a significant problem for the affected individual and for society, but he was one of the more prominent early figures to do so. Dipsomania, coined in 1819, initially referred to binge drinking punctuated by periods of abstention whereas inebriety was defined as an addiction to any intoxicating or mind-altering substance such as alcohol or cocaine. Alcoholism gradually began to replace these terms during the final quarter of the 19th century, and by the time **Prohibition** was repealed a few decades later, the term had become synonymous with alcohol addiction.

Understanding the nature of alcoholism has been more problematic. Despite records dating to ancient times referring to it as a disease, drunkenness was also defined for many centuries in moral and religious terms as a sin that arose out of licentiousness and depravity. Moderate alcohol use was viewed differently, however. In the 1600s, colonial settlers, who were accustomed to substituting alcohol for the polluted water found in the public supplies of their native country, tended to drink a great deal. Although they viewed drunkenness as the work of the Devil, they regarded alcohol as a nurturing substance provided by God, which they used freely and nearly every day. Unfortunately, the settlers also passed on a taste for alcohol to Native Americans, whose genetic heritage and culture had not prepared them for its devastating effects. The early temperance reform in the United States may have begun with Native Americans struggling with addiction within their population, but Benjamin Rush (1745-1813) has been the person most closely associated with the U.S. temperance movement. In 1790, countering the prevailing view that alcohol offered healthful benefits, the physician argued that excessive consumption of alcohol, especially distilled spirits, could lead to disease. He even linked alcohol addiction to heredity and proposed that special hospitals be constructed to house inebriates. Although his position was that the enjoyment of moderate quantities of beer and wine was a wholesome pleasure, many viewed his warnings about the use of hard liquor as justification for the moral model of addiction that rejected all alcohol use; this model received wide support, especially among evangelicals. In his 1825 sermons later published as "Six Sermons on the Nature, Occasions, Signs, Evils and Remedy for Intemperance," the Reverend Lyman Beecher (1775–1863) of Connecticut not only proclaimed the evils of alcohol but called for prohibiting its sale or manufacture. An early proponent of prohibition, Beecher also helped fuel the birth of temperance societies that supported abstinence. The first, conceived in 1826, was the American Society for the Promotion of Temperance. Renamed the American Temperance Union in the 1830s, it was formed by evangelical clergymen and was the forerunner of numerous reform movements that proliferated during the first half of the 19th century. Among these were the Sons of Temperance, founded in 1842, and the Washingtonians, a group organized by several alcoholics who took the pledge to abstain from alcohol. In 1829, The Philanthropist, the U.S.'s first newspaper devoted to


promoting temperance, began to spread word of the movement's growth. Women, who usually suffered the most from their husbands' alcoholic excesses, were the most fervent supporters of temperance, and by the middle of the 1830s they had helped temperance groups spread throughout the United States. When moral persuasion did not appear to convince alcoholics to stop drinking, many of these groups disbanded. Some of their founding principles—creating the idea of anonymity, providing material goods to impoverished alcoholics, and encouraging members to reach out to suffering nonmembers—were reborn in later years in the Salvation Army and AA.

Although the influence of temperance societies waned in the latter half of the 19th century, the message that alcohol was no health tonic had reached Americans; per capita consumption declined from an average of 6 gallons per year to about 2.5 gallons per year, roughly where it stands today. About this same time, the disease concept of alcoholism gained wider acceptance particularly within the medical community and led to the creation of several inebriate asylums designed to house suffering alcohol addicts and gain further insights into what was viewed as a "constitutional susceptibility" to the disorder. The American Association for the Study and Cure of Inebriety, founded in 1870, sponsored the creation of many of these institutions. In 1880, Lesley Keeley (1832–1900) opened the first of more than 30 private sanatoriums in the nation dedicated to treatment.

Despite this widespread support for a physiological basis of addiction, many remained committed to the belief that the alcoholic was a sinner whose only redemption lay in divine grace. Zealous temperance proponents advised penitent alcoholics to attend gospel meetings and pray for their deliverance via miraculous cures. Taking a more moderate view, scientists argued that alcoholics must restore weakened bodies and heal poisoned minds before their moral perspective could be expected to return. To bridge the two viewpoints, many physicians recommended a combined approach that focused on healing the physical body and bolstering the addict's moral foundation with less fervently religious means.

Nevertheless, temperance efforts prevailed. The Salvation Army formed in 1865 by William Booth (1829–1912) in London, England, arose primarily as a Christian-inspired "army" to engage in spiritual warfare against poverty and other ills of society, including alcoholism, which Booth regarded as a disease of indulgence. The Army's mission of charity, its philosophy of personal redemption through God's salvation, and its advocacy of a disciplined life of morality and abstinence from alcohol and **tobacco** were early models for other groups promoting temperance. One such group, the Women's Christian Temperance Union (WCTU) formed in 1874, lobbied for the closing of liquor establishments. Although a movement to establish a Prohibition Party failed to materialize, temperance gathered momentum and the WCTU, which doubled its membership during the 1880s, became a powerful supporter.

As the United States struggled to deal with cultural pressures emerging from industrialization and immigration, temperance groups often succeeded in linking these phenomena to the problems associated with "Demon Rum." Industrialists like Henry Ford and Pierre du Pont supported both the formation of the Anti-Saloon League in 1895 and the revival of the prohibition movement. The League gained power during the next few years and successfully shut down drinking establishments during the early 20th century. About the same time, **Carrie Amelia Nation** (1846–1911), who claimed to have been called on by God to destroy with a hatchet local bars, deepened religion's influence in the cause. So too did William Jennings Bryan (1860–1925), a prominent lobbyist for the Anti-Saloon League who also urged that the fight be taken directly to the saloons. These measures



WOMANS HOLLY WAIR.

Women, who often suffered the most from their husbands' excessive drinking, became very active in the temperance movement during the 1800s. This 1874 political cartoon depicts crusading women clutching hatchets similar to the one famously wielded by Carrie Nation.

succeeded in publicizing the cause of temperance and helped reduce alcohol use. The restrictions imposed on the use of grain during World War I drove down production of alcoholic beverages, further contributing to the suppression of alcohol consumption. Not long after Congress passed the Harrison Anti-Narcotic Act of 1914 to restrict the availability of certain drugs, a receptive public proved willing to support new laws that culminated in Prohibition.

Although the Anti-Saloon League proposed the legislation, it was guided through Congress by a zealously religious congressman from Minnesota named Andrew J. Volstead and became known as the Volstead Act. Voted in as the 18th Amendment to the U.S. Constitution in October 1919, the bill was vetoed by President Woodrow Wilson and returned to Congress where the veto was promptly overridden. The amendment was ratified by the states and Prohibition became law on January 20, 1920. The legislation underlying Prohibition defined "intoxicating liquors" and prohibited their sale, manufacture, and transport within the United States.

Prohibition was a failure. Although alcohol use fell off dramatically at first, the U.S. public proved unwilling to give up alcohol use entirely. As efforts to obtain the substance through illegal means expanded in the face of inadequate government funding allocated to enforce the legislation, an industry of corruption began to flourish, outmaneuvering and overwhelming any attempts to curtail it. Illegal, or "bootlegged," liquor smuggled into the United States and diluted with water or even toxic additives sloshed through supply networks established by organized crime. Liquor-making instruction manuals were in wide circulation, and in rural pockets of the United States, private stills produced moonshine that people concealed from authorities in hip flasks and hollowed-out canes. Although law enforcement officials generally drew the line at searching the homes of private individuals using alcohol strictly for their own use, their property, where liquor could be manufactured, was fair game. Almost three-quarters of a million stills were seized during the first 5 years of Prohibition, but loopholes in the law that allowed industrial use of grain alcohol and permitted churches to buy unlimited quantities of wine nurtured a California grape industry that gladly supplied its product to a thirsty public. When the U.S. stock market crashed in 1929, Americans suffering the economic crisis wrought by the Great Depression lost their enthusiasm for punitive laws restricting alcohol use. After President Franklin Delano Roosevelt cut funding for enforcing Prohibition, the 21st Amendment repealed the act entirely in 1933.

As the temperance movement flickered out with the failure of Prohibition, alcoholism again came to be viewed as a disease to be regarded in more compassionate terms. One group that attempted to do so was the Craigie Foundation. Evolving out of the Emmanuel Movement in 1909, which originally focused on group and individual therapy, the Craigie Foundation espoused treatment that combined religion and psychotherapy in church meetings conducted by clergy and staff. In an attempt to help addicts break the addictive cycle, support was offered by peer group members to help alcoholics with employment and other day-to-day matters. Although the movement represented a breakthrough by addressing psychology, medicine, religion, and social issues in its overall approach, it relied too heavily on Freudian psychoanalytic theory rather than behavioral modification to help alcoholics regain normal functioning.

The Oxford Group, originally established as an evangelical religious movement by the Reverend Frank Nathan Daniel Buchman (1878–1961), would embrace a philosophy that would become the foundation of many modern treatments models. One of its members, **Bill Wilson** (1895–1971), broke away from the group in 1937 along with another alcoholic named **Bob Smith** (1879–1950), but not before forming AA in 1935. Rejecting some of Buchman's more controversial practices but adopting several core principles from the Oxford Group—focusing on service to others, taking moral inventory, embracing the concept of powerlessness, and turning over control of one's life to God—they wrote the famous 12 steps that underlie many treatment programs and published *Alcoholics Anonymous* in 1939, which codified their beliefs and presented stories of other alcoholics that

AA members continue to read for inspirational support. A core figure involved in the early evolution of AA was **William D. Silkworth** (1873–1951), a physician who had treated Bill Wilson and became an early proponent of the disease theory of alcoholism; rejecting compulsive drinking as a moral issue, Silkworth likened alcoholism to an allergy.

Although the disease concept had originated outside of AA, members now use the term to refer to the physical, mental, emotional, and spiritual impoverishment that alcoholism produces. Viewing the disorder as a primary disease, the organization differs from many specialists who believe that alcoholism is symptomatic of other psychological problems, particularly underlying **anxiety disorders**, depression, or posttraumatic stress disorders, and that its management relies both on behavioral modification and on mental health therapy.

### The Modern Alcoholism Movement

In the early 1940s, several organizations were involved in emerging campaigns known as the modern alcoholism movement that sought to establish alcoholism as a disease. In 1944, Marty Mann (1904–1980), an alcoholism researcher affiliated with Yale's Center of Alcohol Studies who cofounded the National Committee for Education on Alcoholism (NCEA) with E. M. Jellinek (1890-1963), was especially influential in the movement. The first female member of AA, she declared unequivocally that alcoholism was a disease, although Jellinek was more cautious. Other scientists of the time like Harry Tiebout (1896-1966), a psychiatrist who identified alcoholism as an illness, were fearful that such a characterization was oversimplified. Nevertheless, through their involvement with NCEA, Mann and Jellinek as well as AA's Bill Wilson, an advisor to the NCEA, endorsed both the disease concept and the value of AA as a therapeutic approach. Treatment programs based on AA's philosophy would form during this period at the Pioneer House, Hazelden, and Willmar State Hospital in Minnesota, which would become known as the Minnesota model. For a time, Mann and Jellinek enjoyed the prestige afforded by their association with Yale University, but this relationship ended in 1949 when the new director of Yale's Center of Alcohol Studies objected to their lack of scientific data to support their disease model of addiction and alcoholism.

During the 1950s, an increasing number of organizations joined AA in defining alcoholism as a disease. In 1954, Ruth Fox (1895-1989) founded the American Society of Addiction Medicine (ASAM), which echoed AA's principles and sought, as it does currently, to have addiction medicine included in the pantheon of bona fide medical specialties. The American Medical Association (AMA), the American Hospital Association (AHA), and the World Health Organization (WHO) endorsed the disease concept during this period, and, in 1961, the National Institute of Mental Health (NIMH) and what was then the Department of Health, Education, and Welfare (DHEW) jointly sponsored a commission recommending the establishment of a national forum for studying alcoholism. Both AA and Marty Mann of the NCEA, whose name changed to the National Council on Alcoholism and Drug Dependence (NCADD) in 1990, supported this effort, which resulted in 1970's Comprehensive Alcohol Abuse and Alcoholism Prevention, Treatment and Rehabilitation Act. Known more commonly as the Hughes Act, the legislation created the National Institute on Alcohol Abuse and Alcoholism (NIAAA) that provides federal funding for studies of treatment-related programs. Many private-sector individuals contributed financial and other resources to the cause, including R. Brinkley Smithers (1907–1994), an heir to the founder of International Business Machines (IBM).

By the 1970s and 1980s there was increasing acceptance of the disease concept and growing support for education, **prevention**, and treatment approaches. A courageous decision by First Lady **Betty Ford** (1918–) to publicize her struggle with alcoholism was influential in removing much of its stigma and educating the nation on the complex issues that surround it. Hospital- and rehabilitation center-based programs as well as private counseling increasingly came to be covered by major health insurers as alcoholism, and drug addiction in general, entered the realm of public health.

There have been some notable critics of this trend. In 1988, the U.S. Supreme Court challenged the AMA's definition of alcoholism as a disease, referring to it instead as "willful misconduct," but this may have resulted from imprecise definitions of alcoholism centered on heavy drinking rather than true dependence. Herbert Fingarette (1921-), a WHO consultant on alcoholism and addiction who published Heavy Drinking: The Myth of Alcoholism as a Disease in 1988, rejected decades of research suggesting a biological basis for the disorder. He challenged the loss-of-control concept that characterized a defining symptom of alcoholism by suggesting that circumstance and motivation affected the level of control someone could exert over his or her drinking. He also observed that support for the disease model was fueled by a political and economic agenda; powerful lobbies controlled funds allocated to treatment institutions that had been founded on the disease principle, and it was in their interest to maintain the status quo. In addition, Fingarette suggested that the disease model excused society from addressing the more complex economic, sociological, and psychological causes of alcoholism and allowed alcoholics—who often served as lay staff at rehabilitation centers and were the very heart of AA—to justify the powerlessness that was at the core of their 12-step philosophy. Another prominent alcoholism researcher, George Vaillant (1934-), Professor of Psychiatry at Harvard Medical School, took a more balanced view in his 1995 The Natural History of Alcoholism Revisited. Although he asserts the belief that alcoholism is a disease, he disputes some of the founding principles of the AA position—that it is necessarily progressive or that in the early stages it cannot be controlled. In countering Fingarette's arguments, he acknowledged that although alcoholism was a deviant behavior that must be addressed, the fact that alcoholics have a mortality rate 2 to 4 times higher than the average person placed the disorder into the disease category and required that it be treated medically.

The debate continues into the 21st century; as the scientific community finds new evidence to support the disease model, skeptics present compelling arguments to refute it. Nevertheless, the perception that alcoholism is a disease, at least in many respects, has become firmly entrenched and drives most modern treatment approaches.

#### Causes

Most researchers believe the causes of alcoholism lie both in biology and in environmental factors, and some cite convincing evidence that the former plays the more significant role. Biology and genetics underlie metabolic disorders, ethnic susceptibilities, certain prenatal influences, and networks of neurotransmitters and neuromodulators in the brain, all of which subtly contribute to a person's vulnerability to alcoholism. Studies conducted to distinguish genetic from environmental influences found that adoptees who had an alcoholic biological parent were 2 to 3 times more likely to become alcoholic regardless of whether either adoptive parent was an alcoholic. On the other hand, studies also confirm that the absence of alcoholism in an adoptive family can help reduce the impact of genetic risk. Nevertheless, comparisons in the incidence of alcoholism in twins showed that if one

identical twin is an alcoholic, the likelihood of alcoholism afflicting the other twin—who shares the same genes—is significantly higher than in fraternal twins, who have different genes. Twin studies have also suggested that the more severe forms of alcoholism are more heritable and the less severe forms are less so.

Among certain Asian populations, a variant of the *ALDH1* gene interferes with alcohol metabolism in such a way that even small amounts of alcohol can make the drinker violently sick. Although rare in people of European descent, this variant is present in a third to half of Asians and is protective in this population because its effect is such a powerful deterrent to alcohol use.

During the 1970s, a researcher named **Kenneth Blum** (1939–) at the University of Texas conducted experiments that convinced him and many of his associates that neurotransmitters like serotonin, GABA, and glutamate have critical roles in alcoholism. During the 1980s as his investigations led him to molecular genetics, his work with Ernest Noble (1929–), the former director of the National Institutes of Health's NIAAA, revealed the significance of the dopamine D2 allele in the disease. This confirmed the association of certain genes with alcoholism and helped launch a series of investigations within the scientific community as a whole into the **genetics of addiction**.

In addition to molecular studies that allow researchers to pinpoint variants in DNA common only to alcoholic family members, researchers are looking at measurable, internal physical traits called endophenotypes that may help assess an individual's risk. Brain activity is an example. Observing and recording how the brain reacts to excitatory stimuli such as alcohol can tell researchers about the balance or imbalance between excitatory and inhibitory processes in the brain. This biological activity may prove to be as reliable a marker as genetic variants in predicting one's risk for alcoholism. Recent studies of differences in brain activity between alcoholics and nonalcoholics reveal that the former have a muted response to certain stimuli in comparison to the reaction measured in nonalcoholics. Known as the P300 response, this significantly weaker reaction has been measured even in abstinent alcoholics and in the children of alcoholics, suggesting that it is a functional difference in brain biology that not only predicts risk but may also be one of the causes of the disease.

However, over half of all children born to alcoholics do not become alcoholic. Environmental issues cannot be tested as neatly as patterns of inheritance and DNA, but environmental variables can significantly affect risk. Customs in a given culture or religion, the accessibility of alcoholic beverages in industrialized countries, academic or occupational stress, peer pressure, family discord, and the degree of parental supervision over adolescent behavior can influence whether or not someone develops alcoholism or whether he or she drinks alcohol at all. Age and gender increase risks that biology and environment pose—some statistics state that males are 5 times more likely than females to become alcoholics—and so does smoking. Children who begin smoking before age 13 are at a significantly higher risk; researchers are not sure why, but some believe it is related to personality. Others believe this tendency is based in biology—the same neural pathway rewarded by the use of **nicotine** responds to alcohol. Those who are drawn to higher-risk behaviors are more likely to smoke, drink alcohol, and engage in other dangerous activities.

Within the broad categories of heredity and environment are individual traits associated with heightened risk. Medical experts have noted a powerful link between alcoholism and psychological factors such as excessive shyness, depression, a tendency to isolate, hostility, and self-destructive impulsivity. Although heavy drinking is not necessarily a sign of alcoholism, excessive long-term alcohol use dramatically increases risk. So do other patterns

**Table 8.** Tobacco Product and Alcohol Use in the Past Month among Persons Aged 12 to 17, by Gender: Percentages, 2002–2006

GENDER/SUBSTANCE	2002	2003	2004	2005	2006
Total					
Tobacco Products1	15.2 <sup>b</sup>	$14.4^{\rm b}$	$14.4^{\rm b}$	13.1	12.9
Cigarettes	$13.0^{b}$	12.2 <sup>b</sup>	$11.9^{b}$	10.8	10.4
Smokeless Tobacco	$2.0^a$	2.0	2.3	2.1	2.4
Cigars	4.5	4.5	$4.8^{\rm b}$	4.2	4.1
Pipe Tobacco	0.6	0.6	0.7	0.6	0.7
Alcohol	17.6a	17.7ª	17.6a	16.5	16.6
Binge Alcohol Use <sup>2</sup>	10.7	10.6	11.1ª	9.9	10.3
Heavy Alcohol Use <sup>2</sup>	2.5	2.6	2.7	2.4	2.4
Male					
Tobacco Products1	16.0 <sup>b</sup>	15.6 <sup>b</sup>	15.3 <sup>a</sup>	14.2	14.0
Cigarettes	12.3 <sup>b</sup>	11.9 <sup>b</sup>	$11.3^{a}$	10.7	10.0
Smokeless Tobacco	$3.4^{a}$	3.7	4.0	3.7	4.2
Cigars	6.2	6.2	6.6 <sup>b</sup>	5.8	5.5
Pipe Tobacco	0.7	0.9	0.9	0.8	0.9
Alcohol	17.4	17.1	17.2	15.9	16.3
Binge Alcohol Use <sup>2</sup>	11.4	11.1	11.6	10.4	10.7
Heavy Alcohol Use <sup>2</sup>	3.1	2.9	3.2	3.0	2.8
Female					
Tobacco Products1	$14.4^{\rm b}$	$13.3^{b}$	13.5 <sup>b</sup>	11.9	11.8
Cigarettes	13.6 <sup>b</sup>	12.5 <sup>b</sup>	12.5 <sup>b</sup>	10.8	10.7
Smokeless Tobacco	0.4	0.3	0.4	0.4	0.4
Cigars	2.7	2.7	2.8	2.5	2.7
Pipe Tobacco	0.4	0.3	0.5	0.4	0.4
Alcohol	17.9	$18.3^{a}$	18.0	17.2	17.0
Binge Alcohol Use <sup>2</sup>	9.9	10.1	10.5	9.4	9.9
Heavy Alcohol Use <sup>2</sup>	1.9	2.3	2.1	1.8	1.9

 $<sup>^{\</sup>mathrm{a}}\mathrm{Difference}$  between estimate and 2006 estimate is statistically significant at the 0.05 level.

Source: SAMHSA.

of drinking. At one time, predictions were that only people with a genetic predisposition were likely to cross the line between normal and alcoholic drinking. In more recent years, experts are finding that more people with no genetic link are becoming alcoholics. They attribute this to adolescent binge drinking and teens' tendency to combine alcohol with other drugs.

# Effects of Alcohol

Aside from intoxication and the potentially destructive behavior it promotes, the most frequently reported short-term effects of alcohol use are hangovers. These vary depending

<sup>&</sup>lt;sup>b</sup>Difference between estimate and 2006 estimate is statistically significant at the 0.01 level.

<sup>&</sup>lt;sup>1</sup>Tobacco Products include cigarettes, smokeless tobacco (i.e., chewing tobacco or snuff), cigars, or pipe tobacco.

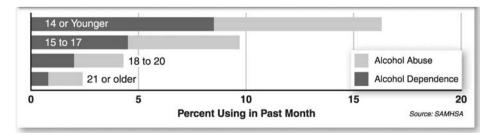
<sup>&</sup>lt;sup>2</sup>Binge Alcohol Use is defined as drinking 5 or more drinks on the same occasion (i.e., at the same time or within a couple of hours of each other) on at least 1 day in the past 30 days. Heavy Alcohol Use is defined as drinking 5 or more drinks on the same occasion on each of 5 or more days in the past 30 days; all heavy alcohol users are also binge alcohol users.

**Table 9.** Tobacco Product and Alcohol Use in the Past Month among Persons Aged 18 to 25, by Gender: Percentages, 2002–2006

GENDER/SUBSTANCE	2002	2003	2004	2005	2006
Total					
Tobacco Products1	45.3a	44.8	44.6	44.3	43.9
Cigarettes	$40.8^{\rm b}$	$40.2^{b}$	39.5	39.0	38.4
Smokeless Tobacco	4.8	$4.7^{a}$	4.9	5.1	5.2
Cigars	$11.0^{b}$	11.4	12.7	12.0	12.1
Pipe Tobacco	1.1	$0.9^{b}$	1.2	1.5	1.3
Alcohol	60.5 <sup>a</sup>	61.4	60.5ª	60.9	61.9
Binge Alcohol Use <sup>2</sup>	40.9	41.6	41.2	41.9	42.2
Heavy Alcohol Use <sup>2</sup>	14.9	15.1	15.1	15.3	15.6
Male					
Tobacco Products1	52.1	51.7	51.7	51.6	51.0
Cigarettes	$44.4^{\rm b}$	44.2ª	43.5	42.9	41.9
Smokeless Tobacco	9.4	$8.9^{2}$	9.5	9.7	9.9
Cigars	16.8 <sup>b</sup>	$17.3^{a}$	19.7	18.3	18.7
Pipe Tobacco	$1.7^{a}$	$1.4^{\rm b}$	2.1	2.3	2.2
Alcohol	65.2	66.9	64.9	66.3	65.9
Binge Alcohol Use <sup>2</sup>	50.2	51.3	50.1	51.7	50.2
Heavy Alcohol Use <sup>2</sup>	21.1	21.2	21.2	21.7	21.0
Female					
Tobacco Products1	38.4	37.8	37.4	36.9	36.8
Cigarettes	37.1ª	36.2	35.5	35.0	34.9
Smokeless Tobacco	0.3	0.4	0.4	0.5	0.4
Cigars	5.2	5.5	5.8	5.6	5.5
Pipe Tobacco	0.4	0.4	0.4	0.6	0.5
Alcohol	55.7a	55.8ª	56.0 <sup>a</sup>	55.4 <sup>b</sup>	57.9
Binge Alcohol Use <sup>2</sup>	$31.7^{b}$	$31.8^{a}$	$32.3^a$	31.9a	34.0
Heavy Alcohol Use <sup>2</sup>	8.7 <sup>b</sup>	9.0ª	8.8ª	8.8ª	10.0

 $<sup>^{\</sup>mathrm{a}}\mathrm{Difference}$  between estimate and 2006 estimate is statistically significant at the 0.05 level.

Source: SAMHSA.



Alcohol Dependence or Abuse in the Past Year among Adults Aged 21 or Older, by Age at First Use of Alcohol: 2006

<sup>&</sup>lt;sup>b</sup>Difference between estimate and 2006 estimate is statistically significant at the 0.01 level.

<sup>&</sup>lt;sup>1</sup>Tobacco Products include cigarettes, smokeless tobacco (i.e., chewing tobacco or snuff), cigars, or pipe tobacco.

<sup>&</sup>lt;sup>2</sup>Binge Alcohol Use is defined as drinking 5 or more drinks on the same occasion (i.e., at the same time or within a couple of hours of each other) on at least 1 day in the past 30 days. Heavy Alcohol Use is defined as drinking 5 or more drinks on the same occasion on each of 5 or more days in the past 30 days; all heavy alcohol users are also binge alcohol users.

#### Clues to Alcohol Abuse among Adolescents

The following behaviors and symptoms are warning signs that children or teens are in crisis. They may be signs of serious emotional problems or they may be directly related to alcohol abuse. A teenager exhibiting several of these symptoms may need to be evaluated by a physician or mental health professional.

- Increased risk-taking behavior: driving under the influence, engaging in unsafe or promiscuous sex, fighting, or violence
- Problems at school: poor grades, suspension, decreased attendance
- Isolation or rejection of old friends for a different set of associates
- Impaired communication with family, increased secrecy
- Running away from home
- Depression—sleeping or eating difficulties, mood swings, excessive sadness or suicidal feelings, lethargy, weight loss
- Anxiety, restlessness, agitation, excessive sweating
- Changes in personal hygiene, clothing styles, grooming
- Bloodshot eyes and/or wearing sunglasses at odd times to disguise eyes
- Money problems
- Distrustfulness, paranoia, resentment
- Insomnia
- Smelling of alcohol
- · Cigarette use; adolescents who smoke are more likely to use drugs
- · Vomiting in bed
- Evidence of drug use (pop-tops, burnt matches, paraphernalia)

on the quantity of alcohol consumed and the duration of the drinking period; initially, the headaches and gastritis they produce are not serious. Blackouts, that is, short periods of memory lapses, are commonly seen in heavy drinking but are not necessarily signs of addiction. With repeated alcohol use, hangover symptoms worsen and may involve nausea and distressing psychological symptoms. With longer-term abuse, people may lose some sensation in their hands and feet as a result of peripheral neuropathy and are likely to experience some confusion or memory problems linked to shrinkage of the brain, particularly the hippocampus, which is considered the seat of memory. Although altered brain anatomy can return to normal during abstinence, prolonged assaults on brain cells can produce permanent damage. Eventually, cells subjected to the effects of heavy use will die, resulting in dementia. Incalculable damage can be done to other people as a result of an alcoholic's behavior from automobile accidents to emotional and physical abuse directed at the alcoholic's spouse, children, coworkers, or friends.

The following are some of the serious effects associated with excessive alcohol use. Some of these can be reversed to some degree with abstinence; others are permanent.

*Alcohol poisoning* is the result of ingesting more alcohol than the liver can process; the drinker can die from alcohol poisoning if he or she cannot eliminate it from his or her system through vomiting or through medical intervention to pump the stomach.

Alcoholic psychoses are a wide range of disorders characterized by severe brain dysfunction that includes auditory and visual hallucinations, dementia, irrational behavior, or

amnesia. These are medical emergencies. Treated in time, in a hospital or clinic setting with appropriate medications, most patients can recover as long as all alcohol consumption stops.

*Bone* growth slows in heavy drinkers; teens may have stunted growth and adults may develop osteoporosis.

*Brain* shrinkage occurs in chronic heavy drinkers, especially the areas of planning, reasoning, balance, and certain kinds of learning.

*Cancer*: Long-term heavy drinkers have an increased risk of head and neck, esophageal, lung, bladder, colon, and liver cancers. The likelihood of these cancers is increased if the drinker also smokes.

Delirium tremens (DTs) represent a psychotic state, an extreme reaction that an alcoholic has to the withdrawal of alcohol. It begins with anxiety attacks, frightening dreams, and deep depression and progresses to a medical emergency when the person exhibits a high pulse, elevated temperature, disorientation, and terrifying hallucinations. It should be managed medically and will begin to resolve within 12 to 24 hours, although it might take as much as 1 to 2 weeks for symptoms to subside entirely.

*Dementia* is a brain dysfunction marked by personal and intellectual deterioration, and stupor. It may be a permanent result of chronic alcoholism.

Depression is often cited as a cause of alcoholism and it can be the result as well.

Esophageal varices are inflamed veins in the esophagus from chronic irritation due to alcohol use; they are related to liver deterioration and result in bleeding into the esophagus. Esophageal varices are a serious medical condition requiring immediate attention and permanent abstinence.

Fetal alcohol spectrum disorders: Pregnant women who drink are feeding alcohol to their unborn babies, which can cause serious birth defects and neurological problems. Fetal alcohol syndrome is the most common of these disorders and is a lifelong condition in which the child has abnormal features and retarded development.

Gastrointestinal problems associated with alcohol use include inflammation of the esophagus, stomach, and intestines, and excess acid reflux from the stomach (gastroe-sophageal reflux disease, or GERD) or bleeding. Gastritis, inflammation of the stomach lining, arises from a weakening of the mucous membrane that lines and protects the stomach from digestive acids, and it can produce a series of symptoms and disorders such as bloating, nausea, indigestion, internal bleeding, stomach and intestinal ulcers, and colitis.

Hangovers, the body's reaction to withdrawing from recent alcohol use, tend to become progressively severe as drinking patterns intensify and worsen. Symptoms include physical discomforts such as headaches or nausea; early-morning awakening accompanied by pounding heart and sweating; dehydration; and the "shakes." Psychological effects include anxiety, agitation, and depression. To avoid a hangover, drinkers should keep their blood alcohol level below 0.05 percent, although this varies slightly from person to person.

Heart disease: Alcohol can damage the heart so that it is unable to pump effectively. This can produce a range of serious problems such as congestive heart failure, cardiomyopathy (death of the heart muscle), abnormal heart rhythm, shortness of breath, and high blood pressure.

*Hepatitis*, inflammation of the liver, is common with heavy alcohol use, occurring in about 20 percent of drinkers.

Hypoglycemia is low blood sugar caused by damage to the liver, adrenal glands, pancreas, and central nervous system, which all monitor blood sugar levels. Low blood sugar

levels can produce anxiety, depression, phobias, suicidal tendencies, confusion, exhaustion, and irritability.

Korsakoff's syndrome is a serious brain dysfunction, often the result of malnutrition, characterized by amnesia or memory distortions.

Liver disease (cirrhosis): Alcohol causes a fatty buildup in the liver that chokes out normal cells and leaves scar tissue that interferes with the liver's ability to work efficiently. Ultimately fatal, cirrhosis can be reversed in early stages with proper diet and abstinence from alcohol.

*Malnutrition*, in alcoholism, is caused by the liver's increasing inability to make nutrients and the alcoholic's tendency to neglect proper nutrition. Alcohol blocks the body's ability to absorb certain vitamins, causing deficiencies that result in damage to organ systems.

Olfactory sense is deadened in some heavy drinkers and they can lose their sense of smell.

*Pancreatitis* is an inflamed pancreas that can produce excruciating abdominal pain, nausea, and vomiting. In acute cases, such as those resulting from binges, shock and falling blood pressure can be life threatening. In chronic cases, scarring and thickening of the pancreas can result in cell damage and subsequent diabetes.

*Polyneuropathy*, inflammation in and damage to the body's peripheral nerves, may lead to numbness, especially in the hands and feet, and even paralysis. This can be a complication of malnutrition.

*Psychological problems* are related to depression, anxiety, and other neurological imbalances caused by alcohol abuse.

Reproductive system: Aside from damage to the unborn, alcohol's effect on the reproductive system may include problems with fertility. Libidos may be lower and testicles and ovaries may shrink as sperm and egg production decrease; women may undergo menopause at an earlier age.

Wernicke's encephalography is a degenerative brain syndrome that results from inflammation and hemorrhage associated with alcohol-related malnutrition.

#### Prevention

The evidence is overwhelming: the best way to prevent alcoholism is to avoid alcohol use in teenage and young adult years. Adolescents who have a history of alcoholism in their families or those with personal difficulties like family discord or scholastic failure are at greater risk, as are those with anxiety disorders or depression. Teens seem to respond well to educational programs, especially by peers such as Students Against Destructive Decisions (SADD—formerly, Students Against Driving Drunk). Treatment professionals recommend that educational efforts begin in elementary schools because children as young as 8 years old can form opinions about alcohol use in their given culture.

Experts suggest several ways parents can help protect children from the dangers of alcohol. Parents should teach healthy ways of dealing with life's problems so that adolescents do not rely on the false promises of alcohol to cope. Other important measures are holding forthright discussions about inappropriate uses of alcohol, setting a good example, enhancing children's self esteem and confidence, listening to children's concerns without preaching or blaming, avoiding confrontational approaches, participating in wholesome activities with children, and being willing to seek **intervention** at the first sign of trouble.

#### Treatment

No cure for alcoholism exists, but there are multiple paths of treatment with long-term abstinence usually the goal. The complexities of the disease usually require a combination of methods tailored to the needs of the individual alcoholic; a one-size-fits-all approach is not necessarily effective. In the early 20th century abstinence programs prevailed, but as public understanding of psychology and access to mental health treatment improved, therapies based on management of the disease through lifestyle changes and treatment of underlying conditions gained favor. As many came to reject a rigid disease model that prescribed expensive 28-day residential treatment programs and surrender to a higher power as the only route to an abstemious recovery, a number of secular organizations sprang up which centered their approach on personal responsibility, harm reduction, and behavior modification. Prominent among these was Rational Recovery (RR), Secular Organizations for Sobriety (SOS), Self Management and Recovery Training (SMART), and Moderation Management (MM). Some advocated abstention whereas others promoted the idea that controlled drinking could be achieved, an idea that many proponents of the disease theory vigorously reject—their view is that alcoholics are sensitized to alcohol, their brains have been changed permanently, and drinking alcohol again will trigger the same neurochemical imbalances that led to alcoholic drinking in the first place. To help address this problem, scientists have developed medications that modulate brain chemistry to reduce or eliminate the alcoholic's desire to drink. These include disulfiram (Antabuse), naltrexone (Depade, ReVia, Vivitrol), acamprosate (Campral), and topiromate (Topamax). Another drug used to help smokers stop nicotine use, varenicline (Chantix), also offers promise in the treatment of alcoholism, although a Food and Drug Administration report issued in 2008 suggests the medication may produce serious psychiatric symptoms in certain patients, which may limit its future availability. Alternative treatments are often used to supplement standard treatment and ease some of the difficulties associated with early recovery. Acupuncture and biofeedback may be helpful in relieving withdrawal symptoms. Nutritional therapy can be important, especially to address the malnutrition most alcoholics suffer. Massage and meditation may be used to relieve stress and promote relaxation.

When an alcoholic enters treatment, the first step may be detoxification, a period of withdrawal during which his or her system is purged of alcohol and its accumulated by-products; this may take several days. The next step is rehabilitation, in which the individual begins to learn to live without alcohol and rebuild his or her life. Initially, rehabilitation can be very difficult for some and is often marked by repeated relapse; for others, sobriety and resumption of normal activities occur in days, although psychological and physical healing take longer. Most programs address aspects of the alcoholic's personal development, relationships, and functioning that were neglected during his or her period of alcoholic drinking. As these are strengthened, so is the likelihood of maintaining sobriety. Because alcoholics are at risk for relapse with even one drink, many refer to themselves as "recovering" rather than "cured" to emphasize the ongoing nature of the recovery process. About 60 percent of treated alcoholics who have supportive families and stable socioeconomic backgrounds maintain sobriety for a year or more, but another 40 percent do not.

For some who begin treatment in a residential rehabilitation facility, a few week's stay in a halfway house may be recommended before the alcoholic returns to his or her former life. Since recovery is considered to be a lifelong process, the best treatment is generally a client-centered approach that combines medications, if appropriate, and therapeutic philosophies adopted from both 12-step and cognitive behavioral programs.

The families of alcoholics often develop dysfunctional patterns of coping: they may unknowingly enable the alcoholic in his or her drinking or develop a codependent relationship that helps feed the addiction without their conscious awareness. For this reason, most seek outside counseling or supportive groups like Al-Anon.

The NIDA stresses that whichever method of treatment is chosen, it is essential the alcoholic be treated for any underlying mental disorder at the same time; waiting until the individual stops drinking is placing him or her at a higher risk for relapse. Although the NIDA acknowledges that relapse is part of recovery and must not be viewed as treatment failure, neither does it ignore the psychological issues that are likely to trigger a return to drinking. In an effort to guide families through the maze of treatment options, NIDA advises they start with a family physician, especially if there are medical issues, or a psychologist. A pastor or employee assistance program may be able to direct them to counseling services or local AA groups. A few counseling sessions combined with medication, participation in organizations with a spiritual focus (such as AA), or a stay in a residential facility may prove appropriate. Most important is that the alcoholic receive individually tailored treatment early in the course of the disease. In assessing treatment, key issues that family or other responsible parties should consider include: the severity or stage of the disease and whether coexisting mental illnesses are present; how education can be continued if inpatient rehabilitation is necessary; and how involved the rest of the family will be in the short and long term. To help track compliance in alcoholics already under treatment, a new product known as sweat patches are under study; applied much like Band-Aids on the skin, they absorb alcohol residues secreted through perspiration and aid counselors and other treatment professionals in evaluating treatment effectiveness.

One approach to diagnosing alcoholism early enough for treatment to be most effective is to involve emergency room physicians; since the majority of admissions to these facilities involve alcohol, the physicians and staff are well positioned to screen for abuse of this drug. Unfortunately, most are not trained in recognizing the definitive signs of alcohol addiction and are reluctant to try to treat it because of insurance constraints.

Recently, some have given thought to the possibility of developing a safe, nonaddictive alcohol **agonist** that would block the effects of alcohol but trigger GABA release, the neurotransmitter associated with disinhibition and relaxation that alcohol causes. Giving this selective partial GABA agonist the name "synthehol," after a fictitious product featured on a popular television series, some have suggested that it could deliver the pleasurable effects of alcohol without its negative consequences such as memory loss and hangovers. To date, no such product exists.

See also Alternative Addiction Treatment; Problem Drinking.

#### FAQs about Alcoholism

The National Institute on Alcohol Abuse and Alcoholism (NIAAA) has posted a list of answers to frequently asked questions about alcohol use and alcoholism. It is not intended to represent diagnostic or medical advice but is general information to help readers make informed choices about alcohol use.

- 1. What is alcoholism? Alcoholism, also known as alcohol dependence, is a disease that includes the following four symptoms:
  - Craving—A strong need, or urge, to drink.

- Loss of control—Not being able to stop drinking once it has begun.
- Physical dependence—Withdrawal symptoms, such as nausea, sweating, shakiness, and anxiety after stopping drinking.
- Tolerance—The need to drink greater amounts of alcohol to get high.
- 2. Is alcoholism a disease? Yes, the craving that an alcoholic feels for alcohol can be as strong as the need for food or water. An alcoholic will continue to drink despite serious family, health, or legal problems. Like other diseases, alcoholism is chronic—meaning it lasts a person's lifetime—it usually follows a predictable course and has symptoms. The risk for developing alcoholism is influenced both by a person's genes and by his or her lifestyle.
- 3. Is alcoholism inherited? Research shows that the risk for developing alcoholism does run in families. The genes a person inherits partially explain this pattern, but lifestyle is also a factor. Currently, researchers are working to discover the actual genes that put people at risk for alcoholism. Friends, the amount of stress in someone's life, and how readily alcohol is available are also factors that may increase the risk of alcoholism. Its tendency to run in families does not mean a child of an alcoholic parent will automatically become an alcoholic. An individual can develop alcoholism even though no one in his or her family has a drinking problem.
- 4. Can alcoholism be cured? No, not at this time. Even if an alcoholic has not been drinking for a long time, he or she can still suffer a relapse. Not drinking is the safest course for most people with alcoholism.
- 5. Can alcoholism be treated? Yes, alcoholism treatment programs use both counseling and medications to help a person stop drinking. Treatment has helped people stop drinking and rebuild their lives.
- 6. Which medications treat alcoholism? There are oral medications that have been approved to treat alcohol dependence; an injectable, long-acting form of naltrexone (Vivitrol) is available. These medications have been shown to help people with dependence reduce drinking, avoid relapse to heavy drinking, and achieve and maintain abstinence.
- 7. Does alcoholism treatment work? Alcoholism treatment works for many people. However, like such chronic illnesses as diabetes, high blood pressure, and asthma, there are varying levels of success when it comes to treatment. Some people stop drinking and remain sober. Others have long periods of sobriety with bouts of relapse. Still others cannot stop drinking for any length of time. With treatment, the longer a person abstains from alcohol, the more likely he or she will be able to stay sober.
- 8. Does someone have to be an alcoholic to experience problems? No, alcoholism is only one type of an alcohol problem. Alcohol abuse can be just as harmful. A person can abuse alcohol without being an alcoholic—that is, he or she may drink too much and too often but still not be dependent on alcohol. Some of the problems linked to alcohol abuse include not being able to meet work, school, or family responsibilities; drunk-driving arrests and car crashes; and drinking-related medical conditions. Under some circumstances, social or moderate drinking can be dangerous—for example, while driving, during pregnancy, or when taking certain medications.

- 9. Are specific groups of people more likely to have problems? Alcohol abuse and alcoholism cut across gender (the father to son transmission of alcoholism is particularly strong; the son of an alcoholic is 9 times at greater risk compared to the general population), race, and nationality. In the United States, 17.6 million people—about l in every 12 adults—abuse alcohol or are alcohol dependent. In general, more men than women are alcohol dependent or have alcohol problems. Alcohol problems are highest among young adults ages 18–29 and lowest among adults ages 65 and older. People who start drinking at an early age—for example, at age 14 or younger—are at much higher risk of developing alcohol problems at some point in their lives compared to someone who starts drinking at age 21 or older.
- 10. Can a problem drinker simply cut down? If that person is an alcoholic, the answer is no. Alcoholics who try to cut down on drinking rarely succeed. Cutting out alcohol—that is, abstaining—is usually the best course for recovery. People who are not alcohol dependent, but who have experienced alcohol-related problems, might be able to limit the amount they drink. If they cannot stay within those limits, then they need to stop drinking completely.
- 11. What is a safe level of drinking? For most adults, moderate alcohol use—up to 2 drinks per day for men and 1 drink per day for women and older people—causes few, if any, problems. (One drink equals one 12-ounce bottle of beer or wine cooler, one 5-ounce glass of wine, or 1- to 3-ounces of 80-proof distilled spirits.) Certain people should not drink at all, however:
  - · Women who are pregnant or trying to become pregnant
  - People who plan to drive or engage in other activities that require alertness and skill (such as driving a car)
  - People taking certain over-the-counter or prescription medications
  - People with medical conditions that can be made worse by drinking
  - Recovering alcoholics
  - People younger than age 21
- 12. Is it safe to drink during pregnancy? No, alcohol can harm the baby of a mother who drinks during pregnancy. Although the highest risk is to babies whose mothers drink heavily, it is not clear yet whether there is any completely safe level of alcohol during pregnancy. For this reason, the U.S. Surgeon General released advisories in 1981, and again in 2005, urging women who are pregnant or may become pregnant to abstain from alcohol. The damage caused by prenatal alcohol use includes a range of physical, behavioral, and learning problems in babies. Babies most severely affected have what is called Fetal Alcohol Syndrome (FAS).
- 13. Does alcohol affect older people differently? Alcohol's effects vary with age. Slower reaction times, problems with hearing and seeing, and a lower tolerance to alcohol's effects put older people at higher risk for falls, car crashes, and other types of injuries that may result from drinking. Mixing alcohol with over-the-counter or prescription medications can be very dangerous, even fatal. Alcohol also can make many medical conditions more serious.
- 14. Does alcohol affect women differently? Yes, alcohol affects women differently than men. Women become more impaired than men after drinking the same

- amount of alcohol even when differences in body weight are taken into account. Chronic alcohol abuse also takes a heavier physical toll on women than on men. Alcohol dependence and related medical problems, such as brain, heart, and liver damage, progress more rapidly in women than in men.
- 15. Is alcohol good for the heart? Studies have shown that moderate drinkers are less likely to die from one form of heart disease than are people who do not drink any alcohol or who drink more. However, heavy drinking can actually increase the risk of heart failure, stroke, and high blood pressure, as well as cause other medical problems, such as liver cirrhosis.
- 16. When taking medications, should someone stop drinking? Possibly. More than 150 medications interact harmfully with alcohol. These interactions may result in increased risk of illness, injury, and even death. Alcohol's effects are heightened by medicines that depress the central nervous system, such as sleeping pills, antihistamines, antidepressants, anti-anxiety drugs, and some painkillers. Medicines for certain disorders, including diabetes, high blood pressure, and heart disease, also can have harmful interactions with alcohol.
- 17. How can a person get help for an alcohol problem? There are many national and local resources that can help. The National Drug and Alcohol Treatment Referral Routing Service provides a toll-free telephone number, 1-800-662-HELP (4357), offering information. Most people also find support groups a helpful aid to recovery. The following list includes a variety of resources:
  - Al-Anon/Alateen
  - Alcoholics Anonymous (AA)
  - National Association for Children of Alcoholics (NACOA)
  - National Clearinghouse for Alcohol and Drug Information (NCADI)

#### The "Alcoholism" Gene?

No alcoholism gene or group of genes has yet been shown to cause alcoholism. However, the National Institute on Drug Abuse (NIDA) has identified several chromosomal regions with "candidate genes" related to alcoholism and other addictions. Most are related to an individual's elevated risk for developing alcoholism, but some have been shown to be protective.

The increased risk for alcoholism associated with the following genetic variations is most likely to arise from the interaction among several. This interaction could be partially responsible for depression or anxiety, which the individual attempts to ease with alcohol, or it may influence alcohol metabolism in such a way that the drug has a more potent effect. In fact, variants of the CHRM2 gene are associated with depression and alcoholism, but it is not yet known how they are implicated.

#### Candidate Genes Associated With Alcoholism

## Chromosomes 2, 5, 6, 13

 Genetic analyses have shown that hundreds of genes on these chromosomes are likely to be responsible for certain neural deficits associated with alcoholism.

- ALDH1 encodes for aldehyde dehydrogenase that is an alcohol-metabolizing enzyme, and it seems to confer some protection. A variant in this gene often seen in Asian populations causes the enzyme to work more slowly. This is why certain members of Chinese, Japanese, or other East Asian backgrounds who consume even small amounts of alcohol may become flushed, overly warm, and develop weakness and palpitations. Although significantly milder, this biochemical reaction is identical to one elicited in individuals who mix alcohol with the drug disulfuram (Antabuse). The ALDH1 genetic variation is seen in 44 percent of Japanese, 53 percent of Vietnamese, 27 percent of Koreans, and 30 percent of Chinese, yet is rare in people of European descent. Because of the adverse reaction to alcohol the presence of this genetic variant causes, it can protect against developing the disease.
- Certain variants of the *ADH4* gene, particularly in people of European descent, increase the risk of alcoholism.
- *GABRA* variants are associated with delinquent behavior and alcohol dependence as individuals grow older.

#### Chromosome 7

- *CHRM2* encodes for the muscarinic acetylcholine receptor M2; it regulates neural signaling and is also linked to major depression.
- HTAS2R16 contributes to sensitivity to bitter tastes and has been significantly linked to alcoholism.

#### Chromosome 8

• *OPRK1* encodes for an opioid receptor associated with regulating aversion and reward; it is also linked to the stress response and may play a role in heroin and cocaine habituation.

#### Chromosome 11

• DRD2 is a dopamine receptor that regulates reward reinforcement.

#### Chromosome 15

• GABRG3 encodes for a GABA<sub>A</sub> receptor subunit that regulates neural signaling.

#### Chromosome 20

• PDYN, similar to OPRK1 on chromosome 8, encodes for an opioid receptor.

#### "Fun" Facts

- The reason drinking alcohol causes excessive urination has nothing to do with the amount consumed but rather with alcohol's effect on the endocrine system.
- The Bureau of Alcohol, Tobacco, and Firearms (BAFT) bans the word "refreshing" to describe any alcoholic beverage.
- A person can be sent to jail for 5 years for sending a bottle of beer, wine, or spirits as a gift to a friend in Kentucky.

- Texas state law prohibits taking more than 3 sips of beer at a time while standing.
- No alcoholic beverages can be displayed within 5 feet of a cash register of any store in California that sells both alcohol and motor fuel.
- An owner or employee of an establishment in Iowa that sells alcohol cannot legally consume a drink there after closing for business.
- It is illegal in New Jersey for parents to give children under the age of 18 even a sip of alcohol.
- Nebraska state law prohibits bars from selling beer unless they are simultaneously brewing a kettle of soup.
- Ohio state law prohibits getting a fish drunk.
- Vikings used the skulls of their enemies as drinking vessels.
- McDonald's restaurants in some European countries serve alcohol because parents would otherwise be less willing to take their children there.
- Thousands of birds in Sweden became intoxicated by gorging on fermenting berries; about 50 lost their lives by flying into nearby windows.
- The United States has the strictest youth drinking laws in western civilization.
- It is illegal in Utah to advertise drink prices, alcohol brands, to show a drinking scene, to promote happy hour, to advertise free food, or for restaurants to furnish alcoholic beverage lists unless a customer specifically requests one.
- The highest price ever paid for distilled spirits at auction was \$79,552 for a 50-year-old bottle of Glenfiddich whiskey in 1992.
- Abstention is much more common in the United States than in any other western country.
- The world's oldest known recipe is for beer.
- Alcoholic beverages have been produced for at least 12,000 years.
- A Chinese imperial edict of about 1116 B.C.E. asserted that the use of alcohol in moderation was required by heaven.
- During the Middle Ages, monasteries predominantly maintained the knowledge and skills necessary to produce quality alcoholic beverages.
- Distillation was developed during the Middle Ages, and the resulting alcohol was called aqua vitae or "water of life."
- The adulteration of alcoholic beverages was punishable by death in medieval Scotland.
- Drinking liqueurs was required at all treaty signings during the Middle Ages.
- It is illegal in Indiana for liquor stores to sell milk or cold soft drinks. They can, however, sell unrefrigerated soft drinks.
- An attorney general of Kansas issued the legal opinion that drinking on an airliner was forbidden by state law when the plane was in airspace over "dry" Kansas, saying that "Kansas goes all the way up and all the way down."
- The Pilgrims landed at what is now Plymouth, Massachusetts rather than continue sailing because they were running out of supplies, especially alcoholic beverages.
- Anyone under the age of 21 who takes out household trash containing even a single empty alcoholic beverage container can be charged with illegal possession of alcohol in Missouri.

- The county in Texas with the highest DWI arrests among young drivers is dry.
- The body or lightness of whiskey is primarily determined by the size of the grain from which it is made; the larger the grain, the lighter the whiskey.
- Franklin D. Roosevelt was elected President of the United States in 1932 on a pledge to end Prohibition.
- Shochu, a beverage distilled from barley, was the favorite beverage of the world's longest-living man, Shigechiyo Izumi of Japan, who lived for 120 years and 237 days.
- One glass of milk can give a person a .02 blood alcohol concentration (BAC) on a Breathalyzer test.
- Martha Washington enjoyed daily toddies. In the 1790s, happy hour began at 3:00 p.m. and cocktails continued until dinner.
- The bill for a celebration party for the 55 drafters of the U.S. Constitution was for 54 bottles of Madeira, 60 bottles of claret, 8 bottles of whiskey, 22 bottles of port, 8 bottles of hard cider, 12 beers, and 7 bowls of alcohol punch large enough that "ducks could swim in them."
- Alcohol is considered the only proper payment for teachers among the Lepcha people of Tibet.
- The U.S. national anthem, the "Star-Spangled Banner," was written to the tune of a drinking song.
- Beer was not sold in bottles until 1850; it was not sold in cans until 1935.
- The corkscrew was invented in 1860.
- The longest recorded champagne cork flight was 177 feet and 9 inches, four feet from level ground at Woodbury Vineyards in New York.
- The purpose of the indentation at the bottom of a wine bottle is to strengthen the structure of the bottle.
- Methyphobia is fear of alcohol.
- The U.S. region (commonly known as the Bible Belt) that consumes the least amount of alcohol is also known by doctors as Stroke Alley.
- Drinking lowers rather than raises the body temperature; there is an illusion
  of increased heat because alcohol causes the capillaries to dilate and fill with
  blood
- Johnny Appleseed probably distributed apple seeds across the U.S. frontier so that people could make fermented apple juice (hard cider) rather than grow apple trees.
- White lightning is a name for illegally distilled spirits. All spirits are clear or "white" until aged in charred oak barrels.
- Temperance activists, who strongly opposed the consumption of alcohol, typically consumed patent medicines that, just like whiskey, generally contained 40 percent alcohol.
- British men have been found twice as likely to know the price of their beer as their partner's bra size.
- In Bangladesh, \$5 will buy a beer or a first-class train ticket for a cross-country trip.
- The average number of grapes needed to make a bottle of wine is 600.
- The pressure in a bottle of champagne is about 90 pounds per square inch. That's about 3 times the pressure in automobile tires.

- Adolf Hitler was one of the world's best-known teetotalers or abstainers from alcohol; his adversary, Sir Winston Churchill, was one of the world's bestknown heavy drinkers.
- The Puritans loaded more beer than water onto the Mayflower before they cast off for the New World.
- While there was not any cranberry sauce, mashed potatoes, sweet potatoes, or pumpkin pie to eat at the first Thanksgiving, there was beer, brandy, gin, and wine to drink.
- Colonial taverns were often required to be located near a church or meeting-house.
- George Washington, Benjamin Franklin, and Thomas Jefferson all enjoyed brewing or distilling alcoholic beverages.
- The Colonial Army supplied its troops with a daily ration of four ounces of either rum or whiskey.
- In the 1830s, the average American aged 15 or older consumed over 5 or 6 gallons of alcohol per year.
- Whiskey and whisky both refer to alcohol distilled from grain. Whiskey is
  the usual American spelling, especially for beverages distilled in the United
  States and Ireland. Whisky is the spelling for Canadian and Scotch distilled
  beverages.
- There is no worm in tequila. It is actually a butterfly caterpillar, and it is in mescal, a spirit beverage distilled from a different plant.
- Bourbon takes its name from Bourbon County in Kentucky where it was first produced in 1789 by a Baptist minister.
- Alcohol is derived from the Arabic "al kohl," meaning "the essence."
- The saying "Mind your P's and Q's" comes from a time when alcoholic beverages were served in pints and quarts; to mind your P's and Q's meant to be careful how much you drank.
- In ancient Babylon, the bride's father would supply his son-in-law with all the mead (fermented honey beverage) he could drink for a month after the wedding; this period was called the "honey month," now called the "honeymoon."
- White wine is usually produced from red grapes.
- There are an estimated 49 million bubbles in a bottle of champagne.
- The strongest that any alcoholic beverage can be is 190 percent proof (or 95 percent alcohol). At higher proof, the beverage draws moisture from the air and self-dilutes.
- In Medieval England, beverage alcohol was often served with breakfast.
- Moderate consumption of alcohol does not appear to contribute to weight gain.
- Over half of the hospitals in the largest 65 metropolitan areas in the United States have reported that they offer alcoholic beverage service to their patients.
- High protein foods such as cheese and peanuts help slow the body's absorption of alcohol.
- Designated driver and similar programs have reduced drunk driving by around 25 percent over a period of 10 years.

• The body absorbs a mixed drink containing a carbonated beverage more quickly than straight shots.

Source: Adapted from Hanson, D. J. http://www.alcoholinformation.org, © 1977–2007. Courtesy of David Hanson.

#### Facts about Alcohol

- Children who begin smoking tobacco before the age of 13 are significantly more at risk for alcohol problems.
- Among high school seniors, alcohol use is more prevalent among Caucasian and Hispanic students than among African-American students.
- Junior, middle, and senior high school students consume 35 percent of wine coolers sold in the United States as well as 1.1 billion cans of beer.
- Thirty percent of children in grades 4 through 6 state that they havebeen pressured by peers to drink beer.
- The total cost of alcohol use by young people, including automobile crashes, violent crime, alcohol poisoning, burns, drowning, suicide attempts, and fetal alcohol syndrome, is more than \$58 billion each year.
- Most teenagers do not know that a 12-ounce can of beer has the same amount of alcohol as a shot of whiskey or a 5-ounce glass of wine.
- The U.S. Substance Abuse and Mental Health Services Administration's (SAMHSA) National Survey on Drug Use and Health found that among full-time college students aged 18 to 20, the rates of binge drinking and heavy alcohol use in the past month remained steady from 2002 to 2005. Binge drinking is defined as 5 or more drinks on the same occasion at least one day in the past month.
- Based on combined data from the 2002 to 2005 National Surveys on Drug
  Use and Health, 57.8 percent of full-time college students underage for legal
  drinking used alcohol in the past month, 40.1 percent engaged in binge
  drinking, and 16.6 percent engaged in heavy drinking.
- Based on the 2002–2005 combined data of full-time college students aged 18 to 20, males were more likely than females to have used alcohol in the past month (60.4 percent vs. 55.6 percent), binge drink (46.9 percent vs. 34.4 percent), or drink heavily (22.7 percent vs. 11.5 percent).
- Asian youths were less likely to have used alcohol during the past year than Hispanic, white, or American Indian/Alaska Native youths. Filipino youths were more likely to have used alcohol during the past year than Chinese or Asian Indian youths.

# Further Reading

American Psychiatric Association. *Diagnostic and Statistical Manual of Mental Disorders*, 4th Edition, Text Revision. Washington, DC: American Psychiatric Association, 2000.

Fingarette, Herbert. Heavy Drinking: The Myth of Alcoholism as a Disease. London: University of California Press, 1988.

Hanson, David J. Alcohol Problems and Solutions. August 2007. Retrieved from http://www.alcoholinformation.org

Jellinek, E. M. The Disease Concept of Alcoholism. New Haven: Hillhouse Press, 1960.

Johnson, Vernon E. I'll Quit Tomorrow. Revised edition. New York: Harper-Collins, 1980.

Ketcham, Katherine, and Asbury, William. *Beyond the Influence: Understanding and Defeating Alcoholism*. New York: Bantam Books, 2000.

Ketcham, Katherine, and Pace, Nicholas A. *Teens Under the Influence: The Truth About Kids, Alcohol, and Other Drugs.* New York: Ballantine Books, 2003.

Knapp, Caroline. Drinking: A Love Story. New York: The Dial Press, 1996.

McGovern, George. Terry: My Daughter's Life-and-Death Struggle with Alcoholism. New York: Penguin Books, 1997.

Milam, James, and Ketcham, Katherine. *Under the Influence: A Guide to the Myths and Realities of Alcoholism*. New York: Bantam Books, 1983.

Nurnberger, John I., Jr., and Bierut, Laura Jean. Seeking the Connections: Alcoholism and Our Genes. *Scientific American* April 2007: 296(4), 46–53.

Powter, Susan. Sober . . . And Staying That Way. New York: Simon & Schuster, 1997.

Quertemont, Etienne, and Didone, Vincent. Role of Acetaldehyde in Mediating the Pharmacological and Behavioral Effects of Alcohol. *Alcohol Research & Health* 2006: 29(4), 258–265.

Tracy, Sarah, and Acker, Caroline Jean, eds. Altering American Consciousness: The History of Alcohol and Drug Use in the United States, 1800–2000. Amherst and Boston: University of Massachusetts Press, 2004.

U.S. Department of Health and Human Services. Results from the 2006 National Survey on Drug Use and Health: National Findings. Substance Abuse and Mental Health Services Administration, Office of Applied Studies. DHHS Publication No. SMA 07-4293, 2007.

U.S. Department of Health and Human Services, Centers for Disease Control and Prevention (CDC), November 2007. Retrieved from http://www.cdc.gov

U.S. Department of Health and Human Services, National Institute of Mental Health (NIMH), March 2008. http://www.nimh.nih.gov

U.S. Department of Health and Human Services, National Institute on Alcohol Abuse and Alcoholism (NIAAA), July 2007. Retrieved from http://www.niaaa.nih.gov

U.S. Department of Health and Human Services, National Institute on Drug Abuse (NIDA), June 2007. Retrieved from http://www.nida.gov

U.S. Department of Health and Human Services, Substance Abuse and Mental Health Services Administration (SAMHSA), August 2007. Retrieved from http://www.samhsa.gov

Vaillant, George. The Natural History of Alcoholism Revisited. Cambridge, MA: Harvard University Press, 1995.

White, William. The Rebirth of the Disease Concept of Alcoholism in the 20th Century. *Counselor Magazine* December 2000: 1(2), 62–66.

### Alpha-Ethyltryptamine (AET). See Psilocybin and Psilocin.

Alternative Addiction Treatment Many alcoholics and drug addicts reject the heavy emphasis on spirituality that Alcoholics Anonymous (AA) and the Minnesota model embrace; rather, they seek support through groups that meet their unique needs, or they prefer treatment options that stress the development of self-reliance and emotional maturity leading to independence from support groups. For them, and for those who find total abstinence unacceptable or impossible, alternative treatments have been developed including harm-reduction strategies that focus on the negative consequences of drug and alcohol addiction rather than on drug use. Known as tertiary levels of prevention and treatment,

such strategies—needle-sharing programs to prevent HIV and other diseases, less-thantotal abstinence, or the use of medical marijuana—can be controversial. Other alternative approaches that represent primary prevention efforts, which discourage the use of drugs entirely, or secondary strategies, which involve identifying and addressing the underlying sociological or psychological causes of addiction, include the following:

# Moderation Management (MM)

Dedicated to helping alcoholics moderate their drinking, MM was founded in 1993. Designed primarily for those with early-stage **alcoholism**, it has been heavily criticized by mainstream treatment professionals who insist that total abstinence is the only viable treatment for any stage of alcoholism. Fueling their argument is the fact that MM's founder, Audrey Kishline, caused a fatal accident in March of 2000 that killed two people while she was driving drunk. Supporters say Kishline, already severely alcoholic when she founded the program, was not a good candidate for MM's approach, and her relapse proves that although MM can help problem drinkers control their drinking, it is not for alcoholics. After the accident, Kishline's attorney reported that Kishline herself stated that "moderation management is nothing but alcoholics covering up their problem."

Like other programs, MM proposes several steps to **recovery** that include attending meetings, examining one's reasons for and patterns of drinking, establishing priorities and goals, and periodically reviewing progress. Specific limitations that are placed on drinking behavior include:

- 1. Never drink and drive.
- 2. Never drink when it would endanger oneself or others.
- 3. Avoid drinking every day.
- 4. Limit the amount of alcohol consumed per week.

# Rational Recovery (RR)

Founded in 1986, RR is a self-recovery movement that has undergone substantive changes in the 20 years since it began. The organization grew rapidly at first, but then found that its central principles began to diverge. One group broke off to form a new entity called Self Management and Recovery Training (SMART). The original RR group now places its emphasis on what it calls an "addictive voice recognition technique" (AVRT). Members believe that by learning to recognize one's addictive voice, which is any thinking that supports or suggests the use of alcohol or drugs, an addict can identify the triggers driving his or her addiction and thereby gain power over it.

RR does not involve meetings or traditional forms of therapy, one-day-at-a-time abstinence measures, or the use of medications such as naltrexone to help treat addiction. Proponents believe such methods keep the addictive voice alive, and they disdain addiction scientists who they claim are employed or funded by the for-profit treatment industry. The organization's Web site offers a crash course in self-treatment.

# Secular Organizations for Sobriety (SOS)

Another organization founded in 1986 is SOS—also known as Save Our Selves. It is a network of groups that focuses on personal responsibility for addressing and recovering

from addiction while relying on the support and assistance of one's chosen SOS group. The SOS Web site posts a clearinghouse that offers links to the whole network. Meetings are offered in many cities throughout the United States and in other countries.

The organization's principles are embodied in its proposed steps to recovery:

- 1. Acknowledge one's alcoholism/addiction.
- 2. Reaffirm the presence of the disease and recommit to the knowledge that, no matter what, it is not possible to drink or use again.
- 3. Take whichever steps are necessary to maintain sobriety.
- 4. Recognize that life's uncertainties cannot be used as an excuse to use or drink, and that life can be good without drugs.
- As clean and sober individuals, be able to share thoughts and feelings with one another.
- 6. Maintaining sobriety should be a first priority.

# Self Management and Recovery Training (SMART)

An outgrowth of the RR movement, SMART began operations in 1994 with the goal of helping addicts gain the maturity and self-reliance needed to identify and eliminate self-destructive attitudes and behaviors that result from them. Encouraging addicts to practice abstinence, develop emotional independence, and reduce their need for support groups are its three principal goals. The fundamental belief that addicts need to gain maturity and self-reliance underlie its program.

SMART meetings can be found throughout the United States and around the world and can help addicts benefit from the latest scientific approaches to addictions treatment and learn techniques for self-directed change in their lives.

# Women for Sobriety (WFS)

In 1975, WFS was founded based on the perceived need for a woman-centered group that addressed the unique perspectives and problems of women suffering from alcoholism. Although its principles are similar to those of AA, it defines member's approach to recovery somewhat differently:

- 1. Accept responsibility for the disease and take charge of one's own life.
- 2. Remove negative thinking from one's life.
- 3. Develop a happy state of mind rather than waiting for it to just happen.
- 4. Understand problems so they do not become overwhelming.
- 5. Believe in oneself as a capable, compassionate, and caring woman.
- 6. Make one's life a great experience through conscious effort.
- 7. Embrace caring and love to change the world.
- 8. Focus on keeping one's priorities in order.
- 9. By viewing oneself as renewed, refuse to be submerged in the past.
- 10. Understand that love given is also returned.
- 11. Work to develop an enthusiasm for life.
- 12. Appreciate one's own competence.
- 13. Focus on being responsible for one's life and thoughts.

The WFS program views the treatment of alcoholism as proceeding in 6 stages, each focusing on some of the 13 principles. Level 4 of recovery, for example, embraces the concepts embedded in principles number 3, 6, and 11.

WFS groups originated in the United States, but there are also groups in Canada, Europe, Australia, and New Zealand.

See also Twelve-Step Programs.

# Further Reading

Lemanski, Michael. A History of Addiction and Recovery in the United States. Tucson, AZ: See Sharp Press, 2001.

Marlatt, G. Alan, ed. *Harm Reduction: Pragmatic Strategies for Managing High-Risk Behaviors.* New York: The Guilford Press, 1998.

Peele, Stanton. 7 Tools to Beat Addiction. New York: Three Rivers Press, 2004.

Schaler, Jeffrey A. Addiction Is a Choice. Psychiatric Times October 2002: 19(10), 54, 62.

**Ambien.** See Barbiturates.

#### Amino Acids. See Neurotransmitters.

**Amphetamines** Amphetamines are a group of addictive central nervous system **stimulants**. They are often prescribed to suppress appetite and treat obesity, increase concentration and focus in people with attention-deficit hyperactivity disorders, or promote wakefulness in narcoleptics, patients subject to uncontrollable sleeping patterns. Also known as "speed" or "uppers," amphetamines are listed on Schedule II of the **Controlled Substances Act (CSA)** due to their high potential for **abuse**.

In the **brain**, amphetamines act somewhat differently from **cocaine**, another potent stimulant, because they prevent the reuptake of dopamine significantly longer and thus have a prolonged effect. One of the most notorious amphetamines is **methamphetamine**, a highly addictive and destructive drug that can be easily manufactured in basement or garage laboratories. Other familiar amphetamines are well-known pharmaceuticals such as **methylphenidate** (Ritalin) and **dextroamphetamine** (Adderall), both of which are prescribed to treat attention-deficit hyperactivity disorders, usually in children. Decongestants sold over the counter often contain amphetamine-like drugs that include **ephedrine**, pseudoephedrine, and phenylpropanolamine. These are less potent than the more addictive amphetamines, but because they are used in the manufacture of much more potent drugs like methamphetamine, they are on List I of the CSA and are subject to controls mandated under the Combat Methamphetamine Epidemic Act of 2005 to monitor the accessibility and sale of products containing the drug.

An illicit **hallucinogen** that is sometimes categorized as an amphetamine is 3,4-methylenedioxymethamphetamine (MDMA), or **Ecstasy**, a so-called **designer drug**. Depending on dosage and frequency of use, drugs like Ecstasy initially produce feelings of closeness and animation that encourage social interaction and physical activity. As a type of hallucinogenic drug, it may also distort perception and sensation.

In addition to the characteristic rush of euphoria, alertness, and sense of well-being that amphetamine use produces, users may also display anxiety, repetitive behaviors, and aggressiveness. Excessive or prolonged use can result in paranoid or psychotic episodes involving delusions, violence, confusion, and hyperactivity or **hypersexuality**, which may

encompass unsafe sexual practices leading to the spread of illness. Physical consequences of amphetamine abuse include irregular heartbeat, elevated blood pressure, nausea and vomiting, respiratory depression, and, potentially, seizures, coma, even death. **Withdrawal** is associated with fatigue, muscle cramps, headaches, sleep disturbances and nightmares, and severe depression, sometimes of suicidal intensity. Users who binge for days on "speed runs" ingest dose after dose of amphetamines not only to re-experience the rush but also to avoid the inevitable torment of a crash and subsequent withdrawal.

# Further Reading

- Califano, Joseph A., Jr. *High Society: How Substance Abuse Ravages America And What to Do About It.* New York: Perseus Books, 2007.
- Hoffman, John, and Froemke, Susan, eds. *Addiction: Why Can't They Just Stop?* New York: Rodale, 2007.
- Home Box Office (HBO). In partnership with the Robert Wood Johnson Foundation, the National Institute on Drug Abuse, and the National Institute on Alcohol Abuse and Alcoholism. *Addiction: Why Can't They Just Stop?* Documentary. March 2007.
- Ketcham, Katherine, and Pace, Nicholas A. *Teens Under the Influence: The Truth About Kids, Alcohol, and Other Drugs.* New York: Ballantine Books, 2003.
- U. S. Department of Health and Human Services, National Institute on Drug Abuse (NIDA), June 2007. Retrieved from http://www.nida.gov
- U. S. Department of Health and Human Services, Substance Abuse and Mental Health Services Administration (SAMHSA), August 2007. Retrieved from http://www.samhsa.gov
- U. S. Department of Justice, Drug Enforcement Administration (DEA), March 2008. Retrieved from http://www.usdoj.gov/dea

### Amygdala. See Brain and Addiction.

Anabolic Steroids Anabolic steroids, as distinguished from other steroids, promote tissue growth. Most are more properly called anabolic-androgenic steroids because they are based on a natural androgen, testosterone. Human growth hormone (HGH), produced by the pituitary as somatotropin, is another anabolic steroid. It stimulates cellular growth and division to build muscle and strength but comes with significant side effects such as gynecomastia (breast enlargement in boys and men) and other serious disorders. Anabolic steroids are legally produced to treat conditions related to stunted growth or testosterone deficiency, but they are often illegally synthesized for an illicit market that uses them primarily to enhance athletic skills and performance. In 1991, out of concern over a growing underground market for the drugs, the U.S. Congress decided to regulate anabolic steroids by placing them on the **Controlled Substances Act (CSA)** schedule.

These testosterone-derived drugs are not addictive in the same way that alcohol or **co-caine** is addictive. However, their effects on the user can be as rewarding as the effect of a psychoactive drug. For athletes or others who yearn to have a more muscular body, who have issues with poor self-esteem, or who are driven psychologically to excel at their chosen sports, the drugs can help deliver the desired results; achieving their particular goal can give users enough of an emotional boost to keep them using the dangerous drugs despite negative consequences, a behavior that is the hallmark of **addiction**. The perceived rewards that initial use of these drugs may provide are eventually replaced by the irritability, delusions, restlessness, insomnia, and hostility they are capable of producing.

In recent years, growing reports of adolescent use of anabolic steroids has raised concerns among policymakers, the sports industry, and healthcare professionals about the dangers these drugs pose. In contrast to past use by professional athletes, the **abuse** of anabolic steroids today has grown significantly among high school and college students who want to boost muscle mass and improve athletic performance. Studies funded by the National Institute on Drug Abuse report that even 8th graders—albeit a small percentage—admit to having used steroids at least once. The Centers for Disease Control and Prevention (CDC), which also conducts surveys of high school students throughout the United States, reported in 2005 that 4.8 percent of high school students have used steroid pills or shots without a prescription.

Anabolic steroids were developed originally to treat conditions characterized by deficient levels of testosterone such as delayed puberty, or, on an experimental **treatment** basis, osteoporosis. In veterinary medicine, they are used as growth supplements or to enhance physical features such as the texture of an animal's hair or coat. Originally diverted from these legitimate uses to illicit use, steroids are now smuggled in from other countries for sale in the United States or manufactured in clandestine laboratories. Often counterfeit drugs are sold to unsuspecting users. So pervasive are illegal anabolic steroids that they can be purchased at gyms, sports competitions, or even ordered by mail.

Taken orally, administered intramuscularly by means of an injection, or rubbed on the skin, anabolic steroids are "cycled," "stacked" or "pyramided" by users to minimize side effects and avoid **tolerance**. Cycling involves periodic instances of taking multiple doses of steroids and stopping again; stacking refers to the use of several drugs simultaneously; pyramiding describes the slow escalation of dosage followed by a de-escalation. Despite these tactics, the use of anabolic steroids can cause significant side effects and serious damage, especially to the liver and cardiovascular system, and promote aggressive behavior and mood swings.

Other side effects are also daunting. Men may suffer from premature and permanent balding, impotence, breast enlargement, testicular atrophy, and high blood pressure. Women may develop more masculine features, such as facial hair or a deeper voice, as well as smaller breasts and fewer menstrual cycles. Both sexes can develop acne. Alarmingly, adolescents who take these drugs are at risk for stunted growth, and users can suffer serious damage to the heart.

Under the CSA, anabolic steroids have been placed on Schedule III with severe penalties for sale or distribution. Possession of illegal steroids carries a maximum penalty of one year in prison and a minimum \$1,000 fine for a 1st offense. Those who wish to restrict or cease their use of anabolic steroids often resort to other illegal steroids such as insulin, tamoxifen, or human chorionic gonadotropin. Dietary steroids such as dehydroepiandrosterone (DHEA) are also being used to substitute for anabolic steroids, and Congress is considering adding these to the CSA's controlled substances list. In 2004, an Anabolic Steroid Control Act was passed to place additional steroids under Schedule III and expand the Drug Enforcement Administration's regulatory and enforcement authority over steroid use.

All major sports organizations, including the International Olympic Committee, National Collegiate Athletic Association, National Basketball Association, National Football League, and the National Hockey League, have banned the use of anabolic steroids by their athletes, and some organizations have also banned the steroid precursors androstenedione. They also conduct urine testing to ensure compliance.

There are over 100 different kinds of anabolic steroids, which are available only by prescription. Some are Deca-Durabolin (nandrolone decanoate), Depo-Testosterone

(testosterone cypionate), Dianabol (methandrostenolone), Durabolin (nandrolone phenylpropionate), Equipoise (boldenone undecylenate), Oxandrin (oxandrolone), Anadrol (oxymetholone), and Winstrol (stanozolol). Street names include Arnolds, Gear, Gym Candy, Juice, Pumpers, Roids, Stackers, and Weight Trainers.

See also Drug Classes; Appendix B.

# Further Reading

Califano, Joseph A., Jr. *High Society: How Substance Abuse Ravages America And What to Do About It.* New York: Perseus Books, 2007.

Hoffman, John, and Froemke, Susan, eds. Addiction: Why Can't They Just Stop? New York: Rodale, 2007.

Home Box Office (HBO). In partnership with the Robert Wood Johnson Foundation, the National Institute on Drug Abuse, and the National Institute on Alcohol Abuse and Alcoholism. *Addiction: Why Can't They Just Stop?* Documentary. March 2007.

Ketcham, Katherine, and Pace, Nicholas, A. Teens Under the Influence: The Truth About Kids, Alcohol, and Other Drugs. New York: Ballantine Books, 2003.

U.S. Department of Health and Human Services, National Institute on Drug Abuse (NIDA), June 2007. Retrieved from http://www.nida.gov

U.S. Department of Health and Human Services, National Institute on Drug Abuse. *Research Report Series: Anabolic Steroid Abuse*. NIH Publication No. 06-3721, August 2006.

U.S. Department of Health and Human Services, Substance Abuse and Mental Health Services Administration (SAMHSA), August 2007. Retrieved from http://www.samhsa.gov

U.S. Department of Justice, Drug Enforcement Administration (DEA), March 2008. Retrieved from http://www.usdoj.gov/dea

Analgesics. See Opiates.

Analogs. See Designer Drugs.

Anesthesia. See Opiates.

Anhedonia Anhedonia is the term used to describe an inability to anticipate or to feel pleasure. In an addicted person, it is caused by the neurological changes resulting from the cumulative effects of drugs on the brain. When the mesolimbic dopamine reward pathway has been overstimulated by addictive drugs, the brain compensates either by reducing the number of dopamine receptors on neurons in the reward pathway or by reducing the output of dopamine. Although an addict whose neurochemistry is thus affected will often increase the amount of drugs he or she uses to compensate for his or her diminished response, the pleasure continues to lessen or ceases altogether. This leads to boredom, frustration, and other emotions that can erupt in destructive and risky behaviors as the individual tries to inject excitement into his or her life. The focus of much research, the neuroadaptation that gives rise to anhedonia and other symptoms of mesolimbic system dysfunction can be treated, at least to a degree, with behavioral techniques and medications. Scientists hope to discover ways in which the brain can be naturally reset to return to permanent neurochemical functioning and regain its ability to process pleasure normally.

See also Reward Deficiency Syndrome.

# Further Reading

Erickson, Carlton K. The Science of Addiction: From Neurobiology to Treatment. New York: Nortonhym, 2007.

Hyman, S. E., and Malenka, R. C. Addiction and the Brain: The Neurobiology of Compulsion and Its Persistence. *Nature Reviews Neuroscience* 2001: 2(10), 695–703.

Kalivas, Peter, and Volkow, Nora. The Neural Basis of Addiction: A Pathology of Motivation and Choice. *American Journal of Psychiatry* August 2005: 162(8), 1403–1413.

National Institute on Drug Abuse. *The Science of Addiction: Drugs, Brains, and Behavior.* NIH Publication No. 07-5605, February 2007.

Nestler, Eric, and Malenka, Robert. The Addicted Brain. *Scientific American* September 2007. Retrieved fromhttp://www.sciam.com/article.cfm?chanID=sa006&colID=1&articleID=0001E 632-978A-1019-978A83414B7F0101

# "Anonymous" Groups. See Twelve-Step Programs.

Anorexia Nervosa Anorexia nervosa is a complex and very serious disease in which an individual refuses to maintain minimally normal body weight, has irrational fears about gaining weight, and, in a condition known as body dysmorphic disorder, has a significantly distorted perception of the shape or size of his or her body. Between 0.5 to 3.7 percent of females suffer from the disease, a much higher percentage than males, who have roughly one-fourth the incidence of females. Most young women with anorexia stop menstruating, which is likely due to their bodies' reduced production of estrogen.

There are two types of anorexia: the restricting type, in which a person reduces the amount of food consumed, and the bingeing/purging type, in which he or she induces vomiting or uses diuretics and laxatives to purge food from the body. **Bulimia nervosa** is a related **eating disorder** that also involves bingeing and purging, but with bulimia the individual usually maintains normal weight.

Although anorexia is categorized as an eating disorder, some aspects of the disease meet the American Psychiatric Association's *Diagnostic and Statistical Manual of Mental Disorders* (*DSM*) criteria for major depressive disorder, social phobia, personality disorder, or **obsessive-compulsive disorder**. How the disease is characterized is based in part on the symptoms that individual patients have. Some, particularly those who are actually starving, may have symptoms of major depression; some have an obsessive preoccupation with food; some who are socially inhibited may be fearful of eating in front of others; and some may have **impulse control disorders** (ICDs). Additional psychological symptoms include low self-esteem, inflexibility, perfectionism, and a need to tightly control one's emotions or environment.

Anorexia typically appears in adolescents or young adults. Once, it was rare in people over 40 years old, but experts now report an increasing prevalence in women over 35. Initial onset might be the result of a stressful event and might be limited to one episode, but in most cases the disorder worsens over time. As in other ICDs like pathological gambling that are associated with addictive behavior, studies of identical twins show that there is a genetic component and an elevated risk among first-degree biological relatives. Neurological studies confirm that people with substance **abuse** and addictive behaviors share common chemical imbalances, especially in serotonin levels, that seem likely to contribute to these conditions. Despite this, the disease manifests differently in each individual.

When anorectic individuals begin losing weight, they usually do so because they are actually overweight or they have started to focus critically on specific areas of their bodies, such as thighs or hips, they consider too fat. Most begin obsessive exercise regimens to

#### DSM Criteria for Diagnosing Anorexia Nervosa

The following criteria used for diagnosing anorexia nervosa have been adapted from the 4th edition of the American Psychiatric Association's *Diagnostic and Statistical Manual of Mental Disorders (DSM)*.

In anorexia nervosa, the person:

- 1. refuses to maintain or gain any weight above 85 percent of what is considered minimally normal for someone his or her age and height;
- 2. has an extreme fear of gaining weight despite already being underweight;
- 3. is excessively concerned with weight or body shape, is in denial over the seriousness of weight loss, or evaluates self-worth in terms of body shape and weight;
- 4. misses 3 menstrual periods in a row, if female, and is not pregnant or taking hormones.

In the *restricting* episodes of anorexia, the person does not usually purge; in the *binge-eating/ purging* episodes, he or she binges and purges on a regular basis.

Source: Adapted from American Psychiatric Association, 2000.

#### Symptoms

Before significant weight loss occurs, there are signs indicating a problem may be developing. The earlier the patient or concerned others can seek treatment, the more likely it is to be successful. Professional help is advisable if the person in question:

- 1. Shows evidence of bingeing and purging; spends time in the bathroom immediately after eating and disguises bathroom noises; smells occasionally of vomit or evidence of vomit is discovered; uses an unusual amount of breath mints; maintains a supply of laxatives, diuretics, enema preparations, or diet pills
- 2. Engages in fasting and/or excessive, even obsessive, exercise regimens
- 3. Buys and compulsively consumes large quantities of junk or non-nutritious food without any weight gain
- 4. Abuses substances and/or has mood or personality disorders
- 5. Exhibits signs of perfectionism, rigidity, or obsessive self-control
- 6. Shows an excessive interest in weight issues and dieting
- 7. Develops new eating habits such as refusing to eat with others, spreading food around the plate, or cutting food into small pieces to postpone eating
- 8. Has excuses to avoid eating, such as not feeling well
- 9. Hides food that he claims to have already eaten

speed up the weight-loss process, further stressing their depleted bodies. Gradually excluding the more caloric foods from their diet, anorectics sometimes develop highly ritualistic, secretive eating patterns to disguise the extent of the disorder.

Losing weight gives an anorectic a perception of empowerment—feelings of achievement and mastery over his or her body. These feelings drive further weight-loss efforts despite obvious undernourishment. The person interprets any weight gain or even failure to lose as proof of poor self-discipline, a deficiency of willpower, a sign of weakness. In the kind of **denial** that characterizes **addiction**, the patient cannot recognize how aberrant his or her behavior has become, and, due to body dysmorphia, may be unable to perceive the extent of emaciation.

That anorectics derive any reward from starvation is one of the more puzzling aspects of this disease, yet there is evidence that they do. Some experts believe the reward lies in the anorectic's mission—to lose weight by refusing food relieves or suppresses the tensions and anxieties that are symptoms of anxiety or mood disorders. Others believe that subjecting the body to the stress of starvation triggers the release of endogenous opioids, the brain's natural feel-good chemicals that stimulate the reward pathway and produce feelings of calm and serenity. They liken this to a runner's high that athletes can experience after sustained exercise. Whether this occurs or not, neurological imaging confirms that key activity in specific regions of anorectics' **brains** parallels that seen in pathological gamblers and substance abusers whose addictive behaviors are used, at least in part, to relieve psychological discomfort.

#### Prevalence and Characteristics of Anorexia Nervosa

According to the National Institute of Mental Health (NIMH), over the course of a lifetime 0.5 to 3.7 percent of girls and women will develop anorexia nervosa and 1.1 to 4.2 percent will develop bulimia nervosa. About 0.5 percent with anorexia die each year as a result of the illness, making it one of the top psychiatric illnesses leading to death.

Anorexia generally is characterized by a resistance to maintaining a healthy body weight, an intense fear of gaining weight, and extreme behaviors that result in severe weight loss. People with anorexia see themselves as overweight even when they are dangerously thin. Eating disorders involve multiple biological, behavioral, and social factors that are not well understood.

A study funded by NIMH reported in August of 2006 that Internet-based intervention programs may help some college-age, high-risk women avoid developing an eating disorder. Although it cannot be assumed that people at risk would benefit from such online approaches to prevention, the programs may serve as valuable screening tools to help susceptible individuals seek treatment before the disease has progressed.

Source: National Institute of Mental Health. http://www.nimh.nih.gov/science-news/2006/college-women-at-risk-for-eating-disorder-may-benefit-from-online-intervention.shtml

Once the physical symptoms of starvation or actions of alarmed family members compel the patient to seek **treatment**, a physical exam can reveal the extent of serious damage. Blood tests may show low estrogen or testosterone levels in females or males, respectively, as well as liver dysfunction and electrolyte imbalances stemming partly from purging. Often, anemia, heart rhythm abnormalities, dehydration, and thyroid irregularities are observed. More obvious symptoms of starvation can be the growth of fine, downy hair over the body (lanugo), dry and pale or yellowish skin, brittle hair or hair loss, muscle atrophy, diabetes, cold intolerance, low blood pressure, slowed heart rate, dental problems, bone thinning, and emaciation. Some statistics indicate that the overall mortality rate from

anorexia in females ages 15 to 24 is 12 times higher than mortality rates from all other causes. Suicide appears to account for roughly 20 percent of these deaths.

It is critical that treatment address the psychological components of this disease, factors that may have led to the anorexia itself and those associated with the physical and emotional stress the disease has inflicted. If the disorder is caught early, outpatient therapy from specially trained counselors may be appropriate. In more severe cases, hospitalization may be necessary, both to address physical issues arising from malnutrition and starvation and to assess psychiatric complications. Individual psychotherapy is sometimes desirable prior to cognitive behavioral therapy to identify the source of a patient's distorted perception of his or her physical self and to determine some of the motivating factors for his or her behavior. An important part of treatment is to help the patient learn how to reestablish proper eating patterns by introducing small, regular meals that should be eaten under controlled supervision. Positive reinforcement is given for every pound gained, and the supportive self-help techniques that 12-step programs or other groups offer can be helpful, especially since this disease is intimately connected to the patient's self-image and self-esteem. Most experts also strongly recommend family therapy to help members recognize and avoid triggers arising from dysfunctional family dynamics that help fuel the disease.

# Further Reading

American Psychiatric Association. *Diagnostic and Statistical Manual of Mental Disorders*, 4th Edition, Text Revision. Washington, DC: American Psychiatric Association, 2000.

Davis, Caroline. Addiction and the Eating Disorders. *Psychiatric Times* February 2001. Retrieved from http://www.psychiatrictimes.com/p010259.html

Erickson, Carlton K. The Science of Addiction: From Neurobiology to Treatment. New York: Norton, 2007.

Grant, Jon E., and Kim, S. W. Stop Me Because I Can't Stop Myself: Taking Control of Impulsive Behavior. New York: McGraw-Hill, 2003.

Hyman, S. E., and Malenka, R. C. Addiction and the Brain: The Neurobiology of Compulsion and Its Persistence. *Nature Reviews Neuroscience* 2001: 2(10), 695–703.

Kalivas, Peter, and Volkow, Nora. The Neural Basis of Addiction: A Pathology of Motivation and Choice. *American Journal of Psychiatry* August 2005: 162(8), 1403–1413.

Nestler, Eric J., and Malenka, Robert. The Addicted Brain. *Scientific American* September 2007. Retrieved fromhttp://www.sciam.com/article.cfm?chanID=sa006&colID=1&articleID=0001E6 32-978A-1019-978A83414B7F0101

Neumark-Sztainer, Dianne, Eisenberg, Marla, Fulkerson, Jayne, Story, Mary, and Larson, Nicole. Family Meals and Disordered Eating in Adolescents. Archives of Pediatrics and Adolescent Medicine 2008: 162(1), 17–22.

Ozelli, Kristin Leutwyler. This Is Your Brain on Food. *Scientific American* September 2007: 297(3), 84–85.

Sacker, Ira, and Buff, Sheila. Regaining Your Self: Breaking Free from the Eating Disorder Identity: A Bold New Approach. New York: Hyperion, 2007.

#### Antabuse. See Addiction Medications.

**Antagonists** Antagonists inhibit or counteract the activity of other drugs or **neurotransmitters**. They do this in 1 of 3 ways: by interfering with the release of the neurotransmitter into the synapse, by preventing another drug or natural neurotransmitter from binding to receptors, or by triggering the release of the neurotransmitter into the presynaptic

neuron instead of out into the synapse where it can activate the receiving cell. Alcohol is an antagonist of glutamate; **lysergic acid diethylamide** (LSD) is an antagonist of serotonin. *See also* Agonists.

Anxiety Disorders Anxiety, which can range from mild to crippling, is an emotional state brought on by the anticipation of a real or imaginary threat. It is characterized by varying degrees of fear, tension, restlessness, and irritability. In more advanced cases, when extreme psychological discomfort and physical distress might include profuse sweating, tremor, nausea and vomiting, diarrhea, and/or panic, it is classified as a psychiatric condition. Untreated, such a disorder can rise to intolerably intense levels; in individuals prone to substance abuse, drug addiction frequently results from the individual's need to self-medicate as a way to alleviate symptoms. Addiction worsens anxiety as the individual struggles to reduce the substance abuse, only to experience profound discomfort which triggers increased abuse of the drug. People caught in these cycles of anxious despair and addiction are susceptible to suicide.

In addition to generalized anxiety disorder, which is not restricted to specific fears, the American Psychiatric Association's *Diagnostic and Statistical Manual of Mental Disorders* (*DSM*) identifies other types of anxiety: panic disorder, posttraumatic stress disorder, social phobia (or social anxiety disorder), and specific phobias (such as a fear of heights or snakes). Panic attacks may surface in the absence of any apparent triggers and can be overwhelming in their sudden and alarming symptoms which include intense feelings of impending collapse or death, sweating, heart palpitations, jitteriness, tremor, restlessness, quivering voice, breathlessness, numbness, and feeling faint. While the symptoms are dramatic, panic attacks are not life threatening. Social phobia may be manifested by sweating, trembling, inability to speak, even dizziness and faintness. Posttraumatic stress disorder is sometimes characterized by vivid **flashbacks**, terror, nightmares, and, on occasion, violent behavior.

Anxiety disorders are often associated with other mental illnesses such as depression or **obsessive-compulsive disorder**. The likelihood of a **dual diagnosis** is so great that most mental health professionals automatically screen patients with anxiety disorders for co-occurring conditions. Such people respond best to **treatment** that combines medication and psychotherapy and, in some cases, relaxation techniques. Co-occurring conditions must be treated simultaneously if treatment is to be effective.

### Further Reading

Hyman, Bruce. Anxiety Disorders. Minneapolis, MN: Twenty-First Century Books, 2006.

Anxiolytics Used principally to treat anxiety, anxiolytics are, in most cases, barbiturates and benzodiazepines—that is, sedatives and tranquilizers—that are in the class of drugs known as depressants. Available by prescription only, they are most often administered for their calming effects, as tranquilizing agents prior to surgery, and to reduce muscle spasms, but they can also be used to prevent seizures. With prolonged use, barbiturates and benzodiazepines are addictive, so they are seldom used for long-term anxiety relief. Instead, a serotonin agonist such as buspirone may be prescribed because it can be helpful in treating generalized anxiety disorder and it has the added advantage of not being addictive. However, because this medication does not provide the quick relief associated

with benzodiazepines, people previously treated with fast-acting tranquilizers may be dissatisfied with their response to the serotonin agonist.

Some over-the-counter herbal anxiolytics include valerian, kava, and chamomile, and research shows that **marijuana** can be effective in reducing certain forms of anxiety as well. However, the evidence for the efficacy of herbal preparations is limited, and the fact that marijuana is a controlled substance has prevented adequate research from being conducted into its potential as an anxiolytic.

There are no medications currently approved for treating **addiction** to the depressant class of anxiolytics although cognitive behavioral therapy and **12-step programs** can be helpful.

Arson. See Pyromania.

Ativan. See Benzodiazepines.

Axon. See Brain and Addiction.



"Bagging." See Inhalants.

**Barbiturates** Barbiturates are a group of central nervous system **depressants** comprising anesthetics, sedative-hypnotics, and anticonvulsants. Some have a high potential for **abuse** and fall into Schedule II of the **Controlled Substances Act (CSA)**; these include phenobarbital (Nembutal) and secobarbital (Seconal). Others, less addictive, are listed in Schedule III or IV.

Commonly prescribed during the first half of the 1900s, barbiturates are used less frequently nowadays due to their high **addiction liability**. Of the hundreds of compounds that have been synthesized, most are still prescribed for insomnia and other sleep disorders. In smaller doses, they can produce slurred speech and impaired motor coordination, and in heavier doses they can cause coma. In combination with alcohol or other central nervous system depressants, barbiturate use can be fatal.

Available only by prescription, barbiturates have effects ranging from very short to long, especially the compounds used for anesthetic purposes. Some newer CNS depressants on the market with barbiturate-like qualities are sedative-hypnotics. Examples are zolpidem (Ambien), zaleplon (Sonata), ethchlorvynol (Placidyl), eszopiclone (Lunesta), and ramelteon (Rozerem), which are approved for the short-term **treatment** of insomnia. These drugs have many properties in common with the **benzodiazepines** and, despite advertisements touting their safety, are subject to abuse and are listed in Schedule IV of the CSA.

### Further Reading

Califano, Joseph A., Jr. *High Society: How Substance Abuse Ravages America And What to Do About It.* New York: Perseus Books, 2007.

Hoffman, John, and Froemke, Susan, eds. *Addiction: Why Can't They Just Stop?* New York: Rodale, 2007.

Home Box Office (HBO). In partnership with the Robert Wood Johnson Foundation, the National Institute on Drug Abuse, and the National Institute on Alcohol Abuse and Alcoholism. *Addiction: Why Can't They Just Stop?* Documentary. March 2007.

Ketcham, Katherine, and Pace, Nicholas A. *Teens Under the Influence: The Truth About Kids, Alcohol, and Other Drugs.* New York: Ballantine Books, 2003.

- U.S. Department of Health and Human Services, National Institute on Drug Abuse (NIDA), June 2007. Retrieved from http://www.nida.gov
- U.S. Department of Health and Human Services, Substance Abuse and Mental Health Services Administration (SAMHSA), August 2007. Retrieved from http://www.samhsa.gov
- U.S. Department of Justice, Drug Enforcement Administration (DEA), March 2008. Retrieved from http://www.usdoj.gov/dea

**Begleiter, Henri** (1935–2006) Before his death in 2006, Henri Begleiter was a Distinguished Professor of Psychiatry and Neuroscience at Brooklyn's State University of New York Downstate Medical Center. He was a leading neuroscientist who made significant contributions to the study of the genetics of **alcoholism** and other **addictions**. His particular insight was the discovery that neural hyperexcitability is critically involved in the genetic predisposition to addiction and certain conduct and personality disorders.

Begleiter's research demonstrated that specifically measurable **brain** deficits are inherited, and, as such, represent a genetic predisposition to addiction rather than a consequence of it, as previously thought. He conducted studies during the 1970s comparing sons of alcoholics to sons of nonalcoholics, neither group having ever been exposed to alcohol or other drugs. The neural deficits that give rise to hyperexcitability were found only in the children of alcoholics. That hyperexcitability can be relieved by the ingestion of alcohol makes it more likely that an individual will develop an addiction to the substance. Even after years of abstinence, alcoholics retain the neural deficits. Genetic analyses have shown that hundreds of genes appearing on chromosomes 2, 5, 6, and 13 are likely to be involved, encoding, among other things, glutamate and **acetylcholine** receptors.

This finding helped drive the formation of the world's largest alcoholism study, the Collaborative Study on the Genetics of Alcoholism (COGA), to identify genes associated with the disease. As part of his groundbreaking research, Begleiter introduced the concept of using biological markers called endophenotypes to study the genetics of various disorders.

### Further Reading

Galanter, Marc, et al., eds. Recent Developments in Alcoholism: Treatment Research. New York: Plenum Press, 1989.

Behavioral Addictions Behavioral addictions are, for the most part, comprised of impulse control disorders manifested by an inability to control the frequency or extent of a certain behavior or the impulsive urges that cause the behavior. To some, it is debatable whether they are true addictions since some behaviors do not produce the pleasure or gratification associated with substance addictions. Those impulse control disorders that are generally acknowledged to be addictions include compulsive computer use (Internet addiction), compulsive shopping, self-injury (including cutting behaviors), intermittent explosive disorder (rage addiction), kleptomania (stealing), pathological gambling, pyromania (fire-starting), sexual addiction, and trichotillomania (pulling out one's hair).

Although not all these disorders are grouped as impulse control disorders in the American Psychiatric Association's *Diagnostic and Statistical Manual of Mental Disorders* (*DSM*), increasing numbers of addictions experts are coming to regard them as synonymous with behavioral addictions. Because the difference between these disorders and **compulsions** is very slight in some respects, it is helpful to highlight a key distinction: An **impulse** 

generally involves urges that produce a strong drive to perform the behavior, which may feel good at the time but ultimately produces regret; a compulsion usually involves obsessive, unwelcome, and intrusive thoughts that an individual can relieve only by performing an act or series of actions that he or she knows to be irrational or excessive.

There is a great deal yet to be learned about these disorders, but research is revealing that people suffering from them may be grouped into three subtypes: those who have uncontrollable urges to engage in the behavior, those who do not have urges but engage in the behavior to escape negative feelings like loneliness or depression, and those who do have urges but only when they have negative feelings—in their case, the negative feelings are triggers for the urges and ultimately the behavior. Some people have urges for no apparent reason and others respond to triggers in the environment; an example is the case of pathological gamblers' reactions to billboard advertising for casino gambling. People who enjoy the urges and behaviors are not sure they want to stop in spite of the negative consequences the addiction has; they enjoy the rush and often report that they truly feel alive only during the behavior. Others are simply compelled to complete the behavior, even though there is no longer any thrill or pleasure. They report that they do it because they have to and not because they want to. Others fear that if they receive treatment and learn to stop their impulsive behavior, another form, equally destructive, will take its place. There is no evidence for this fear because rewards and pleasures are processed in the same area of the **brain**; treatments that relieve one impulse control disorder are highly likely to reduce others. However, addictions to nicotine, food, and certain drugs (excluding alcohol) may be exceptions because their impact on the brain is slightly different; some have compared the urges of an impulse control disorder to the craving a smoker experiences when wanting a cigarette.

Categorizing **eating disorders** is more complicated. Although bulimia is often viewed as an impulse control disorder, **anorexia nervosa** meets some of the *DSM* criteria for major depressive disorder, social phobia, and **obsessive-compulsive disorder**; obesity, which some consider the principal symptom of **food addiction**, is viewed by the psychiatric community as a general medical condition although it can arise from psychological factors.

Most interpret a rigid obsession with exercise or an extreme and compulsive devotion to one's work as addictions. People engage in recreational activities and deal with stress, depression, and anxiety in different ways, however. Sometimes excessive behaviors like "workaholism" represent attempts to alleviate psychological distress arising from other areas of life. It is when the person is unable to control his or her level of exercise or the time he or she devotes to work, or when the activity is damaging personal relationships, ordinary functioning, or health, that his exercise regimen or work schedule might reflect symptoms of a behavioral addiction.

Although the general public is not familiar with most impulse disorders, historical evidence suggests that they have existed for centuries. Pathological gambling was reported in ancient Rome, compulsive stealing was given the formal name "kleptomania" in 1838, and medical literature from the 1900s discusses compulsive sexual behavior. Today, the disorders are more common than people realize; some estimates suggest that, excluding eating disorders, 8 to 35 million people suffer from some form of them. The total number may be much higher because most cases go unrecognized, undiagnosed, or misdiagnosed; in other cases, affected individuals may be reluctant to report what they view as shameful or deviant behavior. Often there is comorbidity (co-occurring disorders or, **dual diagnosis**) such as depression or an **anxiety disorder**, which complicates diagnosis and creates

confusion about the cause of the disorder. Although it cannot always be determined whether one condition leads to another, there is convincing evidence that **mental disorders** and addictive behaviors feed off of one another, and that one disorder cannot be managed unless the other is treated as well.

Impulse control disorders afflict both males and females, although certain ones disproportionately affect one gender more than another. Pathological gambling, for example, seems to afflict men more often than women, but the data on the incidence of this disorder is not complete due primarily to misdiagnosis and the reluctance of addicts to admit to the problem.

Aside from criminal behaviors such as stealing or assaults arising out of explosive episodes of rage, behavioral addictions can be extremely destructive. Sufferers often have to lie to their employers and families and create elaborate cover-ups to hide their activities. Many face financial ruin and other deprivations before they seek treatment, or they receive inappropriate treatment from family physicians or psychiatrists who are not trained to treat these complex disorders.

Not all cases of impulse control disorder interfere with normal functioning to a substantial degree; some people manage to function fairly well. On average, the longer the interval between when symptoms first appear and treatment begins, the more severe the disorder becomes. Although it is not necessarily disabling in its milder forms, its tendency to rob people of their ability to concentrate on normal activities, and the shame, remorse, and potential legal difficulties it presents, can be very damaging. Most sufferers who attempt to control urges by avoiding the behavior often find, to their dismay, that the urges intensify. Compulsive shoppers who avoid stores may discover they are so tortured by thoughts of shopping that they are unable to cope at all, and they are driven to act on their urges simply to be able to resume normal functioning for a few hours or days.

According to the professional literature, most behavioral addictions start in childhood, although some emerge in late adolescence or adulthood and have been documented in people in their 60s. This may be due to their tendency to develop gradually, so if someone steals occasionally in childhood, it may not be until adulthood that he or she begins to experience uncontrollable urges to repeat the behavior.

Clinical and research evidence shows that impulse control disorders are similar to substance addictions in that they arise from a complex interplay of biological, genetic, and environmental causes and are seated in the area of the brain that processes reward and pleasure. Unfortunately, because of their conviction that they are bad people lacking willpower, individuals suffering from behavioral addictions often do not seek treatment. Even if they could admit the nature of their addiction, they do not know that they are suffering from a treatable psychiatric disease. Roughly 50 percent of people diagnosed with impulse control disorders also have a history of substance abuse; whether this is due to the abnormal brain chemistry that both groups of disorders seem to share or if the negative emotions associated with impulse control disorders cause people to seek relief from drugs is not yet known. When these disorders do occur together, it is the substance disorder that is often treated whereas the impulse control disorder is ignored. Even healthcare professionals, unaware of the prevalence or manifestations of the disease, often misdiagnose the symptoms as a manic-depressive illness (bipolar disorder), obsessive-compulsive disorder, major depressive disorder, or borderline personality disorder, and patients are frequently prescribed inappropriate medications or therapies that do little to treat the real problem. Many people suffering from impulse control disorders report they have considered suicide as the only escape from the torment their affliction causes.

Researchers are learning that impulse control disorders, contrary to what many believe, probably do not arise from a precipitating trauma or event. For years, theories abounded that parental deprivation was a principal cause, and the individual's impulsive behavior may have represented an unconscious attempt to attract parental attention. Other theories suggest that because the disorder encourages people to engage in risktaking behavior, which in turn stimulates the brain's opioid system to release soothing neurochemicals, affected people might be suffering from a chronic state of hyperarousal that the behavior attempts to treat. These theories have not been proven, but they may have a basis in fact—or could certainly be regarded as risk factors. There also seems to be some correlation with a family history of **alcoholism**, but the relationship between the two is not clear. Even though environmental exposures may influence whether the disorder ultimately takes the form of kleptomania or gambling, and even though psychological components almost certainly affect the manifestation or severity of the disorder to some degree, it seems irrefutable that biological influences are involved in its development.

As with substance addiction, adolescents are particularly vulnerable to behavioral addictions, but they also respond well to early **interventions**. Derailing the disease immediately is important not only to reduce its severity but also to prevent the shame, guilt, and remorse that interfere with a young person's struggle to develop a healthy sense of identity. Diagnosing the disorder(s) in adolescents can be difficult because their maturing process involves a degree of rebellion, novelty seeking, risk taking, and impulsivity. It takes an alert parent or teacher to detect a subtle shift from normal expressions of teenage rebellion and psychological growing pains to aberrant or pathological behavior.

Although there are no specific treatments designed to treat impulse control disorders, experts have found, in the short term, certain medications which can be extremely helpful, particularly selective serotonin reuptake inhibitors (SSRIs), opioid **antagonists**, or mood stabilizers that tend to rebalance neurochemistry and reduce impulsive urges. Although these medications are used off-label for impulse control disorders—that is, they have not been specifically formulated to treat these particular diseases—they have demonstrated efficacy in relieving symptoms and reducing destructive behaviors. Since the origins of the disorders reside in the same complex mix of physiological and neurological factors as substance addictions, they often respond to cognitive behavioral therapy when it is targeted to the unique needs of the individual and the particular manifestations of his or her disorder. People suffering from impulse control disorders—particularly adolescents—derive great benefit from learning new strategies to overcome destructive impulses and to prevent relapse. Relaxation, habit reversal, and stimulus control techniques are among these treatment strategies.

Impulse control disorders are not symptoms of an individual's character deficiencies or choices to be destructive, immoral, or weak. Rather, like substance addictions, they reflect neurobiological abnormalities and should be regarded as serious illnesses that can respond to appropriate medical, psychological, and behavioral therapy.

# Further Reading

Erickson, Carlton K. The Science of Addiction: From Neurobiology to Treatment. New York: Norton, 2007.

Grant, Jon E., and Kim, S. W.. Stop Me Because I Can't Stop Myself: Taking Control of Impulsive Behavior. New York: McGraw-Hill, 2003.

- Hyman, S. E., and Malenka, R. C. Addiction and the Brain: The Neurobiology of Compulsion and Its Persistence. *Nature Reviews Neuroscience* 2001: 2(10), 695–703.
- Kalivas, P. W., and Volkow, N. The Neural Basis of Addiction: A Pathology of Motivation and Choice. *American Journal of Psychiatry* August 2005: 162(8), 1403–1413.
- Nestler, Eric J., and Malenka, Robert. The Addicted Brain. *Scientific American*, September 2007. Retrieved from http://www.sciam.com/article.cfm?chanID=sa006&colID=1&articleID=0001E6 32-978A-1019-978A83414B7F0101
- U.S. Department of Health and Human Services, *The Science of Addiction: Drugs, Brains, and Behavior.* NIH Publication No. 07-5605, February 2007.
- U.S. Department of Health and Human Services, National Institute of Mental Health (NIMH), March 2008. Retrieved from http://www.nimh.nih.gov

Behavioral Sensitization Seen in addicts and others who subject their brains to repeated and persistent stimuli like addictive drugs, behavioral sensitization is the development of an increased response to stimuli. Also called reverse tolerance, it is related to long-term potentiation, in which the synaptic strength between neurons increases. Behavioral sensitization is evident in the neuroadaptation seen at the cellular level, a fundamental characteristic of addiction, and in an individual's more intense reaction to the same amount of the addictive substance. It appears to be related to upregulation, an increase in the number or sensitivity of synaptic connections between neurons in response to the use of psychoactive drugs. The neurological changes that behavioral sensitization and upregulation produce at the synapses, scientists believe, result in a major reorganization of the brain's reward pathway and help lead to drug-seeking and other addictive behaviors.

Behavioral sensitization is the opposite of **tolerance** or behavioral habituation, in which the response to stimuli decreases. Whereas tolerance is facilitated by a transcription factor called **CREB**, another transcription factor, **Delta FosB**, is involved in the development of reverse tolerance. Both synaptic adaptations—habituation and sensitization—are the subject of intense research. In trying to determine how addictive drugs teach the brain it must have the substances to survive, scientists have valuable models for studying the way that learning and memory are built, and distorted, in the brain.

# Further Reading

- Hyman, S. E., and Malenka, R. C. Addiction and the Brain: The Neurobiology of Compulsion and Its Persistence. *Nature Reviews Neuroscience* 2001: 2(10), 695–703.
- Kalivas, P. W., and Volkow, N. The Neural Basis of Addiction: A Pathology of Motivation and Choice. *American Journal of Psychiatry* August 2005: 162(8), 1403–1413.
- Nestler, Eric J., and Malenka, Robert. The Addicted Brain. *Scientific American*, September 2007. Retrieved from http://www.sciam.com/article.cfm?chanID=sa006&colID=1&articleID=0001E6 32-978A-1019-978A83414B7F0101
- U.S. Department of Health and Human Services, National Institute of Mental Health (NIMH), March 2008. Retrieved from http://www.nimh.nih.gov
- U.S. Department of Health and Human Services, National Institute on Drug Abuse. *The Science of Addiction: Drugs, Brains, and Behavior.* NIH Publication No. 07-5605, February 2007.

**Benzodiazepines** In the United States, benzodiazepines are the most commonly prescribed drugs that affect central nervous system (CNS) function. As CNS **depressants**, their effects range from anxiety relief at low doses to mild sedation at moderate doses to hynoptic effects at higher doses.

As Schedule IV drugs, benzodiazepines have a lower **addiction liability** than **barbiturates**, although they are frequently abused by persons attempting to boost the high from other drugs or to reduce anxiety, insomnia, and shakiness associated with **hangovers** and **withdrawal** from other drugs.

Despite their lower potential for **abuse**, benzodiazepines quickly produce **tolerance**, so users may be tempted to increase the dosage. In repeated or large amounts, side effects can include irritability, memory impairment or amnesia, and physical **dependence**. They are most often obtained via prescription. To collect a large enough supply to support a drug habit, addicts usually "doctor shop" for several physicians to get multiple prescriptions, and millions of prescriptions are written for these drugs every year in the United States.

In addition to their antianxiety effect, benzodiazepines are sometimes prescribed as a muscle relaxant. Mixing these drugs with alcohol can be exceedingly dangerous. Commonly abused benzodiazepines include diazepam (Valium), alprazolam (Xanax), clonazepam (Klonopin), lorzepam (Ativan), and temazepam (Restoril), which is sometimes prescribed as a sleep aid.

One notorious benzodiazepine is **flunitrazepam** (Rohypnol), the club drug sometimes used as a date-rape agent to sedate potential victims of sexual assault. Legal in South America and Mexico as a sleep aid, Rohypnol has several street names including Circles, Mexican Valium, R-2, Roach-2, Roofies, Rope, and Rophies.

# Further Reading

Califano, Joseph A., Jr. *High Society: How Substance Abuse Ravages America and What to Do About It.* New York: Perseus Books, 2007.

Hoffman, John, and Froemke, Susan, eds. *Addiction: Why Can't They Just Stop?* New York: Rodale, 2007.

Home Box Office (HBO). In partnership with the Robert Wood Johnson Foundation, the National Institute on Drug Abuse, and the National Institute on Alcohol Abuse and Alcoholism. Addiction: Why Can't They Just Stop? Documentary. March 2007.

Ketcham, Katherine, and Pace, Nicholas, A. Teens Under the Influence: The Truth About Kids, Alcohol, and Other Drugs. New York: Ballantine Books, 2003.

U.S. Department of Health and Human Services, National Institute on Drug Abuse (NIDA), June 2007. Retrieved from http://www.nida.gov

U.S. Department of Health and Human Services, Substance Abuse and Mental Health Services Administration (SAMHSA), August 2007. Retrieved from http://www.samhsa.gov

U.S. Department of Justice, Drug Enforcement Administration (DEA), March 2008. Retrieved from http://www.usdoj.gov/dea

# Benzphetamine. See Stimulants.

### Betel Quid. See Ghutka.

**Bidis and Kreteks** Both bidis and kreteks are thin, flavored **cigarettes** from India or Southeast Asia. Many adolescents are drawn to them because of their exotic appearance and the mistaken assumption that they are safer than cigarettes; in fact, they are stronger and more dangerous. Ordinarily made from inferior grades of **tobacco** and tobacco dust whose harsh taste is masked with fruity or chocolate flavorings, they are often produced in unsanitary or toxic conditions.

The tobacco in bidis, pronounced "bee-dees," is usually hand-rolled in the leaf of a native Asian plant called tendu or temburni that is tied with colored string at one or both ends. Although no domestic research on the health effects of bidis has been performed to date, research from India shows that smoking bidis increases the risk of cancers of the mouth, lung, stomach, and esophagus, and, like other tobacco products, can cause coronary and respiratory diseases.

Kreteks, pronounced "cree-teks," come primarily from Indonesia and are sometimes called clove cigarettes because their principal flavoring comes from cloves. Both bidis and kreteks deliver more **nicotine** and carcinogens—including carbon monoxide and tars—than regular cigarettes, and those who smoke bidis or kreteks are 13 to 20 times more at risk for abnormal lung function. They can cause cancer of the tongue, gums, esophagus, stomach, liver, the floor of the mouth, and the larynx.

Statistics from the U.S. Department of Health and Human Services' Centers for Disease Control and Prevention show:

- An estimated 3 percent of high school students are current bidi smokers. Bidi smoking is more than twice as common among male (4 percent) compared with female (2 percent) high school students.
- An estimated 2 percent of middle school students are current bidi smokers. Bidi smoking is more common among male (3 percent) compared with female (2 percent) middle school students.
- An estimated 3 percent of high school students are current kretek smokers. Kretek smoking is more common among male (3 percent) than female (2 percent) high school students.
- An estimated 2 percent of middle school students are current kretek smokers. Kretek
  use is more common among male (2 percent) compared with female (1 percent)
  middle school students.

In many regions of the world, bidis and kreteks are more popular than regular cigarettes. In India, the inexpensive bidis are the most widely smoked with an annual consumption of some 800 billion cigarettes. Kreteks contain a mild anesthetic, eugenol—which is also carcinogenic—that allows smokers to inhale the smoke deeply; this may help account for the widespread use of the product among young, inexperienced smokers who want to avoid the harshness associated with other types of cigarettes.

Like bidis and regular cigarettes, kreteks are dangerous products that cause coronary and respiratory diseases as well as many cancers. They generally container higher levels of nicotine, tars, and other harmful additives than conventional cigarettes, and the methods manufacturers have adopted to advertise and package them have succeeded in convincing younger users that they are fashionably desirable. With over 1 in 10 schoolchildren worldwide between the ages of 10 and 15 experimenting with products like **smokeless tobacco**, bidis, and kreteks, U.S. cigarette manufacturers have been developing and testing similar products to tap into this growing market.

# Further Reading

Califano, Joseph A., Jr. *High Society: How Substance Abuse Ravages America and What to Do About It.* New York: Perseus Books, 2007.

U.S. Department of Health and Human Services, Centers for Disease Control and Prevention (CDC), January 2008. Retrieved from http://apps.nccd.cdc.gov/osh\_faq

- U.S. Department of Health and Human Services, Centers for Disease Control and Prevention (CDC), November 2007. Retrieved from http://www.cdc.gov/tobacco
- U.S. Department of Health and Human Services. *Nicotine Addiction: A Report of the Surgeon General.* Centers for Disease Control and Prevention, Public Health Service, Center for Health Promotion and Education, Office on Smoking and Health, 1988.
- U.S. Department of Health and Human Services. Targeting Tobacco Use: The Nation's Leading Cause of Death. Centers for Disease Control and Prevention, 2003.
- U.S. Department of Health and Human Services. *The Health Consequences of Smoking: A Report of the Surgeon General.* Centers for Disease Control and Prevention, National Center for Chronic Disease Prevention and Health Promotion, Office on Smoking and Health, 2004.
- U.S. Department of Health and Human Services. Results from the 2006 National Survey on Drug Use and Health: National Findings. Substance Abuse and Mental Health Services Administration (SAMHSA), Office of Applied Studies. DHHS Publication No. SMA 07-4293, 2007.
- U.S. Department of Health and Human Services, National Cancer Institute (NCI), December 2007. Retrieved from http://www.cancer.gov/cancertopics/tobacco
- U.S. Department of Health and Human Services, National Institute on Drug Abuse. *Research Report Series: Tobacco Addiction*. NIH Publication No. 06-4342, July 2006.

**Binge and Heavy Drinking** Binge drinking is usually defined as 5 drinks for males or 4 drinks for women on any one occasion, usually within 2 hours; heavy drinking is defined as 5 episodes of bingeing within the past 30 days.

Aside from the alcohol's effects on the body and the potential for **addiction** that consuming alcohol poses, binge and heavy drinking lead quickly to **intoxication** and result in dangerous behaviors—unsafe sex, reckless driving, and other risky activities. With young people between the ages of 12- to 20-years-old drinking nearly 20 percent of the alcohol in the United States, 90 percent of which is consumed during episodes of binge drinking, the statistics are worrisome. Intensive surveys taken in 2006 by the U.S. Department of Health and Human Services' Substance Abuse and Mental Health Services Administration reflect the incidence of this kind of drinking.

#### General Statistics

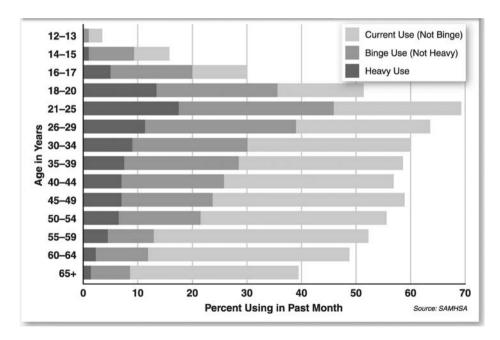
- More than one fifth (23 percent) of persons aged 12 or older participated in binge drinking in 2006. This is about 57 million people, similar to the estimate in 2005.
- In 2006, heavy drinking was reported by 6.9 percent of the population aged 12 or older, or 17 million people. This rate is similar to the rate of heavy drinking in 2005 (6.6 percent).
- In 2006, among young adults aged 18 to 25, the rate of binge drinking was 42.2 percent, and the rate of heavy drinking was 15.6 percent. These rates are similar to the rates in 2005.
- Underage (persons aged 12 to 20) past-month and binge drinking rates have remained essentially unchanged since 2002. In 2006, about 10.8 million persons aged 12 to 20 (28.3 percent) reported drinking alcohol in the past month. Approximately 7.2 million (19.0 percent) were binge drinkers, and 2.4 million (6.2 percent) were heavy drinkers.
- Among persons aged 12 to 20, past-month alcohol use rates were 18.6 percent among blacks, 19.7 percent among Asians, 25.3 percent among Hispanics, 27.5 percent among those reporting 2 or more races, 31.3 percent among American Indians or Alaska Natives, and 32.3 percent among whites. The 2006 rate for American Indians or Alaska Natives is higher than the 2005 rate of 21.7 percent.

- Among pregnant women aged 15 to 44, binge drinking in the 1st trimester dropped from 10.6 percent in 2003–2004 combined data to 4.6 percent in 2005–2006 combined data.
- Rates of binge alcohol use in 2006 were 1.5 percent among 12- or 13-year-olds, 8.9 percent among 14- or 15-year-olds, 20.0 percent among 16- or 17-year-olds, 36.2 percent among persons aged 18 to 20, and 46.1 percent among those aged 21 to 25. The rate peaked at ages 21 to 23 (49.3 percent at age 21, 48.9 percent at age 22, and 47.2 percent at age 23), then decreased beyond young adulthood from 34.2 percent of 26- to 34-year-olds to 18.4 percent of persons aged 35 or older.
- The rate of binge drinking was 42.2 percent for young adults aged 18 to 25. Heavy alcohol use was reported by 15.6 percent of persons aged 18 to 25. These rates are similar to the rates in 2005 (41.9 and 15.3 percent, respectively).
- The rate of current alcohol use among youths aged 12 to 17 was 16.6 percent in 2006. Youth binge and heavy drinking rates were 10.3 and 2.4 percent, respectively. These rates are essentially the same as in 2005 (16.5 percent, 9.9 percent, and 2.4 percent, respectively).

### Breakdowns

# **Underage Drinking**

• In 2006, about 10.8 million persons aged 12 to 20 (28.3 percent) reported drinking alcohol in the past month. Approximately 7.2 million (19.0 percent) were binge drinkers, and 2.4 million (6.2 percent) were heavy drinkers. These figures have remained essentially the same since the 2002 survey.



Current, Binge, and Heavy Alcohol Use among Persons Aged 12 or Older, by Age: 2006

**Table 10.** Alcohol Use, Binge Alcohol Use, and Heavy Alcohol Use in the Past Month among Persons Aged 12 to 20, by Demographic Characteristics: Percentages, 2005 and 2006

Demographic Characteristic	Type of Alcohol Use					
	Alcohol Use		Binge Alcohol Use		Heavy Alcohol Use	
	2005	2006	2005	2006	2005	2006
Total	28.2	28.3	18.8	19.0	6.0	6.2
Gender						
Male	28.9	29.2	21.3	21.3	7.6	7.9
Female	27.5	27.4	16.1	16.5	4.3	4.3
Hispanic Origin And Race						
Not Hispanic or Latino	28.7	29.0	19.0	19.5	6.4	6.5
White	32.3	32.3	22.3	22.7	7.8	8.2
Black or African American	19.0	18.6	9.1	8.6	1.8	1.3
American Indian or Alaska Native	$21.7^{a}$	31.3	18.1	23.6	6.0	4.7
Native Hawaiian or other Pacific	12.0	*	8.4	*	1.4	*
Islander						
Asian	15.5	19.7	$7.4^{a}$	11.8	1.2	1.3
Two or More Races	24.0	27.5	16.6	20.7	7.1	6.3
Hispanic or Latino	25.9	25.3	17.9	16.5	4.2	4.8
Gender/Race/Hispanic Origin						
Male, White, Not Hispanic	32.6	33.2	24.7	25.2	9.8	10.3
Female, White, Not Hispanic	31.9	31.4	19.7	20.0	5.8	5.9
Male, Black, Not Hispanic	20.4	18.7	11.4	9.7	2.5	1.5
Female, Black, Not Hispanic	17.6	18.4	6.8	7.5	1.1	1.0
Male, Hispanic	27.9	26.7	21.5	19.4	5.9	6.6
Female, Hispanic	23.7	23.8	13.9	13.2	2.5	2.7

<sup>\*</sup>Low precision; no estimate reported.

Note: Binge Alcohol Use is defined as drinking 5 or more drinks on the same occasion (i.e., at the same time or within a couple of hours of each other) on at least 1 day in the past 30 days. Heavy Alcohol Use is defined as drinking five or more drinks on the same occasion on each of 5 or more days in the past 30 days; all heavy alcohol users are also binge alcohol users.

<sup>a</sup>Difference between estimate and 2006 estimate is statistically significant at the 0.05 level. *Source:* SAMHSA.

- More males than females aged 12 to 20 reported current alcohol use (29.2 vs. 27.4 percent, respectively), binge drinking (21.3 vs. 16.5 percent), and heavy drinking (7.9 vs. 4.3 percent) in 2006.
- Among persons aged 12 to 20, binge drinking was reported by 23.6 percent of American Indians or Alaska Natives, 22.7 percent of whites, 20.7 percent of persons reporting 2 or more races, and 16.5 percent of Hispanics, but only by 11.8 percent of Asians and 8.6 percent of blacks. The 2006 rate among Asians was higher than the 2005 rate of 7.4 percent.

### Drinking During Pregnancy

• Among pregnant women aged 15 to 44, an estimated 11.8 percent reported current alcohol use, 2.9 percent reported binge drinking, and 0.7 percent reported heavy

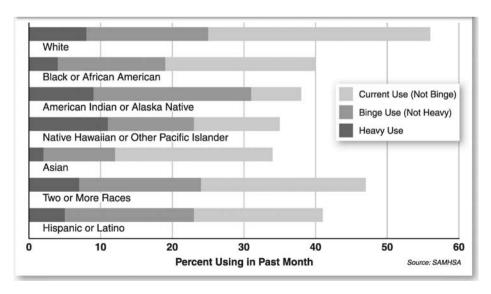
- drinking. These rates were significantly lower than the rates for nonpregnant women in the same age group (53 percent, 23.6 percent, and 5.4 percent, respectively).
- Binge drinking during the 1st trimester of pregnancy dropped from 10.6 percent in combined 2003–2004 data to 4.6 percent in combined 2005–2006 data. All of the current estimates for pregnant women are based on data averaged over 2005 and 2006.

# Ethnic Trends

 The rate of binge alcohol use was lowest among Asians (11.8 percent). Rates for other racial/ethnic groups were 19.1 percent for blacks, 22.8 percent for persons reporting 2 or more races, 23.9 percent for Hispanics, 24.1 percent for whites, 24.1 percent for Native Hawaiians or other Pacific Islanders, and 31 percent for American Indians or Alaska Natives.

# Educational Levels and Drinking

- Among adults aged 18 or older, the rate of past-month alcohol use grew with advancing levels of education. Among adults with less than a high school education, 36.5 percent were current drinkers in 2006, significantly lower than the 67.3 percent of college graduates who were current drinkers. However, among adults aged 26 or older, binge and heavy alcohol use rates were lower among college graduates (19.1 and 5.4 percent, respectively) than among those who had not completed college (22.3 vs. 6.2 percent, respectively).
- Young adults aged 18 to 22 enrolled full time in college were more likely than their
  peers not enrolled full time (i.e., part-time college students and persons not currently enrolled in college) to use alcohol in the past month, binge drink, and drink
  heavily. Past-month alcohol use was reported by 66.4 percent of full-time college



Current, Binge, and Heavy Alcohol Use among Persons Aged 12 or Older, by Race/Ethnicity: 2006

- students compared with 54.1 percent of persons aged 18 to 22 who were not enrolled full time. Binge and heavy use rates for college students were 45.5 and 19 percent, respectively, compared with 38.4 and 13.3 percent, respectively, for 18- to 22-year-olds not enrolled full time in college.
- The pattern of higher rates of current alcohol use, binge alcohol use, and heavy alcohol use among full-time college students compared with rates for others aged 18 to 22 has remained consistent since 2002.

# **Employment and Drinking**

- Rates of current alcohol use were 62 percent for full-time employed adults aged 18 or older in 2006, higher than the rate for unemployed adults (52.1 percent). However, the pattern was different for binge and heavy alcohol use. Rates of binge and heavy use for unemployed persons were 34.2 and 12.2 percent, respectively, while these rates were 29.7 and 8.9 percent for full-time employed persons.
- Most binge and heavy alcohol users were employed in 2006. Among 54 million adult binge drinkers, 42.9 million (79.4 percent) were employed either full or part time. Among 16.3 million heavy drinkers, 12.9 million (79.2 percent) were employed.

# Geographic Patterns

- Among people aged 12 or older, the rate of past-month alcohol use in large metropolitan areas (53.5 percent) was higher than the 49.6 percent in small metropolitan areas and 45 percent in nonmetropolitan areas. Binge drinking was equally prevalent in small metropolitan areas (22.6 percent), large metropolitan areas (23.4 percent), and non-metropolitan areas (22.2 percent). The rate of heavy alcohol use in large metropolitan areas increased from 6.1 percent in 2005 to 6.7 percent in 2006. The rates in small metropolitan areas and nonmetropolitan areas in 2006 were both 7.1 percent.
- The rates of binge alcohol use among youths aged 12 to 17 were 11.2 percent in nonmetropolitan areas, 9.8 percent in small metropolitan areas, and 10.3 percent in large metropolitan areas, where the rate increased from 9.3 percent in 2005. In completely rural counties of nonmetropolitan areas, 12.2 percent of youths reported binge drinking in 2006.

# Drinking and the Use of Illicit Drugs and Tobacco

- The level of alcohol use was associated with illicit drug use in 2006. Among the 16.9 million heavy drinkers aged 12 or older, 32.6 percent were current illicit drug users.
- Persons who were not current alcohol users were less likely to have used illicit drugs in the past month (3.4 percent) than those who reported (a) current use of alcohol but did not meet the criteria for binge or heavy use (6.4 percent), (b) binge use but did not meet the criteria for heavy use (16.0 percent), or (c) heavy use of alcohol (32.6 percent).
- Alcohol consumption levels also were associated with tobacco use. Among heavy alcohol users aged 12 or older, 58.3 percent smoked cigarettes in the past month, while only 20.4 percent of nonbinge current drinkers and 17.2 percent of persons who did not drink alcohol in the past month were current smokers. Smokeless tobacco use and cigar use also were more prevalent among heavy drinkers (11.4 and

18.7 percent, respectively) than among nonbinge drinkers (2.1 and 4.6 percent) and nondrinkers (2.2 and 2.1 percent).

See also Alcoholism; Problem Drinking; Women, Pregnancy, and Drugs.

# Further Reading

Volkmann, Chris, and Volkmann, Toren. From Binge to Blackout: A Mother and Son Struggle with Teen Drinking. New York: New American Library, 2006.

Wechsler, Henry, and Wuethrich, Bernice. Dying to Drink: Confronting Binge Drinking on College Campuses. Emmaus, PA: Rodale, 2002.

Binge-Eating Disorder. See Bulimia Nervosa.

Bingeing and Purging. See Eating Disorders.

Blum, Kenneth (1939–) A recognized authority in psychopharmacology and genetics, Blum is currently a Professor in the Department of Physiology and Pharmacology at North Carolina's Wake Forest University School of Medicine. While a Professor of Pharmacology at the University of Texas in the 1960s, Blum became involved in alcoholism research, and early experiments during the 1970s convinced him and many associates that neurotransmitters like serotonin, GABA, and glutamate have critical roles in alcoholism. During the 1980s, as his investigations led him more deeply into molecular genetics, his work with Ernest Noble (1929–), the former director of the National Institutes of Health's National Institute of Alcohol Abuse and Alcoholism (NIAAA), revealed the significance of the dopamine D2 allele in the disease. This confirmed the association of certain genes with alcoholism and helped launch a series of investigations within the scientific community into the genetics of addiction.

Although Blum's work initially raised hopes that an alcoholism gene might be identified, it has become clear that the disease arises from many causes. However, Blum is continuing to conduct research into the genetic links associated with **addiction**, but because he has been associated with marketing a line of "nutraceuticals," herbal and vitamin formulations that supposedly target the relevant genetic factors, some have discounted his work. Others regard it as groundbreaking research; highly regarded in many circles, it has been published in numerous medical and scientific journals.

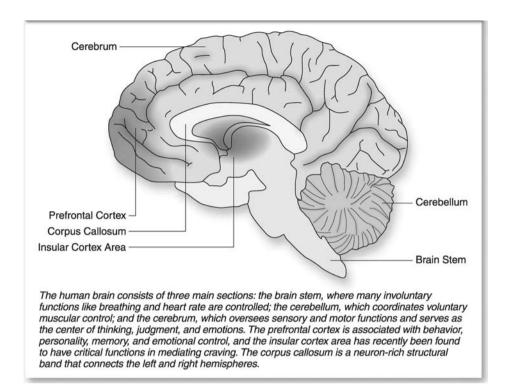
# Further Reading

Blum, Kenneth, and Payne, James. Alcohol and the Addictive Brain: New Hope for Alcoholics from Biogenetic Research. New York: The Free Press, 1991.

**Body Dysmorphic Disorder.** See Eating Disorders.

Bontril. See Stimulants.

**Brain and Addiction** The human brain consists of 3 main sections: the brain stem, where many involuntary functions like breathing and heart rate are controlled; the cerebellum,



Key Regions of the Brain

which coordinates voluntary muscular control; and the cerebrum, which oversees sensory and motor functions and serves as the center of thinking, judgment, and emotions. The cerebral cortex, a layer of gray matter on the cerebrum, helps integrate higher mental functions and oversees primitive areas of the brain such as the limbic system. The frontal lobe of the brain and, in particular, the prefrontal cortex are associated with behavior, personality, judgment, memory, and emotional control. The communication network that transmits information throughout the brain and spinal cord to the rest of the body is made of up billions of nerve cells called neurons. Brain cells known as glia support the functions of the neurons.

### Brain Structures Involved in Addiction

#### Amygdala

The amygdala, a cluster of cells in the brain's limbic system, sends impulses to the ventral tegmental area and locus ceruleus to activate the release of dopamine, norepinephrine, and epinephrine. During moments of fight-or-flight arousal, it also communicates fear and panic to the prefrontal cortex. In response to feel-good stimuli such as music, food, or addictive drugs, it boosts pleasure-inducing **neurotransmitter** activity in the mesolimbic dopamine pathway traveling from the ventral tegmental area to the nucleus accumbens. The amygdala is involved in learning and processing emotions by making associations between positive stimuli and emotional reward.

# Hippocampus

Another structure in the brain's limbic system, the hippocampus is sometimes called the "seat of memory" because it converts information coming into the brain into long-term memories; it is believed to help addicts recall the high that defines the dopamine reward of their drug use. It is also associated with spatial navigation. There are actually 2 hippocampi in the human brain, one in each hemisphere. In certain brain diseases and as a result of long-term drug **abuse**, the hippocampus may shrink, causing memory impairment.

### Insular Cortex

A hidden region of the brain also known as the insula, the insular cortex has recently been found to have a major impact on drug-related **craving**. Studies have shown that in rats addicted to **amphetamines**, deactivation of the insula, roughly a prune-size area deep in the brain near the limbic system, completely eliminated the rats' desires for drugs. Upon reactivation of the region, the craving returned. Additional studies have shown that in long-term smokers who sustained brain injuries in the area of the insular cortex, their urge for **nicotine** disappeared entirely. Since the insula is partly responsible for monitoring and communicating the organism's needs to the prefrontal cortex where behavioral decisions are made, it is possible this region plays a significant role in drugseeking behavior.

# Limbic System

An ancient, primitive area of the brain, the limbic system is the seat of instincts, mood, and emotions, and houses the **mesolimbic dopamine system**, the reward network that produces pleasurable sensations in response to stimuli such as food, sex, or addictive drugs. Key learning and motivational circuits reside here also. In addition to the structures of the mesolimbic dopamine system, it comprises the cingulate gyrus, fornix, hypothalamus, olfactory cortex, and thalamus. Principally the origin of basic emotions, the limbic system influences other areas of the brain through a complex communications network.

### Locus Ceruleus

A cluster of cells in the pons area of the brain stem that synthesizes norepinephrine, the locus ceruleus has an excitatory effect on many parts of the brain including the amygdala and hippocampus. It is highly reactive to stress, processing incoming signals through the amygdala to produce emotions of fear and panic that, in turn, affect higher thought processes in the prefrontal cortex. Although its specific role in **addiction** and the mesolimbic dopamine pathway is not clear, its intricate links to neurotransmitter activity in the limbic system give it a significant role.

### Nucleus Accumbens

On the receiving end of the dopamine-regulated messages emanating from the ventral tegmental area, the nucleus accumbens links pleasure/reward responses in the mesolimbic dopamine system to environmental factors which accompany that response. This is known as incentive sensitization—the process by which the brain learns to attach significance, or

salience, to these environmental cues. Most neuroscientists suggest that incentive salience can influence drug-seeking and drug-using behavior below the level of the addict's awareness. By boosting neurotransmitter activity in the dopamine pathway, the nucleus accumbens is partially responsible for the development of reverse tolerance, also known as **behavioral sensitization**. The structure helps process rewards by releasing GABA, an inhibitory neurotransmitter associated with calm and a sense of well-being.

# Prefrontal Cortex

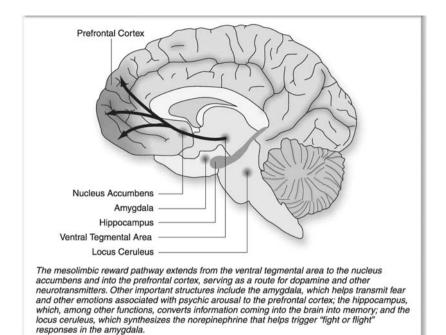
The prefrontal cortex, in the front part of the brain, is responsible for cognitive functions involving judgment, planning, and the modulation of behavior by exercising control over the more primitive **impulses** such as rage, aggression, and fear emanating from the limbic system. These higher functions are sometimes called "executive functions." The area helps determine personality traits and is involved in the formation of long-term memories. Studies of addiction focus on the mesolimbic pathways of the brain that link the limbic system to the prefrontal cortex.

# Ventral Tegmental Area (VTA)

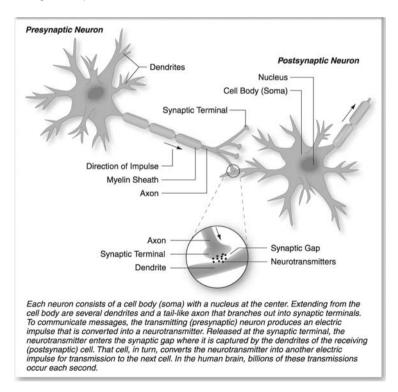
Rich in GABA- and glutamate-activating neurons, the VTA helps the brain evaluate how its needs are being met and uses dopamine as the messenger communicating this information to the nucleus accumbens. Often viewed as the starting point in the chain of events that sends dopamine coursing through the mesolimbic dopamine system, the VTA is believed to play a significant role in processing emotions and reinforcing behaviors that satisfy whatever needs the brain perceives as necessary to survival—which, in the case of addiction, are drugs. Scientists believe that, in a phenomenon known as **long-term potentiation**, synapses in the VTA strengthen over time in response to the stimulus of psychoactive drugs, and this is critical to the formation of memories.

### Neurons

Although neurons with different functions have somewhat different structures—some are sensory neurons that conduct sensation to the brain, others are motor neurons that command the muscles—all have certain similarities. Every neuron consists of a cell body with a nucleus at the center. Extending from the cell body are several dendrites and a tail-like extension called an axon. At the end of the axon is the synaptic terminal. When a neuron communicates with another neuron, it produces an electric impulse that is converted into a chemical messenger called a neurotransmitter. Released at the synaptic terminal of the axon, the neurotransmitter enters the gap between neurons, called the synapse, where dendrites and other areas on the receiving cell can capture and convert it into an electrical impulse which the receiving cell uses to produce the same neurotransmitter to communicate with another cell. Since different neurons perform different functions, this "lock and key" arrangement ensures that the neurotransmitter delivers the appropriate message to the appropriate cell. The receiving cell then becomes the transmitting cell, passing the message from its axons across synapses to the receptive dendrites of other neurons.



## Mesolimbic Dopamine System



#### Neurotransmission

# The Mesolimbic Dopamine System

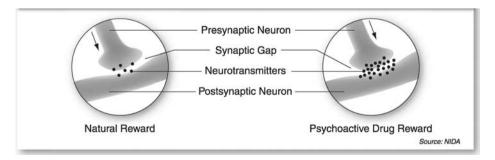
Deep in the brain where instincts, mood, and emotions reside is the limbic system, whose mesolimbic dopamine system (MDS) is regarded as fundamental to addiction. It is home to the reward pathway, the circuitry that produces pleasurable sensations when an organism engages in activities that support survival, such as eating food, drinking water, or having sex. The complex neural network involved in the perception of pleasure teaches the brain to remember the activity and be motivated to repeat it, thus ensuring that the organism survives. The pathway extends from the ventral tegmental area to the nucleus accumbens and to the prefrontal cortex, serving as a route for neurotransmitters like dopamine to travel across synapses to deliver feel-good messages. Other structures in the MDS that are critically involved in addiction include the amygdala, which helps transmit fear and other emotions associated with psychic arousal to the prefrontal cortex; the hippocampus, which, among other functions, helps convert information coming into the brain into memory; and the locus ceruleus, which synthesizes norepinephrine that helps trigger fight-or-flight responses in the amygdala.

Another region of the brain called the insula, or insular cortex, has received attention in recent years. When the insula is deactivated in rats that have become addicted to amphetamines, the rats' craving for drugs appears to be eliminated. If the insula is reactivated, craving returns. Similarly, long-term smokers who sustained injuries to the area were shown to lose their desire for nicotine. These findings indicate that by communicating the brain's needs to the prefrontal cortex, the insula may have an important function in the development of drugseeking behavior. Unfortunately, its protected position in the brain does not allow researchers to stimulate different areas to see what effects their manipulations may have on addiction.

After a neuron releases dopamine into the synapse to communicate with another neuron in the reward pathway, the dopamine is recycled by being pumped back into the transmitting cells for reuse when needed. When psychoactive drugs stimulate the reward pathway, the dopamine outpouring is more profuse, resulting in the intensely heightened pleasure known as a rush or high. Some drugs interfere with the cells' ability to recycle the neurotransmitter, so it remains in the synapse where it continues to stimulate receptors; this is why, in some cases, the high is more prolonged.

### Neurotransmitters

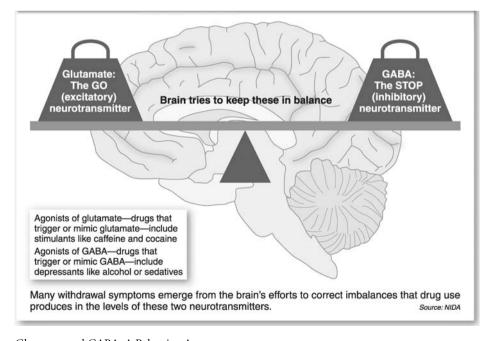
There are three general classes of neurotransmitters: the monoamines, including dopamine, serotonin, and norepinephrine (or noradrenaline); peptides, like the endorphins,



Effect of Natural Rewards vs. Psychoactive Drugs on the Mesolimbic Dopamine System

the brain's natural pain killers that are the opioids; and amino acids, which include glutamate and gamma aminobutyric acid (GABA). Along with **acetylcholine** and chemicals produced by the body's endocannabinoid system, these neurotransmitters are primarily involved in addiction. Dopamine, serotonin, and norepinephrine are the principal pleasure-giving neurotransmitters; although their interaction is complicated, their normal functioning allows individuals to experience life's natural rewards in a way that promotes learning, builds memories, and motivates behavior. Deficiencies in dopamine or serotonin can produce deteriorating behavior, heightened anxiety, deepening depression, or more serious mental illness, and too little norepinephrine leads to a lack of focus and inability to concentrate. Glutamate and GABA, respectively, represent the brain's "Go" (excitatory) and "Stop" (inhibitory) messengers and are regarded as the brain's workhorse neurotransmitters that induce a sense of well-being and reduce anxiety and depression.

When all these neurotransmitters are operating properly, the body's involuntary activities are in balance and the individual functions well, capable of rational thought, mature judgment, and appropriate reward-seeking behavior. Drugs of abuse severely upset this balance. For example, when an individual takes **heroin**, the inhibitory influence of GABA tends to suppress respiration. If the individual also consumes alcohol, which suppresses the excitatory effect of glutamate, the effect is to inhibit respiration further. This interaction can lead to respiratory difficulty or even respiratory death, due in part to the synergistic effect of drugs when they are combined. In this example, the brain, in its effort to achieve balance, or homeostasis, is likely to increase its production of glutamate to regulate breathing. If the heroin is then discontinued, the user may react to the higher brain concentrations of glutamate with extreme excitability or agitation that can be overwhelmingly uncomfortable. Relieving these **withdrawal** symptoms is precisely why addicts are driven to use the addictive substance again.



Glutamate and GABA: A Balancing Act

Drugs of abuse, by enhancing the natural tendency of neurons in the reward pathway to release dopamine, keep users coming back for more. In susceptible individuals with longer-term drug use, a homeostatic process called downregulation occurs by which the brain decreases the number of dopamine receptors available on cells. There is evidence that these cells also lose some of their ability to react to whatever level of dopamine they do receive; this is one of the mechanisms by which **tolerance** develops. The addict's capacity to feel pleasure is dulled, a condition known as **anhedonia**. Finding that he or she no longer experiences pleasure from drug use but needs it simply to feel normal, the individual ingests more. Because the strength of illegal street drugs cannot be determined, the addict could develop seizures or brain damage, or suffer a fatal overdose.

The structural changes that occur as the brain struggles to adapt to the neural disruption that drugs cause is known as **neuroadaptation**, and the imbalances are known as neurotransmitter dysregulation. Any drugs capable of causing these neurological changes have addictive potential; they ultimately damage the reward circuit, create memory and learning deficits, and produce compulsive drug-seeking or other behaviors.

Addictive drugs that enhance the action of natural neurotransmitters are **agonists**. If the natural neurotransmitter triggers activity in the receptor cell, an agonist increases that activity; if the natural neurotransmitter inhibits activity in the receptor cell, an agonist further inhibits that activity. Agonists do this 1 of 3 ways: by increasing production of the natural neurotransmitter, by interfering with the recycling or reuptake of the neurotransmitter so it stays in the synapse where it continues to activate the receptor cell, or by replacing the natural neurotransmitter and binding directly to the receptor cell. Antidepressants are agonists of serotonin, and **stimulants** like **cocaine** and **methamphetamine** are agonists of dopamine and norepinephrine.

Addictive drugs that interfere with the normal function of a natural neurotransmitter are **antagonists**. An antagonist also works in 3 ways: by interfering with the release of the neurotransmitter into the synapse, by blocking the message being communicated by preventing the natural neurotransmitter from binding to receptors, and by triggering the release of the neurotransmitter into the presynaptic neuron instead of out into the synapse where it can activate the receiving cell. Alcohol is an antagonist of glutamate; **lysergic acid diethylamide** (LSD) is an antagonist of serotonin.

Much of the processing that takes place in the reward circuitry is below the level of consciousness, and the addict is unaware of the neuroadaptation that distorts learning, memory, motivations, and urges. Because the pathway projects from the subconscious mesolimbic area to the prefrontal cortex where conscious decisions are made, it carries with it neurologically distorted messages that translate into behaviors that seem rational to the addict. This could be a reason, scientists believe, that addicts choose to engage in destructive behaviors—continuing to drink and drive despite numerous DWI citations, or gambling in spite of impending financial ruin. One study shows that, just as dopamine's pathway to the nucleus accumbens is involved in the development of addiction, the complex interplay of GABA and glutamate this activity sets off in the prefrontal cortex may play a significant role in drug-seeking behavior. The structural changes accompanying this likely transference of reward pathways from a dopamine-based pathway to a GABA/glutamate pathway seem to be enduring, providing an explanation for why most addicts retain their vulnerability to the substance despite years of sobriety, and why one drink, one snort of cocaine, one cigarette, or one poker game can sometimes cause a full-blown relapse.

Most researchers believe that neurotransmitter dysregulation in certain individuals arises from a combined biological, genetic, and environmental susceptibility that, in conjunction

with the synaptic plasticity that defines neuroadaptation, results in addiction. Whether **behavioral addictions** fit this model is not entirely clear because it is not known if engaging in an addictive behavior sets in motion neurological changes identical to those seen in drug abuse, but what is clear is that some neurological adaptations play a significant role.

In time, due to their stimulating effects on glutamate, both addictive substances and behaviors transform the "Go" system into a hair-trigger response, a reflex so automatic that the "Stop" message cannot be issued in time. As part of its research to find ways to address dysregulation, the National Institute on Drug Abuse (NIDA) has found that cognitive behavioral therapy (CBT) can help patients recognize and avoid triggers that set off the reflex. In addition, a GABA agonist called baclofen is being developed that may allow the frontal lobe to prevent the ready activation of the "Go" switch. These measures cannot reset the chemistry of the brain. Instead, they correct for neurochemical imbalances in much the same way that insulin corrects for a diabetic's sugar imbalances. Thus, they can help restore addicts to sobriety while researchers seek new ways to teach the brain to reverse its chemical dysregulation.

See also Genetics of Addiction; Mental Disorders.

# Further Reading

Biegon, Anat, and Volkow, Nora. Sites of Drug Action in the Human Brain. Boca Raton, FL: CRC Press, 1995.

Erickson, Carlton K. The Science of Addiction: From Neurobiology to Treatment. New York: Norton, 2007.

Hyman, S. E., and Malenka, R. C. Addiction and the Brain: The Neurobiology of Compulsion and Its Persistence. *Nature Reviews Neuroscience* 2001: 2(10), 695–703.

Kalivas, P. W., and Volkow, N. The Neural Basis of Addiction: A Pathology of Motivation and Choice. *American Journal of Psychiatry* August 2005: 162(8), 1403–1413.

Kauer, Julie A. Addictive Drugs and Stress Trigger a Common Change at VTA Synapses. *Neuron* February 2003: 37(4), 549–550.

Nestler, Eric J., and Malenka, Robert. The Addicted Brain. *Scientific American*, September 2007. Retrieved from http://www.sciam.com/article.cfm?chanID=sa006&colID=1&articleID=0001E6 32-978A-1019-978A83414B7F0101

U.S. Department of Health and Human Services, National Institute on Drug Abuse. *The Science of Addiction: Drugs, Brains, and Behavior.* NIH Publication No. 07-5605, February 2007.

Winters, Ken. Adolescent Brain Development and Drug Abuse. Philadelphia, PA: Treatment Research Institute, 2008.

**Bulimia Nervosa** This **eating disorder** is similar to the bingeing/purging type of **anorexia nervosa**, but people with bulimia manage to maintain their normal weight while anorectics do not. Like anorexia nervosa, a key feature of bulimia is a distorted perception of one's body weight and shape—known in psychiatric terms as body dysmorphic disorder—that drives the patient's **compulsion** to prevent weight gain. For a diagnosis of bulimia nervosa, there must be a pattern of behavior that includes 2 episodes of bingeing and purging at least twice a week for a few months.

### Characteristics of Bulimia Nervosa

Bulimia nervosa is characterized by recurrent and frequent episodes of eating unusually large amounts of food (e.g., binge-eating) and a lack of control over the behavior. This is followed

by an activity designed to compensate for the binge, such as purging (e.g., vomiting, excessive use of laxatives or diuretics), fasting, and/or excessive exercise.

Unlike anorectics, people with bulimia can fall within normal weight ranges. However, like people with anorexia, they often fear gaining weight and are intensely unhappy with their body size and shape. Usually, bulimic behavior occurs in private and is often accompanied by feelings of disgust or shame. The binging and purging cycle usually repeats several times a week. Like anorectics, bulimics often have coexisting psychological illnesses, such as depression, anxiety, and/or substance abuse problems. Many physical conditions result from the purging aspect of the illness, including electrolyte imbalances, gastrointestinal damage, and oral or dental problems.

Other symptoms include:

- · chronically inflamed and sore throat
- · swollen glands in the neck and below the jaw
- worn tooth enamel and increasingly sensitive and decaying teeth as a result of exposure to stomach acids
- gastroesophageal reflux disorder
- intestinal distress and irritation from laxative abuse
- · kidney problems from diuretic abuse
- severe dehydration from purging of fluids

Source: National Institute of Mental Health http://www.nimh.nih.gov/health/publications/eating-disorders/bulimia-nervosa.shtml

## DSM Criteria for Diagnosing Bulimia Nervosa

The following criteria used for diagnosing bulimia nervosa have been adapted from the 4th edition of the American Psychiatric Association's *Diagnostic and Statistical Manual of Mental Disorders (DSM)*.

In bulimia nervosa, the person:

- 1. indulges in repeated bingeing, manifested a) by eating excessive amounts of food within a 2-hour period, and b) by having no control over the amount of food he or she eats during bingeing;
- 2. engages in activities designed to compensate for bingeing, such as purging (vomiting or the use of laxatives, diuretics, or enemas), excessive exercise, or fasting;
- 3. exhibits the bingeing and compensatory behaviors shown above on an average of 2 times a week for at least 3 months;
- 4. evaluates his or her self-worth in terms of body shape and weight;
- 5. exhibits bulimic symptoms independently of symptoms of anorexia nervosa.

In the *purging* type of bulimia, the person induces vomiting or uses laxatives, diuretics, or enemas; in the *nonpurging* type, the person does not purge but engages in fasting or excessive exercise to compensate for bingeing.

Source: Adapted from American Psychiatric Association, 2000.

Unlike anorexia nervosa, which is more likely to be rooted in mood or personality disorders, bulimia is thought by most mental health experts to be an **impulse control disorder** despite evidence that other mental illnesses may be present as well. In 30 percent of bulimics, there is also likely to be a substance **abuse** problem. The person has impaired control over the quantity of food that he or she eats, consuming significantly more than would normally be appropriate (with the exception of holidays and other special occasions) in a relatively short amount of time. Primarily choosing high-calorie, sweet foods, the individual binges in response to stress, depressed moods, or negative feelings about self-image. There is evidence that sugary food might trigger feel-good neurochemical reactions in the brain's dopamine reward pathway. Bulimics typically hide bingeing from others, sometimes hoarding food in anticipation of bingeing opportunities. They eat in a frenzied manner, and sometimes report they enter a trancelike state in which they pay no attention to what they are tasting or even eating. The behavior, not the food, tends to elicit the rewarding feelings.

Bingeing episodes are followed by guilt and remorse, and the bulimic, already concerned about weight, feels compelled to compensate for the calories consumed. In a non-purging form of the disease known as binge-eating disorder, some use strategies such as fasting or extreme exercise regimens to lose weight, but most bulimics—at least 80 percent—induce vomiting by using their fingers or an object to stimulate the gag reflex; take laxatives, diuretics, or diet pills; or administer frequent enemas. Vomiting gives immediate relief from the discomfort of overeating and reduces concerns about weight gain. For some, according to the American Psychiatric Association, vomiting becomes an end in itself and some bulimics are able to vomit at will. Bulimics may use a variety of purging techniques over time.

### **Characteristics of Binge-Eating Disorders**

Binge-eating disorder is characterized by recurrent binge-eating episodes during which a person loses control over his or her eating. Unlike bulimia, binge-eating episodes are not followed by purging, so people with binge-eating disorder often are overweight or obese. They also experience guilt, shame, and/or distress about the binge-eating, which can trigger even more frequent episodes.

Obese people with binge-eating disorder often have coexisting psychological illnesses including anxiety, depression, and personality disorders. They are also more likely to suffer from cardiovascular disease and hypertension.

Source: National Institute of Mental Health http://www.nimh.nih.gov/health/publications/eating-disorders/binge-eating-disorder.shtml

Since bulimics generally fall within normal weight ranges, the obvious clue to the presence of the disease—severe weight loss—is absent. Warning signs might be the presence of an anxiety or **obsessive-compulsive disorder** with behavior suggestive of bingeing, evidence of purging, or the abuse of **stimulants** to control weight.

Typically beginning in adolescence or young adulthood, the disease affects women more than men and from 1 to slightly over 4 percent of the population. Although bulimia is a different disease from anorexia nervosa, there are common characteristics, and many bulimics fit a psychological profile similar to that of anorectics: they are overly concerned with self-control and self-image, and they are driven by a need to measure up to the standards of

others, a tendency that may have its origins in high parental expectations. Bulimics are also likely to be perfectionists with low self-esteem and a history of sexual or emotional abuse. The disease is more common among upper-class young women in industrialized nations, and there is some evidence that virtually no cases of bulimia were reported before the introduction of television. Experts are reluctant to draw definitive conclusions from this finding, however, since the causes of the disease are variable.

### **Symptoms**

The earlier the patient or concerned others can seek treatment, the more likely it will be successful. Professional help is advisable if the person in question:

- Shows evidence of bingeing and purging; spends time in the bathroom immediately after eating and disguises bathroom noises; smells occasionally of vomit or evidence of vomit is discovered; uses an unusual amount of breath mints; maintains a supply of laxatives, diuretics, enema preparations, or diet pills.
- 2. Engages in fasting and/or excessive, even obsessive, exercise regimens.
- 3. Buys and compulsively consumes large quantities of junk or non-nutritious food without any weight gain.
- 4. Abuses substances and/or has mood or personality disorders.
- 5. Exhibits signs of perfectionism, rigidity, obsessive self-control.
- 6. Shows an excessive interest in weight issues and dieting.

Although the extreme damage to overall health seen in anorexia does not occur to the same extent in bulimia, the disease has a significant impact. In addition to a cessation of menstruation in some women, fluid and electrolyte imbalances can have serious medical consequences. Frequent vomiting erodes tooth enamel and promotes the formation of cavities, while the excess use of laxatives can produce dehydration or even permanent intestinal dysfunction. In some cases, gastric rupture or esophageal tears can occur.

Like **treatment** for anorexia nervosa, individual psychotherapy or cognitive behavioral therapy combined with medications that address the brain's serotonin imbalances have proven to be the most effective. **Twelve-step programs** and other group approaches that target self-image issues can be particularly helpful. Family therapy is often advised to help patients and their families cope with longstanding issues that may trigger bulimic behavior.

## Further Reading

American Psychiatric Association. *Diagnostic and Statistical Manual of Mental Disorders*, 4th Edition, Text Revision. Washington, DC: American Psychiatric Association, 2000.

Davis, Caroline. Addiction and the Eating Disorders. *Psychiatric Times* February 2001. Retrieved from http://www.psychiatrictimes.com/p010259.html

Erickson, Carlton K. The Science of Addiction: From Neurobiology to Treatment. New York: Norton, 2007.

Hyman, S. E., and Malenka, R. C. Addiction and the Brain: The Neurobiology of Compulsion and Its Persistence. *Nature Reviews Neuroscience* 2001: 2(10), 695–703.

Kalivas, P. W., and Volkow, Nora. The Neural Basis of Addiction: A Pathology of Motivation and Choice. *American Journal of Psychiatry* August 2005: 162(8), 1403–1413.

- Nestler, Eric J., and Malenka, Robert. The Addicted Brain. *Scientific American*, September 2007. Retrieved from http://www.sciam.com/article.cfm?chanID=sa006&colID=1&articleID=0001E6 32-978A-1019-978A83414B7F0101
- Neumark-Sztainer, Dianne, Eisenberg, Marla, Fulkerson, Jayne, Story, Mary, and Larson, Nicole. Family Meals and Disordered Eating in Adolescents. Archives of Pediatrics and Adolescent Medicine 2008: 162(1), 17–22.
- Ozelli, Kristin Leutwyler. This Is Your Brain on Food. *Scientific American* September 2007: 297(3), 84–85.
- Potenza, Marc N. Should Addictive Disorders Include Non-Substance-Related Conditions? Addiction 2006: 101(s1), 142–151.
- Sacker, Ira, and Buff, Sheila. Regaining Your Self: Breaking Free from the Eating Disorder Identity: A Bold New Approach. New York: Hyperion, 2007.

**Buprenorphine** (Buprenex, Suboxone, Subutex) A partial opiate agonist, buprenorphine is a synthetic drug derived from thebaine which is used to treat addictions to heroin and other opiates. It does not produce the same level of euphoria as other opiate agonists, so its potential for abuse is not as great. It is available in different formulations—Buprenex, Suboxone, and Subutex. Suboxone also contains naloxone, an antagonist that further reduces the likelihood of abuse.

Although buprenorphine is an opioid, its maximum effects are less than those of full agonists like heroin and methadone. At low doses, it allows addicted individuals to discontinue addictive use of opiates without experiencing **withdrawal** symptoms.

## Further Reading

- Califano, Joseph A., Jr. *High Society: How Substance Abuse Ravages America and What to Do About It.* New York: Perseus Books, 2007.
- Hoffman, John, and Froemke, Susan, eds. Addiction: Why Can't They Just Stop? New York: Rodale, 2007.
- Home Box Office (HBO). In partnership with the Robert Wood Johnson Foundation, the National Institute on Drug Abuse, and the National Institute on Alcohol Abuse and Alcoholism. Addiction: Why Can't They Just Stop? Documentary. March 2007.
- Ketcham, Katherine, and Pace, Nicholas A. *Teens Under the Influence: The Truth About Kids, Alcohol, and Other Drugs.* New York: Ballantine Books, 2003.
- U.S. Department of Health and Human Services, National Institute on Drug Abuse (NIDA), June 2007. Retrieved from http://www.nida.gov
- U.S. Department of Health and Human Services, Substance Abuse and Mental Health Services Administration (SAMHSA), August 2007. Retrieved from http://www.samhsa.gov
- U.S. Department of Justice, Drug Enforcement Administration (DEA), March 2008. Retrieved from http://www.usdoj.gov/dea

**Butorphanol** An **opiate** that can be made from the natural **opium** derivative thebaine, butorphanol is usually manufactured synthetically. Originally available as an injectable opiate analgesic for human and veterinary use, it was eventually formulated into a nasal spray (Stadol NS). This method of delivery made the drug more accessible, and it rapidly entered circulation through illicit drug channels to users in the recreational drug market who were attracted to its convenient method of administration. As a result, in 1997 the Drug Enforcement Administration placed butorphanol on Schedule IV of the Controlled Substances Act.

# Further Reading

- Califano, Joseph A., Jr. *High Society: How Substance Abuse Ravages America and What to Do About It.* New York: Perseus Books, 2007.
- Hoffman, John, and Froemke, Susan, eds. *Addiction: Why Can't They Just Stop?* New York: Rodale, 2007.
- Home Box Office (HBO). In partnership with the Robert Wood Johnson Foundation, the National Institute on Drug Abuse, and the National Institute on Alcohol Abuse and Alcoholism. Addiction: Why Can't They Just Stop? Documentary. March 2007.
- Ketcham, Katherine, and Pace, Nicholas A. *Teens Under the Influence: The Truth About Kids, Alcohol, and Other Drugs.* New York: Ballantine Books, 2003.
- U.S. Department of Health and Human Services, National Institute on Drug Abuse (NIDA), June 2007. Retrieved from http://www.nida.gov
- U.S. Department of Health and Human Services, Substance Abuse and Mental Health Services Administration (SAMHSA), August 2007. Retrieved from http://www.samhsa.gov
- U.S. Department of Justice, Drug Enforcement Administration (DEA), March 2008. Retrieved from http://www.usdoj.gov/dea



**Caffeine Addiction** Caffeine is a naturally occurring central nervous system stimulant found in over 60 plants that have been harvested around the world for thousands of years. Known for its energy-boosting properties, caffeine is most commonly consumed in coffee, tea, or cocoa, as well as in cola-based soft drinks or other beverages to which synthetic caffeine has been added.

In general, most coffee consumed in the United States contains about 100 to 135 milligrams of caffeine per cup, but since coffee is derived from the seed of various types of coffee plants, the concentration of caffeine varies in different coffees. Tea, which is produced from a species of bush or tree called *Camellia sinensis*, generally contains about half the amount of caffeine that coffee contains; soft drinks have slightly less; and cocoa, derived from the cacao bean, contains very little. So-called energy drinks have about the same amount as tea.

Although many believe that coffee is addicting, it does not meet the criteria for **addiction** as spelled out in the American Psychiatric Association's *Diagnostic and Statistical Manual of Mental Disorders* (*DSM*). While caffeine users may look forward with great anticipation to their coffee or tea and miss the beverage if they cannot indulge—even experiencing some physical discomfort such as headaches if it is withdrawn for any length of time—the lack of control and negative consequences in one's life that characterize true addiction do not apply to caffeine.

The *DSM* does recognize other problems associated with caffeine, including caffeine **intoxication**, caffeine-induced sleep disorders, and caffeine-induced **anxiety disorder**. Caffeine intoxication occurs when someone consumes too much caffeine in a short period of time; symptoms include nervousness, restlessness, gastrointestinal distress and acid stomach, tremor, rapid heart beat, and, in extreme cases, disorientation, delusions, and possibly coma. A serious overdose—what can happen when a person takes 2 grams or more via caffeine pills—might produce fatal cardiac arrhythmias.

Caffeine-induced sleep and anxiety disorders are sometimes diagnosed in people who have a history of consuming high levels of caffeine over a long period. These conditions are manifested by persistent difficulties in sleeping or by episodes of anxiety that can easily be misdiagnosed as panic attacks, bipolar disorders, or even psychoses.

Besides contributing to gastric acidity, coffee acts as a diuretic and causes the kidneys to work harder to produce urine. Most adults can consume a moderate amount of coffee, 200 to 300 milligrams per day, without adverse effects, but pregnant women should avoid

caffeine in any form—coffee, tea, soft drinks, or chocolate—because it can increase risk of miscarriage. Because of its effect on developing bone tissue, teens are advised to restrict intake to about 100 milligrams a day.

## cAMP Response Element-Binding Protein. See CREB.

Campral. See Addiction Medications.

Cannabis Cannabis is a flowering plant sometimes called hemp for its fibrous product which has been used for centuries in the manufacture of paper, fuel, and industrial materials. Cannabis is also the "marijuana plant," containing delta-9-tetrahydrocannabinol (THC), the psychoactive ingredient in marijuana and hash believed to be unique to this particular genus. Two Cannabis subspecies or varieties—Cannabis sativa and Cannabis indica—are most closely associated with products containing THC, a drug that is often categorized as a psychedelic for the perceptual distortions it produces in higher doses. Depending on how it is administered and the user's level of tolerance, light doses of Cannabis produce relaxation, pleasure, and a heightened awareness of sensations; higher doses may lead to an altered perception of space and time and impaired memory; very high doses have been known to distort one's sense of identity and to trigger hallucinations. These effects make Cannabis a dangerous drug to use, even in small doses, when driving or in other situations requiring rapid reflexes and unimpaired motor coordination.

Cannabis is known for its tendency to stimulate appetite, relieve chronic pain, and suppress nausea. Some groups are therefore lobbying to legalize it for medical use by AIDS patients, those with persistently painful conditions, or cancer sufferers enduring the nausea and vomiting of chemotherapy. So far, these efforts have failed, but a form of synthetic THC can be prescribed by physicians via medications like Marinol or Sativex, Schedule III drugs under the Controlled Substance Act (CSA). Since they have no currently approved medical use in the United States, however, the natural forms of Cannabis that are derived directly from the plant and are illegally marketed in the United States—marijuana, hash, and hashish oil—are placed under Schedule I of the CSA. These illicit substances are imported from around the world via the illegal drug trade. Because Cannabis plants are fairly easy to cultivate under artificial conditions, hundreds of American basements and attics have been converted into clandestine growing laboratories where the plants are carefully nurtured to develop maximum concentrations of THC.

See also Drug Classes; Appendix B.

Substance/Drug	Intoxicating Effects	Potential Health Consequences		
<b>Cannabis</b> Marijuana Hashish	Euphoria, relaxed inhibitions, increased appetite, reduced anxiety, feelings of well-being	Cough, frequent respiratory infections, impaired memory and learning, decreased motivation, anxiety, panic attacks, psychosis  Source: NIDA, DE.		

Cannabis Chart

# Further Reading

Califano, Joseph A., Jr. *High Society: How Substance Abuse Ravages America And What to Do About It.* New York: Perseus Books, 2007. Hoffman, John, and Froemke, Susan, eds. Addiction: Why Can't They Just Stop? New York: Rodale, 2007.
Home Box Office (HBO). In partnership with the Robert Wood Johnson Foundation, the National Institute on Drug Abuse, and the National Institute on Alcohol Abuse and Alcoholism. Addiction: Why Can't They Just Stop? Documentary. March 2007.

Jenkins, Richard. Cannabis and Young People: Reviewing the Evidence. London: Jessica Kingsley, 2006.Ketcham, Katherine, and Pace, Nicholas A. Teens Under the Influence: The Truth About Kids, Alcohol, and Other Drugs. New York: Ballantine Books, 2003.

- U.S. Department of Health and Human Services, National Institute on Drug Abuse (NIDA), June 2007. Retrieved from http://www.nida.gov
- U.S. Department of Health and Human Services, National Institute on Drug Abuse. *Research Report Series: Marijuana Abuse.* NIH Publication No. 05-3859, July 2005.
- U.S. Department of Health and Human Services, Substance Abuse and Mental Health Services Administration (SAMHSA), August 2007. Retrieved from http://www.samhsa.gov
- U.S. Department of Justice, Drug Enforcement Administration (DEA), March 2008. Retrieved from http://www.usdoj.gov/dea

## Carisoprodol. See Meprobamate.

Carpenter, Karen (1950–1983) Born in 1950, Karen Carpenter was a talented young singer who, with her brother Richard, formed one of the most successful and popular musical groups of the 1970s, selling record-breaking numbers of albums and bringing enduring new dimensions to popular music. In 1983, when she died at the peak of her career from complications of anorexia nervosa, America was shocked by the realization that an eating disorder could be so deadly. Media images had revealed the performer's increasing emaciation, but many wanted to believe that Carpenter's personal life was as radiantly happy as her vibrant stage presence and her dazzling smile seemed to suggest.

One of the first celebrities whose death was publicly known to have been caused by anorexia, Carpenter began dieting during the late 1960s to rid herself of some chubbiness



Karen and Richard Carpenter during a 1972 White House visit to then-President Richard M. Nixon. (Official White House photo)

present since childhood. She maintained a healthy and stable weight until the early-1970s, when she was reported to have complained that she appeared heavier in photographs than she would have liked. She became more obsessed with her appearance and adopted extreme weight-management techniques. By 1975, she was so emaciated and exhausted she was forced to cancel concert dates. By this time, her brother and fellow performer had developed an **addiction** to drugs from which he was able to recover.

Carpenter received therapy for her disease and, in its later stages, was hospitalized to undergo a procedure known as hyperalimentation, in which liquid nutrients are dripped into the body through a vein. Although this process helped her gain several pounds, her health continued to deteriorate. She gave her last performance in December of 1982, collapsing and dying of cardiac failure early in 1983.

The public nature of Carpenter's struggle with her illness focused critical media attention on anorexia nervosa and bulimia, encouraging others to publicly acknowledge their own battles with the disease and generating more research into the causes of eating disorders and better methods of treating them.

In Carpenter's memory, her family established The Carpenter Family Foundation that helps fund medical and artistic causes. Richard Carpenter is actively involved in its operations.

# Further Reading

Coleman, Ray. The Carpenters: The Untold Story. New York: HarperCollins, 1995.

Cerebellum, Cerebral Cortex, Cerebrum. See Brain and Addiction.

Cesamet. See Medical Marijuana.

Chantix. See Addiction Medications.

Chemical Dependence. See Dependence.

Chew Tobacco, Chewing Tobacco. See Smokeless Tobacco.

**Chloral Hydrate** Like many sedative-hypnotic drugs on Schedule IV of the Controlled Substances Act, chloral hydrate has a moderate potential for **abuse**; at very high doses, it can dangerously suppress respiration and lower blood pressure. Among the oldest of central nervous system **depressants**, chloral hydrate was first synthesized in 1832 and is now marketed in syrups or soft gelatin capsules. Since the availability of numerous other drugs in this class has increased, the use of chloral hydrate to treat insomnia has lessened, but some physicians still prefer to use it in sedating children prior to medical procedures.

Chloral hydrate is mixed with alcohol to create the notorious "Mickey Finn" knockout drops that take effect relatively quickly. In chronic use, the drug can produce liver damage and severe symptoms when the user attempts to withdraw from it.

# Further Reading

Califano, Joseph A., Jr. *High Society: How Substance Abuse Ravages America and What to Do About It.* New York: Perseus Books, 2007.

Hoffman, John, and Froemke, Susan, eds. Addiction: Why Can't They Just Stop? New York: Rodale, 2007.

Home Box Office (HBO). In partnership with the Robert Wood Johnson Foundation, the National Institute on Drug Abuse, and the National Institute on Alcohol Abuse and Alcoholism. Addiction: Why Can't They Just Stop? Documentary. March 2007.

Ketcham, Katherine, and Pace, Nicholas A. *Teens Under the Influence: The Truth About Kids, Alcohol, and Other Drugs.* New York: Ballantine Books, 2003.

- U.S. Department of Health and Human Services, National Institute on Drug Abuse (NIDA), June 2007. Retrieved from http://www.nida.gov
- U.S. Department of Health and Human Services, Substance Abuse and Mental Health Services Administration (SAMHSA), August 2007. Retrieved from http://www.samhsa.gov
- U.S. Department of Justice, Drug Enforcement Administration (DEA), March 2008. Retrieved from http://www.usdoj.gov/dea

## Chocolate Addiction. See Food Addiction and Obesity.

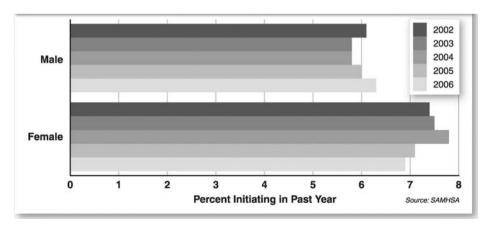
**Cigarettes** Twenty-five percent of Americans were cigarette smokers in 2006. Decreasing only slightly by 1 percentage point since 2002, this prevalence reveals how tenacious a cigarette **addiction** can be. In the face of its devastating effects on health, significant out-of-pocket costs, and decreasing numbers of public venues where it is permitted, cigarette smoking is a habit that millions of people adopt every day and then find, to their dismay, very difficult to quit.

In an effort to prevent children and adolescents from getting hooked on nicotine—the psychoactive drug in cigarettes—and ingesting the hundreds of dangerous chemicals that cigarettes contain, all 50 states in the United States have passed laws restricting cigarette sales to those who are at least 18 years of age. Other countries enforce similar laws.

"Cigarette" usually refers to a slim, paper-wrapped cylinder containing an addictive mixture of **tobacco** and other ingredients, but it may also refer to other products such as **marijuana** that have been rolled into cigarette paper for smoking. Although they are significantly different from **cigars**, early European cigarettes may have been modeled on the crude product that the poor created out of discarded cigar butts that the wealthy tossed into the streets. Well before that, probably as early as the 9th century, indigenous cultures in the Americas were smoking a harsh form of tobacco in reeds or other crude forms of smoking tubes.

Records show that in the 1600s, colonial settlers smoked a type of cigar as well as **pipes**, first consuming the harsh tobacco to which the Indians had introduced them before learning to cultivate a milder form that proved to be very addicting. Cigarette smoking quickly caught on during the 1800s after the British, who were exposed to the practice during the Crimean War during the mid-1800s, introduced it to the United States. As a newly developed machine able to produce 200 cigarettes a minute made them more affordable, cigarettes quickly began to outstrip the use of chewing tobacco, pipes and cigars, and snuff.

Although most people purchased tobacco and papers to roll their own cigarettes well into the 1940s and 1950s, mass production made manufactured cigarettes accessible



Past-Year Cigarette Initiation among Youths Aged 12 to 17 Who Had Never Smoked, by Gender: 2002–2006

everywhere. Cigarette companies spent lavishly to sell their product through print and radio ads and the newly developed medium known as television.

By the late 1950s, when nearly every household had at least one smoker living in it, disquieting news about the ill effects of smoking had become more widespread. In 1964, the U.S. Surgeon General issued a report detailing the harmful effects smoking could have on health. Almost immediately, cigarette consumption dropped by 20 percent, then rebounded quickly. Despite subsequent legislation restricting advertising and U.S. government-funded reports that verified and strengthened earlier concerns about the dangers of cigarettes and other tobacco products, high consumption has continued. The tobacco industry is now a powerful lobby that has successfully obscured the obvious dangers of their product with aggressive marketing campaigns. Nevertheless, the message has gotten through to many, and so, with fewer consumers choosing to smoke cigarettes and aware that the sooner people start smoking in life the more likely they are to be addicted for life, cigarette companies are marketing mini cigars and smokeless tobacco products more aggressively to appeal to adolescents.

According to the U.S. Department of Health and Human Services Substance Abuse and Mental Health Services Administration (SAMHSA)\*:

- Among young adults 18- to 22-years-old, full-time college students were less likely to
  be current cigarette smokers than their peers who were not enrolled full time in college. Cigarette use in the past month in 2006 was reported by 28.4 percent of full-time
  college students, less than the rate of 43.5 percent for those not enrolled full time.
- Among full-time college students aged 19, current cigarette smoking increased from 24.4 percent in 2005 to 28.8 percent in 2006; however, it decreased for students aged 20 (from 32.3 to 27.2 percent) and 21 (from 36.3 to 30.2 percent). Past-month cigarette smoking also declined from 32.9 to 23.5 percent among Hispanic full-time students aged 18 to 22.
- In 2006, current cigarette smoking among youths aged 12 to 17 and young adults aged 18 to 25 was more prevalent among whites than blacks (12.4 vs. 6.0 percent for youths and 44.4 vs. 27.5 percent for young adults). Among adults aged 26 or older, however, whites and blacks used cigarettes at about the same rate (24.9 and 27.2 percent, respectively). The rates for Hispanics were 8.2 percent among youths, 28.8 percent among young adults, and 23.6 percent among those aged 26 or older.
- Among youths aged 12 to 17, the rate of current cigarette smoking in 2006 did not differ significantly for females (10.7 percent) and males (10.0 percent). The rate for both males and females declined between 2002 and 2006 (12.3 percent for males in 2002; 13.6 percent for females in 2002).
- Among youths aged 12 to 17 in 2006, 3.3 million (12.9 percent) used a tobacco product in the past month, and 2.6 million (10.4 percent) used cigarettes. The rate of past-month cigarette use among 12-to 17-year-olds declined from 13 percent in 2002 to 10.4 percent in 2006. Past-month use of smokeless tobacco, however, was higher in 2006 (2.4 percent) than in 2002 (2 percent).
- In 2006, 1.7 percent of 12- to 13-year-olds, 9.1 percent of 14- to 15-year-olds, and 19.9 percent of 16- to 17-year-olds were current cigarette smokers. The percentage of past-month cigarette smokers among 12- to 13-year-olds was lower in 2006 than in 2005 (1.7 vs. 2.4 percent). Across age groups, current cigarette use peaked at 40.2 percent among young adults aged 21 to 25. Less than a quarter (22.5 percent) of persons in the 35 or older age group in 2006 smoked cigarettes in the past month.

**Table 11.** Cigarette Use in Lifetime, Past Year, and Past Month among Persons Aged 12 to 17, by Demographic Characteristics: Percentages, 2005 and 2006

	Time Period					
	Lifetime		Past Year		Past Month	
Demographic Characteristic	2005	2006	2005	2006	2005	2006
Total	26.7	25.8	17.3	17.0	10.8	10.4
Gender						
Male	26.3	25.8	16.9	16.7	10.7	10.0
Female	27.2	25.9	17.8	17.4	10.8	10.7
Hispanic Origin And Race						
Not Hispanic or Latino	26.8	26.2	17.4	17.4	11.1	10.9
White	28.8	28.5	19.8	19.5	12.8	12.4
Black or African American	21.7	20.0	10.6	10.8	6.5	6.0
American Indian or Alaska Native	40.4	40.2	25.0	*	18.0	21.2
Native Hawaiian or other	*	*	*	*	*	*
Pacific Islander						
Asian	13.3	14.7	6.4	11.0	3.0	5.2
Two or More Races	29.2	27.2	16.7	19.2	11.0	12.7
Hispanic or Latino	26.3	24.3	16.8	15.1	9.1	8.2
Gender/Race/Hispanic Origin						
Male, White, Not Hispanic	28.3	28.1	19.1	18.9	12.5	11.8
Female, White, Not Hispanic	29.4	28.8	20.6	20.0	13.0	13.0
Male, Black, Not Hispanic	21.5	19.8	11.5	11.0	7.4	5.9
Female, Black, Not Hispanic	21.9	20.2	9.6	10.5	5.6	6.2
Male, Hispanic	26.8	25.4	16.9	15.2	9.2	8.6
Female, Hispanic	25.9	23.1	16.6	15.0	9.1	7.7

<sup>\*</sup>Low precision; no estimate reported.

Source: SAMHSA.

- In 2006, the number of persons aged 12 or older who smoked cigarettes for the first time in the past 12 months was 2.4 million, which was similar to the estimate in 2005 (2.3 million) but significantly greater than the estimate for 2002 (1.9 million). Most new smokers in 2006 were under age 18 when they first smoked cigarettes (61.2 percent).
- In 2006, among recent initiates aged 12 to 49, the average age of first cigarette use was 17.1 years, similar to the average in 2005 (17.3 years).
- Of those aged 12 or older who had not smoked cigarettes prior to the past year, the past year initiation rate for cigarettes was 2.9 percent in 2006, similar to the rate in 2005 (2.7 percent). Among youths aged 12 to 17 years, incidence showed no significant changes between 2002 (6.7 percent) and 2006 (6.6 percent). This pattern was observed for both male and female youths.
- In 2006, the number of persons who had started smoking cigarettes daily within the past 12 months was 1.1 million. This estimate is similar to the estimates for 2002 (1 million), 2003 (1.1 million), 2004 (1.1 million), and 2005 (1 million). Of these new daily smokers in 2006, 44.2 percent, or 0.5 million (an average of about 1,300 initiates per day), were younger than age 18 when they started smoking daily.

**Table 12.** Cigarette Use in Lifetime, Past Year, and Past Month among Persons Aged 18 or Older, by Demographic Characteristics: Percentages, 2005 and 2006

	Time Period					
_	Lifetime		Past Year		Past Month	
Demographic Characteristic	2005	2006	2005	2006	2005	2006
Total	71.2	70.9	30.5	30.5	26.5	26.7
Gender						
Male	76.9	76.6	33.8	34.4	29.5	30.0
Female	65.9	65.6	27.4	26.9	23.8	23.6
Hispanic Origin And Race						
Not Hispanic or Latino	72.8	72.8	30.6	30.7	26.9	27.0
White	76.5	76.5	31.2	31.3	27.3	27.5
Black or African American	61.0	60.0	30.1	30.1	27.3	27.2
American Indian or Alaska Native	73.4	77.3	44.5	46.2	38.7	40.1
Native Hawaiian or other Pacific Islander	*	*	37.5	*	31.1	*
Asian	44.3	45.8	18.7	18.8	14.6	15.6
Two or More Races	67.6	75.2	38.6	36.6	34.5	33.8
Hispanic or Latino	59.9	58.4	29.7	29.4	24.2	24.7
Education						
< High School	65.7	66.2	39.1	39.4	34.8	35.6
High School Graduate	72.0	71.5	35.3	35.2	31.8	31.9
Some College	74.1	74.0	32.4	32.3	28.1	27.7
College Graduate	70.9	70.2	17.9	18.0	13.8	14.3
Current Employment						
Full-Time	73.8	73.1	32.6	33.0	28.3	28.8
Part-Time	70.3	69.7	30.2	29.9	25.2	25.4
Unemployed	72.6	72.5	49.2	51.9	43.8	47.8
Other <sup>1</sup>	66.3	67.0	24.3	23.6	21.5	20.9

<sup>\*</sup>Low precision; no estimate reported.

Source: SAMHSA.

#### **Statistics**

- Cigarette smoking causes 87 percent of lung cancer deaths and is responsible for most cancers of the larynx, oral cavity and pharynx, esophagus, and bladder.
- Tobacco smoke contains thousands of chemical agents, including over 60 substances that are known to cause cancer.
- Smoking cessation has major and immediate health benefits, including decreasing the risk of lung and other cancers, heart attack, stroke, and chronic lung disease.

<sup>&</sup>lt;sup>1</sup>The Other Employment category includes retired persons, disabled persons, homemakers, students, or other persons not in the labor force.

• The average age of first daily smoking among new daily smokers aged 12 to 49 in 2006 was 18.9 years. This was not significantly different from the average in 2005 (19.7 years).

\*For more statistics, see Appendix D. *See also* Nicotine.

# Further Reading

- Califano, Joseph A., Jr. *High Society: How Substance Abuse Ravages America and What to Do About It.* New York: Perseus Books, 2007.
- Federal Trade Commission. October 2007. Retrieved from http://www.ftc.gov/opa/2007/04/cigaretterpt.shtm
- U.S. Department of Health and Human Services. Nicotine Addiction: A Report of the Surgeon General. Centers for Disease Control and Prevention, Public Health Service, Center for Health Promotion and Education, Office on Smoking and Health, 1988.
- U.S. Department of Health and Human Services. *Targeting Tobacco Use: The Nation's Leading Cause of Death.* Centers for Disease Control and Prevention, 2003.
- U.S. Department of Health and Human Services. The Health Consequences of Smoking: A Report of the Surgeon General. Centers for Disease Control and Prevention, National Center for Chronic Disease Prevention and Health Promotion, Office on Smoking and Health, 2004.
- U.S. Department of Health and Human Services. Results from the 2006 National Survey on Drug Use and Health: National Findings. Substance Abuse and Mental Health Services Administration (SAMHSA), Office of Applied Studies. DHHS Publication No. SMA 07-4293, 2007.
- U.S. Department of Health and Human Services, Centers for Disease Control and Prevention (CDC), January 2008. Retrieved from http://apps.nccd.cdc.gov/osh\_faq
- U.S. Department of Health and Human Services, Centers for Disease Control and Prevention (CDC), November 2007. Retrieved from http://www.cdc.gov/tobacco
- U.S. Department of Health and Human Services, National Cancer Institute (NCI), December 2007. Retrieved from http://www.cancer.gov/cancertopics/tobacco
- U.S. Department of Health and Human Services, National Institute on Drug Abuse. *Research Report Series: Tobacco Addiction*. NIH Publication No. 06-4342, July 2006.

# Cigarette Smoking FAQs

Tobacco use, particularly cigarette smoking, is the single most preventable cause of death in the United States. Cigarette smoking is directly responsible for approximately 30 percent of all cancer deaths annually in the United States. It also causes chronic lung disease (emphysema and chronic bronchitis), cardiovascular disease, stroke, and cataracts. Smoking during pregnancy can cause stillbirth, low birthweight, sudden infant death syndrome (SIDS), and other serious pregnancy complications. Quitting smoking greatly reduces a person's risk of developing the diseases mentioned, and can limit adverse health effects on the developing child.

1. What are the effects of cigarette smoking on cancer rates?

Cigarette smoking causes 87 percent of lung cancer deaths. Lung cancer is the leading cause of cancer death in both men and women. Smoking is also responsible for most cancers of the larynx, oral cavity and pharynx, esophagus, and bladder. In addition, it is a cause of kidney, pancreatic, cervical, and stomach cancers, as well as acute myeloid leukemia.

2. Are there any health risks for nonsmokers?

The health risks caused by cigarette smoking are not limited to smokers. Exposure to secondhand smoke, or environmental tobacco smoke (ETS), significantly increases the risk of lung cancer and heart disease in nonsmokers as well as the risk of several respiratory illnesses in young children. The U.S. Environmental Protection Agency (EPA), the National Institute of Environmental Health Science's National Toxicology Program, and the World Health Organization's International Agency for Research on Cancer have classified secondhand smoke as a known human carcinogen—a category reserved for agents for which there is sufficient scientific evidence that they cause cancer. The U.S. EPA has estimated that exposure to secondhand smoke causes about 3,000 lung cancer deaths among nonsmokers and is responsible for up to 300,000 cases of lower respiratory tract infections in children up to 18 months of age in the United States each year.

3. What harmful chemicals are found in cigarette smoke?

Cigarette smoke contains about 4,000 chemical agents, including over 60 carcinogens. Many of these substances, such as carbon monoxide, tar, arsenic, and lead, are poisonous and toxic to the human body. Nicotine is a drug that is naturally present in the tobacco plant and is primarily responsible for a person's addiction to tobacco products, including cigarettes. During smoking, nicotine is absorbed into the bloodstream and travels to the brain in a matter of seconds. Nicotine causes an addiction to cigarettes and other tobacco products similar to the addiction produced by using heroin and cocaine.

4. How does exposure to tobacco smoke affect the cigarette smoker?

Smoking harms nearly every major organ of the body. The risk of developing smoking-related diseases, such as lung and other cancers, heart disease, stroke, and respiratory illnesses, increases with total lifetime exposure to cigarette smoke. This includes the number of cigarettes a person smokes each day, the intensity of smoking (i.e., the size and frequency of puffs), the age at which smoking began, the number of years a person has smoked, and a smoker's secondhand smoke exposure.

5. How would quitting smoking affect the risk of developing cancer and other diseases? Smoking cessation has major and immediate health benefits for men and women of all ages. Quitting smoking decreases the risk of lung and other cancers, heart attack, stroke, and chronic lung disease. The earlier a person quits, the greater the health benefit. For example, research has shown that people who quit before age 50 reduce their risk of dying in the next 15 years by half compared with those who continue to smoke. Smoking low-yield cigarettes, as compared to cigarettes with higher tar and nicotine, provides no clear benefit to health.

### Cigarillos. See Mini Cigars.

**Cigars** Unlike **cigarettes**, which are manufactured by wrapping **tobacco** in paper, cigars are made by wrapping tobacco in tobacco. The outermost leaves come from the widest part of the tobacco plant and help define the character and quality of the cigar. Cigars are produced from whole leaf tobacco while cigarettes comprise shredded and processed tobacco leaves.

Tobacco was grown in North America as early as 1610, and cigar factories proliferated during the 1800s when cigar smoking was the mark of a well-to-do man; it continued to be popular with many notable people including Winston Churchill until well into the

20th century. The increasing popularity of cigarette smoking, especially after World War II, eroded the cigar's popularity and production fell significantly. In the 1990s, however, interest in the cigar revived—especially among women. Since 1993, cigar sales in the United States have increased by about 50 percent, which marks a reversal in the 20-year decline that occurred from 1973 to 1993. Small cigar consumption has increased modestly, about 13 percent, whereas consumption of large cigars has increased nearly 70 percent. Most of the increase appears to be from teenagers and young adult males who smoke occasionally (less than daily). Smoking surveys show that the current level of cigar smoking among adolescents exceeds the use of **smokeless tobacco**. For example, one Massachusetts survey of students in grades 6 to 12 showed that cigar use (smoked a cigar in the last 30 days) ranged from 3.2 percent in 6th grade to as high as 30 percent in high school. These rates are double the use of smokeless tobacco. The same survey showed that 6 percent to 7 percent of girls in grades 9 to 11 reported they had used cigars in the past month. In general, twice as many teenage boys as girls are likely to smoke cigars.

The greatest increase in adult cigar smoking is among young and middle-aged (ages 18 to 44) white males with higher than average incomes and education. According to a 2005 article in the *American Journal of Public Health*, industry marketing of cigars and **mini cigars** directed at women and adolescents has largely been successful, and the cinnamon, grape, and other new flavorings have increased their popularity. The authors estimate that cigar consumption rose about 28 percent in the United States between 2000 and 2004, even as cigarette smoking declined.

Cigars come in various shapes and sizes—perfecto, panatela, and cheroot refer to the shape; corona (half corona, petit corona, and double corona) refer to the size. In addition, the color of the tobacco leaf may vary from light (claro) to very dark (colorado maduro), which is likely to be the strongest. Inside the wrapper are fillers, tobacco leaves that in top quality cigars are hand rolled into the wrappers to keep the tobacco moist. Most of the world's finest cigars are made in Cuba, where they probably originated, but good cigars are being machinemade around the world to satisfy a growing market. In 1962, when President John F. Kennedy instituted a trade embargo against Cuba, it became no longer possible to import Cuban cigars. Highly prized as the very best cigars made, they are frequently smuggled into the United States from Canada and other countries that can legally purchase them from Cuba.

Cigar tobacco is cured (dried) and fermented to develop taste and aroma. This process produces a high concentration of nitrates and other dangerous chemicals, making cigars significantly more toxic than cigarettes and one of the most potent delivery vehicles for nicotine. "Little cigars" look very much like cigarettes in brown paper, and many state taxing authorities are lobbying to call them cigarettes in order to generate the increased tax revenue that cigarette sales provide, but cigar manufacturers continue to resist that effort. Nevertheless, state and federal authorities as well as the American Cancer Society and other health advocacy groups are currently debating the issue.

### Cigars' Harmful Ingredients

Compared to a cigarette, a large cigar emits up to 20 times more ammonia, 5 to 10 times more of the carcinogens cadmium and methylethyl nitrosamine, and up to 80 to 90 times as much of the highly carcinogenic tobacco-specific nitrosamines.

The smoke released from cigars and cigarettes contains many of the same toxic agents (carbon monoxide, nicotine, hydrogen cyanide, ammonia, and volatile aldehydes) and human carcinogens (benzene, vinyl chloride, ethylene oxide, arsenic, cadmium, nitrosamines, and polynuclear aromatic hydrocarbons). However, cigars emit significantly more of these substances for a number of reasons: the long aging and fermentation process for cigar tobacco leaves results in higher concentrations of nitrate in cigar tobaccos; the non-porous cigar wrappers make combustion of cigar tobacco less complete than that of cigarette tobacco; and the larger size of most cigars produces more smoke.

Not only can cigar smoking cause many cancers (oral cancers, including throat cancer, and cancer of the larynx, esophagus, and lung) but also chronic obstructive lung disease and coronary heart disease. There is also evidence that strongly suggests that cigar smoking is associated with cancer of the pancreas. Many of these cancers—lung, esophageal, and pancreatic—are associated with extremely low survival rates.

#### How Patterns of Use Affect Risk

Most cigarette smokers smoke every day and inhale. In contrast, as many as three-quarters of cigar smokers smoke only occasionally and the majority do not inhale; some may smoke only a few cigars per year. In spite of these differences, daily cigar smokers and cigarette smokers have similar levels of risk for oral (including throat), larynx, and esophageal cancers. Even among daily cigar smokers (smoking 1 or more cigars per day) who do *not* inhale, the risk of oral cancers is 7 times greater than for nonsmokers and the risk for larynx cancer is more than 10 times greater than for nonsmokers. Inhaling greatly magnifies this risk. Compared to nonsmokers, daily cigar smokers have 27 times the risk of oral cancer, 15 times the risk for esophageal cancer, and 53 times the risk of cancer of the larynx.

Cigar smokers are also at increased risk for heart and lung disease compared to nonsmokers. Regular cigar smokers who reported inhaling slightly have double the risk of chronic obstructive pulmonary (lung) disease and increase their risk of coronary heart disease by 23 percent.

Compared to cigarette smokers, cigar smokers have lower risks for cancer of the larynx and lung as well as heart and lung disease. Not inhaling probably plays a strong role in lowering these risks. However, with regular use and inhalation, the heart and lung disease risks of cigar smoking increase substantially, and, for some, disease risk may approach that seen in cigarette smokers. In fact, the lung cancer risk from inhaling moderately when smoking 5 cigars per day is comparable to that from smoking 1 pack of cigarettes per day.

The health consequences of regular cigar use, along with the increased use in teenagers, raise several concerns among public health officials. Addiction studies with cigarettes and spit tobacco clearly show that **addiction** to **nicotine** occurs almost exclusively during adolescence and young adulthood when children and teens begin using tobacco products. The high rates of adolescent cigar use may result in higher rates of nicotine **dependence** in this age group.

According to the U.S. Department of Health and Human Services' Centers for Disease Control and Prevention (CDC) and Substance Abuse and Mental Health Services Administration (SAMHSA)\*:

- In 2006, past-month cigar smoking was equally common among male full-time college students aged 18 to 22 (19 percent) as among males in the same age group who were not enrolled full time in college (20.3 percent).
- In 2006, there were 3.1 million persons aged 12 or older who had used cigars for the first time in the past 12 months, similar to the number in 2005 (3.3 million). However, there was a significant increase in the number of new cigars smokers since 2003, when there were a reported 2.7 million cigar smokers.
- Among past year cigar initiates aged 12 to 49, the average age at first use was lower in 2006 (19.9 years) than in 2005 (21.2 years).
- Regular cigar smoking is associated with an increased risk for cancers of the lung, oral cavity, larynx, and esophagus.
- Heavy cigar smokers and those who inhale deeply may be at increased risk for developing coronary heart disease and chronic obstructive pulmonary disease.
- In 2005, an estimated 5.6 percent (13.6 million) of Americans 12 years of age or older were current cigar users.
- An estimated 6.9 percent of African American, 6 percent of white, 4.6 percent of Hispanic, 10.9 percent of American Indian/Alaska Native, and 1.8 percent of Asian-American adults are current cigar smokers.
- An estimated 14 percent of students in grades 9 to 12 in the United States are current cigar smokers. Cigar smoking is more common among males (19.2 percent) than females (8.7 percent) in these grades.
- An estimated 5.3 percent of middle school students in the United States are current cigar smokers. Estimates are higher for middle school boys (6.7 percent) than girls (3.8 percent).
- Marketing efforts have promoted cigars as symbols of a luxuriant and successful lifestyle. Endorsements by celebrities, development of cigar-friendly magazines, features of highly visible women smoking cigars, and product placement in movies have contributed to the increased visibility of cigar smoking in society.
- Since 2001, cigar packaging and advertisements have been required to display one of the following five health warning labels on a rotating basis.
  - SURGEON GENERAL WARNING: Cigar Smoking Can Cause Cancers Of The Mouth And Throat, Even If You Do Not Inhale.
  - SURGEON GENERAL WARNING: Cigar Smoking Can Cause Lung Cancer And Heart Disease.
  - SURGEON GENERAL WARNING: Tobacco Use Increases The Risk Of Infertility, Stillbirth And Low Birth Weight.
  - SURGEON GENERAL WARNING: Cigars Are Not A Safe Alternative To Cigarettes.
  - SURGEON GENERAL WARNING: Tobacco Smoke Increases The Risk Of Lung Cancer And Heart Disease, Even In Nonsmokers.

## Further Reading

Califano, Joseph A., Jr. *High Society: How Substance Abuse Ravages America and What to Do About It.* New York: Perseus Books, 2007.

<sup>\*</sup>For more statistics, see Appendix D.

- Delnevo, C. D., Foulds, Jonathan, and Hrywna, Mary. Trading Tobacco: Are Youths Choosing Cigars Over Cigarettes? *American Journal of Public Health* 2005: 95, 2123.
- Federal Trade Commission. October 2007. Retrieved from http://www.ftc.gov/opa/2007/04/ciga-retterpt.shtm
- U.S. Department of Health and Human Services. Nicotine Addiction: A Report of the Surgeon General. Centers for Disease Control and Prevention, Public Health Service, Center for Health Promotion and Education, Office on Smoking and Health, 1988.
- U.S. Department of Health and Human Services. *Targeting Tobacco Use: The Nation's Leading Cause of Death.* Centers for Disease Control and Prevention, 2003.
- U.S. Department of Health and Human Services. *The Health Consequences of Smoking: A Report of the Surgeon General.* Centers for Disease Control and Prevention, National Center for Chronic Disease Prevention and Health Promotion, Office on Smoking and Health, 2004.
- U.S. Department of Health and Human Services. *Results from the 2006 National Survey on Drug Use and Health: National Findings.* Substance Abuse and Mental Health Services Administration (SAMHSA), Office of Applied Studies. DHHS Publication No. SMA 07-4293, 2007.
- U.S. Department of Health and Human Services, Centers for Disease Control and Prevention (CDC), January 2008. Retrieved from http://apps.nccd.cdc.gov/osh\_faq
- U.S. Department of Health and Human Services, Centers for Disease Control and Prevention (CDC), November 2007. Retrieved from http://www.cdc.gov/tobacco
- U.S. Department of Health and Human Services, National Cancer Institute (NCI), December 2007. Retrieved from http://www.cancer.gov/cancertopics/tobacco
- U.S. Department of Health and Human Services, National Institute on Drug Abuse. *Research Report Series: Tobacco Addiction*. NIH Publication No. 06-4342, July 2006.

#### Questions and Answers About Cigar Smoking and Cancer

1. What are the health risks associated with cigar smoking?

Scientific evidence has shown that cancers of the oral cavity (lip, tongue, mouth, and throat), larynx, lung, and esophagus are associated with cigar smoking. Furthermore, evidence strongly suggests a link between cigar smoking and cancer of the pancreas. Daily cigar smokers, particularly those who inhale, are also at increased risk for developing heart and lung disease.

Like cigarette smoking, the risks from cigar smoking increase with more exposure. For example, compared with someone who has never smoked, smoking only 1 to 2 cigars per day doubles the risk for oral and esophageal cancers. Smoking 3 to 4 cigars daily can increase the risk of oral cancers to more than 8 times the risk for a nonsmoker, while the chance of esophageal cancer is increased to 4 times the risk for someone who has never smoked. Both cigar and cigarette smokers have similar levels of risk for oral, throat, and esophageal cancers.

The health risks associated with occasional cigar smoking (less than daily) are not known. About three-quarters of cigar smokers are occasional smokers.

2. What is the effect of inhalation on disease risk?

One of the major differences between cigar and cigarette smoking is the degree of inhalation. Almost all cigarette smokers report inhaling whereas

the majority of cigar smokers do not because cigar smoke is generally more irritating. However, cigar smokers who have a history of cigarette smoking are more likely to inhale cigar smoke. Cigar smokers experience higher rates of lung cancer, coronary heart disease, and chronic obstructive lung disease than nonsmokers, but not as high as the rates for cigarette smokers. These lower rates for cigar smokers are probably related to reduced inhalation.

3. How are cigars and cigarettes different?

Cigars and cigarettes differ in both size and the type of tobacco used. Cigarettes are generally more uniform in size and contain less than 1 gram of tobacco each. Cigars, on the other hand, can vary in size and shape and can measure more than 7 inches in length. Large cigars typically contain between 5 and 17 grams of tobacco. It is not unusual for some premium cigars to contain the tobacco equivalent of an entire pack of cigarettes. U.S. cigarettes are made from different blends of tobaccos, whereas most cigars are composed primarily of a single type of tobacco (air-cured or dried burley tobacco). Large cigars can take between 1 and 2 hours to smoke, whereas most cigarettes on the U.S. market take less than 10 minutes to smoke.

4. How are the health risks associated with cigar smoking different from those associated with smoking cigarettes?

Health risks associated with both cigars and cigarettes are strongly linked to the degree of smoke exposure. Since smoke from cigars and cigarettes are composed of many of the same toxic and carcinogenic compounds, the differences in health risks appear to be related to differences in daily use and degree of inhalation. Most cigarette smokers smoke every day and inhale. In contrast, as many as three-quarters of cigar smokers smoke only occasionally, and the majority do not inhale.

All cigar and cigarette smokers, whether or not they inhale, directly expose the lips, mouth, tongue, throat, and larynx to smoke and its carcinogens. Holding an unlit cigar between the lips also exposes these areas to carcinogens. In addition, when saliva containing smoke constituents is swallowed, the esophagus is exposed to carcinogens. These exposures probably account for the fact that oral and esophageal cancer risks are similar among cigar smokers and cigarette smokers.

Cancer of the larynx occurs at lower rates among cigar smokers who do not inhale than among cigarette smokers. Lung cancer risk among daily cigar smokers who do not inhale is double that of nonsmokers, but significantly less than the risk for cigarette smokers. However, the lung cancer risk from moderately inhaling smoke from 5 cigars a day is comparable to the risk from smoking up to 1 pack of cigarettes a day.

5. What are the hazards for nonsmokers exposed to cigar smoke?

Environmental tobacco smoke (ETS), also known as secondhand or passive smoke, is the smoke released from a lit cigar or cigarette. The ETS from cigars and cigarettes contains many of the same toxins and irritants (such as carbon monoxide, nicotine, hydrogen cyanide, and ammonia) as well as a number of known carcinogens (such as benzene, nitrosamines, vinyl chloride, arsenic, and hydrocarbons). Because cigars contain greater amounts of tobacco than cigarettes, they produce greater amounts of ETS.

There are, however, some differences between cigar and cigarette smoke due to the different ways cigars and cigarettes are made. Cigars go through a long aging and fermentation process during which high concentrations of carcinogenic compounds are produced. These compounds are released when a cigar is smoked. Cigar wrappers are less porous than cigarette wrappers, which makes the burning of cigar tobacco less complete than cigarette tobacco. As a result, the concentrations of toxins and irritants are higher in cigar smoke. Furthermore, the larger size of most cigars (more tobacco) and longer smoking time expose nonsmokers to higher levels of toxic compounds (including carbon monoxide, hydrocarbons, ammonia, cadmium, and other substances) than a cigarette. For example, measurements of the carbon monoxide (CO) concentration at a cigar party and a cigar banquet in a restaurant showed indoor CO levels comparable to those measured on a crowded California freeway. Such exposures could place nonsmoking workers attending such events at significantly increased risk for cancer as well as heart and lung diseases.

# 6. Are cigars addictive?

Like cigarettes and smokeless tobacco, cigars contain nicotine, an addictive drug found naturally in tobacco. If a cigar smoker inhales, the nicotine is absorbed rapidly in the lungs. If a cigar smoker does not inhale, the nicotine is absorbed more slowly through the mucous membranes in the mouth.

Nicotine is the agent in tobacco that is capable of causing addiction or dependence. Cigarettes have an average total nicotine content of about 8.4 milligrams; most popular brands of cigars contain many times that amount, so when cigar smokers inhale, they are ingesting large quantities of nicotine that is being absorbed rapidly. This has led many to believe that if cigar smokers do not inhale, the habit is not addicting. However, as demonstrated by the number of people addicted to smokeless tobacco, nicotine absorbed through the lining of the mouth is powerfully addicting.

Addiction studies of cigarettes and spit tobacco show that addiction to nicotine occurs almost exclusively during adolescence and young adulthood when young people first begin using these tobacco products. Several studies raise the concern that use of cigars predisposes individuals to the use of cigarettes. A recent survey showed that the relapse rate of former cigarette smokers who smoked cigars was twice as great as the relapse rate of former cigarette smokers who did not smoke cigars.

## 7. What are the benefits of quitting?

There are many health benefits to quitting cigar smoking, some immediate. Blood pressure, pulse rate, and breathing patterns start returning to normal soon after quitting. As time goes on, the likelihood of cancer begins to decrease and quitters begin to see improvement in their overall quality of life. Those who decide to quit have many options available to them; some quit all at once, while others rely on counseling or nicotine replacement products such as patches, gum, and nasal sprays to help them.

## 8. What are the current trends in cigar smoking?

Although cigar smoking occurs primarily among males between the ages of 35 and 64 who have higher educational backgrounds and incomes, recent studies suggest new trends. Most new cigar users today are teenagers and young adult males (ages 18 to 24) who smoke occasionally (less than daily).

Cigar use has increased nearly 5 times among women and appears to be increasing among adolescent females as well. Furthermore, a number of studies have reported high rates of use among not only teens but also preteens. Cigar use among older males (age 65 and older) has continued to decline since 1992.

9. How are current trends in cigar smoking different from past decades?

Total cigar consumption declined by about 66 percent from 1973 until 1993. Cigar use has increased more than 50 percent since 1993. The increase in cigar use in the early 1990s coincided with an increase in promotional media activities for cigars.

## 10. What ingredients are found in cigars?

Unlike cigarettes, mini cigars, and smokeless tobacco products, standard cigars typically do not have additives included as flavoring agents. However, in addition to nicotine, cigars contain compounds found in all processed tobacco. Some of these compounds are found in the green tobacco leaf; others are formed when the tobacco is cured, fermented, or smoked. For example, cigar tobacco has a high concentration of nitrogen compounds. During fermentation and smoking, these compounds give off several tobacco-specific nitrosamines (TSNAs), which are potent cancer-causing agents. TSNA levels found in cigar smoke are much higher than those found in cigarette smoke.

Smoke from a cigar contains many of the same toxins found in environmental tobacco smoke (secondhand smoke) from cigarettes. These elements include ammonia, carbon monoxide, benzene, and hydrogen cyanide.

### Club Drugs. See Hallucinogens.

Cocaine and Crack Coca, the active ingredient in cocaine, is derived from the leaves of a plant in the Erythroxylaceae family native to South America where it has been used for centuries by indigenous peoples as a mild **stimulant**. Coca is concentrated into a stronger substance to become cocaine, a powerful stimulant that can be highly addictive. Its synthesis usually takes place in the country of origin, where it is neutralized by an acid to produce cocaine hydrochloride and smuggled in powder form into the United States for distribution and sale. Often diluted by having been cut with inactive ingredients to stretch the supply, when snorted it reaches the **brain** in a few minutes. It can also be dissolved in water and injected, and the user feels the effects in 15 to 30 seconds.

Crack is cocaine that has not been neutralized by hydrochloride to make a salt; instead, it is distributed as a "rock," a crystal-like chunk that, when heated, releases vapors that the user inhales. Known as "freebasing," this method of ingestion produces an immediate, intense rush that is powerfully addicting. Because it is followed by a letdown or crash, users are motivated to ingest it again. It is called "crack" for the crackling noise it makes when heated and smoked.

Cocaine's psychoactive effects include euphoria, excitation, alertness, and heightened energy. Physical effects include elevated heart rate and blood pressure, loss of appetite, insomnia, and, in high doses, hallucinations and convulsions. Localized damage can result from snorting cocaine: users may lose their sense of smell, suffer from nosebleeds, or develop hoarseness or swallowing difficulties. Sometimes reverse tolerance to cocaine develops; users become more sensitive to the drug and to the physical damage increasingly smaller doses

can cause. Others develop **tolerance**, so they escalate the amount of cocaine used to toxic levels, which can produce seizures, cardiac arrest, and respiratory failure. Prolonged cocaine use is often associated with paranoia, irritability, restlessness, and even psychosis.

Cocaine acts by triggering a powerful release of the **neurotransmitter** dopamine, but the effect usually subsides in less than an hour. As the brain demands more of the drug to maintain the same level of stimulation, users binge and overdose. Chasing cocaine's intense rush and avoiding the inevitable and sometimes devastating crash that follows has been known to keep users awake for days, avoiding all other activities and following one hit of the drug after another without sleeping, eating, or interacting in any meaningful way within their environment. Crack, particularly, elicits this behavior.

Many people combine cocaine with alcohol to mediate and balance the effects of each other. Researchers at the National Institute on Drug Abuse have discovered that the liver reacts to the combination of these drugs by producing a third substance called cocaethylene, a potent chemical that increases the risk of sudden death.

A Schedule II drug under the Controlled Substances Act, cocaine was once used as an anesthetic for dental procedures and ear, nose, and throat surgeries. Sigmund Freud professed to believe it had value in treating **alcoholism** and is reputed to have used the drug himself. Common street names for cocaine include Blanca, Coca, Coke, Flake, Nieve, Perico, and Snow.

# Further Reading:

Califano, Joseph A., Jr. High Society: How Substance Abuse Ravages America and What to Do About It. New York: Perseus Books, 2007.

Hoffman, John, and Froemke, Susan, eds. Addiction: Why Can't They Just Stop? New York: Rodale, 2007.
Home Box Office (HBO). In partnership with the Robert Wood Johnson Foundation, the National Institute on Drug Abuse, and the National Institute on Alcohol Abuse and Alcoholism. Addiction: Why Can't They Just Stop? Documentary. March 2007.

Ketcham, Katherine, and Pace, Nicholas A. Teens Under the Influence: The Truth About Kids, Alcohol, and Other Drugs. New York: Ballantine Books, 2003.

Kuhn, Cynthia, et al. Buzzed: The Straight Facts About the Most Used and Abused Drugs From Alcohol to Ecstasy. New York: Norton, 2008.

U.S. Department of Health and Human Services, National Institute on Drug Abuse (NIDA), June 2007. Retrieved from http://www.nida.gov

U.S. Department of Health and Human Services, National Institute on Drug Abuse. *Research Report Series: Cocaine Abuse and Addiction*. NIH Publication No. 99-4342, November 2004.

U.S. Department of Health and Human Services, Substance Abuse and Mental Health Services Administration (SAMHSA), August 2007. Retrieved from http://www.samhsa.gov

U.S. Department of Justice, Drug Enforcement Administration (DEA), March 2008. Retrieved from http://www.usdoj.gov/dea

Cocaine Anonymous A 12-step organization modeled on Alcoholics Anonymous (AA), Cocaine Anonymous (CA) is a free self-supporting group whose only requirement for membership is a desire to quit using cocaine and other mind-altering substances. People with addictions to other drugs are free to join to share experiences and hope in a common effort to rid themselves of drug addiction. Formed in 1983, CA has spread to Canada and Europe and estimated its membership during the 1990s as 30,000.

Like similar 12-step groups, CA does not engage in research, medical **treatment**, or drug education. Although the organization credits the origin of its 12 steps and traditions to AA, CA is not affiliated with AA. Its 12 steps and traditions can be found on the organization's Web site. Other 12-step groups dedicated to helping people who have a problem

with drug addiction include All Addictions Anonymous, Crystal Meth Anonymous, Marijuana Anonymous, and Narcotics Anonymous. **Nicotine Anonymous** is a 12-step group for people addicted to **tobacco** products.

Source: Cocaine Anonymous. http://www.ca.org

**Codeine** Codeine is a milder version of morphine-like drugs and the basis of **hydrocodone** synthesis. Like other **opiates**, it not only relieves pain and alleviates diarrhea but it is an effective cough suppressant also found in many prescription cough medications. As an analgesic, it is often combined with acetaminophen and can be made into an injectable formulation. In tablet form, codeine is on Schedule II of the Controlled Substances Act; when combined with aspirin or other unregulated drugs, it is on Schedule III; as a cough medicine, it is on Schedule V.

Codeine is a natural component of **opium**, but the codeine currently available is usually produced from **morphine**. It is addictive, but as an oral preparation it does not produce the same level of pain relief or respiratory depression as morphine. At lower doses, codeine can produce a sense of well-being and warmth, but at higher, more dangerous doses it can lead to dizziness, confusion, cold and clammy skin, seizures, and unconsciousness.

# Further Reading

Califano, Joseph A., Jr. *High Society: How Substance Abuse Ravages America and What to Do About It.* New York: Perseus Books, 2007.

Hoffman, John, and Froemke, Susan, eds. Addiction: Why Can't They Just Stop? New York: Rodale, 2007.
Home Box Office (HBO). In partnership with the Robert Wood Johnson Foundation, the National Institute on Drug Abuse, and the National Institute on Alcohol Abuse and Alcoholism. Addiction: Why Can't They Just Stop? Documentary. March 2007.

Ketcham, Katherine, and Pace, Nicholas A. *Teens Under the Influence: The Truth About Kids, Alcohol, and Other Drugs.* New York: Ballantine Books, 2003.

- U.S. Department of Health and Human Services, National Institute on Drug Abuse (NIDA), June 2007. Retrieved from http://www.nida.gov
- U.S. Department of Health and Human Services, Substance Abuse and Mental Health Services Administration (SAMHSA), August 2007. Retrieved from http://www.samhsa.gov
- U.S. Department of Justice, Drug Enforcement Administration (DEA), March 2008. Retrieved from http://www.usdoj.gov/dea

Codependency Codependency is sometimes called relationship addiction because of the codependent's supposed psychological need to preserve the status quo of family relationships, however dysfunctional they may be. It is often diagnosed in families in which one or more members is an alcoholic or is addicted to other drugs or destructive behaviors. While most mental health professionals characterize this kind of relationship as a symptom of a disorder that requires treatment **intervention** and support through groups like 12-step programs, other experts deny it even exists and claim it is a clinically meaningless term coined during the 1970s and 1980s in response to cultural trends that tended to label any dysfunction as a disease or an addiction.

Codependency refers to a pattern of behavior that one or more family members adopts to keep the peace, lessen family tensions, and smooth over difficulties by suppressing his own needs and putting the care and comfort of the addicted person first. Codependent people are thought to have low self-esteem and seek approval and validation by adopting selfless, uncomplaining roles. On a perhaps unconscious level, they are likely to fear that if

the sick person becomes well again, they will no longer be needed. Rather than ask or even insist that an addict or mentally ill person seek **treatment**, codependent people often serve as enablers by overlooking destructive behavior and making excuses for it. The example frequently cited is of a codependent wife calling her husband's office to lie about why he must miss work when the truth is that he is too hung over to go. Instead of confronting him, she may also make allowances for his drinking by blaming outside pressures—work issues, family problems, financial difficulties—that "force" him to drink.

Although the 4th edition of the American Psychiatric Association's *Diagnostic and Statistical Manual of Mental Disorders* (*DSM*) does not recognize codependency, numerous 12-step support programs have formed to help families deal with this pattern of behavior, one that many believe can be passed to other family members. Other professionals reject this assessment, claiming that a certain amount of selflessness and sacrifice are part of any caregiving role, and to label such a person codependent—someone who is only trying to balance the care of an ill family member and running a household with meeting the needs of the rest of the family—is assigning pathology where it does not exist. On the other hand, it has been documented that children growing up in such households are often shown, later in life, to develop relationships with emotionally unstable or addicted individuals, thus perpetuating the so-called codependent cycle.

## Further Reading

Beattie, Melody. Codependent No More: How to Stop Controlling Others and Start Caring for Yourself. Center City, MN: Hazelden Foundation, 1986.

## Cognitive Behavioral Therapy. See Treatment.

Compulsions and Impulses A compulsion, in terms of obsessive-compulsive disorders, is a compelling, uncontrollable urge to perform a certain act to quiet obsessive thoughts. There is no inherent pleasure in the act and it is not likely to produce seriously negative consequences—although it is symptomatic of what can be a serious disorder. An impulse, in the context of impulse control disorders, is an irresistible urge to perform a certain act or behavior that gives immediate gratification or pleasure but ultimately produces negative consequences. Although impulse control disorders are frequently referred to as compulsive disorders—for example, compulsive shopping disorder—they are not true compulsions. Much confusion has resulted from the fact that compulsions and impulses have overlapping characteristics; compulsive behaviors can be symptomatic of impulse control disorders just as there may be impulsive components to certain compulsions. Proper diagnosis rests on identifying the critical distinction between the two behaviors: impulsive behaviors, such as pathological gambling and stealing (kleptomania), are consistent with the individual's wishes; compulsions, such as the need to touch a doorknob exactly 7 times before leaving the house every day, are not.

Both obsessive-compulsive and impulse control disorders arise from a complex of neurochemical and genetic factors as well as environmental influences, and they respond to **treatment** with medications and behavioral therapy.

# Further Reading

American Psychiatric Association. *Diagnostic and Statistical Manual of Mental Disorder*, 4th Edition, Text Revision. Washington, DC: American Psychiatric Association, 2000.

Grant, Jon E., and Kim, S. W. Stop Me Because I Can't Stop Myself: Taking Control of Impulsive Behavior. New York: McGraw-Hill, 2003.

Compulsive Computer Use Compulsive has two meanings. It is a psychiatric term referring to a specific type of urge associated only with an obsessive-compulsive disorder. More generally, it applies to compelling urges and behaviors, often uncontrollable that are repetitive, excessive, and often related to impulse control disorders. The latter is the meaning that applies to compulsive computer use, also known as a computer addiction or Internet addiction. Some mental health professionals suggest that as many as 6 to 10 percent of Americans show symptoms of an Internet addiction, and this number is expected to rise as ever more sophisticated amusements and diversions become accessible via the Internet. Because the American Psychiatric Association in the 4th edition of its *Diagnostic and Statistical Manual (DSM)* does not include compulsive computer use as an impulse control disorder, many experts are lobbying for inclusion of the term in the upcoming 5th edition to be circulated in 2011 or 2012.

Excessive computer use can take many forms of online activity that would otherwise fall within normal levels of behavior: **online gaming** and gambling, virtual sexual activity (or cybersex), shopping or buying from auction sites, or chatting and messaging. Some experts feel that individuals who engage in compulsive computer activity usually fit the profile for more than one impulse control disorder. For example, they believe that those engaged in compulsive online gambling are likely to have both a **pathological gambling disorder** and an Internet addiction; others view this behavior simply as a gambling addiction.

Computer use can be considered addictive when it interferes with normal activities or the individual's ability to function appropriately; causes problems at school, work, or within the family; and has undesirable social, economic, cultural, legal, or emotional consequences. Looking for gratification or release of emotional tensions at the computer, suffering emotional discomfort if prevented from using the computer, and developing physical symptoms such as aching shoulders, carpal tunnel syndrome, and dry eyes should alert users to the possibility that their computer use might become—or has already become—addictive.

Cognitive behavioral therapy can be an effective **treatment** for this disorder if it is evaluated and treated at the same time as any other mental health problems the individual has. To help break the pattern of impulsive behavior, at least at first, medication is a helpful adjunct to counseling. Increasingly, treatment approaches will evolve as computer technology puts new temptations in front of those who are vulnerable to its attractions. Several nations have established specialized Internet addiction clinics to address this growing problem.

# Compulsive Computer Use Self-Assessment Questionnaire

Like other self-assessments, this questionnaire regarding your computer use is not intended to be diagnostic, but several "yes" answers should give you concern.

- 1. Do you feel you spend too much time on the computer?  $\square$  Yes  $\square$  No
- 2. Have you unsuccessfully tried to limit the amount of time you spend online?

  ☐ Yes ☐ No
- 3. Do you try to hide from other people the type of sites you visit online? 

  ☐ Yes ☐ No

4.	Do your family and friends object to the amount of time you spend on the
	computer? □ Yes □ No
5.	Do you find it hard to stay away from the computer for several days at a
	time? □ Yes □ No
6.	Have your schoolwork and personal relationships suffered as a result of
	your activities on the computer? $\square$ Yes $\square$ No
7.	Have you suffered financial difficulties or setbacks as a result of your com-
	puter activities? □ Yes □ No
8.	Do you revisit particular sites, or types of sites, again and again? ☐ Yes ☐ No
9.	Have you unsuccessfully tried to control your online spending? $\square$ Yes $\square$ No
10.	Do you find yourself relying on the computer for most of your entertain-
	ment or to help control your moods? □ Yes □ No

# Further Reading

Virtual Addiction Web Site. January 2008. Retrieved from http://www.virtual-addiction.com Young, Kimberly S. *Caught in the Net: How to Recognize the Signs of Internet Addiction*. New York: John Wiley & Sons, 1998.

Compulsive Eaters Anonymous A 12-step organization whose only requirement for membership is a desire to stop eating compulsively, Compulsive Eaters Anonymous (CEA) is today known as CEA-HOW. HOW stands for Honest, Openminded, and Willing. Like other such programs, many of its steps for **recovery** and its operating principles were adapted from Alcoholics Anonymous (AA). Its focus is the addictive properties of flour and sugar, and, although some regional differences in eating practices exist, most of the program's members are committed to abstinence from these foods. They also weigh and measure the foods that they consume.

Like AA and similar programs, CEA-HOW views compulsive eating as an illness and seeks to extend support and understanding to fellow addicts. Acceptance of the CEA eating plan is critical to recovery. The program espouses 7 tools of recovery that address members' physical, emotional, and spiritual needs:

- 1. Adhering to a food plan that allows no sugar or flour; portions must be weighed, measured, and reported.
- 2. Studying the literature and tools of AA as a guide, gaining strength from that organization's one-day-at-a-time philosophy.
- 3. Honoring the anonymity of fellow members.
- 4. Maintaining scheduled telephone contact with other members.
- 5. Attending a specific number of weekly meetings.
- 6. Being involved in the program through service, participation, and commitment.
- 7. Sponsoring other compulsive eaters in the group.

Like similar 12-step groups, CEA-HOW bases its 12 steps and traditions on those originally developed by AA. Other 12-step groups dedicated to helping people with **eating disorders** characterized by overeating include Eating Disorders Anonymous, Food Addicts Anonymous, GreySheeters Anonymous, and Overeaters Anonymous.

Source: Compulsive Overeaters Anonymous. http://www.ceahow.org

# Compulsive Masturbation. See Sexual Addiction.

Compulsive Shopping or Spending Compulsive shopping is said to occur in 3 to 10 percent of the population. Along with pathological gambling, it is one of the more frequently diagnosed impulse control disorders. There is some evidence that Mary Todd Lincoln may have suffered from the disorder after President Lincoln's assassination, suggesting that the disease might stay dormant until later in life when stressful events allow it to emerge. Although some statistics reveal that as many as 80 percent of compulsive shoppers are women, there is evidence that males may be more affected by the disorder than previously believed. Some of the confusion lies in the fact that women, more than men, present themselves for treatment of this condition. Unlike other impulse control disorders such as pathological gambling, concurrent drug or alcohol abuse is rarely seen in people of either gender who suffer from a spending addiction.

Compulsive shopping is distinguished by an individual's need to purchase unneeded and unnecessary items to experience the pleasure and calm or sense of escape that shopping gives them. Although it feels good at the time to engage in the activity, the individual is left with guilt, remorse, and often high levels of debt as a result. Subsequent efforts to suppress the urges or avoid shopping only increase the level of tension, so **impulses** to shop are likely to intensify.

Often, people suffering from the disorder are themselves confused about the nature of their illness and view their symptoms as manifestations of depression or anxiety. For this reason, it is difficult to assess just how prevalent the disorder is or for doctors and other mental health professionals to treat the disorder effectively. When it is properly diagnosed, selective serotonin reuptake inhibitors or certain antipsychotic medications have been shown to be very helpful in relieving the patient's urges to shop.

Compulsive shopping does not ordinarily manifest itself until adolescence or later, when the individual first has independent access to shopping venues and the monetary means to support the **compulsion**. Teenagers who are issued their first credit card may find, to their dismay, that their enjoyment of shopping quickly escalates and the activity becomes a daily habit.

Although the American Psychiatric Association does not specifically address compulsive shopping in its *Diagnostic and Statistical Manual of Mental Disorders* (*DSM*), mental health experts agree that a diagnosis can be made when a patient describes an increasing preoccupation with shopping or urges to shop, spends more than he or she can afford, buys unwanted or unneeded products, and devotes more time to the activity despite its interference with normal functions. He or she may even resort to stealing to support the habit or to pay off mounting debts.

# Compulsive Shopping Self-Assessment Questionnaire

The following questionnaire is designed to alert you to a potential problem you may have with compulsive shopping. Answering "yes" to more than 2 of these questions should be cause for concern.

- 1. Do you buy things you don't need? ☐ Yes ☐ No
- 2. Do you buy more than you can afford?  $\square$  Yes  $\square$  No

3.	Do you have urges to shop that you have tried unsuccessfully to suppress?
	□ Yes □ No
4.	Has the shopping led to financial or family difficulties? □ Yes □ No
5.	Do the urges or the shopping itself cause you psychological distress?
	□ Yes □ No
6.	Does the shopping interfere with your life in significant ways? $\square$ Yes $\square$ No

## Further Reading

American Psychiatric Association. *Diagnostic and Statistical Manual of Mental Disorders*, 4th Edition, Text Revision. Washington, DC: American Psychiatric Association, 2000.

Arenson, Gloria. Born To Spend: Overcoming Compulsive Shopping. Santa Barbara, CA: Brockart Books, 2003.

Erickson, Carlton K. The Science of Addiction: From Neurobiology to Treatment. New York: Norton, 2007.
Grant, Jon E., and Kim, S. W. Stop Me Because I Can't Stop Myself: Taking Control of Impulsive Behavior. New York: McGraw-Hill, 2003.

Hyman, S. E., and Malenka, R. C. Addiction and the Brain: The Neurobiology of Compulsion and Its Persistence. *Nature Reviews Neuroscience* 2001: 2(10), 695–703.

Potenza, Marc N. Should Addictive Disorders Include Non-Substance-Related Conditions? *Addiction* 2006: 101(s1), 142–151.

## Computer Addiction. See Compulsive Computer Use.

#### Concerta. See Methylphenidate.

Conditioning Conditioning refers to a behavioral or training technique that pairs a stimulus with a reward or reinforcement to elicit a predictable response. A frequent example given of classical conditioning is that of Ivan Pavlov, a Russian scientist who late in the 19th century conducted experiments in which he rang a bell (stimulus) just before delivering food (reinforcement) to a dog that, in anticipation of the food, was salivating. Soon the dog would salivate simply on hearing the bell even though no food was present because he had made the association between the bell and food. This is known as a conditioned response, and is often seen in drug addicts. Just as the bell became a cue, or a conditioned stimulus, other cues—such as drug paraphernalia or seeing the street corners where addicts used to buy drugs—can be powerful triggers to use. The National Institute on Drug Abuse has reported that the conditioned response can so intense that some cocaine addicts, on encountering triggers they strongly associate with cocaine use, can taste the drug in the back of their throat. Recovering addicts are often taught how to avoid such stimuli because they can be powerful triggers to relapse. The meaning that such triggers have—the desire they create in the addict—is known as incentive salience. Incentive sensitization—the process by which the brain learns to attach significance to these cues—is thought to occur in the nucleus accumbens region of the brain. Many neuroscientists suggest that incentive salience can influence drug-seeking and drug-using behavior below the level of the addict's awareness.

Aversive conditioning is a form of behavioral therapy that at one time was used in addictions **treatment**. By pairing a negative stimulus such as an electric shock with the ingestion of alcohol or other drugs, a negative association with use of the drug developed. Aversive conditioning as a single treatment strategy has lost favor, although the underlying principle continues to be applicable to certain behavioral therapy techniques.

## Further Reading

Erickson, Carlton K. The Science of Addiction: From Neurobiology to Treatment. New York: Norton, 2007.

Kalivas, P. W., and Volkow, Nora. The Neural Basis of Addiction: A Pathology of Motivation and Choice. *American Journal of Psychiatry* August 2005: 162(8), 1403–1413.

Nestler, Eric J., and Malenka, Robert. The Addicted Brain. Scientific American, September 2007. Retrieved from http://www.sciam.com/article.cfm?chanID=sa006&colID=1&articleID=0001E6 32-978A-1019-978A83414B7F0101

U.S. Department of Health and Human Services. The Science of Addiction: Drugs, Brains, and Behavior. NIH Publication No. 07-5605, February 2007.

Conduct Disorders Many behaviors that are thought to be symptomatic of **impulse control disorders** or **addictions** may actually be conduct disorders, a group of behaviors that inflict harm or damage to others. Primarily diagnosed in children and adolescents who are identified by their inability to follow rules or to behave appropriately, the disorder is characterized by bullying, deceitfulness, aggression toward people or animals, theft, and damage to property.

The causes of conduct disorders are not known, but it is believed that many factors, including **brain** damage, child abuse, genetic vulnerability, school failure, and traumatic life experiences, play key roles. Interestingly, there is evidence to suggest that children of smoking mothers are more likely to develop conduct disorders and become smokers themselves. This raises the intriguing possibility that smoking and the use of other addictive drugs during pregnancy affect the child's developing brain circuitry in ways that make him or her more vulnerable to **mental disorders** or addiction later in life.

## Further Reading

American Psychiatric Association. *Diagnostic and Statistical Manual of Mental Disorders*, 4th Edition, Text Revision. Washington, DC: American Psychiatric Association, 2000.

Grant, Jon E., and Kim, S. W. Stop Me Because I Can't Stop Myself: Taking Control of Impulsive Behavior. New York: McGraw-Hill, 2003.

Controlled Substances Act (CSA) The Controlled Substances Act (CSA) of the Comprehensive Drug Abuse Prevention and Control Act of 1970 represents the U.S. government's effort to control the manufacture and distribution of controlled substances. Because drugs of abuse can be synthesized in homegrown laboratories, CSA laws continue to be amended and updated to include the chemicals and equipment that are used in the drugs' manufacture. The Act outlines the regulations and penalties imposed for illicit drug trafficking and use, including personal use, as well as provisions for controlling drug-manufacturing processes. It places all regulated substances into 1 of 5 categories, or schedules, based upon the substance's medical use, potential for abuse, safety, and addiction liability.

See also Appendix A.

## Further Reading

U.S. Department of Justice, Drug Enforcement Administration (DEA), March 2008. Retrieved from http://www.usdoj.gov/dea

Costs of Drug Abuse and Addiction According to the National Institute on Drug Abuse (NIDA), abuse of and addiction to drugs, alcohol, and nicotine cost the United States well over \$500 billion per year in terms of direct and indirect costs, including those related to violence and property crimes, prison expenses, court and criminal costs, emergency room visits, healthcare utilization, child abuse and neglect, lost child support, foster care and welfare costs, reduced productivity, and unemployment. The cost to individual families in terms of human suffering and tragedy is incalculable.

The latest estimate for the costs related to illicit drug abuse, which includes **prescription drugs** used in a dosage or for a purpose other than that for which they were prescribed, is nearly \$181 billion. An updated report produced in 2002 by the Office of National Drug Control Policy (ONDCP), which was charged by the White House to develop such estimates, states that healthcare costs associated with illicit drugs represented \$15.8 billion of the \$181 billion; lost productivity, \$128.6 billion; and law enforcement and social welfare, \$36.4 billion.

The estimated annual cost of alcohol-use disorders is the United States is \$185 billion. Over 70 percent of this cost is attributable to lost productivity from alcohol-related illness or premature death; another 14 percent is attributable to healthcare expenditures to treat alcohol use disorders and the medical consequences of alcohol consumption; property and administrative costs associated with alcohol-related motor vehicle accidents represent almost 10 percent; and the costs associated with criminal justice and law enforcement amount to about 5 percent.

The NIDA reports that the cost to society of smoking and the use of **nicotine** products is estimated to be about \$82 billion per year. When the costs of burn care from smoking-related fires, perinatal care for low-birth-weight infants of mothers who smoke, and medical care costs associated with disease caused by **secondhand smoke** are added in, total costs are estimated to be about \$157 billion per year.

The costs associated with **impulse** control and **eating disorders** cannot be estimated with any degree of certainty because the incidence of the disorders is uncertain; most statistics place it at somewhere between 8 and 38 million, not including eating disorders. The total number may be higher because many cases go undiagnosed, and frequently there are co-occurring **mental disorders** that complicate cost-determination efforts.

Table 1. Cost to Society of Illicit Drug Use in the U.S.—2002

	(in Billions of Dollars)
Lost Productivity Costs:	
Premature death	\$24,646
Drug abuse-related illness	33,452
Institutionalization/hospitalization	1,996
Productivity loss of victims of crime	1,800
Incarceration and crime careers	66,671
Total Lost Productivity	\$128,565
Health Care Costs:	
Community-based specialty treatment	5,997
Federally-provided specialty treatment	217
State and local prevention & treatment efforts	2,862
Medical consequences	
Hospital and ambulatory care costs	1,454

(Continued)

Table 1. Continued

Special disease costs	
Drug-exposed infants	605
Tuberculosis	19
HIV/AIDS	3,755
Hepatitis B and C	312
Crime victim health care costs	110
Health insurance administration	513
Total Health Care	\$15,844
Other Costs:	
Cost of goods and services lost to crime	\$35,279
Private costs (legal defense, property damage for victims)	853
Social welfare	281
Total Other	\$36,413
Total Cost of Illicit Drug Use	\$180,822

Source: NIDA.

Table 2. Cost to Society of Alcohol Use in the U.S.—2001

	(in Billions of Dollars)
Lost Productivity Costs:	
Alcohol-related illness	\$87,622
Premature death	36,499
Alcohol-related Crime	10,085
Total Lost Productivity	\$134,206
Health Care Costs:	
Alcohol use disorders, treatment, prevention, and support	7,466
Medical consequences of alcohol consumption	18,872
Total Health Care	\$26,338
Other Costs:	
Motor vehicle accidents	\$15,744
Crime	6,328
Fire destruction	1,537
Social welfare administration	484
Total Other	\$24,093
Total Cost of Alcohol Use	\$184,637

Source: NIDA.

**Table 3.** Cost to Society of Nicotine Use in the U.S.—2006

	(in Billions of Dollars)
Direct Health Care and Associated Costs	\$75,000
Lost Productivity Costs	82,000
Total Cost of Nicotine Use	\$157,000

Source: NIDA.

Crack. See Cocaine and Crack.

Crank. See Methamphetamine.

**Craving** Craving is an uncontrollable desire, and, in the case of **addiction** to a substance, it is the principal motivating force responsible for drug-seeking, relapse, and other addictive behavior long past the point when the damage the substance is causing has become apparent.

For centuries, the physiology of craving has puzzled researchers even though its clear role in addiction was evident. In recent years, neurological studies have begun to reveal ways in which craving pathways are established in the **brain**. Dopamine-releasing cells in the mesolimbic reward pathway seem to learn and remember their hypersecretion of dopamine in response to addictive drugs. Called **long-term potentiation**, this cellular memory remains active for some time. Related to long-term potentiation is **behavioral sensitization**, the development of an increased response to addictive stimuli when the synaptic strength between neurons increases. The neurological changes these phenomena cause, scientists believe, result in a major reorganization of the brain that lays down pathways of learning and memory that teach the brain to need, or crave, the substance.

In addition to these findings, scientists are learning more about a deep region of the brain known as the insula, or insular cortex, which has recently been shown to have a major impact on drug-related craving. Studies have demonstrated that in rats addicted to **amphetamines**, deactivation of the insula, roughly a prune-size area near the limbic system, completely eliminated the rats' desire for the drugs. Upon reactivation of the region, the craving returned. Additional studies have shown that in long-term smokers who sustained brain injuries in the area of the insular cortex, their urge for **nicotine** disappeared entirely. Since the insula is partly responsible for monitoring and communicating the organism's needs to the prefrontal cortex where behavioral decisions are made, it is possible that it will prove to be crucial in the development and management of drug craving.

## Further Reading

Santoro, Joseph, DeLetis, Robert, and Bergman, Alfred. Kill the Craving: How to Control the Impulse to Use Drugs and Alcohol. Oakland, CA: New Harbinger, 2001.

**CREB** (cAMP Response Element-Binding) Protein A transcription factor that regulates gene expression, CREB is a protein that plays a major role in the development of tolerance. It dampens the pleasurable effects of drugs of abuse and entices the user to come back for more of the drug to achieve the initial effect. When an individual consumes an addictive drug, the postsynaptic neurons affected by dopamine release a molecule called cyclic AMP (cAMP), which produces CREB. CREB in turn controls the production of dynorphins, which inhibit the dopamine-producing cells of the nucleus accumbens so that the user is unable to experience the desired level of effect. If the user abstains from the drug, the CREB concentrations in the reward pathway tend to diminish within hours or days, and the symptoms of tolerance are reduced. Paradoxically, reverse tolerance, or behavioral sensitization, often takes its place.

**Cross-Addiction and Cross-Tolerance** Substance addicts often have cross-addictions to second or third substances, which can manifest themselves in 3 ways. The user may replace

the original addiction with a second one, use two drugs concurrently even though neither markedly affects the action of the other, or use them to enhance or otherwise mediate the effects of each other. Cross-tolerance occurs when someone tolerant to one drug proves to have **tolerance** to a new and different drug but one that is pharmacologically similar to the first. This can occur particularly between drugs in the same class, such as **nicotine** and caffeine, which are **stimulants**, or between various **hallucinogens**.

In cross-addiction, a user may substitute alcohol for **marijuana**, particularly when the illegality of marijuana prevents the user from getting high. In the second example of cross-addiction, alcohol and nicotine may be cross-addictions that exist concurrently without materially affecting the effect that each has on the user. In the third case, the user may **abuse cocaine** and alcohol at the same time to boost and, in some cases, mediate the effect of the other.

Cross-addictions can be exceedingly dangerous. Not only is each substance toxic on its own, the combination can produce synergistic effects—that is, the combined drugs have an even more powerful effect than the sum of effects one would expect from both drugs added together. Unintended overdoses occur regularly in people who are cross-addicted to various substances, even though the quantity of each substance, used alone, may have been relatively moderate.

Frequently, cross-addictions are referred to as multisubstance addictions or polysubstance addictions, but there are distinctions that should be made. In cross-addiction, one drug usually predominates as the addictive drug; in multisubstance or polysubstance addictions, the individual uses 3 or more drugs together in an addictive pattern, and no single drug predominates.

Cutting Behavior. See Self-Injury, Self-Mutilation.

**Cybersex Addiction** Cybersex represents any sexual activity or encounter that takes place on the Internet. It usually consists of masturbating to **pornography** or communicating with others in chat rooms about sexually explicit subjects. With a large percentage of

Although only a mental health counselor can diagnose the disorder, a cybersex addiction should be suspected if you answer "yes" to several of the following questions.  1. Do you regularly go on the Internet to engage specifically in cybersex?  ☐ Yes ☐ No  2. Do you masturbate when engaged in cybersex activities? ☐ Yes ☐ No  3. Are you preoccupied with using the Internet for cybersex? ☐ Yes ☐ No  4. Have you "graduated" from cybersex to real-life meetings with your cybersex partner(s)? ☐ Yes ☐ No  5. Do your anonymous cybersex "conversations" revolve around your unful-
<ul> <li>□ Yes □ No</li> <li>2. Do you masturbate when engaged in cybersex activities? □ Yes □ No</li> <li>3. Are you preoccupied with using the Internet for cybersex? □ Yes □ No</li> <li>4. Have you "graduated" from cybersex to real-life meetings with your cybersex partner(s)? □ Yes □ No</li> </ul>
<ul> <li>3. Are you preoccupied with using the Internet for cybersex? □ Yes □ No</li> <li>4. Have you "graduated" from cybersex to real-life meetings with your cybersex partner(s)? □ Yes □ No</li> </ul>
4. Have you "graduated" from cybersex to real-life meetings with your cybersex partner(s)? □ Yes □ No
cybersex partner(s)? $\square$ Yes $\square$ No
5. Do your anonymous cybersex "conversations" revolve around your unful-
filled sexual fantasies? □ Yes □ No
6. Do you look to cybersex for arousal and orgasm? ☐ Yes ☐ No
7. Are you ashamed of your cybersex activities? ☐ Yes ☐ No
8. Does cybersex replace real-life interactions with your sexual partner?
□ Yes □ No

Internet viewing estimated to be of a sexual nature, it is a widespread practice. As technology has become more sophisticated, electronic cameras attached to the computer have allowed users to have face-to-face, real-time interaction. Some set up personal meetings or engage in online affairs, often disguising their true identity in order to indulge unusual sexual fantasies they would never act on in their real lives.

Cybersex can be a positive sexual outlet for many, such as married people separated by geography, homebound or excessively shy people unable to establish relationships outside their homes, or people with sexually transmitted diseases who must avoid intimate contact with others. However, there are sinister aspects to cybersex, such as predators roaming the Internet and targeting children or other vulnerable people. There is also a social cost—many feel that engaging in anonymous cybersex is an unfaithful act that betrays real-life relationships.

When sexual activities in cyberspace occur to the exclusion of normal interactions, are used on a regular basis to affect mood and produce a high, interfere with personal or academic responsibilities and relationships, and continue in spite of negative consequences or efforts to curtail the activity, they may be said to represent a **sexual addiction** (or cybersex addiction) in need of **treatment**.

See also Pornography Addiction.

## Further Reading

American Psychiatric Association. *Diagnostic and Statistical Manual of Mental Disorders*, 4th Edition, Text Revision. Washington, DC: American Psychiatric Association, 2000.

Carnes, Patrick, Griffin, Elizabeth, and Delmonico, David. In the Shadows of the Net: Breaking Free of Compulsive Online Sexual Behavior. Center City, MN: Hazelden Foundation, 2001.

Grant, Jon E., and Kim, S. W. Stop Me Because I Can't Stop Myself: Taking Control of Impulsive Behavior. New York: McGraw-Hill, 2003.

Darvon and Darvocet. See Dextropropoxyphene.

Date-Rape Drugs. See Predatory Drugs.

**Decriminalization** There is considerable support for decriminalizing some if not all illegal drugs. Decriminalizing means reducing penalties to such a degree that few people suffer severe legal consequences as a result of drug possession or use; this is different from legalization, which would erase penalties. Even many law enforcement officials support decriminalization for several reasons: "victimless" drug users would no longer crowd the judicial and prison systems; an international predatory network of drug traffickers could be dismantled; drug quality and dosages could be standardized, making them safer; and society, by focusing its resources on rehabilitation, could find more effective ways of reducing or eliminating drug **abuse**. One of the most compelling reasons to decriminalize drugs is that prohibiting them simply does not work. Despite the hundreds of billions of dollars spent on law enforcement efforts, demand for drugs of abuse is staggeringly high, especially in the United States, Europe, and the Far East.

The opponents of decriminalization dispute this approach and insist that decriminalization would be perceived as encouraging drug use and lead to an epidemic of **addiction**. However, since the terrorism attacks of September 11, 2001, these sentiments may be changing. Many suggest that since drug manufacture, distribution, and sale, especially that originating from Afghanistan's **opium** industry, is proving so profitable for terrorists, it makes sense to decriminalize the opium trade in order to destroy underground networks that funnel money to terrorist organizations.

See also War on Drugs.

## Further Reading

Fisher, Gary L. Rethinking Our War on Drugs: Candid Talk about Controversial Issues. Westport, CT: Praeger, 2006.

**Delta FosB** Delta FosB is a transcription factor, a protein that helps regulate gene expression. It plays a significant role in **addiction** because it causes the brain's neurons to react

more strongly to the presence of an addictive drug. By accumulating in the nucleus accumbens of a chronic drug user, its effect remains active for weeks or months and thus helps foster the **behavioral sensitization** seen in the neurons of an addicted **brain**.

That these neurons continue to manifest sensitization long after drug use has stopped and delta FosB levels have returned to normal has puzzled researchers for some time. One theory holds that, because certain addictive drugs trigger the development of new dendritic spines on postsynaptic neurons, the cells are structurally more receptive to signaling and therefore overreact to drug-related stimuli. In recovering addicts, this reaction may be manifested, at least to some degree, in long-term **craving** and a lifelong vulnerability to readdiction.

In studies with mice, researchers made the fascinating discovery that nondrug rewards such as certain repetitive activities could increase delta FosB in a rodent's nucleus accumbens, raising the intriguing possibility that the protein may play as fundamental a role in the development of addictive behaviors as it seems to play in drug addiction.

## Delta-9-Tetrahydrocannabinol. See Cannabis.

Demerol. See Meperidine.

Dendrite. See Brain and Addiction.

**Denial** Regarded as one of the characteristic symptoms of **addiction**, denial is an addict's inability or refusal to recognize his or her addiction for what it is. It is a largely unconscious defense mechanism that evolves gradually and can take several forms. Addicts may blame other people or events for their behavior, or they may make excuses to downplay its seriousness. Often, they minimize their symptoms, even to themselves, and avoid admitting the degree of their eagerness to use again or the severity of their **withdrawal** symptoms until their distress is so extreme it can no longer be ignored. Eventually, desperate to find solutions to their problems in external factors so they do not have to face the real issue, they resort to drastic measures such as moving to new areas of the country—the so-called geographic cure—where they somehow convince themselves "things will be different."

Because addiction causes neurological dysfunction that distorts thinking and judgment, most scientists believe that denial is a symptom of this dysregulation. Some neurological studies have shown that denial correlates with impaired "executive function"—a collection of higher thought processes that occur in the prefrontal cortex. If there is a possibility that the drug might be withdrawn, the **brain**, whose survival is now threatened because it has learned it needs the substance, finds ways to deny that the drug or drug use is a problem and allows the addict to keep the habit alive.

## Depade. See Addiction Medications.

**Dependence** The use of the word "dependence" in referring to drug **abuse** or **addiction** has caused a great deal of confusion for the public and the professionals who assess and treat drug abuse. Many people use dependence and addiction interchangeably while others insist there are significant differences that should be maintained. Some of the confusion has been caused by the well-intended efforts of the American Psychiatric Association (APA).

In 1987, when the APA was about to issue the 3rd edition of its *Diagnostic and Statistical Manual III (DSM-III)*, the classic reference used in diagnosing **mental disorders**, the APA

substituted the term "dependence" for "addiction" to remove the stigma associated with the latter term and replace it with one that more accurately reflected the medical and neurological implications of chemical dependence. Carried over into the next edition, *DSM-IV-TR*, the revision began to draw comment from those who noted that traditional definitions of addiction and dependence, while similar, are different in one crucial respect: dependence does not normally refer to the loss of control that is a hallmark of addiction. Moreover, groups such as the American Society of Addiction Medicine, the American Association of Addiction Psychiatrists, and the journals *Addiction* and the *American Journal on Addictions*, have successfully used addiction for decades. A significant number of other experts, however, currently insist that addiction is a vague, clinically inaccurate term that does not properly distinguish between the medical disease that true addiction represents and abusive overindulgence in drugs or other substances. They believe that the term "dependence" remains appropriate, especially if a clear distinction is made between chemical dependence and physical dependence.

Chemical dependence is true addiction, what neuroscientists agree is a pathological condition in which **brain** function is disrupted and compromised to such an extent the addict is unable to control his or her drug-seeking and drug-using behavior. **Heroin** and **tobacco** addictions are good examples. Physical dependence refers to the body's adaptation to certain drugs; if these drugs are suddenly withdrawn, the individual may suffer some discomfort or even certain types of **withdrawal** symptoms, but at no time can the person be said to have lost control over the drug use or behavior. Antidepressants or certain beta-blockers used to control high blood pressure are examples of drugs that can cause physical dependence.

Physical dependence is similar to **pseudoaddiction**, a condition in which a patient in acute pain demands more of a pain-relieving drug. It is not a chemical dependency, nor does it necessarily occur in a patient with a history of drug addiction. It resembles true addiction in many ways: the patient displays increasing **tolerance** to the substance—known as pseudotolerance—and engages in drug-seeking behavior, sometimes furtively or through dishonest measures. What distinguishes pseudoaddiction from true addiction is that when the source of the pain is removed, the desire or need for the drug disappears as well. There is considerable evidence that the pain does not have to be of physical origin for pseudoaddiction to occur. Many Vietnam War veterans who used heroin to ease their psychic distress while they were in Asia were able to renounce heroin use relatively easily once they returned home.

The debate among medical professionals and addictions experts whether to use dependence versus addiction continues. Although it is not yet certain which term the APA will choose to use in the next edition of the *DSM*, there are strong indications it will revert to addiction.

#### Further Reading

American Psychiatric Association. *Diagnostic and Statistical Manual of Mental Disorders*, 4th Edition, Text Revision. Washington, DC: American Psychiatric Association, 2000.

Erickson, Carlton K. The Science of Addiction: From Neurobiology to Treatment. New York: Norton, 2007.

Hoffman, John, and Froemke, Susan, eds. Addiction: Why Can't They Just Stop? New York: Rodale, 2007.

## Dependence Liability. See Addiction Liability.

**Depressants** By suppressing activity in the central nervous system, depressants such as alcohol, sedatives, and tranquilizers help alleviate anxiety, induce sleep, and reduce stress. They work by triggering the release of gamma aminobutyric acid (GABA), an inhibitory

Substance/Drug	Intoxicating Effects	Potential Health Consequences
Depressants Alcohol Barbiturates Benzodiazepines Flunitrazepam GHB Meprobamate	Slurred speech, drowsiness, mild intoxication, lowered inhibitions, poor concentration	Fatigue, confusion, dizziness, irritability impaired memory and judgement, respiratory arrest, seizures, coma, death
Methaqualone		Source: NIDA, DE

Depressants Chart

**neurotransmitter** that, among its other effects, produces a sense of calm and lowers respiration rate. Of the hundreds of drugs that fall into the category of depressants, **alcohol** is the most widely used and abused. It is almost universally available and accessible, and although many believe it is a **stimulant** because of the levity and euphoria it initially produces, chemically it is a depressant that in large doses can dangerously suppress breathing and other vital functions. Two club drugs, **gamma hydroxybutyric acid** (GHB) and **flunitrazepam** (Rohypnol), are depressants that are sometimes categorized as **hallucinogens**. The major depressants that are subject to **abuse** are alcohol, **barbiturates** (sedative-hypnotic drugs), **benzodiazepines** (tranquilizers), **chloral hydrate**, flunitrazepam, GHB, glutethimide, **meprobamate**, methaqualone, and paraldehyde. Methaqualone was often used during the 1960s and 1970s by college students who referred to capsules containing the drug as 'Ludes, but pharmaceutical companies stopped marketing the drug in 1984.

The sudden discontinuation of depressants, such as during detoxification from **alcoholism** or barbiturate **addiction**, can lead to seizures as the **brain** tries to rebound and rebalance neurochemical levels disrupted by use of the depressants. For this reason, anyone withdrawing from abuse of depressants, especially more than one, would be advised to consult with a medical professional first.

See also Drug Classes; Appendix B.

## Further Reading

Califano, Joseph A., Jr. *High Society: How Substance Abuse Ravages America and What to Do About It.* New York: Perseus Books, 2007.

Hoffman, John, and Froemke, Susan, eds. Addiction: Why Can't They Just Stop? New York: Rodale, 2007.Home Box Office (HBO). In partnership with the Robert Wood Johnson Foundation, the National Institute on Drug Abuse, and the National Institute on Alcohol Abuse and Alcoholism. Addiction: Why Can't They Just Stop? Documentary. March 2007.

Ketcham, Katherine, and Pace, Nicholas A. *Teens Under the Influence: The Truth About Kids, Alcohol, and Other Drugs.* New York: Ballantine Books, 2003.

- U.S. Department of Health and Human Services, National Institute on Drug Abuse (NIDA), June 2007. Retrieved from http://www.nida.gov
- U.S. Department of Health and Human Services, Substance Abuse and Mental Health Services Administration (SAMHSA), August 2007. Retrieved from http://www.samhsa.gov
- U.S. Department of Justice, Drug Enforcement Administration (DEA), March 2008. Retrieved from http://www.usdoj.gov/dea

**Designer Drugs** At one time, when drugs were regulated by their molecular makeup, manufacturers and others who wanted to avoid legal penalties by trafficking in illegal

drugs would change the molecular structure of the drugs—they redesigned them. The newly designed drug had a similar effect on users, but since its content differed from that of the original, it was legal. **Ecstasy** is an example of a designer drug that was manufactured during the 1980s.

Known by scientists as analogs, designer drugs became very popular during the 1970s and 1980s as worldwide consumption of mind-altering drugs increased and distributors and users sought ways to avoid the legal consequences of their use. To counter this trend, new laws were introduced that regulated these drugs based on their effect on a user rather than on molecular content. Under amendments to the Controlled Substances Act in 1986, designer drugs and the chemicals that were used in their manufacture became subject to new regulations.

In response, some Internet retail distributors have begun advertising newly synthesized addictive drugs as research chemicals. Of uncertain quality and potentially deadly, these chemicals have frequently been labeled with confusing names and other terminology meant to disguise their true composition and confound legal authorities who attempt to regulate them. Because the sources of these chemicals—and the chemicals themselves—are suspect, they are highly dangerous, and their use in the manufacture of designer drugs has had sometimes tragic results.

## Further Reading

Kuhn, Cynthia, et al. Buzzed: The Straight Facts About the Most Used and Abused Drugs From Alcohol to Ecstasy. New York: Norton, 2008.

**DET.** See Psilocybin and Psilocin.

**Dexedrine.** See Dextroamphetamine.

**Dextroamphetamine** (**Dexedrine**) Dextroamphetamine is a highly addictive **amphetamine** that was used primarily in inhalers to treat colds until the 1930s when its value as a **stimulant** surfaced. Now a Schedule II drug under the Controlled Substances Act, dextroamphetamine is the active stimulant in modern drugs used in the **treatment** of the sleeping disorder known as narcolepsy, attention-deficit disorders, obesity, and certain cases of depression.

Like other amphetamines, dextroamphetamine has a high potential for **abuse**. It must be prescribed cautiously because **tolerance** to the drug builds quickly. In moderate use it can produce nervousness, irritability and insomnia. In prolonged or excessive use, it can lead to cardiac irregularities, high blood pressure, aggression, and paranoia. Because stimulants like dextroamphetamine are associated with alertness and increased activity, many find it puzzling that it is an active ingredient in Adderall, a drug frequently prescribed to treat attention-deficit hyperactivity disorder (ADHD) whose symptoms include an inability to sit still for extended periods of time. This seeming paradox is explained by the unique combination of effects that Adderall's drug formulation has on the complex interplay of dopamine and other **neurotransmitters** in the **brain**.

# Further Reading

Califano, Joseph A., Jr. *High Society: How Substance Abuse Ravages America and What to Do About It.* New York: Perseus Books, 2007.

- Hoffman, John, and Froemke, Susan, eds. *Addiction: Why Can't They Just Stop?* New York: Rodale, 2007.
- Home Box Office (HBO). In partnership with the Robert Wood Johnson Foundation, the National Institute on Drug Abuse, and the National Institute on Alcohol Abuse and Alcoholism. *Addiction: Why Can't They Just Stop?* Documentary. March 2007.
- Ketcham, Katherine, and Pace, Nicholas A. *Teens Under the Influence: The Truth About Kids, Alcohol, and Other Drugs.* New York: Ballantine Books, 2003.
- U.S. Department of Health and Human Services, National Institute on Drug Abuse (NIDA), June 2007. Retrieved from http://www.nida.gov
- U.S. Department of Health and Human Services, Substance Abuse and Mental Health Services Administration (SAMHSA), August 2007. Retrieved from http://www.samhsa.gov
- U.S. Department of Justice, Drug Enforcement Administration (DEA), March 2008. Retrieved from http://www.usdoj.gov/dea

**Dextromethorphan (DXM)** At high doses—more than 360 milligrams—the cough suppressant dextromethorphan (DXM) is a dissociative **hallucinogen** similar to **phencyclidine (PCP)** and **ketamine**. Since it can be obtained over the counter in gel cap, capsule, liquid, and tablet form, it is easily abused. Like other drugs in this class, high doses or excessive use can lead to serious consequences such as irregular heartbeat, high blood pressure, seizures, brain damage, or coma and death. It also raises the body temperature, so that individuals who consume it and engage in energetic physical activity are at risk for the dangerously high fever known as hyperthermia, which is life-threatening.

Dextromethorphan has not been scheduled under the Controlled Substances Act. The drug may be known on the street as Dex, DM, Drex, Robo, Rojo, Skittles, Triple C, or Velver.

## Further Reading

- Califano, Joseph A., Jr. *High Society: How Substance Abuse Ravages America and What to Do About It.* New York: Perseus Books, 2007.
- Hoffman, John, and Froemke, Susan, eds. Addiction: Why Can't They Just Stop? New York: Rodale, 2007.
- Home Box Office (HBO). In partnership with the Robert Wood Johnson Foundation, the National Institute on Drug Abuse, and the National Institute on Alcohol Abuse and Alcoholism. *Addiction: Why Can't They Just Stop?* Documentary. March 2007.
- Ketcham, Katherine, and Pace, Nicholas A. *Teens Under the Influence: The Truth About Kids, Alcohol, and Other Drugs.* New York: Ballantine Books, 2003.
- U.S. Department of Health and Human Services, National Institute on Drug Abuse (NIDA), June 2007. Retrieved from http://www.nida.gov
- U.S. Department of Health and Human Services, National Institute on Drug Abuse. Research Report Series: Hallucinogens and Dissociative Drugs. NIH Publication No. 01-4209, March 2001.
- U.S. Department of Health and Human Services, Substance Abuse and Mental Health Services Administration (SAMHSA), August 2007. Retrieved from http://www.samhsa.gov
- U.S. Department of Justice, Drug Enforcement Administration (DEA), March 2008. Retrieved from http://www.usdoj.gov/dea

**Dextropropoxyphene** (**Darvon and Darvocet**) More widely known as Darvon, the opiate dextropropoxyphene (propoxyphene) is a close relative of **methadone** and is used for the relief of moderate pain. Preparations containing the drug, listed on Schedule IV of the Controlled Substances Act, are available by prescription only.

Introduced in the 1950s, dextropropoxyphene was routinely prescribed as an effective pain reliever with a low **addiction liability**. However, by the 1970s it had become obvious that the drug was not only addictive but, according to the American Medical Association, might even be less effective at relieving pain than simple aspirin. In the meantime, reports of its toxicity, especially to the heart, dissuaded many physicians from prescribing it. By then, however, many users had been abusing the drug, had become addicted, or had overdosed in an effort to achieve the desired analgesic effect. Given its serious side effects, dextropropoxyphene has become a less frequently prescribed medication, particularly once statistics showed it to be among the drugs most frequently associated with drug-abuse fatalities.

## Further Reading

Califano, Joseph A., Jr. *High Society: How Substance Abuse Ravages America and What to Do About It.* New York: Perseus Books, 2007.

Hoffman, John, and Froemke, Susan, eds. Addiction: Why Can't They Just Stop? New York: Rodale, 2007.

Home Box Office (HBO). In partnership with the Robert Wood Johnson Foundation, the National Institute on Drug Abuse, and the National Institute on Alcohol Abuse and Alcoholism. *Addiction: Why Can't They Just Stop?* Documentary. March 2007.

Ketcham, Katherine, and Pace, Nicholas A. *Teens Under the Influence: The Truth About Kids, Alcohol, and Other Drugs.* New York: Ballantine Books, 2003.

U.S. Department of Health and Human Services, National Institute on Drug Abuse (NIDA), June 2007. Retrieved from http://www.nida.gov

U.S. Department of Health and Human Services, Substance Abuse and Mental Health Services Administration (SAMHSA), August 2007. Retrieved from http://www.samhsa.gov

U.S. Department of Justice, Drug Enforcement Administration (DEA), March 2008. Retrieved from http://www.usdoj.gov/dea

**Diagnostic and Statistical Manual of Mental Disorders** Published by the American Psychiatric Association (APA), the *Diagnostic and Statistical Manual (DSM)* is the authoritative reference used among mental health professionals in the United States and elsewhere to identify and diagnose **mental disorders** based on their characteristic features. Like the World Health Organization's *International Classification of Diseases (ICD)* reference used around the world, the *DSM* is a valuable tool that helps ensure diagnostic precision and clarity, and it simplifies communications among the medical community, insurers, and others.

In the 1950s, the 1st edition of the *DSM* classified alcohol and drug **abuse** under Sociopathic Personality Disturbances; the 3rd edition in the 1980s was the first to distinguish abuse from **dependence**—the term it substituted for **addiction**—by stating that **tolerance** and **withdrawal** were distinguishing features of the latter. Later, the APA added the adjective "compulsive" to describe behavior associated with drug dependence. In the upcoming 5th edition scheduled for publication in 2011 or 2012, there is a good likelihood addiction will be substituted for dependence because terminology surrounding the use of chemical versus physical dependence—and even the exact meaning of dependence—has caused a great deal of confusion.

# Further Reading

American Psychiatric Association. *Diagnostic and Statistical Manual of Mental Disorders*, 4th Edition, Text Revision. Washington, DC: American Psychiatric Association, 2000.

Didrex. See Stimulants.

Diethylpropion. See Stimulants.

**Diethyltryptamine (DET).** See Psilocybin and Psilocin.

Dimethyltryptamine (DMT). See Psilocybin and Psilocin.

Dip. See Smokeless Tobacco.

**Disease Model of Addiction** The disease model of addiction, which evolved out of a broadening understanding of neuroscience and the dynamics of **addiction**, has come to define an entire philosophy surrounding how our culture addresses the problems that addiction poses to society. This model identifies public health issues associated with addiction and seeks to define the infrastructure needed to carry out **treatment**, works to remove the stigma of addiction to increase the motivation of addicts and others to confront their disease, and clarifies the diagnostic, prognostic, and therapeutic boundaries of the various forms of the disorder.

The model embraces the view of addiction as a medical illness arising out of pathological **brain** disease that has a progressive course and characteristic symptoms. Treatment approaches are based on the 12-step model that originated with **Alcoholics Anonymous** and were later formalized to become the **Minnesota model** that, among other principles, espouses total abstinence and belief that an addict is powerless over his or her disease. The model counters those who say addiction is a choice by citing the biological components of the disease. They argue that characteristic genetic susceptibilities seen in most addicts are no different from similar vulnerabilities that give rise to other medical diseases. Finally, they argue that neurological changes seen in the brain-imaging studies of addicted individuals prove the pathology that spells disease.

Critics of the disease model reject this philosophy, saying that calling aberrant behavior a disease does not make it so—it simply allows an addict to avoid responsibility for his or her behavior and misdirects public resources. They dispute the claim that addiction follows a predictable and progressive course and cite examples of addicts who underwent spontaneous remissions with no treatment. They insist addicts can learn to control their actions with cognitive behavioral therapies and other techniques, and argue that the reason that treatments based on the Minnesota model are touted as being the best is that recovering former addicts who are graduates of **12-step programs** are the treatment counselors promoting the therapy. Critics believe that addicts offered adequate behavioral therapy can learn to use drugs moderately, and that 12-step programs are similar to religious cults that serve only to substitute one type of **dependence** for another. In addressing the question of genetic susceptibility, these same critics claim that behavior, not inheritance, determines whether drug abusers will become addicts, and that the neurological changes seen in addicted brains are the result, not the cause, of their drug-using behavior.

Although 12-step programs and the Minnesota model continue to prevail as recommended treatment approaches, a consensus is taking shape that consolidates the two views. It acknowledges the need for a broadly inclusive approach to treatment that includes personal behavior management, addresses co-occurring mental illnesses, considers relevant socioeconomic issues, and permits greater access to a variety of therapeutic resources.

## Further Reading

Erickson, Carlton K. The Science of Addiction: From Neurobiology to Treatment. New York: Norton, 2007.

Halpern, John H.. Addiction Is a Disease. Psychiatric Times October 2002: 19(10), 54-55.

Schaler, Jeffrey A. Addiction Is a Choice. Psychiatric Times October 2002: 19(10), 54, 62.

Vaillant, George. The Natural History of Alcoholism Revisited. Cambridge, MA: Harvard University Press, 1995.

White, William. A Disease Concept for the 21st Century. *AddictionInfo.com*. June 2007. Retrieved from http://www.addictioninfo.org/articles/1051/1/

A-Disease-Concept-for-the-21st-Century/Page1.html

White, William. Addiction as a Disease: Birth of a Concept. *Counselor Magazine* October 2000: 1(1), 46–51, 73.

White, William. The Rebirth of the Disease Concept of Alcoholism in the 20th Century. Counselor Magazine December 2000: 1(2), 62–66.

White, William. Addiction Disease Concept: Advocates and Critics. *Counselor Magazine* February 2001, 2(1), 42–46.

Disulfiram. See Addiction Medications.

DMT. See Psilocybin and Psilocin.

Dopamine. See Neurotransmitters.

**Drug Administration** In terms of drug use, administration is the method by which a drug is introduced into the body, and it powerfully affects how the **brain** and the rest of the body respond to the substance. Injecting, smoking, or snorting drugs produces the fastest, most intense effect because a relatively large amount of the substance is delivered quickly to the brain. This method is also more likely to result in toxicity and possibly even fatal overdose because the addict can easily ingest too much, too fast.

Because drinking or eating the substance produces a milder effect, some addicts, seeking a quick rush or "flash," crush and snort pills that are meant to be taken orally. Such users are highly susceptible to **addiction**, as are the addicts who dissolve the tablets and inject the mixture. In addition to overdose, risks include the possibility that injecting the substance will propel insoluble fillers into the bloodstream that can result in damage to the cardiovascular system, lungs, and eyes.

Snorting and injecting drugs quickly leads to prolonged episodes of bingeing that can continue for days until delirium, psychotic behavior, or the lack of drugs forces the user to crash, a **withdrawal** period of deep depression, anxiety, **craving**, and extreme exhaustion. So great is the euphoric burst from smoked, snorted, or injected **stimulants** like crack **cocaine** that the user ignores tremors, dizziness, chest pains, vomiting, paranoia, agitation, panic, and aggression that can accompany binges. If stimulants are combined with antidepressants or cold medications containing decongestants, the user may have a lifethreatening reaction to the compound effect of the drugs.

An additional danger associated with injecting drugs is that contaminated needles can transmit HIV infection and other serious diseases such as malaria, tetanus, or deadly bacterial infections, and could also lead to life-threatening blood poisoning.

**Drug Classes** The federal **Controlled Substances Act (CSA)** groups all drugs with the potential for **abuse** into 5 classes that are regulated by federal law to control their manufacture

Euphoria, relaxed inhibitions, increased appetite, reduced anxiety, feelings of well-being  Slurred speech, drowsiness, mild intoxication, lowered inhibitions, poor concentration	Cough, frequent respiratory infections impaired memory and learning, decreased motivation, anxiety, panic attacks, psychosis  Fatigue, confusion, dizziness, irritability, impaired memory and judgement, respiratory arrest,
intoxication, lowered inhibitions,	irritability, impaired memory and
	seizures, coma, death
Altered states of perception, feeling, time and distance, nausea, hallucinations, heightened senses	Flashbacks, sleeplessness, persistent mental disorders, paranoia, cardiac arrest
Stimulation, loss of inhibition, drunken behavior	Unconsciousness, weight loss, depression, memory impairment, cardiovascular and nervous system damage, death
Euphoria, drowsiness, sense of well-being	Nausea, constipation, vomiting, confusion, respiratory arrest, convulsions, coma, death
Increased alertness, euphoria, excitation, feelings of exhilaration and mental alertness, aggression, violence, mild hallucinogenic effects	Rapid or irregular heartbeat, heart failure, insomnia, loss of coordination, anxiousness, delirium, panic, paranoia, psychosis, stroke, renal failure
t F	ime and distance, nausea, nallucinations, heightened senses  Stimulation, loss of inhibition, drunken behavior  Euphoria, drowsiness, sense of well-being  Increased alertness, euphoria, excitation, feelings of exhilaration and mental alertness, aggression,

Commonly Abused Drugs: Drug Classes

and distribution. How they are placed into each class, or Schedule, depends on their chemical composition, medical application, safety, and addictive potential. The groups of drugs subject to regulation include **anabolic steroids**, **depressants**, **hallucinogens** (including *Cannabis*), **opiates** (narcotics), and **stimulants**. **Inhalants** are not included in the CSA classifications because they cannot be held to the same regulatory standards.

Because many drugs produce symptoms characteristic of more than 1 of these 5 classes, there has been some confusion about this system of categorizing drugs. In terms of their effect on the body, opiates may be grouped under depressants instead of being set off in a category of their own; alcohol or *Cannabis* (marijuana and hashish) are often placed in separate categories instead of being listed, respectively, under depressants or hallucinogens; cocaine is treated as an opiate within the CSA system even though it does not bind to opiate receptors and does not produce morphine-like effects; and the so-called date-rape drugs

Rohypnol and GHB, considered hallucinogens, are technically depressants. To address these overlaps and resolve any confusion, many experts categorize drugs into 7 groups: anabolic steroids, *Cannabis*, depressants (including alcohol), hallucinogens, inhalants, opiates (narcotics), and stimulants.

## **Drug Classes: Seven Groups of Commonly Abused Drugs**

## Anabolic Steroids

- Boldenone undecylenate (Equipoise)
- Fluoxymesterone
- Methandriol
- Methandrostenolone (Dianabol)
- Methenolone
- Methyltestosterone
- Nandrolone decanoate (Deca-Durabolin)
- Nandrolone phenpropionate (Durabolin)
- Oxandrolone (Oxandrin)
- Oxymetholone (Anadrol)
- Stanozolol (Winstrol)
- Sten
- Sustanon
- Testosterone cypionate (Depo-Testosterone)
- Trenbolone

## Cannabis

- Hashish
- Hashish Oil
- Marijuana

## Depressants

- Alcohol
- Barbiturates
- Benzodiazepines
- Chloral hydrate
- Flunitrazepam
- Gamma Hydroxybutyric Acid (GHB)
- Glutethimide
- Meprobamate
- Methaqualone
- Paraldehyde
- Rohypnol

## Hallucinogens

- Dextromethorphan
- Ecstasy

- Flunitrazepam (See Depressants)
- Gamma Hydroxybutyric Acid (See Depressants)
- Ibogaine
- Ketamine
- Lysergic acid diethylamide (LSD)
- Mescaline
- Phencyclidine (PCP) and similar compounds
- Psilocybin, Psilocin, other tryptamines

### Inhalants

- Gases such as those found in aerosols and dispensers (whippets), lighters, and propane tanks; refrigerants; and ether, nitrous oxide, or chloroform that are used in medical settings.
- Volatile solvents, which are regular- or industrial-strength products that contain solvents; these include gasoline, glue, felt-tip markers, paint thinners, degreasers, and dry-cleaning fluids.
- Aerosols, which are widely available in most households, include hair spray, vegetable sprays, spray paint, and similar products.
- Nitrites fall into two categories: organic, such as butyl or amyl nitrites ("poppers"), and volatile, such as those found in bottles featuring products such as leather cleaner, room odorizer, or liquid aroma.

# **Opiates**

- Buprenorphine
- Butorphanol
- Codeine (derived from opium)
- Dextropropoxyphene
- Fentanyl
- Heroin
- Hydrocodone
- Hydromorphone
- LAAM
- Meperidine
- Methadone
- Morphine
- Opium
- Oxycodone
- Oxymorphone
- Pentazocine
- Thebaine
- Tramadol

#### Stimulants

- Amphetamines
- Ephedrine
- Pseudoephedrine

- Caffeine
- Cocaine and Crack
- Dextroamphetamine
- Khat
- Methamphetamine
- Methcathinone
- Methylphenidate
- Nicotine

## Further Reading

Califano, Joseph A., Jr. *High Society: How Substance Abuse Ravages America and What to Do About It.* New York: Perseus Books, 2007.

Hoffman, John, and Froemke, Susan, eds. *Addiction: Why Can't They Just Stop?* New York: Rodale, 2007.

Home Box Office (HBO). In partnership with the Robert Wood Johnson Foundation, the National Institute on Drug Abuse, and the National Institute on Alcohol Abuse and Alcoholism. Addiction: Why Can't They Just Stop? Documentary. March 2007.

U.S. Department of Health and Human Services, National Institute on Drug Abuse (NIDA), June 2007. Retrieved from http://www.nida.gov

U.S. Department of Health and Human Services, Substance Abuse and Mental Health Services Administration (SAMHSA), August 2007. Retrieved from http://www.samhsa.gov

U.S. Department of Justice, Drug Enforcement Administration (DEA), March 2008. Retrieved from http://www.usdoj.gov/dea

**Drug Interactions** The interactions of 2 or more drugs in the body can be dangerous; even those that are predictable in most people can affect others quite differently. Drug interactions might be antagonistic, in which one substance partially or wholly blocks the effect of the other; agonistic, in which one substance boosts the activity of the other; additive, in which the effect on the body is the sum of both agents; or synergistic, in which the action of one drug on the other produces a combined effect greater than the additive effect. Alcohol combined with other drugs frequently produces synergistic effects, sometimes with lethal results.

It is difficult if not impossible to know why some people are more sensitive to the effects of drugs or how to predict which combinations might be more dangerous for them. During the 1970s, an otherwise healthy young woman named Karen Ann Quinlan, who had been dieting for 2 or 3 days but was of normal weight, combined a few alcoholic drinks with a tranquilizer, a mix that millions of people take regularly without demonstrably ill effects. She collapsed, and the drugs—both of which were **depressants** that suppressed respiration—caused her to stop breathing. She suffered **brain** damage, lapsing into a coma and a vegetative state. She was finally permitted to die 10 years later without ever regaining consciousness. Another case is that of Heath Ledger, a promising young actor who died suddenly in 2008 from a combination of **prescription drugs**. Although his postmortem toxicology report showed several legal drugs in his system, there was reason to believe they had been consumed over a period of days rather than all at once. Nevertheless, for him, it was a deadly mix.

Most physicians do not have the time to advise each patient about potential interactions. To protect themselves, patients should consider having their prescriptions filled at the same pharmacy, one with a computerized system that can detect potential conflicts;

others may wish to research reputable Internet sites to investigate the potential risks of combining different drugs.

**Drug Nomenclature** Whether addictive or used in the **treatment** of **addiction**, most drugs have two names, generic and trade. The generic name represents the permanent, simplified name given to its molecular composition. The trade name, which identifies it as proprietary, or exclusive, is given by the pharmaceutical company that manufactures or markets the drug. When the patent expires, other companies may compound the generic drug into their own trade-named versions. Although the active ingredients may be identical, different formulations of trade-named drugs might have different therapeutic effects based in part on inactive ingredients and the dosage regimen. For example, even though the therapeutic compound in both is the same, one company's tablet taken twice a day might have slightly different effects from another company's sustained-release capsule taken once a day.

See also Appendix B.

### Drug Nomenclature: Generic and Trade Names

The following are generic and trade names of both addictive drugs and therapeutic drugs used to treat addiction. For more complete lists of generic and trade names, see Appendix B.

# Addictive Drugs, Alphabetically by Generic Names Generic Names Trade Names

Dextroamphetamine	Dexedrine	
Diazepam	Valium	
Ethchlorvynol	Placidyl	
Flunitrazepam	Rohypnol	
Oxycodone	OxyContin, Percocet, Percodan	
Sage	Salvinorin A	
Zolpidem	Ambien	

# Addictive Drugs, Alphabetically by Trade Names Trade Names Generic Names

Ambien	Zolpidem
Dexedrine	Dextroamphetamine
OxyContin	Oxycodone
Percocet	Oxycodone
Percodan	Oxycodone
Placidyl	Ethchlorvynol
Rohypnol	Flunitrazepam
Salvinorin A	Sage
Valium	Diazepam
	*

# Therapeutic Drugs, Alphabetically by Generic Names Generic Names Trade Names

Bupropion	Wellbutrin, Zyban
Citalopram	Celexa

Escitalopram oxalate	Lexapro
Fluoxetine	Prozac

Naltrexone Depade, ReVia, Vivitrol

Nicotine polacrilex Nicorette
Sertraline Zoloft
Varenicline Chantix
Venlafaxine Effexor

Celeva

# Therapeutic Drugs, Alphabetically by Trade Names Trade Names Generic Names

CCICAG	Citalopiani
Chantix	Varenicline
Depade	Naltrexone
Effexor	Venlafaxine
Lexapro	Escitalopram oxalate
Nicorette	Nicotine polacrilex
Prozac	Fluoxetine
ReVia	Naltrexone
Vivitrol	Naltrexone
Wellbutrin	Bupropion
Zoloft	Sertraline
Zvban	Bupropion

Citalopram

**Drug Screening/Testing** Some schools, private-sector employers, and the federal government test students or employees for drug use. Many schools have begun to carry out random drug testing for those who participate in extracurricular activities, and they test other students if there is reasonable suspicion or cause to believe they are using drugs. Private companies may want to screen employees for drug panels—a range of predetermined drugs—based on their own internal standards.

Federally regulated drug testing was instituted decades ago to determine whether federal employees and others performing services for the U.S. government were current or former users. Five drug groups were singled out at that time for testing: **amphetamines**, cannabinoids, **cocaine**, **opiates**, and PCP. Because these groups of drugs were defined decades ago, some tests cannot detect synthetic substitutes like **oxycodone**; however, most drug-testing facilities have introduced updated laboratory procedures that allow them to do so. Nevertheless, some newer steroids can evade detection.

#### Drug Screening/Testing: FAQs about Drug Testing in Schools

## 1. What is drug testing?

Some schools, hospitals, or places of employment screen for drugs as a means of pre-employment testing, random testing, reasonable suspicion/cause testing, post-accident testing, return-to-duty testing, and follow-up testing. This usually involves collecting urine samples to check for drugs such as marijuana, cocaine, amphetamines, PCP, and opiates.

There are some schools that have initiated random drug testing and/or reasonable suspicion/cause testing. During random testing, schools select one or more students to undergo the test. Currently, random drug testing

can only be conducted on students who participate in competitive extracurricular activities. Reasonable suspicion/cause testing requires a student to provide a urine specimen when sufficient evidence exists that the student may have used an illicit substance. Typically, this involves direct observations made by school officials that a student has used or possesses illicit substances, exhibits physical symptoms of being under the influence, and has patterns of abnormal or erratic behavior.

2. Why do some schools want to conduct random drug tests?

Schools that have adopted random student drug testing are hoping to decrease drug abuse among students via 2 routes. First, they hope that random testing will serve as a deterrent and give students a reason to resist peer pressure to take drugs. Second, drug testing can identify adolescents who have started using drugs so that interventions can occur early, or identify adolescents who already have drug problems so they can be referred for treatment. Drug abuse not only interferes with a student's ability to learn but it can disrupt the teaching environment, affecting other students as well.

3. Is student drug testing a stand-alone solution, or do schools need other programs to prevent and reduce drug use?

Drug testing should never be undertaken as a stand-alone response to a drug problem. If testing is done, it should be a component of broader prevention, intervention, and treatment programs, with the common goal of reducing drug use.

4. If a student tests positive for drugs, should that student face disciplinary consequences?

The primary purpose of drug testing is not to punish students who use drugs but to prevent drug abuse and to help students already using become drug-free. The results of a positive drug test should be used to intervene with counseling and follow-up testing. For students who are diagnosed with addiction, parents and a school administrator can refer them to effective drug treatment program.

5. Why test teenagers at all?

Teens are especially vulnerable to drug abuse, when the brain and body are still developing. In the short term, even the single use of an intoxicating drug can affect a person's judgment and decision-making—resulting in accidents, poor performance in a school or sports activity, unplanned risky behavior, and the risk of overdosing. In the long term, repeated drug abuse can lead to serious problems, such as poor academic outcomes, mood changes (depending on the drug—depression, anxiety, paranoia, psychosis), and social or family problems caused or worsened by drugs.

Repeated drug use can also lead to addiction. Studies show that the earlier a teen begins using drugs, the more likely he or she will develop a substance abuse problem or addiction. Conversely, if teens stay away from drugs while in high school, they are less likely to develop a substance abuse problem later in life.

6. How many students actually use drugs?

Drug use among high schools students has dropped significantly since 2001. In December, the National Institute on Drug Abuse's 2007 Monitoring the Future survey of 8th, 10th, and 12th graders showed that drug use

had declined by 24 percent since 2001. Despite this marked decline, much remains to be done. Almost 50 percent of 12th graders say that they have used drugs at least once in their lifetime, and 18 percent reported using marijuana in the last month. Prescription drug abuse is high—with nearly 1 in 10 high school seniors reporting nonmedical use of the prescription painkiller Vicodin in the past year.

# 7. What testing methods are available?

There are several testing methods available that use urine, hair, oral fluids, and sweat (patch). These methods vary in cost, reliability, drugs detected, and detection period. Schools can determine their needs and choose the method that best suits their requirements, as long as the testing kits are from a reliable source.

## 8. Which drugs can be tested for?

Various testing methods normally test for a panel of drugs. Typically, a drug panel tests for marijuana, cocaine, opiates, amphetamines, and PCP. If a school has a particular problem with other drugs, such as MDMA, GHB, or steroids, they can include testing for these drugs as well.

#### 9. What about alcohol?

Alcohol is a drug, and its use is a serious problem among young people. However, alcohol does not remain in the blood long enough for most tests to detect recent use. Breathalyzers and oral fluid tests can detect current use. Adolescents with substance abuse problems often use more than one drug, so identifying a problem with an illicit or prescription drug may also suggest an alcohol problem.

10. How accurate are drug tests? Is there a possibility a test could give a false positive?

Tests are very accurate, but not 100 percent accurate. Samples are usually divided, so if an initial test is positive, a confirmation test can be conducted. Federal guidelines are in place to ensure accuracy and fairness in drug testing programs.

#### 11. Can students beat the tests?

Many drug-using students are aware of techniques that supposedly detoxify their systems or mask drug use. Popular magazines and Internet sites give advice on how to dilute urine samples, and there are even companies that sell clean urine or products designed to distort test results. A number of techniques and products are focused on urine tests for marijuana, but masking products are becoming increasingly available for tests of hair, oral fluids, and multiple drugs.

Most of these products do not work, are very costly, are easily identified in the testing process, and need to be on hand constantly because of the nature of random testing. Moreover, even if the specific drug is successfully masked, the product itself can be detected, in which case the student using it would become an obvious candidate for additional screening and attention. In fact, some testing programs label a test positive if a masking product is detected.

## 12. Is random drug testing of students legal?

In June 2002, the U.S. Supreme Court broadened the authority of public schools to test students for illegal drugs. Voting 5 to 4 in *Pottawatomie County v. Earls*, the court ruled to allow random drug tests for all middle

- and high school students participating in competitive extracurricular activities. The ruling greatly expanded the scope of school drug testing, which previously had been allowed only for student athletes.
- 13. Just because the U.S. Supreme Court said student drug testing for adolescents in competitive extracurricular activities is constitutional, does that mean it is legal in my city or state?

A school or school district that is interested in adopting a student drugtesting program should seek legal counsel so that it complies with all federal, state, and local laws. Individual state constitutions may dictate different legal thresholds for allowing student drug testing. Communities interested in starting student drug testing programs should become familiar with the law in their respective states to ensure proper compliance.

14. What has research determined about the utility of random drug tests in schools?

There is not very much research in this area and early research shows mixed results. One study found that student athletes who participated in randomized drug testing had overall rates of drug use similar to students who did not take part in the program, and in fact some indicators of future drug abuse increased among those participating in the drug-testing program. Because of the limited number of studies on this topic, more research is warranted.

Source: Adapted from National Institute on Drug Abuse. http://www.nida.nih.gov/drugpages/testingfaqs.htm

Depending on the circumstances, modern drug screens can detect alcohol, amphetamines, barbiturates, benzodiazepines, cannabinoids, cocaine, opiates, nicotine, LSD, methadone, or PCP. Some dip-stick urine tests can be evaluated on the spot, although more accurate results are obtained from laboratory analysis. Advantages of on-site, on-the-spot urine or saliva tests are that they can be used for random drug testing and to detect immediately whether drugs were implicated in accidents or other incidents in which drug use is suspected. Alcohol is rapidly eliminated from the body, so samples should be obtained as quickly as possible, but blood, hair, urine, and sweat tests can be used to detect past drug use. Many employers require pre-employment screening, return-to-duty screening, or on-site testing that may involve random and unannounced screening. Parents find saliva tests to be an immediate and convenient tool to check for current drug use in their children, and schools may use them when there is cause to believe students are using.

# Types of Drug Tests

## Blood and Hair

Testing blood and hair for the presence of drug residue produces very accurate results, although they may take a few days. Body hair works as well as hair from the head, so drug users' attempts to foil the test by shaving their heads does not work, especially since hair follicles can be removed—a painful process—for testing.

#### Saliva Tests

A major advantage of saliva tests is that they are immediate and can be done on-site and on a random basis to detect current and past drug use. Unlike urine tests, saliva tests are virtually impossible to adulterate.

#### Sweat Patches

Sometimes used in the criminal justice and child protective systems, sweat patches are applied to the skin to collect sweat samples over a period of days or weeks. They cannot be removed by the user without the knowledge of the supervisory agency that conducts the test, but their reliability is questionable under some circumstances.

#### Urine Tests

Urine tests are very accurate, but the samples can be adulterated. Many drug users take diuretics or drink excess fluids in an attempt to dilute their urine, but most tests can screen for dilution or masking agents.

## Further Reading

Lawler, Jennifer. *Drug Testing in Schools: A Pro/Con Issue*. Berkeley Heights, NJ: Enslow, 2000. Sawvel, Patty Jo, ed. *Student Drug Testing*. Farmington Hills, MI: Greenhaven, 2006.

**Drugged Driving** Driving under the influence (DUI) or driving while intoxicated (DWI) means operating a motor vehicle while under the influence of any drug that alters perception, impairs reflexes or attention, skews judgment, or affects balance and coordination. Drivers using any such substance or combination of substances, even if the drugs are legal or prescribed, are dangerous on the roadways and may be subject to severe penalties if they break driving laws or are involved in accidents. According to the National Highway Traffic Safety Administration (NHTSA), car and truck accidents are the leading cause of death of teens and young adults ages 15 to 21. Drunk and drugged drivers kill over 16,000 people a year in the United States, and anywhere between 10 to 22 percent of drivers involved in accidents have been using drugs, including alcohol. Roughly 5 percent of the population over 15-years-old and 14 percent of young adults are reported to have been driving under the influence of illicit drugs in the past year. Fortunately, through the efforts of many law enforcement organizations and groups like Mothers Against Drunk Driving (MADD) and Students Against Destructive Decisions (SADD-formerly Students Against Driving Drunk), there has been a decline in fatalities and other injuries associated with drugged driving.

State laws vary regarding the penalties for driving under the influence. In 12 states (Arizona, Georgia, Indiana, Illinois, Iowa, Michigan, Minnesota, Nevada, Pennsylvania, Rhode Island, Utah, and Wisconsin), it is illegal to operate a motor vehicle with any detectable level of a prohibited drug, or its metabolites, in the driver's blood. Other state laws define drugged driving as driving when a drug "renders the driver incapable of driving safely" or "causes the driver to be impaired." Since even a small amount of **marijuana**, alcohol, or other drug—especially if 2 or more are combined—can produce significant impairment and incapacity, states are likely to interpret their penalty laws to suit the crime.

#### State Laws for Driving under the Influence of Alcohol

In all 50 states and the District of Columbia, the legal drunk limit for driving under the influence of alcohol is a 0.08 blood alcohol concentration (BAC), the point at which people feel euphoric and powerful despite impaired coordination, balance, and reflexes. The states differ in terms of policies regarding license suspensions, vehicle forfeiture if the driver is guilty of multiple offenses, and open containers.

## States in Which Licenses Can Be Suspended for First Offense

• All states *except* Kentucky, Michigan, Montana, New Jersey, Pennsylvania, Rhode Island, South Carolina, South Dakota, Tennessee

# States that Restore Driving Privileges During Suspension (when certain requirements are met):

• All states *except* Alabama, Delaware, Kansas, Massachusetts, Mississippi, Missouri, New Hampshire, Utah, Vermont, Virginia

## **Open Container Laws:**

- *None*: Arkansas, Connecticut, Delaware, Mississippi, Missouri, Virginia, West Virginia
- Apply to driver only: Alaska, Kansas, Oklahoma, Rhode Island, Tennessee
- Apply to both driver and passengers: All other states

# States that Forfeit Vehicles for Multiple Offenses:

- Do not forfeit: Alabama, Colorado, Connecticut, Delaware, District of Columbia, Hawaii, Idaho, Iowa, Kansas, Maryland, Nebraska, Nevada, New Hampshire, New Jersey, New Mexico, South Dakota, Utah, West Virginia, Wyoming
- Forfeit: All Others

Source: Insurance Institute for Highway Safety. http://www.iihs.org

# Driving under the Influence of Drugs other than Alcohol

Determining the level of impairment of someone driving under the influence and assigning appropriate penalties is not as clear-cut a process as penalizing alcohol-related driving infractions, in part because there is no established legal limit for drugs. A driver affected by such drugs must be evaluated based on the degree of his or her **intoxication**—whether the driver lacks sober judgment or is unable to drive in a prudent manner consistent with the way an unimpaired person would drive. The evidence is of necessity partly circumstantial, based on observations of the driver's coordination and balance on sobriety tests. Blood chemical analyses may also be used to verify observed evidence. Although state motor vehicle departments are not likely to have the jurisdictional authority to suspend or revoke licenses, the courts can and do impose penalties, sometimes more severe than those imposed for similar alcohol-related offenses. Those penalties could result in suspension of driving privileges.

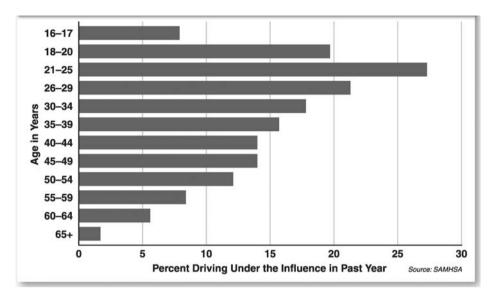
#### Teen Drivers

Motor vehicle crashes are the leading cause of death for U.S. teens, accounting for 36 percent of all deaths in this age group. However, research suggests that the most strict and comprehensive graduated drivers licensing programs are associated with reductions of 38 percent and 40 percent in fatal and injury crashes, respectively, of 16-year-old drivers.

- The risk of motor vehicle crashes is higher among 16- to 19-year-olds than among any other age group. In fact, per mile driven, teen drivers ages 16 to 19 are 4 times more likely than older drivers to crash.
- The presence of teen passengers increases the crash risk of unsupervised teen drivers; the risk increases with the number of teen passengers.
- In 2004, the motor vehicle death rate for male drivers and passengers age 16 to 19 was more than 1.5 times that of their female counterparts (19.4 per 100,000 compared with 11.1 per 100,000).
- Crash risk is particularly high during the 1st year that teenagers are eligible to drive.
- Teens are more likely than older drivers to underestimate or fail to recognize hazardous or dangerous situations.
- Teens are more likely than older drivers to speed and allow shorter distance from the front of one vehicle to the front of the next. The presence of male teenage passengers increases the likelihood of these risky driving behaviors by teen male drivers.
- Among male drivers between 15 and 20 years of age who were involved in fatal crashes in 2005, 38 percent were speeding at the time of the crash and 24 percent had been drinking.
- At all levels of blood alcohol concentration (BAC), the risk of involvement in a motor vehicle crash is greater for teens than for older drivers.
  - In 2005, 23 percent of drivers ages 15 to 20 who died in motor vehicle crashes had a BAC of 0.08 or higher.
  - In a national survey conducted in 2005, nearly 30 percent of teens reported that within the previous month, they had ridden with a driver who had been drinking alcohol. One in ten reported having driven after drinking alcohol within the same one-month period.
  - In 2005, among teen drivers who were killed in motor vehicle crashes after drinking and driving, 74 percent were unrestrained.
- In 2005, half of teen deaths from motor vehicle crashes occurred between 3 p.m. and midnight, and 54 percent occurred on Friday, Saturday, or Sunday.

# Facts about Drugged Driving

- In 2005, 16,885 people died in alcohol-related motor vehicle crashes, accounting for 39 percent of all traffic-related deaths in the United States.
- An alcohol-related motor vehicle crash kills someone every 31 minutes and nonfatally injures someone every 2 minutes.



Driving under the Influence of Alcohol in the Past Year among Persons Aged 16 or Older, by Age: 2006

- Drugs other than alcohol (e.g., marijuana and cocaine) are involved in about 18 percent of motor vehicle driver deaths. These drugs are generally used in combination with alcohol.
- Each year, alcohol-related crashes in the United States cost about \$51 billion.
- Most drinking and driving episodes go undetected. In 2005, nearly 1.4 million drivers were arrested for driving under the influence of alcohol or narcotics, which is less than 1 percent of the 159 million self-reported episodes of alcohol-impaired driving among U.S. adults each year.

## Occurrence and Consequences

- More than half of the 414 child passengers ages 14 and younger who died in alcohol-related crashes during 2005 were riding with the drinking driver.
- In 2005, 48 children age 14 years and younger who were killed as pedestrians or pedal-cyclists were struck by impaired drivers.

# Groups at Risk

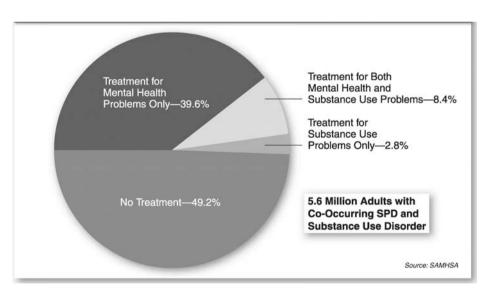
- Male drivers involved in fatal motor vehicle crashes are almost twice as likely as female drivers to be intoxicated with a blood alcohol concentration (BAC) of 0.08 percent or greater. It is illegal to drive with a BAC of 0.08 percent or higher in all 50 states, the District of Columbia, and Puerto Rico.
- At all levels of blood alcohol concentration, the risk of being involved in a crash is
  greater for young people than for older people. In 2005, 16 percent of drivers ages
  16 to 20 who died in motor vehicle crashes had been drinking alcohol.
- Young men ages 18 to 20 (under the legal drinking age) reported driving while impaired more frequently than any other age group.

- Among motorcycle drivers killed in fatal crashes, 30 percent have BACs of 0.08 percent or greater.
- Nearly half of the alcohol-impaired motorcyclists killed each year are age 40 or older, and motorcyclists ages 40 to 44 have the highest percentage of fatalities with BACs of 0.08 percent or greater.
- Of the 1,946 traffic fatalities among children ages 0 to 14 in 2005, 21 percent involved alcohol.
- Among drivers involved in fatal crashes, those with BAC levels of 0.08 percent or higher were 9 times more likely to have a prior conviction for driving while impaired (DWI) than were drivers who had not consumed alcohol.

Source: Centers for Disease Control and Prevention. http://www.cdc.gov/ncipc/duip/spotlite/3d.htm

**Dual Diagnosis** As many as half of all people who have mental illnesses **abuse** drugs or alcohol. Treatment specialists stress that if **treatment** is to succeed a dual diagnosis of the **addiction** and all co-occurring **mental disorders** must be made so appropriate therapy can be designed. Determining which symptoms are due to drug use and which are due to mental illness can be challenging, especially in teenagers whose moods and behavior fluctuate widely in response to emotional swings. Substance abuse can mimic, mask, or worsen mental illness, and mental illness can aggravate substance abuse. Sometimes the patient consciously uses one disorder to hide another; those who fear the stigma of having a mental illness might claim that drug abuse is responsible for their symptoms and behavior. These factors make diagnosis more difficult, and one of the many obstacles to planning effective treatment is to overcome the tendency of one disorder to lead to relapse in the other disorder.

Dual diagnoses are also referred to as comorbid disorders. The mental illnesses most frequently diagnosed with substance abuse are depression, anxiety or personality disorders,



Past-Year Treatment Among Adults Aged 18 or Older with Both Serious Psychological Distress (SPD) and a Substance Use Disorder: 2006

and schizophrenia. In most cases, the individual uses the drugs to self-medicate the symptoms of the mental illness and ultimately becomes addicted. If a proper dual diagnosis is made and the mental disorders are adequately treated, the need for the drug diminishes significantly and the addiction can be arrested.

Once accurate diagnoses are made, detoxification or, in the case of severe mental illness, hospitalization may be required, followed by outpatient treatment. Other addicts might enter outpatient treatment directly. All are likely to receive psychiatric medications in addition to behavioral therapy and counseling. In many cases, **12-step programs** may not be the most effective for treating people with a dual diagnosis because the nature of their mental illnesses may prevent them from participating fully; on the other hand, group programs offer opportunities to develop new relationships and life skills. Whatever treatment approaches are used, they must be carefully evaluated and integrated into a whole program that meets the unique needs of each patient and addresses all disorders.

# Further Reading

Daley, Dennis. *Dual Disorders: Counseling Clients with Chemical Dependency and Mental Illness*, 3rd Edition. Center City, MN: Hazelden Foundation, 2002.

Ortman, Dennis C. *The Dual Diagnosis Recovery Sourcebook: A Physical, Mental, and Spiritual Approach to Addiction With An Emotional Disorder.* Lincolnwood, IL: Lowell House, 2001.

Thombs, Dennis L. *Introduction to Addictive Behaviors*, 3rd Edition. New York: The Guilford Press, 2006.

Duragesic. See Fentanyl.

DXM. See Dextromethorphan.

Eating Disorders Eating disorders encompass a range of disturbances related to food consumption. The American Psychiatric Association, in the 4th edition of its *Diagnostic and Statistical Manual of Mental Disorders* (*DSM*), states that the two most serious eating disorders are anorexia nervosa and bulimia nervosa. In the former, the patient refuses to maintain normal weight; in the latter, he or she binges on food and controls weight gain with fasting, excessive exercise, or purging by self-induced vomiting, the use of laxatives and diuretics, or taking enemas. Both types of eating disorders are extremely serious, and anorexia, particularly, can quickly become life threatening; some statistics show that up to 15 percent of people with eating disorders die from the disease.

#### Prevalence and Characteristics of Anorexia Nervosa

According to the National Institute of Mental Health (NIMH), over the course of a lifetime, 0.5 to 3.7 percent of girls and women will develop anorexia nervosa and 1.1 to 4.2 percent will develop bulimia nervosa. About 0.5 percent of those with anorexia die each year as a result of their illness, making it one of the top psychiatric illnesses that lead to death.

Anorexia is characterized by a resistance to maintaining a healthy body weight, an intense fear of gaining weight, and other extreme behaviors that result in severe weight loss. People with anorexia see themselves as overweight even when they are dangerously thin. Bulimia generally is characterized by recurrent episodes of binge eating, followed by self-induced purging behaviors. People with bulimia often have normal weight, but, like those with anorexia, they are intensely dissatisfied with the appearance of their bodies. Eating disorders involve multiple biological, behavioral, and social factors that are not well understood.

A study funded by NIMH reported in August of 2006 that Internet-based intervention programs may help some college-age, high-risk women avoid developing an eating disorder. Although it cannot be assumed that all people at risk would benefit from such online approaches to prevention, the programs may serve as valuable screening tools to help susceptible individuals seek treatment before the disease has progressed.

Source: National Institute of Mental Health. http://www.nimh.nih.gov/science-news/2006/college-women-at-risk-for-eating-disorder-may-benefit-from-online-intervention.shtml

A 3rd manifestation of eating disorders is known as a bingeing and purging disorder. Unlike bulimics, the individuals eat normally, but still feel compelled to purge even though they maintain near-normal weight. Comprising a 4th type are the so-called **food addictions** (overeating **addictions**), which can often lead to obesity; a compulsive desire to gorge on sweets is a common example. Although obesity is considered by some to be an eating disorder because it involves an unhealthy relationship with food, it is not specifically characterized as such in the *DSM*; however, the manual discusses obesity within the context of a mental health disorder if there are psychological factors contributing to its cause.

The complexity of eating disorders makes many difficult to treat. Like other compulsive behaviors, proper diagnosis is critical, and the earlier a diagnosis is made, the better, but this is often complicated by the fact that shame and a distorted sense of body image, known as body dysmorphic disorder, deter patients from asking for help. This delays **treatment** until after the illness has become life-threatening, making therapeutic **interventions** more difficult.

Long associated with a low self-esteem, eating disorders stem from a complex mix of biological, environmental, and genetic causes. Although males are not exempt, the condition disproportionately affects females. At some time in their lives, anywhere from five to ten percent of girls and women suffer from eating disorders that usually appear during adolescence or early adulthood. The disease is frequently accompanied by anxiety or depression, and, in many cases, it is likely that each disorder reinforces or exacerbates the symptoms of the others.

## Prevalence of Eating Disorders among Males

Although eating disorders primarily affect girls and women, boys and men are also vulnerable. One in 4 preadolescent cases of anorexia occurs in boys, and binge-eating disorder affects females and males about equally.

Like females who have eating disorders, males with the illness have a warped sense of body image and often have muscle dysmorphia, a type of disorder that is characterized by an extreme concern with becoming more muscular. Some boys with the disorder want to lose weight, while others want to gain weight or bulk up. Boys who think they are too small are at a greater risk for using steroids or other dangerous drugs to increase muscle mass.

Boys with eating disorders exhibit the same types of emotional, physical, and behavioral signs and symptoms as girls, but, for a variety of reasons, including that the disease is often considered a female disorder, boys are less likely to be diagnosed.

Source: National Institute of Mental Health. http://www.nimh.nih.gov/health/publications/eating-disorders/how-are-men-and-boys-affected.shtml

Eating disorders do not necessarily meet all the same diagnostic criteria. While bulimia is frequently regarded as an **impulse control disorder**, some aspects of anorexia nervosa meet the *DSM* definitions for major depressive disorder, social phobia, and **obsessive-compulsive disorder**. Nevertheless, researchers are intrigued that in people with eating disorders and in those addicted either to substances or to compulsive behaviors, key neurological activity in specific regions of the **brain** is so similar. This may help explain why eating disorders are often accompanied by a history of substance **abuse**. The progressive nature of eating disorders mirrors that of substance abuse; like drug addiction or an addiction to pathological gambling, the behavior continues in spite of negative consequences, and the individual experiences intense **craving** to repeat the behavior despite periods of abstinence.

These findings have tempered the prevailing wisdom of prior decades, which held that eating disorders arose out of psychological and family influences, particularly a history of abuse, repression of emotional expression, parental neglect or hostility, and a somewhat obsessive need to control one's environment. Nevertheless, despite the undeniable influence of biological factors, a cultural emphasis on thinness increases the possibility that a psychologically vulnerable adolescent girl or young woman will develop an eating disorder. One study reported in 2008 that girls who ate meals at the table with their families 5 or more times a week were significantly less likely to develop eating disorders than their peers. Although the same result was not shown for boys, the study authors suggest that teenage girls might be much more heavily influenced by quality time spent with families, especially in terms of developing a healthy relationship with food and in associating good eating habits with positive family interaction.

Treatment varies depending on the characteristics of the individual eating disorder and is best developed around a combined approach of cognitive behavioral therapy and medications to address contributory neurochemical imbalances; pharmaceutical approaches are particularly helpful if used early in treatment before the patient has learned new coping strategies in therapy. In some instances, family therapy is advisable to address relationship issues and interpersonal dysfunction, especially situations in which adolescent patients are still living at home. In severe cases, hospitalization may be necessary, both to institute nutritional therapy and because eating disorders of longstanding can result in serious damage to the liver and pancreas and cause heart arrhythmias and mental impairments. Death from starvation is possible.

#### Prevalence of Eating Disorders

Previously, eating disorders were most often seen in adolescents or young adults, but reports early in 2008 indicated that they are being diagnosed in people in their 30s and 40s as well. Women and girls are more likely to develop an eating disorder than men and boys. Males seem to account for an estimated 5 to 25 percent of patients with anorexia or bulimia, although many reports suggest they suffer the same number of binge-eating disorders as women. Eating disorders frequently co-exist with other psychiatric illnesses such as depression, substance abuse, or anxiety disorders. People with eating disorders also can suffer from numerous organic problems, such as heart disease or kidney failure, which could be fatal. Results from a large-scale national survey suggest that binge-eating disorder is more prevalent than both anorexia nervosa and bulimia nervosa.

Source: National Institute of Mental Health. http://www.nimh.nih.gov/health/publications/eating-disorders/what-are-eating-disorders.shtml; http://www.nimh.nih.gov/science-news/2007/study-tracks-prevalence-of-eating-disorders.shtml

#### FAQs about Eating Disorders

The National Institute of Mental Health has published a list of FAQs about eating disorders from which the following questions are adapted:

1. What are eating disorders?

Eating disorders are often long-term illnesses that may require long-term treatment. They frequently occur with other mental disorders such as

depression, substance abuse, and anxiety disorders. The earlier these disorders are diagnosed and treated, the better the chances are for full recovery.

2. Who has eating disorders?

Research shows that more than 90 percent of those who have eating disorders are women between the ages of 12 and 25. However, increasing numbers of older women and men have them, and hundreds of thousands of boys are affected as well.

- 3. What are the symptoms of eating disorders?
  - Anorexia nervosa: People who have anorexia develop unusual eating habits such as avoiding food and meals, picking out a few foods and eating them in small amounts, weighing their food, and counting the calories of everything they eat. They may exercise excessively. A refusal to maintain normal weight is a key feature of anorexia.
  - Bulimia nervosa: People who have bulimia eat an excessive amount of food in a single episode and almost immediately make themselves vomit or use laxatives or diuretics (water pills) to get rid of the food in their bodies. This behavior often is referred to as the binge/purge cycle. Like people with anorexia, people with bulimia have an intense fear of gaining any excess weight, but generally maintain near-normal weight levels.
  - Binge-eating disorder: People with this recently recognized disorder have frequent episodes of compulsive overeating, but unlike those with bulimia, they do not purge their bodies of food. During these food binges, they often eat alone and very quickly, regardless of whether they feel hungry or full. They often feel shame or guilt over their actions. Unlike anorexia and bulimia, binge-eating disorder occurs almost as often in men as in women.
- 4. What medical problems can arise as a result of eating disorders?
  - Anorexia nervosa: Anorexia can slow the heart rate and lower blood pressure, increasing the chance of heart failure. Those who use drugs to stimulate vomiting, bowel movements, or urination are also at high risk for heart failure. Starvation can also result in heart failure and damage the brain. Anorexia may also cause hair and nails to grow brittle. Skin may dry out, become yellow, and develop a covering of soft hair called lanugo. Mild anemia, swollen joints, reduced muscle mass, and light-headedness also commonly occur. Severe cases of anorexia can lead to brittle bones that break easily as a result of calcium loss.
  - Bulimia nervosa: The acid in vomit can wear down the outer layer of the teeth, inflame and damage the esophagus, and enlarge the glands near the cheeks. Damage to the stomach can also occur from frequent vomiting. Irregular heartbeats, heart failure, and death may result from chemical imbalances and the loss of important minerals such as potassium. Peptic ulcers, inflammation of the pancreas, and long-term constipation are also consequences of bulimia.
  - Binge-eating disorder: Binge-eating disorder can cause high blood pressure and high cholesterol levels. Other effects of binge-eating disorder include fatigue, joint pain, Type II diabetes, gallbladder disease, and heart disease.
- 5. What is required for a formal diagnosis of an eating disorder?
  - Anorexia nervosa: Weighs at least 15 percent below what is considered normal for others of the same height and age; misses at least 3 consecutive

- menstrual cycles (if a female of childbearing age); has an intense fear of gaining weight; refuses to maintain the minimal normal body weight; and believes he or she is overweight though in reality is dangerously thin.
- Bulimia nervosa: At least 2 binge/purge cycles a week, on average, for at least 3 months; lacks control over his or her eating behavior; and seems obsessed with his or her body shape and weight.
- Binge-eating disorder: At least 2 binge-eating episodes a week, on average, for 6 months; lacks control over his or her eating behavior.
- 6. How are eating disorders treated?
  - Anorexia nervosa: The first goal for the treatment of anorexia is to restore a healthy weight. This may require hospitalization. Once a person's physical condition is stable, treatment usually involves individual psychotherapy and family therapy during which parents help their child learn to eat again and maintain healthy eating habits on his or her own. Behavioral therapy also has been effective for helping a person return to healthy eating habits. Supportive group therapy may follow, and self-help groups within communities may provide ongoing support.
  - Bulimia nervosa: Unless malnutrition is severe, any substance abuse problems that may be present at the time the eating disorder is diagnosed are usually treated first. The next goal of treatment is to reduce or eliminate the person's binge-eating and purging behavior. Behavioral therapy has proven effective in achieving this goal. Psychotherapy can help prevent the eating disorder from recurring and address issues that led to the disorder. Studies have also found that antidepressants may help. As with anorexia, family therapy is also recommended.
  - Binge-eating disorder: The goals and strategies for treating binge-eating disorder are similar to those for bulimia.

Source: U.S. DHHS Substance Abuse and Mental Health Services Administration. http://mentalhealth.samhsa.gov/publications/allpubs/ken98-0047/default.asp

See also Anabolic Steroids; Food Addiction and Obesity.

## Further Reading

American Psychiatric Association. *Diagnostic and Statistical Manual of Mental Disorders*, 4th Edition, Text Revision. Washington, DC: American Psychiatric Association, 2000.

Davis, Caroline. Addiction and the Eating Disorders. *Psychiatric Times* February 2001. Retrieved from http://www.psychiatrictimes.com/p010259.html

Erickson, Carlton K. The Science of Addiction: From Neurobiology to Treatment. New York: Norton, 2007

Grant, Jon E., and Kim, S. W. Stop Me Because I Can't Stop Myself: Taking Control of Impulsive Behavior. New York: McGraw-Hill, 2003.

Hyman, S. E., and Malenka, R. C. Addiction and the Brain: The Neurobiology of Compulsion and Its Persistence. *Nature Reviews Neuroscience* 2001: 2(10), 695–703.

- Kalivas, P. W., and Volkow, Nora. The Neural Basis of Addiction: A Pathology of Motivation and Choice. *American Journal of Psychiatry* August 2005: 162(8), 1403–1413.
- National Institute on Drug Abuse. *The Science of Addiction: Drugs, Brains, and Behavior.* NIH Publication No. 07-5605, February 2007.
- Nestler, Eric J., and Malenka, Robert. The Addicted Brain. Scientific American, September 2007. Retrieved from http://www.sciam.com/article.cfm?chanID=sa006&colID=1&articleID=0001E6 32-978A-1019-978A83414B7F0101
- Neumark-Sztainer, Dianne, Eisenberg, Marla, Fulkerson, Jayne, Story, Mary, and Larson, Nicole. Family Meals and Disordered Eating in Adolescents. Archives of Pediatrics and Adolescent Medicine 2008: 162(1), 17–22.
- Ozelli, Kristin Leutwyler. This Is Your Brain on Food. *Scientific American* September 2007: 297(3), 84–85.
- Potenza, Marc N. Should Addictive Disorders Include Non-Substance-Related Conditions? *Addiction* 2006: 101(s1), 142–151.
- Sacker, Ira, and Buff, Sheila. Regaining Your Self: Breaking Free From the Eating Disorder Identity: A Bold New Approach. New York: Hyperion, 2007.

Ecstasy (MDMA) Closely related to methamphetamine in terms of its chemical composition, 3,4-methylenedioxymethamphetamine (MDMA), or Ecstasy, is an illegal, synthetic hallucinogen that is very popular among young people who erroneously believe it is safe. It produces a sense of euphoria and sensual arousal and has an energizing effect that can last several hours. Marketed with colorful logos to appeal to younger users, it is often compounded with other psychoactive adulterants such as caffeine, cocaine, or dextromethorphan. By making slight modifications to its basic chemical structure, several other psychoactive chemicals can be synthesized—such as MDA (3,4-methylenedioxyamphetamine), MDEA (3,4-methylenedioxyethylamphetamine), and PMA (para-methoxyamphetamine)—that can vary considerably in potency and action. This makes them highly dangerous, particularly when users combine them with marijuana or alcohol, as they frequently do. The typical dosage per tablet or capsule ranges from 50 to 200 milligrams. The drug can also be snorted, but this is less common.

Synthesized in Germany in 1912, MDMA first become available as a street drug in the United States in the 1970s after the psychiatric community discovered its value in treating certain patients. It was primarily imported from clandestine European or Canadian laboratories, although a few U.S. labs have become involved in the drug's manufacture. As illegal access grew, it became a popular choice among adolescents during weekend-long raves or at nightclubs. After increasing for several years, use of MDMA has began to level off among high school students even as reports show it is increasingly used by African-Americans in their 20s and 30s and by college students. There is also evidence that gay and bisexual males are using Ecstasy to a greater degree, raising concerns that this could lead to high-risk sexual activities that increase the chances of spreading sexually transmitted diseases.

A Schedule I drug under the **Controlled Substances Act** (CSA), Ecstasy can interfere with the body's regulation of temperature, leaving users vulnerable to organ damage—or, in rare cases, death—caused by extreme increases in body heat. It may also resist metabolizing processes in the body, accumulating to toxic levels in a short period of time. Since it is chemically akin to **stimulants** like cocaine, jaw clenching and blurred vision are fairly common, and a high heart rate and elevated blood pressure are serious risks. The psychological effects include anxiety and depression that may persist long after active drug use

has ceased. Research in animals indicates that MDMA is a neurotoxin that causes long-term damage to **brain** circuitry, particularly serotonin neurons. Scientists believe that it will have the same effect on human neurons. However, in very carefully regulated doses, it has been shown to have potential in treating posttraumatic stress disorder (PTSD); research and study trials are ongoing.

The drug goes by a number of street names, including Adam, Beans, Hug, Love Drug, MBDB, MDEA, "X," and XTC.

# Further Reading

Califano, Joseph A., Jr. *High Society: How Substance Abuse Ravages America and What to Do About It.* New York: Perseus Books, 2007.

Hoffman, John, and Froemke, Susan, eds. Addiction: Why Can't They Just Stop? New York: Rodale, 2007.

Home Box Office (HBO). In partnership with the Robert Wood Johnson Foundation, the National Institute on Drug Abuse, and the National Institute on Alcohol Abuse and Alcoholism. *Addiction: Why Can't They Just Stop?* Documentary. March 2007.

Ketcham, Katherine, and Pace, Nicholas A. Teens Under the Influence: The Truth About Kids, Alcohol, and Other Drugs. New York: Ballantine Books, 2003.

Kuhn, Cynthia, et al. Buzzed: The Straight Facts about the Most Used and Abused Drugs from Alcohol to Ecstasy. New York: Norton, 2008.

U.S. Department of Health and Human Services, National Institute on Drug Abuse (NIDA), June 2007. Retrieved from http://www.nida.gov

U.S. Department of Health and Human Services, National Institute on Drug Abuse. *Research Report Series: Hallucinogens and Dissociative Drugs.* NIH Publication No. 01-4209, March 2001.

U.S. Department of Health and Human Services, National Institute on Drug Abuse. Research Report Series: MDMA (Ecstasy) Abuse. NIH Publication No. 06-4728, March 2006.

U.S. Department of Health and Human Services, Substance Abuse and Mental Health Services Administration (SAMHSA), August 2007. Retrieved from http://www.samhsa.gov

U.S. Department of Justice, Drug Enforcement Administration (DEA), March 2008. Retrieved from http://www.usdoj.gov/dea

Endocannabinoids. See Neurotransmitters.

Endogenous Opioids. See Opiates.

Endorphins. See Opiates.

Environmental Tobacco Smoke. See Secondhand Smoke.

**Ephedrine and Pseudoephedrine** Ephedrine is a central nervous system **stimulant** derived from the *Ephedra* plant, an evergreen shrub of the American Southwest, and is known primarily as a precursor drug that is critical to the manufacture of **methamphetamine**. In its natural state, it can enhance performance and improve attention span and has medical value as a decongestant. Concentrated and synthesized versions can be dangerous, especially if they are combined with either prescription or illicit drugs. It may produce anxiety, tension, excitation, insomnia, and, in larger doses, cause a dangerously elevated heart rate, high

blood pressure, trouble breathing, nausea and vomiting, tremor, and dizziness. Hallucinations and paranoid psychoses have been reported at very high doses.

Because ephedrine is difficult to obtain legally, most cold medications are manufactured with pseudoephedrine as their active ingredient. However, because pseudoephedrine has been diverted from legitimate therapeutic uses to the illegal synthesis of methamphetamine, both ephedrine and pseudoephedrine are now categorized as List I chemicals under the **Controlled Substances Act (CSA)**. In order to control the manufacture of methamphetamine and similar drugs, Congress passed the Combat Methamphetamine Epidemic Act of 2005 which monitors and controls the accessibility and sale of products containing ephedrine and pseudoephedrine. These regulations require that records be kept of the names and addresses of persons purchasing the products, outline packaging and display specifications, and limit the quantities that may be purchased at any one time. Other countries have instituted similar controls.

### Further Reading

Califano, Joseph A., Jr. *High Society: How Substance Abuse Ravages America and What to Do About It.* New York: Perseus Books, 2007.

Hoffman, John, and Froemke, Susan, eds. *Addiction: Why Can't They Just Stop?* New York: Rodale, 2007.

Home Box Office (HBO). In partnership with the Robert Wood Johnson Foundation, the National Institute on Drug Abuse, and the National Institute on Alcohol Abuse and Alcoholism. *Addiction: Why Can't They Just Stop?* Documentary. March 2007.

Ketcham, Katherine, and Pace, Nicholas A. *Teens Under the Influence: The Truth About Kids, Alcohol, and Other Drugs.* New York: Ballantine Books, 2003.

U.S. Department of Health and Human Services, National Institute on Drug Abuse (NIDA), June 2007. Retrieved from http://www.nida.gov

U.S. Department of Health and Human Services, Substance Abuse and Mental Health Services Administration (SAMHSA), August 2007. Retrieved from http://www.samhsa.gov

U.S. Department of Justice, Drug Enforcement Administration (DEA), March 2008. Retrieved from http://www.usdoj.gov/dea

### Equanil. See Meprobamate.

**Exercise Addiction** Like excessive television viewing or workaholism, an extreme exercise regimen does not meet the American Psychiatric Association's criteria for **behavioral addictions**. However, if a workout program seems compulsive and includes an obsessive focus on rapid weight loss, it is likely to be a warning sign of an **eating disorder**. This is a serious and potentially deadly disease related to **impulse control disorders**, **obsessive-compulsive disorders**, major depression, **anxiety disorders**, and other psychiatric illnesses.

In the absence of evidence that other disorders exist, too much exercise can simply reflect the way a person chooses to respond to stress or other psychological difficulties. People experiencing brief periods of depression, anxiety, or other problems may seek relief in the healthful outlet provided by exercise. It may be symptomatic of deeper psychological problems when people avoid normal human interaction or participation in ordinary activities, when they persist in the activity despite negative consequences, and when they are unable to stop the behavior despite concerns of family and friends.

Some mental health professionals believe that the high produced by the brain's release of natural endorphins during exercise may contribute to the attraction that vigorous and sustained exercise has for some.

# Further Reading

Kaminker, Laura. Exercise Addiction: When Fitness Becomes an Obsession. New York: The Rosen Publishing Group, 1998.



**Famous Addicts** Throughout history, people from all social and economic strata have suffered from **addictions**, but due to the stigma associated with chemical **dependence** and compulsive behaviors, these individuals were likely to have hidden their condition as long as possible. Public scrutiny of the lives of politicians, entertainers, and other famous people has exposed some of their problems just as society has become more enlightened about the causes. As a result, many public figures such as **Betty Ford** (1918–), former First Lady of the United States, have taken the courageous step of addressing **substance addictions** publicly to help heighten awareness of and prompt further research into this major public health issue.

Some of the famous people recovering from substance addictions or **impulse control disorders** include entertainers such as Robert Downey, Jr., Whitney Houston, Winona Ryder, and Robin Williams; political figures such as Mark Foley and Patrick Kennedy; and prominent public figures such as Buzz Aldrin, Annie Liebowitz, and Ted Turner. Sadly, many others have succumbed, dying prematurely of overdoses or complications of their disease; these include the talented entertainers John Belushi (1949–1982), **Karen Carpenter** (1950–1983), Chris Farley (1964–1997), Janis Joplin (1943–1970), River Phoenix (1970–1993), and Brad Renfro (1982–2008).

Fastin. See Stimulants.

**Fentanyl** Fentanyl is a synthetic **opiate** that is hundreds of times more potent than **heroin** and at least 80 times more potent than **morphine**. Its powerful pain-relieving property has led to its extensive use for anesthesia, analgesia, and the **treatment** of breakthrough cancer pain for patients who have developed a **tolerance** to other opiates.

During the 1970s, fentanyl began to be manufactured in illegal, clandestine labs. Since then, over 12 different analogs—drugs with similar functions or structures—have spread throughout the illicit market. Although drugs containing fentanyl are most often snorted or smoked, they can also be delivered via intravenous administration.

Medications containing fentanyl were first introduced during the 1960s, and today include a transdermal patch, a stick that dissolves in the mouth for transmucosal absorption, and intravenous preparations. The drug is sold in prescription form as Actiq, Duragesic, and Sublimaze. Diverted forms of the drug or synthetic formulations produced

in clandestine laboratories are sometimes referred to on the street as Apache, China Girl, China White, Dance Fever, Goodfella, Jackpot, Murder 8, TNT, and Tango and Cash.

# Further Reading

Califano, Joseph A., Jr. *High Society: How Substance Abuse Ravages America and What to Do About It.* New York: Perseus Books, 2007.

Hoffman, John, and Froemke, Susan, eds. Addiction: Why Can't They Just Stop? New York: Rodale, 2007.

Home Box Office (HBO). In partnership with the Robert Wood Johnson Foundation, the National Institute on Drug Abuse, and the National Institute on Alcohol Abuse and Alcoholism. Addiction: Why Can't They Just Stop? Documentary. March 2007.

Ketcham, Katherine, and Pace, Nicholas A. Teens Under the Influence: The Truth About Kids, Alcohol, and Other Drugs. New York: Ballantine Books, 2003.

U.S. Department of Health and Human Services, National Institute on Drug Abuse (NIDA), June 2007. Retrieved from http://www.nida.gov

U.S. Department of Health and Human Services, Substance Abuse and Mental Health Services Administration (SAMHSA), August 2007. Retrieved from http://www.samhsa.gov

U.S. Department of Justice, Drug Enforcement Administration (DEA), March 2008. Retrieved from http://www.usdoj.gov/dea

Fetal Alcohol Spectrum Disorders (FASD). See Women, Pregnancy, and Drugs.

Fire-Safe Cigarettes. See Nicotine.

Fire-Starting. See Pyromania.

**Flashbacks** People who use **hallucinogens**, particularly **lysergic acid diethylamide** (LSD), may be subject to flashbacks or hallucinations, which are perceptual distortions that emerge after the use of the drug has stopped. They may occur without warning. Why they occur in people who have used hallucinogenic drugs is not certain, although there is some evidence they might be a form of seizure or the result of neuronal destruction caused by drug use.

While flashbacks are usually transitory and tend to cease altogether over time, hallucinations are prolonged, recurrent, and likely to be unpleasant or upsetting. The latter, symptoms of a hallucinogen persisting perception disorder (HPPD), are associated with panic, anxiety, and depression—either as a result of the perceptual distortions or as triggering factors that help provoke the hallucinations. Unlike the auditory and visual hallucinations associated with psychosis, a person with HPPD is aware the altered perceptions are not real, but this does not necessarily render them any less distressing. Some anxiolytic drugs have been shown to alleviate this relatively rare syndrome.

There are experts who deny that drug-induced flashbacks or hallucinations occur at all. An LSD trip is said to be an intensely emotional experience. Psychologists have long known that any vivid experience, drug-induced or not, can later give rise to momentary memory flashes of sights or sounds from that experience; hearing the sound of the crash long after an automobile accident is an example. They suggest that flashbacks are nothing more than this same phenomenon, but there is a good deal of psychiatric literature to refute this, and the American Psychiatric Association has listed Hallucinogen Persisting Perception Disorder in its *Diagnostic and Statistical Manual of Mental Disorders*.

**Flunitrazepam (Rohypnol)** Flunitrazepam, usually marketed as Rohypnol, is a depressant notorious for its use as a date-rape drug that leaves victims unable to remember events while under its influence. When mixed with alcohol, Rohypnol can incapacitate victims, putting them into a dreamlike trance or amnesiac state resembling coma so they cannot resist or remember sexual assault.

Like other **benzodiazepines**, a group of addictive central nervous system **depressants**, flunitrazepam reduces blood pressure, causes drowsiness and visual disturbances, and may lead to gastrointestinal distress. It is legal in Mexico and South America, where it is used as a sleep aid or for mild anesthesia. Smuggled or mailed into the United States, it is available in pill form but can be crushed and snorted, which increases its **addiction liability**, and is often used as a party drug. Since it is odorless, tasteless, and colorless, the tablets are sometimes impregnated with a dye so they can be seen if someone surreptitiously slips them into a beverage. Street names include Circles, Mexican Valium, R-2, Roach, Roofies, Rope, and Rophies.

The effects of the drug can last for several hours, and date-rape victims may be unable to recall the circumstances or the identity of the person who assaulted them. Because the substance is rapidly eliminated from the body, it may be very difficult to prove the drug was even involved in the attack. To address the predatory use of date-rape drugs, the United States has stiffened federal penalties for their illicit use.

## Further Reading

Califano, Joseph A., Jr. *High Society: How Substance Abuse Ravages America and What to Do About It.* New York: Perseus Books, 2007.

Hoffman, John, and Froemke, Susan, eds. Addiction: Why Can't They Just Stop? New York: Rodale, 2007.

Home Box Office (HBO). In partnership with the Robert Wood Johnson Foundation, the National Institute on Drug Abuse, and the National Institute on Alcohol Abuse and Alcoholism. Addiction: Why Can't They Just Stop? Documentary. March 2007.

Ketcham, Katherine, and Pace, Nicholas A. *Teens Under the Influence: The Truth About Kids, Alcohol, and Other Drugs.* New York: Ballantine Books, 2003.

- U.S. Department of Health and Human Services, National Institute on Drug Abuse (NIDA), June 2007. Retrieved from http://www.nida.gov
- U.S. Department of Health and Human Services, National Institute on Drug Abuse. Research Report Series: Hallucinogens and Dissociative Drugs. NIH Publication No. 01-4209, March 2001.
- U.S. Department of Health and Human Services, Substance Abuse and Mental Health Services Administration (SAMHSA), August 2007. Retrieved from http://www.samhsa.gov
- U.S. Department of Justice, Drug Enforcement Administration (DEA), March 2008. Retrieved from http://www.usdoj.gov/dea

**Food Addiction and Obesity** Although there is considerable disagreement over whether or not it is possible to have a food **addiction**, most experts agree that a compulsive relationship with certain foods, especially sweets like chocolate, does meet addiction criteria established by the American Psychiatric Association in the 4th edition of its *Diagnostic and Statistical Manual of Mental Disorders*. The consumption of the food must be impulsive, repetitive, and continue in spite of negative consequences, and the behavior must be outside of the individual's ability to control.

Like other addictions, food addictions can arise from many causes, and every individual has a unique history of contributory factors. In the past, a repetitive pattern of overeating

has been regarded as a sign of weak character and poor self-discipline. However, research into the neurobiology of addiction in recent years that reveals fascinating similarities between obesity and drug addiction underscores a neurological basis for the disease. Certain foods and psychoactive drugs have been shown to activate **brain** circuits associated with pleasure and reward, particularly in the dopamine pathway. Many researchers report that, in susceptible people, food or drugs or even certain behaviors like pathological gambling increase the brain's dopamine levels, which establishes a cycle of reinforcement that triggers a repeated desire for exposure to the food, drug, or behavior. Thus, the brain develops a conditioned response to crave the substance or activity whenever it is exposed to the appropriate stimuli. In the case of food, the temptation is ever present.

The reason that food **compulsions** so frequently involve sugary or sweet foods may have its roots in human evolutionary physiology. High-calorie foods deliver quick energy, and humans may have developed a strong affinity for this source of fuel during times of famine or stress. Modern humans who do not require the same caloric intake nevertheless have the same attraction to the food, and an inability to control their intake leads to obesity and other symptoms of addiction.

Obesity has become a major health problem in America, due in part, some say, to the prevalence of high-fat fast foods. In 2001, the U.S. Surgeon General reported that obesity in the nation is increasing in all major socioeconomic and ethnic groups, including children and younger adults, and that a third of Americans are considered obese. The clinical measure used to determine obesity is the body mass index (BMI), a figure obtained by multiplying 703 times a person's weight divided by the square of their height (in inches). Thus a person who is 5 feet, 8 inches tall weighing 152 pounds has a BMI of 23. A healthy range is 19 to 24, overweight ranges from 25 to 29, and obesity begins at 30. Because the BMI formula does not measure body fat, many feel it is not necessarily a reliable indicator of obesity, but the U.S. Department of Health and Human Services' Centers for Disease Control has taken the position that it is.

#### The Body Mass Index

To calculate your body mass index, the clinical measure used to determine obesity, divide your weight by the square of your height and multiply by 703. Thus, if you are 5 feet, 8 inches tall (68 inches) and weigh 152 pounds:

 $703 \times 152 \div 4{,}624$  [the square of 68 inches] = 23

A normal, healthy range for a person's BMI is 19 to 24; overweight ranges from 25 to 29. Obesity begins at 30 with morbid obesity beginning at 40.

The most effective **treatment** for obese individuals generally combines cognitive behavioral therapy to change conditioned behavior and medications such as serotonin reuptake inhibitors that address neurochemical imbalances. The National Institute on Drug Abuse (NIDA) has reported that there are fewer dopamine receptors in the brains of obese people and drug addicts, which helps explain why pharmaceutical approaches that address this deficit are effective. The NIDA also suggests that biofeedback techniques to reverse conditioned responses to food stimuli represent an extremely promising approach.

See also Eating Disorders.

### Further Reading

American Psychiatric Association. *Diagnostic and Statistical Manual of Mental Disorders*, 4th Edition, Text Revision. Washington, DC: American Psychiatric Association, 2000.

Danowski, Debbie. Why Can't I Stop Eating. Center City, MN: Hazelden Foundation, 2000.

Davis, Caroline. Addiction and the Eating Disorders. *Psychiatric Times* February 2001. Retrieved from http://www.psychiatrictimes.com/p010259.html

Erickson, Carlton K. The Science of Addiction: From Neurobiology to Treatment. New York: Norton, 2007.

Grant, Jon E., and Kim, S. W. Stop Me Because I Can't Stop Myself: Taking Control of Impulsive Behavior. New York: McGraw-Hill, 2003.

Hyman, S. E., and Malenka, R. C.. Addiction and the Brain: The Neurobiology of Compulsion and Its Persistence. *Nature Reviews Neuroscience* 2001: 2(10), 695–703.

Kalivas, P. W., and Volkow, Nora. The Neural Basis of Addiction: A Pathology of Motivation and Choice. *American Journal of Psychiatry* August 2005: 162(8), 1403–1413.

National Institute on Drug Abuse. *The Science of Addiction: Drugs, Brains, and Behavior.* NIH Publication No. 07-5605, February 2007.

Nestler, Eric J., and Malenka, Robert. The Addicted Brain. Scientific American, September 2007. Retrieved from http://www.sciam.com/article.cfm?chanID=sa006&colID=1&articleID=0001E6 32-978A-1019-978A83414B7F0101

Neumark-Sztainer, Dianne, Eisenberg, Marla, Fulkerson, Jayne, Story, Mary, and Larson, Nicole. Family Meals and Disordered Eating in Adolescents. *Archives of Pediatrics and Adolescent Medicine* 2008: 162(1), 17–22.

Ozelli, Kristin Leutwyler. This Is Your Brain on Food. *Scientific American* September 2007: 297(3), 84–85.

Potenza, Marc N. Should Addictive Disorders Include Non-Substance-Related Conditions? *Addiction* 2006: 101(s1), 142–151.

Ford, Betty (1918–) Serving as First Lady of the United States from 1974 to 1977, Betty Ford, a popular and outgoing woman, began to develop a **dependence** on painkillers after they had been prescribed during the 1960s to relieve discomfort from a pinched nerve in her neck. She also drank occasional cocktails during that period, although there is little indication that she was, at that time, an alcoholic. When she and her husband moved into the White House in August of 1974, her drug use was under apparent control. However, with the increasing pressures of her position and a diagnosis of breast cancer, she again developed problems with a pinched nerve. Although she was candid with the press and the public about the mastectomy she endured that cured her cancer—a frankness that earned her the gratitude and admiration of a nation—she began to drink more heavily and rely on painkillers for the recurrent pinched nerve and related arthritis. The combined effect of the drugs became evident; she was filmed, on occasion, with slurred speech and an impaired gait.

Shortly after losing a disappointing election, the Fords left the White House and Mrs. Ford began to drink more heavily. Her alarmed family arranged an **intervention** in which they urged her to seek help. Initially devastated, she agreed to enter therapy and later credited the intervention and her subsequent **treatment** with saving her life. Soon thereafter, she founded a prestigious **alcoholism** rehabilitation center, the Betty Ford Treatment Center, in Rancho Mirage, California, which today is one of the most respected in the nation on which many others are modeled. For years, whenever possible, Mrs. Ford would personally greet incoming patients as they entered the treatment program at the Center that is based on the **Minnesota model**.



Former First Lady Betty Ford. (Official White House photo)

Among her other accomplishments, Mrs. Ford is highly regarded for the honesty and courage with which she faced her illnesses. She is particularly esteemed for the valuable role she has played in promoting greater openness and education about addiction. Until declining health related to advanced age began to curtail her activities, she remained actively involved with the board of the Betty Ford Center, spoke frequently to the public about alcoholism and other drug addiction, and worked steadily to improve treatment opportunities for all addicts.

# Further Reading

Ford, Betty, with Chris Chase. *Betty, A Glad Awakening*. New York: Doubleday, 1987.

**Foxy-Methoxy.** *See* Psilocybin and Psilocin.

#### GABA. See Neurotransmitters.

**Gamblers Anonymous** A **12-step** program modeled in part on that of **Alcoholics Anonymous** (**AA**), Gamblers Anonymous (GA) was formed in 1957 when two men who were struggling with compulsive gambling decided to commit to changing their behavior. Acknowledging their belief that they could control their behavior was delusional, they founded the GA organization whose only requirement for membership is a desire to stop gambling. Like AA, GA is self-supporting and is not aligned with any institution or denomination, political or religious. Originating in California, the membership has spread around the world.

Only about 10 percent of pathological gamblers seek **treatment** for their condition and, of those who join Gamblers Anonymous, less than 10 percent are able to refrain from returning to gambling after the first year. The focus of their early attendance at GA meetings tends to be on addressing the legal and financial difficulties the gambling has caused; thus, for the majority, long-term **recovery** seems to require additional forms of treatment such as cognitive behavioral therapy and, in many cases, medication.

# The 12 Steps of the Gamblers Anonymous Recovery Program\*

GA has developed its own 12 steps to recovery based closely on those originating with AA:

- 1. We admitted we were powerless over gambling—that our lives had become unmanageable.
- 2. Came to believe that a Power greater than ourselves could restore us to a normal way of thinking and living.
- 3. Made a decision to turn our will and our lives over to the care of this Power of our own understanding.
- 4. Made a searching and fearless moral and financial inventory of ourselves.

<sup>\*</sup>Used by permission of Gamblers Anonymous

- 5. Admitted to ourselves and to another human being the exact nature of our wrongs.
- 6. Were entirely ready to have these defects of character removed.
- 7. Humbly asked God (of our understanding) to remove our shortcomings.
- 8. Made a list of all persons we had harmed and became willing to make amends to them all.
- 9. Made direct amends to such people wherever possible, except when to do so would injure them or others.
- Continued to take personal inventory and when we were wrong, promptly admitted it.
- 11. Sought through prayer and meditation to improve our conscious contact with God as we understood Him, praying only for knowledge of His will for us and the power to carry that out.
- 12. Having made an effort to practice these principles in all our affairs, we tried to carry this message to other compulsive gamblers.

# The Gamblers Anonymous Unity Program\*

GA has developed a Unity Program that resembles the Twelve Traditions of AA. It states the principles of the organization and serves as a governing framework for fulfilling its purpose and goals.

- 1. Our common welfare should come first; personal recovery depends upon group unity.
- 2. Our leaders are but trusted servants; they do not govern.
- 3. The only requirement for GA membership is a desire to stop gambling.
- 4. Each group should be self-governing except in matters affecting other groups or GA as a whole.
- 5. GA has but one primary purpose—to carry its message to the compulsive gambler who still suffers.
- GA ought never endorse, finance, or lend the GA name to any related facility or outside enterprise, lest problems of money, property, and prestige divert us from our primary purpose.
- 7. Every GA group ought to be fully self-supporting, declining outside contributions.
- 8. GA should remain forever nonprofessional, but our service centers may employ special workers.
- 9. GA, as such, ought never be organized, but we may create service boards or committees directly responsible to those they serve.
- 10. GA has no opinion on outside issues; hence the GA name ought never be drawn into public controversy.
- 11. Our public relations policy is based on attraction rather than promotion; we need always maintain personal anonymity at the level of press, radio, films, and television.
- 12. Anonymity is the spiritual foundation of the GA program, ever reminding us to place principles before personalities.

<sup>\*</sup>Used by permission of Gamblers Anonymous

#### Self-Assessment Questionnaire

Gamblers Anonymous has a list of 20 questions to help people determine if they have a gambling problem. Most compulsive gamblers answer yes to at least 7 of these questions.

- 1. Did you ever lose time from work or school due to gambling?
- 2. Has gambling ever made your home life unhappy?
- 3. Did gambling affect your reputation?
- 4. Have you ever felt remorse after gambling?
- 5. Did you ever gamble to get money with which to pay debts or otherwise solve financial difficulties?
- 6. Did gambling cause a decrease in your ambition or efficiency?
- 7. After losing, did you feel you must return to gambling as soon as possible and win back your losses?
- 8. After a win, did you have a strong urge to return and win more?
- 9. Did you often gamble until your last dollar was gone?
- 10. Did you ever borrow to finance your gambling?
- 11. Have you ever sold anything to finance gambling?
- 12. Were you reluctant to use gambling money for normal expenditures?
- 13. Did gambling make you careless of the welfare of yourself or your family?
- 14. Did you ever gamble longer than you had planned?
- 15. Have you ever gambled to escape worry, trouble, boredom, or loneliness?
- 16. Have you ever committed, or considered committing, an illegal act to finance gambling?
- 17. Did gambling cause you to have difficulty in sleeping?
- 18. Do arguments, disappointments, or frustrations create within you an urge to gamble?
- 19. Did you ever have an urge to celebrate any good fortune by a few hours of gambling?
- 20. Have you ever considered self-destruction or suicide as a result of your gambling?

Source: Used by permission of Gamblers Anonymous. http://www.gamblersanonymous.org

### Gamblers Anonymous FAQs

1. What is compulsive gambling?

Compulsive gambling is an illness, progressive in its nature, which can never be cured but can be arrested. The GA concept is that compulsive gamblers are really very sick people who can recover if they will follow a simple program that has proved successful for thousands of men and women with a gambling or compulsive gambling problem.

2. What is the first thing a compulsive gambler ought to do in order to stop gambling?

The compulsive gambler needs to be willing to accept the fact that he or she is in the grip of a progressive illness and has a desire to get well. Experience has

shown that the GA program will always work for any person who has a desire to stop gambling. However, it will never work for the person who will not face squarely the facts about this illness.

3. How can you tell whether you are a compulsive gambler?

In GA, a compulsive gambler is described as a person whose gambling has caused growing and continuing problems in any department of life. Many members went through terrifying experiences before they were ready to accept help. Others were faced with a slow, subtle deterioration, which finally brought them to the point of admitting defeat.

4. Can a compulsive gambler ever gamble normally again?

No. The first bet to a problem gambler is like the first small drink to an alcoholic. Sooner or later he or she falls back into the same old destructive pattern. Once a person has crossed the invisible line into irresponsible uncontrolled gambling, he or she never seems to regain control.

5. Why can't a compulsive gambler simply use will power to stop gambling?

Most members recognize their lack of power to control their behavior.

Many problem gamblers can abstain for long stretches, but, caught off guard and under the right set of circumstances, started gambling again without thought of the consequences.

6. I only go on gambling binges periodically. Do I need GA?

Yes. In compulsive gamblers who have periodic binges, the intervening intervals are still marked by addictive behavior and withdrawal symptoms such as nervousness, irritability, frustration, indecision, and a continued breakdown in personal relationships.

7. How does someone stop gambling through the GA program?

One does this through bringing about a progressive character change within oneself. This can be accomplished by having faith in—and following—the basic concepts of the GA Recovery Program. There are no short cuts in gaining this faith and understanding. To recover from one of the most baffling, insidious, compulsive addictions will require diligent effort. Honesty, openmindedness, and willingness are the key words in recovery.

8. Can a person recover by himself/herself by reading GA literature or medical books on the problem of compulsive gambling?

Sometimes, but not usually. The GA program works best for the individual when it is recognized and accepted as a program involving other people. Working with other compulsive gamblers in a GA group, people seem to find the necessary understanding and support. They are able to talk of their past experiences and present problems in an area where they are comfortable and accepted. Instead of feeling alone and misunderstood, they feel needed and accepted.

9. What are some characteristics of a person who is a compulsive gambler? Personality traits frequently associated with compulsive gambling include an inability to accept reality, emotional insecurity, and immaturity. Many have the urge to avoid mature responsibility or to show off by appearing to be generous and successful winners.

10. Who can join GA?

Anyone who has a desire to stop gambling. There are no other rules or regulations concerning GA membership.

### 11. Why are members anonymous?

Anonymity has great value in attracting new members who initially might feel there is a stigma attached to the problem, and it represents a powerful reminder that we need always to place principles above personalities.

### 12. Is GA a religious society?

No. GA is composed of people from many religious faiths along with agnostics and atheists. The GA recovery program is based on acceptance of certain spiritual values, but the member is free to interpret these principles as he or she chooses.

Source: Adapted from Gamblers Anonymous. http://www.gamblersanonymous.org/qna.html

Gambling. See Pathological Gambling Disorder.

Gamma Aminobutyric Acid. See Neurotransmitters.

**Gamma Hydroxybutyric Acid (GHB)** Gamma hydroxybutyric acid (GHB) is a **benzodiazepine**-like drug synthesized as an odorless liquid or white powder and distributed locally. Users often mix it with alcohol but, like any other **depressant**, doing so can produce magnified and sometimes deadly results. Along with Rohypnol and **ketamine**, it is a notorious date-rape drug that is administered to victims prior to their being sexually assaulted. Because these drugs are often colorless and tasteless, they can be added to beverages and ingested without the victims' knowledge, and they leave the body so quickly it is difficult for anyone to prove the drug was involved in the assault. GHB analogs—drugs such as gamma butyrolactone (GBL) and 1,4-butanediol that are similar in function or structure—can be manufactured fairly easily from ingredients found in health food stores or on Internet sites, and they are frequently substituted for GHB.

GHB is also used for its euphoric effects; like alcohol, another CNS depressant, GHB is an **agonist** of GABA, the inhibitory **neurotransmitter** whose increased presence in the **brain** lowers anxiety levels and induces a sense of calm relaxation. Bodybuilders have also been known to **abuse** the drug for its reputed ability to promote muscle development. Since the mid-1990s, GHB use has spread to alarming levels. In 1994, 55 emergency room admissions involved GHB; 8 years later, there were 3,330, exceeded only by hospital visits involving **Ecstasy**. Statistics also show that young, mainly white males are the principal users.

GHB produces a wide range of effects depending on dosage and individual response. These include a lowered heart rate and blood pressure, nausea, dizziness, slurred speech, disorientation, clammy skin, dilated pupils, hallucinations, impaired memory, coma, and, possibly, respiratory depression and death. Normally a Schedule I drug under the **Controlled Substances Act**, GHB is a component of a Schedule III medication called Xyrem that treats symptoms of narcolepsy, a syndrome characterized by an uncontrollable desire to sleep.

Street names for this drug include Easy Lay, Georgia Home Boy, Goop, Grievous Bodily Harm, Liquid Ecstasy, Liquid X, and Scoop.

### Further Reading

U.S. Department of Health and Human Services, National Institute on Drug Abuse (NIDA), June 2007. Retrieved from http://www.nida.gov

- U.S. Department of Health and Human Services, National Institute on Drug Abuse. *Research Report Series: Hallucinogens and Dissociative Drugs*. NIH Publication No. 01-4209, March 2001.
- U.S. Department of Health and Human Services, Substance Abuse and Mental Health Services Administration (SAMHSA), August 2007. Retrieved from http://www.samhsa.gov
- U.S. Department of Justice, Drug Enforcement Administration (DEA), March 2008. Retrieved from http://www.usdoj.gov/dea

**Gateway Drugs** For decades, it has been assumed that the use of gateway drugs such as **alcohol** and **tobacco** escalates into the use of illicit drugs like **marijuana** and then to more addictive drugs like **cocaine** or **heroin**. However, recent studies suggest that this may not be the case.

According to a 2006 study by the American Psychiatric Association, people whose drug use escalates from alcohol to marijuana are no more likely to develop an **addiction** to drugs than those who follow a reverse pattern—using marijuana before abandoning it and substituting alcohol. Although the gateway progression is a common pattern, researchers report, it is not any more predictive of future addiction than the reverse pattern. This bears out the opinion of many scientists that drug **abuse** and addiction are based on individual biology and environmental factors; a belief supported by research into other patterns of drug use and abuse. Those factors, combined with drug availability, are the principal determinants of whether drug abuse occurs and the type of drug the individual is likely to use.

Some studies have shown, however, that the use of so-called harder drugs such as co-caine in young adulthood was strongly associated with drug use in adolescence, particularly the use of marijuana or **amphetamines**. Whether this is due to the gateway hypothesis or to the fact that the young adults involved were predisposed to drug abuse anyway is difficult to determine. As a result, some continue to argue that gateway drugs lead otherwise risk-free individuals into addiction, while others insist that teens who do not have genetic or other vulnerabilities to addiction are not likely to become addicted via exposure to gateway drugs alone. What many do agree is that in susceptible individuals, especially adolescents, gateway drugs are likely to be a route to later addiction because of the drugs' critical influences on the teens' developing **brains**.

### Further Reading

Hyde, Margaret O. Drugs 101. Minneapolis, MN: Twenty-First Century, 2003.

Generalized Anxiety Disorder. See Anxiety Disorders.

Generic Names. See Drug Nomenclature.

Genetics of Addiction Each of roughly 20,000 genes in the human genome gives rise to proteins, and each protein has essential roles in the cellular functioning of the entire body. This makes it exceedingly complicated to determine the effect one gene can have. Partly because of this complexity, scientists seem confident that there are no addiction or alcoholism genes that specifically or directly cause chemical dependence, but they are equally confident that variations in one or more of several dozen genes contribute substantially to a given individual's risk for developing the disease. If no environmental factors associated with addiction are present, someone with a genetic predisposition may not develop an addiction. If those factors are present, that same person is at a higher risk.

Although it has been observed for centuries that alcoholism tends to run in families, factual confirmation could not be made until late in the 20th century when genetic analysis became a reality. In 1989, amid growing evidence that specific electrical activity in the **brain** is related to a risk for alcoholism, the National Institute on Alcohol Abuse and Alcoholism instituted formalized studies into the genetics of the disease. That research is embodied in the ongoing Collaborative Study on the Genetics of Alcoholism (COGA).

Armed with newly developing technologies, scientists have since launched a flurry of research into the genetic underpinnings of addiction and other diseases. The wealth of data that they have been able to mine with the sequencing of the human genome in 2003 has allowed them to locate specific chromosomes bearing "candidate genes" that can increase the likelihood of addiction. Some may affect activity in the mesolimbic dopamine pathway where the neurological basis of addiction lies; others may affect chemical metabolism in such a way that potent substances are not metabolized properly; and others have as yet unknown mechanisms of action.

People inherit 2 versions of genes (alleles)—one from the mother and one from the father—and these alleles can differ slightly from one another. Comprised of amino acids called bases, one allele may have transposed or missing bases. Even if a single base is different, in what is known as a single nucleotide polymorphism (SNP), gene expression may or may not be significantly affected. This is why an allele from one parent may contribute to disease in a way that the other allele does not. If both parents pass on the variation, the chance of their offspring developing the disease is more likely. Allelic variation is only one form of genetic variation; another form occurs when someone inherits identical variants from both parents; even though the individual's 2 alleles are the same, they can vary from most of the population's.

After the Human Genome Project announced that human beings share 99.9 percent of the same genes (although that number was revised downward slightly in 2007), the National Institutes of Health, which sought to discover what the 0.1 percent difference might mean in terms of disease, launched a number of investigations. In summarizing a study related to addiction that was conducted by its Molecular Neurobiology Branch, the National Institute on Drug Abuse announced in August 2007 that of 89 genes that have been implicated in addiction, at least 21 seem to affect the memory circuitry of the brain.

Research is continuing to reveal more genes that may contribute substantially to the development of many diseases, not just addiction, and will help scientists predict risk, identify protective genetic mechanisms, and design therapeutic targets.

Many scientists believe that someday there will be a comprehensive listing of all genetic variations associated with addiction. Although a long way from complete, the list is evolving rapidly.

#### Some Genetic Variations Associated with Addiction

The following findings have emerged from studies of candidate genes. Since their reward pathways are similar to those of humans', mice were used in some of these studies.

- Allele A1 of the dopamine receptor gene DRD2 is found more frequently in cocaine
  addicts or alcoholics. This may be because people with the A1 allele have about 30 percent fewer D2 receptors than people with the A2 allele; they would likely have to consume more of the addictive substance in order to obtain or sustain the desired effect.
- Specific variations on the *CB1* gene for the *Cannabis* receptor may be related to the development of **marijuana** dependence in adolescents.

- By suppressing the action of the DAT protein in people with a specific genetic variant, cocaine inhibits the removal of dopamine from the brain, thus prolonging its effect.
- The *Mpdz* gene is associated with lessened **withdrawal** symptoms in mice addicted to barbiturates.
- Genomic analysis detected 2 sets of genes on chromosome 17 that are linked to addiction in people of European descent.
- Mice lacking the *Cnr1* cannabinoid receptor gene have a reduced reward response to **morphine**.
- Chromosome 6 may be implicated in opioid addiction.
- Allele 2 of the *CHRNA4* gene is more closely associated with addicted individuals who also have attention deficit hyperactivity disorder (ADHD).
- Nonsmokers are more likely to carry a protective variation of the CYP2A6 gene that
  results in decreased nicotine metabolism and reduces smoking behavior.
- Mice whose *Creb* genes have been removed in the laboratory are less likely to become
  dependent on morphine.
- In people who have 2 specific alleles of the ALDH\*2 gene, alcoholism is rare.
- Mice with a mutated form of the Per2 gene drink 3 times as much alcohol as other mice.

### Further Reading

Erickson, Carlton K. The Science of Addiction: From Neurobiology to Treatment. New York: Norton, 2007.

Kauer, Julie A. Addictive Drugs and Stress Trigger a Common Change at VTA Synapses. Neuron February 2003: 37(4), 549–550.

Nestler, Eric J., and Malenka, Robert. The Addicted Brain. *Scientific American*, September 2007. Retrieved from http://www.sciam.com/article.cfm?chanID=sa006&colID=1&articleID=0001E6 32-978A-1019-978A83414B7F0101

U.S. Department of Health and Human Services, National Institute on Drug Abuse (NIDA), June 2007. Retrieved from http://www.nida.gov

U.S. Department of Health and Human Services, National Institute on Drug Abuse. *The Science of Addiction: Drugs, Brains, and Behavior.* NIH Publication No. 07-5605, February 2007.

### GHB. See Gamma Hydroxybutyric Acid.

**Ghutka** A form of chewable, **smokeless tobacco**, ghutka—also known as gutka, gutkha, or betel quid—is a sweetish, chewable mixture combining **tobacco** with spicy and fruity ingredients. Among these are parts of the *Piper betle* plant, a spice native to India and nearby countries whose leaves are chewed for their mild stimulatory properties and contribution to oral hygiene. Ghutka also contains extracts of the areca nut and other flavorings such as cardamom, turmeric, cloves, saffron, and mustard seed. Available in tins or sachets, it is consumed in the same way Americans use moist snuff—users place a small amount between the gum and cheek and suck or chew, then swallow or spit out the saliva-laden residue.

Along with **bidis and kreteks**, which are smoked, ghutka is largely responsible for introducing most of the world's children to the use of, and ultimate **addiction** to, tobacco products. Statistics show that 30 percent of children in India's government-run school system are addicted to ghutka and among schoolchildren worldwide, the use of ghutka, bidis, and kreteks exceeds the consumption of U.S. **cigarettes**. A particular problem with

ghutka is the popular perception that it is as harmless as chewing gum, a belief supported by the fact that in certain parts of Southeast Asia, a tobacco-free version of ghutka is popular. In some areas, marketing approaches that target ghutka to youth have succeeded in making this and similar chewable forms of tobacco about 3 times more popular than smokable products.

Ghutka is responsible for the same diseases that other forms of tobacco cause: oral cancers and reproductive problems including lower birth weight babies. One disorder that appears to be specifically linked to the areca nut in ghutka preparations is oral submucous fibrosis, a stiffening of oral fibrous bands that prevents the user from opening his or her mouth. The condition is irreversible and may extend into the esophagus.

Although ghutka is not currently monitored in the United States, increased globalization is making this form of smokeless tobacco and many similar products become more widespread throughout the United States.

### Further Reading

- Califano, Joseph A., Jr. *High Society: How Substance Abuse Ravages America and What to Do About It.* New York: Perseus Books, 2007.
- U.S. Department of Health and Human Services. Nicotine Addiction: A Report of the Surgeon General. Centers for Disease Control and Prevention, Public Health Service, Center for Health Promotion and Education, Office on Smoking and Health, 1988.
- U.S. Department of Health and Human Services. *Targeting Tobacco Use: The Nation's Leading Cause of Death.* Centers for Disease Control and Prevention, 2003.
- U.S. Department of Health and Human Services. *The Health Consequences of Smoking: A Report of the Surgeon General.* Centers for Disease Control and Prevention, National Center for Chronic Disease Prevention and Health Promotion, Office on Smoking and Health, 2004.
- U.S. Department of Health and Human Services, Centers for Disease Control and Prevention (CDC), January 2008. Retrieved from http://apps.nccd.cdc.gov/osh\_faq
- U.S. Department of Health and Human Services, Centers for Disease Control and Prevention (CDC), November 2007. Retrieved from http://www.cdc.gov/tobacco
- U.S. Department of Health and Human Services, National Cancer Institute (NCI), December 2007. Retrieved from http://www.cancer.gov/cancertopics/tobacco
- U.S. Department of Health and Human Services, National Institute on Drug Abuse. *Research Report Series: Tobacco Addiction*. NIH Publication No. 06-4342, July 2006.

Glia. See Brain and Addiction.

Glutamate. See Neurotransmitters.



Habituation. See Tolerance.

Hair-Pulling Addiction. See Trichotillomania.

Hallucinogen Persisting Perception Disorder (HPPD). See Flashbacks.

**Hallucinogens** Hallucinogenic substances, drugs that produce unreal perceptions of sight, smell, taste, touch, or hearing that do not come from external sources, have been used for centuries, especially by certain populations. Also known as psychedelics or club drugs because they are often used by people frequenting nightclubs to alter mood, they do not necessarily produce hallucinations unless they are ingested in high doses.

Hallucinogens were originally derived from plants and fungi until the means were developed to manufacture synthetic hallucinogens in a laboratory. For a long time, hallucinogens' mode of action had not been well understood, but researchers have learned relatively recently that hallucinogenic plants affect serotonin receptors in **brain** regions where mood, perception, and sensory signals are processed. Since hallucinogens at high dosages are also neurotoxins, that is, poisonous to the neurons of the brain—the long-term devastation they can cause goes well beyond the immediate dangers they pose in terms of distorted perceptions.

Common hallucinogens include dextromethorphan, Ecstasy, ketamine, lysergic acid diethylamide (LSD), mescaline, phencyclidine (PCP), psilocybin and other tryptamines, salvinorin A, and flunitrazepam and gamma hydroxybutyric acid (GHB), both technically depressants.

Some hallucinogens that were originally developed as general anesthetics, such as PCP and ketamine, are known as dissociative hallucinogens because they cause the user to feel detached from his or her surroundings. Sometimes the cough suppressant dextromethorphan is included in this group. Some hallucinogens are regarded as **stimulants** because they elevate heart rate, blood pressure, and body temperature. It is not possible to predict how each individual will react to hallucinogens. Some experience pleasant distortions of time, space, and perceptions whereas others may have intensely disorienting and frightening experiences. Months after using hallucinogens, people may experience **flashbacks**, in which unpredictable bursts of visual or auditory memories or disorientation occur. In

Substance/Drug	Intoxicating Effects	Potential Health Consequences
Hallucinogens Ketamine LSD MDMA (Ecstasy)	Altered states of perception, feeling, time and distance, nausea, hallucinations, heightened senses	Flashbacks, sleeplessness, persistent mental disorders, paranoia, cardiac arrest
PCP		Source: NIDA, DEA

Hallucinogens Chart

time, the intensity of these episodes may diminish. Psychotic-like reactions involving surreal sensations and bizarre behavior have been known to occur both during hallucinogen use and during flashbacks.

In the 1960s and 1970s, many people experimented with hallucinogens such as LSD, mescaline, and psilocybin. Hallucinogen **abuse** has declined somewhat, but **addictions** experts are concerned that a resurgence seemed to occur during the 1990s, and, by 1999, 1 out of every 6 college students reported using hallucinogens. An estimated 1 million Americans who are 12 years or older use them currently. Experts attribute this upswing to the emergence of Ecstasy as a party drug among junior and senior high school students. Initially popular as a club drug at psychedelic raves and nightclubs, Ecstasy is also increasingly seen in adults in their 20s and 30s.

A relative newcomer to the club scene is salvinorin A, also known as divinorin A, which is an extract of the mint-like herb known as salvia or sage and grown primarily in Mexico and South America. Although it has not yet been scheduled under provisions of the **Controlled Substances Act (CSA)**, it is subject to international controls and many U.S. states have outlawed its use or distribution. Its effects are similar to those of LSD or ketamine, and it is used primarily by adolescents and young adults.

Some hallucinogens can be addictive. In surveys, nearly half of the adolescents who used the drugs met diagnostic criteria for addiction, and more than half reported **with-drawal** symptoms and psychological distress when the drug was discontinued. In research studies with animals that, among other things, evaluate the addictive potential of various substances, the animals came to prefer Ecstasy to other naturally pleasurable stimuli; this response is viewed as a hallmark of addiction.

A number of phenethylamine and tryptamine analogs (2 classes of psychoactive chemical compounds that can act as **neurotransmitters** or neuromodulators with hallucinogenic properties) have entered the illegal drug market in recent years. In an effort to control their manufacture, distribution, and use, the Drug Enforcement Agency took emergency measures to place some of them on Schedule I under the CSA so that individuals trafficking in them can be prosecuted. To the concern of drug officials, more new drugs in this class continue to be synthesized.

See also Drug Classes; Appendix B.

### Further Reading

Califano, Joseph A., Jr. *High Society: How Substance Abuse Ravages America and What to Do About It.* New York: Perseus Books, 2007.

Hoffman, John, and Froemke, Susan, eds. Addiction: Why Can't They Just Stop? New York: Rodale, 2007.

- Home Box Office (HBO). In partnership with the Robert Wood Johnson Foundation, the National Institute on Drug Abuse, and the National Institute on Alcohol Abuse and Alcoholism. Addiction: Why Can't They Just Stop? Documentary. March 2007.
- Ketcham, Katherine, and Pace, Nicholas A. *Teens Under the Influence: The Truth About Kids, Alcohol, and Other Drugs.* New York: Ballantine Books, 2003.
- U.S. Department of Health and Human Services, National Institute on Drug Abuse (NIDA), June 2007. Retrieved from http://www.nida.gov
- U.S. Department of Health and Human Services, National Institute on Drug Abuse. Research Report Series: Hallucinogens and Dissociative Drugs. NIH Publication No. 01-4209, March 2001.
- U.S. Department of Health and Human Services, Substance Abuse and Mental Health Services Administration (SAMHSA), August 2007. Retrieved from http://www.samhsa.gov
- U.S. Department of Justice, Drug Enforcement Administration (DEA), March 2008. Retrieved from http://www.usdoj.gov/dea

Hangovers Withdrawal from drugs takes many forms depending on the drug or drugs. Hangovers are generally considered a relatively mild form of withdrawal from alcohol. Beginning within hours of consuming the last alcoholic beverage, hangovers produce symptoms ranging from a dry mouth, sleep disturbances, and mild headaches to nausea, trembling, anxiety, depression, and sensitivity to light and sound. Severe withdrawal from alcohol entails intense **craving** and psychological discomfort, nausea and diarrhea, mental confusion, hallucinations, even seizures. If these are accompanied by an elevated heart rate, rapid breathing, disorientation, blackouts, and delirium tremens, alcohol withdrawal is a life-threatening medical emergency.

As a diuretic, alcohol increases the rate of urination, which drains essential fluids from the body, including water, and leads to dehydration, which produces many characteristic hangover symptoms. If the impurities and byproducts produced during alcohol's fermentation and distillation accumulate in the body, the symptoms may be more severe; this is particularly true if the individual drinks several different kinds of alcoholic products throughout the duration of the drinking event. Some degree of toxicity from **acetaldehyde** buildup in the body can be expected if the drinker consumes alcohol quickly or in quantities more than the liver can efficiently metabolize. The **brain** too is affected; since alcohol is a **depressant** that suppresses the excitatory **neurotransmitter** glutamate, the neurotransmitter must rebound to normal levels when the person stops drinking. The effect of rising glutamate levels interferes with sleep and produces the anxiety, tremors, and restlessness associated with hangovers. Some **addictions** experts refer to the effort on the part of the brain to normalize its chemical levels as rebound hyperexcitability.

Although people believe in hangover remedies like black coffee or fatty foods, there are no hangover cures—time is the best remedy. However, drinking large quantities of water when consuming alcohol can help prevent the buildup of toxins in the body, or drinking fruit juice or sports drinks the next day to replace the body's fluids can be helpful. Aspirin and similar compounds should be used carefully, because they can irritate an already inflamed gastrointestinal tract.

Hard Drugs vs. Soft Drugs "Hard" and "soft" are terms used to describe drugs based on addictive liability and potency. Some countries, such as the Netherlands, base drug-use legislative policies on sharp distinctions between the two groups. In the United States, the distinction is not relevant in legal terms because the laws are specific to each class of drug, or schedule, as laid out in the Controlled Substances Act, but many Americans apply these terms in casual usage.

Soft drugs are usually regarded as the nonaddictive or mildly addictive drugs whose penalties for use, if any, are less severe. Examples are **hallucinogens** such as LSD and **mescaline**; some countries and legislative jurisdictions also regard **marijuana** as a soft drug, but many do not. Hard drugs are highly addictive and capable of causing serious harm to the user, even death. They include **opiates** like **heroin** and **morphine** as well as **cocaine** and **methamphetamine**. Alcohol and **nicotine** are also considered hard drugs for their addictive liability and severe potential for damaging health.

Drugs that fall in the middle of these two extremes include caffeine and **Ecstasy** and, in some areas, marijuana. Although there has been some effort on the part of U.S. government and local drug officials to blur the distinction between soft and hard drugs to discourage the use of all drugs, most **addictions** experts believe the distinctions should be retained to give the public an accurate assessment of the relative risks the 2 groups pose to users.

**Hard Liquor vs. Soft Liquor** Some distinguish between distilled spirits like whiskey and fermented products like beer as, respectively, hard and soft liquor, but there is no difference in the active ingredient, ethyl alcohol. Regardless of how it is delivered in each beverage, a given amount of ethyl alcohol has the same effect. Confusion arises over the percentage of alcohol a given drink may contain. A 12-oz. bottle of beer, so-called soft liquor, contains 5 percent ethyl alcohol, or .6 ounces. Eighty-proof hard liquor contains 40 percent alcohol; thus, a 1-oz. shot contains .4 ounces. Whether consuming a beer or tossing down a shot of hard liquor, each drinker is consuming about half an ounce of ethyl alcohol.

In the United States, alcohol "proof" is twice the percentage of alcohol as measured by volume, so a 180-proof bottle of distilled liquor contains 90 percent alcohol. Most mixed drinks contain more than 1 ounce of alcohol, so their strength cannot accurately be determined without knowing both the number of ounces and the proof of the alcohol they contain.

**Hash (Hashish) and Hashish Oil** Also called hash, hashish is a potent, resinous product of the *Cannabis* plant containing a high percentage of delta-9-tetrahydrocannabinol (THC), the psychoactive component in **marijuana**. Although hashish oil comes from the same plant, it is not a product of hashish but is extracted from the plant by means of a solvent.

After flowering, female marijuana plants grow hairline projections called trichomes that are rich in resinous hashish. They are collected, dried, and compressed into various cakelike blocks or other forms of hashish, pieces of which can be crumbled and smoked in a **pipe** or baked into certain foods such as brownies or cookies. The THC content is about 5 percent, whereas that of the so-called oil is about 15 percent and varies in color and odor depending on the type of solvent used in its extraction. A drop of the oil is sometimes placed on regular **cigarettes** to create drug vehicles that are similar to marijuana joints.

Although a great deal of marijuana production occurs in North and South America, most of the hash imported into the United States comes from the Middle East, North Africa, Pakistan, and Afghanistan. Storage decreases the strength of the product and many smuggled-in drugs are several years old before they get into the hands of the average user in the United States. Many secret growing laboratories have been established in the United States where cultivation of high-grade marijuana and hashish under tightly controlled conditions is possible.

Hashish and hashish oil are on Schedule I of the **Controlled Substances Act**. Although they have no legally accepted medical uses, they are known to be effective antiemetics and are sometimes used illegally by cancer patients suffering from nausea and vomiting of

chemotherapy. Overdosing on hashish can produce excessive fatigue, hallucinations, paranoia, or other symptoms of psychosis.

# Further Reading

- Califano, Joseph A., Jr. *High Society: How Substance Abuse Ravages America and What to Do About It.* New York: Perseus Books, 2007.
- Hoffman, John, and Froemke, Susan, eds. *Addiction: Why Can't They Just Stop?* New York: Rodale, 2007.
- Home Box Office (HBO). In partnership with the Robert Wood Johnson Foundation, the National Institute on Drug Abuse, and the National Institute on Alcohol Abuse and Alcoholism. Addiction: Why Can't They Just Stop? Documentary. March 2007.
- Ketcham, Katherine, and Pace, Nicholas A. *Teens Under the Influence: The Truth About Kids, Alcohol, and Other Drugs.* New York: Ballantine Books, 2003.
- U.S. Department of Health and Human Services, National Institute on Drug Abuse (NIDA), June 2007. Retrieved from http://www.nida.gov
- U.S. Department of Health and Human Services, Substance Abuse and Mental Health Services Administration (SAMHSA), August 2007. Retrieved from http://www.samhsa.gov
- U.S. Department of Justice, Drug Enforcement Administration (DEA), March 2008. Retrieved from http://www.usdoj.gov/dea

#### Hazelden Foundation. See Minnesota Model.

Hemp Hemp, the fibrous product of *Cannabis* whose name is sometimes used as a synonym for the marijuana-producing plant, is one of the world's oldest sources of fiber and was widely used for paper and textiles until the Industrial Revolution. In World War II, U.S. farmers were encouraged to grow the plant to replace supplies no longer available through Japanese-controlled agricultural sources. Since then, because hemp is viewed as the "marijuana plant," there are prohibitions against cultivating it in the United States even though it can be used for food or fuel and its seed oils are of value in the production of paints and other materials. Environmentalists are working to change U.S. law because hemp is easy to cultivate, grows quickly, requires no pesticides, and is fully biodegradable. It could replace other materials now used in industrial manufacturing that produce a high degree of waste and have significantly negative environmental impacts.

Aware of its value, many European countries and Canada issue licenses to grow the plant, exempting it from international drug laws in recognition that certain agricultural conditions and breeding practices can yield plants of high-quality fiber with little or no concentrations of THC. As global pressures mount to produce more green products, it is likely that hemp cultivation will once again be permitted in the United States to meet demand for this versatile raw material.

# Further Reading

Robinson, Rowan. The Great Book of Hemp: The Complete Guide to the Environmental, Commercial, and Medicinal Uses of the World's Most Extraordinary Plant. Rochester, VT: Park Street, 1995.

**Heroin** A powerful, highly addictive **opiate** synthesized from **morphine**, heroin is a Schedule I drug under the **Controlled Substances Act**. Although it can be imported from Southeast Asia (Afghanistan in particular), Mexico and South America are primary sources.

South American heroin is usually the white-to-dark brown variety most often seen on the East Coast, while the Mexican black tar variety is seen more on the West Coast. The difference in color and texture of the heroin product depends on manufacturing processes and additives.

Although heroin was initially used as a pain medication in the early 20th century and developed to treat morphine **addiction**, it turned out to be somewhere between 2 to 10 times more addictive than the drug it was designed to replace. By 1914, heroin had become subject to legal controls and soon all use was pronounced illegal. Today, despite its powerful analgesic properties, it is considered to have no medical value even though other **opium** derivatives are widely used in medicine.

Heroin is a popular recreational drug, and there is some concern that newer manufacturing processes that allow the smoking or snorting of heroin have increased its use by those who reject intravenous administration, which has the potential for spreading HIV, hepatitis, or other diseases. Although users of the Mexican variety must dissolve and inject the drug, those who purchase the powder tend to avoid IV use. Believing they are buying high-quality heroin when they purchase the drug on the street, users are often buying a product cut with sugar, starch, acetaminophen, or a number of other ingredients. Nevertheless, the purity of heroin sold today has increased; in the past, a "bag"—a specific unit of heroin—routinely contained 1 to 10 percent pure heroin; today it is more likely to contain 10 to 70 percent. This level of purity has contributed to increased addiction, especially among young adults who mistakenly believe that smoking or snorting the drug is less addicting than IV injections and thus start using the drug less cautiously. Overall, heroin use nationwide appears to be decreasing, although some coastal cities report higher use.

Like that of many other opiates, the short-term effect of heroin is a sudden rush of euphoria and relaxation followed quickly by intermittent periods of dozing known as nodding off. An overdose may include respiratory depression, clammy skin, seizures, and, ultimately, coma and death. Longer-term use can lead to heart or liver disease and a variety of pulmonary disorders based in part on the overall physical debilitation that accompanies drug use. Among intravenous users, collapsed veins and serious infections can arise. **Tolerance** to the drug mounts quickly, and **withdrawal**, which can begin as soon as a few hours after the last dose, are notorious for the high degree of misery they cause, including diarrhea and vomiting, muscle and bone pain, agitation, and intense **craving**. Sudden withdrawal from heroin can be dangerously traumatic to the body, even fatal.

In 1997, recognizing that opiate addictions must be treated as a public health problem, the National Institutes of Health (NIH) convened a panel to address heroin addiction and **treatment**. In acknowledging the tremendous value of drugs like **methadone** or **buprenorphine** that block the effect of the heroin on the brain's opiate receptors, the NIH panel stressed the importance of removing legal barriers to such treatments. It also recommended that supportive behavioral therapies be made broadly available since research has shown that cognitive behavioral therapy can be very useful in treating opiate addiction.

Street names for heroin include Black Tar (or Negra), H, Horse, Junk, Skag, and Smack.

### Further Reading

Califano, Joseph A., Jr. *High Society: How Substance Abuse Ravages America and What to Do About It.* New York: Perseus Books, 2007.

Hoffman, John, and Froemke, Susan, eds. *Addiction: Why Can't They Just Stop?* New York: Rodale, 2007.

- Home Box Office (HBO). In partnership with the Robert Wood Johnson Foundation, the National Institute on Drug Abuse, and the National Institute on Alcohol Abuse and Alcoholism. Addiction: Why Can't They Just Stop? Documentary. March 2007.
- Ketcham, Katherine, and Pace, Nicholas A. Teens Under the Influence: The Truth About Kids, Alcohol, and Other Drugs. New York: Ballantine Books, 2003.
- U.S. Department of Health and Human Services, National Institute on Drug Abuse (NIDA), June 2007. Retrieved from http://www.nida.gov
- U.S. Department of Health and Human Services, National Institute on Drug Abuse. Research Report Series: Heroin Abuse and Addiction. NIH Publication No. 05-4165, May 2005.
- U.S. Department of Health and Human Services, Substance Abuse and Mental Health Services Administration (SAMHSA), August 2007. Retrieved from http://www.samhsa.gov
- U.S. Department of Justice, Drug Enforcement Administration (DEA), March 2008. Retrieved from http://www.usdoj.gov/dea

### Hippocampus. See Brain and Addiction.

**Hookah** Also known as a waterpipe, a hookah is a Middle Eastern device used for smoking **tobacco** or fruity, tobacco-like substances whose smoke is filtered through water or other liquid held in the base. The smoking material is placed in a small bowl at the top, and, as it burns, smoke circulates through the liquid to pick up moisture and temper the harshness of the smoke. Smokers inhale from 1 or more of several small, flexible hoses projecting from the sides of the hookah. In some cultures, smoking a hookah with others is a social ritual that may occupy 30 to 45 minutes. In other cultures, some use hookahs for smoking marijuana or other psychoactive drugs.

An increase in the Arab-American population in the United States has helped fuel the increasing popularity of smoking hookahs, a practice now spreading to other cultures in urban areas and university settings. Hookah bars and cafes are growing in number, creating concern among health professionals about the widening trend of younger people to be attracted to using fashionable hookahs to consume **nicotine** or other noxious substances. Given the variables involved in using a waterpipe—the nature of the material smoked, the liquid through which it is filtered, or the temperature at which it is burned, for example—the health effects of smoking tobacco through a hookah have not been definitively ascertained. Some suggest that the extended ritual delivers more toxins than an entire pack of **cigarettes**, while others claim that tobacco smoked through a hookah is filtered in a way that it cannot deliver the same level of carcinogens or produce as much carbon monoxide as cigarettes and **cigars**.

Jurisdictions concerned about the adverse health effects of smoking hookahs have banned their use. Consequently, hookah cafes, which are sometimes known as **shisha** bars for a popular type of sweetened tobacco frequently smoked in hookahs, are prohibited in many cities unless their managers have obtained special permits. In some areas, "shisha" is used as a synonym for "hookah."

#### Harmful Effects

A hookah pipe is traditionally used to smoke a tobacco mixture called shisha, which contains tobacco and flavorings such as fruit pulp, molasses, and honey. The hookah pipe uses coals to heat the shisha, and the smoke that is created passes through tubes and water so it is cooled before it is inhaled.

According to the American Cancer Society, several types of cancer as well as other negative health effects have been linked to smoking a hookah pipe. Passing the smoke through water may remove some compounds, but research shows that many toxins remain in the water-filtered smoke. These toxins include nicotine, which is the highly addictive compound in tobacco smoke; thus, hookah users suffer the same effects of nicotine use (e.g., increase in blood pressure and heart rate and change in dopamine production in the brain) that occur in cigarette smokers.

When smoking shisha, a person not only inhales tobacco smoke but also inhales smoke from the burning flavorings. Because hookah smoking is a relatively new activity in the United States, very limited research has been conducted on the health effects of inhaling smoke from the flavored substances.

# Further Reading

U.S. Department of Health and Human Services, Centers for Disease Control and Prevention (CDC), November 2007. Retrieved from http://www.cdc.gov/tobacco

"Huffing." See Inhalants.

**Hycomine.** See Hydrocodone.

**Hydrocodone** Formulated as cough suppressants and analgesics that share properties with **codeine** and **morphine**, hydrocodone-containing products are among the most frequently prescribed **opiates** in the United States. A semi-synthetic opioid, hydrocodone is an active ingredient in a broad array of medications. Lortab ASA contains hydrocodone and aspirin, Vicoprofen contains hydrocodone and ibuprofen, and Hycomine contains hydrocodone and an antihistamine. Hydrocodone acetaminophen combinations such as Vicodin or Lorcet, which represent about 80 percent of all hydrocodone prescriptions, are associated with liver damage if used excessively.

With analgesic potency equivalent to or exceeding that of oral morphine, hydrocodone products are widely abused. Given their wide availability as prescribed oral pharmaceuticals, no underground industry seems to exist for manufacturing them. Instead, addicts usually obtain the drugs by doctor shopping, theft, fraudulent Internet purchases, or from friends or acquaintances. The drug is being abused in ever-greater numbers even by children; so alarming is the escalation, as evidenced by hydrocodone-associated emergency room admissions and deaths, regulatory agencies are considering tightening restrictions on its use. Currently, all products marketed in the United States are either Schedule III combination products primarily intended for pain management or Schedule V antitussive medications often marketed in liquid formulations to control coughing under the **Controlled Substances Act**. These schedules may change to reflect the risks of using these addictive and dangerous drugs.

Street names for hydrocodone and its products include Hydro, Norco, and Vikes.

## Further Reading

Califano, Joseph A., Jr. *High Society: How Substance Abuse Ravages America and What to Do About It.* New York: Perseus Books, 2007.

- Hoffman, John, and Froemke, Susan, eds. Addiction: Why Can't They Just Stop? New York: Rodale, 2007.
- Home Box Office (HBO). In partnership with the Robert Wood Johnson Foundation, the National Institute on Drug Abuse, and the National Institute on Alcohol Abuse and Alcoholism. Addiction: Why Can't They Just Stop? Documentary. March 2007.
- Ketcham, Katherine, and Pace, Nicholas A. *Teens Under the Influence: The Truth About Kids, Alcohol, and Other Drugs.* New York: Ballantine Books, 2003.
- U.S. Department of Health and Human Services, National Institute on Drug Abuse (NIDA), June 2007. Retrieved from http://www.nida.gov
- U.S. Department of Health and Human Services, Substance Abuse and Mental Health Services Administration (SAMHSA), August 2007. Retrieved from http://www.samhsa.gov
- U.S. Department of Justice, Drug Enforcement Administration (DEA), March 2008. Retrieved from http://www.usdoj.gov/dea

**Hydromorphone** A Schedule II drug under provisions of the **Controlled Substances Act**, hydromorphone is an opioid analgesic 2 to 8 times more potent than **morphine**. It can be obtained in tablets, which are dissolved and injected much like **heroin**, as a suppository, or in multiple-dose vials. Highly addictive, hydromorphone is the active ingredient in Palladone, which was approved by the Food and Drug Administration in September 2004 for managing persistent pain. Later findings showing Palladone could alter other drug levels in the body led to the suspension of marketing in September 2005, but other prescription pain relievers that contain hydromorphone continue to be diverted to the illicit market.

Like other **opiates**, hydromorphone produces relaxation, euphoria, sleepiness, and constipation; in high or toxic doses, it can result in respiratory depression, reduced blood pressure, coma, and death. Opioid **antagonists** such as naloxone are not only used in the **treatment** of **addiction** to hydromorphone but can be specific antidotes for overdose by binding to the brain's receptors for the drug. Used legitimately for medical purposes under the trade name Dilaudid, hydromorphone has also been given various street names such as D, Dillies, Dust, Footballs, Juice, and Smack.

### Further Reading

- Califano, Joseph A., Jr. *High Society: How Substance Abuse Ravages America and What to Do About It.* New York: Perseus Books, 2007.
- Hoffman, John, and Froemke, Susan, eds. Addiction: Why Can't They Just Stop? New York: Rodale, 2007
- Home Box Office (HBO). In partnership with the Robert Wood Johnson Foundation, the National Institute on Drug Abuse, and the National Institute on Alcohol Abuse and Alcoholism. Addiction: Why Can't They Just Stop? Documentary. March 2007.
- Ketcham, Katherine, and Pace, Nicholas A. *Teens Under the Influence: The Truth About Kids, Alcohol, and Other Drugs.* New York: Ballantine Books, 2003.
- U.S. Department of Health and Human Services, National Institute on Drug Abuse (NIDA), June 2007. Retrieved from http://www.nida.gov
- U.S. Department of Health and Human Services, Substance Abuse and Mental Health Services Administration (SAMHSA), August 2007. Retrieved from http://www.samhsa.gov
- U.S. Department of Justice, Drug Enforcement Administration (DEA), March 2008. Retrieved from http://www.usdoj.gov/dea

**Hypersexuality** Strictly defined, hypersexuality is a very high rate of sexual activity that is of a compulsive nature and suggests the presence of other disorders. In some people suffering

from bipolar disease, hypersexuality may be a symptom of the manic phase of their illness. It can also be a sign of certain **brain** injuries or disease. Thus it is not synonymous with a **sexual addiction** nor is it necessarily a symptom.

Whatever its cause, hypersexuality can take many forms: pronounced obsessions or sexual encounters with other people, compulsive masturbation, or an excessive exposure to **pornography**. Diagnosis depends both on the degree of sexual activity as well as on the underlying causes. A healthy libido and vigorous sex drive alone are not symptomatic of hypersexuality. Instead, experts agree that disrupted functioning and other negative consequences must be present before a diagnosis of hypersexuality should be made, and the disorder must be assessed in terms of its origins in bipolar disease, **impulse control disorder** and sexual addiction, or relevant brain pathology.

In the past, female hypersexuality was known as nymphomania; in males, the same symptoms were called satyriasis. Hypersexuality has replaced both of these in mental health terminology.

**Ibogaine** Ibogaine is a hallucinogenic drug derived from the African shrub *Tabernanthe iboga*. Used by indigenous groups as a **stimulant** in healing and initiation ceremonies, in high doses it is a powerful psychedelic. It is slowly gathering mainstream attention as an antiaddiction drug. Since the 1960s, when an addict accidentally discovered the drug's efficacy in reducing his symptoms of **withdrawal** and **craving** associated with **heroin** use, there has been intense interest in learning how the drug works in the **brain**. Studies have shown that ibogaine metabolism in the body produces another substance, noribogaine, which evidently blocks the brain receptors that control craving; it also tends to boost levels of serotonin and dopamine, which enhances a user's overall sense of well-being and relieves withdrawal symptoms. The research suggests it can be effective in treating nicotine, alcohol, **methamphetamine**, and **cocaine** addictions, and perhaps even compulsive behaviors.

Despite significant excitement over the drug's potential, many are dissuaded by its daunting side effects. Even at therapeutic doses, it can produce nausea, vomiting, uncoordinated movements, and exhausting psychedelic experiences that last for a day or more; at higher doses, it can be toxic and produce cardiac arrhythmias. Although the U.S. Food and Drug Administration approved trials of the drug in 1993, the National Institute on Drug Abuse (NIDA) elected not to fund it, partly because of these side effects. Nevertheless, many countries allow drug **addiction** clinics to conduct **treatment** using ibogaine as an experimental drug, and evidence is building that it can be effective with even a single dose, especially if the treatment is followed by counseling. Although not funding studies directly, the NIDA is supporting ibogaine research with indirect grants, and Canada recently approved a case study of people seeking ibogaine-based treatment for **opiate** addiction.

In 1967, along with other **hallucinogens** such as LSD, ibogaine was classified as a Schedule I controlled substance under the **Controlled Substances Act** in the United States.

### Further Reading

Alper, Kenneth R., and Glick, Stanley, eds. *Ibogaine: Proceedings from the First International Congress*. San Diego: Academic Press, 2001.

U.S. Department of Health and Human Services, National Institute on Drug Abuse. Research Report Series: Hallucinogens and Dissociative Drugs. NIH Publication No. 01-4209, March 2001. Impulse Control Disorders (ICDs) Also known as behavioral addictions, impulse control disorders are defined by compelling urges to perform acts that may give immediate pleasure but have negative consequences and cause remorse later. They are similar to **obsessive-compulsive disorders** (OCDs), but the latter represent an anxiety-driven need to quiet repetitive and troublesome thoughts by performing compulsive, irrational, ritualized acts. Impulsive behaviors like suddenly deciding to buy unneeded items, on the other hand, are usually associated with gratification of some kind, at least temporarily. When they become pathological—occurring to such a degree that an individual's ability to function or behave appropriately is impaired—they are considered impulse control disorders. Like those with obsessive-compulsive disorders or **conduct disorders**, people with impulse control disorders are likely to have an **anxiety disorder** or depression, and are usually more susceptible to substance abuse.

In the 4th edition of its *Diagnostic and Statistical Manual of Mental Disorders*, the American Psychiatric Association (APA) describes individuals suffering from impulse control disorders as unable to resist impulsive behaviors that may be harmful to themselves or others. Their acts are usually not premeditated and can seldom be controlled by willpower because they are performed to relieve the increasing tensions or arousal which typically precede it.

Most experts agree that 9 disorders meet appropriate criteria: **compulsive computer use** (Internet addiction), **compulsive shopping**, **self-injury** (including cutting behaviors), **intermittent explosive disorder** (rage addiction), **kleptomania** (stealing), pathological gambling, **pyromania** (fire-starting), **sexual addiction**, and **trichotillomania** (pulling out one's hair). Some mental health professionals do not agree that these behaviors are **addictions** even though they meet a principal diagnostic criteria—they are characterized by a repeated **compulsion** to engage in an activity despite the adverse consequences of doing so.

Some impulse control disorders that are not associated with addiction include attention-seeking behaviors or antisocial and narcissistic disorders. Eating disorders, including so-called food addictions, are complex and cannot be easily categorized; many experts feel they should be classified as anxiety or depressive disorders, although one form, bulimia nervosa, is regarded by some mental health professionals as an impulse control disorder. Some experts regard novelty-seeking (or risk-taking) as an impulse control disorder in which the individual engages in high-risk behaviors like bungee-jumping or extreme sports for the rush they deliver. Kleptomania and other thrill-seeking behaviors are frequently seen in the same individual, and there is speculation that the neurotransmitter norepinephrine may be partly responsible. However, the APA has yet to include risky behavior or novelty-seeking as symptoms of the mental disorders it has identified.

Most behavioral addictions start in childhood, although some emerge in late adolescence or adulthood. Even if children experience urges to steal, it is not until later that the urges become compelling and the older or grown children have the independent means to act on them. Despite earlier beliefs to the contrary, researchers are learning that impulse control disorders are not likely to have originated with a precipitating trauma or parental neglect or abuse. Instead, increasing evidence points to a combination of neurobiological factors that combine with genetic and environmental influences, and there is a clinically significant correlation between many of these disorders and **alcoholism** or other substance abuse.

Diagnosis can be difficult, principally because of patient reluctance to admit to certain behaviors. Furthermore, in adolescents, their youth already predisposes them to risky and impulsive behaviors that are part of the maturing process, and this can lead to misdiagnosis. Parents can help by being attuned to significant deviations from so-called normal levels of teenage behavior. Another factor complicating diagnosis is the fact that many healthcare

professionals, unaware of the prevalence or manifestations of the diseases, view the symptoms as diagnostic of a manic-depressive illness (bipolar disorder), obsessive-compulsive disorder, major depressive disorder, or borderline personality disorder, and patients are frequently prescribed inappropriate medications or therapies that do little to treat the real problem. This has caused a significant portion of people to consider suicide as the only way to end the torment their disease has caused them and the people who care about them.

### **FAQs about Impulse Control Disorders**

1. What causes impulse control disorders?

There is no single cause; impulse control disorders are complicated illnesses that arise from biology, genes, and/or environment.

2. Are impulse control disorders chronic?

Although impulse control disorders do not simply disappear, the behavior may be arrested for long periods. After treatment ends and impulses have stopped, however, those afflicted must remain vigilant to avoid things that might trigger new urges. Most people resume the behavior at some point if the illness is not managed.

- 3. Is there a genetic component to impulse control disorders?
  - There is evidence to suggest that it is common to find several members of the same family with similar disorders.
- 4. Once the disorder is treated, will another one take its place?

  Some people do shift from one addiction to another. Education, treatment, and counseling help control this tendency.
- 5. Does an impulse control disorder indicate a failing of character?

  No, people do not lack willpower or moral character just because they suffer from an impulse control disorder. They are psychiatric illnesses of the brain and can be treated.
- 6. How can someone with an impulse control disorder be helped?

Most people with impulse control disorders do not think they need treatment and may need to suffer serious consequences of their behavior before they find or accept treatment. Presenting education and treatment options to the afflicted person can make a difference. Also, support groups for family and friends of those afflicted by impulse control disorders may have suggestions for urging the person into treatment.

Source: Adapted from: Grant, 2003.

Impulse control disorders are associated with the area of the **brain** that processes reward and pleasure. Research findings suggest that they may be related to low levels of serotonin, and the effectiveness of serotonin reuptake inhibitors and opioid **antagonists** in treating them tends to confirm this. Evidence for a genetic basis is also supported by studies showing that pathological gambling is more common in the identical twin of someone suffering from the disease than it is in unaffected identical twins. Unfortunately, even if patients can admit the nature of their addiction to others, many do not know that they are suffering from a treatable psychiatric disease.

Although some impulse control disorders are relatively uncommon, anywhere from 8 to 35 million Americans are afflicted with some form of them, and they create major problems for families. Once the disorders are properly diagnosed and assessed to determine the variables that apply in individual cases, they can be treated effectively with appropriate combinations of medication and cognitive behavioral therapy. Adolescents, whose developing brains leave them particularly susceptible to the influences that help foster impulse control disorders, respond well to early **treatment**. Since about half of the people diagnosed also have a history of substance abuse, it is essential that both disorders be treated at the same time.

# Further Reading

American Psychiatric Association. *Diagnostic and Statistical Manual of Mental Disorders*, 4th Edition, Text Revision. Washington, DC: American Psychiatric Association, 2000.

Davis, Caroline. Addiction and the Eating Disorders. *Psychiatric Times* February 2001. Retrieved from http://www.psychiatrictimes.com/p010259.html

Grant, Jon E., and Kim, S. W.. Stop Me Because I Can't Stop Myself: Taking Control of Impulsive Behavior. New York: McGraw-Hill, 2003.

Hyman, S. E., and Malenka, R. C. Addiction and the Brain: The Neurobiology of Compulsion and Its Persistence. *Nature Reviews Neuroscience* 2001: 2(10), 695–703.

Peele, Stanton. Is Gambling an Addiction Like Drug and Alcohol Addiction? *Electronic Journal of Gambling Issues* February 2001. Retrieved from http://www.camh.net/egambling/issue3/feature/index.html

Potenza, Marc N. Should Addictive Disorders Include Non-Substance-Related Conditions? Addiction 2006: 101(s1), 142–151.

Young, Kimberly S. Caught in the Net: How to Recognize the Signs of Internet Addiction. New York: John Wiley, 1998.

**Impulses.** See Compulsions and Impulses.

### Incentive Salience. See Conditioning.

**Inhalants** Over 1,000 substances fall into the category of inhalants. Unregulated under the **Controlled Substances Act**, they are abused primarily by children and adolescents with serious and often tragic consequences. As a result, most states have adopted stringent laws to discourage minors from the purchase or possession of these products. Although **withdrawal** from inhalants does not usually produce clinically significant symptoms, these substances are subject to compulsive and repeated use despite the associated negative consequences, thus meriting inclusion into studies of addictive drugs. Inhalants include:

- Gases such as those found in aerosols and dispensers, lighters, and propane tanks; refrigerants; and the ether, nitrous oxide, and chloroform that are used in medical settings.
- Volatile solvents, which are regular- or industrial-strength products that contain solvents, which include gasoline, glue, felt-tip markers, paint thinners, degreasers, and dry-cleaning fluids.
- Aerosols, which are widely available in most households, including hair spray, vegetable sprays, spray paint, and similar products.
- Nitrites, which fall into 2 categories: organic, such as butyl or amyl nitrites (poppers), and volatile, brown-bottle products such as leather cleaner, room odorizer, or liquid aroma.

Substance/Drug	Intoxicating Effects	Potential Health Consequences
Inhalants Gases Aerosols Nitrites	Stimulation, loss of inhibition, drunken behavior	Unconsciousness, weight loss, depression, memory impairment, cardiovascular and nervous system damage, death
Volatile solvents		Source: NIDA, DEA

Inhalant Chart

Inhalants produce intoxicating effects similar to those of alcohol when they are sniffed, snorted, bagged, or huffed. They are particularly insidious because they are legal, inexpensive, and readily available in every household. It is easy to hide their presence in plain sight and conceal their use since the products are everywhere and the symptoms of use are not always easy to recognize. Their ready availability deceives younger users into thinking they are safe when, in fact, they can be extraordinarily dangerous.

Statistics show that the highest level of use is by 10- to 12-year-old children, with use declining as they get older. According to a national news report delivered in the spring of 2007, over a half a million adolescents engaged in huffing in the previous year; in 2003, almost 23 million people ages 12 and older reported using an inhalant at least once in their lifetime.

Huffing involves holding a cloth soaked with the substance to the face so the user can inhale it, or the cloth is placed into an open container. Some users paint the chemicals onto their skin, clothing, or fingernails so they can inhale the fumes without detection. When bagging, users place objects like felt-tipped markers containing appropriate chemicals into paper or plastic bags, crush the bags, and then inhale the fumes. There is a seemingly endless variety of ways someone can **abuse** inhalants, and the drugs act rapidly by constricting the user's blood vessels. Since the effect is short-lived, users repeat the process, which deepens the **intoxication**, leads to disinhibition and loss of control, and can cause them to lose consciousness.

Inhalants share characteristics with other classes of drugs; they are **depressants** because they suppress the central nervous system and lower respiration and blood pressure; they resemble **hallucinogens** because they distort perceptions of time and space. They can induce slurred speech, nausea, and headaches; impair motor coordination; trigger excitable or unpredictable behavior; and produce physical evidence of use such as watery eyes or a rash around the mouth. Longer-term, more serious effects may include bone marrow, kidney, or liver damage from the chemicals contained in inhalants as well as memory and intellectual impairment. Some of the psychological and neurological damage caused by inhalants is extreme and tragic. An immediate and deadly consequence of use can be asphyxiation or heart failure, sometimes known as the sudden sniffing death syndrome seen in first-time users. Using a paper bag to concentrate the fumes is responsible for suffocation deaths due to displacement of oxygen in the lungs.

Reflecting the wide variety of products that can be abused as inhalants, many street names have emerged: Air Blast, Ames, Amys, Bang, Bolt, Boppers, Bullet, Bullet Bolt, Buzz Bomb, Discorama, Highball, Hippie Crack, Huff, Kick, Laughing Gas, Locker Room, Medusa, Moon Gas, Oz, Pearls, Poor Man's Pot, Poppers, Quicksilver, Rush, Satan's Secret, Shoot the Breeze, Snappers, Snotballs, Spray, Texas Shoe Shine, Thrust, Toilet Water, and Whippets.

See also Drug Classes; Appendix B.

## Further Reading

- Califano, Joseph A., Jr. High Society: How Substance Abuse Ravages America and What to Do About It. New York: Perseus Books, 2007.
- Hoffman, John, and Froemke, Susan, eds. Addiction: Why Can't They Just Stop? New York: Rodale, 2007.
- Home Box Office (HBO). In partnership with the Robert Wood Johnson Foundation, the National Institute on Drug Abuse, and the National Institute on Alcohol Abuse and Alcoholism. Addiction: Why Can't They Just Stop? Documentary. March 2007.
- Ketcham, Katherine, and Pace, Nicholas A. *Teens Under the Influence: The Truth About Kids, Alcohol, and Other Drugs.* New York: Ballantine Books, 2003.
- U.S. Department of Health and Human Services, National Institute on Drug Abuse (NIDA), June 2007. Retrieved from http://www.nida.gov
- U.S. Department of Health and Human Services, National Institute on Drug Abuse. *Research Report Series: Inhalant Abuse*. NIH Publication No. 05-3818, March 2005.
- U.S. Department of Health and Human Services, Substance Abuse and Mental Health Services Administration (SAMHSA), August 2007. Retrieved from http://www.samhsa.gov
- U.S. Department of Justice, Drug Enforcement Administration (DEA), March 2008. Retrieved from http://www.usdoj.gov/dea

### Insular Cortex. See Brain and Addiction.

**Insurance Coverage and Addiction** The provision of insurance coverage for addiction **treatment** is a controversial issue. For several decades during the second half of the 20th century, few insurance companies offered any coverage; they might have paid for acute treatment such as in-hospital detoxification but it was frequently disguised as treatment for physical symptoms such as exhaustion or malnutrition. However, as it has become clear that society must acknowledge and appropriately treat **addiction** as a serious public health issue, pressure has been brought to bear on the insurance industry to cover necessary treatments. As the **Minnesota model** of inpatient, 28-day rehabilitation became the standard of care during the 1970s and 1980s, some large employers began to insure employees for treatment. Until then, addicts had recourse only to **12-step** groups such as **Alcoholics Anonymous** or, for those who could afford it, to private medical or psychological counseling that produced limited results.

Opportunities for treatment covered by insurance did not extend to the rest of the population. In large part, this was because insurance company underwriters, even after they began to view addiction as a disease rather than a moral issue, believed that patients were resistant to treatment and prone to relapse, and thus would be an enormous economic drain on the industry. Since this same attitude has often prevailed in treating mental illnesses, many local, state, and federal laws were passed during the 1980s and 1990s attempting to legislate equity in insurance coverage. Nevertheless, substance **abuse** was excluded, even from coverage mandated by the Mental Health Parity Act that the U.S. federal government enacted in 1998.

Although many states attempted to address this gap, significant exclusions in coverage for any kind of **substance addiction** continued to exist. In 1992, to raise awareness of these inequities, the American Psychiatric Association adopted the position that all substance-related disorders were mental illnesses that responded readily to treatment. With the organization's official opposition to excluding addiction and substance-related disorders from insurance coverage, and with mounting evidence from federal, state, and

private-sector studies that addiction treatment is cost-effective in both the short- and long-term, the pressure on the insurance industry to provide comprehensive addiction treatment continued to build. Nevertheless, due to the already out-of-control escalating cost of health care in the United States, about 50 million people are excluded from any type of coverage, so it is unlikely that affordable ways of providing addiction treatment coverage to the people who need it most can be found. Political pressure for universal coverage that covers all Americans is growing to address this rapidly mounting healthcare crisis. It is possible that in a few years, entirely new forms of coverage will be offered that will extend quality care, including comprehensive addiction treatment, to all.

**Intermittent Explosive Disorder** People suffering from intermittent explosive disorder, sometimes referred to as rage **addiction**, are repeatedly unable to resist aggressive actions such as destruction of property or personal assault. Some forms of domestic violence may fall into this category, but the aggression must be unprovoked to be diagnostic of a true explosive disorder. Although some would define road rage as an intermittent explosive disorder, the degree of aggression must be significantly out of proportion to any precipitating event. For this reason, the mutually aggressive behavior often seen in angry drivers on the highway does not necessarily fit the diagnostic profile.

Many experts claim that the high rate of murders and other serious assaults in the United States is due, in part, to the easy access that people with intermittent explosive disorders have to guns. The immediacy of firearms produces lethal results when violence-prone individuals act impulsively on their rage whereas, in a society in which guns are restricted, such assaults would be far less likely to result in fatalities. However, there are no statistics to support the assertion that individuals who suffer from this disorder commit a disproportionately large percentage of firearm-related crimes.

### DSM Criteria for Diagnosing Intermittent Explosive Disorder

The following criteria used for diagnosing intermittent explosive disorder have been adapted from the 4th edition of the American Psychiatric Association's *Diagnostic and Statistical Manual of Mental Disorders (DSM)*.

In intermittent explosive disorder:

- 1. the person has episodes of aggressive outbursts involving assaults on people or damage to property;
- 2. the person's degree of anger or aggressiveness is out of proportion to the provocation;
- 3. the aggression is not symptomatic of or the result of other mental disorders such as borderline personality disorder, psychosis, or conduct disorder; or the result of substance abuse or intoxication; or symptoms of a head injury or other medical condition.

Source: Adapted from American Psychiatric Association, 2000.

**Treatment** for this disorder, similar to that recommended for treating other **impulse control disorders**, is usually a combination of medication and cognitive behavioral therapy.

## Further Reading

Cohen, Jeffrey, and Fish, Marian. *Handbook of School-based Interventions: Resolving Student Problems and Promoting Healthy Educational Environments*. New York: Wiley, 1993.

Grant, Jon E., and Kim, S. W. Stop Me Because I Can't Stop Myself: Taking Control of Impulsive Behavior. New York: McGraw-Hill, 2003.

## Internet Addiction. See Compulsive Computer Use.

**Intervention** An intervention is a systematic attempt to encourage an addicted person to get help. It generally takes the form of a face-to-face conversation and is conducted in a nonjudgmental atmosphere when the addicted person is not under the influence of drugs and the person who conducts the intervention is able to maintain calm. Sometimes it is advisable to ask a trusted friend or a professional counselor to conduct the intervention, which should occur before the **addiction** has progressed too far and the addict has hit bottom. For many addicts, early intervention and prompt **treatment** are critical determinants of treatment success.

Informal interventions may consist of having a one-on-one personal talk about the addiction. More formal interventions involve a third party leading discussions, and family members and friends may be present to reveal how the addicted person's behavior has affected them.

An important goal of an intervention is to make it clear the addict must commit to a specific plan of treatment; a promise to stop or change behavior is not enough. Participants should be specific about how the addiction has negatively affected their lives in the past, why the addiction must end, and what the future consequences will be if the addict refuses to go for or participate in the necessary treatment.

Intervention saves lives, but it can be a very difficult, emotional, and painful process for everyone concerned. Most treatment centers and specialists recommend that families enlist the aid of trained professional counselors to guide them through the process and deal with the aftermath.

## Further Reading

Jay, Jeff, and Jay, Debra. Love First: A New Approach to Intervention for Alcoholism & Drug Addiction. Center City, MN: Hazelden Foundation, 2000.

Monti, Peter M., Colby, Suzanne, and O'Leary, Tracy, eds. *Adolescents, Alcohol, and Substance Abuse: Reaching Teens through Brief Interventions*. New York: The Guilford Press, 2001.

**Intoxication** A temporary state that is not itself evidence of **addiction**, intoxication refers to the direct effects that a psychoactive substance has on the central nervous system. Although most would define intoxication in terms of how it makes them feel, in a literal context, intoxication means toxicity or poisoning.

Symptoms of intoxication vary depending on the substance and how it affects the **brain**, but they frequently include perceptual difficulties, impaired coordination and reflexes, changes

in personality, blurred vision, slurred speech, dizziness, and impaired judgment. One psychoactive drug that does not produce a sense of intoxication is nicotine.

Acute intoxication is associated with recent or continuing use of the psychoactive substance. In substance-induced psychotic intoxication, symptoms may appear during long-term **withdrawal**, days or weeks after use of the substance has stopped and the drug has been metabolized. Physiological intoxication represents the heart palpitations or other physical symptoms that drugs like caffeine might produce.

Although intoxication is usually a manifestation of substance **abuse**, not addiction, it can be an early warning sign of addiction if even a few episodes of intoxication are seen in a young person between the ages of 15 to 25. Further, repeated episodes of intoxication in people of all ages are frequently associated with addiction.



**Jellinek, Elvin Morton** (1890–1963) A biostatistician and physiologist with degrees from several international universities, E. M. Jellinek became one of the nation's foremost **alcoholism** researchers, and he was among the first to call it a disease. In 1960, he published *The Disease Concept of Alcoholism*, a work that legitimized that position and was influential in helping to transform society's attitude toward compulsive drinking from one of disdain to one of compassion.

During the 1940s, Jellinek was a Professor of Applied Physiology at Yale University where he founded the Yale Center of Alcohol Studies and the Yale Plan Clinic for the **treatment** of alcoholism. He joined forces with **Marty Mann** (1904–1980), the first woman to join **Alcoholics Anonymous** (AA) and a fierce public advocate for humane alcoholism treatment, to create the National Committee for Education on Alcoholism (NCEA), now the National Council on Alcoholism and Drug Dependence (NCADD). Through their involvement with NCEA, Mann and Jellinek as well as AA's **Bill Wilson**, an advisor to the NCEA, promoted the disease model of alcoholism and the value of AA as a treatment approach. For a time, Mann and Jellinek enjoyed the prestige afforded by their association with Yale University, but this relationship ended in 1949 when the new director of Yale's Center of Alcohol Studies objected to some of the data that Jellinek and Mann used to support the disease model.

In 1952, Jellinek was recruited by the World Health Organization in Geneva, Switzerland, to be a consultant on alcoholism. After leaving that organization a few years later, he worked with the University of Toronto and the University of Alberta, moving in 1962 to Stanford University in California where he remained until his death.

In *The Disease Concept of Alcoholism*, Jellinek identified several manifestations, or types, of the disorder, noting that many alcoholics might easily fit more than one category:

- Alpha alcoholics, or Type I, drank heavily to relieve anxiety or depression but did not exhibit signs of withdrawal or loss of control.
- Beta alcoholics, or Type II, showed none of the mental obsession or physical dependence associated with drinking but developed organic damage in the form of cirrhosis of the liver, or pancreatitis.
- Gamma alcoholics, Type III, were those who could abstain for days or weeks but quickly lost control again once they began to drink; they exhibited the progressive form of the disease.

- Delta alcoholics, Type IV, drank day and night, topping off as necessary; while they
  seldom became acutely intoxicated and could withdraw from alcohol entirely for a
  day or two, they were seldom completely sober.
- Epsilon alcoholics, Type V, engaged in intense binges, during which they might inflict considerable damage on themselves or others.

In the United States today, alcoholism experts and also AA view gamma alcoholism as the embodiment of all 5 types.

## Further Reading

Jellinek, E. M. The Disease Concept of Alcoholism. New Haven: Hillhouse Press, 1960.

**Jung, Carl Gustav** (1875–1961) An eminent and widely respected Swiss psychiatrist and former student of Sigmund Freud, Carl Jung had an indirect but profound effect on **Bill Wilson**, the founder of **Alcoholics Anonymous** (AA), and on the fundamental principles of the organization.

During the 1930s, treating a patient whose **alcoholism** refused to respond to other therapy and believing that nothing else could help the man recover, Jung advised the patient to seek a spiritual conversion that might rescue him from his **addiction**. Following Jung's advice, the patient joined the U.S. evangelical group known as the Oxford Group to which Bill Wilson also belonged. Following its principles of service to others combined with meditation and prayer as avenues to **recovery**, he subsequently underwent a religious experience that relieved his **compulsion** to drink.

In 1934, as Wilson was in the midst of a desperate, life-or-death battle with his own alcoholism, another Oxford Group member who was acquainted with Jung's patient suggested that Wilson seek a spiritual awakening too. During a period of hospitalization and detoxification, Wilson appealed to God for help and reported that he was immediately suffused with a sense of peace and hope, an experience so profound that he felt a new confidence in his ability to recover, as indeed he began to do. With the encouragement of his physician, **William Silkworth** (1873–1951), Wilson subsequently wove into AA's philosophy the importance of spirituality and of surrendering one's will over to one's personal conception of God.

Before Jung's death in 1961, Wilson wrote to him to thank the psychiatrist for providing a concept that had "proved to be the foundation of such success as Alcoholics Anonymous has since achieved."

## Further Reading

Bair, Deirdre. Jung: A Biography. Boston: Little, Brown & Company, 2004. Hoffman, Edward. The Wisdom of Carl Jung. New York: Kensington, 2003.

**Ketamine** An anesthetic that causes patients to feel detached from pain or their environment, ketamine is 1 of 3 **hallucinogens** that are also known as date-rape drugs. Originally an animal tranquilizer and anesthetic, ketamine has become popular at rave dance clubs. It acts quickly at low doses to cause dizziness and euphoria, but at higher doses causes the amnesia and coma that make users vulnerable to sexual predators. It can also cause delirium, high blood pressure, and depression.

Produced for many years in laboratories for the legitimate veterinary market, ketamine has been increasingly diverted in recent years for illicit recreational use. Robberies of U.S. veterinary clinics have increased, and importation of the drug from Mexican pharmacies is on the rise. By removing the liquid from the pharmaceutical product, users can orally consume the powder that remains or snort, inject, or sprinkle it on **marijuana** and smoke it. The method of administration determines how quickly users experience its effects.

On Schedule III of the **Controlled Substances Act**, ketamine has numerous street names including Bump, Cat Valium, Green, Honey Oil, Jet, K, Purple, Special K, Special La Coke, Super Acid, Super C, Vitamin K. Large doses that cause users to feel dissociated from their environment are sometimes referred to as out-of-body or near-death experiences, or K-Hole.

### Further Reading

Califano, Joseph A., Jr. *High Society: How Substance Abuse Ravages America and What to Do About It.* New York: Perseus Books, 2007.

Hoffman, John, and Froemke, Susan, eds. Addiction: Why Can't They Just Stop? New York: Rodale, 2007.

Home Box Office (HBO). In partnership with the Robert Wood Johnson Foundation, the National Institute on Drug Abuse, and the National Institute on Alcohol Abuse and Alcoholism. *Addiction: Why Can't They Just Stop?* Documentary. March 2007.

Ketcham, Katherine, and Pace, Nicholas A. *Teens Under the Influence: The Truth About Kids, Alcohol, and Other Drugs.* New York: Ballantine Books, 2003.

U.S. Department of Health and Human Services, National Institute on Drug Abuse (NIDA), June 2007. Retrieved from http://www.nida.gov

U.S. Department of Health and Human Services, National Institute on Drug Abuse. Research Report Series: Hallucinogens and Dissociative Drugs. NIH Publication No. 01-4209, March 2001.

- U.S. Department of Health and Human Services, Substance Abuse and Mental Health Services Administration (SAMHSA), August 2007. Retrieved from http://www.samhsa.gov
- U.S. Department of Justice, Drug Enforcement Administration (DEA), March 2008. Retrieved from http://www.usdoj.gov/dea

**Khat** Pronounced "cot," khat is a **stimulant** derived from the East African shrub *Catha edulis* and has been used socially for centuries by indigenous cultures to reduce fatigue and suppress appetite. The leaves and other parts of the plant are chewed like **tobacco** or dried to make a tea, paste, or flaky material that can be smoked. With excessive use, it is capable of producing manic behavior, hallucinations, grandiose delusions, increased heart rate and exhaustion, hyperactivity, insomnia, and gastric disorders.

Prohibited in the United States, khat is legal in much of Europe as well as on the Arabian Peninsula and East Africa where it is grown and smuggled to the West. Two of its ingredients are regulated under the **Controlled Substances Act**—cathinone on Schedule I and cathine on Schedule IV.

Although several million people use khat throughout the world—primarily in the Middle East—it has been known to induce psychosis in some. Among its street names are Abyssinian Tea, African Salad, Catha, Chat, Kat, and Oat. In Yemen, it is called Qat.

## Further Reading

Califano, Joseph A., Jr. *High Society: How Substance Abuse Ravages America and What to Do About It.* New York: Perseus Books, 2007.

Hoffman, John, and Froemke, Susan, eds. Addiction: Why Can't They Just Stop? New York: Rodale, 2007.

Home Box Office (HBO). In partnership with the Robert Wood Johnson Foundation, the National Institute on Drug Abuse, and the National Institute on Alcohol Abuse and Alcoholism. *Addiction: Why Can't They Just Stop?* Documentary. March 2007.

Ketcham, Katherine, and Pace, Nicholas A. *Teens Under the Influence: The Truth About Kids, Alcohol, and Other Drugs.* New York: Ballantine Books, 2003.

- U.S. Department of Health and Human Services, National Institute on Drug Abuse (NIDA), June 2007. Retrieved from http://www.nida.gov
- U.S. Department of Health and Human Services, Substance Abuse and Mental Health Services Administration (SAMHSA), August 2007. Retrieved from http://www.samhsa.gov
- U.S. Department of Justice, Drug Enforcement Administration (DEA), March 2008. Retrieved from http://www.usdoj.gov/dea

Kleptomania Like other impulse control disorders, kleptomania—compulsive stealing—is driven by an urge to seek a high and the release of tension that precedes the act. It is not associated with revenge, anger, or the need to acquire the merchandise or property being stolen. Often, the goods that are taken are of little monetary value and of no use to the thief, who may even return them at a later date. More than twice as many women as men seem to suffer from the disorder, although the data may be distorted by the fact that women seek treatment more often than men. Kleptomania tends to first appear in late adolescence and is characterized by solitary thievery with virtually no premeditation and little concern at the time for being caught. Most kleptomaniacs shoplift from stores, although they may also steal from friends and relatives, and over half tend to hoard the stolen items for what the individuals report is the sense of comfort they give. Remorseful because of their behavior, most kleptomaniacs try to repress their urges to steal again only to find that doing so produces rising tensions that fuel more of the behavior.

Although its causes are not known, kleptomania has been reported in people with dementia, with certain types of **brain** tumors, or with cortical atrophy. This suggests that changes in brain structure or function associated with injury, illness, or aging may contribute to the disorder in some people, particularly those with late onset.

There is not a wealth of data available on the treatment of kleptomania, but experts note that it is often associated with substance **abuse** and anxiety or other **mental disorders** that must be treated concurrently if treatment is to be effective. Impulse control disorders like kleptomania are associated with a lower than normal expression of serotonin in the brain, and drugs that address this deficit have shown positive results. Cognitive behavioral therapy has also been effective, and many patients treated with a combination of behavioral therapy and medication have responded well. As is the case with other mental disorders, the sooner treatment is started, the more positive the outcome is likely to be.

### DSM Criteria for Diagnosing Kleptomania

The following criteria used for diagnosing kleptomania have been adapted from the 4th edition of the American Psychiatric Association's *Diagnostic and Statistical Manual of Mental Disorders (DSM)*.

In kleptomania, the person:

- 1. is repeatedly unable to resist stealing objects regardless of the items' monetary value or any need for them on his or her part;
- 2. feels a sense of tension or anticipation before stealing;
- experiences pleasure or gratification with stealing and does not steal for revenge, vengeance, out of anger, or as a symptom of a psychosis or mental illness such as a conduct or manic disorder.

Source: Adapted from American Psychiatric Association, 2000.

### Kleptomania Self-Assessment Questionnaire

The following questionnaire can help determine whether you might be suffering from kleptomania. Answering "yes" to 2 or more of these questions should be cause for concern.

- 1. Do you have urges to steal or do you actually commit theft?  $\square$  Yes  $\square$  No
- 2. Does stealing relieve feelings of tension or anxiety?  $\square$  Yes  $\square$  No
- 3. Has stealing interfered with your normal activities, functioning, or relationships?  $\square$  Yes  $\square$  No
- 4. Has stealing caused you legal difficulties? ☐ Yes ☐ No
- 5. Do urges to steal or stealing itself cause you psychological distress?  $\square$  Yes  $\square$  No

# Further Reading

Goldman, Marcus J. Kleptomania: The Compulsion to Steal—What Can Be Done? Far Hills, NJ: New Horizon Press, 1997.

Grant, Jon E., and Kim, S. W. Stop Me Because I Can't Stop Myself: Taking Control of Impulsive Behavior. New York: McGraw-Hill, 2003.

Klonopin. See Benzodiazepines.

Kreteks. See Bidis and Kreteks.

LAAM. See Levo-alpha-acetyl-methadol.

Legalization of Drugs. See Decriminalization.

**Levo-alpha-acetyl-methadol** (LAAM) Levo-alpha-acetyl-methadol is a synthetic compound similar to **methadone** used to treat an **addiction** to **opiates**, especially to **heroin**. Approved in 1994 as a Schedule II drug under the Controlled Substances Act, LAMM offers some advantages over methadone; its effects last longer, from 48 to 72 hours compared to methadone's 24 hours, so it only needs to be administered every few days rather than daily. This can significantly affect **treatment** compliance of addicts who find it burdensome to have to make daily trips to clinics for treatment. Amid evidence that LAMM can create serious cardiac disruptions, however, some experts advise caution and recommend continued testing before relying on the drug as a first-line treatment for opiate addiction.

### Further Reading

Califano, Joseph A., Jr. *High Society: How Substance Abuse Ravages America and What to Do About It.* New York: Perseus Books, 2007.

Hoffman, John, and Froemke, Susan, eds. Addiction: Why Can't They Just Stop? New York: Rodale, 2007.
Home Box Office (HBO). In partnership with the Robert Wood Johnson Foundation, the National Institute on Drug Abuse, and the National Institute on Alcohol Abuse and Alcoholism. Addiction: Why Can't They Just Stop? Documentary. March 2007.

Ketcham, Katherine, and Pace, Nicholas A. *Teens Under the Influence: The Truth About Kids, Alcohol, and Other Drugs.* New York: Ballantine Books, 2003.

U.S. Department of Health and Human Services, National Institute on Drug Abuse (NIDA), June 2007. Retrieved from http://www.nida.gov

U.S. Department of Health and Human Services, Substance Abuse and Mental Health Services Administration (SAMHSA), August 2007. Retrieved from http://www.samhsa.gov

U.S. Department of Justice, Drug Enforcement Administration (DEA), March 2008. Retrieved from http://www.usdoj.gov/dea

Light Cigarettes. See Nicotine.

**Limbic System.** See Brain and Addiction.

Little Cigars. See Mini Cigars.

Locus Ceruleus. See Brain and Addiction.

Lonamin. See Stimulants.

Long-Term Depression. See Long-Term Potentiation.

**Long-Term Potentiation** First recognized and identified in 1966, long-term potentiation describes the strengthening of synapses in the brain's ventral tegmental area in response to specific stimuli. Addictive drugs, despite differences in their molecular structure, appear to share a capacity for inducing long-term potentiation; nonaddictive drugs do not. Scientists believe that long-term potentiation and its opposite, long-term depression, or a weakening of synaptic strength, are fundamental to **behavioral sensitization** and the formation of memories. The variability of its effect on cells and the length of time it continues to exert that effect—sometimes for years—depends in part on where it is taking place in the **brain** and the specificity of the **neurotransmitters** and receptors involved.

In the ventral tegmental area, addictive drugs stimulate neurons to release glutamate that in turn causes dopamine-producing cells to increase their output into the reward pathway. The strengthened synaptic activity, known as potentiation, primes the cell so that it remembers its level of response. When the brain becomes primed to respond to drug cues, the likelihood of eventual relapse increases. Each time an individual consumes drugs, the intensity and duration of his or her response tend to increase and, as the dopaminergic effect lingers in the synapses for a longer period of time, the cells become sensitized. They are said to display synaptic plasticity, the characteristic **neuroadaptation** associated with **addiction** that may be part of the basis for **craving**.

Researchers have found that stress triggers long-term potentiation the same way that addictive drugs do, perhaps because it reawakens the memory of strengthened synaptic connections and cells. Why is not yet clear, but it may help explain why stress can so powerfully threaten years of abstinence.

## Further Reading

Erickson, Carlton K. The Science of Addiction: From Neurobiology to Treatment. New York: Norton, 2007.

Kalivas, P. W., and Volkow, Nora. The Neural Basis of Addiction: A Pathology of Motivation and Choice. *American Journal of Psychiatry* August 2005: 162(8), 1403–1413.

Kauer, Julie A. Addictive Drugs and Stress Trigger a Common Change at VTA Synapses. *Neuron* February 2003: 37(4), 549–550.

Nestler, Eric J., and Malenka, Robert. The Addicted Brain. *Scientific American*, September 2007. Retrieved from http://www.sciam.com/article.cfm?chanID=sa006&colID=1&articleID=0001E6 32-978A-1019-978A83414B7F0101

U.S. Department of Health and Human Services, National Institute on Drug Abuse. *The Science of Addiction: Drugs, Brains, and Behavior.* NIH Publication No. 07-5605, February 2007.

**Love Addiction.** *See* Relationship Addiction.

Low-Tar Cigarettes. See Nicotine.

LSD. See Lysergic Acid Diethylamide.

Lunesta. See Barbiturates.

Lysergic Acid Diethylamide (LSD) One of the most potent hallucinogens, LSD was first synthesized in 1938 by Swiss scientists seeking to discover the medical potential of certain fungi. A few years later, after accidentally ingesting one of the compounds, one scientist experienced the first known LSD trip involving frightening hallucinations, dissociation from time and place, distorted perceptions, and a seeming dissolution of his ego.

Because of its structural similarity to certain **brain** chemicals, LSD was later used as a research tool in the study of mental illness and then became popular as a recreational drug during the 1960s after its use was heavily encouraged by popular members of the counterculture like Timothy Leary (1920–1996). Although early research indicated that LSD showed promise as a psychotherapeutic tool or might have other medical value, its popularity in the 1960's drug culture led to its ban for any purpose, including medical research. This ban has lifted in recent years, and one group of researchers has received permission to conduct experiments with the drug. Some studies have shown it may have therapeutic value in the **treatment** of **alcoholism**.

Usually produced in a crystalline form in laboratories in the United States and elsewhere, LSD is crushed into a powder and formulated into tablets or thin squares of gelatin, dissolved and diluted to be applied to colorfully printed paper or pressed into sugar cubes. Blotter acid represents small, single-dose squares of paper impregnated with the drug for individual use. Once ingested, its effects can be felt within 30 to 90 minutes and typically last several hours.

Researchers are learning that hallucinogenic drugs like LSD target certain serotonin receptors to produce their psychoactive effects principally in the cerebral cortex, where mood and perception are processed, and in the locus ceruleus, which detects sensory signals from external stimuli and other parts of the body. Initial effects of the drug include elevated temperature, increased heart rate and blood pressure, insomnia, and tremors. Some users may experience crossover sensations in which they can "see" sounds and "hear" colors. Aside from its neurotoxic effect in the brain, LSD can lead to bizarre and dangerous behaviors that can injure the self or others. Other users experience despair and fear of insanity as impaired perceptions produce overwhelming hallucinations and panic. Personal injury is also possible, especially during **flashbacks**. A negative experience or bad trip while under the influence of LSD can haunt users for days or months. The effect LSD will have on each user is unpredictable; some may even develop psychoses or severe depression.

LSD use has varied over the years—decreasing in recent years despite its popularity at nightclubs, concert venues, and raves—but it remains a significant drug of **abuse**. Although the hallucinogen is not addictive and most people can stop its use without much difficulty, it does produce **tolerance**, so users may find themselves ingesting more, a practice that can lead to the death of brain cells and permanent neurological damage. It is a Schedule I substance under the **Controlled Substances Act**.

LSD goes by numerous street names, including Acid, Blotter, Blotter Acid, Dots, Mellow Yellow, Microdot, Pane, Paper Acid, Sugar, Sugar Cubes, Trip, Window Glass, Window Pane, and Zen.

## Further Reading

- Califano, Joseph A., Jr. *High Society: How Substance Abuse Ravages America and What to Do About It.* New York: Perseus Books, 2007.
- Hoffman, John, and Froemke, Susan, eds. *Addiction: Why Can't They Just Stop?* New York: Rodale, 2007.
- Home Box Office (HBO). In partnership with the Robert Wood Johnson Foundation, the National Institute on Drug Abuse, and the National Institute on Alcohol Abuse and Alcoholism. *Addiction: Why Can't They Just Stop?* Documentary. March 2007.
- Ketcham, Katherine, and Pace, Nicholas A. *Teens Under the Influence: The Truth About Kids, Alcohol, and Other Drugs.* New York: Ballantine Books, 2003.
- U.S. Department of Health and Human Services, National Institute on Drug Abuse (NIDA), June 2007. Retrieved from http://www.nida.gov
- U.S. Department of Health and Human Services, National Institute on Drug Abuse. Research Report Series: Hallucinogens and Dissociative Drugs. NIH Publication No. 01-4209, March 2001.
- U.S. Department of Health and Human Services, Substance Abuse and Mental Health Services Administration (SAMHSA), August 2007. Retrieved from http://www.samhsa.gov
- U.S. Department of Justice, Drug Enforcement Administration (DEA), March 2008. Retrieved from http://www.usdoj.gov/dea

Mann, Marty (1904–1980) In 1939, as a desperate alcoholic, Marty Mann was introduced to the newly formed organization known as **Alcoholics Anonymous** (AA) by her psychiatrist, **Harry Tiebout** (1896–1966). AA meetings had just begun to form, and at that time they were held in the home of **Bill Wilson** (1895–1971), AA's principal founder. Mann became the first female member of the organization. Despite some early relapses, she was ultimately able to remain abstinent and subsequently became one of the most influential and dynamic spokespersons for humane alcoholism **treatment** in the nation.

Five years after she joined AA and with a prolonged period of abstinence, she became determined to try to remove the stigma of **alcoholism** by defining it as the serious disease she believed it to be. She was involved in alcoholism research at the Yale Center of Alcohol Studies where, with **E. M. Jellinek** (1890–1963), she cofounded the National Committee for Education on Alcoholism (NCEA), now the National Council on Alcoholism and Drug Dependence (NCADD). NCADD is today one of America's foremost educational resources for information on alcoholism and for raising public awareness of drug **dependence**.

For 24 years, Mann was director of the NCEA and traveled the country, giving as many as 200 speeches a year to Congress as well as to private and public groups to spread the message that alcoholics were sick people deserving of help. In the early 1950s, Edward R. Murrow (1908–1965), a distinguished journalist of the time, named Mann one of the 10 greatest living Americans.

Despite a life of poor health—alcoholism, cancer, and severe depression—Mann, with her remarkable charisma and dynamic ability to engage her audiences, carved a distinguished career advocating for the medical issues facing alcoholics and the need for better treatment. Although she retired from the NCEA at age 65, she continued her lecture tours, dying in 1980 at age 75 just 2 weeks after speaking before one of AA's international conventions.

## Further Reading

Alcoholics Anonymous. *Alcoholics Anonymous (The Big Book)*, 3rd Edition. New York: Alcoholics Anonymous World Services, 1976.

Brown, Sally, and Brown, David. A Biography of Mrs. Marty Mann, The First Lady of Alcoholics Anonymous. Center City, MN: Hazelden Foundation, 2001.

**Marijuana** The most commonly abused illicit drug in the United States, marijuana is sometimes categorized as a **hallucinogen** because delta-9-tetrahydrocannabinol (THC), its psychoactive ingredient, can produce altered sensations and perceptions at higher doses. It is also known for its ability to relax users, relieve pain or nausea, and aid sleep.

Marijuana has a long history of use around the world. Documentation shows it was consumed in China in 2737 B.C.E., and there is evidence showing use by other cultures for centuries before that. In the United States in the 1800s, it was a popular legal drug used for treating the pain of migraine headaches and for insomnia. One report states that until its use was prohibited in 1937, marijuana was 1 of the 3 most prescribed medicines in the United States, and when alcohol was prohibited in 1920, its use increased. Despite the lessons learned from the failures of **Prohibition**, the U.S. Temperance Movement and other groups succeeded in enacting laws prohibiting marijuana, and a 1936 propaganda movie, Reefer Madness, portraying marijuana as a drug that triggered psychotic behavior, supported that agenda. Early antimarijuana legislative measures included the Marijuana Tax Act of 1937 that levied taxes on its use. Decades later, the Comprehensive Drug Abuse Prevention and Control Act of 1970 classified marijuana as a Schedule I drug, and its importation, cultivation, possession, use, sale, and distribution is now illegal under federal law in the United States. Most states set the penalties for infractions, however, and these vary from nonexistent for a small amount being used "on the advice of a physician" to more severe sentences that include incarceration and fines.

Although criminalizing marijuana led to decreased consumption during the middle of the 1900s, use surged again during the Vietnam War when returning soldiers who began using the drug in Asia continued the practice in the United States. Its use has continued to expand. Despite eradicative efforts and increased enforcement of drug trafficking laws, marijuana production has grown dramatically on the domestic front, in Mexico, and especially in Canada where Asian groups are beginning to dominate high-potency marijuana wholesale distribution systems.

The average content of THC in marijuana was less than 1 percent in 1974; today it is 4 to 6 percent, and can be as high as 25 percent. Because many factors affect potency, the strength of street marijuana varies considerably. Most of the drug available today is 15 to 20 times more potent than what was used 40 years ago. This is one reason addictions experts are concerned about marijuana use; it is a different drug from the one that was outlawed during the early part of the 20th century.

Marijuana is usually harvested as a combination of dried leaves, stems, and seeds; a resinous product that can be scraped from the leaves is a more concentrated form called **hashish**; other extracts in the form of a sticky black liquid are known as hash oil. The dried marijuana is usually rolled in **cigarette** papers to form a joint, layered into a hollowed-out **cigar** and smoked as a blunt, or sprinkled into the bowl of a **pipe** or bong from which its smoke can be inhaled. It may also be brewed in a tea or baked into edibles like cookies or brownies, although its effects are not as great as those resulting from smoking the drug. It acts on the same dopamine reward pathway as other drugs of **abuse** and, like some of them, seems to affect each individual differently based in part on genetic heritage.

The use of marijuana, particularly for medical purposes, is the subject of ongoing and fierce debate. Many reputable medical authorities believe the drug has significant value in relieving pain and reducing the symptoms of certain diseases; they cite convincing evidence that a legal drug like alcohol has far more damaging effects than marijuana. They also suggest that much of the resistance against legalizing *Cannabis* products comes from the manufacturing industry, which is fearful that increased use of **hemp** might prove too competitive for their plastics, petroleum, and textile products. Others argue that marijuana,

especially in a smokable form, has dangerous health consequences and that legalizing the drug will only increase its use among adolescents whose developing **brains** should not be exposed to psychoactive drugs. They also fear that marijuana is a **gateway drug** to more dangerous substances. In spite of this controversy, the Drug Enforcement Administration has approved, and affirms that it will continue to approve, ongoing research into the medicinal value of THC.

Depending on dosage, THC produces relaxation, hunger, enjoyment, dissociation from and relief of pain, heightened sensations, and altered perceptions. In higher doses, it can produce hallucinations and paranoia. Long-term smoking of the drug is often associated with respiratory problems. Other issues related to regular use over time include learning and memory impairments, infertility, depression, anxiety, and personality disturbances. Immediately after marijuana use, one study has shown a user's risk of heart attack more than quadruples, and the high levels of hydrocarbons in marijuana smoke have convinced many researchers that it may be more harmful to the lungs than smoking **tobacco**. Some studies have indicated that marijuana smoking significantly increases the risk of cancer of the head or neck, in some cases doubling or tripling the risk.

There is some debate about whether marijuana is truly addictive, but evidence shows that some people who use the drug—but by no means a majority—meet criteria that define **addiction**: They use the drug compulsively and they continue to do so despite negative consequences. Heavy users also exhibit signs of **withdrawal** including irritability, anxiety, and insomnia. According to some statistics, 10 percent of the 25 million Americans who use marijuana are addicted. Although there are currently no medications to treat marijuana addiction, researchers are studying drugs that might block THC from binding to cannabinoid receptors in the brain, thus preventing marijuana from producing its psychoactive effect.

Depending on its source, method of administration, or other factors, marijuana goes by a wide range of street names. Some include Aunt Mary, Boom, Bud, Dope, Gangster, Ganja, Grass, Grifa, Hemp, Herb, Hydro, Joint, Kif, Mary Jane, MJ, Mota, Pot, Reefer, Roach, Sinsemilla, Skunk, Smoke, Thai Sticks, Weed, Widow, and Yerba.

See also Appendix C.

### Marijuana Facts

- The main active chemical in marijuana is THC (delta-9-tetrahydrocannabinol).
   The membranes of certain nerve cells in the brain contain protein receptors that bind to THC. Once securely in place, THC kicks off a series of cellular reactions that ultimately lead to the high that users experience when they smoke marijuana.
- Marijuana smoke contains 50 to 70 percent more carcinogenic hydrocarbons than tobacco smoke.
- Someone who smokes marijuana daily may be functioning at a reduced intellectual level all the time.
- Long-term marijuana abuse can lead to addiction for some people; a warning sign is if they abuse the drug compulsively even though it interferes with family, school, work, and recreational activities.
- An estimated 2.4 million Americans used marijuana for the first time in 2000.
   The annual number of new marijuana users has varied considerably since 1965 when there were an estimated 0.6 million new users. The number of new marijuana users reached a peak in 1976 and 1977 at around 3.2 million.

Between 1990 and 1996, the estimated number of new users increased from 1.4 million to 2.5 million and has remained at this level.

- As of 2000, marijuana was the most common illicit drug, used by 76 percent
  of illicit drug users. Approximately 59 percent consumed only marijuana, 17
  percent used marijuana and another illicit drug, and the remaining 24 percent used an illicit drug but not marijuana in the past month.
- Marijuana users may have the same respiratory problems that tobacco smokers have, such as chronic cough and more frequent chest colds.
- Marijuana smoking affects the brain and leads to impaired short-term memory, perception, judgment, and motor skills.
- Marijuana has adverse effects on many of the skills required for driving a car.
  Driving while high can lead to car accidents. Users often have delayed responses to sights and sounds that drivers need to notice.
- Most teenagers do not use marijuana. Fewer than 1 in 4 high school seniors is a current marijuana user.
- Marijuana may play a role in car accidents. In one study, researchers found that, of 150 reckless drivers who were tested for drugs at an arrest scene, 33 percent tested positive for marijuana, and 12 percent tested positive for both marijuana and cocaine. Data have also shown that while smoking marijuana, people show the same lack of coordination on standard drunk driver tests as those who have had too much to drink.

Source: National Institute on Drug Abuse. http://www.nida.gov

# FAQs about Marijuana

1. What is marijuana?

Marijuana is a green, brown, or gray mixture of dried, shredded leaves, stems, seeds, and flowers of the hemp plant. Street names include pot, herb, weed, grass, boom, Mary Jane, gangster, or chronic. Sinsemilla, hashish (hash), and hash oil are stronger forms of marijuana. All forms are mind-altering because they contain THC (delta-9-tetrahydrocannabinol), the main active ingredient. They also contain more than 400 other chemicals. Marijuana's effects on the user depend on its strength, which is related to the amount of THC it contains. The THC content of marijuana has been increasing since the 1970s.

2. How is marijuana used?

Marijuana is usually smoked as a cigarette (called a joint or a nail), or in a pipe, or a bong. It also appears in cigar wrappers called blunts, in which it is often combined with another drug, such as crack cocaine.

3. How long does marijuana stay in the user's body?

THC in marijuana is rapidly absorbed by fatty tissues in various organs. Generally, traces (metabolites) of THC can be detected by standard urine testing methods several days after a smoking session. However, traces can sometimes be detected in chronic heavy users for weeks after they have stopped using marijuana.

4. How many teens smoke marijuana?

Contrary to popular belief, most teenagers do not use marijuana. Among students surveyed in an annual national survey, only about one in six 10th graders

report they are current marijuana users (i.e., used marijuana within the past month). Fewer than 1 in 4 high school seniors is a current marijuana user.

5. Why do young people use marijuana?

There are many reasons why some young people start smoking marijuana. Many smoke because they see their brothers, sisters, friends, or even older family members using it. Some use marijuana because of peer pressure. Others may think it's cool because they hear songs about it and see it on TV and in movies. Some teens may feel they need marijuana and other drugs to help them escape from problems at home, at school, or with friends.

6. What happens if you smoke marijuana?

The way the drug affects each person depends on many factors, including:

- the user's previous experience with the drug;
- how strong the marijuana is (how much THC it has);
- · what the user expects to happen;
- · where the drug is used;
- · how it is administered; and
- whether the user is drinking alcohol or using other drugs.

Some people feel nothing when they smoke marijuana. Others may feel relaxed or high. Sometimes marijuana makes users feel thirsty and very hungry—a reaction often called "the munchies." Some users experience negative effects—sudden feelings of anxiety and paranoid thoughts. This is likely to happen when a more potent variety of marijuana is used.

7. What are the short-term effects of marijuana use?

The short-term effects of marijuana include:

- problems with memory and learning;
- distorted perception (sights, sounds, time, touch);
- trouble with thinking and problem-solving;
- · loss of motor coordination; and
- increased heart rate.

These effects are even greater when other drugs are mixed with marijuana; this is dangerous because people may not always know what drugs they are ingesting.

8. Does marijuana affect school, sports, or other activities?

It can. Marijuana affects memory, judgment, and perception in school, in sports or clubs, or in social settings. Heavy use could cause you to lose interest in your appearance and school or work performance. Athletes could find their performance is off: timing, movements, and coordination are all affected by THC. Also, because marijuana can affect judgment and decision-making, its use can lead to risky sexual behavior, resulting in exposure to sexually transmitted diseases like HIV, the virus that causes AIDS.

9. What are the long-term effects of marijuana use?

Findings show that regular use of marijuana or THC may play a role in some kinds of cancer and in problems with the respiratory and immune systems.

- Cancer: Although it is not known whether regular marijuana use causes cancer, it contains some of the same cancer-causing chemicals found in tobacco smoke, in some cases in higher concentrations. Studies show that someone who smokes 5 joints per day may be taking in as many cancer-causing chemicals as someone who smokes a full pack of cigarettes every day.
- Lungs and airways: People who smoke marijuana often develop the same kinds of breathing problems that cigarette smokers have: coughing and wheezing.

They tend to have more chest colds than nonusers and are at greater risk of getting lung infections like pneumonia.

- Immune system: Animal studies have found that THC can damage the cells and tissues in the body that help protect against disease.
- · Gum disease.
- 10. Does marijuana lead to the use of other drugs?

It could. Long-term studies of high school students and their patterns of drug use show that few young people use other illegal drugs without first trying marijuana. For example, the risk of using cocaine may be greater for those who have tried marijuana than for those who never have. Using marijuana puts children and teens in contact with people who are users and sellers of other drugs. Scientists are examining the possibility that long-term marijuana use may create changes in the brain that make a person more at risk of becoming addicted to other drugs, such as alcohol or cocaine.

11. How can you tell if someone has been using marijuana?

If someone is high on marijuana, he or she might:

- seem dizzy and have trouble walking;
- have very red, bloodshot eyes; and
- have a hard time remembering things that just happened.

When the early effects fade, over a few hours, the user can become very sleepy.

12. Can marijuana be used as a medicine?

THC, the active chemical in marijuana, is manufactured into a pill available by prescription that can be used to treat the nausea and vomiting that occur with certain cancer treatments and to help AIDS patients regain their appetite. According to scientists, more research needs to be done on THC's side effects and other potential medical uses. Under U.S. law, marijuana is a Schedule I controlled substance. This means that the drug, at least in its smoked form, has no commonly accepted medical use.

13. How does marijuana affect driving?

Marijuana has serious harmful effects on the skills required to drive safely: alertness, concentration, coordination, and reaction time. Marijuana use can make it difficult to judge distances and react to signals and sounds on the road.

14. If a woman is pregnant and smokes marijuana, will it hurt the baby?

Doctors advise pregnant women not to use any drugs because they could harm the growing fetus. Although one animal study has linked marijuana use to loss of the fetus early in pregnancy, 2 studies in humans found no association between marijuana use and early pregnancy loss. More research is necessary to understand fully the effects of marijuana use on pregnancy outcome. Studies in children born to mothers who used marijuana have shown increased behavioral problems during infancy and preschool years. In school, these children are more likely to have problems with decision-making, memory, and the ability to remain attentive. Since some parts of the brain continue to develop throughout adolescence, it is also possible that certain kinds of problems may appear as the child matures.

15. What does marijuana do to the brain?

Some studies show that long-term, regular users have impaired mental functions. Heavy use of marijuana affects parts of the brain that control memory, attention, and learning; these changes are similar to those caused by cocaine, heroin, and alcohol.

16. Can people become addicted to marijuana?

Yes. Long-term marijuana use can lead to addiction. According to one study, marijuana use by teenagers who have prior antisocial problems can quickly lead to addiction. Some frequent heavy marijuana users develop tolerance to its effects, so they need larger amounts of marijuana to get the same effect.

17. What if a person wants to quit using the drug?

Researchers are testing different ways to help marijuana users abstain from use. There are currently no medications for treating marijuana addiction. Treatment programs focus on counseling and a number of programs are designed especially to help teenagers who are abusers. Family doctors can be a good source for information and can help in dealing with adolescent marijuana problems.

Source: National Institute on Drug Abuse. http://www.nida.gov

## Further Reading

Califano, Joseph A., Jr. *High Society: How Substance Abuse Ravages America and What to Do About It.* New York: Perseus Books, 2007.

Hoffman, John, and Froemke, Susan, eds. Addiction: Why Can't They Just Stop? New York: Rodale, 2007.
 Home Box Office (HBO). In partnership with the Robert Wood Johnson Foundation, the National Institute on Drug Abuse, and the National Institute on Alcohol Abuse and Alcoholism. Addiction: Why Can't They Just Stop? Documentary. March 2007.

Ketcham, Katherine, and Pace, Nicholas A. *Teens Under the Influence: The Truth About Kids, Alcohol, and Other Drugs.* New York: Ballantine Books, 2003.

U.S. Department of Health and Human Services, National Institute on Drug Abuse (NIDA), June 2007. Retrieved from http://www.nida.gov

U.S. Department of Health and Human Services, National Institute on Drug Abuse. *Research Report Series: Hallucinogens and Dissociative Drugs*. NIH Publication No. 01-4209, March 2001.

U.S. Department of Health and Human Services, Substance Abuse and Mental Health Services Administration (SAMHSA), August 2007. Retrieved from http://www.samhsa.gov

U.S. Department of Justice, Drug Enforcement Administration (DEA), March 2008. Retrieved from http://www.usdoj.gov/dea

Marijuana Laws. See Appendix C.

Marinol. See Medical Marijuana.

Mazanor. See Stimulants.

Mazindol. See Stimulants.

MDMA. See Ecstasy.

**Medical Marijuana** Although U.S. federal law prohibits the use of **marijuana** for any reason, law enforcement has recognized that the active ingredient in marijuana, delta-9-tetrahydrocannabinol (THC), has significant value in relieving pain and reducing the

symptoms of certain diseases. Among other things, it can alleviate the nausea and vomiting of cancer chemotherapy, ease the spasticity associated with multiple sclerosis, and is said to relieve the intraocular pressure caused by glaucoma. Citing the dangers of smoking—the usual method of marijuana administration—and the presence of potentially harmful additives and other compounds in marijuana, the federal government has refused to permit the use of marijuana for these purposes, but drugs containing a synthetic form of THC have been approved.

The first of these, marketed under the trade name Marinol, binds to the brain's cannabinoid receptors to produce its pain relieving and antinausea effects. It can also stimulate the appetite of AIDS patients or others suffering from weight-loss diseases. Although many attest to Marinol's efficacy, others claim that it does not produce the same pain relief or alleviation of symptoms that marijuana does, and that its negative side effects cause many patients to prefer THC in its natural form. Marinol's side effects can include rapid heartbeat, dizziness, confusion, and gastrointestinal distress.

With the view that preventing ill people from receiving medication that can help them is unnecessarily cruel, several states have decriminalized possession and use of marijuana in its natural form for medical purposes and sought to make it available through state-supported channels. These include Alaska, California, Colorado, Maine, Montana, Nevada, Oregon, Vermont, and Washington as well as the District of Columbia. Nevertheless, federal law can override state laws, and, although research into the benefits and uses of marijuana in medical applications can proceed in FDA-approved research studies, pharmaceuticals with synthetic THC are the only legal means of treating illnesses responsive to the drug. Since the introduction of Marinol, other synthetic and partially synthetic cannabinoids that have been developed include Cesamet and Sativex. Acomplia is a cannabinoid antagonist that is used in treating obesity and helps with smoking cessation.

# Further Reading

Califano, Joseph A., Jr. *High Society: How Substance Abuse Ravages America and What to Do About It.* New York: Perseus Books, 2007.

Hoffman, John, and Froemke, Susan, eds. Addiction: Why Can't They Just Stop? New York: Rodale, 2007.
Home Box Office (HBO). In partnership with the Robert Wood Johnson Foundation, the National Institute on Drug Abuse, and the National Institute on Alcohol Abuse and Alcoholism. Addiction: Why Can't They Just Stop? Documentary. March 2007.

Ketcham, Katherine, and Pace, Nicholas A. *Teens Under the Influence: The Truth About Kids, Alcohol, and Other Drugs.* New York: Ballantine Books, 2003.

- U.S. Department of Health and Human Services, National Institute on Drug Abuse (NIDA), June 2007. Retrieved from http://www.nida.gov
- U.S. Department of Health and Human Services, Substance Abuse and Mental Health Services Administration (SAMHSA), August 2007. Retrieved from http://www.samhsa.gov
- U.S. Department of Justice, Drug Enforcement Administration (DEA), March 2008. Retrieved from http://www.usdoj.gov/dea

Mental Disorders The American Psychiatric Association's *Diagnostic and Statistical Manual of Mental Disorders (DSM)* defines a mental disorder as a group of behavioral or psychological symptoms that cause distress, disability, or an increased risk of suffering, pain, disability, death, or the loss of freedom. This is of necessity a broad definition because many disorders are manifested in behaviors that appear, on the surface, to be voluntary, harmless, and pleasurable, particularly if they do not directly affect others. A victimless sexual paraphilia such as fantasizing is an example, and for this reason there has been some discussion among

mental health professionals about excluding some of the paraphilias from the forthcoming edition of the *DSM* due to be published in 2011 or early in 2012. However, by influencing the afflicted person's attitudes, personality, and relationships with others, most mental disorders do have a negative, although perhaps indirect, effect on others. They are frequently associated with drug abuse or may mimic or worsen some of the symptoms of impulse control disorders, the behavioral addictions.

#### Prevalence of Various Disorders

The most prevalent lifetime mental disorders are anxiety disorders (29 percent), mood disorders (21 percent), impulse control disorders (25 percent), and substance use disorders (15 percent).

Source: National Institute of Mental Health. http://www.nimh.nih.gov/health/statistics/ncsr-study/questions-and-answers-about-the-national-comorbidity-survey-replication-ncsr-study.

### Warning Signs of Teen Mental Health Problems

Some of the following signs point to potential mental health problems. Teens suffering from any of these symptoms are advised to discuss them with a parent, teacher, or mental health counselor.

If you are troubled by feeling:

- · very angry most of the time, and you cry frequently or overreact to things;
- worthless or guilty much of the time;
- anxious or worried more than other young people;
- grief for a long time after a loss or death;
- extremely fearful—you have unexplained fears or more fears than most of your friends;
- constantly concerned about physical problems or appearance;
- frightened that your mind is controlled or is out of control.

You experience big changes, for example:

- do much worse in school;
- lose interest in things you used to enjoy;
- have unexplained changes in sleeping or eating habits;
- avoid friends or family and want to be alone all the time;
- daydream too much and can't get things done;
- feel life is too hard to handle or you think about suicide;
- hear voices that cannot be explained.

You are limited by:

- poor concentration; you can't make decisions;
- an inability to sit still or focus attention;
- worry about being harmed, hurting others, or about doing something bad;

- anxiety that prevents you from participating in normal activities that your friends engage in without undue difficulty;
- the need to wash, clean things, or perform certain routines dozens of times a day;
- · thoughts that race almost too fast to follow;
- persistent nightmares.

You behave in ways that cause problems, for example:

- use alcohol or other drugs;
- eat large amounts of food and then force yourself to vomit, abuse laxatives, or take enemas to avoid weight gain;
- continue to diet or exercise obsessively although you are already very thin;
- often hurt other people, destroy property, or break the law;
- do things that can be life threatening.

*Source*: Adapted from U.S. DHHS Substance Abuse and Mental Health Services Administration. http://mentalhealth.samhsa.gov/publications/allpubs/Ca-0023/default.asp

See also Dual Diagnosis.

## Mepergan. See Meperidine.

**Meperidine** A synthetic **opiate**, meperidine is commercially known by the brand names Demerol and Mepergan and was originally introduced as a pain reliever in the 1930s. As an opiate, its effects are similar to those of **morphine**, and it is listed on Schedule II of the Controlled Substances Act.

Because it is a synthetic drug, several analogs—drugs that are similar in structure or function—have also been produced in the laboratory. One of these is 1-methyl-4-proprionoxypiperidine, MPPP; another similar drug—1-methyl-4- phenyl-1,2,3,6, tetrahydropyridine or MPTP—proved after synthesizing to be a powerful neurotoxin that kills the same neurons in the **brain** area affected by Parkinson's disease. When addicts abuse this drug, they develop irreversible Parkinson-like symptoms that included tremor, freezing immobility, and difficulty moving. This is an example of the unexpected and tragic damage that can occur when psychoactive drugs are formulated in clandestine labs with no regulatory control or scientific oversight.

## Further Reading

Califano, Joseph A., Jr. *High Society: How Substance Abuse Ravages America and What to Do About It.* New York: Perseus Books, 2007.

Hoffman, John, and Froemke, Susan, eds. *Addiction: Why Can't They Just Stop?* New York: Rodale, 2007.

Home Box Office (HBO). In partnership with the Robert Wood Johnson Foundation, the National Institute on Drug Abuse, and the National Institute on Alcohol Abuse and Alcoholism. Addiction: Why Can't They Just Stop? Documentary. March 2007.

- Ketcham, Katherine, and Pace, Nicholas A. *Teens Under the Influence: The Truth About Kids, Alcohol, and Other Drugs.* New York: Ballantine Books, 2003.
- U.S. Department of Health and Human Services, National Institute on Drug Abuse (NIDA), June 2007. Retrieved from http://www.nida.gov
- U.S. Department of Health and Human Services, Substance Abuse and Mental Health Services Administration (SAMHSA), August 2007. Retrieved from http://www.samhsa.gov
- U.S. Department of Justice, Drug Enforcement Administration (DEA), March 2008. Retrieved from http://www.usdoj.gov/dea

**Meprobamate** A central nervous system **depressant**, meprobamate is an antianxiety drug first introduced in the middle of the 20th century. Although its effects are much like those of the **barbiturates**, it is associated with lower levels of toxicity and sedation. Popularly regarded as a type of tranquilizer in the 1950s, it was marketed under such names as Miltown and Equanil. A Schedule IV drug under the **Controlled Substances Act (CSA)**, meprobamate is not as addicting as other barbiturates, although excessive use can produce physical **dependence**. Carisoprodol, marketed as Soma as a muscle relaxant, is not on the CSA's schedule, but its metabolism in the body produces meprobamate and is sometimes regarded as a drug of **abuse**.

## Further Reading

Califano, Joseph A., Jr. *High Society: How Substance Abuse Ravages America and What to Do About It.* New York: Perseus Books, 2007.

Hoffman, John, and Froemke, Susan, eds. Addiction: Why Can't They Just Stop? New York: Rodale, 2007.Home Box Office (HBO). In partnership with the Robert Wood Johnson Foundation, the National Institute on Drug Abuse, and the National Institute on Alcohol Abuse and Alcoholism. Addiction: Why Can't They Just Stop? Documentary. March 2007.

Ketcham, Katherine, and Pace, Nicholas A. *Teens Under the Influence: The Truth About Kids, Alcohol, and Other Drugs.* New York: Ballantine Books, 2003.

- U.S. Department of Health and Human Services, National Institute on Drug Abuse (NIDA), June 2007. Retrieved from http://www.nida.gov
- U.S. Department of Health and Human Services, Substance Abuse and Mental Health Services Administration (SAMHSA), August 2007. Retrieved from http://www.samhsa.gov
- U.S. Department of Justice, Drug Enforcement Administration (DEA), March 2008. Retrieved from http://www.usdoj.gov/dea

**Mescaline** One of the oldest psychedelics known, mescaline (3, 4, 5-trimethoxyphenethylamine) is a powerful drug found in peyote and other varieties of small cacti. Mescaline has traditionally been featured in Native American religious and ceremonial rites, and it became widely known as a recreational **hallucinogen** in the 1950s and 1960s. Peyote buttons removed from the plant's crown are dried and eaten, or soaked in water to produce a liquid that can be mixed with beverages or injected. Like LSD, mescaline is not addicting in the usual sense, but chronic or prolonged use can result in cognitive disruption and permanent **mental disorders**. Users may also develop a cross-tolerance to other hallucinogens.

A Schedule I substance under the **Controlled Substances Act**, mescaline is not as potent as LSD but the trips it produces can be positive or negative depending on dosage. The drug's effects include a distorted sense of time and place, restlessness, **flashbacks**, vivid and sometimes terrifying hallucinations, disorganized thoughts, and potentially psychotic behaviors.

Mescaline can be produced synthetically, with the result that a number of variations on the chemical formula of the natural substance have entered the market masquerading as Ecstasy. These include 4-methyl-2,5-dimethoxyamphetamine (DOM), 4-bromo-2,5-dimethoxyamphetamine (DOB), 4-bromo-2,5-dimethoxyamphetamine (2C-B or Nexus), para-methoxyamphetamine (PMA,) and para-methoxymethamphetamine (PMMA). PMA, which first appeared on the illicit market briefly in the early 1970s, is associated with a number of deaths in both the United States and Europe.

Street names for mescaline and peyote include Big Chief, Buttons, Cactus, and Mes.

## Further Reading

Califano, Joseph A., Jr. *High Society: How Substance Abuse Ravages America and What to Do About It.* New York: Perseus Books, 2007.

Hoffman, John, and Froemke, Susan, eds. *Addiction: Why Can't They Just Stop?* New York: Rodale, 2007.

Home Box Office (HBO). In partnership with the Robert Wood Johnson Foundation, the National Institute on Drug Abuse, and the National Institute on Alcohol Abuse and Alcoholism. Addiction: Why Can't They Just Stop? Documentary. March 2007.

U.S. Department of Health and Human Services, National Institute on Drug Abuse (NIDA), June 2007. Retrieved from http://www.nida.gov

U.S. Department of Health and Human Services, Substance Abuse and Mental Health Services Administration (SAMHSA), August 2007. Retrieved from http://www.samhsa.gov

U.S. Department of Justice, Drug Enforcement Administration (DEA), March 2008. Retrieved from http://www.usdoj.gov/dea

Mesolimbic Dopamine System Part of the limbic system is the mesolimbic dopamine system, which houses the reward pathway that is responsible for the pleasurable emotions that drugs and other natural stimuli such as food or sex produce. The pathway extends from the ventral tegmental area to the nucleus accumbens and into the prefrontal cortex, serving as a route for neurotransmitters like dopamine to travel across synapses to deliver feel-good messages. Other structures important to the mesolimbic dopamine system include the amygdala, which helps transmit fear and other emotions associated with psychic arousal to the prefrontal cortex; the hippocampus, which, among other functions, helps convert information coming into the brain into memory; and the locus ceruleus, which synthesizes norepinephrine that helps trigger fight or flight responses in the amygdala.

See also Brain and Addiction.

## Metadate. See Methylphenidate.

**Methadone** For more than 50 years, methadone, a synthetic narcotic first developed to address a **morphine** shortage during World War II, has been shown to be an effective **treatment** for people addicted to opiates, particularly **heroin**, by binding to the brain's opioid receptors. First introduced into the United States in 1947 as a pain reliever, methadone today is primarily associated with addictions treatment. It is a Schedule II drug in oral, tablet, or injectable formulations under the **Controlled Substances Act**.

Methadone can produce a physical dependence, but since it does not provide the euphoric rush of other opiates, people treated with the drug do not engage in the uncontrolled and compulsive drug-seeking behaviors associated with opiate **addiction**. When methadone is administered daily under carefully controlled conditions, it does not impair emotional, cognitive, or motor functioning, so addicts can engage in normal activities

such as attending school, driving a car, or keeping a job. By suppressing **cravings** and eliminating **withdrawal** symptoms, more stabilized addicts are thus able to change their behavior and transform their lifestyle in ways that will sustain **recovery**.

For decades, federal regulations and state laws have governed the clinics and hospitals that manage methadone programs, which currently treat 150,000 to 200,000 estimated heroin addicts, but in 1999 proposals were made to give individual physicians greater latitude in prescribing methadone. This could help make the treatment more accessible to an estimated half a million additional heroin addicts, although the Drug Enforcement Administration would continue to oversee the drug's distribution.

Like any other opiate, methadone can cause health problems if it is abused, but under medical supervision it is considered a safe drug, especially in view of the alternative. At proper dosages, it can produce minor symptoms like drowsiness, excessive sweating, and constipation, but these symptoms usually subside as the body adjusts to the drug.

In terms of the cost, statistics show that methadone maintenance programs, at about \$13 per addict per day, produce significant savings over incarceration or other control measures. Additional economies are realized by preventing the spread of diseases like HIV, AIDS, tuberculosis, and hepatitis through the use of infected needles.

## Further Reading

Califano, Joseph A., Jr. *High Society: How Substance Abuse Ravages America and What to Do About It.* New York: Perseus Books, 2007.

Hoffman, John, and Froemke, Susan, eds. *Addiction: Why Can't They Just Stop?* New York: Rodale, 2007.

Home Box Office (HBO). In partnership with the Robert Wood Johnson Foundation, the National Institute on Drug Abuse, and the National Institute on Alcohol Abuse and Alcoholism. Addiction: Why Can't They Just Stop? Documentary. March 2007.

Ketcham, Katherine, and Pace, Nicholas A. *Teens Under the Influence: The Truth About Kids, Alcohol, and Other Drugs.* New York: Ballantine Books, 2003.

U.S. Department of Health and Human Services, National Institute on Drug Abuse (NIDA), June 2007. Retrieved from http://www.nida.gov

U.S. Department of Health and Human Services, Substance Abuse and Mental Health Services Administration (SAMHSA), August 2007. Retrieved from http://www.samhsa.gov

U.S. Department of Justice, Drug Enforcement Administration (DEA), March 2008. Retrieved from http://www.usdoj.gov/dea

**Methamphetamine** Methamphetamine belongs to the phenethylamine family, a class of **stimulant** and hallucinogenic chemicals. It is a powerfully addicting drug that has brought devastation and heartbreak to many U.S. communities and other areas of the world. Next to alcohol and marijuana, it is the most frequently abused drug in the western United States, but it is rapidly moving east as increasing numbers of drug trafficking organizations open up new smuggling routes.

Synthesized in laboratories, methamphetamine was diverted from pharmaceutical purposes in the 1960s and 1970s to make the rounds of college campuses as a recreational drug, which is any legal or illegal psychoactive drug that is used for recreational purposes. It was popular because it increased alertness, social extroversion, and concentration. However, its highly addictive qualities frightened off many users, and when the Drug Enforcement Administration placed it on Schedule II under the **Controlled Substances Act**, its use as a recreational drug dropped. It continued to be prescribed for certain conditions—such as the

sleep disorder narcolepsy—and resurged again as a recreational drug in the 1980s as homegrown labs began manufacturing the drug cheaply with easily obtained ingredients. In an effort to reduce the number of clandestine labs synthesizing the drug, federal legislation was enacted to restrict the accessibility and sale of the precursor chemicals that go into its production. These chemicals include ephedrine and pseudoephedrine, the active ingredient in many decongestants and cold medications. Tighter controls on access to these ingredients appears to have driven methamphetamine production into Mexico where larger organized groups of criminal drug traffickers are developing sophisticated manufacturing and smuggling operations.

Unlike other stimulants such as cocaine, methamphetamine produces a long-lasting high. After the immediate and profuse outpouring of dopamine that is produced by an initial dose of the illegal stimulant, the neurotransmitter remains active because methamphetamine also inhibits its reabsorption back into the neurons. This extended effect accounts for some of the popularity of the drug, but it is also one of the reasons it is so destructive. Extremely high levels of dopamine have been shown to damage the dopamine cells themselves and lead to symptoms similar to those seen in Parkinson's disease. If the user is able to achieve long-term abstinence, some of these symptoms may be reversed, but in most cases they are permanent.

The drug is available in several forms. "Crystal" or "ice" is a powerfully addicting form that can be diluted and injected, or rocks can be smoked to achieve a more intense rush. A Thai version of meth called "ya ba" (or "yaba") is sold in a pill form that can be ingested or crushed and snorted. Taking the drug orally results in a less intense but more sustained reaction that lasts for several hours. In small amounts, meth produces wakefulness, gregariousness, heightened physical activity, and sense of well-being, but the drug is so addicting that users quickly develop a chemical and psychological dependence and rapidly escalate use. As the high dissipates and the inevitable crash begins, users dose again and again to avoid the depression and anxiety associated with coming down off a high. This sets up a cycle of binge and crash that in some cases will continue for several days, during which the user does not eat or sleep. Such an episode is referred to as a run and may result in tweaking, a meth-induced psychosis that is characterized by auditory and visual hallucinations, extreme anxiety, irritability, paranoia, and a capacity for sudden violence. So severe are the symptoms that law enforcement personnel who must approach people they suspect of tweaking are advised to do so with extreme caution and with backup personnel. Over half of all meth users are said to tweak.

Chronic long-term use of methamphetamine can be more ruinous than alcoholism or an addiction to opiates. Aside from hallucinations, paranoia, obsessive picking of the skin, bizarre or violent behavior, and potentially irreversible damage to the brain's neurons that chronic methamphetamine use causes, its detrimental impact on others can be devastating. Methamphetamine addicts neglect their responsibilities, jobs, even their children, for days at a time, in effect abandoning them. They are likely to engage in risky sexual behavior, share dirty needles, and participate in other dangerous activities. The drug's effects on cardiac rhythm and blood pressure can lead to heart attacks and stroke. Although withdrawal from methamphetamines does not produce noticeable physical symptoms, the craving for the drug and the psychological crash are intense, and unseen but persistent changes in the brain are profound. Because of these lingering effects, many therapists believe that a standard inpatient 4-week rehabilitation period might not be long enough. They suggest that it could take a good deal longer before meth addicts are psychologically prepared for outpatient treatment.

There are, to date, no medications available to treat addiction to methamphetamines. Although it is particularly difficult to recover from a meth addiction, carefully tailored behavioral therapy, positive reinforcement, and drug testing to ensure and maintain compliance can be successful. The National Institute on Drug Abuse is actively pursuing research based on an immunization strategy for methamphetamine overdose.

Statistics show that almost 5 percent of the population over 12-years old has tried methamphetamine at least once, and that most users are Caucasians in their 20s and 30s with a high school education or better. They are almost equally divided by gender with a broad variety of occupations. Fortunately, use among high school students has declined since 2001, but the World Health Organization estimates that there are 35 million methamphetamine users worldwide, compared to 15 million cocaine and 7 million heroin users. In the United States, meth addiction is at epidemic levels in many states, and drug enforcement officials, in virtual panic over its rapid spread into other areas of the country, say it is the number one drug problem. Some localities claim that 100 percent of the crime in their areas is directly related to methamphetamine.

Methamphetamine addicts are very likely to relapse a few times because of the drug's high addictive liability and the intense psychological craving users suffer during withdrawal. The matrix model, a cognitive behavioral technique using family therapy, positive reinforcement, and behavioral conditioning, has shown some promise in this area. In part, the therapy teaches recovering addicts to avoid drug cues and to learn to channel their habitual reaction to negative feelings like anger or disappointment into a more positive direction. In time, this builds new and healthier patterns of behavior. Rewards for clean urine tests in the form of tangible goods like cash seem helpful in keeping addicts abstinent. Because the dopamine system of a meth addict is depleted, treatment with the Parkinson's disease medication levodopa (L-dopa) has also shown some benefit, although its effects diminish over time.

The enormous costs to society that meth addiction imposes are also environmental; every pound of methamphetamine that is manufactured produces about 6 pounds of toxic waste that is usually dumped into fields and streams across the United States and finds its way into the food and water supply.

Street names for methamphetamine include Bikers Coffee, Black Beauties, Chalk, Chicken Feed, Crank, Crystal, Crystal (or Krystal) Meth, Gak, Glass, Go-Fast, Ice, Lith, Methlies Quick, Poor Man's Cocaine, Shabu, Speed, Stove Top, Tina, Tweak, Uppers, Yaba, and Yellow Bam.

## Further Reading

Califano, Joseph A., Jr. High Society: How Substance Abuse Ravages America and What to Do About It. New York: Perseus Books, 2007.

Hoffman, John, and Froemke, Susan, eds. Addiction: Why Can't They Just Stop? New York: Rodale, 2007.

Home Box Office (HBO). In partnership with the Robert Wood Johnson Foundation, the National Institute on Drug Abuse, and the National Institute on Alcohol Abuse and Alcoholism. Addiction: Why Can't They Just Stop? Documentary. March 2007.

Sheff, David. Beautiful Boy: A Father's Journey Through His Son's Addiction. Boston: Houghton Mifflin, 2008.

Sheff, Nicholas. Tweak: Growing Up on Amphetamines. New York: Atheneum Books, 2007.

U.S. Department of Health and Human Services, National Institute on Drug Abuse (NIDA), June 2007. Retrieved from http://www.nida.gov

- U.S. Department of Health and Human Services, National Institute on Drug Abuse. Research Report Series: Methamphetamine Abuse and Addiction. NIH Publication No. 06-4210, September 2006.
- U.S. Department of Health and Human Services, Substance Abuse and Mental Health Services Administration (SAMHSA), August 2007. Retrieved from http://www.samhsa.gov
- U.S. Department of Justice, Drug Enforcement Administration (DEA), March 2008. Retrieved from http://www.usdoj.gov/dea

## Methaqualone. See Depressants.

**Methcathinone** A derivative of **khat**, a **stimulant** that is popularly known as Cat, methcathinone is similar to **methamphetamine** manufactured in clandestine labs. It is addictive and is usually snorted, although it can be diluted in water and injected. In other countries, it may be available in gel form.

A Schedule I drug under the **Controlled Substances Act**, methcathinone is not difficult to synthesize. Although once used as an antidepressant in the former Soviet Union because it can act as a serotonin reuptake inhibitor, it is currently considered a recreational drug in most parts of the world and routinely marketed for this purpose.

Like methamphetamine, methcathinone synthesis requires **ephedrine**; in efforts to control its manufacture, federal laws have been passed in recent years to monitor and regulate the access and sale of ephedrine to the public.

Other street names include Bathtub Speed, Kitty, Meth's Cat, Meth's Kitten, and Wannabe-Speed.

# Further Reading

- Califano, Joseph A., Jr. *High Society: How Substance Abuse Ravages America and What to Do About It.* New York: Perseus Books, 2007.
- Hoffman, John, and Froemke, Susan, eds. Addiction: Why Can't They Just Stop? New York: Rodale, 2007.
- Home Box Office (HBO). In partnership with the Robert Wood Johnson Foundation, the National Institute on Drug Abuse, and the National Institute on Alcohol Abuse and Alcoholism. Addiction: Why Can't They Just Stop? Documentary. March 2007.
- Ketcham, Katherine, and Pace, Nicholas A. *Teens Under the Influence: The Truth About Kids, Alcohol, and Other Drugs.* New York: Ballantine Books, 2003.
- U.S. Department of Health and Human Services, National Institute on Drug Abuse (NIDA), June 2007. Retrieved from http://www.nida.gov
- U.S. Department of Health and Human Services, Substance Abuse and Mental Health Services Administration (SAMHSA), August 2007. Retrieved from http://www.samhsa.gov
- U.S. Department of Justice, Drug Enforcement Administration (DEA), March 2008. Retrieved from http://www.usdoj.gov/dea

**Methylphenidate** Methylphenidate is a **stimulant** used in several pharmaceuticals prescribed to treat attention-deficit hyperactivity disorder (ADHD) including Ritalin, Concerta, and Metadate. Like other drugs used to treat ADHD, it seems to have a calming and focusing effect on children despite its categorization as a stimulant. It may also be used to treat narcolepsy, a sleep disorder.

Although methylphenidate is not as strong as **amphetamines**, stimulants that are frequently abused, it raises dopamine levels in the **brain** to such a degree that it has been

adopted as a recreational drug. Using the medication at proper dosages for ADHD does not lead to **chemical dependence**, but those who abuse the drug crush and snort the pills to produce a quick rush similar to that of cocaine, and these users are highly susceptible to addiction. Another method of administration, dissolving the tablets and injecting the mixture, propels insoluble fillers into the bloodstream that can result in damage to the cardiovascular system, lungs, and eyes. The drug also can trigger the same kind of bingeing and psychotic episodes that abuse of other stimulants produces. The Drug Enforcement Administration has placed methylphenidate on Schedule II of the Controlled Substances Act, but authorities are very concerned that adolescents and others have easy access to the substance through friends taking prescription forms of the drug.

See also Drug Administration.

## Further Reading

Califano, Joseph A., Jr. *High Society: How Substance Abuse Ravages America and What to Do About It.* New York: Perseus Books, 2007.

Hoffman, John, and Froemke, Susan, eds. Addiction: Why Can't They Just Stop? New York: Rodale, 2007.

Home Box Office (HBO). In partnership with the Robert Wood Johnson Foundation, the National Institute on Drug Abuse, and the National Institute on Alcohol Abuse and Alcoholism. Addiction: Why Can't They Just Stop? Documentary. March 2007.

Ketcham, Katherine, and Pace, Nicholas A. Teens Under the Influence: The Truth About Kids, Alcohol, and Other Drugs. New York: Ballantine Books, 2003.

U.S. Department of Health and Human Services, National Institute on Drug Abuse (NIDA), June 2007. Retrieved from http://www.nida.gov

U.S. Department of Health and Human Services, Substance Abuse and Mental Health Services Administration (SAMHSA), August 2007. Retrieved from http://www.samhsa.gov

U.S. Department of Justice, Drug Enforcement Administration (DEA), March 2008. Retrieved from http://www.usdoj.gov/dea

### Miltown. See Meprobamate.

**Mini Cigars** Mini cigars or miniatures are relatively new terms collectively given to the small, cigar-like products formerly known as cigarillos or little **cigars**. Although many view cigarillos and little cigars as the same product, some purists make distinctions. Little cigars are often filtered and marketed in packs of 20 and frequently advertised as alternatives to **cigarettes**. Cigarillos are more likely to be manufactured without a filter and packaged in tins or 5-pack packages. Both products resemble brown cigarettes, but they are technically considered to be cigars because their outer wrappers are made of **tobacco** leaves.

These products have become alarmingly popular among young people. Filtered and unfiltered, they are flavored to appeal to a wide range of tastes, and may be inhaled or not depending on the user's preference. They are stronger than cigarettes, contain many more additives, and are highly addictive, thus proving to be even more harmful than cigarettes despite the widespread misconception that they are safer. A little cigar or cigarillo generally contains about 3 times the tobacco in a cigarette and is slightly smaller. Many times little cigars are used as blunts—the tobacco is removed and replaced with **marijuana**.

Two groups within the U.S. Department of Health and Human Services—the Centers for Disease Control and Prevention and the Substance Abuse and Mental Health Services Administration—report the following statistics. Although this information applies to regular cigars, much of the data could be extrapolated to apply to mini cigars as well.

- Regular cigar smoking is associated with an increased risk for cancers of the lung, oral cavity, larynx, and esophagus.
- Heavy cigar smokers and those who inhale deeply may be at increased risk for developing coronary heart disease and chronic obstructive pulmonary disease.
- In 2005, an estimated 5.6 percent, or 13.6 million Americans, 12 years of age or older were current cigar users.
- An estimated 6.9 percent of African American, 6.0 percent of white, 4.6 percent of Hispanic, 10.9 percent of American Indian/Alaska Native, and 1.8 percent of Asian-American adults are current cigar smokers.
- An estimated 14 percent of students in grades 9 to 12 in the United States are current cigar smokers. Cigar smoking is more common among males (19.2 percent) than females (8.7 percent) in these grades.
- An estimated 5.3 percent of middle school students in the United States are current cigar smokers. Estimates are higher for middle school boys (6.7 percent) than girls (3.8 percent).
- Marketing efforts have promoted cigars as symbols of a luxuriant and successful lifestyle. Endorsements by celebrities, development of cigar-friendly magazines featuring very attractive women smoking cigars, and product placement in movies have contributed to the increased visibility of cigar smoking in society.
- Since 2001, cigar packaging and advertisements have been required to display one of the following 5 health warning labels on a rotating basis.
  - SURGEON GENERAL WARNING: Cigar Smoking Can Cause Cancers Of The Mouth And Throat, Even If You Do Not Inhale.
  - SURGEON GENERAL WARNING: Cigar Smoking Can Cause Lung Cancer And Heart Disease.
  - SURGEON GENERAL WARNING: Tobacco Use Increases The Risk Of Infertility, Stillbirth And Low Birth Weight.
  - SURGEON GENERAL WARNING: Cigars Are Not A Safe Alternative To Cigarettes.
  - SURGEON GENERAL WARNING: Tobacco Smoke Increases The Risk Of Lung Cancer And Heart Disease, Even In Nonsmokers.

Although mini cigars meet the Federal Trade Commission's definition of a cigar—as a roll of tobacco that is wrapped in leaf tobacco or in a substance that contains tobacco—there is considerable pressure from federal and state tax agencies to classify mini cigars as cigarettes, which generate far greater tax revenues. Health advocacy organizations such as the American Lung Association and the American Heart Association also support this move, not only to subject cigars to greater regulatory control but also to raise their cost to children and adolescents who would be less likely to purchase the more expensive product.

See also Nicotine.

## Further Reading

Califano, Joseph A., Jr. *High Society: How Substance Abuse Ravages America and What to Do About It.* New York: Perseus Books, 2007.

Delnevo, C.D., Foulds, Jonathan, and Hrywna, Mary. Trading Tobacco: Are Youths Choosing Cigars over Cigarettes? *American Journal of Public Health* 2005: 95, 2123.

Federal Trade Commission. October 2007. Retrieved from http://www.ftc.gov/opa/2007/04/ciga-retterpt.shtm

- U.S. Department of Health and Human Services. Nicotine Addiction: A Report of the Surgeon General. Centers for Disease Control and Prevention, Public Health Service, Center for Health Promotion and Education, Office on Smoking and Health, 1988.
- U.S. Department of Health and Human Services. *Targeting Tobacco Use: The Nation's Leading Cause of Death.* Centers for Disease Control and Prevention, 2003.
- U.S. Department of Health and Human Services. The Health Consequences of Smoking: A Report of the Surgeon General. Centers for Disease Control and Prevention, National Center for Chronic Disease Prevention and Health Promotion, Office on Smoking and Health, 2004.
- U.S. Department of Health and Human Services. Results from the 2006 National Survey on Drug Use and Health: National Findings. Substance Abuse and Mental Health Services Administration (SAMHSA), Office of Applied Studies. DHHS Publication No. SMA 07-4293, 2007.
- U.S. Department of Health and Human Services, Centers for Disease Control and Prevention (CDC), January 2008. Retrieved from http://apps.nccd.cdc.gov/osh\_faq
- U.S. Department of Health and Human Services, Centers for Disease Control and Prevention (CDC), November 2007. Retrieved from http://www.cdc.gov/tobacco
- U.S. Department of Health and Human Services, National Cancer Institute (NCI), December 2007. Retrieved from http://www.cancer.gov/cancertopics/tobacco
- U.S. Department of Health and Human Services, National Institute on Drug Abuse. *Research Report Series: Tobacco Addiction*. NIH Publication No. 06-4342, July 2006.

## Miniatures. See Mini Cigars.

**Minnesota Model** Developed during the late 1940s and 1950s by therapists at a Minnesota state hospital, the Minnesota model is an addiction treatment method based on the principles of **Alcoholics Anonymous (AA)**. It is a multidisciplinary approach that brings professionals and nonprofessionals into the **treatment** program to educate patients about the disease and offer intensive counseling, group therapy, and guidance in lifestyle and behavioral issues. In the 1950s, the model was adopted by the Hazelden Foundation, a prestigious **addiction** treatment facility, and it has since become a treatment standard worldwide.

Originally structured as a 28-day inpatient treatment program that required follow-up membership in AA or other **12-step programs**, the Minnesota model has evolved to meet the realities of a managed care economy; the length of inpatient stays has become more flexible and outpatient treatment is now frequently offered. Nevertheless, the core principles of the Minnesota model have remained unchanged. They reflect the firm belief that **alcoholism** and drug addiction are diseases that destroy the whole person—physically, mentally, and spiritually. Individualized treatment programs developed by professional and nonprofessional counselors help the addict address the different dimensions of his illness. Total abstinence, inclusion of the family in the treatment plan, and continued care after discharge are core elements of the model.

#### Principles of The Minnesota Model

Several fundamental principles are the basis of the Minnesota model treatment approach. Although originally developed to treat alcoholism, they apply to all forms of chemical dependence.

- 1. Alcoholism is an involuntary, primary disease that is diagnosable.
- Because it is a progressive, chronic disease, untreated alcoholism will worsen without treatment.

- 3. Although it cannot be cured, alcoholism can be arrested.
- 4. Treatment outcome cannot necessarily be predicted by the alcoholic's motivations for seeking treatment.
- 5. Successful alcoholism treatment must address physical, psychological, social, and spiritual dimensions.
- 6. Alcoholics should be treated with respect and dignity in a supportive environment if treatment is to succeed.
- 7. Alcoholics and other addicts are vulnerable to the abuse of other drugs; treatment for these addictions can be addressed as chemical dependence.
- 8. Alcoholism and chemical dependency are best treated with a multidisciplinary approach and individualized treatment plans.
- 9. A primary counselor, usually a recovering addict, is the best person to organize and implement an addict's treatment plan.
- 10. Recommended treatment combines 12-step work such as that found in AA, lectures, and individualized counseling.
- 11. The best follow-up group support structure for recovering addicts is AA.

The Minnesota model, which banished earlier methods of treatment such as punitive incarceration or commitment to insane asylums, represented a compassionate revolution in how society addressed addiction. Although it is still incorporated into many treatment programs today, cognitive behavioral therapy and newer medications that treat the **cravings** and symptoms of addiction are supplementing this form of treatment or, in some cases, replacing it.

## Further Reading

Spicer, Jerry. The Minnesota Model: The Evolution of the Multidisciplinary Approach to Addiction Recovery. Center City, MN: Hazelden Foundation, 1993.

**Moderation Management**. *See* Alternative Addiction Treatment.

**Monitoring the Future** Monitoring the Future (MTF) is a long-term, ongoing survey project funded by the National Institute on Drug Abuse and conducted by the University of Michigan. The survey regularly queries representative samples of high school and college students and young adults about their attitudes, values, and behaviors to form a fuller understanding of the lifestyles of contemporary youth in the United States. Part of the survey focuses on drug use among high school students—in particular, past-month, past-year, and lifetime\* drug use

\*"Lifetime" refers to use at least once during a respondent's lifetime. "Past year" refers to use at least once during the year preceding an individual's response to the survey. "Past month" refers to use at least once during the 30 days preceding an individual's response to the survey. "Daily" refers to an individual's drug use 20 or more times in the 30 days prior to the survey, except for cigarettes, where the definition is one or more cigarettes per day in the 30 days prior to the survey.

among 8th, 10th, and 12th graders. The 33rd annual study was conducted during 2007.\*\*
Its findings follow.

## Positive Trends

- Any illicit drug—From 2006 to 2007, 8th graders reporting lifetime use of any illicit drug declined from 20.9 percent to 190 percent and past-year use declined from 14.8 percent to 13.2 percent. Since 2001, annual prevalence has fallen by 32 percent among 8th graders, nearly 25 percent among 10th graders, and 13 percent among 12th graders. Since the peak year in 1996, past-year prevalence has fallen by 44 percent among 8th graders. The peak year for past-year abuse among 10th and 12th graders was 1997; since then, past-year prevalence has fallen by 27 percent among 10th graders and by 15 percent among 12th graders.
- Marijuana—Past-year use of marijuana among 8th graders significantly declined from 11.7 percent in 2006 to 10.3 percent in 2007, and is down from its 1996 peak of 18.3 percent. Annual prevalence of marijuana use has fallen by 33 percent among 8th graders, 25 percent among 10th graders, and 14 percent among 12th graders since 2001. Disapproval of trying marijuana once or twice, smoking marijuana occasionally, or smoking marijuana regularly\*\*\* increased significantly among 8th graders from 2006 to 2007, and remained stable for 10th and 12th graders for the same period.
- Methamphetamine—Lifetime and past-year methamphetamine use decreased among 8th and 12th graders between 2006 and 2007; lifetime use among 8th graders declined from 2.7 percent to 1.8 percent, and lifetime use among 12th graders declined from 4.4 percent to 3.0 percent. Past-year methamphetamine use was reported by 1.1 percent of 8th graders in 2007 (a decline from 1.8 percent in 2006), 1.6 percent of 10th graders, and 1.7 percent of 12th graders (a decline from 2.5 percent in 2006).
- **Sedatives/Barbiturates**—There has been a decline in the lifetime use of sedatives from a peak of 10.5 percent in 2005 to 9.3 percent in 2007. Past-year use of sedatives or **barbiturates** declined from a peak of 7.2 percent in 2005 to 6.2 percent in 2007. (This question was asked only of 12th graders.)
- Inhalants—After some increases in recent years, there were no significant changes from 2006 to 2007 in the proportion of students in the 8th, 10th, and 12th grades reporting lifetime, past-year, or past-month abuse of inhalants.
- **Cigarettes/Nicotine**—Among 8th graders, **cigarette** use declined between 2006 and 2007 in most categories; lifetime use dropped from 24.6 percent to 22.1 percent and

<sup>\*\*</sup>For the 2007 MTF, 48,025 students in a nationally representative sample of 403 public and private schools were surveyed about lifetime, past-year, past-month, and daily use of drugs, alcohol, and cigarettes and smokeless tobacco. The latest data are online at www. drugabuse.gov.

<sup>\*\*\*</sup>In addition to studying drug use among 8th, 10th, and 12th graders, MTF collects information on 3 attitudinal indicators related to drug use. These indicators are perceived risk of harm in taking a drug, disapproval of others who take drugs, and perceived availability of drugs.

- past-month use fell from 8.7 percent to 7.1 percent. Daily cigarette smoking among 8th graders dropped from 4.0 percent to 3.0 percent, down from its 10.4 percent peak in 1996. Lifetime cigarette use was reported by 34.6 percent of 10th graders and 46.2 percent of 12th graders, and smoking half a pack or more a day was reported by 1.1 percent of 8th graders, 2.7 percent of 10th graders, and 5.7 percent of 12th graders in 2007.
- Crack Cocaine—Past-month abuse of crack among 10th graders declined from 0.7 percent in 2006 to 0.5 percent in 2007. From 2001 to 2007, students in 8th and 10th grades showed declines of crack use of 29.6 percent and 58.0 percent, respectively. Past-month abuse of cocaine (powder) among 12th graders declined from 2.4 percent in 2006 to 1.7 percent in 2007. Disapproval of trying cocaine once or twice increased among 8th graders from 86.5 percent in 2006 to 88.2 percent in 2007, and disapproval of trying crack once or twice increased from 87.2 percent to 88.6 percent. Disapproval did not change among 10th or 12th graders for the same period.
- Anabolic Steroids—Perceived availability of anabolic steroids dropped among 10th graders, from 30.2 percent in 2006 to 27.7 percent in 2007, but remained stable among 8th and 12th graders. Steroid use in all 3 grade levels remained unchanged from 2006 to 2007.
- Alcohol—Tenth-graders reported a modest decline in past-year use of flavored alcoholic beverages, from 48.8 percent in 2006 to 45.9 percent in 2007. Eighth-graders reporting disapproval of trying "one or two drinks of an alcoholic beverage" increased from 51.3 percent in 2006 to 54.0 percent in 2007. Disapproval of having "five or more drinks once or twice each weekend" increased from 82.0 percent in 2006 to 83.8 percent in 2007.\*\*\*\*

# Negative Trends

- Prescription Drugs—Prescription drug use remains unacceptably high with virtually no drop in nonmedical use of most individual prescription drugs. This year, for the first time, researchers pulled together data for all prescription drugs as a measurable group (including amphetamines, sedatives/barbiturates, tranquilizers, and opiates other than heroin such as Vicodin and OxyContin) and found that 15.4 percent of high school seniors reported nonmedical use of at least one prescription medication within the past year.\*\*\*\*\*
- MDMA (Ecstasy)—The 2007 results represent the 3rd year in a row showing a weakening of attitudes among the youngest students regarding MDMA. Among 8th graders, the perceived harmfulness of taking MDMA occasionally decreased from 52.0 percent to 48.6 percent from 2006 to 2007. Among 10th graders, the perceived harmfulness decreased from 71.3 percent to 68.2 percent. Perceived risk of MDMA use remained unchanged for 12th graders from 2006 to 2007. Concurrently, between 2004 and 2007, past-year use of MDMA increased in 10th graders from 2.4

<sup>\*\*\*\*</sup>For information on the health effects of alcohol, visit the Web site of the National Institute on Alcohol Abuse and Alcoholism at www.niaaa.nih.gov.

<sup>\*\*\*\*\*</sup>For more information on the misuse or nonmedical use of pain medications or other prescription drugs, visit www.drugabuse.gov and click on Prescription Medications under Drugs of Abuse.

**Table 4.** Trends in Prevalence of Various Drugs for 8th, 10th, and 12th Graders, 2004–2007

	8 <sup>th</sup> Graders				10 <sup>th</sup> Graders				12th Graders			
	2004	2005	2006	2007	2004	2005	2006	2007	2004	2005	2006	2007
Any Illicit Drug Use												
lifetime	21.5	21.4	20.9	19.0	39.8	38.2	36.1	35.6	51.1	50.4	48.2	46.8
past year	15.2	15.5	14.8	13.2	31.1	29.8	28.7	28.1	38.8	38.4	36.5	35.9
past month	8.4	8.5	8.1	7.4	18.3	17.3	16.8	16.9	23.4	23.1	21.5	21.9
Marijuana/Hashish												
lifetime	16.3	16.5	15.7	14.2	35.1	34.1	31.8	31.0	45.7	44.8	42.3	41.8
past year	11.8	12.2	11.7	10.3	27.5	26.6	25.2	24.6	34.3	33.6	31.5	31.7
past month	6.4	6.6	6.5	5.7	15.9	15.2	14.2	14.2	19.9	19.8	18.3	18.8
daily	0.8	1.0	1.0	0.8	3.2	3.1	2.8	2.8	5.6	5.0	5.0	5.1
Inhalants												
Lifetime	17.3	17.1	16.1	15.6	12.4	13.1	13.3	13.6	10.9	11.4	11.1	10.5
past year	9.6	9.5	9.1	8.3	5.9	6.0	6.5	6.6	4.2	5.0	4.5	3.7
past month	4.5	4.2	4.1	3.9	2.4	2.2	2.3	2.5	1.5	2.0	1.5	1.2
Hallucinogens												
Lifetime	3.5	3.8	3.4	3.1	6.4	5.8	6.1	6.4	9.7	8.8	8.3	8.4
past year	2.2	2.4	2.1	1.9	4.1	4.0	4.1	4.4	6.2	5.5	4.9	5.4
past month	1.0	1.1	0.9	1.0	1.6	1.5	1.5	1.7	1.9	1.9	1.5	1.7
LSD												
lifetime	1.8	1.9	1.6	1.6	2.8	2.5	2.7	3.0	4.6	3.5	3.3	3.4
past year	1.1	1.2	0.9	1.1	1.6	1.5	1.7	1.9	2.2	1.8	1.7	2.1
past month	0.5	0.5	0.4	0.5	0.6	0.6	0.7	0.7	0.7	0.7	0.6	0.6
Cocaine												
lifetime	3.4	3.7	3.4	3.1	5.4	5.2	4.8	5.3	8.1	8.0	8.5	7.8
past year	2.0	2.2	2.0	2.0	3.7	3.5	3.2	3.4	5.3	5.1	5.7	5.2
past month	0.9	1.0	1.0	0.9	1.7	1.5	1.5	1.3	2.3	2.3	2.5	2.0
Crack Cocaine												
lifetime	2.4	2.4	2.3	2.1	2.6	2.5	2.2	2.3	3.9	3.5	3.5	3.2

(Continued)

Table 4. Continued

	8 <sup>th</sup> Graders				10 <sup>th</sup> Graders				12 <sup>th</sup> Graders			
	2004	2005	2006	2007	2004	2005	2006	2007	2004	2005	2006	2007
past year	1.3	1.4	1.3	1.3	1.7	1.7	1.3	1.3	2.3	1.9	2.1	1.9
past month	0.6	0.6	0.6	0.6	0.8	0.7	0.7	0.5	1.0	1.0	0.9	0.9
Heroin												
lifetime	1.6	1.5	1.4	1.3	1.5	1.5	1.4	1.5	1.5	1.5	1.4	1.5
past year	1.0	0.8	0.8	0.8	0.9	0.9	0.9	0.8	0.9	0.8	0.8	0.9
past month	0.5	0.5	0.3	0.4	0.5	0.5	0.5	0.4	0.5	0.5	0.4	0.4
Tranquilizers												
lifetime	4.0	4.1	4.3	3.9	7.3	7.1	7.2	7.4	10.6	9.9	10.3	9.5
past year	2.5	2.8	2.6	2.4	5.1	4.8	5.2	5.3	7.3	6.8	6.6	6.2
past month	1.2	1.3	1.3	1.1	2.3	2.3	2.4	2.6	3.1	2.9	2.7	2.6
Alcohol												
Lifetime	43.9	41.0	40.5	38.9	64.2	63.2	61.5	61.7	76.8	75.1	72.7	72.2
past year	36.7	33.9	33.6	31.8	58.2	56.7	55.8	56.3	70.6	68.6	66.5	66.4
past month	18.6	17.1	17.2	15.9	35.2	33.2	33.8	33.4	48.0	47.0	45.3	44.4
daily	0.6	0.5	0.5	0.6	1.3	1.3	1.4	1.4	2.8	3.1	3.0	3.1
Cigarettes (any use)												
lifetime	27.9	25.9	24.6	22.1	40.7	38.9	36.1	34.6	52.8	50.0	47.1	46.2
past month	9.2	9.3	8.7	7.1	16.0	14.9	14.5	14.0	25.0	23.2	21.6	21.6
daily	4.4	4.0	4.0	3.0	8.3	7.5	7.6	7.2	15.6	13.6	12.2	12.3
1/2 pack+/day	1.7	1.7	1.5	1.1	3.3	3.1	3.3	2.7	8.0	6.9	5.9	5.7
Smokeless Tobacco												
lifetime	11.0	10.1	10.2	9.1	13.8	14.5	15.0	15.1	16.7	17.5	15.2	15.1
past month	4.1	3.3	3.7	3.2	4.9	5.6	5.7	6.1	6.7	7.6	6.1	6.6
daily	1.0	0.7	0.7	0.8	1.6	1.9	1.7	1.6	2.8	2.5	2.2	2.8
Steroids												
lifetime	1.9	1.7	1.6	1.5	2.4	2.0	1.8	1.8	3.4	2.6	2.7	2.2

past year	1.1	1.1	0.9	0.8	1.5	1.3	1.2	1.1	2.5	1.5	1.8	1.4
past month	0.5	0.5	0.5	0.4	0.8	0.6	0.6	0.5	1.6	0.9	1.1	1.0
MDMA												
lifetime	2.8	2.8	2.5	2.3	4.3	4.0	4.5	5.2	7.5	5.4	6.5	6.5
past year	1.7	1.7	1.4	1.5	2.4	2.6	2.8	3.5	4.0	3.0	4.1	4.5
past month	0.8	0.6	0.7	0.6	0.8	1.0	1.2	1.2	1.2	1.0	1.3	1.6
Methamphetamine												
lifetime	2.5	3.1	2.7	1.8	5.3	4.1	3.2	2.8	6.2	4.5	4.4	3.0
past year	1.5	1.8	1.8	1.1	3.0	2.9	1.8	1.6	3.4	2.5	2.5	1.7
past month	0.6	0.7	0.6	0.6	1.3	1.1	0.7	0.4	1.4	0.9	0.9	0.6
Vicodin												
past year	2.5	2.6	3.0	2.7	6.2	5.9	7.0	7.2	9.3	9.5	9.7	9.6
OxyContin												
past year	1.7	1.8	2.6	1.8	3.5	3.2	3.8	3.9	5.0	5.5	4.3	5.2

Source: NIDA.

- to 3.5 percent, and between 2005 and 2007, past-year use of MDMA increased among 12th graders from 3.0 to 4.5 percent.
- Hallucinogens—Among 10th graders, the perceived harmfulness of taking LSD once or twice decreased from 38.8 percent in 2006 to 35.4 percent in 2007. The perceived harm of taking LSD regularly decreased from 60.7 percent in 2006 to 56.8 percent in 2007. Disapproval of using LSD once or twice significantly decreased for 10th graders from 71.2 percent in 2006 to 67.7 percent in 2007; disapproval of taking LSD regularly dropped from 74.9 percent in 2006 to 71.5 percent in 2007.
- Heroin/Opiates—Among 8th graders, past-month use of injecting heroin increased from 0.2 percent in 2006 to 0.3 percent in 2007. Past-year heroin use without a needle increased among 12th graders from 0.6 percent in 2006 to 1.0 percent in 2007. OxyContin use in the past year was reported by 1.8 percent of 8th graders, 3.9 percent of 10th graders, and 5.2 percent of 12th graders. Vicodin use in the past year was reported by 2.7 percent of 8th graders, 7.2 percent of 10th graders, and 9.6 percent of 12th graders, remaining stable at relatively high levels for each grade.

See also Appendix D.

# Further Reading

Johnston, L. D., O'Malley, Patrick, Bachman, Jerald, and Schulenberg, John. Monitoring the Future. National Results on Adolescent Drug Use: Overview of Key Findings, 2006. NIH Publication No. 07-6202, May 2007.

# Monoamines. See Neurotransmitters.

**Morphine** A derivative of **opium**, morphine is one of the most powerful natural pain relievers known and has become the standard against which other **opiates**, natural and synthetic, are judged.

The drug was first extracted from opium in 1803 and became a legal analgesic that most were able to use safely. It was only after the later introduction of the hypodermic needle, which made intravenous injection possible, that morphine became commonly associated with abuse and addiction. During the Civil War, returning soldiers brought home morphine kits for alleviating the pain of battle injuries, and women learned to inject the drug. By the late 1800s, there were over 150,000 morphine addicts and roughly 400,000 users in the United States. Today, morphine is available in an oral form, suppositories, and injectable preparations. Because synthetic and semi-synthetic morphine-like drugs are widely available both by prescription and through illicit channels, **addiction** to natural morphine is not as widespread as it once was even though opiate addiction in general continues to be a significant problem.

Like other pain-relievers such as **codeine** and **heroin**, morphine powerfully engages the dopamine reward pathway. Synthetic derivatives such as **hydromorphone** that have been manufactured in the laboratory are even more potent than morphine and are extremely addicting. Not only do drug abusers pay the consequences but babies born to morphine-addicted women must endure the notoriously agonizing process of **withdrawal** as well.

Morphine is a Schedule II drug under the **Controlled Substances Act** and can be treated with substances like naloxone and naltrexone that block its effect.

# Further Reading

- Califano, Joseph A., Jr. *High Society: How Substance Abuse Ravages America and What to Do About It.* New York: Perseus Books, 2007.
- Hoffman, John, and Froemke, Susan, eds. *Addiction: Why Can't They Just Stop?* New York: Rodale, 2007.
- Home Box Office (HBO). In partnership with the Robert Wood Johnson Foundation, the National Institute on Drug Abuse, and the National Institute on Alcohol Abuse and Alcoholism. Addiction: Why Can't They Just Stop? Documentary. March 2007.
- Ketcham, Katherine, and Pace, Nicholas A. *Teens Under the Influence: The Truth About Kids, Alcohol, and Other Drugs.* New York: Ballantine Books, 2003.
- U.S. Department of Health and Human Services, National Institute on Drug Abuse (NIDA), June 2007. Retrieved from http://www.nida.gov
- U.S. Department of Health and Human Services, Substance Abuse and Mental Health Services Administration (SAMHSA), August 2007. Retrieved from http://www.samhsa.gov
- U.S. Department of Justice, Drug Enforcement Administration (DEA), March 2008. Retrieved from http://www.usdoj.gov/dea

Motivational Enhancement Therapy. See Treatment.

Multisubstance Addiction. See Cross-Addiction and Cross-Tolerance.

Muscle Dysmorphia. See Eating Disorders.



Naltrexone. See Addiction Medications.

Narcotics. See Opiates.

Narcotics Anonymous. See Twelve-Step Programs.

Nation, Carrie Amelia (1846–1911) Carrie Amelia Nation was a fierce advocate for temperance during the late 1800s and early 1900s. Born in 1846, she married a hard-drinking physician whom she eventually left, later marrying a man 19 years her senior named David Nation. A devoutly religious woman who became involved in the growing temperance movement that sought to ban the use of alcohol, she is reported to have changed the spelling of her name to "Carry" in the belief that she was foreordained by God to "carry a nation" to sobriety. In Medicine Lodge, Kansas, where she lived for a time, she formed a local chapter of the Women's Christian Temperance Union (WCTU).

As her religious fervor and convictions about the evils of alcohol and other social ills grew, she began to attack liquor-selling establishments in her home state. At first, she threw rocks and bricks at them, later wielding a hatchet with which to splinter their doors and furniture. At six feet tall, she was an imposing woman, and her efforts to close down local saloons attracted the attention of citizens from other jurisdictions who asked her to launch assaults on similar businesses in their towns. As her fervor swept her from state to state, Nation's behavior landed her in jail on several occasions. She paid her fines by using the profits from her speaking tours and by selling miniature souvenir hatchets, and her speeches, considered inspirational by some, became increasingly popular. With a formidable personality and strong convictions that she was divinely inspired, she was a considerable nuisance to the patrons and owners of saloons where she sang hymns, chastised drinkers, and smashed bottles of liquor. Many drinking establishments are reported to have posted slogans reading, "All Nations Welcome But Carrie."

Nation never lived to see **Prohibition** become law in 1920. She died in 1911 after collapsing on stage during what would be her final public oration, and she was buried in Missouri where the WCTU inscribed a stone reading, "Faithful to the Cause of Prohibition, She Hath Done What She Could."



Carrie Nation.

# Further Reading

Grace, Fran. Carry A. Nation: Retelling the Life. Bloomington, IN: Indiana University Press, 2001.

## Nembutal. See Barbiturates.

**Neuroadaptation** Neuroadaptation, also known as synaptic plasticity, is the biological event by which pathways in the **brain** become more or less active over time due to repeated exposure to certain stimuli. The phenomenon is integral to learning and memory, and is one of the defining features of **addiction** to drugs and to certain behaviors such as pathological gambling.

Addictive drugs and certain behaviors trigger neurochemical changes in the brain that stimulate the reward pathway in susceptible people. As the brain is repeatedly exposed to the stimuli, the neurochemical changes lead to dysregulation of the **mesolimbic dop-amine system**, the reward center of the brain originating in the ventral tegmental area of the brain and extending to the prefrontal cortex. When this transformation takes place, the individual is no longer able to experience the normal pleasures of life, and addictive behavior—along with lack of control and impaired judgment associated with it—results. Addictions experts are studying biochemical and behavioral methods that they hope will help reset or rebalance the brain to its normal neurological state so the individual can respond to naturally pleasurable stimuli and be free of addictive **compulsions**.

Neurons. See Brain and Addiction.

Neurotransmitters The chemicals that are responsible for regulating brain function by sending, receiving, modulating, and amplifying messages are known as neurotransmitters. When a neurotransmitter such as dopamine binds to (or attaches to) dopamine receptors on the dendrites of a receiving cell (the postsynaptic cell), that cell produces an electric impulse that triggers the manufacture of the same neurotransmitter—in this case, dopamine. Now a presynaptic cell, the neuron sends the dopamine via its axon into the synaptic gap where it binds to and stimulates the next receiving neuron. As that cell (the postsynaptic cell) fires, the cycle continues. Once the dopamine has stimulated receptors on a postsynaptic cell, it either breaks down in the synaptic cleft or is reabsorbed into the presynaptic neuron for later use. Some drugs like Prozac that treat depression associated with low serotonin levels in the brain are known as serotonin reuptake inhibitors because they inhibit the reabsorption (reuptake) of serotonin from the synaptic cleft back into the cell; this allows the neurotransmitter to remain active in the brain for a longer period of time.

The effect a neurotransmitter has depends on the receptors activated on the postsynaptic cell. Combined input from several synapses usually ignites neuronal impulses, and it is simplistic to imagine that a single neurotransmitter triggers a specific action in a receiving cell. Neuromodulators, which many regard as neurotransmitters in their own right, affect the activity of other neurotransmitters by boosting or slowing their activity.

The principal neurotransmitters involved in **addiction** are those that act directly on the reward pathway and result in the **neuroadaptation** that is the hallmark of addiction. Most of these neurotransmitters fall into 3 categories: the monoamines, peptides known as opioids, and amino acids. A 4th type, **acetylcholine**, is known both as a "small molecule neurotransmitter" and as a neuromodulator; a 5th group is comprised of the endocannabinoids, the receptors for which were not discovered until the late 1980s.

## Monoamines

The monoamines associated with addiction are dopamine, serotonin, and norepinephrine.

# Dopamine

As the principal neurotransmitter in the reward pathway that produces a pleasurable high, dopamine plays a central role in addiction. In proper proportions with other neurochemicals, it produces a sense of well-being and contributes to alertness, sexual excitement, mental relaxation, and helps balance aggressive tendencies. **Stimulants** like **methamphetamine** and **cocaine** are **agonists** of dopamine.

Dopamine receptors are like docking stations in the brain for dopamine. When receptors are more plentiful, the brain seems more sensitive to natural reinforcers that promote social closeness and positive life goals, and thus allows the individual to balance these with pleasure-giving activities in a healthy way. Sometimes the brain tries to compensate for the flood of dopamine that drug use creates by reducing the number of dopamine receptors on neurons. Also known as downregulation, this decrease means the addict no longer feels the pleasure that drug use once produced and begins to lose the ability to experience any pleasure at all. Called **anhedonia**, this condition is often the result of prolonged drug addiction. One arm of current research into addiction is focusing on how to increase dopamine receptors in individuals with low levels.

The principal dopamine receptors associated with drug addiction are the D1 (excitatory) and D2 (inhibitory) receptors. According to brain studies conducted by the National Institutes of Health's National Institute on Drug Abuse, higher levels of dopamine receptors in the brain help protect against an individual's succumbing to obesity, drug abuse, or addiction, while lower levels leave the individual more vulnerable. What alarms researchers and addictions specialists is the fact that the increased dopamine deficits that result from drug abuse in individuals who already lack sufficient dopamine receptors may lead to serious neurological diseases as the individual grows older.

Dopamine is also present in 3 other important pathways in the brain; although they do not play as large a role in addiction as the mesolimbic (reward) pathway, they are nevertheless important components of the brain's dopamine system. They are the nigrostriatal pathway, where dopamine functions in motor control and neuronal death or damage is involved in Parkinson's disease; the tuberoinfundibular pathway, which includes the hypothalamus and pituitary gland and is involved in learning and hormonal regulation; and the mesocortical pathway, which projects from the ventral tegmental area (VTA) to the prefrontal cortex of the brain and may play a role in producing the symptoms of schizophrenia. Drug use that disrupts the reward pathway also affects these pathways in ways that are not yet understood.

# Norepinephrine

Both a hormone and a neurotransmitter, norepinephrine—also called noradrenaline—is synthesized from dopamine inside neurons of the central nervous system. Sometimes referred to as the fight or flight hormone that primes the body to respond to stress or alarming stimuli, it is involved in regulation of blood pressure and other actions peripheral to the central nervous system.

In the brain, norepinephrine acts as a neurotransmitter that contributes to a sense of well-being and a reduction in compulsive behavior. Like serotonin reuptake inhibitors (SRIs) that help keep serotonin active in the synapse where it can continue to exert its influence on postsynaptic neurons, norepinephrine reuptake inhibitors (NRIs) are used in a similar way to treat depression, often by combining them with SRIs to produce serotonin-norepinephrine reuptake inhibitors (SNRIs). Some evidence suggests that NRIs may help prevent the reabsorption of dopamine into neurons, permitting more of the neurotransmitter to remain in the synapses where it can enhance the individual's pleasurable feelings.

Just as low levels of norepinephrine can result in depression, levels that are too high produce anxiety and an elevated heart rate and blood pressure. Agonists of norepinephrine such as cocaine have the same effects.

#### Serotonin

Often associated with antidepressants, serotonin is manufactured in the brain by the amino acid tryptophan and is located in the raphé nuclei, a group of neural fibers and cells in the brain stem. Although it elevates an individual's pain threshold and can enhance one's sense of well-being, serotonin does not produce the pleasure associated with dopamine. A deficit of the neurotransmitter may contribute to aggressive and compulsive behavior and is strongly associated with depression. The National Institute of Mental Health reports that in the brains of many people who commit suicide, serotonin levels are found to be nearly depleted. Chronic alcohol abuse also drains the brain's supply of serotonin by

reducing its activity at the synapse. Antidepressants are agonists of serotonin because they boost its effect in the brain. **Lysergic acid diethylamide** (LSD) is an **antagonist**.

As a modulator of the stress hormones epinephrine and norepinephrine, serotonin is also found throughout the body. Its concentrations in the brain can be positively affected by diet—particularly, it is believed, by carbohydrates.

# **Opioids**

Morphine-like substances the body makes are known as endogenous opioids: endorphins, enkephalins, and dynorphins. Alpha-endorphin, beta-endorphin, and gamma-endorphine—especially beta-endorphin—relieve pain and promote a sense of relaxation and peace. The enkephalins inhibit neurochemical transmissions in pain pathways, thus reducing the perception of emotional and physical discomfort. Both opioid groups activate receptors in the **mesolimbic dopamine system** to produce rewarding effects. The dynorphins, on the other hand, activate different receptors in the pathway. Produced by the cAMP response element-binding (**CREB**) protein that plays a key role in gene expression, the dynorphins reduce the amount of dopamine released in the nucleus accumbens. As the pleasurable effects of dopamine are tamped down, **tolerance** builds, which in turn compels the user to consume more of the addictive substance to obtain the desired effect.

**Opiate** drugs like **morphine** and **heroin** bind readily to receptors for endogenous opioids, which helps account for the highly addictive nature of these drugs. Opioid antagonists like naloxone and naltrexone have been developed to help in the **treatment** of addiction to opiates.

#### Amino Acids

## Glutamate

The most common of the brain's neurotransmitters, glutamate is the excitatory neurotransmitter often paired with GABA as the workhorses of the central nervous system because the number of synapses involving these amino acids in the brain is much greater than that of other neurotransmitters. Glutamate's function throughout the brain is widespread and critical to overall brain biochemistry and cognitive processes. Because the neurotransmitter is believed to facilitate synaptic plasticity, it has crucial roles in learning and memory.

Researchers have conducted numerous studies using **amphetamines**, cocaine, **morphine**, nicotine, and alcohol as the stimuli to determine how each drug affects certain glutamate receptors. They compared the dopamine levels produced in response to each stimulus to dopamine levels produced at a later date in response to the same stimulus, and found the latter to be a stronger response. This suggested that when the brain learned that it experienced pleasure for the first time, it strengthened its synaptic connections. Known as **long-term potentiation**, this phenomenon has a powerful impact on learning and behavior and is a highly significant factor in the course that addictive disease is likely to follow.

Alcohol and other **depressants** are antagonists of glutamate; stimulants are agonists.

# Gamma Aminobutyric Acid (GABA)

GABA, as the other workhorse neurotransmitter in the brain, has a very different effect from its partner workhorse, glutamate. It inhibits neuron's postsynaptic response and, if allowed to remain in the synaptic cleft, induces a sense of calm. It is associated with a

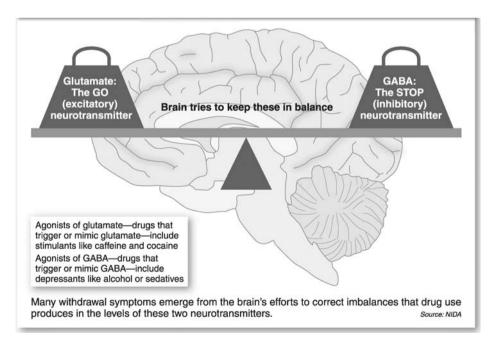
reduction in compulsive behavior, lower levels of anxiety, heart rate, and blood pressure, and a relaxed state. In alcohol abuse and **alcoholism**, prolonged drinking modifies GABA receptors such that they cease to function properly.

Two GABA receptors in particular are involved in addiction: GABA<sub>A</sub> and GABA<sub>B</sub>, whose difference lies in the speed with which they trigger the inhibition of the postsynaptic neuron. Interestingly, although GABA is an inhibitory neurotransmitter, it is excitatory in the immature mammalian brain, and in the adult brain it is synthesized from glutamate, an excitatory neurotransmitter.

Common agonists of GABA are the **benzodiazepines**, which are tranquilizers such as Valium. These drugs, as well as alcohol and **barbiturates**, enhance the effect of GABA on GABA<sub>A</sub> receptors. As use of these substances reduces the sensitivity or number of the brain's GABA<sub>A</sub> receptors, a process called downregulation, an individual may require more of the drugs to achieve the desired effect. This is known as tolerance. Because GABA and glutamate balance each other exquisitely in a normal brain, a significant disruption of one can result in neurological dysfunction and a wide spectrum of distressing **withdrawal** symptoms.

# Acetylcholine

Acetylcholine affects the activities of surrounding neurons, not just the pre- and postsynaptic neurons, and has a broad range of effects throughout the nervous system. Although its primary role is to modulate the body's voluntary muscular activity, it also plays an important role in addiction by activating dopamine receptors on postsynaptic neurons in the reward pathway. One type of receptor for acetylcholine is particularly sensitive to nicotine, and its activation by acetylcholine enhances cycles of learning and reinforcement in the dopamine pathway that contribute to addiction.



Glutamate and GABA: A Balancing Act

Acetylcholine is considered a peripheral neurotransmitter because of the critical role it plays in the major muscle groups of the body outside of the brain and spinal cord. There is only one other peripheral neurotransmitter, norepinephrine, whose primary function outside the central nervous system is to help regulate blood pressure.

# Endocannabinoids

Also known as endogenous cannabinoids, meaning they are naturally produced by the body, the endocannabinoids represent a group of chemical messengers involved in long-term potentiation and memory. One such chemical is anandamide, discovered in 1992, that shares some of the pharmaceutical properties of tetrahydrocannabinol (THC), the active ingredient in **marijuana**. This may explain its role in motivation, pleasure, appetite and food intake, and pain relief.

In the brain, endocannabinoids bind to a specific cannabinoid receptor known as CB1, the same receptor to which THC binds, and at one time it was thought that the endocannabinoids might be the body's marijuana. The human body does not produce THC, however, so the purpose of the CB1 receptor is not completely understood.

Another cannabinoid receptor, CB2, is primarily involved in immune system functions. Since the cannabinoid receptors were not discovered until 1988, the role of the endocannabinoids is still not completely understood. Ongoing research has revealed that they may have complex roles in learning, eating behaviors, sleeping patterns, and analgesia.

# Further Reading

Kauer, Julie A. Addictive Drugs and Stress Trigger a Common Change at VTA Synapses. *Neuron* February 2003: 37(4), 549–550.

Nicotine An alkaloid of the *Nicotiana tabacum* plant that is native to South America, nicotine is a colorless, poisonous, highly addictive **stimulant**. It is consumed in **tobacco** products such as **pipes**, **cigars** and **cigarettes**, or in smokeless substances such as snuff or chewing tobacco. In the United States, about 70 million people—about half of whom are girls and women—use tobacco in one form or another, making it second only to alcohol as the most widely abused addictive drug. Although the incidence of smoking has declined in the last 30 years, it remains the leading preventable cause of death, killing nearly half a million people in the United States every year. About 9 million smokers have a chronic disease associated with smoking, and **secondhand smoke** kills about 70,000 Americans annually. Thousands of dangerous chemicals other than nicotine—tars, carbon monoxide, and **acetaldehyde**—that are in tobacco products and the smoke they emit compound the harm. Tars, which represent the particulate matter in smoke other than water and alkaloid compounds such as nicotine, are associated with an increased risk of lung cancer, emphysema,

#### Statistics

More Americans die in a single day from smoking than died in 2005 in Iraq and Afghanistan combined.

Source: Califano, 2007.

and other respiratory disorders, while carbon monoxide increases the risk of cardiovascular disease. Smoking contributes to cancers of all kinds, not just lung cancer, and smokers die from various types of cancer at 2 to 4 times the rate of nonsmokers depending on how heavily they use tobacco products.

## Cigarette Ingredients

Nicotine is an addictive drug found naturally in tobacco. Other chemicals in tobacco plants may come from fertilizers or insecticides used in the growing process or from contaminants in air, soil, or water. Some chemicals are added when tobacco is cured; others are added in the manufacturing process.

Hundreds of ingredients are added to cigarettes to make them more acceptable to the consumer; they make cigarettes milder and easier to inhale, improve taste, prolong burning, and increase shelf life. Laboratory analyses have shown that tobacco smoke contains more than 4,000 chemicals. Of these, at least 250 are toxic and more than 60 are known carcinogens (capable of causing cancer).

# Cigarette Brand Statistics

- Ninety-nine percent of all cigarettes sold in the United States are filtered.
- Cigarette brands that yield approximately 1–6 mg of tar by machine testing conducted by the Federal Trade Commission are generally called "ultralight." Those with approximately 6–15 mg of tar are called "light," and brands yielding more than 15 mg of tar are called "regular" or "full flavor." Of all cigarettes sold in the United States, 84 percent are either light or ultralight (i.e., low-tar) brands.
- Twenty-seven percent of all cigarettes sold in the United States are mentholated brands.
- National survey data for 2005 revealed that Marlboro is preferred by 48 percent
  of cigarette smokers aged 12–17 years, 51 percent of smokers aged 18–25 years,
  and 40 percent of smokers aged 26 years or older.
- Use of mentholated brands varies widely by race and ethnicity. Among smokers
  aged 12 years or older, roughly 3 times as many African Americans reported
  using mentholated brands as white or Hispanic smokers. Fifty-five percent of
  African-American middle school students who smoke and 64 percent of African-American high school students who smoke reported using mentholated
  brands.

#### Cigarette Advertising Statistics

- In 2005, cigarette companies are reported to have spent over \$35,000,000 *per day* on advertising and promotion; this is over \$40 per day for every man, woman, and child in the United States.
- Cigarette companies spent \$31,000,000 on the sponsorship of sports teams or individual athletes in 2005.

Only a drop or two of pure nicotine—about 50 mg—can be fatal. One cigarette contains anywhere from .5 to 15 mg of nicotine, so someone who ingests a whole cigarette or cigar could become seriously ill. Smoking delivers only 1 to 2 milligrams of nicotine, but even that amount powerfully triggers the adrenal glands to release the stimulatory hormone epinephrine that raises the body's blood pressure, respiration, heart rate, and glucose levels. Nicotine's immediate kick abates within a few minutes, causing smokers to reach for the cigarettes again. Nonsmokers subjected to secondary smoke, or cigar and pipe smokers who do not inhale, absorb nicotine and other chemicals through their mucosal membranes; although the effect of these substances on the **brain** and body accumulate more slowly, they are every bit as toxic and habituating. Recent studies show that nicotine, while considered less dangerous than **heroin** or **cocaine**, is more harmful than many other illegal drugs such as **marijuana** and **Ecstasy**, and adolescents who chew tobacco are statistically much more likely to take up smoking as a substitute nicotine habit than quit the drug altogether.

Nicotine has an affinity for the brain's **acetylcholine** receptors, specifically those carrying subunit proteins known as alpha<sub>4</sub> and beta<sub>2</sub>. By mimicking the action of acetylcholine and binding to these receptors, nicotine triggers the strong responses in the dopamine pathway that are so powerfully related to **addiction**. Moreover, it is not broken down in the synapse because some of the other chemicals in tobacco block acetylcholinesterase, the enzyme that normally performs this function. Without the enzyme to metabolize it, nicotine continues to stimulate the neurons to fire and release large amounts of dopamine. Studies with mice in which the alpha<sub>4</sub> or beta<sub>2</sub> subunit proteins have been removed or enhanced confirm that these particular receptors heavily influence addiction. This may explain why some individuals—those with a large number of these specific receptors—become addicted to nicotine after exposure to only 3 or 4 cigarettes.

Nicotine addiction often accompanies the **abuse** of other drugs, especially alcohol. Interestingly, one of the new drugs developed for nicotine addiction, varenicline (Chantix), also seems to be effective in treating **alcoholism**, a finding that offers further clues into the nature of addiction and how it can best be treated. In 2008, however, this drug was reported to produce serious psychiatric symptoms in some patients, so its future availability is questionable.

The healthcare costs directly associated with tobacco use amount to over \$75 billion annually in the United States, and this figure does not include costs associated with the illness and death caused by secondhand smoke, burns, or the perinatal and infant care that smoking mothers and their low-birth weight babies require. Lost productivity from smoking-related disease amounts to about \$82 billion a year, so estimates of total costs to society exceed \$150 billion a year.

Smoking is a dirty habit leaving pervasive and stale odors that cling for days in furniture and clothing. Ashes of smokable materials or spit-out chew are annoying, even repulsive, to many. Yellow teeth, bad breath, and stained fingertips mark users who are frequently plagued by coughing and a buildup of phlegm in the airways long before signs of active disease set in. For these reasons alone, many smokers try to quit, but today less than 10 percent prove successful for more than a month despite the assistance of quit-smoking aids like nicotine substitutes. Members of previous generations who quit cold-turkey had even lower quit rates because nicotine **withdrawal** symptoms, which include intense **craving**, irritability, and decreased concentration and cognitive function, sent many back to smoking within a few hours or days.

Seeking help in quitting, many smokers have joined support groups and other organizations such as Nicotine Anonymous. Modeled on **Alcoholics Anonymous**, the self-help group was formed in the early 1980s and is one of the largest national organizations today committed to providing a supportive network to smokers and ex-smokers. Many local groups and regional or state mental health facilities offer quit-smoking assistance as well. These may be found through Internet referral sources such as the American Cancer Society and related organizations.

In addition to self-help groups, recent decades have witnessed the development of several nicotine substitutes and medications that, combined with behavioral therapy, have helped millions quit more easily. Although some of the substances are sold over the counter (OTC), experts strongly recommend that they be used with the advice or supervision of a healthcare professional.

# History

Tobacco use in the West probably originated with Native Americans who chewed the leaves and smoked Indian weed in a peace pipe known as a calumet. Spanish conquerors and others introduced tobacco to Europe as the American colonies began to discover its value as a cash crop in England. Once harvested in a more potent form, tobacco was cultivated by the Europeans and colonial settlers to produce a milder plant, but it retained its powerful potential to addict. In 1662, records show, settlers were reported to be "so given up" to abuse of nicotine that they needed to smoke several pipes of tobacco a day. By this time, tobacco had become highly significant to the colonial economy despite its already negative reputation as a noxious-smelling and harmful drug.

The taste for tobacco products spread rapidly throughout the world, taking different forms based on cultural and regional practices. The Spanish enjoyed cigar smoking while the French indulged in flavored snuff they kept in fashionable, pocket-sized snuff boxes. As slavery increased in the colonies, tobacco production skyrocketed to supply a growing market that had spread to Asia. A machine patented in the early 1800s that produced 200 cigarettes a minute made this more affordable means of ingesting nicotine popular, and by the early 1900s cigarettes began to replace chewing tobacco, pipes and cigars, and snuff. World Wars I and II fueled an even greater demand; widespread contact among soldiers spread the habit around the world, and women began smoking in vastly greater numbers as they entered the workforce to fill jobs vacated by the nation's men fighting overseas. Although antismoking leagues had proliferated in the United States, smoking and the use of tobacco products in most urban and suburban areas of the country were regarded as socially acceptable, even sophisticated habits, and the tobacco industry continued to explode. Cigarette production grew by the billions year after year.

By 1957, however, when the negative health effects of smoking had become undeniable, U.S. Surgeon General Leroy E. Burney officially confirmed the relationship between smoking and lung cancer, a position underscored by 1964's *Report of the Surgeon General's Advisory Committee on Smoking and Health*. In a country in which nearly half of all Americans smoked in virtually every home, restaurant, or office, this was startling news that, for a time, caused cigarette consumption to drop by 20 percent. It accelerated again, however, and in 1966 President Lyndon Johnson signed a bill requiring cautionary statements to be printed on cigarette packages stating, "Caution: Cigarette smoking may be hazardous to your health." Cigarette advertising on radio and TV was banned in 1971, and subsequent public health messages were disseminated by the government that raised

increasing concerns not only about the relationship between smoking and cancer but also about the harmful effects of secondhand smoke. In the 1980s, it was confirmed that nicotine was indeed the addictive agent in tobacco, something science had until then been unable to verify. U.S. Surgeon General C. Everett Koop issued a report entitled *The Health Consequences of Involuntary Smoking* that definitely identified secondhand smoking as a health risk, leading to tighter legislation to restrict smoking on airline flights, broader regulations on print advertising and sale to minors, and ultimately to a general ban on smoking in public places.

# Incidence of Nicotine Use and Addiction

Nicotine, along with alcohol and marijuana, is one of the most heavily abused drugs in the United States. Fortunately, the use of tobacco products has declined significantly from peak numbers in 1965, reflecting the success of public service and educational messages about its dangers. Especially encouraging are statistics showing that adolescents and young adults are heeding the warnings in greater numbers than ever before, although children are experimenting with smoking at ever-younger ages. Over 20 percent of high school students smoke, and statistics show that the earlier a person starts to smoke, the greater the likelihood he or she will become addicted. There is also some concern that the rate of decline in smoking by women has lessened. This is of concern partly because many women continue smoking while pregnant, inflicting health problems on their unborn children and producing low birth weight babies.

#### Tobacco Use Statistics\*

- In 2006, an estimated 72.9 million Americans aged 12 or older used a tobacco product. This represents 29.6 percent of the population in that age range. In addition, 61.6 million persons (25 percent of the population) were current cigarette smokers; 13.7 million (5.6 percent) smoked cigars; 8.2 million (3.3 percent) used smokeless tobacco; and 2.3 million (0.9 percent) smoked tobacco in pipes.
- The rates of current use of cigarettes, smokeless tobacco, cigars, and pipe tobacco were unchanged between 2005 and 2006 among persons aged 12 or older. However, between 2002 and 2006, past-month cigarette use decreased from 26 to 25 percent. Rates of past-month use of cigars, smokeless tobacco, and pipe tobacco were similar in 2002 and 2006.
- The rate of past-month cigarette use among 12- to 17-year-olds declined from 13 percent in 2002 to 10.4 percent in 2006. However, past-month smokeless tobacco use was higher in 2006 (2.4 percent) than in 2002 (2 percent).
- Among pregnant women aged 15 to 44, combined data for 2005 and 2006 indicated that the rate of past-month cigarette use was 16.5 percent. The rate was higher among women in that age group who were not pregnant (29.5 percent).

<sup>\*</sup>For more statistics, see Appendix D.

Experts express concern about the relentless onslaught of advertising from cigarette companies and are especially dismayed that many tobacco companies deliberately market products designed to appeal to and entice young people to smoke. The industry produces flavored cigars and other materials to make them more attractive to teens, and secretly increased the percentage of nicotine in cigarettes from 1998 to 2004 to make them more addictive. It also promotes low-yield and cigarette-like products, advertising them as a reduced-risk tobacco product to encourage adolescents to try them. They also sell flavored cigarettes in pastel colors for girls and young women or the complete line of lightto-regular cigarettes and small flavored cigars with names like "Buffalo" and "Smokin Joe" that are deliberately targeted to young Native Americans. An adolescent's susceptibility to tobacco as well as to other drugs lies in part in the effect drugs have on learning, memory, and motivation in the developing brain. There is also evidence that other chemicals in tobacco products may be addictive for adolescents in not-yet-understood ways that do not seem to affect adults. To counteract the powerful influences of the tobacco lobby, some public health advisors believe that more vigorous educational campaigns to discourage tobacco use among adolescents and young adults are needed.

#### **Statistics**

- In general, young people who smoke are not as healthy as their peers. Smoking by children and adolescents impairs lung growth and reduces lung function. Teenage smokers suffer from shortness of breath almost 3 times as often as teens who don't smoke, and they produce phlegm more than twice as often. Early smoking is also related to respiratory infections, chronic cough, wheezing, periodontal problems, tooth loss, vision problems, and headaches.
- Smoking at a young age increases the risk for lung cancer, and because most
  people who begin smoking in adolescence continue to smoke as adults, they
  have an increased risk for many types of cancer that continues to escalate over
  time. Studies also have shown that early signs of heart disease and stroke can
  be found in adolescents who smoke.
- Certain tobacco products are advertised and promoted disproportionately to members of racial/minority communities. For example, marketing toward Hispanics and American Indians/Alaska Natives has included advertising and promotion of cigarette brands with names such as Rio, Dorado, and American Spirit, and the tobacco industry has sponsored Tet festivals and activities related to Asian-American Heritage Month.
- Research suggests that African-American publications receive proportionately higher revenues from tobacco companies than do mainstream publications.
- American Indians/Alaska Natives (AI/AN) have the greatest cigarette smoking prevalence (23.1 percent), followed by non-Hispanic whites (14.9 percent), Hispanics (9.3 percent), non-Hispanic blacks (6.5 percent), and Asians (4.3 percent).
- Among Asian subpopulations, smoking prevalence ranges from 2.2 percent for Vietnamese to 6.8 percent for Koreans; among Hispanic populations, prevalence ranges from 7.3 percent for Central and South Americans to 11.2 percent for Cubans.

- A wide range in likelihood of starting smoking has been observed among youth who have never smoked. Overall, 22.2 percent of youth aged 12 to 17 years are likely to start smoking.
- Mexican youth (28.8 percent) are significantly more likely to start smoking than non-Hispanic white (20.8 percent), non-Hispanic black (23 percent), Cuban (16.4 percent), Asian Indian (15.4 percent), Chinese (15.3 percent), and Vietnamese (13.8 percent) youth.

Source: Centers for Disease Control and Prevention.

There is some good news, however. Statistics for 2005 show that although 25.9 percent of 8th graders, 38.9 percent of 10th graders, and 50 percent of 12th graders had smoked at some point, these figures were lower than figures for 2004.

# Health Effects of Nicotine and the Use of Tobacco Products

As the single most avoidable cause of disease, disability, and death in the United States, smoking and the use of other tobacco products are responsible for a broad range of serious health issues from cataracts to miscarriage. While the majority of the serious problems are related to cancer and cardiovascular disease, smoking can harm every organ in the body and trigger serious illnesses in nonsmokers exposed to secondhand smoke or in unborn children whose mothers smoke.

Given the hundreds of chemicals in tobacco products and the wide spectrum of problems they cause, it is difficult to isolate each ingredient and assign a direct cause and effect relationship to its impact on health. However, nicotine primarily affects the bronchial and cardiovascular systems principally by constricting veins and arteries, impeding blood circulation, promoting congestive heart failure, and creating clots and blockages in legs and other appendages that can lead to gangrene. Carbon monoxide is implicated in displacing oxygen in the body, contributing to emphysema and other pulmonary dysfunction. The buildup of tars and other debris in lung membranes makes the smoker more vulnerable to pneumonia and chronic obstructive pulmonary disease (COPD).

Cancer is most closely associated with diseases that arise from smoking. Although most people think specifically of lung cancer in this connection, many other malignancies, including bladder, head and neck, brain, and pancreatic cancers, are attributable at least in part to smoking. This is because the same toxins that enter the brain and the lungs through smoking enter the rest of the body via the bloodstream and thus affect cells in every organ.

Cigars and pipes do not necessarily harm other organs to the same extent that cigarettes do, but they are heavily associated with oral cancers of the lip, tongue, and mouth, as well as many other diseases.

#### Effects of Nicotine on Health

Consuming nicotine and related chemicals from smoking and the use of smokeless tobacco products harms every organ of the body, some more than others. Not only can tobacco use be linked directly to specific diseases, it significantly reduces the user's quality of life by causing bad breath and yellow teeth; a dirty, smelly car, home, and workplace; persistent coughing and

phlegm-filled throat; a gravelly voice; impaired lung function resulting in shortness of breath and reduced athletic stamina; more frequent colds and sinus infections; limited participation in or attendance at nonsmoking events; and disapproval and criticism from family and friends.

Among the more serious health effects smoking and other tobacco products cause are cancer, cardiovascular disease, and respiratory disorders.

#### Cancer

- Smoking causes about 90 percent of lung cancer deaths in women and almost 80 percent of lung cancer deaths in men. The risk of dying from lung cancer is more than 23 times higher among men who smoke cigarettes, and about 13 times higher among women who smoke cigarettes compared with neversmokers.
- Smoking causes cancers of the bladder, oral cavity, pharynx, larynx (voice box), esophagus, cervix, kidney, lung, pancreas, and stomach, and causes acute myeloid leukemia.
- Rates of cancers related to cigarette smoking vary widely in members of racial/ ethnic groups but are highest in African-American men.

#### Heart Disease and Stroke

- Smoking causes coronary heart disease, the leading cause of death in the United States. Cigarette smokers are 2 to 4 times more likely to develop coronary heart disease than nonsmokers.
- Cigarette smoking approximately doubles a person's risk for stroke.
- Cigarette smoking causes reduced circulation by narrowing the blood vessels (arteries). Smokers are more than 10 times as likely as nonsmokers to develop peripheral vascular disease.
- Smoking causes abdominal aortic aneurysm.

# Respiratory Health

- Cigarette smoking is associated with a tenfold increase in the risk of dying from chronic obstructive lung disease (COPD). About 90 percent of all deaths from COPD are attributable to cigarette smoking.
- Cigarette smoking has many adverse reproductive and early childhood effects, including an increased risk for infertility, preterm delivery, stillbirth, low birth weight, and sudden infant death syndrome (SIDS).
- Postmenopausal women who smoke have lower bone density than women who never smoked. Women who smoke have an increased risk for hip fracture than those who never smoked.

#### What Happens the Moment Someone Quits Smoking?

Within minutes after a person smokes his or her last cigarette, the body begins to change for the better:

- 20 minutes after quitting, heart rate drops.
- 12 hours after quitting, carbon monoxide level in the blood drops to normal.

- 2 weeks to 3 months after quitting, heart attack risk begins to drop and lung function begins to improve.
- 1 to 9 months after quitting, coughing and shortness of breath decrease.
- 1 year after quitting, the added risk of coronary heart disease is half that of a smoker's.
- 5 years after quitting, the risk of stroke is reduced to that of a nonsmoker's.
- 10 years after quitting, lung cancer death rate is about half that of a smoker's and the risk of cancers of the mouth, throat, esophagus, bladder, kidney, and pancreas decreases.
- 15 years after quitting, the risk of coronary heart disease is back to that of a nonsmoker's.

## **Tobacco and Smoking**

- Nicotine in cigarettes, cigars, and spit tobacco is addictive.
- Nicotine narrows blood vessels and puts added strain on the heart.
- Smoking can destroy lungs and reduce oxygen available for muscles used during sports.
- Smokers suffer shortness of breath almost 3 times more often than nonsmokers.
- Smokers run slower and can't run as far, affecting overall athletic performance.
- Tobacco smoke can make hair and clothes stink.
- Tobacco stains teeth and causes bad breath.
- Short-term use of spit tobacco can cause cracked lips, white spots, sores, and bleeding in the mouth.
- Surgery to remove oral cancers caused by tobacco use can lead to serious changes in the face.
- Despite all the tobacco use on TV and in movies, music videos, billboards and magazines, most teens, adults, and athletes don't use tobacco.
- Adolescents who use tobacco may cough and have asthma attacks more often
  and develop respiratory problems, leading to more sick days, more doctor
  bills, and poorer athletic performance; be more likely to use alcohol and other
  drugs such as cocaine and marijuana; become addicted to tobacco and find it
  extremely hard to quit.
- Spit tobacco and cigars are not safe alternatives to cigarettes; low-tar and additive-free cigarettes are not safe either.
- Many children start using tobacco by age 11, and many are addicted by age 14.

# "Safe" Cigarettes

Despite the advertising claims of marketers, there is no safe cigarette or tobacco product, even those whose nicotine or chemical content has been drastically reduced. First introduced in the 1960s, cigarettes with reduced volumes of certain chemicals now represent a large majority of the cigarette market and are most frequently marketed as light, ultralight, or low-tar cigarettes. Recently, newer products dubbed PREPs (potentially reduced exposure products) or reduced-risk products have been introduced that also claim to lower

the harmful effects of smoking. These include the very light cigarettes such as Eclipse as well as lozenges and snuff. Given that nicotine is a toxin, however, even these products—and the smoke they produce if they are burnable—pose a serious health risk. Critics also point out that many users, in an attempt to override the nicotine-reduction properties that cigarette manufacturers build into some lighter cigarettes, pinch the ends of filters to block the excess air inhaled with each puff. Other evidence shows that smokers simply use more of the lighter tobacco products to compensate for the lesser amount of nicotine delivered with each cigarette.

# Low-Tar Cigarettes

- Filter vents are placed just millimeters from where smokers put their lips or fingers when smoking. As a result, many smokers block the vents, which actually turns the light cigarette into a regular cigarette. Some cigarette makers increase the length of the paper wrap covering the outside of the cigarette filter. Although tobacco under the wrap is still available to the smoker, this tobacco is not burned during the machine test. The result is that the machine measures less tar and nicotine levels than is available to the smoker.
- Use of low-tar products increases dramatically as age, education level, and income level increase, and is higher among women than men.
- Many smokers of low-tar cigarettes may have switched to such brands instead
  of quitting. Smokers may be misled by the implied promise of reduced toxicity
  underlying the marketing of such brands.

The so-called natural and herbal cigarettes, some of which are no longer marketed because their claims of safety were effectively debunked, have also been shown to be dangerous. Two imported types of cigarettes—bidis and kreteks—are falsely reputed to be safer alternatives to regular cigarettes but, in fact, have higher concentrations of nicotine and other toxic chemicals than regular cigarettes sold in the United States.

Health experts and others emphasize that because it is not known exactly how much tar, nicotine, carbon monoxide, or other chemicals it takes to cause disease, and because it takes many years for some of these illnesses to appear, it is impossible, even irresponsible, to claim that any product containing these ingredients is safe. A 2007 health study revealed that smoking so-called ultralight and light cigarettes is just as harmful to the heart and cardiovascular system as smoking regular cigarettes. Because more than a third of the people who smoke these products believe they are somehow protecting their health, they are less likely to quit smoking or they continue to smoke for a longer period of time, significantly worsening their health.

Efforts by the tobacco industry and others to market nicotine water as a safe way to ingest nicotine when smoking is not permitted, such as on airplanes, were shut down in recent years by the Food and Drug Administration (FDA), which denied claims from its manufacturer that the adulterated water should be considered a dietary supplement instead of a drug. Other tobacco industry efforts to market substitute nicotine products have also been rejected by the FDA.

## Withdrawal

The symptoms of nicotine withdrawal vary from individual to individual, but most people, after 24 hours without cigarettes, show signs of hostility, impatience, irritability, or aggression, and they are less tolerant of stress. Nearly all those who quit experience repeated episodes of craving, sometimes intense, which can last for weeks but slowly diminish over time. Many find this craving intolerable and cite it as the primary reason they return to smoking. Cognitive and motor functions can suffer in the first days and weeks after quitting, and **anhedonia**, an inability to experience normal pleasures, is a frequent symptom, with a duration and intensity similar to that experienced with other drugs like cocaine or alcohol.

Although prescription nicotine products designed to treat addiction have low levels of nicotine and are free of carcinogens and other toxic chemicals, they should be used judiciously because nicotine is a toxic substance. Used in conjunction with behavioral therapy, however, these nicotine replacement therapies (NRTs) are extremely helpful in easing the craving and discomfort of withdrawal. Another significant benefit is that they provide an opportunity for the addict to focus on breaking psychological **dependence** on cigarettes without being distracted by nicotine cravings. This kind of dependence is often characterized by habits such as reaching for a cigarette when the telephone rings, smoking with morning coffee and after every meal, holding a cigarette to occupy one's hands during social encounters, or taking cigarette breaks to relieve moments of stress. The smell, sight, and feel of cigarettes and the rituals involved in handling and smoking them become powerfully associated with reward in the brains of smokers. This contributes significantly to the discomfort of withdrawal, which is already notoriously difficult due to the craving it produces.

#### Withdrawal and Quitting

Nicotine withdrawal symptoms usually peak about 1 to 3 weeks after quitting tobacco. People who have successfully quit have found a number of ways to help them cope with withdrawal symptoms, techniques that are especially important in the first week when symptoms are strongest and the chance of relapse is greatest. When people quit smoking or using smokeless tobacco, they often report one or more of the following symptoms:

- Experiencing a strong urge to smoke, dip, or chew
- Feeling angry or frustrated
- Feeling anxious or depressed
- Finding it hard to concentrate
- · Feeling headachy, restless, or tired
- · Being hungry or gaining weight
- Having trouble sleeping

These symptoms are temporary, but cravings or urges to use tobacco may last much longer than other symptoms.

## After quitting, tobacco users should:

- Drink a lot of water and fruit juice. Avoid drinks that contain caffeine or alcohol.
- Play with a pencil, paper clip, or other item to occupy the hands.

- Try sugar-free gum or hard candies, sunflower seeds, carrots, or celery sticks to replace the oral habit of smoking.
- Stay busy. Enjoy activities that are hard to combine with smoking. Go to places where smoking is not allowed.
- Change habits. Get up from the table immediately after eating and take a
  walk. If driving a car is a trigger to smoke, use public transportation or ride
  with a nonsmoker.
- Brush teeth often to appreciate the feeling of a clean mouth.
- Avoid situations and places strongly associated with the pleasure of smoking.
- Take advantage of resources that offer support.

## Treatment

Millions of people successfully quit smoking every year, although some have more difficulty than others. A generation ago, little was available in the way of **treatment** except programs that focused on a measured and gradual reduction in cigarette use or cold-turkey approaches that require the sudden cessation of smoking and lead to withdrawal symptoms lasting for several days or weeks. Many would-be quitters make several attempts to quit before they can quit for good—75 to 80 percent of people who try to quit relapse, sometimes several times. Mark Twain (1835–1910), the prominent American humorist and writer, made a famous comment summing it up: Quitting smoking, he said, was the easiest thing he'd ever done because he'd done it a thousand times.

For some, simple economics have proven to be sufficient incentive to quit. Statistics reveal that when New York City raised taxes to over \$7 a pack, smoking decreased by 36 percent among 12- to 17-year-olds; in the same age group, evidence shows that a 10 percent rise in the cost of cigarettes produces a 12 percent decline in use. In recent decades, several techniques involving nicotine replacement substances, medications, and behavioral therapies that combine psychological support with skills training to help instill long-term coping strategies have proven very useful. Although many people have claimed success with alternative treatments such as hypnosis, acupuncture, laser therapy, herbal supplements, or electrostimulation, there is no scientific evidence to support the efficacy of these methods. When smokers find an approach that does work for them, they usually discover that once they have passed the 3-month mark of no smoking, they are able to remain smoke-free.

Genetic research is yielding clues to inborn factors related to nicotine addiction just as it is to other addictions. People with a certain variation of the *CYP2A6* gene have reduced levels of an enzyme that metabolizes nicotine; this reduction slows the drug's breakdown and relieves those individuals' craving and need for nicotine. Theoretically, medications could be developed to inhibit the function of the enzyme in people who do not have the *CYP2A6* variation.

# Behavioral Therapy

Traditionally, behavioral therapies for nicotine addiction have been available through quitsmoking clinics or other forms of face-to-face counseling. In recent years, electronic communications have made many of these services available via telephone and the Internet, which have greatly broadened their access. Nevertheless, most experts stress that active involvement in individual or group counseling in a supportive environment yields the maximum benefit in recovering from an addiction to nicotine or any other substance. Combining these approaches with nicotine replacements or medications can produce even more positive results.

# Nicotine Replacement Therapies

Nicotine replacement therapies (NRTs) include transdermal patches, gum, lozenges, inhalers, and nasal sprays. Many are available over the counter, have a lower level of nicotine than tobacco products, and are generally used with behavioral therapy. They do not provide the pleasurable kick of tobacco products so the impetus to use them addictively is greatly reduced, but their ability to reduce craving and other symptoms of withdrawal make them valuable treatment tools.

One of the earliest of these products to reach the commercial market was Nicorette gum, which was made available by prescription in 1984. Many who disliked the flavor of the gum turned to the transdermal patches that physicians began prescribing in the early 1990s. Although these can now be purchased over the counter, a nicotine inhaler and a spray were also introduced in the early 1990s that are available only by prescription. All of these NRTs seem to have similar levels of success, and the choice smokers make between them is driven primarily by personal preference.

## Medication

For several years, Zyban was the only FDA-approved medicine available to help smokers quit. Zyban is a low-dose formulation of bupropion, an antidepressant; by rebalancing neurotransmitters in the brain, it relieves some of the intense craving quitters experience and allows them to manage withdrawal discomfort with greater ease and control. With a success rate of 15 to 20 percent one year after use, Zyban does come with some side effects; the most frequently reported include dizziness, insomnia, dry mouth, and constipation. The drug is usually taken for several weeks.

Recently, another antismoking drug has become available. Varenicline (Chantix) partially activates the nicotine receptors in the brain so they are blocked from responding to nicotine; it also helps rebalance glutamate levels to reduce the discomfort of withdrawal and seems to tamp down the dopamine reward system. Early results show that if the drug is taken for the prescribed full course of 12 weeks or longer, it helps about 25 percent of users succeed in quitting permanently. It too has side effects, some significant: headache, vomiting, strange dreams, and changes in the sense of taste, and a 2008 Food and Drug Administration report stated that it can cause some patients to develop serious depression.

An unexpected benefit of Chantix is its effect on alcoholics—it reduces their craving and desire to drink. This is a significant finding because drinking and smoking often go together; some studies suggest that as many as 85 percent of smokers drink heavily, and those who take varenicline to quit smoking may also be able to reduce or quit their drinking as well. An added advantage is that the drug is not metabolized in the liver, an organ likely to be damaged in chronic alcoholics, so it can be used without fear of inflicting further damage.

Another drug showing promise in helping smokers quit is rimonabant (Acomplia), a weight-loss drug that works by binding to the brain's CB1 cannabinoid receptor. The FDA is studying the drug prior to approval of its use in the United States.

Researchers continue to investigate other medications to treat nicotine addiction including hypertensives and agonists like varenicline that target the brain's nicotine receptors. They are also trying to develop vaccines that would stimulate the production of antibodies that could block nicotine's access to the brain.

#### Clinical Guidelines for Treatment

In 2000, the United States Department of Health and Human Services convened a panel of experts to study existing treatment approaches to tobacco addiction and prepare a set of guidelines to most effectively address the problem. The key findings are summarized here.

- 1. Tobacco dependence is a chronic condition that often requires repeated intervention. However, effective treatments exist that can produce long-term or even permanent abstinence.
- 2. Because effective tobacco dependence treatments are available, every patient who uses tobacco should be offered at least one of these treatments:
  - Patients willing to try to quit tobacco use should be provided with treatments of demonstrable effectiveness.
  - Patients unwilling to try to quit should be provided with a brief intervention that is designed to increase their motivation to quit.
- 3. It is essential that clinicians and healthcare delivery systems keep detailed records.
- 4. Brief tobacco dependence treatment is effective, and every patient who uses tobacco should be offered at least brief treatment.
- 5. There is a strong dose-response relationship between the intensity of tobacco dependence counseling and its effectiveness. Treatments involving person-toperson contact (via individual, group, or proactive telephone counseling) are consistently effective, and their effectiveness increases with treatment intensity (e.g., minutes of contact).
- 6. Three types of counseling and behavioral therapies were found to be especially effective and should be used with all patients who are attempting to-bacco cessation:
  - Provision of practical counseling (problem solving/skills training).
  - Provision of social support as part of treatment (intra-treatment social support).
  - Help in securing social support outside of treatment (extra-treatment social support).
- Numerous effective pharmacotherapies for smoking cessation now exist. Except in the presence of contraindications, these should be used with all patients who are attempting to quit smoking.
  - Five 1st-line pharmacotherapies were identified that reliably increased longterm smoking abstinence rates:
    - Bupropion SR
    - Nicotine gum (or lozenge)
    - o Nicotine inhaler
    - Nicotine nasal spray
    - Nicotine patch
  - Two 2nd-line pharmacotherapies were identified as efficacious and may be considered by clinicians if 1st-line pharmacotherapies are not effective:
    - o Clonidine (a drug used to treat high blood pressure)
    - Nortriptyline (a tricyclic antidepressant)
  - Over-the-counter nicotine patches are effective relative to placebo, and their use should be encouraged.

## FAQs about Smoking and Health

# 1. What are the health effects of smoking?

Smoking causes many chronic diseases, such as lung cancer and many other forms of cancer; heart disease; and respiratory diseases, including emphysema, chronic bronchitis, and pneumonia. Each year in the United States, about 1 in every 5 deaths is attributable to smoking.

Overall, smokers are less healthy than nonsmokers. Smoking affects the immune system, which increases a person's risk for infections. Smoking also increases the risk for fractures, dental diseases, sexual problems, eye diseases, and peptic ulcers.

When people quit smoking, their bodies begin to recover, and the risk for smoking-related diseases decreases over time. Although people who smoke will never be as healthy as they would have been had they never smoked at all, risks continue to decrease the longer they stay smoke free.

2. How does smoking affect the risk for respiratory disease?

Smoking injures lung tissue and affects the lungs' ability to fight infections. Tissue damage from smoking can lead to chronic obstructive pulmonary disease (COPD), which is sometimes called emphysema. COPD is the 4th leading cause of death in the United States.

Smokers are more likely than nonsmokers to have upper and lower respiratory tract infections, perhaps because smoking suppresses immune function. Smokers' lung function also declines more quickly than that of nonsmokers.

3. How does smoking affect the risk for cardiovascular disease?

Heart disease and stroke are cardiovascular (heart and blood vessel) diseases that result from smoking and, respectively, are the 1st and 3rd leading causes of death in the United States. Most cases of these diseases are related to atherosclerosis, a hardening and narrowing of the arteries. Smoking speeds up this process, even in young smokers. Cigarette smoke damages the cells lining the blood vessels and heart, creating swelling that prevents the flow of blood and oxygen to the heart. Smoking also increases a person's risk of dangerous blood clots, which can also cause a heart attack or stroke.

Fortunately, risks for heart disease and stroke decrease steadily after a person quits. One year after a person quits, the excess risk for coronary heart disease is half that of a smoker, and after 15 years, the risk for coronary heart disease returns to that of a nonsmoker. After 5 to 15 years, a former smoker's risk for stroke decreases to that of a nonsmoker.

4. How does smoking cause emphysema?

Smoking can lead to chronic obstructive pulmonary disease (COPD), in which the airways and air sacs lose their elasticity and the walls between many of the air sacs are destroyed. The walls of the airways also become inflamed and swollen and more mucous is formed. As a result it becomes very difficult to get air in and out of the lungs. Because these changes happen slowly over a number of years, a person may not notice the changes until it's too late.

5. Is there a cure for emphysema?

There is no cure for emphysema, but the risk of developing this disease decreases when a person quits smoking.

6. How does smoking affect the risk for cancer?

Certain agents in tobacco smoke can damage important genes that control the growth of cells, which increases a person's risk for many types of cancer.

Lung cancer is the leading cause of cancer death. About 87 percent of lung cancer cases are caused by smoking. Smokers are about 20 times more likely to develop lung cancer than nonsmokers. Smoking also causes cancers of the mouth, throat, larynx (voice box), and esophagus, and it increases a person's risk of developing cancer of the pancreas, kidney, bladder, cervix, and stomach. Smoking may also contribute to the development of acute myeloid leukemia, which is a cancer of the blood.

For smoking-attributable cancers, the risk generally increases with the number of cigarettes smoked and the number of years of smoking. Risks decrease after a person quits completely. Ten years after quitting, the risk of developing lung cancer decreases by as much as half.

7. How does smoking affect reproductive health in women?

Women who smoke have more difficulty becoming pregnant and have a greater risk of never becoming pregnant. Those who smoke during pregnancy also have a greater chance of complications, including placenta previa, a condition in which the placenta grows too close to the opening of the uterus, and placental abruption, a condition in which the placenta prematurely separates from the wall of the uterus.

In addition to complications, women who smoke during pregnancy are at higher risk for premature birth, a low birth weight infant, stillbirth, and infant mortality.

8. How does smoking affect reproductive health in men?

Although only a small number of studies have looked at the relationship between smoking and erectile dysfunction, research findings suggest that smoking may be associated with an increased risk for this condition. More studies are needed before researchers can conclude that smoking is causally related to erectile dysfunction.

Research also suggests that cigarette smoking may affect the amount of semen and sperm produced and adversely affect sperm quality.

9. How long does nicotine stay in the body, and what mechanisms are used to test for nicotine in the body?

The amount of nicotine, cotinine, carbon monoxide, or other components found in the body varies with the amount of tobacco used, the type of product used, and a person's smoking behavior (e.g., how deeply the person inhales). However, within 3 to 4 days of quitting, any byproducts found in the body should be at levels low enough to indicate that the person is no longer actively smoking.

Measuring concentrations of nicotine or its breakdown products (e.g., cotinine) in body fluids such as blood, urine, or saliva can reveal whether a person currently smokes and about how much the person smokes. Other tests for tobacco use measure concentrations of carbon monoxide or other gases in a person's breath.

People exposed to secondhand smoke may have a measurable level of nicotine or nicotine byproducts in their bodies, but the level is the result of passive inhalation rather than active tobacco use. Anyone scheduled for testing may want to avoid closed areas where people are smoking for a day or two before the test is given.

## 10. What is nicotine addiction?

Nicotine is the highly addictive drug found naturally in tobacco. Nicotine is found in cigarettes, cigars, smokeless tobacco, shisha (the flavored tobacco smoked in a hookah or water pipe), bidis, and kreteks (clove cigarettes). Even if a tobacco product is marketed as all natural, it is still addictive because of its nicotine content.

Nicotine meets the following criteria for an addictive substance:

- 1. The user's behavior is largely controlled by a substance that causes mood change, primarily because of the substance's effects on the brain.
- 2. The individual will continue to use the substance, often putting it before other priorities.
- 3. The person develops a tolerance for the drug, so increasing amounts are needed to create the same effect.
- 4. Withdrawal symptoms occur if the person does not use the drug.
- 5. A strong tendency for relapse exists after quitting.

## 11. How does nicotine affect the body?

Nicotine reaches the brain within 10 seconds after smoke enters the lungs and raises the heart and breathing rates. Nicotine also causes more glucose (blood sugar) to be released into the blood, which may explain why smokers say they feel more alert after smoking.

Nicotine also causes the brain cells to release an unusually large amount of dopamine, which stimulates pleasure centers in the brain and makes the smoker feel good.

The effects of nicotine do not last very long. When the effects wear off, the smoker feels a strong urge to smoke again to get more nicotine.

Repeated doses of nicotine alter the brain's activities. The brain reduces the amount of dopamine that it produces and the number of receptors that carry dopamine to the cells. When this happens, the smoker needs nicotine just to have normal levels of dopamine in the brain. If the level of dopamine drops, the smoker feels irritable and depressed.

Both young and older smokers can become addicted to nicotine. In adults, nicotine addiction is linked to the amount and frequency of tobacco used. In teens, nicotine addiction appears to be linked to the length of time they have been regular tobacco users. Teens who only smoke small amounts but who smoke daily are still at high risk of becoming addicted to nicotine.

12. What are the health effects of casual/light smoking?

Some people believe that smoking only in social situations or smoking only a few cigarettes a day is not harmful. Although health risks related to smoking increase with the amount smoked and the length of time a person smokes, there is no safe amount to smoke.

Any time that tobacco smoke touches a living cell, some damage is done. When a person inhales cigarette smoke, the smoke enters the lungs and damages lung tissue. Nicotine in the smoke is then rapidly absorbed into the blood and within 10 seconds, it starts affecting the brain. It quickly increases heart rate and blood pressure and restricts blood flow to the heart. It also lowers skin temperature and reduces blood flow in the legs and feet.

A major concern is that most people who start as casual smokers think they can stop whenever they choose. However, studies show that many of them become regular smokers.

# 13. What are the health effects of smoking a hookah pipe?

A hookah pipe is used to smoke a tobacco mixture called shisha. Shisha contains itobacco and flavorings such as fruit pulp, molasses, and honey. The hookah pipe uses coals to heat the shisha, and the smoke that is created passes through tubes and water so it is cooled before it is inhaled.

When smoking shisha, a person not only inhales tobacco smoke but also inhales smoke from the burning flavorings. Because hookah smoking is a relatively new activity in the United States, no research is available on the health effects of inhaling smoke from the substance.

According to the American Cancer Society, several types of cancer, as well as other negative health effects, have been linked to smoking a hookah pipe. Passing the smoke through water may remove some compounds, but research shows that many toxins remain in the water-filtered smoke. These toxins include nicotine, which is the highly addictive compound in tobacco smoke. Consequently, hookah users suffer the same effects of nicotine use (e.g., increases in blood pressure and heart rate and changes in dopamine production in the brain) that occur in cigarette smokers.

# 14. What are the health effects of using smokeless tobacco?

Smokeless tobacco products are not a safe replacement for smoking. These products have significant health risks and generally deliver more nicotine than cigarettes. Youth who use smokeless tobacco also are more likely to become cigarette smokers. Smokeless tobacco contains more than 25 cancercausing compounds, including arsenic and formaldehyde. People who use these products have an increased risk of developing cancers of the mouth and throat.

Smokeless tobacco use also is strongly associated with the formation of skin lesions in the mouth. These include leukoplakia, which are white patches that can turn into cancer over time, and erythroplakia, which are red patches that have a high potential for becoming cancerous.

Smokeless tobacco also is strongly associated with gum recession. Gum recession not only is unsightly but it also increases one's risk of getting cavities on the tooth roots and can make teeth sensitive.

# 15. How does smoking affect infants born to mothers who smoke?

Smoking during pregnancy increases the risk for pregnancy complications, premature delivery, a low birth weight infant, and stillbirth.

Babies whose mothers smoke while pregnant and babies who are exposed to secondhand smoke after birth are more likely to die from sudden infant death syndrome (SIDS) than babies who are not exposed to cigarette smoke. These babies also have weaker lungs than other babies, which increases their risk for many health problems.

# 16. What are "fire-safe" cigarettes?

Fire-safe or self-extinguishing cigarettes are cigarettes designed to stop burning if they are not puffed on regularly. Fire-safe cigarettes were developed to help prevent fires and fire-related injuries resulting from improper disposal of smoking materials. In the United States, smoking materials are the leading cause of fire-related deaths, accounting for more than 1 of every 4 fire deaths.

## FAQs about Light Cigarettes

Many smokers choose low-tar, mild, light, or ultralight cigarettes because they think that these cigarettes may be less harmful to their health than regular or full-flavor cigarettes. Although smoke from light cigarettes may feel smoother and lighter on the throat and chest, light cigarettes are not healthier than regular cigarettes. The truth is that light cigarettes do not reduce the health risks of smoking. The only way to reduce a smoker's risk, and the risk to others, is to stop smoking completely.

1. What about the lower tar and nicotine numbers on light and ultralight cigarette packs and in ads for these products?

These numbers come from smoking machines, which "smoke" every brand of cigarettes exactly the same way.

These numbers do not really tell how much tar and nicotine a particular smoker may get because people do not smoke cigarettes the same way machines do. And no 2 people smoke the same way.

2. How do light cigarettes trick the smoking machines?

Tobacco companies designed light cigarettes with tiny pinholes on the filters. These filter vents dilute cigarette smoke with air when light cigarettes are puffed by smoking machines, causing the machines to measure artificially low tar and nicotine levels.

Many smokers do not know that their cigarette filters have vent holes. The filter vents are uncovered when cigarettes are smoked on smoking machines. However, filter vents are placed just millimeters from where smokers put their lips or fingers when smoking. As a result, many smokers block the vents—which actually turns the light cigarette into a regular cigarette.

Some cigarette makers increased the length of the paper wrap covering the outside of the cigarette filter, which decreases the number of puffs that occur during the machine test. Although tobacco under the wrap is still available to the smoker, this tobacco is not burned during the machine test. The result is that the machine measures less tar and nicotine levels than is available to the smoker.

Because smokers, unlike machines, crave nicotine, they may inhale more deeply; take larger, more rapid, or more frequent puffs; or smoke a few extra cigarettes each day to get enough nicotine to satisfy their craving. This is called "compensating," and it means that smokers end up inhaling more tar, nicotine, and other harmful chemicals than the machine-based numbers suggest.

3. What is the scientific evidence about the health effects of light cigarettes?

The National Cancer Institute (NCI) has concluded that light cigarettes provide no benefit to smokers' health.

According to the NCI, people who switch to light cigarettes from regular cigarettes are likely to inhale the same amount of hazardous chemicals, and they remain at high risk for developing smoking-related cancers and other diseases.

Researchers also found that the strategies used by the tobacco industry to advertise and promote light cigarettes are intended to reassure smokers, to discourage them from quitting, and to lead consumers to perceive filtered and light cigarettes as safer alternatives to regular cigarettes.

There is also no evidence that switching to light or ultralight cigarettes actually helps smokers quit.

4. Have the tobacco companies conducted research on the amount of tar and nicotine people actually inhale while smoking light cigarettes?

The tobacco industry's own documents show that companies are aware that smokers of light cigarettes compensate by taking bigger puffs.

Industry documents also show that the companies are aware of the difference between machine-measured yields of tar and nicotine and what the smoker actually inhales.

5. What is the bottom line for smokers who want to protect their health?

There is no such thing as a safe cigarette. The only proven way to reduce the risk of smoking-related disease is to quit smoking completely.

Smokers who quit live longer than those who continue to smoke. The earlier smokers quit, the greater the health benefit. Research has shown that people who quit before age 30 eliminate almost all of their risk of developing a tobacco-related disease. Even smokers who quit at age 50 reduce their risk of dying from a tobacco-related disease.

Quitting also decreases the risk of lung cancer, heart attacks, stroke, and chronic lung disease.

# Nicotine: FAQs about Quitting Key Points

- Quitting smoking reduces the health risks of many types of cancer, including cancers of the lung, esophagus, larynx (voice box), mouth, throat, kidney, bladder, pancreas, stomach, and cervix, as well as acute myeloid leukemia. It also substantially reduces the risk of developing and dying from cancer.
- Strong and consistent evidence shows that nicotine replacement products can help people quit smoking. These products are available in 5 forms: patch, gum, lozenge, nasal spray, and inhaler.
- Bupropion and varenicline are prescription medications that can also help smokers quit.
- 1. What health problems are caused by smoking?

Smoking harms nearly every organ of the body and diminishes a person's overall health. Smoking is a leading cause of cancer and of death from cancer.

Smoking also causes heart disease, stroke, lung disease (chronic bronchitis and emphysema), hip fractures, and cataracts. Smokers are at higher risk of developing pneumonia and other airway infections.

A pregnant smoker is at higher risk of having her baby born too early and with an abnormally low weight. A woman who smokes during or after pregnancy increases her infant's risk of death from sudden infant death syndrome (SIDS).

Millions of Americans have health problems caused by smoking. Cigarette smoking and exposure to tobacco smoke cause nearly 500,000 premature deaths each year in the United States. Of these premature deaths, about

40 percent are from cancer, 35 percent are from heart disease and stroke, and 25 percent are from lung disease. Regardless of their age, smokers can substantially reduce their risk of disease, including cancer, by quitting.

2. Does tobacco smoke contain harmful chemicals?

Yes. Tobacco smoke contains chemicals that are harmful to both smokers and nonsmokers. Breathing even a little tobacco smoke can be harmful. Of the 4,000 chemicals in tobacco smoke, at least 250 are known to be harmful. The toxic chemicals found in smoke include hydrogen cyanide (used in chemical weapons), carbon monoxide (found in car exhaust), formaldehyde (used as an embalming fluid), ammonia (used in household cleaners), and toluene (found in paint thinners).

Of the 250 known harmful chemicals in tobacco smoke, more than 50 have been found to cause cancer. These chemicals include:

- arsenic (a heavy metal toxin)
- benzene (a chemical found in gasoline)
- beryllium (a toxic metal)
- cadmium (a metal used in batteries)
- chromium (a metallic element)
- ethylene oxide (a chemical used to sterilize medical devices)
- nickel (a metallic element)
- polonium-210 (a chemical element that gives off radiation)
- vinyl chloride (a toxic substance used in plastics manufacture)
- 3. What are the immediate benefits of quitting smoking?

The immediate health benefits of quitting smoking are substantial. Heart rate and blood pressure, which were abnormally high while smoking, begin to return to normal. Within a few hours, the level of carbon monoxide in the blood begins to decline. (Carbon monoxide, a colorless, odorless gas found in cigarette smoke, reduces the blood's ability to carry oxygen.) Within a few weeks, people who quit smoking have improved circulation, don't produce as much phlegm, and don't cough or wheeze as often. Within several months of quitting, people can expect significant improvements in lung function.

4. What are the long-term benefits of quitting smoking?

Quitting reduces the risk of cancer and other diseases, such as heart disease and lung disease, caused by smoking. People who quit smoking, regardless of their age, are less likely than those who continue to smoke to die from smoking-related illness. Studies have shown that quitting at about age 30 reduces the chance of dying from smoking-related diseases by more than 90 percent. People who quit at about age 50 reduce their risk of dying prematurely by 50 percent compared with those who continue to smoke. Even people who quit at about age 60 or older live longer than those who continue to smoke.

5. Does quitting smoking lower the risk of cancer?

Quitting smoking substantially reduces the risk of developing and dying from cancer, and this benefit increases the longer a person remains smoke free. However, even after many years of not smoking, the risk of lung cancer in former smokers remains higher than in people who have never smoked. Risk depends on a number of factors, including the number of years of smoking, the number of cigarettes smoked per day, the age at which smoking began, and the presence or absence of illness at the time of quitting.

- 6. Should someone already diagnosed with cancer bother to quit smoking?

  People diagnosed with cancer should definitely quit smoking because their immune systems will fight the disease more efficiently, their bodies will heal more readily, and their chance of the cancer recurring will lessen.
- 7. What are some of the challenges associated with quitting smoking? Quitting smoking may cause short-term withdrawal symptoms, especially for those who have smoked a large number of cigarettes for a long period of time:
  - Feeling sad or anxious: Nicotine withdrawal usually entails some depression, anxiety, and agitation or restlessness, and, for many, nicotine replacement products help relieve these symptoms. However, even without medication, withdrawal symptoms and other problems do subside over time. It helps to keep in mind that people who kick the smoking habit have the opportunity for a healthier future.
  - Gaining weight: Some people who quit smoking gain an average of 6 to 8 pounds, but for many this is temporary and in any case is far less of a threat to health than smoking. Regular physical activity can help people maintain a healthy weight.
- 8. Can a doctor, dentist, or pharmacist help a person quit smoking?

Doctors, dentists, and pharmacists can be good sources of information about the health risks of smoking and the benefits of quitting. They can describe the proper use and potential side effects of nicotine replacement therapy and other medicines, and they can help people find local quit-smoking resources.

9. How should someone help another person quit smoking?

It is important to find out if the person wants to quit smoking. Most smokers say they want to quit. If they don't, try to find out why.

- Express concerns in terms of the smoker's health.
- Acknowledge that the smoker may get something out of smoking and may find it difficult to quit.
- Be encouraging and express faith that the smoker can quit for good.
- Suggest a specific action, such as calling a smoking quitline, for help in quitting smoking.
- Ask the smoker what sort of help he or she would find supportive.
- Avoid sending quit-smoking materials to smokers unless they ask for them.
- Avoid criticizing, nagging, or reminding the smoker about past failures.
- 10. What are nicotine replacement products?

Nicotine replacement products deliver small, measured doses of nicotine into the body, which helps to relieve the cravings and withdrawal symptoms often felt by people trying to quit smoking. It's far less harmful for a person to get nicotine from a nicotine replacement product than from cigarettes because tobacco smoke contains many toxic and cancer-causing substances.

All nicotine replacement products, which are approved by the U.S. Food and Drug Administration (FDA) and available in the following 5 forms, appear to be equally effective:

The nicotine patch is available over the counter (without a prescription).
 A new patch is worn on the skin each day, supplying a small but steady amount of nicotine to the body. The nicotine patch is sold in varying

strengths as an 8-week quit-smoking treatment. Nicotine doses are gradually lowered as the treatment progresses. The nicotine patch may not be a good choice for people with skin problems or allergies to adhesive tape. Also, people who experience the side effect of vivid dreams may opt to wear the patch only during the daytime.

- Nicotine gum is available over the counter in 2- and 4-mg strengths. When a person chews nicotine gum and then places the chewed product between the cheek and gum tissue, nicotine is released into the blood-stream through the lining of the mouth. To keep a steady amount of nicotine in the body, a new piece of gum can be chewed every 1 or 2 hours. Nicotine gum might not be appropriate for people with temporomandibular joint (TMJ) disease or for those with dentures or other dental work such as bridges. The gum releases nicotine more effectively when coffee, juice, and other acidic beverages are not consumed at the same time.
- The nicotine lozenge is also available over the counter in 2- and 4-mg strengths. The use of the lozenge is similar to that of nicotine gum; it is placed between the cheek and gum tissue and allowed to dissolve. Nicotine is released into the bloodstream through the lining of the mouth. The lozenge works best when used every 1 or 2 hours and when coffee, juice, and other acidic beverages are not consumed at the same time.
- Nicotine nasal spray is available by prescription only. The spray comes in a pump bottle containing nicotine that tobacco users can inhale when they have an urge to smoke. Absorption of nicotine via the spray is faster than that achieved with any of the other types of nicotine replacement. This product is not recommended for people with nasal or sinus conditions, allergies, or asthma, nor is it recommended for young tobacco users. Side effects from the spray include sneezing, coughing, and watering eyes, but these problems usually go away with continued use of the spray.
- A nicotine inhaler, also available only by prescription, delivers a vaporized form of nicotine to the mouth through a mouthpiece attached to a plastic cartridge. Even though it is called an inhaler, the device does not deliver nicotine to the lungs the way a cigarette does. Most of the nicotine only travels to the mouth and throat, where it is absorbed through the mucous membranes. Common side effects include throat and mouth irritation and coughing. Anyone with a bronchial problem such as asthma should use it with caution.

Experts recommend combining nicotine replacement therapy with advice or counseling from a doctor, dentist, pharmacist, or other healthcare provider, and they suggest smokers avoid using tobacco when they begin using nicotine replacement products because too much nicotine can cause nausea, vomiting, dizziness, diarrhea, weakness, or rapid heartbeat

11. Are there products to help people quit smoking that do not contain nicotine?

Bupropion, a prescription antidepressant marketed as Zyban, was approved by the FDA in 1997 to treat nicotine addiction by easing the craving and discomfort of withdrawal. Some common side effects of bupropion are dry mouth, difficulty sleeping, headache, dizziness, and skin rash. People should not use this drug if they have a seizure condition such as epilepsy or an eating

disorder such as anorexia nervosa or bulimia, or if they are taking other medicines that contain bupropion hydrochloride. Also, people should avoid using alcohol while taking buproprion because alcohol consumption increases the risk of having a seizure.

Varenicline, a prescription medicine marketed as Chantix, was approved by the FDA in 2006 to help smokers who wish to quit by easing their withdrawal symptoms and by blocking the effects of nicotine from cigarettes if they resume smoking. Some common side effects of varenicline are nausea, changes in dreaming, constipation, gas, and vomiting, and a 2008 FDA report stated that it may cause serious symptoms of depression in some patients. The healthcare provider should determine whether the smoker is pregnant, breastfeeding, or suffering from certain disorders before prescribing this medication.

12. What about combining medications?

In some cases, it may be advisable to combine 2 nicotine replacement therapies or 2 other medications for best results, but this decision should be made by a healthcare provider.

13. Are there alternative methods to help people quit smoking?

Some people claim that alternative approaches such as hypnosis, herbal therapies, or acupuncture helped them quit smoking, but there is as yet no concrete scientific data to support this approach.

14. What if a person smokes again after quitting?

Many smokers find it difficult to quit. People commonly quit smoking and then find themselves smoking again, especially in the first few weeks or months after quitting. People who smoke after quitting should try again to quit. Most people find that they need to persist in their attempts to quit smoking before they quit for good. Like other addictions, nicotine addiction is characterized by relapse, but those who can stop smoking for 3 months usually have an excellent prognosis.

15. What about weight gain after quitting smoking?

Weight gain is a particular concern for some people. Although it is not uncommon for people to gain some weight when they quit smoking, studies show that the average weight gain is only 6 to 8 pounds, and many people lose at least part of this weight after a period of time.

16. Is there a shot to help people quit smoking/tobacco?

At this time, there is no medication available that is given as a shot that is approved as a safe and effective way to help people quit smoking or using smokeless tobacco. However, researchers are working on several vaccines that might be helpful in the future. These vaccines cause the body's immune system to produce antibodies that stop nicotine from reaching the brain.

It will be a few years before the clinical trials are completed and a vaccine can be submitted to the FDA for possible approval, so smokers should be wary of Web sites or clinics that claim to have a stop-smoking shot or vaccine.

#### Further Reading

Califano, Joseph A., Jr. *High Society: How Substance Abuse Ravages America and What to Do About It.* New York: Perseus Books, 2007.

- Delnevo, C. D., Foulds, Jonathan, and Hrywna, Mary. Trading Tobacco: Are Youths Choosing Cigars over Cigarettes? *American Journal of Public Health* 2005: 95, 2123.
- Federal Trade Commission. October 2007. Retrieved from http://www.ftc.gov/opa/2007/04/ciga-retterpt.shtm
- U.S. Department of Health and Human Services. Nicotine Addiction: A Report of the Surgeon General. Centers for Disease Control and Prevention, Public Health Service, Center for Health Promotion and Education, Office on Smoking and Health, 1988.
- U.S. Department of Health and Human Services. *Targeting Tobacco Use: The Nation's Leading Cause of Death.* Centers for Disease Control and Prevention, 2003.
- U.S. Department of Health and Human Services, The Health Consequences of Involuntary Exposure to Tobacco Smoke: A Report of the Surgeon General. Centers for Disease Control and Prevention, National Center for Chronic Disease Prevention and Health Promotion, Office on Smoking and Health, 2006.
- U.S. Department of Health and Human Services. Results from the 2006 National Survey on Drug Use and Health: National Findings. Substance Abuse and Mental Health Services Administration (SAMHSA), Office of Applied Studies. DHHS Publication No. SMA 07-4293, 2007.
- U.S. Department of Health and Human Services, Centers for Disease Control and Prevention (CDC), January 2008. Retrieved from http://apps.nccd.cdc.gov/osh\_faq
- U.S. Department of Health and Human Services, Centers for Disease Control and Prevention (CDC), November 2007. Retrieved from http://www.cdc.gov/tobacco
- U.S. Department of Health and Human Services, National Cancer Institute (NCI), December 2007. Retrieved from http://www.cancer.gov/cancertopics/tobacco
- U.S. Department of Health and Human Services, National Institute on Drug Abuse. *Research Report Series: Tobacco Addiction*. NIH Publication No. 06-4342, July 2006.
- U.S. Environmental Protection Agency. Respiratory Health Effects of Passive Smoking: Lung Cancer and Other Disorders. Washington, DC: U.S. Environmental Protection Agency, 1992.

**Nicotine Anonymous.** *See* Twelve-Step Programs.

N, N-diisopropyl-5-methoxytryptamine. See Psilocybin and Psilocin.

Noradrenaline, Norepinephrine. See Neurotransmitters.

Nucleus Accumbens. See Brain and Addiction.

Numorphan. See Oxymorphone.

Nymphomania. See Hypersexuality.



# ENCYCLOPEDIA OF ADDICTIONS

Volume 2 O–Z

Kathryn H. Hollen



#### Library of Congress Cataloging-in-Publication Data

Hollen, Kathryn H.

Encyclopedia of addictions / Kathryn H. Hollen.

p.; cm.

Includes bibliographical references and index.

ISBN 978-0-313-34737-5 (set : alk. paper)—ISBN 978-0-313-34739-9

(vol. 1 : alk. paper)—ISBN 978-0-313-34741-2 (vol. 2 : alk. paper)

1. Substance abuse—Encyclopedias. 2. Compulsive behavior—Encyclopedias. I. Title.

[DNLM: 1. Behavior, Addictive—Encyclopedias—English. 2. Substance-Related

Disorders—Encyclopedias—English. WM 13 H737e 2009]

RC563.4.H65 2009

616.86003—dc22 2008034529

British Library Cataloguing in Publication Data is available.

Copyright © 2009 by Greenwood Publishing Group

All rights reserved. No portion of this book may be reproduced, by any process or technique, without the express written consent of the publisher.

Library of Congress Catalog Card Number: 2008034529

ISBN: 978-0-313-34737-5 (set) ISBN: 978-0-313-34739-9 (vol. 1)

ISBN: 978-0-313-34741-2 (vol. 2)

First published in 2009

Greenwood Press, 88 Post Road West, Westport, CT 06881 An imprint of Greenwood Publishing Group, Inc. www.greenwood.com

Printed in the United States of America



The paper used in this book complies with the Permanent Paper Standard issued by the National Information Standards Organization (Z39.48-1984).

10 9 8 7 6 5 4 3 2 1





# Contents

List of Entries	ix
Guide to Related Topics	xii
Preface	xvi
Acknowledgments	xx
The Encyclopedia	1
Appendices	403
Bibliography	553
Index	559



## LIST OF ENTRIES

Abuse Acetaldehyde

Addiction

Addiction Liability Addiction Medications Addiction Medicine Addictive Personality

Agonists

Alcoholics Anonymous

Alcoholism

Alternative Addiction Treatment

Amphetamines Anabolic Steroids Anhedonia Anorexia Nervosa Antagonists Anxiety Disorders Anxiolytics Barbiturates

Begleiter, Henri Behavioral Addictions Behavioral Sensitization

Benzodiazepines Bidis and Kreteks

Binge and Heavy Drinking

Blum, Kenneth Brain and Addiction Bulimia Nervosa

Buprenorphine (Buprenex, Suboxone,

Subutex) Butorphanol Caffeine Addiction Cannabis

Carpenter, Karen Chloral Hydrate

Cigarettes Cigars

Cocaine and Crack Cocaine Anonymous

Codeine Codependency

Compulsions and Impulses Compulsive Computer Use Compulsive Eaters Anonymous Compulsive Shopping or Spending

Conditioning Conduct Disorders

Controlled Substances Act (CSA) Costs of Drug Abuse and Addiction

Craving

CREB (cAMP Response Element-Binding)

Protein

Cross-Addiction and Cross-Tolerance

Cybersex Addiction Decriminalization Delta FosB Denial Dependence Depressants

Dextroamphetamine (Dexedrine) Dextromethorphan (DXM) Dextropropoxyphene (Darvon and

Darvocet)

Designer Drugs

Diagnostic and Statistical Manual of Mental Levo-alpha-acetyl-methadol (LAAM)

Disorders Long-Term Potentiation

Disease Model of Addiction Lysergic Acid Diethylamide (LSD)

Drug Administration Mann, Marty
Drug Classes Marijuana
Drug Interactions Medical Marijuana
Drug Nomenclature Mental Disorders
Drug Screening/Testing Meperidine

Drug Screening/Testing Meperidine
Drugged Driving Meprobamate
Dual Diagnosis Mescaline

Eating Disorders Mesolimbic Dopamine System

Ecstasy (MDMA) Methadone

Ephedrine and Pseudoephedrine

Exercise Addiction

Famous Addicts

Fentanyl

Flashbacks

Flunitrazepam (Rohypnol)

Methamphetamine

Methamphetamine

Methylphenidate

Mini Cigars

Minnesota Model

Monitoring the Future

Food Addiction and Obesity Morphine

Ford, Betty
Gamblers Anonymous
Gamma Hydroxybutyric Acid (GHB)
Nation, Carrie Amelia
Neuroadaptation
Neurotransmitters

Gateway Drugs Nicotine

Genetics of Addiction Obsessive-Compulsive Disorder (OCD)

Ghutka Online Gaming
Hallucinogens Opiates
Hangovers Opium
Hard Drugs vs. Soft Drugs Oxycodone
Hard Liquor vs. Soft Liquor Oxymorphone

Hash (Hashish) and Hashish Oil Paraphernalia Hemp Paraphilias

Heroin Pathological Gambling Disorder

Hookah Peele, Stanton Hydrocodone Pentazocine

Hydromorphone Phencyclidine (PCP)
Hypersexuality Pipe Smoking
Ibogaine Pornography

Impulse Control Disorders (ICDs)

Pornography Addiction
Predatory Drugs

Inhalants Predatory Drugs
Insurance Coverage and Addiction Prescription Drugs
Intermittent Explosive Disorder Presynaptic Cell
Intervention Prevention

Intoxication Problem Drinking
Jellinek, Elvin Morton Prohibition

Jung, CarlPrometaKetaminePseudoaddictionKhatPsilocybin and Psilocin

Kleptomania Pyromania

Recovery

Relationship Addiction Reward Deficiency Syndrome

Rush, Benjamin Secondhand Smoke Self-Injury, Self-Mutilation

Serenity Prayer Sexual Addiction

Sexual Compulsives Anonymous

Shisha

Silkworth, William D.

Smith, Robert Holbrook ("Dr. Bob")

Smokeless Tobacco

Snus Stimulants

Substance Addiction

Synanon

Television Addiction Tiebout, Harry

Tobacco Tolerance Tramadol Treatment Trichotillomania

Twelve-Step Programs

Volkow, Nora War on Drugs

Wilson, William G. ("Bill W.")

Withdrawal

Women, Pregnancy, and Drugs Work Addiction ("Workaholism")



# Guide to Related Topics

#### Abused and Addictive Drugs

Amphetamines Anabolic Steroids Anxiolytics

Barbiturates
Benzodiazepines
Bidis and Kreteks

Butorphanol
Cannabis
Chloral Hydrate
Cigarettes
Cigars

Cocaine and Crack

Codeine Depressants Designer Drugs

Dextroamphetamine (Dexedrine)
Dextromethorphan (DXM)
Dextropropoxyphene (Darvon and

Darvocet) Ecstasy (MDMA)

Ephedrine and Pseudoephedrine

Fentanyl

Flunitrazepam (Rohypnol)

Gamma Hydroxybutyric Acid (GHB)

Gateway Drugs Ghutka Hallucinogens

Hard Drugs vs. Soft Drugs

Hard Liquor vs. Soft Liquor

Hash (Hashish) and Hashish Oil

Hemp Heroin

Hydrocodone Hydromorphone

Ibogaine Inhalants Ketamine Khat

Levo-alpha-acetyl-methadol (LAAM) Lysergic Acid Diethylamide (LSD)

Marijuana Meperidine Meprobamate Mescaline Methadone

Methamphetamine Methcathinone Methylphenidate Mini Cigars Morphine Nicotine Opiates Opium Oxycodone Oxymorphone Pentazocine

Phencyclidine (PCP)
Prescription Drugs
Psilocybin and Psilocin

Shisha

Smokeless Tobacco

Snus

Stimulants

Substance Addiction

Tobacco Tramadol

#### Addiction and Society

Addiction

Behavioral Addictions

Costs of Drug Abuse and Addiction

Drug Administration Drug Nomenclature Drug Screening/Testing Drugged Driving Gateway Drugs

Hemp Hookah

Insurance Coverage and Addiction

Monitoring the Future

Paraphernalia
Pornography
Predatory Drugs
Prevention
Prohibition
Pseudoaddiction
Secondhand Smoke
Substance Addiction
War on Drugs

Women, Pregnancy, and Drugs

#### Biology and Chemistry of Addiction

Acetaldehyde Agonists Anhedonia Antagonists

Behavioral Sensitization Brain and Addiction Conditioning

Craving CREB (cAMP Response Element-Binding)

Protein

Cross-Addiction and Cross-Tolerance

Delta FosB Drug Classes Drug Interactions Drug Nomenclature Genetics of Addiction Long-Term Potentiation Mesolimbic Dopamine System

Neuroadaptation Neurotransmitters Presynaptic Cell Tolerance Withdrawal

# Compulsive, Impulsive, and Addictive Behaviors

Alcoholism Anorexia Nervosa Behavioral Addictions Binge and Heavy Drinking

Bulimia Nervosa Caffeine Addiction Codependency

Compulsions and Impulses Compulsive Computer Use Compulsive Shopping or Spending

Compansive Shopping of

Cybersex Addiction

Denial
Dependence
Drug Administration
Eating Disorders
Exercise Addiction

Food Addiction and Obesity

Hypersexuality

Impulse Control Disorders (ICDs)
Intermittent Explosive Disorder

Kleptomania

Obsessive-Compulsive Disorder (OCD)

Online Gaming Paraphilias

Pathological Gambling Disorder

Pipe Smoking

Pornography Addiction Problem Drinking

Pyromania

Relationship Addiction Self-Injury, Self-Mutilation

Sexual Addiction Substance Addiction Television Addiction Trichotillomania

Work Addiction ("Workaholism")

#### Contributory Causes and Diagnosis

Abuse Addiction

Addiction Liability Addictive Personality Anxiety Disorders Conduct Disorders

Diagnostic and Statistical Manual of

Mental Disorders
Disease Model of Addiction

Dual Diagnosis Mental Disorders

#### Effects of Drug Use

Addiction Alcoholism Anhedonia

Behavioral Sensitization

Craving Denial Flashbacks Hangovers Intoxication

Long-Term Potentiation Reward Deficiency Syndrome

#### Individuals

Begleiter, Henri Blum, Kenneth Carpenter, Karen Famous Addicts Ford, Betty

Jellinek, Elvin Morton

Jung, Carl Mann, Marty

Nation, Carrie Amelia

Peele, Stanton Rush, Benjamin Silkworth, William D.

Smith, Robert Holbrook ("Dr. Bob")

Tiebout, Harry Volkow, Nora

Wilson, William G. ("Bill W.")

#### Regulation of Drugs

Controlled Substances Act (CSA)

Decriminalization
Drug Screening/Testing
Prohibition

Prohibition War on Drugs

#### **Treating Addiction**

Addiction Medications Addiction Medicine Alcoholics Anonymous

Alternative Addiction Treatment Buprenorphine (Buprenex, Suboxone,

Subutex)

Cocaine Anonymous

Compulsive Eaters Anonymous

Gamblers Anonymous

Ibogaine Intervention Medical Marijuana Methadone Minnesota Model

Prometa Recovery Serenity Prayer

Sexual Compulsives Anonymous

Synanon Treatment

Twelve-Step Programs



### Preface

How can I explain that obsession . . . the desperate hunger, the consuming thirst, the unbearable craving, the furious yearning, the excruciating need that . . . overrides the need for food, for water, for sleep, for love.

-William Cope Moyers

Broken: The Story of Addiction and Redemption

Over 22 million Americans abuse or are addicted to drugs—3.2 million abuse both alcohol and illicit drugs, 3.8 million abuse illicit drugs but not alcohol, and 15.6 million abuse alcohol but not illicit drugs. At least 70 million Americans are addicted to nicotine. Somewhere between 8 and 38 million Americans are believed to suffer from impulse control disorders, otherwise known as "behavioral addictions," like pathological gambling and compulsive shopping. Although eating disorders are not included in these figures, they are sometimes considered behavioral addictions and afflict another 8 million Americans. Direct and indirect costs of drug use alone to U.S. society are over \$500 billion per year, with illicit drugs draining the nation's economy by an estimated \$181 billion, alcohol by \$185 billion, and nicotine-associated expenditures by \$157 billion. The costs to individual families in terms of human suffering and tragedy are incalculable. Moreover, the federal government's Substance Abuse and Mental Health Services Administration (SAMHSA) estimates that only a small percentage of those needing treatment ever receive it.

Although not everyone who abuses drugs is an addict, abuse is a precursor to addiction, and part of the obligation of this encyclopedia is to make a clear distinction between the two. In language targeted to the nonscientific general reader, these volumes define addiction based on criteria laid out by the American Psychiatric Association (APA) in its *Diagnostic and Statistical Manual of Mental Disorders (DSM)*, the authoritative reference used by mental health professionals in the United States to identify and diagnose mental illness. In most respects, the *DSM*'s criteria mirror those found in the World Health Organization's *International Statistical Classification of Diseases (ICD)*, a worldwide standard.

From alcoholism to pathological gambling to dependence on illicit or prescription drugs, the encyclopedia contains approximately 200 text entries that discuss symptoms, causes, prevalence, prevention, and treatment as well as associated terms such as compulsion, tolerance, denial, and withdrawal. It explains why the current edition of the *DSM* uses the

term "dependence" instead of "addiction" and why the APA seems likely to revert to the use of "addiction" in the upcoming fifth edition due for publication in 2012. In most cases, standard *DSM* diagnostic criteria are included as well as self-assessment questionnaires that, while not intended to be diagnostic, can help readers determine if their drug use or behavior is veering into dangerous territory. Also included are frequently asked questions, lists of facts, statistics, or a combination of these to give readers a comprehensive overview of the individual addiction. Many entries include lists of publications or Web sites for further reading.

Approximately 200 more entries cross-reference addictive drugs and medications by both generic and trade names, and Appendix B contains an index of street names by which many of the drugs are also known. For example, the encyclopedia entries for OxyContin and Percocet refer the reader to the entry for the generic drug oxycodone, where the full discussion of the opiate can be found, and Appendix B shows that common slang terms for the drug include "blue babies," "hillbilly heroin," or "killer." The cross-referencing entries for pharmaceuticals direct the reader to the "Addiction Medications" entry, where the medications are categorized by type, or to Appendix B, where their therapeutic potential as anxiolytics, agonists, antagonists, or preventive vaccines is explained more fully.

Hundreds of psychoactive substances are subject to abuse, and new ones, both legal and illegal, are being produced every day. In some cases varying from one another by as little as a single molecule, each of these substances—based on its chemical makeup and effect on the brain and body—falls into one of seven specific categories. Because some of these, such as ordinary household chemicals that users sniff or "huff," do not have individual entries, they have been addressed in the context of their overall category—in this case, "Inhalants."

In addition to those entries focusing specifically on drugs, behavioral compulsions, and the mental disorders like anxiety and depression that frequently co-occur with addiction, the encyclopedia includes biographies of pioneers in the field such as Bill Wilson, the founder of Alcoholics Anonymous (AA), and Benjamin Rush, an 18th-century physician who first pronounced alcoholism a disease. It also explores the science of addiction within the limits of current understanding. Including basic brain anatomy and neurotransmitter function, the text and accompanying illustrations show how the brain's chemical messengers operate to influence feelings, sensations, and behavior. It identifies the likely seat of addiction as the mesolimbic dopamine system (MDS), the so-called reward circuitry that produces pleasure when an organism engages in activities that support survival—such as eating or having sex. These pursuits stimulate an outpouring of dopamine and other neurotransmitters that program the brain to seek the life-sustaining stimuli again and again, thus ensuring that the species survives and reproduces itself. Psychoactive drugs overwhelm the reward pathway, triggering a euphoric reaction commonly referred to as a "high" or "rush" that is far more intense than the pleasure produced by natural stimuli. In the classic model of addiction, this phenomenon hijacks the brain by teaching it to prefer the drug-induced rewards, and as the brain adapts to the increased stimuli by reducing its own production of feel-good neurotransmitters, the addict requires more of the drug to produce the desired effect. As this neuroadaptation evolves, the addict begins to need the drug to feel normal, compelling him to engage in increasingly dangerous drug-seeking and drug-using behavior. Scientists believe this explains in large part how addicts come to neglect their responsibilities or their families, and how many reach the point of rejecting food or sleep in their desperate, single-minded pursuit of drugs.

The fierce debate about whether addiction is a disease or a choice is ongoing, having serious implications for prevention and treatment. The encyclopedia discusses the disease

and choice models from both current and historical perspectives and addresses related public health issues. Although there seems to be consensus that genetics plays as strong a role as environment in the development of addiction, at this juncture opinions begin to diverge. Proponents of the disease model, including the Director of the National Institute on Drug Abuse and many other prominent experts, believe that some people are so susceptible to the neurological effects of even casual drug use that they become physiologically unable to control subsequent use. This is especially true in adolescents; even young people with no genetic predisposition are exquisitely vulnerable to drug-induced neurological remodeling because their brain circuitry is still under development. Yet critics of the disease model contend that, no matter how profoundly drugs affect the brain, addicts consciously choose to use the substances and that, with appropriate behavioral modifications, they can learn to use them moderately or not at all. This philosophy underlies many treatment approaches that stress short-term behavioral therapy instead of the "Minnesota model" of rehabilitation typified by many 28-day residential programs. Regardless of what experts call it or how they treat it, they agree that addiction has a devastating impact on brain development, personality, and overall mental health.

Since illicit drugs are subject to federal regulatory controls, some of them severe, Appendix A explains the U.S. Drug Enforcement Administration's Controlled Substances Act that groups drugs by schedules depending on their effect on the user. It itemizes penalties for the possession or use of the scheduled drugs and many of the chemicals that are used in their manufacture.

Appendix B is a Drug Index that shows how drugs of abuse are grouped into categories, provides an in-depth explanation of how various medications treat addiction, and lists the generic and trade names as well as the street and traditional names of many abused drugs.

In the case of marijuana—which is illegal under federal law—a wide variety of state laws impose penalties ranging from mild to severe for its use, possession, or distribution. Appendix C has been included to provide a comprehensive breakdown of these state laws as they appeared on the legislative books in the spring of 2008.

Several agencies of the U.S. government collaborate to accumulate detailed data on substance use, particularly among America's youth. They track much more than the number of people who use a specific substance; they also evaluate data such as age at first use, gender differences, ethnic breakdowns, geographic trends, and the degree to which prevention strategies or perceptions of risk affect use. Although specific entries such as "alcoholism" or "eating disorders" include relevant statistical information, more comprehensive information can be found in Appendix D. As SAMHSA obtains more current information, it will be updated on the agency's Web site at http://www.oas.samhsa.gov.

Because much of the statistical data and scientific research cited in the encyclopedia was obtained from agencies of the federal government, which uses acronyms widely, a list of these has been provided in Appendix E along with other abbreviations that appear throughout. Examples of these include the National Institute on Drug Abuse (NIDA), Centers for Disease Control and Prevention (CDC), and AA.

Avoiding drug use during adolescence and young adulthood seems to be key to preventing substance addiction, even if the person experiments with highly addictive drugs later in life. Compelling evidence suggests that individuals who reject drugs during crucial developmental years are protected in two ways. First, they are more likely to develop healthy coping skills rather than depending on drugs to balance mood and emotions; second,

their fully developed brains are not as vulnerable to the structural changes that underlie abuse and addiction. To address critical prevention measures, the NIDA has prepared a guide to prevention programs for youth that can be found on its web site. Examples of some of these programs are shown in Appendix F.

Appendix G contains comprehensive lists of groups and organizations to which readers may turn for assistance or further information. A bibliography of sources and a general subject index appear at the back of the encyclopedia.

## ACKNOWLEDGMENTS

Writing this encyclopedia would not have been possible without the help of my husband, Brian. Not only was he a first-rate research and editorial assistant but he also produced the illustrations, graphics, and figures while juggling his many other business-related duties. Even more crucial was his support at home where he good-naturedly served as housekeeper, chef, and errand person so I could concentrate fully on the task at hand. Giving up numerous social and leisure activities while tolerating my intense preoccupation cannot have been easy for him, but he never complained and somehow managed to stay cheerful throughout. I am completely indebted to him.

I want to thank my family and friends for their patience during the past months, and my sisters, Jean and Martha, for their intellectual interest in my work, which has benefited from their comments and questions. I am very grateful to Mary Gustafson for the generous care and affection she showered on Jodie when I could not, and to Ben Goldberg, who regularly supplied me with organic chocolate "incentive" and always managed to make me laugh. Debby Adams at Greenwood Press also deserves my appreciation for the considerable effort she put forth to make this project feasible.

Finally, I owe a very special thanks to Lily and Jodie, who preserved my sanity simply by being themselves.



\* O

Obesity. See Food Addiction and Obesity.

**Obsession.** See Obsessive-Compulsive Disorder.

**Obsessive-Compulsive Disorder (OCD)** Obsessions and the compulsive behaviors often associated with them are symptoms of an obsessive-compulsive disorder (OCD). Like many other **mental disorders**, it is rooted in anxiety but takes the form of persistent and unwelcome ideas or thoughts that lead to ritualistic behaviors—**compulsions**—that are often irrational, such as repetitive hand washing, counting regimens, or hoarding unneeded food or objects. Thus the obsession is a persistent idea or thought that excessively preoccupies an individual; the compulsion is an irresistible urge to perform a specific act to quiet the obsessive thought.

Truly compulsive behaviors differ from those associated with **impulse control disorders**. Impulsive behavior arises from compelling urges that are consistent with the individual's wishes; although the behavior may have negative consequences, the affected person, on some level, derives pleasure from it. Pathological gambling and stealing (**kleptomania**) are examples. Although some regard addictive behaviors as obsessions and many addictive behaviors are defined as compulsive, any activities that meet criteria defining addiction are manifestations of impulse control disorders rather than obsessive-compulsive disorders.

When an obsession and the compulsion it produces become pathological—when they interfere with normal functioning—they are considered psychiatric illnesses. Although they tend to be chronic, many people suffering from them have been successfully treated with medication and cognitive behavioral therapy.

#### DSM Criteria for Diagnosing Obsessive-Compulsive Disorder

The following criteria used for diagnosing obsessive-compulsive disorder have been adapted from the 4th edition of the American Psychiatric Association's *Diagnostic and Statistical Manual of Mental Disorders (DSM)*.

Obsessions are recurring, intrusive, and disturbing thoughts and impulses that cause anxiety; they are not associated with normal anxieties and the person recognizes them as irrational and tries to eradicate them with certain behaviors (compulsions). Compulsions are repetitive and include behaviors such as numbering rituals or frequent hand washing that the person engages in to try to quiet the obsessive thoughts; the person recognizes that the compulsive behavior is unrealistic and even irrational.

- The obsessions and compulsions are time-consuming, occupying at least an hour a day, and cause significant distress for the person by creating discomfort and interfering with normal activities.
- 2. The obsessions and compulsions exist outside of obsessive symptoms that may occur with other disorders.
- 3. The obsessions and compulsions are not the result of substance abuse.

Source: Adapted from American Psychiatric Association, 2000.

#### Further Reading

American Psychiatric Association. *Diagnostic and Statistical Manual of Mental Disorder*, 4th Edition, Text Revision. Washington, DC: American Psychiatric Association, 2000.

Bell, Jeff. Rewind Replay Repeat. Center City, MN: Hazelden Foundation, 2007.

Grant, Jon E., and Kim, S. W. Stop Me Because I Can't Stop Myself: Taking Control of Impulsive Behavior. New York: McGraw-Hill, 2003.

**Online Gaming** An online amusement that is sometimes called an "Internet **addiction**," playing games on the computer is in itself harmless. However, when an individual indulges in gaming compulsively, uses it to avoid interaction with others, neglects responsibilities or relationships, continues gaming despite negative consequences, or is unable to curtail online activities despite a desire to do so, then online gaming has become addictive.

The games that can be played online take many forms, from text-based simple word puzzles to virtual universes featuring complex graphics that allow players to interact. With more technologically advanced games being introduced on a regular basis, parents and mental health professionals are becoming increasingly concerned about their dangers. In addition to their addictive potential, the games expose vulnerable young players to predators lurking in chat rooms, and by transforming themselves into role-playing avatars who inhabit fantasy worlds, teens fail to engage in real-life activities that foster emotional and psychological development. Many parents, teachers, and psychologists are extremely worried that today's teens are sacrificing their social and intellectual development to video games.

Although there is not firm evidence to support the statistic, some experts believe that nearly 10 percent of children between the ages of 8 and 18 show signs of being addicted to online gaming. The growing problem has fueled the creation of On-Line Gamers Anonymous, a **12-step treatment program** modeled on **Alcoholics Anonymous**. Individual or group counseling based on cognitive behavioral therapy, as well as certain types of medications when indicated, also can be helpful in treating this form of **impulse control disorder**.

See also Compulsive Computer Use.

#### Further Reading

American Psychiatric Association. *Diagnostic and Statistical Manual of Mental Disorders*, 4th Edition, Text Revision. Washington, DC: American Psychiatric Association, 2000.

Grant, Jon E., and Kim, S. W. Stop Me Because I Can't Stop Myself: Taking Control of Impulsive Behavior. New York: McGraw-Hill, 2003.

Potenza, Marc N. Should Addictive Disorders Include Non-Substance-Related Conditions? Addiction 2006: 101(s1), 142–151.

Young, Kimberly S. Caught in the Net: How to Recognize the Signs of Internet Addiction. New York: Wiley, 1998.

#### Online Pornography. See Pornography.

#### Opana, Opana ER. See Oxymorphone.

**Opiates** According to the strict definition, opiates are drugs derived from **opium**, and opioids are opiate-like substances either made in the body—the endogenous opioids known as endorphins, enkephalins, or dynorphins—or manufactured in a laboratory, such as **methadone**. The terms are often used interchangeably, however, and the drugs are also referred to as narcotics—although this word is falling into disuse because the meaning, "related to stupor or a stuporous state," is somewhat imprecise.

Opium, the parent drug from which other opiates are derived, comes from the seed-pods of the *Papaver somniferum* poppy. Although the plant can be grown throughout much of the world, only low morphine-producing varieties may be grown in the West. The stronger morphine-producing varieties are grown in Mediterranean regions of the world, and the importation of the opium derivatives they produce is tightly controlled.

The opiates produced naturally from the plant include opium itself, morphine, codeine, and thebaine. Thebaine tends to produce stimulatory rather than depressant effects and is, in itself, not a drug of abuse. However, it is a highly addictive substance converted into synthetic opiates such as oxycodone and oxymorphone or used in the manufacture of opiate-addiction treatment drugs such as buprenorphine. Other derivatives synthesized from the natural substances found in opium are heroin, hydromorphone, and hydrocodone. Drugs that mimic the activity of opium and the opium derivatives but have been created in laboratories are meperidine, dextropropoxyphene, fentanyl, pentazocine, and butorphanol. Methadone, a synthetic agonist developed during World War II as a substitute pain medicine to address a morphine shortage, has since become useful in the treatment of addiction to opiates. Two other drugs have also been developed for treatment purposes: levo-alphaacetyl-methadol (LAAM) and buprenorphine. Based on its medical use and its inherent addictive properties, each opiate, or each substance like a cough medicine that contains an opiate, is placed into one of the Controlled Substances Act's 5 schedules.

Substance/Drug	Intoxicating Effects	Potential Health Consequences
Opiates Fentanyl Heroin Hydrocodone	Euphoria, drowsiness, sense of well-being	Nausea, constipation, vomiting, confusion, respiratory arrest, convulsions, coma, death
Oxycodone		Source: NIDA, DE

Opiates Chart

Opiates should not be used with substances like alcohol or other depressants that also suppress the central nervous system, unless they are prescribed by a physician, because the interaction of these drugs can be deadly. When used under medical supervision to relieve pain, opiates are usually not addicting unless the patient is already addicted to drugs. Nevertheless, when the drugs are withdrawn, some pain patients experience discomfort known as hospital flu as their systems adjust to the drugs' absence. This differs from addiction in that it does not involve compulsive, out-of-control behavior that persists despite negative consequences; it is instead the body's adjustment to the drug's absence.

Opiates are defined by their morphine-like effects to relieve severe pain. They are also prescribed as antidiarrheals and cough suppressants. They can be injected, smoked, sniffed, delivered via lozenge-like troches that the user lets dissolve in his or her mouth, or inserted rectally in suppositories. As with any drug, the effect depends on the method of administration and the dosage, but opiates' affinity for the brain's opioid receptors can result in psychological craving that often persists for a significant period of time after physical dependence has been broken. Under nonmedical conditions, opiates tend to produce drowsiness, a release from tension and anxiety, and a sense of euphoric well-being. They can also produce an inability to concentrate, nausea, constipation, and, most threatening, suppression of breathing. Since tolerance builds quickly, cases of opiate overdosing which can be lethal—are seen often in emergency rooms in cities or states where drug abuse is widespread. The symptoms of an overdose are pinpoint pupils, confusion, convulsions, and cold clammy skin. Respiratory depression is often the cause of death. The other significant dangers of opiate use include infections from dirty needles or organ damage from the adulterants added to many street drugs. Examples of the conditions drug use can produce include AIDS, hepatitis, inflammation around the heart or **brain**, and lung or brain abscesses. These can threaten users' lives long after drug use has ceased.

**Withdrawal** from opiates can be very unpleasant, taking anywhere from 7 to 10 days to run its course, but is seldom life threatening. Early symptoms include yawning, watery eyes, sweating, and restlessness, followed by severe depression, insomnia, cramps, restlessness, diarrhea and vomiting, chills, and goose bumps, the symptom that gave rise to the term "cold turkey."

Powerful pain relievers have an essential role in medicine, but healthcare providers are careful about inadvertently fostering addiction in their patients despite the likelihood that opiates, if used solely to relieve pain, are relatively safe. This continues to be controversial, however, and most physicians prescribe opiates with caution. In the meantime, researchers continue to try to find or synthesize substances that can offer the pain-relieving efficacy of opiates without the addictive properties.

See also Drug Classes; Appendix B.

#### The Opiates and Some Commercial Drugs Derived from Them Natural (Nonsynthetic) Opiates

- Codeine (derived from opium)
- Morphine (derived from opium)
- Opium
- Thebaine (derived from opium)

#### Semi-Synthetic Opiates (derived from morphine, codeine, or thebaine)

- Heroin
- Hydrocodone
- Hydromorphone
- Oxycodone

#### Synthetic Opiates (produced entirely within the laboratory)

- Butorphanol
- Dextropropoxyphene
- Fentanyl
- Meperidine
- Pentazocine

#### **Opiate Addiction Treatment Drugs**

- Buprenorphine
- LAAM
- Methadone

#### Further Reading

Califano, Joseph A., Jr. High Society: How Substance Abuse Ravages America and What to Do About It. New York: Perseus Books, 2007.

Hoffman, John, and Froemke, Susan, eds. Addiction: Why Can't They Just Stop? New York: Rodale, 2007.Home Box Office (HBO). In partnership with the Robert Wood Johnson Foundation, the National Institute on Drug Abuse, and the National Institute on Alcohol Abuse and Alcoholism. Addiction: Why Can't They Just Stop? Documentary. March 2007.

Ketcham, Katherine, Pace, Nicholas A. Teens Under the Influence: The Truth About Kids, Alcohol, and Other Drugs. New York: Ballantine Books, 2003.

- U.S. Department of Health and Human Services, National Institute on Drug Abuse (NIDA), June 2007. Retrieved from http://www.nida.gov
- U.S. Department of Health and Human Services, Substance Abuse and Mental Health Services Administration (SAMHSA), August 2007. Retrieved from http://www.samhsa.gov
- U.S. Department of Justice, Drug Enforcement Administration (DEA), March 2008. Retrieved from http://www.usdoj.gov/dea

#### Opioids. See Opiates.

**Opium** The *Papaver somniferum* poppy, grown since 5000 B.C.E. principally in the Mediterranean regions of the world, produces a milky fluid that various cultures over the centuries have scraped from its seedpod and set aside to dry. The harvested, dried substance is opium, a powerful drug that gives **morphine** and **heroin** their pain-relieving and addicting properties. Each year, the United States alone imports more than 500 tons of opium, in the form of concentrates pulled from the plant, for medical uses. It is legally grown in Middle Eastern countries, particularly Afghanistan, where regional and tribal factions that stand to profit handsomely from its cultivation compete with international interests to control and regulate the distribution of its potent product.

During the 18th and 19th centuries, opium was brought into the United States primarily by East Asian immigrants who had used the drug for centuries. Many medications made in the United States during the 1800s contained opium; one of these, laudanum, was a popular analgesic in liquid form, and many abused the drug by using it as a panacea for all types of physical and sometimes mental complaints. A weaker cousin to laudanum was paregoric, still prescribed today to treat diarrhea.

**Addiction** to opium became more widespread after the invention of the hypodermic needle in the 1850s, which, by allowing the drug to be injected, elicited a more powerful response. Civil War soldiers who were sent home with morphine kits for use in treating the chronic pain that resulted from battle injuries brought morphine into the home where women began to use it in the mistaken belief that it was safe. By the last quarter of the 19th century, the opium trade became subject to greater control, so traffickers began to extract its constituents and synthesize them into a wide range of illicit drugs for the recreational market. That industry, synthesizing other drugs with the psychoactive properties of opium and distributing them around the world, continues to grow today.

Formerly called narcotics, the drugs derived from opium are more properly known as **opiates**. Natural derivatives are morphine, **codeine**, and thebaine; although thebaine is known primarily for its stimulatory effects rather than depressant effects, powerful, semi-synthetic analgesic drugs have been synthesized from all of them including **hydrocodone**, **oxycodone**, **hydromorphone**, and heroin. Scientists working to develop substances that mimic the actions of opium have produced entirely synthetic but extremely powerful opiates like **fentanyl**, which may be hundreds of times more potent than heroin. Thebaine itself is not used therapeutically and is seldom regarded as a drug of **abuse**, although the synthetic opiates derived from it are very addicting. Nevertheless, like other opiates, it is listed on Schedule II of the **Controlled Substances Act**.

#### Further Reading

Califano, Joseph A., Jr. *High Society: How Substance Abuse Ravages America and What to Do About It.* New York: Perseus Books, 2007.

Hoffman, John, and Froemke, Susan, eds. Addiction: Why Can't They Just Stop? New York: Rodale, 2007.
Home Box Office (HBO). In partnership with the Robert Wood Johnson Foundation, the National Institute on Drug Abuse, and the National Institute on Alcohol Abuse and Alcoholism. Addiction: Why Can't They Just Stop? Documentary. March 2007.

Ketcham, Katherine, and Pace, Nicholas A. Teens Under the Influence: The Truth About Kids, Alcohol, and Other Drugs. New York: Ballantine Books, 2003.

- U.S. Department of Health and Human Services, National Institute on Drug Abuse (NIDA), June 2007. Retrieved from http://www.nida.gov
- U.S. Department of Health and Human Services, Substance Abuse and Mental Health Services Administration (SAMHSA), August 2007. Retrieved from http://www.samhsa.gov
- U.S. Department of Justice, Drug Enforcement Administration (DEA), March 2008. Retrieved from http://www.usdoj.gov/dea

Overeaters Anonymous. See Compulsive Eaters Anonymous.

**Overeating.** *See* Food Addiction and Obesity.

**Oxycodone** Like morphine, oxycodone is a Schedule II drug under the **Controlled Substances Act** and is a powerful pain-relieving **opiate**. It is synthesized from thebaine, one of

the natural ingredients in **opium**. Widely prescribed for its efficacy in treating cancer pain and other severe conditions, the substance is often marketed in timed-release preparations such as Percodan, Percocet, and OxyContin. People who **abuse** the drug usually crush the tablets, then snort or dilute and inject the substance to experience a more rapid and intense rush. First introduced to the U.S. market around 1940, oxycodone is a drug whose abuse has reached epidemic proportions in certain parts of the United States, and like other **prescription drugs**, its use is increasing among high school students. The drug is usually obtained by doctor shopping or the illegal diversion of pharmaceuticals.

Like all opiates, oxycodone can produce an intense sense of well-being, relaxation, drowsiness and sleepiness, and respiratory depression. Side effects might include dizziness and nausea, constipation, and sweating. Overdosing can lead to coma and death. Common street names for oxycodone include Hillbilly Heroin, Kicker, OC, and Oxy.

#### Further Reading

Califano, Joseph A., Jr. *High Society: How Substance Abuse Ravages America and What to Do About It.* New York: Perseus Books, 2007.

Hoffman, John, and Froemke, Susan, eds. Addiction: Why Can't They Just Stop? New York: Rodale, 2007.
 Home Box Office (HBO). In partnership with the Robert Wood Johnson Foundation, the National Institute on Drug Abuse, and the National Institute on Alcohol Abuse and Alcoholism. Addiction: Why Can't They Just Stop? Documentary. March 2007.

Ketcham, Katherine, and Pace, Nicholas A. *Teens Under the Influence: The Truth About Kids, Alcohol, and Other Drugs.* New York: Ballantine Books, 2003.

Kuhn, Cynthia, et al. Buzzed: The Straight Facts about the Most Used and Abused Drugs from Alcohol to Ecstasy. New York: Norton, 2008.

Pinsky, Drew. When Painkillers Become Dangerous: What Everyone Needs to Know About OxyContin and Other Prescription Drugs. Center City, MN: Hazelden Foundation, 2004.

U.S. Department of Health and Human Services, National Institute on Drug Abuse (NIDA), June 2007. Retrieved from http://www.nida.gov

U.S. Department of Health and Human Services, Substance Abuse and Mental Health Services Administration (SAMHSA), August 2007. Retrieved from http://www.samhsa.gov

U.S. Department of Justice, Drug Enforcement Administration (DEA), March 2008. Retrieved from http://www.usdoj.gov/dea

#### OxyContin. See Oxycodone.

**Oxymorphone** Oxymorphone, like oxycodone, is a powerful **opiate** derived from thebaine, a natural derivative of **opium**. Originally marketed in the United States as Numorphan, it was rapidly diverted to illicit use in the 1970s, leading many to discontinue prescribing the drug. Although Numorphan is still available, the same pharmaceutical company has issued newer formulations, called Opana and Opana ER; the latter is the only extended-release formulation of oxymorphone on the market and it is designed to augment the pain relief provided by other opiates to treat intractable pain. There is some concern that crushing and snorting a sustained-release pharmaceutical containing oxymorphone may have deadly consequences since the formulation is not designed to be ingested all at once.

Oxymorphone is a Schedule II drug under the Controlled Substances Act with an **addiction liability** as great or greater than that of **morphine** and oxycodone. Although oxymorphone is sometimes touted as a more potent pain reliever than oxycodone, anecdotal

evidence suggests that individual responses to each opiate vary depending in part on the origin and location of pain.

#### Further Reading

- Califano, Joseph A., Jr. *High Society: How Substance Abuse Ravages America and What to Do About It.* New York: Perseus Books, 2007.
- Hoffman, John, and Froemke, Susan, eds. Addiction: Why Can't They Just Stop? New York: Rodale, 2007.
- Home Box Office (HBO). In partnership with the Robert Wood Johnson Foundation, the National Institute on Drug Abuse, and the National Institute on Alcohol Abuse and Alcoholism. *Addiction: Why Can't They Just Stop?* Documentary. March 2007.
- Ketcham, Katherine, and Pace, Nicholas A. *Teens Under the Influence: The Truth About Kids, Alcohol, and Other Drugs.* New York: Ballantine Books, 2003.
- U.S. Department of Health and Human Services, National Institute on Drug Abuse (NIDA), June 2007. Retrieved from http://www.nida.gov
- U.S. Department of Health and Human Services, Substance Abuse and Mental Health Services Administration (SAMHSA), August 2007. Retrieved from http://www.samhsa.gov
- U.S. Department of Justice, Drug Enforcement Administration (DEA), March 2008. Retrieved from http://www.usdoj.gov/dea

Pain Relievers. See Opiates.

Palladone. See Hydromorphone.

Panic Attack. See Anxiety Disorders.

Paraldehyde. See Depressants.

**Paraphernalia** Drug paraphernalia is defined as any legitimate equipment, product, or material that is modified for making, using, or concealing illegal drugs such as **cocaine**, **heroin**, **marijuana**, and **methamphetamine**. It generally falls into 2 categories. User-specific products are marketed to drug users to assist them in taking or hiding illegal drugs and include **pipes** or containers used to conceal the drugs. Dealer-specific products are used by drug traffickers for preparing illegal drugs for distribution at the street level and include such items as scales.

According to the U.S. Drug Enforcement Administration, it is illegal to possess, sell, transport, import, or export drug paraphernalia; many states have laws prohibiting its use or distribution as well. Although its sales in "head shops" or on the street have not been

#### **Examples of Paraphernalia**

Baggies

Bongs

Cocaine freebase kits

Hollowed out containers

Marijuana grow kits

Miniature spoons

Pipes (metal, wooden, acrylic, glass, stone, plastic, or ceramic)

Roach clips

Scales

Syringes

Vials

permissible for a number of years, marketers have been able to operate via the Internet and through legitimate **tobacco** stores where legal smoking accessories such as smoking pipes and rolling papers are sold. The illegal materials are also available in some convenience stores and novelty shops, and it can be challenging to intercede because many products often are marketed as though they were designed for legitimate purposes. Marijuana pipes and bongs, for example, frequently carry a disclaimer indicating that they are intended for use only with tobacco products.

Of particular concern to enforcement officials is that much of the paraphernalia is targeted specifically to youth. It is made to seem harmless by covering it with colorful logos, celebrity photos, and smiley faces, or appealing to teen's sense of rebellion and alienation by decorating it with skulls, devils, dragons, and wizards.

**Paraphilias** As defined in the *Diagnostic and Statistical Manual of Mental Disorders* (*DSM*), 4th edition, the paraphilias are a group of **mental disorders** characterized by sexual fantasies, urges, or behaviors that involve nonhuman objects, as in coprophilia, fetishism, or transvestic fetishism; suffering or humiliation, as in masochism and sadism; children, as in pedophilia; or nonconsenting persons, as in voyeurism, frotteurism, and exhibitionism. Less common paraphilias include bestiality and necrophilia, which, respectively, involve sexual feelings or behaviors involving animals or corpses.

Many believe the paraphilias are diagnostic of a **sexual addiction**, but this is not necessarily the case as they can also be manifestations of other psychological disturbances. Like any other behavior, a paraphilia does not represent a behavioral **addiction** unless it meets criteria outlined in the *DSM* as symptomatic of an impulse control disorder.

#### Further Reading

American Psychiatric Association. *Diagnostic and Statistical Manual of Mental Disorders*, 4th Edition, Text Revision. Washington, DC: American Psychiatric Association, 2000.

Passive Smoke. See Secondhand Smoke.

**Pathological Gambling Disorder** With potentially disastrous personal and economic consequences, pathological gambling is one of the most studied of the **impulse control disorders**. Gambling in itself is not a problem for most people, but when it becomes pathological—that is, of a compulsive nature and therefore symptomatic of disease—it is. Studies showing that it is more commonly found in the identical twin of someone suffering from the disorder than it is in control twin groups points to genetics as one of the causative factors. The effectiveness of serotonin reuptake inhibitors and opioid antagonists in treating its symptoms further supports a neurobiological basis for the disease. This is hopeful news for individuals and families devastated by this and other impulse control disorders.

Many mental health experts believe that, if **substance addiction** is not a co-occurring condition, pathological gambling offers a unique opportunity for studying the dynamics of **addiction** in general. Research shows that addictive gambling triggers the same dopamine reward pathways in the **brain** as drugs and other reward-driven behaviors like **sexual addictions** or **kleptomania**. The gambler responds to urges that compel him to act, urges that over time become uncontrollable. While most pathological gamblers seek the rush associated with anticipating or engaging in gambling and the thrill of winning money, others gamble to numb or avoid the emotional distress of negative feelings like anxiety or depression. Increased substance **abuse** may occur; because losing money to

gambling reinforces the negative feelings that triggered the gambling in the first place, many gamblers turn to alcohol or drugs to relieve anxiety, depression, and guilt. There is also evidence that pathological gamblers have a genetic vulnerability to alcohol abuse.

For many years, pathological gambling and other disorders of addiction and impulse control were viewed as a moral problem, indicative of a person's lack of will or integrity. It was not until the last few decades that research began to reveal clues to the real origin and nature of these conditions. Affecting anywhere from 3 to 10 percent of Americans, pathological gambling is more prevalent in men than women, but both genders ultimately find their lives unraveling from the fallout the disorder causes. Adult women, who tend to develop the addiction in their 30s rather than their 20s, seem to prefer solitary forms of gambling such as playing slot machines. Men, who more frequently become addicted in their 20s, are drawn to gambling with peers in games like poker or blackjack. Some data suggests that Native American and African-American populations may have a higher incidence of the disorder than others. However, in recent years, easy access and instant gratification have tempted younger players from all backgrounds to flirt with Internet gambling through games like video poker. Statistics show that more adolescents of both genders are becoming addicted to these fast-paced games in which the impulse to try to recoup one's losses with another immediate game is so tempting. There appears to be a direct relationship between the convenience of gambling opportunities and their addictive liability. Games like lotteries and bingo that people can access only intermittently are the safest. Casinos are a venue in which vulnerable people can develop more compulsive patterns of gambling. More accessible opportunities, such as those available in neighborhood bars, present an even greater temptation, followed only by the immediacy of online gambling. This is a matter of great concern to mental health professionals because impressionable adolescents are nearly 3 times more likely than adults to develop a pathological gambling disorder.

The course of pathological gambling generally follows 4 stages. The first is marked by winning episodes of gambling that leave the individual optimistic about future success and excited about the prospects of gambling again. The second is defined by increasingly futile attempts to recover losses with more frequent gambling. Known as chasing one's losses, this behavior is considered by many to be a classic sign of pathological gambling. Repeated cycles of occasional wins followed by greater losses eventually force the gambler to lie to family and friends about his or her activities and monetary problems, and he or she may have to borrow money or sell possessions to generate cash. As losses mount, the person enters a third stage in which desperation may drive him or her to steal or engage in other illegal activities to pay debts and continue gambling. The gambler may acknowledge his or her problem and express remorse or shame as he or she attempts to curtail the gambling activities. Next, the individual may have periods of hopelessness in which he or she recognizes the devastating consequences of his or her actions. In this fourth stage, many become deeply depressed and can become suicidal.

**Treatment** approaches to pathological gambling resemble those for treating other addictions: cognitive behavioral therapy, medication, **12-step** therapy, or a combination of these. Although no medication has been specifically approved by the U.S. Food and Drug Administration for the treatment of pathological gambling disorder, serotonin reuptake inhibitors or opioid antagonists like nalmefene or naltrexone that block the brain's reward receptors have been shown to be very helpful. Unlike **withdrawal** from some of the other **behavioral addictions**, withdrawal from gambling can be associated with the kind of physical and psychological symptoms frequently seen in drug withdrawal: nightmares, tremor, headaches, cold sweats, and abdominal distress.

#### DSM Criteria for Diagnosing Pathological Gambling Disorder

The following criteria used for diagnosing pathological gambling have been adapted from the 4th edition of the American Psychiatric Association's *Diagnostic and Statistical Manual of Mental Disorders (DSM)*.

Pathological gambling is a recurring pattern of gambling to the extent that it disrupts normal activities. Exhibiting at least 5 of the following behaviors, the person:

- 1. is preoccupied with thoughts of gambling and gambling-related activities;
- has to spend increasing amounts of money gambling to experience the same thrill;
- 3. is unsuccessful at attempts to curtail gambling;
- 4. gets anxious or irritable when restricted from pursuing gambling activities;
- 5. gambles to escape from emotional distress;
- 6. "chases" one's losses by returning to gambling to recover money previously gambled away;
- 7. lies to friends and family about gambling activities;
- 8. commits illegal acts to cover gambling debts or finance future gambling needs:
- 9. has risked job, relationship, or educational opportunities;
- 10. must rely on other people to cover financial losses.

Moreover, the gambling must arise independently of other mental disorders such as the manic phase of bipolar disorder.

Source: Adapted from American Psychiatric Association, 2000.

recoup losses? □ Yes □ No

#### Pathological Gambling Self-Assessment Questionnaire

The questionnaire can help you decide if you might have a gambling problem. Answering even a few of these questions with a "yes" should be cause for concern.

	1 /
1.	Do thoughts of gambling or urges to gamble preoccupy or worry you?
	□ Yes □ No
2.	Do you gamble to escape from worry, anxiety, or tension? $\square$ Yes $\square$ No
3.	Is there a recurring pattern of losing money, gambling again to regain losses,
	and ultimately losing again? □ Yes □ No
4.	Do you need to gamble more to achieve the same pleasure or sense of relief
	you originally enjoyed? □ Yes □ No
5.	Do you feel more depressed or anxious if you try to cut down on gam-
	bling? □ Yes □ No
6.	Have you been unable to cut down on the frequency or intensity of your
	gambling? ☐ Yes ☐ No
7.	Has your life been adversely affected by gambling because of owing money,
	lying to others, missing school or work, or resorting to illegal activity to

8. Do you gamble until you are completely out of money?  $\square$  Yes  $\square$  No

- 9. Has gambling interfered with your sleeping?  $\square$  Yes  $\square$  No
- 10. Have you ever considered suicide as a "solution" to your gambling problem?
  □ Yes □ No

#### Further Reading

Erickson, Carlton K. The Science of Addiction: From Neurobiology to Treatment. New York: Norton, 2007.
Grant, Jon E., and Kim, S. W. Stop Me Because I Can't Stop Myself: Taking Control of Impulsive Behavior. New York: McGraw-Hill, 2003.

Hyman, S. E., and Malenka, R. C. Addiction and the Brain: The Neurobiology of Compulsion and Its Persistence. *Nature Reviews Neuroscience* 2001: 2(10), 695–703.

Peele, Stanton. Is Gambling an Addiction Like Drug and Alcohol Addiction? *Electronic Journal of Gambling Issues* February 2001. Retrieved from http://www.camh.net/egambling/issue3/feature/index.html

Petry, Nancy M. Pathological Gambling: Etiology, Comorbidity, and Treatment. Washington, DC: American Psychological Association, 2005.

Potenza, Marc N. Should Addictive Disorders Include Non-Substance-Related Conditions? Addiction 2006: 101(s1), 142–151.

#### **PCP.** See Phencyclidine.

**Peele, Stanton (1946**– ) A noted psychologist and therapist, Stanton Peele is one of the country's foremost critics of traditional approaches to **addiction**. He has published several books in which he rejects the value of addiction **treatment** and debunks the biological basis for the condition, which he refuses to accept as a disease. His argument is principally with the treatment industry, which he believes preys on addicts and tends to rob them of self-reliance and opportunities to take responsibility for their behavior. He views addiction as a manifestation of an individual's inability to develop functional behaviors based on the normal rewards that life offers. In his view, addiction is a maladaptive effort to find gratification and satisfaction in the destructive use of drugs, a pattern that grows out of control. He believes this is not a medical issue, but a problem in life that can be overcome with improved coping skills and guidance in learning to manage one's life and environment.

A proponent of harm-reduction strategies that mitigate the negative effects of drug use, Peele believes that when addicts have the proper resources and tools to help them live productive lives, their addictions can be readily overcome, even to the degree that alcoholics can drink moderately again. Although many addictions experts agree that addiction treatment should involve behavioral modification, few would suggest that addicts could resume their use of the addictive drug. Therefore, despite Peele's significant body of work to support his thesis, most scientists and other professionals in the addictions field do not subscribe to his views. Nevertheless, he is a respected scientist who has won several awards for his scholarship, and he has a significant following.

#### Further Reading

Peele, Stanton. 7 Tools to Beat Addiction. New York: Three Rivers Press, 2004.

Peele, Stanton. Addiction-Proof Your Child: A Realistic Approach to Preventing Drug, Alcohol, and Other Dependencies. New York: Three Rivers Press, 2007.

Schaler, Jeffrey A. Addiction Is a Choice. Psychiatric Times October 2002: 19(10), 54, 62.

**Pentazocine** A synthetic **opiate** that can produce hallucinogenic effects, pentazocine was first used as an analgesic in the 1960s for the relief of mild to moderate pain and marketed under the brand name Talwin. In 1979, after illicit users discovered that combining the drug with an antihistamine produced heroin-like euphoria, use of the so-called "T's" and "blues" escalated, so the drug was placed on Schedule IV under the Controlled Substances Act. Subsequently, drug companies added the **antagonist** naloxone to pharmaceutical formulations of pentazocine to counteract its morphine-like effects when dissolved and injected. Replacing the older version of Talwin has markedly reduced the **abuse** of pentazocine in the recreational drug market, and pentazocine is no longer considered a significant drug of abuse. Nevertheless, as an addictive opiate, it is still a dangerous drug that will produce significant **withdrawal** symptoms if users attempt to discontinue it suddenly. Combining this drug with other central nervous system **depressants** or pain relievers can be deadly.

### Further Reading

Califano, Joseph A., Jr. *High Society: How Substance Abuse Ravages America and What to Do About It.* New York: Perseus Books, 2007.

Hoffman, John, and Froemke, Susan, eds. Addiction: Why Can't They Just Stop? New York: Rodale, 2007.

Home Box Office (HBO). In partnership with the Robert Wood Johnson Foundation, the National Institute on Drug Abuse, and the National Institute on Alcohol Abuse and Alcoholism. Addiction: Why Can't They Just Stop? Documentary. March 2007.

Ketcham, Katherine, and Pace, Nicholas A. *Teens Under the Influence: The Truth About Kids, Alcohol, and Other Drugs.* New York: Ballantine Books, 2003.

U.S. Department of Health and Human Services, National Institute on Drug Abuse (NIDA), June 2007. Retrieved from http://www.nida.gov

U.S. Department of Health and Human Services, Substance Abuse and Mental Health Services Administration (SAMHSA), August 2007. Retrieved from http://www.samhsa.gov

U.S. Department of Justice, Drug Enforcement Administration (DEA), March 2008. Retrieved from http://www.usdoj.gov/dea

Percocet, Percodan. See Oxycodone.

Peyote. See Mescaline.

**Phencyclidine (PCP)** Considered a dissociative **hallucinogen** for its tendency to distort users' perceptions and distance them from their environment, phencyclidine, or PCP, was developed as an anesthetic in the 1950s. Patients recovering from its effects sometimes appeared delusional and agitated, with numbness, loss of coordination, and hostility and increased strength. For these reasons, it was discontinued for medical purposes in 1965 but by then it had already entered the recreational drug sphere where some users consume it as a powder, liquid, or capsule despite its often unpleasant, even frightening, effects.

PCP is manufactured in clandestine labs and may be surreptitiously slipped to unsuspecting **marijuana** users by sprinkling it into joints or formulating it into tablets designed to look like another type of drug. Mixing PCP with central nervous system **depressants** like alcohol can lead to coma, and an **addiction** to PCP causes severe **craving** and compulsive drug-seeking behavior. PCP is considered one of the most destructive illicit drugs, and it is on Schedule II of the **Controlled Substances Act (CSA)**.

Street names, including PCP-marijuana combinations, are Angel Dust, Crystal Supergrass, Embalming Fluid, Killer Joint, Killer Weed, Ozone, Rocket Fuel, Supergrass, and Whack.

## Further Reading

Califano, Joseph A., Jr. *High Society: How Substance Abuse Ravages America and What to Do About It.* New York: Perseus Books, 2007.

Hoffman, John, and Froemke, Susan, eds. Addiction: Why Can't They Just Stop? New York: Rodale, 2007.

Home Box Office (HBO). In partnership with the Robert Wood Johnson Foundation, the National Institute on Drug Abuse, and the National Institute on Alcohol Abuse and Alcoholism. Addiction: Why Can't They Just Stop? Documentary. March 2007.

Ketcham, Katherine, and Pace, Nicholas A. *Teens Under the Influence: The Truth About Kids, Alcohol, and Other Drugs.* New York: Ballantine Books, 2003.

U.S. Department of Health and Human Services, National Institute on Drug Abuse (NIDA), June 2007. Retrieved from http://www.nida.gov

U.S. Department of Health and Human Services, National Institute on Drug Abuse. Research Report Series: Hallucinogens and Dissociative Drugs. NIH Publication No. 01-4209, March 2001.

U.S. Department of Health and Human Services, Substance Abuse and Mental Health Services Administration (SAMHSA), August 2007. Retrieved from http://www.samhsa.gov

U.S. Department of Justice, Drug Enforcement Administration (DEA), March 2008. Retrieved from http://www.usdoj.gov/dea

Phendimetrazine. See Stimulants.

Phenethylamine. See Methamphetamine.

Phenobarbital. See Barbiturates.

Phentermine. See Stimulants.

Phenylpropanolamine. See Amphetamines.

Phobia. See Anxiety Disorders.

**Pipe Smoking** Pipe smoking is a common practice in many cultures throughout the world, and pipes have been featured in ceremonial and religious observances for centuries. The **hookah** (waterpipe) in the Middle East and the peace pipe in the Americas were early versions of the modern pipe, although nowadays many young people new to smoking who are attracted to its exotic allure have adopted the hookah. Traditional pipes are often constructed of briarwood but may also be made of other woods, clay, corncobs, and even stone. Although substances like crack **cocaine**, **methamphetamine**, or **marijuana** can be smoked in pipes of various kinds, **tobacco** smoking is usually associated with traditional pipe use.

The tobacco that pipe smokers seem to prefer is usually a blended version of Virginia or Kentucky tobacco, often flavored to be on the sweet side, but this is dependent on personal preference. Tobaccos with flavorings used to be called aromatic tobaccos. In recent years, a variety of flavored or sweetened tobaccos from the Middle East and Asia have become popular in the United States; one of these is **shisha**, which is smoked in a hookah.

Pipe smoking was more popular in the early 20th century when mass-produced **cigarettes** were not readily available and growing or rolling one's own tobacco was more common. The rituals involved in pipe smoking became, for many, part of their enjoyment of the habit.

Despite its relatively attractive image, smoking a pipe poses serious risks to health. Some reports suggest that pipe smokers, compared to nonsmokers, have 13 times the risk of cancer of the larynx, 5 times the risk of lung cancer, nearly 4 times the risk of throat cancer, more than 2 times the risk of esophageal cancer, and significantly elevated risks for colon, pancreatic, and oral cancers. The risk for increased cardiovascular and respiratory diseases is also high, with pipe smokers nearly 3 times more likely to develop chronic obstructive pulmonary disease (COPD). Although lower than those of cigarette smoking, these dangers generally equate to those associated with cigar smoking.

Pipe smoking had customarily been a habit associated with older men and certain native populations, and has been rare among women. However, in recent years it has increased among middle school and high school students of both genders who are attracted to the idea of using fashionable hookahs. The rise of hookah bars and cafes around the country and the misperception that using the waterpipe is safer than cigarettes has helped to fuel adolescent interest in smoking tobacco this way. Unfortunately, statistics show that those who experiment with hookahs are much more likely to take up cigarette smoking later.

See also Nicotine.

### Further Reading

Federal Trade Commission, October 2007. Retrieved from http://www.ftc.gov/opa/2007/04/cigaretterpt.shtm

- U.S. Department of Health and Human Services. Nicotine Addiction: A Report of the Surgeon General. Centers for Disease Control and Prevention, Public Health Service, Center for Health Promotion and Education, Office on Smoking and Health, 1988.
- U.S. Department of Health and Human Services. *Targeting Tobacco Use: The Nation's Leading Cause of Death.* Centers for Disease Control and Prevention, 2003.
- U.S. Department of Health and Human Services. *The Health Consequences of Smoking: A Report of the Surgeon General.* Centers for Disease Control and Prevention, National Center for Chronic Disease Prevention and Health Promotion, Office on Smoking and Health, 2004.
- U.S. Department of Health and Human Services. Results from the 2006 National Survey on Drug Use and Health: National Findings. Substance Abuse and Mental Health Services Administration (SAMHSA), Office of Applied Studies. DHHS Publication No. SMA 07-4293, 2007.
- U.S. Department of Health and Human Services, Centers for Disease Control and Prevention (CDC), January 2008. Retrieved from http://apps.nccd.cdc.gov/osh\_faq
- U.S. Department of Health and Human Services, Centers for Disease Control and Prevention (CDC), November 2007. Retrieved from http://www.cdc.gov
- U.S. Department of Health and Human Services, National Cancer Institute (NCI), December 2007. Retrieved from http://www.cancer.gov/cancertopics/tobacco
- U.S. Department of Health and Human Services, National Institute on Drug Abuse. *Research Report Series: Tobacco Addiction*. NIH Publication No. 06-4342, July 2006.

Placidyl. See Barbiturates.

**Pleasure Pathway.** *See* Brain and Addiction.

**Polysubstance Addiction.** See Cross-Addiction and Cross-Tolerance.

**Pornography** Pornography is defined as any written or visual material that is specifically intended to cause sexual excitement. It is distinguished from erotica by subjective measures that evaluate its social value, such as educational or artistic merit. Pornography, which is considered to be without such value and therefore often termed obscene, is generally viewed with disapproval and condemned by polite society. Nevertheless, it is accessible on the Internet, in movies, and in magazines and books despite efforts on the part of many groups to restrict or outlaw its availability. Some of the difficulty in determining whether legislative constraints should be placed on the use of pornographic materials is that judgments about what should be considered obscene differ widely.

Despite the widespread negativity associated with pornography, viewing or reading pornographic materials is not, in itself, a deviant practice. For many, occasional use of pornography for sexual enjoyment falls within the boundaries of so-called normal sexual expression. However, exposing young, impressionable people to pornography is problematic; some pornographic material is degrading, violent, and exploitive, and a great many psychologists and laypeople are very concerned about its accessibility to children and adolescents via the Internet. At the very least, pornography can present a distorted, one-dimensional aspect of sex that can be misleading to young people who are developing sexual identities and discovering appropriate outlets for their sexual expression.

**Pornography Addiction** Like other **sexual addictions**, an **addiction** to **pornography** is not defined simply by the degree to which a person indulges in it; it is also defined by the reasons the person views pornography and its impact on the rest of his or her life.

Pornography can be a source of normal sexual enjoyment for many. Some people, however, are compulsively driven to use it to relieve stress and feel good, to avoid interpersonal relationships, and to self-treat other problems with the dopamine high that anticipating an exposure to pornography and viewing or reading it gives them. In this respect, their symptoms differ little from people suffering from drug addictions or an addiction to a behavior such as pathological gambling.

A pornography addiction can be said to exist when someone compulsively indulges in pornography to the extent that he or she is preoccupied with thoughts of it and opportunities to view it; neglects work, educational, or family responsibilities; uses it in place of human relationships or to cope with stress and other psychological problems; and finds he or she is unable to control the extent of his or her exposure to the material.

### Further Reading

Skinner, Kevin B. Treating Pornography Addiction: The Essential Tools for Recovery. Provo, UT: GrowthClimate, 2005.

Postsynaptic Cell. See Presynaptic Cell.

Posttraumatic Stress Disorder. See Anxiety Disorders.

**Predatory Drugs** Also known as party drugs, the principal predatory drugs are **flunitrazepam** (Rohypnol), **ketamine**, and **gamma hydroxybutyric acid** (GHB), which cause a person who ingests the drug to suffer from temporary amnesia or coma. When a predator attempts to prey sexually on an unsuspecting victim, he or she can administer the tasteless, colorless, odorless drug by surreptitiously dropping it into an unaware victim's beverage. The effects of these drugs last for several hours, and if victims remember anything after regaining consciousness, they are unlikely to recall the identity of the person or persons who assaulted them. Because the drugs are rapidly eliminated from the body, it may be very difficult for anyone to prove that they were used in the attack.

GHB can be easily manufactured and distributed locally, but Rohypnol, a **benzodiazepine** that is legal as a sleep aid in Mexico and South America, must be smuggled into the United States. In pill form, it can be crushed and snorted, but many tablets are now impregnated with a dye to alert unsuspecting persons to its presence in their beverage. Ketamine is marketed in the United States as a dissociative anesthetic, but its pharmaceutical properties are diverted to produce the party drug. Given the potential for harm to innocent people that predatory drugs pose, law enforcement officials are particularly committed to preventing their manufacture, importation, availability, or use.

# Further Reading

Califano, Joseph A., Jr. *High Society: How Substance Abuse Ravages America and What to Do About It.* New York: Perseus Books, 2007.

Hoffman, John, and Froemke, Susan, eds. *Addiction: Why Can't They Just Stop?* New York: Rodale, 2007.

Home Box Office (HBO). In partnership with the Robert Wood Johnson Foundation, the National Institute on Drug Abuse, and the National Institute on Alcohol Abuse and Alcoholism. Addiction: Why Can't They Just Stop? Documentary. March 2007.

Ketcham, Katherine, and Pace, Nicholas A. *Teens Under the Influence: The Truth About Kids, Alcohol, and Other Drugs.* New York: Ballantine Books, 2003.

U.S. Department of Health and Human Services, National Institute on Drug Abuse (NIDA), June 2007. Retrieved from http://www.nida.gov

U.S. Department of Health and Human Services, Substance Abuse and Mental Health Services Administration (SAMHSA), August 2007. Retrieved from http://www.samhsa.gov

U.S. Department of Justice, Drug Enforcement Administration (DEA), March 2008. Retrieved from http://www.usdoj.gov/dea

Prefrontal Cortex. See Brain and Addiction.

Pregnancy and Drugs. See Women, Pregnancy, and Drugs.

Prelu-27. See Stimulants.

**Prescription Drugs** Prescription drugs are commonly abused, and despite the widespread misconception that they are safe because they are legal, they are responsible for a large number of drug overdoses and death. Since no drugs are 100 percent safe, and some are lethal in combination with other drugs, the **abuse** of prescription drugs is of serious concern to health experts. Abuse of these substances is said to occur when someone uses the drug for nonmedical reasons, someone other than the patient uses the drug, or the drug is used in excess of the prescribed amount or frequency.

Addictive prescribed drugs include **depressants**, **stimulants**, and **opiates**. Some people who have legitimate medical reasons for taking these drugs become addicted when they start to escalate their use above the level indicated on the prescription or they begin to use them for reasons other than the intended purpose. Sedatives prescribed as a short-term aid to help

patients sleep are a good example. The individual may continue taking them after the need for them has diminished, he or she may increase the dosage as **tolerance** to the drug increases, or the person may begin to take them for the high or the "buzz" during waking hours. When the prescribing physician refuses to write another prescription or refill the old one, the individual starts to consult other physicians or resorts to illegal supply networks to obtain more drugs. This behavior is a classic symptom of a growing **addiction**.

Others begin using a prescription drug because friends introduce them to its recreational value; abuse and addiction often begin this way. Someone who has been prescribed a stimulant for weight management or attention-deficit hyperactivity disorder may share a few tablets of medication with a friend who is feeling tired or is overweight; the new user likes the burst of energy and enthusiasm the drug provides. Soon the individual is looking for more or learning to crush and snort the tablets for greater effect. When the friend is unable to supply his or her needs, the addict may "doctor shop," steal drugs, or begin to use deadly street drugs like **methamphetamine** as substitutes.

Prescription opiates like OxyContin (**oxycodone**) and Vicodin (**hydrocodone**) are also subject to abuse because they powerfully bind to opiate receptors in the **brain** to produce intense feelings of well-being, relaxation, and euphoria. Prescribed for moderate to severe pain, including chronic pain, there are many formulations on the market and different forms of the drugs can be found in many American households. Health experts are alarmed to find that abuse of prescription opiates has increased significantly among high school students in recent years even as their abuse of other addictive drugs, both legal and illegal, has decreased.

Central nervous system depressants known as the **benzodiazepines** are frequently abused. Often referred to as tranquilizers, these drugs relieve anxiety, aid sleep, and promote relaxation and calm. Like pain relievers, they are frequently prescribed and can be so easily obtained over the Internet that they are passed out freely in certain circles. Many mistakenly believe they are safe because they are so often used in everyday social settings.

Statistics from the Drug Abuse Warning Network, which keeps records of emergency room admissions that involve illicit drug use, reported in 2004 that 2 of the most frequently abused drugs seen in emergency rooms are the benzodiazepines and opiates. Many people who abuse prescription drugs are taking other medications; whether these substances are over-the-counter preparations or more powerful prescription drugs, they can interact in powerful ways to pose very serious risks to users.

See also Appendix B.

#### Further Reading

Califano, Joseph A., Jr. High Society: How Substance Abuse Ravages America and What to Do About It. New York: Perseus Books, 2007.

Colvin, Rod. Overcoming Prescription Drug Addiction: A Guide to Coping and Understanding. Omaha, NE: Addicus Books, 2008.

Hoffman, John, and Froemke, Susan, eds. Addiction: Why Can't They Just Stop? New York: Rodale, 2007.

Home Box Office (HBO). In partnership with the Robert Wood Johnson Foundation, the National Institute on Drug Abuse, and the National Institute on Alcohol Abuse and Alcoholism. Addiction: Why Can't They Just Stop? Documentary. March 2007.

Ketcham, Katherine, and Pace, Nicholas A. Teens Under the Influence: The Truth About Kids, Alcohol, and Other Drugs. New York: Ballantine Books, 2003.

Kuhn, Cynthia, et al. Buzzed: The Straight Facts About the Most Used and Abused Drugs From Alcohol to Ecstasy. New York: Norton, 2008.

- Thombs, Dennis L. *Introduction to Addictive Behaviors*. 3rd Edition. New York: The Guilford Press, 2006.
- U.S. Department of Health and Human Services, National Institute on Drug Abuse (NIDA), June 2007. Retrieved from http://www.nida.gov
- U.S. Department of Health and Human Services, National Institute on Drug Abuse. Research Report Series: Prescription Drugs Abuse and Addiction. NIH Publication No. 05-4881, August 2005.
- U.S. Department of Health and Human Services, Substance Abuse and Mental Health Services Administration (SAMHSA), August 2007. Retrieved from http://www.samhsa.gov
- U.S. Department of Justice, Drug Enforcement Administration (DEA), March 2008. Retrieved from http://www.usdoj.gov/dea

**Presynaptic Cell** When neurons communicate across the complex wiring of the **brain**, they do so by means of **neurotransmitters** that convey electrical impulses across gaps between the cells called synapses. An electrical impulse in one cell, the transmitting cell, releases a neurotransmitter into the synapse where it triggers an electrical impulse in the receiving cell. The transmitting cell is known as the presynaptic cell, and the receiving cell is called the postsynaptic cell.

### Further Reading

Erickson, Carlton K. The Science of Addiction: From Neurobiology to Treatment. New York: Norton, 2007.

Kalivas, P. W., and Volkow, Nora. The Neural Basis of Addiction: A Pathology of Motivation and Choice. *American Journal of Psychiatry* August 2005: 162(8), 1403–1413.

Nestler, Eric J., and Malenka, Robert. The Addicted Brain. *Scientific American*, September 2007. Retrieved from http://www.sciam.com/article.cfm?chanID=sa006&colID=1&articleID=0001E6 32-978A-1019-978A83414B7F0101

U.S. Department of Health and Human Services, National Institute on Drug Abuse. *The Science of Addiction: Drugs, Brains, and Behavior.* NIH Publication No. 07-5605, February 2007.

**Prevention** The best way to prevent **behavioral addictions** such as pathological gambling or **trichotillomania** (compulsively pulling out one's hair) has never been determined. Some of these disorders have no known cause, even though **brain** imaging studies show that they produce increased activity in the mesolimbic area of the brain associated with pleasure and reward. Some may be primary, in that they seem to have arisen independently of another disorder, and others may be secondary, symptomatic of an anxiety or other **mental disorder**. Even if a cause is suspected or established, the origins of behavioral addictions are highly individual and thus cannot be predicted; what might be a causative factor for one person is not for another. These variables make it impossible to establish specific prevention guidelines that apply to everyone, but it is clear that neurobiology is involved at the most basic level and must be considered in prevention strategies.

How to prevent **substance addictions** can be more easily determined, partly because the earlier someone starts using drugs, the greater the likelihood for **addiction**. Statistics show that if children do not drink alcohol, smoke, or use illicit drugs before they are 21, they are almost certain to avoid them as adults or to use them very judiciously. The fact that over 90 percent of people addicted to these substances started using them in their teens makes it clear that young people are exquisitely vulnerable to addiction. Biologically, this is due to the effects of the drugs on the chemistry and structure of developing brains. Psychologically, it

has to do with emotional and social pressures associated with maturing. Using drugs as coping mechanisms derails a teen's ability to learn to deal with life's adversities in an emotionally balanced manner. For these reasons, experts advise that vigorous prevention efforts should begin in elementary school; even though drug **abuse** peaks during teen years, children as young as 10 and 11 are already abusing drugs. Once an addictive relationship with chemicals develops, the course of the disease cannot be reversed; it can only be arrested, and then only with appropriate **treatment**. Unquestionably, the best way to prevent addiction is to avoid all addictive substances at least until adulthood, when the biological risk of addiction lessens substantially and the person has developed the judgment to drink or use responsibly and adhere to the dosage instructions on **prescription drugs**.

For young people, an involved parent is the key to successful prevention. Parents should be alert to the warning signs of drug use or aberrant behaviors and be aware that transitions in an adolescent's life such as changing schools, puberty, and disruptions in family life offer opportunities for them to experiment with drugs. Keeping communications nonconfrontational (especially if the child is under the influence), supportive, and honest can reduce a child's temptation to turn to chemicals. The importance of positive family interaction cannot be overemphasized; one study found that those who have dinner with their family 5 or more times a week are less likely to experiment with alcohol, **cigarettes**, or **marijuana**.

If broken or dysfunctional families cannot sustain a positive home environment, local, state, or federal programs should be instituted at the community level to help provide young people with counseling and a measure of security, companionship, supervision, and recreation to help foster healthy personality development. Comprehensive programs that also offer counseling and support to families could help them attain normal functioning, perhaps for the first time. The psychological benefits this yields could flow through to the children and greatly improve their chances of a drug-free future. Experts are alarmed that many families are already so overburdened by economic, occupational, and social pressures that it is difficult for them to invest the time and effort required to provide stable oversight.

Primary prevention efforts discourage the use of drugs, but such approaches are of little value when the family structure is unable to provide the emotional and psychological support that young people need to withstand the cultural pressures they face at school and in their communities to use drugs. Secondary prevention strategies involve identifying and addressing the underlying sociological or psychological causes of addiction. These issues include poverty, educational opportunities, co-occurring mental disorders, and family discord—all factors related to substance abuse. A tertiary level of prevention consists of attempts to reduce the harmful consequences of drug use and minimize its impact on the user, the family, and society. An example of such harm reduction strategies are programs for alcoholics that stress moderation to help the drinker manage alcohol intake and avoid triggers that lead to destructive drinking patterns.

Another deterrent is educating people about drugs' mode of action and the effects of long-term use or abuse. Schools and local health communities frequently disseminate antidrug information, and national groups such as Mothers Against Drunk Driving have been very influential in spreading awareness about the dangers of alcohol use. Evidence suggests that giving teens factual information is important; if they discover the message was distorted to have greater impact, they are likely to reject it entirely. But drug information is not enough; gaps in the home, school, or community environment—such as inadequate parental supervision, lack of enforcement of school policies, or inaccessibility of community counseling or assistance—should also be addressed. Deterrence measures such as warning labels on cigarettes, tougher DWI (driving while intoxicated) laws, and drug

testing have had a significant impact, but new users coming of age are being introduced to the same drugs, new drugs, or new combinations of drugs every day. To broaden the scope of deterrence messages, the National Institute on Drug Abuse has collected a group of prevention principles based upon recommendations of leading experts in the field that should be considered when designing prevention strategies targeted to youth.

#### **Evidence-Based Principles for Prevention Strategies**

The National Institute on Drug Abuse has reviewed a wide range of prevention literature and research to collect evidence-based principles that should be incorporated into prevention strategies. They are summarized as follows:

- 1. Stress protective factors and reduce risk factors.
- 2. Address all forms of drug abuse, whether the substance is used alone or combined with other drugs.
- 3. Tailor approach to the user's age, gender, ethnicity, and other relevant characteristics.
- 4. Emphasize family bonding and relationships.
- Intervene (as early as preschool if necessary) to address any risk factors and focus on helping students improve age- and grade-appropriate social and academic skills.
- 6. Prevention timed at key transition points, such as a change of schools or neighborhood, can produce beneficial effects even among high-risk families and children.
- 7. Combine 2 or more strategies, such as family-based and school-based programs, for greater effectiveness.
- 8. Programs addressing different populations are most effective if the message is the same across multiple settings—schools, clubs, faith-based organizations.
- 9. Programs should be designed to be long-term, with booster follow-ups so the message does not become diluted.
- 10. Approaches should include assisting teachers with classroom techniques to reinforce positive student behavior.
- 11. Utilize interactive techniques such as peer discussion groups to communicate information and message.

If they are properly trained, physicians and other healthcare professionals such as school nurses and counselors can be nonjudgmental, trustworthy, and knowledgeable sources of information and advice for teens looking for truthful answers about substance abuse and any attendant psychological problems. Unfortunately, few physicians receive much training in these areas, although nursing schools are beginning to teach courses in addiction. A greater awareness in the medical community of how to approach teens at risk and open avenues of communication could have a very positive effect on prevention efforts.

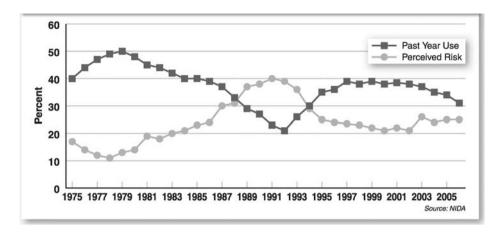
Longstanding laws regulating the sale and use of illegal drugs have not been particularly successful in reducing their demand. Although most drug enforcement efforts are at the local level, the interstate and international nature of drug trafficking has involved the federal government to a greater degree. The Drug Enforcement Administration, which is

responsible for enforcing federal drug laws, has focused primarily on supply and demand, but the seemingly endless supply continues to grow. To have a serious enough impact on **cocaine** and **heroin** production to reduce available quantities, law enforcement agencies would have to seize about 70 percent of the drugs being produced, but their best efforts have resulted in less than a third that amount.

Despite hundreds of billions of dollars spent on interdiction and law enforcement efforts, demand for drugs of abuse is staggeringly high, especially in the United States, Europe, and the Far East. Many addictions experts feel that the key is to reduce that demand, and that one way to do that is to decriminalize all drugs. Criminalization, like **Prohibition**, has created a corrupt underworld drug business that handsomely rewards growers and suppliers. This drug trade also fuels terrorism; the Taliban in Afghanistan is largely funded by this industry, which increased opium production by 57 percent in 2006 over the previous year despite the presence of 35,000 NATO troops in the country whose job, at least in part, is to police drug trade. The figures for 2007 were even worse. Decriminalization would, proponents argue, allow local and national governments to control supply and use the revenues produced for prevention and treatment programs that would dry up demand and eliminate the economic incentives currently driving drug production. Others vigorously dispute this, arguing that decriminalization would be perceived, in essence, as encouraging drug use and lead to an epidemic of addiction—something that many argue has already taken place. Since terrorists attacked the United States on September 11, 2001, there are signs that sentiments are changing. Many are beginning to suggest that if the criminalization of drugs makes drug trafficking so lucrative that it fuels terrorism, and if terrorists are attacking U.S. and European cities, then decriminalization should receive serious consideration.

Experts cite statistics showing that treating addicts for their disease rather than incarcerating them is far more likely to result in their recovery; this not only reduces demand but also rescues an addict whose disease has put others in his or her family or neighborhood at risk. Although few would argue that serious penalties should be imposed on those who sell drugs to minors, many who are frustrated with the failure of interdiction efforts feel resources should be directed toward prevention at the community level through social programs that help reduce demand. Although there is no way to regulate the marketing of illegal drugs, many hope that regulating commercials for legal drugs will remove some of the allure these substances have. Ads produced by liquor, cigarette, and drug companies that extol the joys of alcohol and **nicotine** use and proclaim the virtues of prescription drugs can cause serious harm, critics claim, especially when deliberately aimed at vulnerable young people who are persuaded that the drugs are cool, safe, medically indicated, or, especially, the answer to psychological problems. While there is no question that many adolescents need drugs that treat attention deficit disorders, anxiety, or depression, there is also a perception among young people that drugs offer solutions to problems. Unaware of the drugs' dangers or their mode of action in the body, teens dispense these drugs freely to friends and acquaintances. Worse yet, they combine them with other drugs, sometimes with deadly results. Rather than deceptive ads, experts suggest that sober, informative public messages targeted to this age group might reduce these dangerous practices.

Addictive drugs, both legal and illegal, will always be available. Although interdiction is designed to disrupt supplies and discourage use, it has not been particularly successful. What appears to be more effective in preventing drug use is identifying and reducing the risk factors. Experts also hope that ongoing research to reveal the mysteries of brain chemistry that leave certain individuals more susceptible to addiction will suggest therapies that not only treat addiction but also prevent its development.



The Effect of Perceived Risk on Marijuana Use

#### Statistics

The following drug-use statistics are courtesy of the U.S. Substance Abuse and Mental Health Services Administration (SAMHSA) 2006 surveys of drug use and health. Trends show conclusively that the higher the perceived risk of using drugs, the less likely young people are to indulge in them. Statistics are also shown for the association between mental health issues and substance abuse; addressing mental disorders before they can lead to substance abuse or addiction should be a major focus of prevention efforts. For additional statistics, see Appendix D.

#### Youth Prevention-Related Measures

- Perceived risk is measured by the National Survey on Drug Use and Health as the percentage reporting that there is great risk in the substance use behavior. Among youths aged 12 to 17, there were no changes in the perceived risk of marijuana, cocaine, or heroin between 2005 and 2006. However, between 2002 and 2006, there were increases in the perceived risk of smoking marijuana once a month (from 32.4 to 34.7 percent) and smoking marijuana once or twice a week (from 51.5 to 54.2 percent). However, the percentage of youths who perceived that trying heroin once or twice is a great risk declined from 58.5 percent in 2002 to 57.2 percent in 2006, and those who perceived that using cocaine once a month is a great risk declined from 50.5 to 49 percent. There was also a decrease in the perceived risk of using LSD once or twice a week from 76.1 percent in 2005 to 74.7 percent in 2006.
- The proportion of youths aged 12 to 17 who reported perceiving great risk from smoking one or more packs of cigarettes per day increased from 63.1 percent in 2002 to 68.7 percent in 2006.
- About half (50.1 percent) of youths aged 12 to 17 reported in 2006 that it
  would be "fairly easy" or "very easy" for them to obtain marijuana if they
  wanted some. Around one quarter reported it would be easy to get cocaine

- (25.9 percent). About 1 in 7 (14.4 percent) indicated that heroin would be "fairly" or "very" easily available, and 14 percent reported easy availability for LSD.
- Among youths, the perceived availability decreased between 2002 and 2006 for marijuana (from 55 to 50.1 percent), heroin (from 15.8 to 14.4 percent), and LSD (from 19.4 to 14 percent). However, the percentage reporting that it would be easy to obtain cocaine showed no decline over this period (25 percent in 2002 and 25.9 percent in 2006).
- A majority of youths (90.4 percent) in 2006 reported that their parents would strongly disapprove of their trying marijuana or hashish once or twice. Current marijuana use was much less prevalent among youths who perceived strong parental disapproval for trying marijuana or hashish once or twice than for those who did not (4.6 vs. 26.5 percent).
- In 2006, 11.4 percent of youths reported that they had participated in substance use prevention programs outside of school within the year prior to the survey. Approximately four-fifths (79.4 percent) reported having seen or heard drug or alcohol prevention messages from sources outside of school, lower than in 2005 when the percentage was 81.1 percent. Most (59.8 percent) youths reported in 2006 that they had talked with a parent in the year prior to the survey about the dangers of drug, tobacco, or alcohol use.

#### Mental Health Problems Associated with Substance Abuse

- Serious psychological distress (SPD) in the year prior to the survey was associated with past-year substance dependence or abuse in 2006. Of adults with SPD in 2006, 22.3 percent (5.6 million) were dependent on or abused illicit drugs or alcohol. The rate of adults without SPD was 7.7 percent (15 million).
- Of the 5.6 million adults with both SPD and substance dependence or abuse (i.e., a substance use disorder) in 2006, about half (50.8 percent) received mental health treatment or substance use treatment at a specialty facility; 8.4 percent received both treatment for mental health problems and specialty substance use treatment, 39.6 percent received only treatment for mental health problems, and 2.8 percent received only specialty substance use treatment.
- Having a major depressive episode (MDE) in the year prior to the survey was associated with past-year substance dependence or abuse. Of adults who had MDE in 2006, 24.3 percent were dependent on or abused alcohol or illicit drugs, while among adults without MDE only 8.1 percent were dependent on or abused alcohol or illicit drugs. Persons with MDE were more likely than those without MDE to be dependent on or abuse illicit drugs (9.4 vs. 2.1 percent) and alcohol (19.3 vs. 7 percent).
- In 2006, one third (34.6 percent) of youths with a MDE in the year prior to the survey had used illicit drugs in the year prior to the survey, while the rate of illicit drug use among youths who did not report MDE was 18.2 percent. Similarly, the rates of past-month daily cigarette use and heavy alcohol use were higher for youths with MDE (5.2 and 4.5 percent, respectively) than for youths who did not report MDE (2.5 and 2.2 percent, respectively).

### See also Appendix F.

### Further Reading

Califano, Joseph A., Jr. *High Society: How Substance Abuse Ravages America and What to Do About It.* New York: Perseus Books, 2007.

Engs, Ruth C., ed. Controversies in the Addiction Field. Dubuque, IA: Kendall-Hunt, 1990.

Halpern, John H. Addiction Is a Disease. Psychiatric Times October 2002: 19(10), 54-55.

Hoffman, John, and Froemke, Susan, eds. Addiction: Why Can't They Just Stop? New York: Rodale, 2007.

Home Box Office (HBO). In partnership with the Robert Wood Johnson Foundation, the National Institute on Drug Abuse, and the National Institute on Alcohol Abuse and Alcoholism. Addiction: Why Can't They Just Stop? Documentary. March 2007.

Kaminer, Y., Bukstein, O., and Tarter, R. The Teen Addiction Severity Index: Rationale and Reliability. *The International Journal of the Addictions* 1991: 26, 219–226.

Ketcham, Katherine, and Asbury, William. Beyond the Influence: Understanding and Defeating Alco-holism. New York: Bantam Books, 2000.

Ketcham, Katherine, and Pace, Nicholas A. Teens Under the Influence: The Truth About Kids, Alcohol, and Other Drugs. New York: Ballantine Books, 2003.

Lemanski, Michael. A History of Addiction and Recovery in the United States. Tucson, AZ: See Sharp Press, 2001.

Lewis, D. C. A Disease Model of Addiction. In Miller, N. S., ed., *Principles of Addiction Medicine*. Chevy Chase, MD: American Society on Addiction Medicine, 1993.

Milam, James and Ketcham, Katherine. *Under the Influence: A Guide to the Myths and Realities of Alcoholism*. New York: Bantam Books, 1983.

Miller, Shannon C. Language and Addiction. American Journal of Psychiatry 2006: 163, 2015.

Peele, Stanton. 7 Tools to Beat Addiction. New York: Three Rivers Press, 2004.

Potenza, Marc N. Should Addictive Disorders Include Non-Substance-Related Conditions? Addiction 2006: 101(s1), 142–151.

Schaler, Jeffrey A. Addiction Is a Choice. Psychiatric Times October 2002: 19(10), 54, 62.

U.S. Department of Health and Human Services, National Cancer Institute (NCI), December 2007. Retrieved from http://www.cancer.gov

U.S. Department of Health and Human Services, National Institute of Dental and Craniofacial Research (NIDCR), February 2008. Retrieved from http://www.nidcr.nih.gov

U.S. Department of Health and Human Services, National Institute of Mental Health (NIMH), March 2008. Retrieved from http://www.nimh.nih.gov

U.S. Department of Health and Human Services, National Institute on Alcohol Abuse and Alcoholism (NIAAA), July 2007. Retrieved from http://www.niaaa.nih.gov

U.S. Department of Health and Human Services, National Institute on Drug Abuse (NIDA), June 2007. Retrieved from http://www.nida.gov

**Problem Drinking** Problem drinking is abusive drinking. When problem drinkers consume alcohol, there are negative consequences or a developing pattern of negative consequences: skipping school or being late for work, having academic difficulties, engaging in dangerous behaviors like driving or having unsafe sex while intoxicated, or risking the integrity of personal relationships. Although problem drinking is not, in itself, evidence of **addiction**, it is a dangerous pattern that is a warning sign of potential addiction.

According to the American Psychiatric Association (APA), a key word associated with problem drinking is "recurrence." Even though the problem drinking is not characterized by physical **dependence** or **tolerance**, **withdrawal**, or lack of control, it is strongly associated with a repeating and maladaptive pattern of drinking behavior. The criteria outlined

in APA's *Diagnostic and Statistical Manual of Mental Disorders* (*DSM*) show that a diagnosis of problem drinking can be made if, during a 12-month period:

- Recurrent use of alcohol is causing problems at work, school, or home.
- Recurrent use of alcohol has jeopardized the drinker's health or safety or that of others.
- Recurrent use of alcohol has led to legal problems such as DUI citations or arrest.
- Continued drinking has persisted despite interpersonal problems and aggressive, drinking-related behavior.

#### Cahalan Scale to Assess Problem Drinking

For several decades, the Cahalan Scale has been used to assess whether problem drinking exists. Experiencing 7 or more of these indicates problem drinking, but if any one of these is a severe or very frequent issue, then problem drinking can be diagnosed with fewer than 7 symptoms.

- 1. **Frequent intoxication**: Having 5 or more drinks once a week; 8 or more drinks on one of the two most recent drinking occasions, and twice in the last 2 months; or 12 or more drinks on one of the last two occasions and twice in the last year; or currently becoming intoxicated at least once a week
- Binge drinking: Being intoxicated for 2 days or more on more than one occasion.
- 3. Symptomatic drinking: Drinking to deal with symptoms produced by abusive drinking, such as treating hangovers; having difficulty stopping drinking; having memory problems associated with drinking; gulping drinks for quicker effects; sneaking drinks or pre-loading before a party.
- 4. **Psychological dependence**: Using alcohol to alleviate depression or to dispel anxiety, forget worries, or elevate mood.
- Problems with spouse or relatives: Finding that family members are angry or concerned about the drinking, or relationships have suffered as a result of drinking.
- 6. **Problems with friends or neighbors**: Finding that relationships with friends have suffered, or friends have suggested there is a problem and drinking should be curtailed.
- 7. **Job or school problems**: Missing school or work or being late to school or work; receiving complaints from teachers or supervisors, or other students or co-workers.
- 8. **Legal problems**: Receiving DUI citations, having car accidents, or causing injury to self or others as a result of drinking.
- 9. **Health**: Having negative health consequences as a result of drinking or being advised to cut down on drinking by a medical professional.
- 10. Financial problems
- 11. Belligerence: Having a pattern of aggressive moods or behavior after drinking.


Source: Adapted from Ketcham, 2000.

See also Alcoholism; Binge and Heavy Drinking.

Process Addiction. See Addiction.

**Prohibition** Although the concept of **alcoholism** as a disease had been introduced into U.S. culture by the early 1800s, growing numbers of temperance societies, largely on moral grounds, continued to try to ban the use of alcohol altogether. The Prohibition Act of 1920 was purported to do just that, although many historians believe the law had less to do with controlling alcohol consumption and more to do with legislating morality and behavior as a whole.

In an 1825 sermon in Litchfield, Connecticut, the Reverend Lyman Beecher (1775–1863) became one of the first to speak publicly in support of prohibiting the sale of alcohol in the United States. Although it would be several decades before his wishes became a reality, the next 50 years saw a significant increase in the political influence that temperance groups wielded. One of these, the Women's Christian Temperance Union (WCTU) that was founded in 1874, failed to close liquor establishments despite its persistent efforts. However, once powerful industrialists like Henry Ford and Pierre du Pont joined the cause and formed the



This 1855 illustration depicts the social and moral evils of alcohol. (Library of Congress)

Anti-Saloon League in 1895, it was not long before public drinking establishments were shut down. Still not satisfied, other Americans joined the fight to ban alcohol everywhere, and their efforts, combined with grain restrictions imposed by World War I, served to reduce alcohol manufacture and markedly slowed consumption. In 1914, when Congress was persuaded to enact narcotics control legislation, a public eager for reform demanded that laws be passed to outlaw alcohol consumption as well. The result was the Volstead Act, named after a zealously religious Minnesota congressman named Andrew J. Volstead. Once ratified by the states, the Act that became the law known as Prohibition on January 20, 1920, forbid the sale, manufacture, and transport of intoxicating liquors within the United States.

As some had predicted and many had hoped, Prohibition failed. Not only did people want to be allowed to continue to drink, there was also considerable public resentment over having free will so blatantly restricted. In an effort to resist the new constraints on behavior, many otherwise law-abiding people began to devise creative ways to get around the legislation. Although alcohol use declined at first, demand quickly surged and a criminal element headed by Al Capone and others soon flourished to traffic in bootleg liquor and other contraband. It is ironic that the very legislation enacted out of zealous convictions that "demon alcohol" fueled immorality led instead to an unprecedented and historic culture of violence and corruption.

To meet the public's ongoing demand for alcohol during Prohibition, speakeasies and other secret drinking establishments proliferated, and rural Americans learned to manufacture moonshine in backyard stills. Due to the lack of adequate production standards, many thousands of people were poisoned with bootleg liquor full of toxic additives. Many others were incarcerated for illegal trafficking in liquor, even the homemade variety.

After the Great Depression decimated the American economy, President Franklin Delano Roosevelt, elected in 1932 in part on a promise to end Prohibition, cut the program's funding. The Act was repealed in 1933.



During Prohibition in the 1920s, federal agents destroy an illegal saloon. (National Archives)

#### Fun Facts about the Temperance Movement and Prohibition

- Officials in local towns were so convinced that alcohol was the cause of virtually all crime that, on the eve of Prohibition, some of them sold their jails.
- During the early 1800s, temperance societies offered 2 pledge options: moderation in drinking or total abstinence. After those who pledged total abstinence began writing "T.A." on their pledge cards, they became known as "teetotalers."
- Early temperance writers often insisted that because of their high blood alcohol content, habitual drunkards could spontaneously combust and burn to death from inside.
- A temperance publication wrote of drinking parents who gave birth to small children with a "yen for alcohol so strong that the mere sight of a bottle shaped like a whiskey flask brought them whining for a nip."
- One temperance "scientific authority" implied that inhaling alcohol vapors might lead to defective offspring for at least three generations.
- Because the temperance movement taught that alcohol was a poison, it insisted that school books never mention the contradictory fact that alcohol was commonly prescribed by physicians for medicinal and health purposes.
- Temperance leader Lucius Manlius Sargent tried to get secondary schools, colleges, and universities to eliminate all references to alcoholic beverages in ancient Greek and Latin texts.
- Because the temperance movement taught that drinking alcohol was sinful, it
  was forced to confront the contrary fact that Jesus drank wine. Its solution
  was to insist that Jesus drank grape juice rather than wine.
- During Prohibition, temperance activists hired a scholar to rewrite the Bible by removing all references to alcoholic beverages.
- The Bible's admonition to "use a little wine for thy stomach's sake" caused serious problems for temperance writers, who argued that alcohol was a poison and drinking was a sin. So they insisted that the Bible was actually advising people to rub alcohol on their abdomens.
- Prohibitionists often advocated strong measures against those who did not
  comply with Prohibition. One suggested that the government distribute poisoned alcoholic beverages through bootleggers; he acknowledged that several
  hundred thousand Americans would die as a result, but thought the cost well
  worth the enforcement of Prohibition. Others suggested that those who drank
  should be:
  - hung by the tongue beneath an airplane and flown over the country
  - exiled to concentration camps in the Aleutian Islands
  - · excluded from any and all churches
  - forbidden to marry
  - tortured
  - branded
  - whipped
  - sterilized
  - tattooed
  - placed in bottle-shaped cages in public squares

- forced to swallow 2 ounces of castor oil
- executed (along with the next four generations of their descendants)
- The Women's Christian Temperance Union (WCTU) taught as "scientific fact" that the majority of beer drinkers die from "dropsy," a swelling of body tissues due to fluid retention.
- To deter student drinking, the WCTU suggested that schoolteachers put half of a calf's brain in an empty jar with some alcohol. As the brain turned from pink to gray, students were to be warned that alcohol would do the same to their brains.
- The president of the WCTU, upon learning that government agents had clubbed a suspected bootlegger and then shot down his unarmed wife as she ran to his aid, responded "Well, she was evading the law, wasn't she?"
- Prohibition agents routinely broke the law themselves. They shot innocent people and regularly destroyed citizens' vehicles, homes, businesses, and other valuable property.
- "Bathtub gin" got its name from the fact that alcohol, glycerin, and juniper juice were mixed in bottles or jugs too tall to be filled with water from a sink tap, so they were commonly filled under a bathtub faucet.
- The speakeasy got its name because one had to whisper a code word or name through a slot in a locked door to gain admittance.
- Prohibition led to widespread disrespect for law. New York City alone had about 30,000 speakeasies. Even public leaders flaunted their disregard for the law.
- During Prohibition, some desperate people believed that the undrinkable alcohol in antifreeze could be made safe and drinkable by filtering it through a loaf of bread. The unfortunate victims who drank it were seriously injured or killed as a result.
- In Los Angeles, a jury that had heard a bootlegging case was itself put on trial
  after the jurors drank the evidence. They argued in their defense that they had
  simply been sampling the evidence to determine whether or not it contained
  alcohol, which they decided it did. However, because they consumed the evidence, the defendant charged with bootlegging had to be acquitted.
- National Prohibition not only failed to prevent the consumption of alcohol
  but it also led to the production of dangerously unregulated alcohol, lost potential tax revenues, fostered the development of organized crime, increased
  violence, and triggered massive political corruption.
- Although Prohibition was repealed 7 decades ago, there are still hundreds of dry counties across the United States today.
- Prohibition clearly benefited some people. Notorious bootlegger Al Capone made \$60 million tax free whereas the average industrial worker of the time earned less than a thousand dollars per year.
- By the time Prohibition was repealed, nearly 800 gangsters in the city of Chicago alone had been killed in bootleg-related shootings, and thousands of citizens were killed, blinded, or paralyzed as a result of drinking contaminated bootleg alcohol.
- Prohibitionists didn't give up easily. They tried to enforce Prohibition for as long as 10 years after its repeal.

Source: Adapted from Hanson. D. J. http://www.alcoholinformation.org

**Prometa** Among many new pharmaceuticals developed to treat **addiction** is a formulation called Prometa that, combined with nutritional supplements and therapy, is touted by the manufacturer as remarkably effective in removing **cravings** associated with alcohol, **co-caine**, and **methamphetamine** addiction. Not suitable for addiction to **opiates** or **benzo-diazepines**, Prometa has been used by some criminal justice systems and private **treatment** centers to address methamphetamine **abuse**.

Promising a 60 to 80 percent success rate, the manufacturer has combined 3 drugs to create the product: flumazenil, a benzodiazepine **antagonist**; hydroxyzine, an antihistamine; and gabapentin, a mood stabilizer that helps modulate GABA. Although the 3 drugs have been individually approved by the Food and Drug Administration (FDA) for other purposes, they have not been approved in this formulation for this particular use. The treatment is expensive and must be administered as part of a therapeutic regimen supervised by a physician.

While the formulation is being investigated for efficacy and safety in clinical trials, some therapists have significant reservations about its use. To date, without definitive study results or hard evidence, many are suspicious of its marketing claims and are reluctant to recommend it.

Proof. See Hard Liquor vs. Soft Liquor.

Propoxyphene. See Dextropropoxyphene.

**Pseudoaddiction** A pseudoaddiction is a condition in which a patient in acute pain demands more of a pain-relieving drug. It is not a true **addiction**, and it does not necessarily occur in a patient with a history of any kind of drug addiction. It resembles true addiction in many ways: the patient displays increasing **tolerance** to the substance—known as pseudotolerance—and engages in drug-seeking behavior, sometimes furtively or through dishonest measures. What distinguishes pseudoaddiction from true addiction is the fact that when the source of the pain is removed, the pseudoaddiction disappears as well.

Pseudoaddiction is considered an iatrogenic disorder—one that is caused by the medical establishment; in this case, doctors may not be giving patients who have acute pain sufficient analgesic medications, causing patients excessive discomfort and distress that lead to drug-seeking behavior.

See also Dependence.

**Pseudoephedrine.** See Ephedrine and Pseudoephedrine.

**Psilocybin and Psilocin** Psilocybin and psilocin are the hallucinogenic substances found in certain mushrooms—popularly referred to as magic mushrooms—indigenous to South America and the southwestern United States. These substances are among the tryptamines, which are psychoactive chemicals that can be obtained from other natural sources such as seeds or the skin of Bufo toads. The effects of psilocybin or psilocin on users depend on which variety of mushrooms is harvested, the processes used to extract the drug, and the dosage.

Adolescents and young adults tend to **abuse** this group of tryptamines, whose effects are similar to those of **mescaline** and LSD. Using the hallucinogens primarily at raves and nightclubs, users may develop nausea and drowsiness followed by hallucinations and distorted perceptions. Some experience anxiety and agitation, even panic, and may display

psychotic behavior. Statistics show that nearly 10 percent of high school seniors have used hallucinogens other than LSD at least once, and it is likely that tryptamines are in this group. Although the drugs are not addicting, profound psychological and cognitive dysfunction can result from the use of these powerful psychedelics. Since it is very difficult to distinguish poisonous mushrooms from psilocybin mushrooms, those who use the drug risk lethal toxicity.

A number of Schedule I hallucinogenic compounds in the tryptamine family can be manufactured in the laboratory, including alpha-ethyltryptamine (AET), diethyltryptamine (DET), and dimethyltryptamine (DMT). Some must be injected for their effects to be felt, but a tryptamine hallucinogen known as Foxy-Methoxy (N,N-diisopropyl-5-methoxytryptamine) has recently been found to be an orally active psychedelic currently being abused in the United States.

Street names for psilocybin-containing preparations include Boomers, God's Flesh, Hippieflip, Hombrecitos, Las Mujercitas, Little Smoke, Mexican Mushrooms, Musk, Sacred Mushroom, Silly Putty, and Simple Simon.

### Further Reading

Califano, Joseph A., Jr. *High Society: How Substance Abuse Ravages America and What to Do About It.* New York: Perseus Books, 2007.

Hoffman, John, and Froemke, Susan, eds. Addiction: Why Can't They Just Stop? New York: Rodale, 2007.

Home Box Office (HBO). In partnership with the Robert Wood Johnson Foundation, the National Institute on Drug Abuse, and the National Institute on Alcohol Abuse and Alcoholism. Addiction: Why Can't They Just Stop? Documentary. March 2007.

Ketcham, Katherine, and Pace, Nicholas A. *Teens Under the Influence: The Truth About Kids, Alcohol, and Other Drugs.* New York: Ballantine Books, 2003.

U.S. Department of Health and Human Services, National Institute on Drug Abuse (NIDA), June 2007. Retrieved from http://www.nida.gov

U.S. Department of Health and Human Services, National Institute on Drug Abuse. Research Report Series: Hallucinogens and Dissociative Drugs. NIH Publication No. 01-4209, March 2001.

U.S. Department of Health and Human Services, Substance Abuse and Mental Health Services Administration (SAMHSA), August 2007. Retrieved from http://www.samhsa.gov

U.S. Department of Justice, Drug Enforcement Administration (DEA), March 2008. Retrieved from http://www.usdoj.gov/dea

#### Psychedelics. See Hallucinogens.

Pyromania More often diagnosed in men than in women, pyromania is associated with a fascination with fires: fantasizing about them, watching them burn, setting them, and sometimes participating in fighting them or cleaning up from the devastation they cause. In most cases, a firm diagnosis of pyromania can be made only if the individual actually starts fires. Unlike arson, in which the fires are set for malicious purposes—usually for revenge or to collect insurance proceeds—pyromania arises from an individual's uncontrollable urges to resolve anticipatory excitement and experience a pleasurable discharge of psychological tension. Many claim that "fire-bugs" also experience sexual excitement and possibly orgasm from setting fires or watching fire-related activities, but the American Psychiatric Association does not make this explicit distinction, and many other mental health professionals who treat the disorder believe that sexual arousal is rarely a factor.

Information on treating pyromania is scant, but, like therapies for other **impulse control disorders**, individually tailored programs utilizing appropriate medications to address impulse control combined with cognitive behavioral therapy seem to produce the best results. Since pyromania may be complicated by substance **abuse** or other mental health problems, it is critical that patients are properly assessed for co-occurring disorders if the **treatment** is to be successful.

#### DSM Criteria for Diagnosing Pyromania

The following criteria used for diagnosing pyromania have been adapted from the 4th edition of the American Psychiatric Association's *Diagnostic and Statistical Manual of Mental Disorders (DSM)*.

In pyromania, the person:

- 1. is known to have deliberately set unnecessary fires more than once;
- 2. experiences rising tension or arousal in advance of starting fires or witnessing the consequences of fires;
- 3. is fascinated with and attracted to fire-related events and paraphernalia;
- 4. receives a sense of pleasure or gratification from starting fires or viewing their aftermath;
- 5. is not suffering from another mental disorder that would account for the behavior;
- 6. is not engaging in the activity as an expression of anger, vengeance, criminal intent, or other sociological problem;
- 7. is not suffering from a brain disease;
- 8. is not acting under the influence of addictive substances.

Source: Adapted from American Psychiatric Association, 2000.

### Further Reading

Cohen, Jeffrey, and Fish, Marian. Handbook of School-based Interventions: Resolving Student Problems and Promoting Healthy Educational Environments. New York: Wiley 1993.

Erickson, Carlton K. The Science of Addiction: From Neurobiology to Treatment. New York: Norton, 2007.

Gorski, Terence. Passages Through Recovery: An Action Plan for Preventing Relapse. Center City, MN: Hazelden Foundation, 1997.

Grant, Jon E., and Kim, S. W. Stop Me Because I Can't Stop Myself: Taking Control of Impulsive Behavior. New York: McGraw-Hill, 2003.

Hyman, S. E., and Malenka, R. C. Addiction and the Brain: The Neurobiology of Compulsion and Its Persistence. *Nature Reviews Neuroscience* 2001: 2(10), 695–703.

Rage Addiction. See Intermittent Explosive Disorder.

Rape. See Sexual Addiction.

Rational Recovery. See Alternative Addiction Treatment.

Receptor. See Brain and Addiction.

**Recovery** According to **Nora Volkow** (1956–) of the National Institute on Drug Abuse, true recovery from **addiction** starts when the addict begins to reintegrate into society without the need for drugs. It continues as a life-long process because the struggle to avoid using drugs is ever present even though **craving** will have long since passed. Once addicts have gained a few years of sobriety, they face a special danger: confident that they have beaten their addiction, they let down their guard and experiment with the drug "just this once" to see what will happen. Tragically, most addicts find themselves addicted again.

During the first few weeks of recovery, once the acute phase of **withdrawal** and craving have passed, addicts may experience the euphoria that comes with feeling better than they have for a long time. Inevitably, this is followed by a letdown when they discover that sustaining the good feelings in the face of life's ups and downs is not always possible. This can be a difficult time, especially if they are suffering from **anhedonia**, a substance-induced neurological condition in which their ability to feel pleasure from much of anything except their drugs is blunted. **Treatment** counselors can assure addicts that this is a temporary stage of recovery that occurs while the **brain** is relearning normal responses to stimuli.

Recovery is easier when there are family and social support networks but, even so, many people have several false starts before they can maintain a year or more of sobriety. It is also easier for younger people; the brain must become re-wired for recovery to take place, and young brains, because of their plasticity, adapt to this process more readily.

Once withdrawal has been completed and treatment is geared toward any co-occurring disorders, counseling and therapy can help recovering addicts begin to learn new ways of coping and developing new behavioral patterns. Relapses may occur, and although many feel they are signs of failure, treatment specialists insist relapse is a normal part of recovery that merely reinforces the chronic nature of the disease. It takes time to change the brain, and until that happens, many addicts in recovery must make careful choices about their activities to avoid triggers to use—even happy triggers like vacations, holidays, and family get-togethers.

The term "sobriety" used frequently by addicts and those in the treatment field means more than abstinence from alcohol or drugs. It is a state of mind that former addicts cultivate to bolster their recovery and enrich their lives; it embodies a willingness to grow emotionally and psychologically, to take personal responsibility for managing their disease, and to transform or reject whatever attitudes, behaviors, or relationships helped fuel their addiction in the first place.

### Further Reading

Erickson, Carlton K. The Science of Addiction: From Neurobiology to Treatment. New York: Norton, 2007.

Hoffman, John, and Froemke, Susan, eds. Addiction: Why Can't They Just Stop? New York: Rodale, 2007.
 U.S. Department of Health and Human Services, National Institute on Drug Abuse. The Science of Addiction: Drugs, Brains, and Behavior. NIH Publication No. 07-5605, February 2007.

Relationship Addiction Many people use the term "relationship addiction" or "love addiction" to apply to attachments between 2 or more people that are marked by possessiveness, dependence, extreme jealousy, or other excessive emotions or behaviors. Although the American Psychiatric Association's *Diagnostic and Statistical Manual of Mental Disorders* lists one category—Partner Relational Problems—to which some of these symptoms may apply, they do not represent true addictions. In many cases, depending on their nature and severity, they could be manifestations of several other conditions such as anxiety or personality disorders. As such, they require evaluation by trained clinicians to determine their origin, unravel their dynamics, and develop an appropriate treatment approach.

Some of the patterns of behavior that are frequently labeled "relationship addictions" include **codependency**, control of one partner's activities and behavior by another, and an obsessively romantic interest in someone who is unaware he or she is adored from afar. While young teenagers often indulge in normal romantic fantasies of rock stars or other celebrities, it is only when such behavior becomes destructive and disabling that it is likely to suggest a **mental disorder**.

Reverse Tolerance. See Behavioral Sensitization.

ReVia. See Addiction Medications.

**Reward Deficiency Syndrome** This disorder represents a dysfunction in the chemical cascade that occurs in the normal **brain** to release dopamine and other **neurotransmitters** to produce a sense of pleasure via the reward pathway. Individuals suffering from this disorder are unable to experience the good feelings ordinarily associated with balanced neurotransmitter function. Scientists believe this contributes to substance **abuse** and **behavioral addictions** in some individuals, those who seem to need the added stimulus provided by drugs or are driven to engage in certain activities to boost their dopamine levels.

Scientists suggest this reward deficit can be caused by a number of factors, such as prolonged exposure to stress or, paradoxically, the substances of abuse that were initially used to enhance dopamine's effect. They also suspect it may be caused by a genetic variant affecting dopamine receptors. As with virtually all genetic variants associated with disease, it cannot be determined with certainty that there is a direct cause and effect relationship, only that it is likely that genes play a role in the development of the condition.

See also Anhedonia.

### Further Reading

Erickson, Carlton K. The Science of Addiction: From Neurobiology to Treatment. New York: Norton, 2007.

Hyman, S. E., and Malenka, R. C. Addiction and the Brain: The Neurobiology of Compulsion and Its Persistence. *Nature Reviews Neuroscience* 2001: 2(10), 695–703.

Kalivas, P. W., and Volkow, Nora. The Neural Basis of Addiction: A Pathology of Motivation and Choice. *American Journal of Psychiatry* August 2005: 162(8), 1403–1413.

Nestler, Eric J., and Malenka, Robert. The Addicted Brain. *Scientific American*, September 2007. Retrieved from http://www.sciam.com/article.cfm?chanID=sa006&colID=1&articleID=0001E6 32-978A-1019-978A83414B7F0101

U.S. Department of Health and Human Services, National Institute on Drug Abuse. *The Science of Addiction: Drugs, Brains, and Behavior.* NIH Publication No. 07-5605, February 2007.

Reward Pathway. See Brain and Addiction.

**Ritalin.** *See* Methylphenidate.

Rohypnol. See Flunitrazepam.

Rozerem. See Barbiturates.

**Rush, Benjamin** (1745–1813) Known as the father of American psychiatry, Benjamin Rush was a highly respected and influential physician who was one of the first in his field to characterize **addiction**—specifically, **alcoholism**—as a medical disease rather than a symptom of moral degeneration. In publicizing his beliefs, Rush suggested that it was the inherent properties of alcohol, rather than the drinker's character, that caused addictive behavior. In a time when drunkenness was viewed as a sin, the high regard in which Rush was held helped to transform the public's opinion of addiction.

As one of the signers of the Declaration of Independence and the physician who advised Lewis and Clark on frontier medicine in advance of their historic journey through the American West, Rush was a fierce abolitionist, an advocate of better education for women, and a spokesman for free public educational opportunities. He is known for being far ahead of his time in the **treatment** of mental illness.

One of the most celebrated physicians of the era, Rush was nevertheless brazenly over-confident, and, to the puzzlement of many, insisted on practicing rather primitive medical techniques such as bloodletting, which he believed capable of curing nearly any illness in spite of evidence suggesting otherwise. Nevertheless, the importance of his contributions to society's understanding of addiction and the more compassionate forms of treatment that subsequently emerged cannot be overstated. One biographer refers to his "heroic stature" in substituting kindness for cruelty in the treatment of the mentally ill, and in carefully conducting clinical research that led to the publication of his groundbreaking text on psychiatry, *Medical Inquiries and Observations upon the Diseases of the Mind*.

See also Disease Model of Addiction.

#### Further Reading

Brodsky, Alyn. Benjamin Rush: Patriot and Physician. New York: St. Martin's Press, 2004.



"Safe" Cigarettes. See Nicotine.

Salvinorin A (Sage, Salvia). See Hallucinogens.

Sanorex. See Stimulants.

Sativex. See Medical Marijuana.

Satyriasis. See Hypersexuality.

Secobarbital. See Barbiturates.

Seconal. See Barbiturates.

**Secondhand Smoke** Also known as environmental **tobacco** smoke, passive smoke, or sidestream smoke, secondhand smoke refers to the toxic mix of chemicals given off by burning tobacco products as well as the smoke that is exhaled by smokers. In this mix are carcinogens as well as particulate matter and noxious ingredients such as formaldehyde, cyanide, carbon monoxide, ammonia, and nicotine. Many contribute not only to cancer but also to asthma and other respiratory diseases, allergies, heart disease, and cardiovascular disorders such as stroke. So potent are the chemicals in secondhand smoke that nonsmokers exposed to it on a regular basis have a 25 to 30 percent increased risk of developing heart disease or cancer. In children, secondhand smoke can cause severe forms of these diseases and even, in some cases, sudden infant death.

### Children, Pregnancy, and Secondhand Smoke

 Children exposed to secondhand smoke are at an increased risk for sudden infant death syndrome (SIDS), acute respiratory infections, ear problems, and more severe asthma. Smoking by parents causes respiratory symptoms and slows lung growth in children.

- Children who are exposed to secondhand smoke are inhaling many of the same cancer-causing substances and poisons as smokers. Because their bodies are developing, infants and young children are especially vulnerable to the poisons in secondhand smoke.
- Both babies whose mothers smoke while pregnant and babies who are exposed to secondhand smoke after birth are more likely to die from sudden infant death syndrome (SIDS) than babies who are not exposed to cigarette smoke.
- Babies whose mothers smoke while pregnant or who are exposed to secondhand smoke after birth have weaker lungs than unexposed babies, which increases the risk for many health problems.
- Among infants and children, secondhand smoke causes bronchitis and pneumonia, and increases the risk of ear infections.
- Secondhand smoke exposure can cause children who already have asthma to experience more frequent and severe attacks.

Beginning in the early 1990s, the National Cancer Institute and the Environmental Protection Agency began publishing findings about the dangers of secondhand smoke, and many local, state, and federal regulations were subsequently imposed to restrict smoking in public places to limit the amount of secondhand smoke to which other people can be exposed. Since that time, the U.S. Surgeon General and other federal authorities have not only verified the original studies but have provided compelling new evidence to document how damaging secondhand smoke can be.

See also Cigarettes; Cigars; Nicotine.

#### U.S. Surgeon General's 2006 Report on Secondhand Smoke

In 2006, after years of accumulating evidence about the dangers of secondhand smoke, the U.S. Surgeon General and the U.S. Department of Health and Human Services presented their conclusions about their most recent findings to the nation. The 6 major conclusions are summarized as follows:

- 1. Many millions of Americans, both children and adults, are still exposed to secondhand smoke in their homes and workplaces despite substantial progress in tobacco control.
  - Levels of a chemical called cotinine, a biomarker of secondhand smoke exposure, fell by 70 percent from 1988–1991 to 2001–2002. In national surveys, however, 43 percent of U.S. nonsmokers still have detectable levels of cotinine.
  - Almost 60 percent of U.S. children aged 3–11 years—or almost 22 million children—are exposed to secondhand smoke.
  - Approximately 30 percent of indoor workers in the United States are not covered by smoke-free workplace policies.
- 2. Secondhand smoke exposure causes disease and premature death in children and adults who do not smoke.

- Secondhand smoke contains hundreds of chemicals known to be toxic or carcinogenic, including formaldehyde, benzene, vinyl chloride, arsenic, ammonia, and hydrogen cyanide.
- Secondhand smoke has been designated as a known human carcinogen by the U.S. Environmental Protection Agency, National Toxicology Program, and the International Agency for Research on Cancer (IARC). The National Institute for Occupational Safety and Health has concluded that secondhand smoke is an occupational carcinogen.
- 3. Children exposed to secondhand smoke are at an increased risk for sudden infant death syndrome (SIDS), acute respiratory infections, ear problems, and more severe asthma. Smoking by parents causes respiratory symptoms and slows lung growth in their children.
  - Children who are exposed to secondhand smoke are inhaling many of the same cancer-causing substances and poisons as smokers. Because their bodies are developing, infants and young children are especially vulnerable to the poisons in secondhand smoke.
  - Both babies whose mothers smoke while pregnant and babies who are exposed to secondhand smoke after birth are more likely to die from sudden infant death syndrome (SIDS) than babies who are not exposed to cigarette smoke.
  - Babies whose mothers smoke while pregnant or who are exposed to secondhand smoke after birth have weaker lungs than unexposed babies, which increases the risk for many health problems.
  - Among infants and children, secondhand smoke cause bronchitis and pneumonia, and increases the risk of ear infections.
  - Secondhand smoke exposure can cause children who already have asthma to experience more frequent and severe attacks.
- 4. Exposure of adults to secondhand smoke has immediate adverse effects on the cardiovascular system and causes coronary heart disease and lung cancer.
  - Concentrations of many cancer-causing and toxic chemicals are higher in secondhand smoke than in the smoke inhaled by smokers.
  - Breathing secondhand smoke for even a short time can have immediate
    adverse effects on the cardiovascular system and interferes with the normal
    functioning of the heart, blood, and vascular systems in ways that increase
    the risk of a heart attack.
  - Nonsmokers who are exposed to secondhand smoke at home or at work increase their risk of developing heart disease by 25 to 30 percent.
  - Nonsmokers who are exposed to secondhand smoke at home or at work increase their risk of developing lung cancer by 20 to 30 percent.
- The scientific evidence indicates that there is no risk-free level of exposure to secondhand smoke.
  - Short exposures to secondhand smoke can cause blood platelets to become stickier, damage the lining of blood vessels, decrease coronary flow velocity reserves, and reduce heart rate variability, potentially increasing the risk of a heart attack.
  - Secondhand smoke contains many chemicals that can quickly irritate and damage the lining of the airways. Even brief exposure can result in upper

airway changes in healthy persons and can lead to more frequent and more severe asthma attacks in children who already have asthma.

- 6. Eliminating smoking in indoor spaces fully protects nonsmokers from exposure to secondhand smoke. Separating smokers from nonsmokers, cleaning the air, and ventilating buildings cannot eliminate exposures of nonsmokers to secondhand smoke.
  - Conventional air cleaning systems can remove large particles, but not the smaller particles or the gases found in secondhand smoke.
  - Routine operation of a heating, ventilating, and air conditioning system can distribute secondhand smoke throughout a building.
  - The American Society of Heating, Refrigerating, and Air-Conditioning Engineers (ASHRAE), the preeminent U.S. body on ventilation issues, has concluded that ventilation technology cannot be relied on to control health risks from secondhand smoke exposure.

#### FAQs about Secondhand Smoke

1. What is secondhand smoke (environmental tobacco smoke)?

Secondhand smoke, which is also called environmental tobacco smoke or ETS, is a mixture of sidestream smoke and mainstream smoke. Sidestream smoke is the smoke released from the burning end of a cigarette pipe, cigar, bidi, or kretek or that seeps from the mouthpiece of one of these products. Mainstream smoke is the smoke that is exhaled by the smoker.

Cigarette smoke contains more than 4,000 chemical compounds. Secondhand smoke contains many of the same chemicals that are present in the smoke inhaled by smokers. The National Toxicology Program estimates that at least 250 chemicals in secondhand smoke are known to be toxic or carcinogenic.

People's exposure to secondhand smoke is greater than many realize. People are exposed to secondhand smoke in homes, workplaces, vehicles, and in public areas such as restaurants, bars, bowling alleys, and casinos.

2. Are odors and residue from secondhand smoke harmful?

The odor of tobacco smoke on a smoker's clothing or hair or the stale smoke odor that lingers in vehicles and spaces where people smoke can be extremely unpleasant to nonsmokers. Harmful residues from secondhand smoke may be present in areas where no one is currently smoking. Smokefree rules in homes and vehicles substantially reduce secondhand smoke exposure among children and nonsmoking adults, but do not totally eliminate their exposure.

A study of households with at least one child under 3 years of age found that infants who live in homes with a smoker have higher levels of nicotine in their bodies than infants who do not live with a smoker, even when smoking only occurs outside the home. A possible explanation is that secondhand smoke may enter the house in the air, on dust particles, or on the smoker's breath or clothing. Nicotine levels in household dust, air, and on household

surfaces were higher in smoker's homes, even those who did not smoke inside.

According to the 2006 Surgeon General's Report, *The Health Consequences of Involuntary Exposure to Tobacco Smoke*, children exposed to secondhand smoke are at an increased risk for sudden infant death syndrome (SIDS), acute respiratory infections, middle ear disease, more severe asthma, respiratory symptoms, and slowed lung growth. Exposure of adults to secondhand smoke has immediate adverse effects on the cardiovascular system and causes coronary heart disease and lung cancer.

3. What are key reports and sources of data on the health effects of secondhand smoke?

The scientific evidence on the health risks associated with exposure to secondhand smoke is abundant and clear: exposure to secondhand smoke is associated with an increased risk for lung cancer and heart disease in non-smoking adults, and it increases the risk for sudden infant death syndrome, bronchitis, pneumonia, and other serious respiratory conditions in children.

4. How can people reduce the risks for secondhand smoke exposure?

The best way to reduce risk is to frequent only those areas that are 100 percent smoke-free, including offices, homes, cars and other vehicles, day care centers and schools, businesses, and restaurants.

Someone living with a smoker should ask the smoker to go outside to smoke. This measure will not completely eliminate exposure, but it will significantly reduce it. It will also reduce the risk of adolescents in the home becoming smokers.

5. What can people do if smoke from a neighbor's residence or from a common area enters their homes?

The Surgeon General concluded that the operation of a heating, ventilating, and air-conditioning system can distribute secondhand smoke throughout a building. Secondhand smoke exposure from shared air spaces within a building is of concern, as a significant proportion of the population lives in apartment buildings or condominiums where smoking in another part of the building might increase tobacco smoke exposure for households of nonsmokers. If a workable solution cannot be reached using voluntary strategies, there are common law options for tenants of multifamily units. Information about these options is provided by organizations that include Americans for Nonsmokers' Rights and the Smoke-Free Environments Law Project.

6. How can people rid their homes of smoke odors?

Smoker's homes and houses or apartments in which previous tenants were smokers often retain unpleasant tobacco odors that are difficult to remove. The American Society of Heating, Refrigerating, and Air-Conditioning Engineers (ASHRAE), the preeminent U.S. standard-setting body on ventilation issues, has concluded that ventilation systems cannot remove secondhand smoke from indoor environments. Conventional air cleaning systems can remove large particles in secondhand smoke, but they cannot effectively eliminate smaller particles and gases. Professional cleaning services might help identify sources of odors that remain after thorough cleaning and airing of a residence and the removal of contaminated textiles.

# Further Reading

- Califano, Joseph A., Jr. *High Society: How Substance Abuse Ravages America and What to Do About It.*New York: Perseus Books. 2007.
- Federal Trade Commission. October 2007. Retrieved from http://www.ftc.gov/opa/2007/04/cigaretterpt.shtm
- U.S. Department of Health and Human Services. Nicotine Addiction: A Report of the Surgeon General. Centers for Disease Control and Prevention, Public Health Service, Center for Health Promotion and Education, Office on Smoking and Health, 1988.
- U.S. Department of Health and Human Services. *Targeting Tobacco Use: The Nation's Leading Cause of Death.* Centers for Disease Control and Prevention, 2003.
- U.S. Department of Health and Human Services, *The Health Consequences of Involuntary Exposure to Tobacco Smoke: A Report of the Surgeon General.* Centers for Disease Control and Prevention, National Center for Chronic Disease Prevention and Health Promotion, Office on Smoking and Health, 2006.
- U.S. Department of Health and Human Services. *Results from the 2006 National Survey on Drug Use and Health: National Findings.* Substance Abuse and Mental Health Services Administration (SAMHSA), Office of Applied Studies. DHHS Publication No. SMA 07-4293, 2007.
- U.S. Department of Health and Human Services, Centers for Disease Control and Prevention (CDC), January 2008. Retrieved from http://apps.nccd.cdc.gov/osh\_faq
- U.S. Department of Health and Human Services, Centers for Disease Control and Prevention (CDC), November 2007. Retrieved from http://www.cdc.gov/tobacco
- U.S. Department of Health and Human Services, National Cancer Institute (NCI): http://www.cancer.gov/cancertopics/tobacco
- U.S. Department of Health and Human Services, National Institute on Drug Abuse. *Research Report Series: Tobacco Addiction*. NIH Publication No. 06-4342, July 2006.
- U.S. Environmental Protection Agency. Respiratory Health Effects of Passive Smoking: Lung Cancer and Other Disorders. Washington, DC: U.S. Environmental Protection Agency, 1992.

#### Secular Organizations for Sobriety (SOS). See Alternative Addiction Treatment.

#### **Sedative-Hypnotics.** See Barbiturates.

**Self-Injury, Self-Mutilation** A group of disorders that includes cutting behaviors, self-injury means inflicting deliberate harm on oneself without suicidal intent. It appears to be more common in girls, particularly adolescents or young adults between the ages of 11 and 25. The incidence of this disorder is difficult to ascertain because definitions of what constitutes self-injury vary. Some define the nervous habit of occasionally picking at fingernail cuticles enough to draw blood as symptomatic of a self-injury disorder, while others believe the diagnosis rests on the degree and frequency of harm inflicted and the severity of the emotional factors driving the **impulse** to do it. When limited to serious, repetitive acts of self-injury, statistics suggest that anywhere from 2 to 10 percent of young people in the United States may have engaged in the behavior at least once. Some experts feel that the incidence of this disorder is rising.

Self-injury is not listed as an **impulse control disorder** in the 4th edition of the American Psychiatric Association's *Diagnostic and Statistical Manual (DSM)*. Some experts believe that it should be, because it meets appropriate criteria. The *DSM* discusses it instead as symptomatic of other mental conditions, such as borderline personality disorder, partly because self-injury is not necessarily accompanied by gratification or pleasure. Some people engage in the behavior because it helps them to perceive sensation and feel some emotion; they may have been raised in a repressive environment in which expressing emotions was

strongly discouraged, so they learned to numb themselves to psychological distress. Experiencing the pain of injuring themselves helps them feel alive. Many are uneasy with the act of cutting themselves, but they are able to dissociate enough to carry it out to experience a release from stress, anxiety, and depression. Although self-injurious acts are usually not premeditated, some individuals establish set patterns of the behavior, and anticipating each event provides a measure of calm and relief.

Hurting oneself deliberately, when symptomatic of a self-injury disorder, is a secretive practice, and individuals who engage in it make substantial efforts to conceal from others the scars, burns, or other wounds they inflict. Although cutting behaviors like slicing deeply enough to draw blood from hidden areas of the body—the thighs, abdomen, inner arms—are among the most common activities, they may also take the form of burning the skin with **cigarettes** or matches; picking at the skin until it bleeds; banging one's head on a wall or table; receiving numerous tattoos or piercings; scratching, biting, or stabbing oneself; ingesting poisons or drugs; and breaking one's own bones. Sometimes it is necessary to determine intent to make a diagnosis of self-injury; for example, overdosing on drugs specifically to harm oneself would most likely be defined as a symptom of a self-injury disorder rather than one of a **substance addiction**. On the other hand, since both substance abuse and distorted eating patterns are strongly associated with self-injury, it not clear whether one set of conditions fuels the other or if they emerge independently out of common neurological factors. People who self-injure are more likely to suffer from depression, anxiety, and perhaps even **conduct disorders**.

# Self-Injury Self-Assessment Questionnaire Affirmative answers to even a few of the following questions could indicate that you are suffering from a self-injuring disorder: 1. Are you preoccupied with or obsessed about injuring yourself? $\square$ Yes $\square$ No 2. Have you ever deliberately neglected medical attention for an injury or illness? ☐ Yes ☐ No 3. Do you ever feel like you'll explode if you don't injure yourself? $\square$ Yes $\square$ No 4. Do your friends or family complain about your piercings or tattoos but you continue to get them anyway? ☐ Yes ☐ No 5. Do you suffer from an eating disorder and/or substance abuse? ☐ Yes ☐ No 6. Do you feel that no one can hurt you more than you can hurt yourself? ☐ Yes ☐ No 7. Does the prospect of being prevented from self-injury make you anxious or otherwise uncomfortable? ☐ Yes ☐ No 8. Do you injure yourself out of habit rather than for a particular reason? ☐ Yes ☐ No 9. Do you feel that self-injury helps you get revenge on your parents or others? ☐ Yes ☐ No 10. Do you injure yourself because you believe you deserve it? ☐ Yes ☐ No 11. Does self-injury comfort or soothe you? ☐ Yes ☐ No 12. Are you afraid you are addicted to self-injury? ☐ Yes ☐ No

The causes of self-injury disorders are not clear, but there is a strong correlation between their development and a history of emotional, physical, or sexual abuse. Some experts suggest that the behavior may trigger a release of endorphins, the brain's natural feel-good chemicals that not only relieve emotional stress but also dull the severe psychic pain associated with the more advanced forms of the disease.

Treating self-injury disorders, like any other mental health disorder, relies on a careful diagnosis and a plan to treat co-occurring mental illness or substance addiction. If the person has a history of physical or emotional abuse, counselors should consider the possibility that posttraumatic stress disorder is a contributory factor and plan **treatment** accordingly. Antidepressant medication can be very helpful, especially at first, to reduce the impulsive nature of the behavior until other behavioral strategies can be developed. Harm-reduction strategies along with cognitive behavioral therapy have been shown to be particularly effective. In severe cases, hospitalization may be necessary until treatment **interventions** have reduced the likelihood that the individual is not a danger to him- or herself. Since self-injury disorders are not characterized by suicidal impulses, a person with a self-injury disorder who is suicidal is likely to be suffering from a co-occurring disease like depression.

Self-injury is also known as self-mutilation, self-harm, or nonsuicidal self-injury.

### Further Reading

American Psychiatric Association. *Diagnostic and Statistical Manual of Mental Disorders*, 4th Edition, Text Revision. Washington, DC: American Psychiatric Association, 2000.

Erickson, Carlton K. The Science of Addiction: From Neurobiology to Treatment. New York: Norton, 2007.

Hyman, S. E., and Malenka, R. C. Addiction and the Brain: The Neurobiology of Compulsion and Its Persistence. *Nature Reviews Neuroscience* 2001: 2(10), 695–703.

Kalivas, P. W., and Volkow, Nora. The Neural Basis of Addiction: A Pathology of Motivation and Choice. *American Journal of Psychiatry* August 2005: 162(8), 1403–1413.

Nestler, Eric J., and Malenka, Robert. The Addicted Brain. *Scientific American*, September 2007. Retrieved from http://www.sciam.com/article.cfm?chanID=sa006&colID=1&articleID=0001E6 32-978A-1019-978A83414B7F0101

Potenza, Marc N. Should Addictive Disorders Include Non-Substance-Related Conditions? *Addiction* 2006: 101(s1), 142–151.

Turner, V.J. Secret Scars: Uncovering and Understanding the Addiction of Self-Injury. Center City, MN: Hazelden, 2002.

#### **Self Management and Recovery Training (SMART).** *See* Alternative Addiction Treatment.

Serenity Prayer A prayer that is familiar to alcoholics or other addicts in 12-step programs, the Serenity Prayer is frequently uttered at some point during group meetings. It embodies the acceptance, courage, and hope that are at the heart of 12-step philosophies. Although its origin is believed to lie in medieval Europe, the prayer was adopted by Alcoholics Anonymous (AA) in the 1940s when it was brought to the attention of Bill Wilson (1895–1971), one of the founders of the organization. He and his fellow AA members were struck by the beauty and power they felt it expressed, and the prayer came into general use throughout AA and by many others who appreciate its gentle message. As a symbol of hope and wisdom for addicts, it has often been stitched into decorative wall hangings in many homes. It has also been printed on wallet-sized cards and other materials for frequent reference.

Although the entire prayer is brief, only the first verse is usually recited in **addiction** and **recovery** meetings.

## The Serenity Prayer

God grant me the serenity to accept the things I cannot change, courage to change the things I can, and wisdom to know the difference.

—Amen

Serotonin. See Neurotransmitters.

Sexual Addiction Contrary to a widespread misconception, a sexual addiction is not represented by a heightened or more frequent enjoyment of sex. It is, instead, a condition in which an individual is compelled to engage in certain sexual activities to obtain a dopamine high similar to that provided by other addictive pursuits such as drug use or pathological gambling. It is marked by compulsivity and a preoccupation with sex that borders on an obsession. Sexual activity for such people, rather than being a healthy, self-affirming pleasure, is a momentary way to relieve psychological distress. Although it includes sexual pleasure and sometimes orgasm, these are not what motivate the person to engage in the behavior nor does it result in sustained gratification. In fact, shortly after the sexual activity, the addict is confronted with shame, guilt, and remorse that feed new urges to repeat it, thus triggering a cycle of destructive behavior. As the thrill of the original behavior begins to lose its impact, the addict must seek more frequent and more varied forms of sexual activity to get the same effect, much the way a drug addict must increase his or her intake of the addictive drug to experience the same euphoria.

#### Causes

It has only been in recent decades that research has yielded clues to the nature of sexual addiction and its causes. There is strong evidence that it stems from childhood experiences in which the child or adolescent was sexually abused or treated with hostility and neglect. In these vulnerable people, certain sexual activities may have triggered for them the release of the feel-good chemical dopamine as well as other **neurotransmitters** associated with the brain's reward system. This particular activity may have taught the **brain** at a critical time in a person's life that he or she can relieve distress and derive comfort from those behaviors; thus private fantasies and self-stimulation became a way to deal with negative feelings. Over time, these individuals may have begun to act out fantasies as they discovered they needed new thrills to achieve the same result. For such people, the preoccupation with anticipating and planning the acts, or creating ritualized routines around the acts that are in themselves stimulating, can become more rewarding than the sexual pleasure that accompanies the behavior.

To pursue their addiction and avoid the intimacy they fear, many addicts begin to avoid interpersonal sexual relationships. Some engage in compulsive masturbation to such a degree that they injure themselves; others may increasingly seek anonymous, depersonalized sex with prostitutes; and some may sexually expose themselves, become "peeping

toms," or make obscene telephone calls. Evidence indicates that some sex addicts enter a trancelike state while they act out their fantasies; others indulge in episodic binges of the behavior while refraining entirely during lulls; and some attempt to swear off the behavior entirely in a futile attempt to try to control it. Unlike pathological gambling, with which a co-addiction to alcohol or other drugs is often featured, sexual addictions are rarely accompanied by substance **abuse**.

Some addicts are compelled to commit acts in which they can exert power over others, hurt them, or otherwise victimize them; these types of sexual addictions are thought to develop most frequently in people who were abused during childhood. Others who may have been denied nurturing or affection as children may seek, through sex, to try to replace the love that was withheld by engaging in multiple affairs or compulsive relationships. In some cases, sexual addictions may first emerge in adulthood in response to unusual stress. Many experts believe that although a sexual addiction frequently co-occurs with other **mental disorders** such as obsessive-compulsive or bipolar disorders, it is not caused by them.

Illness and injury to the brain may also play a role in the development of this disorder. Experts have noted that people with certain frontal lobe lesions, dementia, and other neurological conditions have developed compulsive sexual behavior later in life coincident with their brain syndrome. This suggests that **impulse control disorders** may arise from certain changes in brain structure or function and underscores how neurobiology plays such a crucial role in their development.

It is difficult to assess how widespread sexual addictions may be, in part because people suffering from them are reluctant to admit their behavior to others. Statistics suggests that they occur in about 8 percent of males and 3 percent of females, although some believe the incidence among females may be higher. Some have suggested that the opportunities provided by the Internet to indulge in sexually addictive behaviors have introduced susceptible people to material and activity that support the development of this kind of addiction.

### Diagnosis

Although sexual addiction does not appear in the 4th edition of the American Psychiatric Association's *Diagnostic and Statistical Manual of Mental Disorders* (*DSM*), the classic manual addresses other sexual disorders, grouping them into the sexual dysfunctions, **paraphilias**, and gender identity disorders, as well as into a more general category called "sexual disorders not otherwise specified." Sexual dysfunction and gender identity issues are not associated with addiction, but some of the paraphilias, which are sometimes referred to as perversions, might—or might not—be, largely depending on whether the behavior of which they are a component fits the criteria for addiction. The paraphilias are:

- Exhibitionism: the need to expose one's genitals or sexual acts to others, without their consent
- Fetishism: a sexual fixation on nonhuman objects such as shoes or a specific garment
- Frotteurism: the practice of sexually touching others without their consent
- Masochism and sadism: sexual practices that, respectively, inflict pain on oneself or others
- Pedophilia: sexual activities involving with children, including incest and child molestation

- Transvestic fetishism, or transvestitism: cross-dressing among heterosexual males
- Voyeurism: finding sexual pleasure by watching others without their knowledge
- Coprophilia: sexual arousal associated with excrement
- · Bestiality: sexual acts with animals
- Narcolepsy: sexual acts with corpses.

Other sexual practices more frequently associated with sexual addiction include:

- Anonymous sex
- Obscene telephone calls
- Sex restricted to prostitutes
- Compulsive relationships
- Multiple affairs
- Compulsive masturbation
- Rape
- · Sexual harassment
- Compulsive computer use of a sexual nature
- Obsession with pornography

#### Diagnostic Criteria

Most mental health professionals suggest that a sexual addiction can be diagnosed if the behavior meets the following criteria:

- It is compulsive, causing the person to engage in the behavior more and more frequently or for a longer period than intended.
- It preoccupies the person to the extent that it interferes with work, family, and interpersonal relationships.
- It is used to reduce stress and may be used to replace or avoid personal sexual interactions.
- The person invests excessive amounts of time in obtaining sex, engaging in sex, or recovering from sexual encounters.
- The behavior is associated with secrecy, shame, and, sometimes, abuse of others.
- The person experiences discomfort or psychological distress if he or she is prevented from engaging in the behavior.
- The person continues the activity despite negative consequences.
- The person develops tolerance: he or she must engage in the behavior more frequently or boost its intensity to achieve the same effect.
- The person repeatedly fails to resist impulses to engage in the behavior.

### Consequences

The consequences of sexual addiction vary and are based largely on the nature and extent of the behavior in question. Legal repercussions can be severe if the acts are illicit or cause harm to others. Other consequences can be financial, as when someone obsessed with anonymous phone or Internet sex incurs excessive charges on phone bills or credit cards, or hires

	Sexual Addiction Self-Assessment Questionnaire
	llowing questions can help you determine if you are suffering from a sexual on. Answering 2 or more questions with a "yes" might be cause for concern.
1.	Are you hiding your sexual activities from others or are you anxious that others might learn about your secret sex life? $\square$ Yes $\square$ No
2.	Have you ever engaged in a sexual act with someone you would not normally have sex with? $\square$ Yes $\square$ No
3.	Are you finding that your sexual fantasies or behaviors interfere with or replace other relationships, both sexual and nonsexual? $\square$ Yes $\square$ No
	Do you have uncontrollable sexual thoughts, urges, or behaviors that you cannot restrain? $\square$ Yes $\square$ No
	Do you find yourself pursuing ways to have anonymous sex, such as with strangers or prostitutes? $\square$ Yes $\square$ No
	Would you rather have sexual experiences alone or without having to interact with your partner? $\square$ Yes $\square$ No
	Do you repeatedly form destructive relationships with others? $\square$ Yes $\square$ No
	Do you have to engage in sexual activity more often, or with greater variety, to achieve the same level of stimulation and euphoria? $\square$ Yes $\square$ No
9.	Have your sexual practices ever gotten you into legal, academic, or occupational difficulties? $\square$ Yes $\square$ No
10.	Have you risked your health or that of others to engage in sex? $\square$ Yes $\square$ No
11.	Do you find yourself spending increasing amounts of time and energy thinking about sex, engaging in sex, or recovering from sexual experiences? ☐ Yes ☐ No
12.	Are you anxious, depressed, or suicidal, especially in regard to your sexual activities? $\square$ Yes $\square$ No
13.	Have parents, siblings, partners, or friends complained that you neglect your responsibilities or relationships (because of your sexual behavior)? $\square$ Yes $\square$ No

prostitutes for anonymous sex. Physical health is at risk as fatigue and stress take their toll or the likelihood of contracting a sexually transmitted disease rises. Social interactions and relationships break down as addicts devote more time and energy to their addiction and increasingly avoid friends. The most frequent consequences accrue in emotional terms both to the addict and to those around him or her who must grapple with the guilt, anxiety, and betrayal of trust that the addiction brings. Many sex addicts in despair over the harm their addiction causes themselves and others become severely depressed, even suicidal, as marriages unravel, children suffer from family discord, and work or school responsibilities are neglected.

#### Treatment

Like other addictions, sexual addiction is likely to co-occur with one or more disorders that must be assessed and treated at the same time. Most experts feel that sexual disorders arise from specific causes, such as abuse or neglect, which make them more difficult to

treat than certain other addictions. Because most sex addicts have serious issues with intimacy, many experts believe that one of several **12-step programs** treating these problems would be particularly valuable in helping to encourage interaction and sharing with others. Private counseling is also recommended, and it has been shown that cognitive behavioral therapy and medication can be particularly effective in helping the addict manage the inappropriate behaviors associated with the addiction.

Sex addiction deeply affects the addict's partner and children in profound ways that must also be addressed. If the relationship and family unit are to recover, family counseling or family-oriented 12-step programs can be very helpful, and some programs focus on couples therapy. The longer the disorder persists, the more resistant it becomes to **treatment**; thus adolescents and young adults who display early symptoms of sexual addiction should be assessed and treated as soon as possible.

### Further Reading

American Psychiatric Association. *Diagnostic and Statistical Manual of Mental Disorders*, 4th Edition, Text Revision. Washington, DC: American Psychiatric Association, 2000.

Carnes, Patrick, and Adams, Kenneth, eds. Clinical Management of Sex Addiction. New York: Brunner-Routledge, 2002.

Erickson, Carlton K. The Science of Addiction: From Neurobiology to Treatment. New York: Norton, 2007.

Grant, Jon E., and Kim, S. W. Stop Me Because I Can't Stop Myself: Taking Control of Impulsive Behavior. New York: McGraw-Hill, 2003.

Hyman, S. E., and Malenka, R. C. Addiction and the Brain: The Neurobiology of Compulsion and Its Persistence. *Nature Reviews Neuroscience* 2001: 2(10), 695–703.

Peele, Stanton. 7 Tools to Beat Addiction. New York: Three Rivers Press, 2004.

Potenza, Marc N. Should Addictive Disorders Include Non-Substance-Related Conditions? Addiction 2006: 101(s1), 142–151.

White, William. A Disease Concept for the 21st Century. *AddictionInfo.com*. <June 2007. Retrieved from http://www.addictioninfo.org/articles/1051/1/A-Disease-Concept-for-the-21st-Century/Page1.html

Sexual Compulsives Anonymous Modeled on the 12-step program developed by Alcoholics Anonymous (AA), Sexual Compulsives Anonymous (SCA) is comprised of a group of people who meet to share their strength, hope, and experiences in combating sexual addictions. They define the disorder in 3 dimensions: physical, involving sexual behavior that puts themselves or others in jeopardy; emotional, experiencing the highs and subsequent lows the behavior causes; and spiritual, becoming removed or disconnected from healthy interactions and relationships with others. Meetings are held all over the United States and around the world.

Like AA, SCA is a free, self-supporting organization open to anyone who suffers from sexual **compulsions** over which they are powerless. In addition to a series of 20 questions that the organization poses to help potential members determine if they have a problem, the organization identifies 14 characteristics that members are likely to share:

- 1. Using fantasy and compulsive masturbation as adolescents to avoid or control feelings.
- 2. Displaying a pattern of using sex to escape feelings like anxiety and anger.
- 3. Becoming obsessed with romantic attachments to the point of neglecting other aspects of life.

- 4. Seeking oblivion in compulsive sexual activity.
- 5. Needing sex to bolster poor self-esteem.
- 6. Feeling increasingly empty despite engaging in sexual activities to inject excitement into their lives.
- 7. Compartmentalizing sex instead of incorporating it into a healthy life.
- 8. Having an increased inability to distinguish between love and sex.
- 9. Attempting to absorb some of the attributes or magic of others by having sex with them.
- 10. Being attracted to unattainable people or people who might be abusive.
- 11. Compulsively seeking relationships to feel fulfilled and to avoid abandonment.
- 12. Developing numerous dependent relationships in desperate attempts to find intimacy with others.
- 13. Being unfulfilled and unsatisfied, constantly seeking love with others.
- 14. Becoming increasingly isolated from others.

Other 12-step groups dedicated to helping people with sexual addiction include Sex Addicts Anonymous, Sex and Love Addicts Anonymous, Sexaholics Anonymous, and Sexual Recovery Anonymous.

Source: Sexual Compulsives Anonymous. http://www.sca-recovery.org

# Further Reading

Carnes, Patrick. *Out of the Shadows: Understanding Sexual Addiction*, 3rd Edition. Center City, MN: Hazelden Educational Materials, 2001.

**Shisha** A flavored **tobacco** mixture that is burned in a **hookah**, or water pipe, shisha is sweetened with honey, molasses, fruit, and other ingredients. Although smoking shisha is a relatively new phenomenon in the United States and health data on American users is not yet available, the known risks of smoking tobacco—in terms of cancer and other coronary and respiratory problems—apply to shisha. Some users believe that smoking the mixture through a hookah pipe reduces or removes the toxic compounds, but this has not been shown to be the case. Like other delivery methods, smoking tobacco through a hookah allows many of the harmful ingredients to pass to the smoker.

Most of the shisha smoked in the United States is imported from the Middle East in pre-packaged units that are distributed by U.S. companies. However, many U.S. firms are now manufacturing their own tobacco products suitable for smoking in a water pipe to meet the growing demand emerging from hookah cafes springing up in urban areas and university towns. Introduced primarily by Arab-Americans, shisha use is rapidly spreading among other groups in the United States, particularly among high school and college students of all ethnic backgrounds. Some users apply the term "shisha" to the water pipe in which the substance is smoked.

### Effects of Smoking Shisha

A hookah pipe is used to smoke a tobacco mixture called shisha, which contains tobacco and flavorings such as fruit pulp, molasses, and honey. The hookah pipe uses coals to heat the shisha, and the smoke that is created passes through tubes and water so it is cooled before it is inhaled.

When smoking shisha, a person not only inhales tobacco smoke but also inhales smoke from the burning flavorings. According to the American Cancer Society, several types of cancer, as well as other negative health effects, have been linked to smoking a hookah pipe. Passing the smoke through water may remove some compounds, but research shows that many toxins remain in the water-filtered smoke. These include nicotine, which is the highly addictive compound in tobacco smoke. Consequently, hookah users suffer the same effects of nicotine use (e.g., increases in blood pressure and heart rate and changes in dopamine production in the brain) that occur in cigarette smokers.

# Further Reading

U.S. Department of Health and Human Services, Centers for Disease Control and Prevention (CDC), November 2007. Retrieved from http://www.cdc.gov/tobacco

**Shopping Addiction.** *See* Compulsive Shopping or Spending.

Sidestream Smoke. See Secondhand Smoke.

**Silkworth, William D.** (1873–1951) Known affectionately within Alcoholics Anonymous (AA) as "the little doctor who loved drunks," William D. Silkworth was the neurologist treating **Bill Wilson** (1895–1971), the founder of AA, at Charles B. Towns Hospital for alcoholism rehabilitation when Wilson had a spiritual revelation in the early 1930s that set him on the path toward recovery. Skeptical that the religious event may have been nothing more than a hallucination associated with the DTs, Wilson discussed it with Silkworth, one of the few professionals who held the belief, unorthodox at the time, that **alcoholism** was a disease. He affirmed Wilson's spiritual experience to be valid and advised him to seize it as a crucial tool in combating his disease.

With a widespread misunderstanding of alcoholism in the public mind that caused many to view it as a symptom of moral decay, Silkworth was a pioneer. He believed that alcoholism had an allergic component that affected the metabolism of some people and not others—which explained why some people became alcoholics and others did not—and an obsessive component that compelled allergic people to drink. Having treated over 50,000 alcoholics, he is quoted as having said that alcoholism was "an obsession of the mind that condemns one to drink and an allergy of the body that condemns one to die."

As Wilson began to recover, Silkworth displayed immense courage by allowing Wilson to meet with other alcoholics at the hospital to spread his message of spiritual conversion as the route to sobriety. Risking disapproval and ridicule at the hands of his peers in the medical profession, he openly espoused his view of **addiction** as disease rather than vice. When Wilson failed to produce significant results in his work at Towns, the doctor suggested that Wilson begin to concentrate on the medical aspects of alcoholism instead. His belief was that if an alcoholic were told by another alcoholic that he had a serious illness, he might view his ability to recover differently. From this deceptively simple approach to outreach, the fundamental principles of AA were born.

A man of diminutive stature, Silkworth was beloved by alcoholics for his compassion and the gentleness with which he treated them. When Wilson joined forces with **Bob Smith** (1879–1950) to form AA a few months after his own release from the hospital, Silkworth gave them critical assistance by helping to raise money and by writing some of

the front matter to *Alcoholics Anonymous (The Big Book)*, which lent a high degree of credibility to the publication and to the organization. According to Bill Wilson, "Without Silky's help, we never would have got going—or kept going!"

When asked why he "loved drunks," Silkworth is reported to have said, "It's a gift."

# Further Reading

Alcoholics Anonymous. *Alcoholics Anonymous (The Big Book)*, 3rd Edition. New York: Alcoholics Anonymous World Services, 1976.

Cheever, Susan. My Name Is Bill. Bill Wilson: His Life and the Creation of Alcoholics Anonymous. New York: Simon & Schuster, 2004.

**Smith, Robert Holbrook ("Dr. Bob") (1879–1950)** A physician from Akron, Ohio, "Dr. Bob" cofounded **Alcoholics Anonymous** (AA) with **Bill Wilson** (1895–1971) in 1935. A surgeon who had suffered for years with **alcoholism**, Smith learned to drink in medical school at Dartmouth and discovered early in his drinking career that he could treat his morning jitters from the previous night with alcohol. His partying ways and bouts of **intoxication** nearly prevented him from graduating from medical school, but he managed to finish and start his own practice.

As Smith moved through young adulthood and his drinking worsened, he developed two phobias that further fueled his compulsive behavior: a fear of not sleeping and a fear



"Dr. Bob" Smith. (Courtesy of The Stepping Stones Foundation)

of running out of alcohol. He drank heavily in the evenings so he could sleep, took sedatives in the mornings to control his **withdrawal** symptoms, and by early afternoon began lining up that evening's supply of liquor. At one time, his concerned father brought him back to his childhood home in Vermont for a period of drying out. He returned to Ohio after several months and stayed sober until **Prohibition** was enacted into law in 1920. Smith viewed Prohibition as an excuse to resume drinking, reasoning that the difficulty of obtaining alcohol would serve as a built-in safeguard against drinking too much, forcing him to be moderate. As it turned out, Prohibition allowed physicians to obtain unlimited supplies of alcohol, so it was a relatively short time before Smith was drinking heavily again. According to his own accounts, he found a wide range of secret places in which to hide his liquor supply from his wife, including the coal bin, over cellar beams, in fur-lined gloves, even in cracks in his basement floor, and he had a standing agreement with his bootlegger to hide the alcohol deliveries in the back steps to his house.

As his drinking worsened, Smith's medical practice suffered as he disappeared for days in patterns of bingeing and **recovery**. Although he had previously sought help from various sources, it was not until he joined the evangelical Oxford Group that he began to have hope that he might be able to quit. He envied the evident health and emotional well-being of the group members, which they attributed to spirituality, so he was receptive when another Oxford Group member named Bill Wilson who was visiting Akron and struggling with his own alcohol **cravings** asked to meet with him.

Talking for hours, the two men formed an immediate bond, marveling over their discovery that discussing their feelings with each other, another alcoholic who truly understood what the other had endured, could be healing. Although Smith relapsed briefly not long after their meeting, he took his last drink in June of 1935, the month and year that he and Wilson founded AA. In the meantime, they worked with numerous alcoholics to help restore them to sobriety, and by 1939, AA had produced its famous 12 steps to recovery.

Called the "Prince of Twelfth Steppers" by Bill Wilson because of the thousands of alcoholics the physician had helped, Smith remained abstinent for the rest of his life. He succumbed to prostate cancer in 1950.

#### Further Reading

Alcoholics Anonymous. *Alcoholics Anonymous (The Big Book)*, 3rd Edition. New York: Alcoholics Anonymous World Services, 1976.

Cheever, Susan. My Name Is Bill. Bill Wilson: His Life and the Creation of Alcoholics Anonymous. New York: Simon & Schuster, 2004.

Smith, Bob, and Smith, Sue. Children of the Healer: The Story of Dr. Bob's Kids. Center City, MN: Hazelden Foundation, 1993.

**Smokeless Tobacco** Smokeless **tobacco** generally encompasses chewing tobacco and moist or dry snuff, but it can also refer to **nicotine** replacement products in the form of lozenges

#### **Advertising Smokeless Tobacco**

Major U.S. smokeless tobacco manufacturers spent \$250.8 million on smokeless tobacco advertising and promotion in 2005. The smokeless tobacco industry spent \$15.75 million on sports and sporting events in 2005.

or gum. Although nicotine is the addictive ingredient in these substances, many, like conventional **cigarettes** as well as flavored Asian cigarettes such as **bidis and kreteks**, contain a high degree of carcinogenic ingredients and other dangerous compounds. Among these are tobacco-specific nitrosamines (TSNAs); snuff, in particular, contains very high levels. Despite a widespread belief that smokeless tobacco is a safe substitute for smoking, it is extremely harmful and produces a wide variety of cancers—particularly oral cancers—and other diseases.

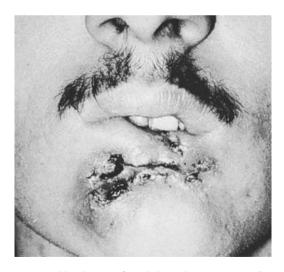
Chewing tobacco is most often available as a loose leaf or in a plug or twist form. Snuff is tobacco that has been ground and is usually sold in tins or tea bag-like pouches called sachets. Dry snuff can be sniffed through the nose or, like moist snuff (also known as dip), placed in the cheek where the nicotine is absorbed through mucosal tissues. The material that remains after the nicotine has been extracted mixes with saliva and can be swallowed or spit out, giving the name to spit tobacco.

In addition to familiar American brands of chewing tobacco and moist snuff, a wide variety of smokeless tobacco products are produced worldwide, especially in Southeast Asia. One popular example is **ghutka**, or betel quid.

Aside from its addictive potential, smokeless tobacco poses significant health risks. It contains at least 25 carcinogenic agents that cause precancerous conditions such as leukoplakia, white skin lesions in the mouth, and erythroplakia, red spots that are likely to become cancerous. Recession of the gums is also common in those who use smokeless tobacco.

According to the U.S. Department of Health and Human Services' Centers for Disease Control and Prevention (CDC) and the Substance Abuse and Mental Health Services Administration (SAMHSA)\*:

 Current use of smokeless tobacco decreased from 8.1 percent in 2005 to 3.2 percent in 2006 among American Indians or Alaska Natives aged 12 to 17. In the same age group, past-month use of smokeless tobacco among blacks increased from 0.1 to 0.5 percent.



A fatal case of oral cancer caused by the use of smokeless tobacco. (National Cancer Institute and National Institute of Dental Research [now the National Institute of Dental and Craniofacial Research])

<sup>\*</sup>For more statistics, see Appendix D.

- Smokeless tobacco use in the United States is higher among young white males; American Indians/Alaska Natives; people living in southern and north central states; and people who are employed in blue collar occupations, service/laborer jobs, or who are unemployed.
- Nationally, an estimated 3 percent of adults are current smokeless tobacco users. Smokeless tobacco use is much higher among men (6 percent) than women (0.4 percent).
- In the United States, 9 percent of American Indian/Alaska Natives, 4 percent of whites, 2 percent of African Americans, 1 percent of Hispanics, and 0.6 percent of Asian-American adults are current smokeless tobacco users.
- An estimated 8 percent of high school students are current smokeless tobacco users. Smokeless tobacco is more common among males (13.6 percent) than female high school students (2.2 percent). Estimates by race/ethnicity are 10.2 percent for white, 5.1 percent for Hispanic, and 1.7 percent for African-American high school students.
- An estimated 3 percent of middle school students are current smokeless tobacco users. Smokeless tobacco is more common among male (4 percent) than female (2 percent) middle school students. Estimates by race/ethnicity are 3 percent for white, 1 percent for Asian, 2 percent for African-American, and 4 percent for Hispanic middle school students.

#### FAQs about Smokeless Tobacco

1. What is smokeless tobacco?

There are 2 principal types of smokeless tobacco—snuff and chewing tobacco. Snuff, a finely ground or shredded tobacco, is packaged dry, moist, or in sachets. Chewing tobacco is available in loose leaf, plug (plug-firm and plug-moist), or twist forms, with the user putting a wad (or dip) of tobacco inside the cheek. Smokeless tobacco is sometimes called spit or spitting tobacco because people spit out the tobacco juices and saliva that build up in the mouth. They may also swallow it. Dry snuff is usually sniffed while moist snuff is placed between the cheek and gum.

2. What harmful chemicals are found in smokeless tobacco?

The most harmful chemicals in smokeless tobacco are the tobacco-specific carcinogenic nitrosamines (TSNAs). They are formed during the growing, curing, fermenting, and aging of tobacco. TSNAs have been detected in some smokeless tobacco products at levels many times higher than the nitrosamines that are allowed in foods, such as bacon and beer. Other cancercausing substances in smokeless tobacco include N-nitrosamino acids, volatile N-nitrosamines, benzo(a)pyrene, volatile aldehydes, formaldehyde, acetaldehyde, crotonaldehyde, hydrazine, arsenic, nickel, cadmium, benzopyrene, and polonium-210.

All tobacco, including smokeless tobacco, contains nicotine, which is addictive. The amount of nicotine absorbed from smokeless tobacco is 3 to 4 times the amount delivered by a cigarette. Nicotine is absorbed more slowly

from smokeless tobacco than from cigarettes, but more nicotine is absorbed and the nicotine stays in the bloodstream for a longer time.

3. What cancers are caused by or associated with smokeless tobacco use?

Smokeless tobacco users increase their risk for cancer of the lip, tongue, cheeks, gums, and the floor and roof of the mouth. People who use oral snuff for a long time have a much greater risk for cancer of the cheek and gum than people who do not use smokeless tobacco.

- 4 What are some of the other ways smokeless tobacco can harm users' health? Some of the other effects of smokeless tobacco use include addiction to nicotine, oral leukoplakia (white mouth lesions that can become cancerous), gum disease, and gum recession (when the gum pulls away from the teeth).
- 5. Is smokeless tobacco a good substitute for cigarettes?

In 1986, the Surgeon General concluded that the use of smokeless tobacco "is not a safe substitute for smoking cigarettes. It can cause cancer and a number of noncancerous conditions and can lead to nicotine addiction and dependence." Since 1991, the National Cancer Institute (NCI), part of the National Institutes of Health, has officially recommended that the public avoid and discontinue the use of all tobacco products, including smokeless tobacco. NCI also recognizes that nitrosamines, found in tobacco products, are not safe at any level.

6. What about using smokeless tobacco to quit cigarettes?

Because all tobacco use causes disease and addiction, NCI recommends that tobacco use be avoided and discontinued. Several nontobacco methods have been shown to be effective for quitting cigarettes. These methods include pharmacotherapies such as nicotine replacement therapy and bupropion, individual and group counseling, and telephone quitlines.

7. Who uses smokeless tobacco?

In the United States, the 2000 National Household Survey on Drug Abuse, which was conducted by the Substance Abuse and Mental Health Services Administration, reported the following statistics:

- An estimated 7.6 million Americans aged 12 and older (3.4 percent) had used smokeless tobacco in the past month.
- Smokeless tobacco use was most common among young adults ages 18 to 25.
- Men were over 10 times more likely than women to report using smokeless tobacco (6.5 percent of men age 12 and older compared with 0.5 percent of women).
- People in many other countries and regions, including India, parts of Africa, and some Central Asian countries, have a long history of using smokeless tobacco products.

Source: National Cancer Institute. http://www.cancer.gov

# Further Reading

Califano, Joseph A., Jr. *High Society: How Substance Abuse Ravages America and What to Do About It.* New York: Perseus Books, 2007. Federal Trade Commission. October 2007. Retrieved from http://www.ftc.gov/opa/2007/04/cigaretterpt.shtm

- U.S. Department of Health and Human Services. Nicotine Addiction: A Report of the Surgeon General. Centers for Disease Control and Prevention, Public Health Service, Center for Health Promotion and Education, Office on Smoking and Health, 1988.
- U.S. Department of Health and Human Services. *Targeting Tobacco Use: The Nation's Leading Cause of Death*. Centers for Disease Control and Prevention, 2003.
- U.S. Department of Health and Human Services. Results from the 2006 National Survey on Drug Use and Health: National Findings. Substance Abuse and Mental Health Services Administration (SAMHSA), Office of Applied Studies. DHHS Publication No. SMA 07-4293, 2007.
- U.S. Department of Health and Human Services. The Health Consequences of Smoking: A Report of the Surgeon General. Centers for Disease Control and Prevention, National Center for Chronic Disease Prevention and Health Promotion, Office on Smoking and Health, 2004.
- U.S. Department of Health and Human Services, Centers for Disease Control and Prevention (CDC), January 2008. Retrieved from http://apps.nccd.cdc.gov/osh\_faq
- U.S. Department of Health and Human Services, Centers for Disease Control and Prevention (CDC), November 2007. Retrieved from http://www.cdc.gov/tobacco
- U.S. Department of Health and Human Services, National Cancer Institute (NCI), December 2007. Retrieved from http://www.cancer.gov
- U.S. Department of Health and Human Services, National Institute on Drug Abuse. Research Report Series: Tobacco Addiction. NIH Publication No. 06-4342, July 2006.

Snuff. See Smokeless Tobacco.

**Snus** A form of **smokeless tobacco**, snus is a type of snuff produced in Sweden. Unlike American moist snuff that is fire-cured, snus is steam-cured and therefore reportedly less carcinogenic than other products such as Indian **ghutka** or American chewing **tobacco**. Statistics show that Swedish men, who use snus in greater numbers than Swedish women, have lower rates of tobacco-related morbidity and mortality than both their female counterparts and Europeans of either gender who use other brands of snuff.

Although **nicotine** and other compounds in snus are not risk-free, many experts feel that the evidence showing they are less harmful than other tobacco products makes them attractive to many, a trend on which U.S. tobacco companies intend to capitalize; in 2006, Reynolds Tobacco announced it would market a brand of Camel snus in the United States.

**Sobriety.** See Recovery.

**Social Phobia.** *See* Anxiety Disorders.

**Soma.** See Meprobamate.

Sonata. See Barbiturates.

**Spending Addiction.** *See* Compulsive Shopping or Spending.

**Spit Tobacco.** *See* Smokeless Tobacco.

Stadol NS. See Butorphanol.

Statistics. See Appendix D.

Steroids. See Anabolic Steroids.

Stimulants By boosting levels of glutamate, the excitatory neurotransmitter of the brain, stimulants—also known as uppers or speed—tend to increase energy and alertness, elevate mood, and suppress appetite. They raise blood pressure, heart rate, and respiration; in high doses, they can cause heart arrhythmias and seizures. Common stimulants include amphetamines, anorectic drugs (appetite suppressants), caffeine, cocaine and crack, dextroamphetamine, khat, methamphetamine, methcathinone, methylphenidate, and nicotine.

Powerfully active in the dopamine reward pathway, stimulants can be highly addictive depending on the innate addictive potential of the individual drug and the method of administration. Smoked, snorted, or injected stimulants produce an intense high known as a "rush" or "flash" and tend to keep users coming back as **tolerance** quickly builds. Usage often occurs in spurts of bingeing that can continue for days until delirium, psychotic behavior, or lack of a drug supply forces the user to crash, a **withdrawal** period of deep depression, anxiety, **craving**, and extreme exhaustion. So great is the euphoric burst from smoked, snorted, or injected stimulants like crack cocaine that the user ignores the tremors, dizziness, chest pains, vomiting, paranoia, agitation, panic, and aggression that can accompany binges. If stimulants are combined with antidepressants or cold medications containing decongestants, the user may have a life-threatening reaction to the compound effect of the drugs.

Subject to the **Controlled Substances Act** regulatory schedules, stimulants may be legitimately prescribed and used under medical supervision for conditions like obesity or attention-deficit activity disorder, for which Ritalin is a frequent **treatment**; when used for this purpose and in the dosage prescribed, Ritalin is not associated with **addiction**. Several new drugs to combat obesity have been developed to replace the amphetamines that were once used for this purpose. Like other Schedule III and IV drugs with amphetamine-like effects, these are subject to **abuse** and are often distributed through illicit markets. They include benzphetamine (Didrex), diethylpropion (Tenuate, Tepanil), mazindol (Sanorex, Mazanor), phendimetrazine (Bontril, Prelu-27), and phentermine (Lonamin, Fastin, Adipex).

Although there is no specific medication indicated for the treatment of stimulant addiction, once the user has ceased using the drugs, antidepressants may be used to help manage the depression that is often the result of stimulant withdrawal. Another approach is to reduce the stimulant gradually while behavioral therapy is used to help users avoid relapse triggers and develop new lifestyle habits.

See also Drug Classes; Appendix B.

Substance/Drug	Intoxicating Effects	Potential Health Consequences
Stimulants Amphetamines Cocaine & crack Khat	Increased alertness, euphoria, excitation, feelings of exhilaration and mental alertness, aggression, violence, mild hallucinogenic effects	Rapid or irregular heartbeat, heart failure, insomnia, loss of coordination, anxiousness, delirium, panic, paranoia, psychosis, stroke, renal failure  Source: NIDA, DEA

Stimulants Chart

# Further Reading

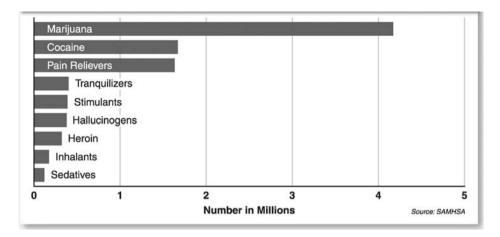
- Califano, Joseph A., Jr. *High Society: How Substance Abuse Ravages America and What to Do About It.*New York: Perseus Books. 2007.
- Hoffman, John, and Froemke, Susan, eds. *Addiction: Why Can't They Just Stop?* New York: Rodale, 2007.
- Home Box Office (HBO). In partnership with the Robert Wood Johnson Foundation, the National Institute on Drug Abuse, and the National Institute on Alcohol Abuse and Alcoholism. Addiction: Why Can't They Just Stop? Documentary. March 2007.
- Ketcham, Katherine, and Pace, Nicholas A. *Teens Under the Influence: The Truth About Kids, Alcohol, and Other Drugs.* New York: Ballantine Books, 2003.
- U.S. Department of Health and Human Services, National Institute on Drug Abuse (NIDA), June 2007. Retrieved from http://www.nida.gov
- U.S. Department of Health and Human Services, Substance Abuse and Mental Health Services Administration (SAMHSA), August 2007. Retrieved from http://www.samhsa.gov
- U.S. Department of Justice, Drug Enforcement Administration (DEA), March 2008. Retrieved from http://www.usdoj.gov/dea

Sublimaze. See Fentanyl.

**Suboxone.** *See* Buprenorphine.

Substance Addiction Substance addiction is characterized by the compulsive use of legal and illegal psychoactive drugs despite adverse consequences. It is defined by the National Institute on Drug Abuse (NIDA) as a disease of the **brain** in which the addict is unable to control consumption of the substance. With approximately 22.2 million drug addicts in the United States and 150,000 Americans dying from chemical addiction a year, addiction is a public health crisis. Addicts come from all backgrounds, races, socioeconomic groups, and geographic areas, and nearly everyone, whether he or she knows it or not, is likely to be acquainted with at least one current or recovering addict. Only 10 to 15 percent of addicts get the proper treatment, partly because of cost and partly because of the stigmatization associated with the disease. Insurance companies are reluctant to insure addicts—properly administered treatment initially takes weeks, not days, and may involve expensive stays in a hospital, clinic, or rehabilitation center. Although some states have passed laws requiring insurers to treat addiction like any other chronic disease, coverage is shrinking despite statistics showing that investing in treatment saves \$7 for every \$1 spent. Since the destructive fallout from one addict's disease is estimated to affect between 4 to 15 people—family, coworkers, friends—the impact can be devastating. Shame, fear, and the mistaken belief that they cannot recover prevent many addicts from admitting their addiction to others and seeking treatment.

In the mid-brain, where critical functions of memory and learning take place, a pleasure center known as the mesolimbic reward pathway transmits feel-good messages via chemical **neurotransmitters** in response to natural stimuli such as food or sex. The principal neurotransmitters communicating pleasurable sensations are serotonin, endorphins, GABA, glutamate, **acetylcholine**, endocannabinoids, and, especially, dopamine. Each time an individual takes drugs, the reward pathway is overstimulated by an outpouring of dopamine, which produces a high that is characteristic of that particular drug. The brain tries to compensate for the overflow of neurotransmitters by reducing its output of dopamine and the number of receptors on the receiving cells that communicate the pleasurable sensations.



Dependence on or Abuse of Specific Illicit Drugs in the Past Year among Persons Aged 12 or Older: 2006

As a result, in time, the addict must consume more of the drug to get the initial effect. Many experts believe that the more intense the high the user experiences, the more intensely the brain learns to respond to the drug. As part of this process, the people, settings, and **paraphernalia**—anything the addict associates with drug use—become triggers that stimulate **craving** and the desire to use again. Because the brain has learned at the cellular level to respond to the drug(s), it no longer reacts normally to natural triggers. In time, this muted response extends to the drugs themselves. At this point, the addict finds he or she must use the substance simply to feel normal. Without it, the brain's struggle to rebalance its neurochemical equilibrium results in many of the extreme discomforts of **withdrawal**.

Addictive substances fall into 1 of 5 categories: **depressants**, **stimulants**, **hallucinogens**, **inhalants**, or **anabolic steroids**. The first 4 categories of drugs have psychoactive effects; the 5th comprises anabolic steroids, which are not inherently mood altering but can be psychologically addicting because users who take them to enhance their performance and physical stature may get high on the increased self-esteem. Inhalants, among the least addictive drugs, are nevertheless among the most dangerous; they are potent toxins that can trigger life-threatening irregularities in heart rhythm and suppress breathing, and long-term use causes serious organ damage. The aerosols in many can freeze up the user's airway, killing almost instantly.

Although their effects vary somewhat based on users' personal characteristics and use patterns, all addictive drugs act similarly on the reward pathway. In descending order of their addictive potential, they are **methamphetamine** (and other **amphetamines**) and **cocaine**, nicotine, and **opiates**; second are alcohol, tranquilizers (**benzodiazepines**), and sedatives (**barbiturates**); third, **marijuana** and **hashish**; and fourth are hallucinogens and caffeine. There are also differences between the addictive potential of one drug over another within the same category. Among the benzodiazepines, for example, Xanax may have a higher addictive potential than Valium. In general, the longer someone is exposed to the drugs, the greater the likelihood that addiction will develop. There is one exception: opiates. When used medicinally to relieve pain, most opiates tend not to addict patients in the usual sense. Instead, patients may have a **pseudoaddiction**, in which they develop

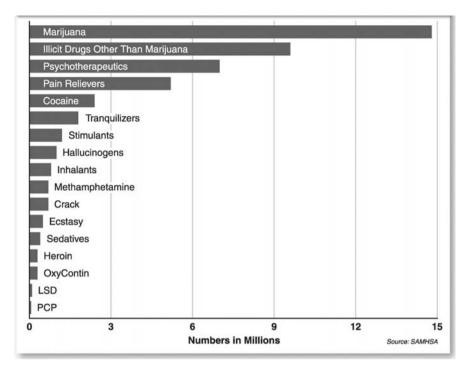
Substance/Drug	Intoxicating Effects	Potential Health Consequences
<b>Cannabis</b> Marijuana Hashish	Euphoria, relaxed inhibitions, increased appetite, reduced anxiety, feelings of well-being	Cough, frequent respiratory infections impaired memory and learning, decreased motivation, anxiety, panic attacks, psychosis
Depressants Alcohol Barbiturates Benzodiazepines Flunitrazepam GHB Meprobamate Methaqualone	Slurred speech, drowsiness, mild intoxication, lowered inhibitions, poor concentration	Fatigue, confusion, dizziness, irritability, impaired memory and judgement, respiratory arrest, seizures, coma, death
Hallucinogens Ketamine LSD MDMA (Ecstasy) PCP	Altered states of perception, feeling, time and distance, nausea, hallucinations, heightened senses	Flashbacks, sleeplessness, persistent mental disorders, paranoia, cardiac arrest
Inhalants Gases Aerosols Nitrites Volatile solvents	Stimulation, loss of inhibition, drunken behavior	Unconsciousness, weight loss, depression, memory impairment, cardiovascular and nervous system damage, death
Opiates Fentanyl Heroin Hydrocodone Oxycodone	Euphoria, drowsiness, sense of well-being	Nausea, constipation, vomiting, confusion, respiratory arrest, convulsions, coma, death
Stimulants Amphetamines Cocaine & crack Khat	Increased alertness, euphoria, excitation, feelings of exhilaration and mental alertness, aggression, violence, mild hallucinogenic effects	Rapid or irregular heartbeat, heart failure, insomnia, loss of coordination, anxiousness, delirium, panic, paranoia psychosis, stroke, renal failure
0000000		

Commonly Abused Drugs: Substance Abuse

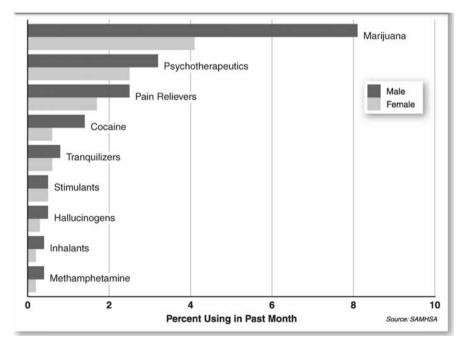
**tolerance** and actively engage in drug-seeking behavior. When the patient heals and the pain is reduced or eliminated, their need for the drug usually evaporates. In 2001, to clarify some of the confusion surrounding this phenomenon, the American Academy of Pain Medicine (AAPM), the American Pain Society (APS), and the American Society of Addiction Medicine (ASAM) issued definitions to distinguish true addiction from pseudo-addiction, explaining that the former was characterized by impaired control over use.

### Incidence

According to the Substance Abuse and Mental Health Services Administration (SAM-SHA), the overall **abuse** of illicit drugs and alcohol among young people ages 12 to 17 has been declining slightly since 2002. This is a very encouraging sign that teenagers, who are at the highest risk for drug addiction and the permanent impairments in brain function



Past-Month Use of Specific Illicit Drugs among Persons Aged 12 or Older: 2006



Past-Month Use of Selected Drugs among Persons Aged 12 or Older, by Gender: 2006

that result, are heeding the warnings about the dangers of drugs. Assistant U.S. Surgeon General and SAMHSA's Acting Deputy Administrator Eric B. Broderick reported in 2007 that this healthy shift in teenage drug use was first seen in the decrease of **tobacco** use. Nevertheless, there has been a slight increase in reports of adolescents trying some drugs for the first time. Some groups are using drugs more than other groups, and some are using more of certain drugs than others. This makes a comprehensive analysis of all drug use among youth problematic given the variables of age, race, gender, frequency of use, and the variety of drugs under study.

However, certain patterns have emerged. Illicit drug use in general is highest among Caucasians, followed by Hispanics. Males tend to abuse anabolic steroids, **smokeless tobacco**, marijuana, and the painkillers Vicodin and OxyContin more often than females; females tend to abuse amphetamines and **methamphetamine** more than males. African-American students reported the lowest rates of illicit drug use, **cigarette** smoking, or alcohol abuse. In young adults between the ages of 18 to 25, overall illicit drug use has remained fairly constant even though abuse of both cocaine and prescription drugs has increased somewhat. Among older Americans, particularly the "baby boomers" between the ages of 50 to 59, the abuse of prescription drugs such as pain relievers and sedatives has grown.

**Table 5.** Types of Illicit Drug Use in the Past Year among Persons Aged 12 or Older: Percentages, 2002–2006

Drug	2002	2003	2004	2005	2006
Illicit Drugs <sup>1</sup>	14.9	14.7	14.5	14.4	14.5
Marijuana and Hashish	11.0a	10.6	10.6	10.4	10.3
Cocaine	2.5	2.5	2.4	2.3	2.5
Crack	0.7	0.6	0.5	0.6	0.6
Heroin	0.2	0.1a	0.2	0.2	0.2
Hallucinogens	$2.0^{\rm b}$	1.7	1.6	1.6	1.6
LSD	$0.4^{\rm b}$	0.2	0.2	0.2	0.3
PCP	0.1	0.1	0.1	0.1	0.1
Ecstasy	1.3 <sup>b</sup>	0.9	0.8	0.8	0.9
Inhalants	0.9	0.9	0.9	0.9	0.9
Nonmedical Use of	6.2	6.3	6.1 <sup>b</sup>	6.2ª	6.6
Psychotherapeutics <sup>2</sup>					
Pain Relievers	$4.7^{\rm b}$	4.9	$4.7^{\rm b}$	4.9	5.1
OxyContin	_	_	0.5	0.5	0.5
Tranquilizers	2.1	2.1	2.1	2.2	2.1
Stimulants	1.4	1.2ª	1.2	1.1 <sup>b</sup>	1.4
Sedatives	0.4	0.3	0.3	0.3	0.4
Illicit Drugs Other	8.7	8.5	8.2	8.3	8.6
Than Marijuana <sup>1</sup>					

<sup>—</sup>Not available.

<sup>&</sup>lt;sup>a</sup>Difference between estimate and 2006 estimate is statistically significant at the 0.05 level.

<sup>&</sup>lt;sup>b</sup>Difference between estimate and 2006 estimate is statistically significant at the 0.01 level.

<sup>&</sup>lt;sup>1</sup>Illicit Drugs include marijuana/hashish, cocaine (including crack), heroin, hallucinogens, inhalants, or prescription-type psychotherapeutics used nonmedically. Illicit Drugs Other Than Marijuana include cocaine (including crack), heroin, hallucinogens, inhalants, or prescription-type psychotherapeutics used nonmedically.

<sup>&</sup>lt;sup>2</sup>Nonmedical use of prescription-type psychotherapeutics includes the nonmedical use of pain relievers, tranquilizers, stimulants, or sedatives and does not include over-the-counter drugs.

Source: SAMHSA.

**Table 6.** Illicit Drug Use in Lifetime, Past Year, and Past Month among Persons Aged 12 to 17, by Demographic Characteristics: Percentages, 2005 and 2006

			Time	Period		
	Lifetime		Past Year		Past Month	
Demographic Characteristic	2005	2006	2005	2006	2005	2006
Total	27.7	27.6	19.9	19.6	9.9	9.8
Gender						
Male	28.4	28.2	19.7	19.5	10.1	9.8
Female	26.9	27.0	20.0	19.7	9.7	9.7
Hispanic Origin and Race						
Not Hispanic or Latino	27.4	27.9	19.9	19.7	10.0	10.0
White	27.3	27.7	20.5	20.2	10.1	10.0
Black or African American	29.9	28.5	20.4	18.6	11.0	10.2
American Indian or Alaska Native	49.5	46.0	29.6	*	19.2	18.7
Native Hawaiian or Other	*	*	*	*	*	*
Pacific Islander						
Asian	15.9a	24.2	$7.6^{a}$	13.7	3.3	6.7
Two or More Races	29.6	32.0	21.7	24.3	9.7	11.8
Hispanic or Latino	28.9	26.4	19.6	18.8	9.4	8.9
Gender/Race/Hispanic Origin						
Male, White, Not Hispanic	27.9	27.8	20.1	19.8	10.4	9.7
Female, White, Not Hispanic	26.7	27.5	20.9	20.7	9.8	10.3
Male, Black, Not Hispanic	31.0	30.0	20.5	19.7	12.1	10.8
Female, Black, Not Hispanic	28.9	26.9	20.2	17.3	9.9	9.5
Male, Hispanic	31.2	26.8	20.9	18.0	9.7	9.1
Female, Hispanic	26.5	26.0	18.2	19.6	9.1	8.6

<sup>\*</sup>Low precision; no estimate reported.

Note: Illicit Drugs include marijuana/hashish, cocaine (including crack), heroin, hallucinogens, inhalants, or prescription-type psychotherapeutics used nonmedically.

**Table 7.** Illicit Drug Use in Lifetime, Past Year, and Past Month among Persons Aged 18 or Older, by Demographic Characteristics: Percentages, 2005 and 2006

	Time Period					
	Lifetime		Past Year		Past Month	
Demographic Characteristic	2005	2006	2005	2006	2005	2006
Total	48.2	47.5	13.8	14.0	7.9	8.1
Gender						
Male	53.6	53.0	16.5	17.1	10.3	10.6
Female	43.2	42.4	11.2	11.0	5.7	5.8
Hispanic Origin and Race						
Not Hispanic or Latino	49.6	49.2	13.9	14.2	8.0	8.3
White	51.1	51.2	13.9	14.2	7.9	8.4
Black or African American	47.0	45.1	15.3	16.1	9.5	9.7
American Indian or Alaska Native	62.5	60.4	20.1	18.3	11.9	13.1

(Continued)

<sup>&</sup>lt;sup>a</sup>Difference between estimate and 2006 estimate is statistically significant at the 0.05 level. *Source:* SAMHSA.

Table 7. Continued

			Time	ne Period				
	Lifetime		Past Year		Past Month			
Demographic Characteristic	2005	2006	2005	2006	2005	2006		
Native Hawaiian or other Pacific Islander	*	*	13.9	13.2	8.0	7.4		
Asian	29.5ª	23.6	7.0	8.4	3.1	3.2		
Two or More Races	$48.8^{a}$	59.8	18.6	16.9	12.6	8.4		
Hispanic or Latino	38.7	36.4	13.0	12.2	7.3	6.6		
Education								
< High School	37.7	37.2	15.4	15.0	9.8	9.2		
High School Graduate	46.2	45.4	14.2	14.4	8.6	8.6		
Some College	53.8	54.1	15.6	16.3	8.9	9.1		
College Graduate	51.7	50.1	10.6	10.6	5.0a	5.9		
Current Employment								
Full-Time	56.6	56.0	14.7	15.1	8.2	8.8		
Part-Time	49.9	48.1	18.0	16.8	10.4	9.4		
Unemployed	60.6	60.4	27.8	30.5	17.1	18.5		
Other <sup>1</sup>	29.5	29.4	8.3	8.6	5.0	5.0		

<sup>\*</sup>Low precision; no estimate reported.

Note: Illicit Drugs include marijuana/hashish, cocaine (including crack), heroin, hallucinogens, inhalants, or prescription-type psychotherapeutics used nonmedically.

Source: SAMHSA.

# Diagnosis

Throughout history, drug addiction has been viewed variously as a sin, a behavioral aberration, the symptom of a mental or emotional disorder, or a disease. Often the characterization has emerged from prevailing cultural attitudes about the drug; in the 1800s, **opium** importation and use was legal, and people were free to buy over-the-counter preparations containing the drug with no prescription. Addiction to these medications among middle-class Americans was considered a disease; among Chinese immigrants, it was regarded as heathen decadence.

### DSM Criteria for Diagnosing Substance Dependence

The following criteria used for diagnosing substance *dependence* have been adapted from the 4th edition of the American Psychiatric Association's (APA) *Diagnostic and Statistical Manual of Mental Disorders* (DSM). The manual's editors use the word "dependence" in this edition as a synonym for "addiction." Mounting pressure is on the APA to revert to "addiction" in the next edition.

The person should exhibit 3 or more of the following symptoms arising out of an abusive pattern of the substance within a 12-month period:

<sup>&</sup>lt;sup>a</sup>Difference between estimate and 2006 estimate is statistically significant at the 0.05 level.

<sup>&</sup>lt;sup>1</sup>The Other Employment category includes retired persons, disabled persons, homemakers, students, or other persons not in the labor force.

- 1. developing tolerance, manifested by a) the need for more of the substance to obtain the desired effect, or b) a noticeably diminished effect with continued use of the same amount of the substance;
- 2. undergoing withdrawal, a) by showing classic symptoms of restlessness, tremor, sleeplessness, and anxiety, or b) by needing to take the substance or related substances to relieve those symptoms;
- 3. consuming the substance more frequently or in greater quantities than was originally intended;
- 4. making frequent but unsuccessful attempts to control use of the substance;
- 5. spending more time to obtain the substance, consume it, or to recover from its use:
- 6. neglecting social, academic, occupational, or recreational activities or responsibilities;
- 7. continuing to use the substance in spite of negative consequences associated with its use, such as the development of physical or psychological problems.

Source: Adapted from American Psychiatric Association, 2000.

The symptoms of drug abuse vary based in part on the class of substance in question. Depressants, so-called because of their suppressive effects on the central nervous system, produce slurred speech, loss of motor coordination, sedation, and, in overdose, coma and death. In therapeutic doses, stimulants increase alertness and energy; taken in large amounts, they produce dizziness, chest pain, high fever, convulsions, and cardiac arrest. Hallucinogens, a group that includes marijuana and hashish, are known for causing sensory changes in perceptions including visual or auditory hallucinations; often called psychedelics, these drugs include lysergic acid diethylamide (LSD) and **phencyclidine** (PCP).

In the past, the diagnosis of drug addiction was complicated by the range of symptoms the drugs produced and cultural attitudes about their use. It was not until the 1970s that scientific evidence about the environmental and biological underpinnings of addiction allowed experts to reach consensus on specific diagnostic criteria. They were codified by the American Psychiatric Association (APA) in the 4th edition of its *Diagnostic and Statistical Manual (DSM)*. Although critics who regard addiction as a behavioral issue reject the APA's assessment of addiction as a disease, many nevertheless acknowledge the diagnostic value of the criteria in identifying addiction and distinguishing its characteristics from those of abuse.

### Substance Addiction Self-Assessment Questionnaire

The following questions are designed to help determine if you have a problem with drugs. Although this questionnaire cannot diagnose a specific addiction, answering 2 or more of these questions with a "yes" suggests the need to discuss your drug use with a counselor or other advisor.

- 1. Have friends or family complained about your drug use?  $\square$  Yes  $\square$  No
- 2. Do you neglect family, school, work, friends, and/or social activities to use? ☐ Yes ☐ No

3.	Are you unable to suspend or otherwise control your drug use, even for a
	short time? ☐ Yes ☐ No
4.	Do you suffer from hangovers or other withdrawal symptoms and use drugs
	to feel better? ☐ Yes ☐ No
5.	Do you hide or boost your drug use by getting high before parties or sneak-
	ing drinks after you've arrived? ☐ Yes ☐ No
6.	Do you have blackouts? ☐ Yes ☐ No
7.	Do you use multiple drugs at the same time? ☐ Yes ☐ No
8.	Have you ever done something illegal to obtain drugs or been in trouble
	with the law because of your drug use? ☐ Yes ☐ No
9.	Do you think you can't have a good time without using drugs or alcohol?
	☐ Yes ☐ No
10.	Do you have difficulty sleeping due to drug use? ☐ Yes ☐ No
11.	Have you ever consulted anyone for help quitting or participated in a treat-
	ment program? ☐ Yes ☐ No
12.	Do you often use more than you had intended or find yourself unable to
	stop (drinking, smoking, etc.) once you've begun? ☐ Yes ☐ No

### History

The earliest accounts of substance abuse and addiction center around alcohol and opiates—the latter in the form of opium—and there is evidence of medical use of marijuana in China in 2700 B.C.E. Beer and wine were consumed as long ago as 4000 B.C.E. and reports of opium addiction date from the 1500s. Although it appears that opium was more widely used throughout the Middle East and Asia while alcohol was the drug of choice in Europe, an English physician documented the agonies of opium addiction and withdrawal in 1700. In 1803, when **morphine** was extracted from opium, pharmacology was born. Drug preparations sold over the counter included laudanum, derived from opium, and cocaine, derived from the coca plant. In 1853, the hypodermic syringe was developed, which allowed drugs like morphine to be injected directly beneath the skin. Available without prescription, women took it to relieve menstrual cramps or ease social discomfort. **Chloral hydrate**, a depressant synthesized in 1832 from the highly addictive sleeping aid chloroform, was also widely abused and proved to be highly dangerous when mixed with other drugs.

During the Civil War in the 1860s, morphine was in common use as an opiate, and wounded soldiers returned home carrying kits of morphine and hypodermic needles. By 1871, there were an estimated 150,000 morphine addicts in the United States, many of them victims of what was commonly called the "soldier's disease," and warnings about morphine addiction became more common in medical literature. In 1874, **heroin**—a synthetic form of morphine—was first manufactured, and as its use spread, "homes" for addicts began to appear around the country. The first of these was opened in 1877 in Stamford, CT, to treat alcohol and opium addicts.

In the last quarter of the 19th century, the disease concept of addiction was exploited by petty crooks who marketed addiction "cures" in the form of medicines that often contained a healthy percentage of potent drugs. The use of *Cannabis* and cocaine to treat withdrawal symptoms became more widespread as Sigmund Freud suggested that cocaine, which he himself used, was a viable treatment for both alcohol and morphine addictions.

Unlike **alcoholism**, which predominantly afflicted men, these addictions claimed many women, partly because opium derivatives were often prescribed for "women's problems." The Iowa Board of Health reported in 1885 that of 235 opiate addicts, 129 were females. In 1893, T. D. Crothers (1842–1918) published *The Disease of Inebriety from Alcohol, Opium and Other Narcotic Drugs*, and a year later the American Medical Association (AMA), citing how the indiscriminate sale of opiates contributed to addiction, insisted that advertising claims for medications list their ingredients.

In spite of their sometimes socially acceptable usage, drugs and the addictions they caused continued to be referred to as a vice in many circles. The term "narcomania" was coined in 1888 to describe frenzied drug-seeking behavior, and some medical textbooks of the time tended to characterize addicts as corrupt moral deviates. Early attempts to regulate drug use resulted in 1909's law to prohibit the importation of opium and 1914's Harrison Anti-Narcotic Act. The AMA supported this legislation because it was understood to give physicians more control over how narcotics were disseminated to the general public, but its effect was to criminalize doctors' efforts to manage their patients' addictions with carefully administered maintenance drugs. A judgmental segment of society that had sought to bring about social change through punitive laws succeeded; it was not until **methadone** treatments became permissible in the 1960s that maintenance treatments again became acceptable.

In the early 1920s, when drug use began to shift from middle-class women who used it for medicinal purposes to urban young men who sought drugs for recreational uses, alarms were raised that helped fuel increasing support for the temperance movement and the enactment of more laws to restrict the availability of drugs. Rather than try to treat addiction, the public embraced a moralistic approach that favored a policy of eugenics, the attempt to improve the human race through selective breeding, by proposing to sterilize alcoholics and addicts to prevent their reproduction. This extreme measure never materialized, but another one, **Prohibition**, did. The act that was ratified in 1919 to prohibit the sale, manufacture, importation, and distribution of alcohol in the United States was, by the middle of the 1920s, proving to be a failure. When it became clear that outlawing alcohol was not solving social problems, the public increasingly came to regard addiction a health issue. The U.S. Public Health Service established federal "narcotic farms" in Lexington, Kentucky, and Fort Worth, Texas, for the treatment and confinement of addicts, and in 1934, the APA placed drug addiction in its manual of classifications of diseases for the first time.

Legislation to regulate drug commerce continued to increase. The U.S. Federal Bureau of Narcotics (FBN), established in 1930 to address opium and cocaine use, found itself confronting the increasing importation of marijuana from Mexico. Portraying marijuana as a drug that caused insanity in such propaganda as 1936's movie *Reefer Madness*, legislators were able to pass the Marijuana Tax Act of 1937 that imposed severe levies on commercial dealing of the drug, placing it under federal control and effectively reducing its availability until the Vietnam War triggered an explosion of use during the 1960s. After World War II, as more porous South American borders allowed the influx of cocaine and Mexican opium that could be refined into heroin, Congress enacted the Boggs Act of 1951 and the Narcotic Control Act of 1956 to impose harsh penalties on all users. The result was that anyone using a small amount of marijuana received as severe a sentence as someone dealing large quantities of heroin.

As more addiction to tranquilizers and amphetamines began to be reported during the 1950s and early 1960s, the punitive environment began to change. In 1965, for the first

time since 1919, physicians were permitted to use maintenance therapy to treat narcotic addicts. As general recognition of addiction as a disease spread, insurance companies began to cover treatment. Federal funding provided through the Community Mental Health Act of 1963 established locally based treatment, and in 1966 both President Lyndon Johnson and the *American Journal of Psychiatry* declared alcoholism an illness. Around the same time, the Narcotic Addiction Rehabilitation Act (NARA) was passed to compel opiate addicts to agree to treatment.

By 1966, the Bureau of Drug Abuse Control (BDAC) had been established within the Food and Drug Administration to help control stimulants and other newer drugs coming onto the market. President Johnson merged the FBN and the BDAC in 1968, and, in 1970, Congress consolidated drug legislation under the Drug Abuse Prevention and Control Act, which included the **Controlled Substances Act (CSA)** that regulated drug commerce and categorized drugs into schedules based on their medical utility and potential for abuse. In 1973, as part of the newly proclaimed **War on Drugs**, President Richard Nixon established the Drug Enforcement Administration that combined previous federal drug-fighting organizations under the Department of Justice. The Anti-Drug Abuse Acts of 1986 and 1988 redefined mandatory sentencing laws for possessing, using, or selling drugs, and an Office of National Drug Control Policy was created under a national drug "czar" for coordinating federal drug policies.



In 2007, the Drug Enforcement Administration, in cooperation with the U.S. Coast Guard, seized a record 42,845 pounds of cocaine off the coast of Panama. Interception of this shipment cost Mexican drug lords \$300 million in drug revenues and prevented 20 tons of cocaine from reaching U.S. citizens. (*Drug Enforcement Administration, U.S. Department of Justice*)

During the 1970s, as research revealed more about the role of the brain's neurotransmitters and receptors in addiction, federal funds began to flow toward studies of alcoholism and drug addiction. By the 1980s, the Department of Defense was taking active steps to treat alcoholism within the military and began drug testing in 1984. Modeled on Alcoholics Anonymous (AA), Narcotics Anonymous (NA) was formed 1983, and, in 1997, the NIDA declared addiction to be a disease of the brain.

Treatment approaches based on the disease model began to flourish in the 1980s, especially residential facilities that embraced the **Minnesota model**, but these declined somewhat in the 1990s in the face of resistance from managed healthcare industry over costs. Today, most experts agree that treatment should be tailored to the needs of individual addicts and combine appropriate aspects of traditional **12-step** treatments like NA, residential rehabilitation that encompasses educational programs and behavioral modification techniques, and outpatient counseling and medication.

#### Causes

Except for those who abuse anabolic steroids to improve their athletic performance and musculature, most people begin to use and abuse drugs for the same reason they abuse alcohol—they like the feeling. Their introduction to the drug may arise from a sampling opportunity at a party, social pressure from peers at school or work, or even by way of a medically prescribed drug initially written for therapeutic purposes. As part of the maturing process to develop identities independent of their families, teenagers have an increased capacity for risk taking and novelty-seeking behavior that encourages experimentation, often with drugs. Tragically, the younger a person is when he begins using drugs, the more likely he is to become addicted.

Recent research shows that addictive drugs target the same area of the brain. Nevertheless, individuals respond to the drugs in different ways. Although there is no addiction gene, a number of gene variants have been identified that predispose certain individuals to addiction, but because environment can affect gene expression and thus biochemistry, determining the respective impact of the genes has thus far eluded science. Even though the likelihood of addiction can be predicted with a degree of accuracy based on genetics and patterns of use, the influence of other factors such as the method of administration (orally, through smoking or snorting, by injecting subcutaneously or into an artery, or inserting suppositories rectally), emotional vulnerabilities, stress, family dysfunction, and pre-existing mental disorders cannot be weighed with precision. Increasing evidence is emerging that posttraumatic stress disorder seen in war veterans and victims of natural disasters, including their rescue personnel, are at particularly high risk for substance abuse and addiction.

# Effects

Depending on the substance in question, the short-term effects of drug use are slowed reflexes, lack of motor coordination, altered perception, and cerebral disinhibition that can lead to dangerous behaviors such as unsafe sex or reckless driving. Withdrawal produces **hangovers** of varying intensity and severity, some of which may be life threatening, and include fatigue, depression, anxiety, even convulsions and delirium. When the user begins to use drugs compulsively, he may resort to criminal activity to obtain them or the money with which to purchase them. He might neglect school, work, family, and friends in an increasingly downward spiral into addiction. Additional dangers include needle sharing,

which spreads AIDS and hepatitis, and the emergence of aggressive tendencies that lead to violence. Combining two or more drugs can have unpredictable and dangerous synergistic effects that are significantly more dangerous than the sum of the individual effects of the drugs. If the user is pregnant, the impact on the unborn child can be devastating and permanent.

Drug addiction can produce such serious ailments as cardiovascular disease; trigger or exacerbate mental disorders in susceptible individuals; cause lung disease, cancer, infections, and viral diseases; and compromise the immune system to leave the user more vulnerable to opportunistic diseases. The use of hallucinogens such as LSD can cause **flashbacks** and other perceptual distortions years after drug use has stopped. Users risk social standing, jobs, family stability, and financial security. Although drugs are often taken to relieve the symptoms of mental disorders like anxiety, depression, and posttraumatic stress, their abuse invariably worsens the symptoms and creates other serious problems that threaten health and well-being.

Drug addiction fosters dysfunctional dynamics within the family, such as enabling or codependence, and creates hostility and resentment that can take a long time to resolve, even with family counseling. The profound psychological, physical, and medical consequences of addiction also spill over into society in terms of criminal behavior, lost productivity, spread of disease, and endangerment of others.

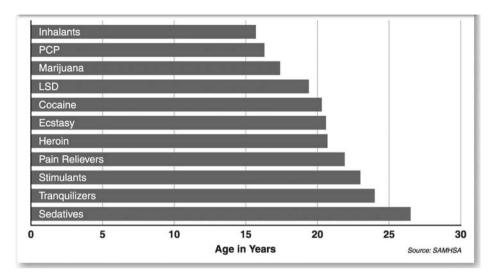
#### Signs of Adolescent Use and Abuse

Aside from obvious signs such as the smell of alcohol, evidence of drug paraphernalia, or legal troubles, there are other warning signs of drug use. While the following are not proof of such use, they may indicate that the person is having difficulties that should be explored.

- The presence of psychological problems such as anxiety or depression
- · Academic difficulties
- Increased need for money
- Changes in personal habits and hygiene
- Significant changes in mood
- · Decreased involvement with normal activities and usual friends
- · Increased association with new, less desirable friends
- · Risky behavior developing or worsening
- Significant changes in sleeping patterns
- Secrecy, furtiveness, and resentment or resistance at attempts to communicate

#### Prevention

According to the NIDA, drug use peaks during the teen years, and children as young as 12 and 13 are already abusing drugs. For this reason, it is essential that even elementary-school students be taught about their dangers. Evidence shows that if young people understand the potential harm, they abuse drugs to a lesser extent. Evidence also suggests that truthful, reliable information is more effective than scare tactics; otherwise, when youngsters and adolescents learn that they have been given inaccurate information, they tend to reject the entire message.



Mean Age at First Use for Specific Illicit Drugs among Past-Year Initiates Aged 12 to 49: 2006

Parents are the key to successful **prevention** by setting a good example, engaging their children in wholesome family activities, providing a nonaccusatory environment in which children can ask questions or discuss difficulties, and helping children learn to address life's problems in a healthy fashion. Parents should also be alert to the warning signs of drug use and be aware that transitions in an adolescent's life such as changing schools, puberty, and disruptions in family life present opportunities for them to experiment with drugs.

Not all families can provide the stable and consistent oversight needed to protect their children from drug use, and to address this need local, state, and federal programs need to be reevaluated. Many experts suggest that if less money and effort were spent on punitive measures to incarcerate and punish users, and more were spent on treatment and rehabilitation such as that offered through drug courts, the benefits to individual drug users and thus to society as a whole could significantly reduce the public health crisis that drug addiction represents.

### Treatment

Treatment can take several forms based on the drugs that are abused and the addict's personal circumstances. In general, it should include an assessment of the severity of the addiction and health status, followed by detoxification, or "getting clean." This is the period in which drugs are eliminated from the body and withdrawal symptoms are managed to reduce excessive discomfort or risks to health. This stage may require specialized medical oversight.

The next stage, rehabilitation, is the period during which the addict learns to manage any cravings, address symptoms of accompanying mental disorders, and confront some of the issues that helped feed the original addiction. Rehabilitation may occur in a residential setting for several days or weeks or it may be carried out in outpatient programs that offer counseling and group support to ensure abstinence and help addicts resume a more normal lifestyle. Medications to block craving or minimize the chance of relapse may be appropriate.

The final stage is continuing care, a period of several months after treatment when addicts are most vulnerable to relapse. During this time community resources such as treatment centers, hospital groups, or local groups like AA help the addict adjust to reentry into a drug-free life with a measure of confidence and optimism. Support groups based on the 12-step AA model have provided substantial help to addicts for over 60 years, and many addicts, regardless of the nature of their addiction, view the organization as critical to their continued **recovery**.

Although most treatment programs follow these general stages, there are wide variations depending on individual circumstances and availability of services. Specialists stress that specific treatment techniques are less important than the quality of the treatment and providers and getting treatment as soon as possible. Particularly important are treatment matching, which addresses the severity of the addiction and the addict's individual characteristics, and dealing with co-occurring disorders at the same time.

## FAQs about Substance Addiction and Abuse

Many of these frequently asked questions and answers were adapted from the National Institute on Drug Abuse (NIDA). These are not intended to represent diagnostic or medical advice, but are general information to help the reader understand drug abuse and addiction.

- 1. What are considered addictive drugs?
  - Depressants: Alcohol, sedatives, tranquilizers, and narcotics
  - Stimulants: Amphetamines, caffeine, cocaine, nicotine
  - Hallucinogens: Cannabis (marijuana, hashish), LSD, PCP (there is some disagreement about whether hallucinogens are truly addictive)
  - Inhalants: Although there is general agreement that inhalants are addictive, not all inhalants have the same active ingredients so their addictive potential varies. Inhalants to which many are commonly addicted include aerosols (hair spray, spray paint), volatile solvents (gasoline, glue, paint thinners), gases (ether, nitrous oxide, refrigerants), and nitrites.
  - **Opiates**: Opium, morphine, and derivatives like heroin and oxycodone; synthetic opiates like fentanyl and meperidine.
  - **Steroids:** Anabolic steroids, the synthetic hormones that build muscle and enhance performance, are considered psychologically addictive.
- 2. What is drug addiction? Drug addiction is a complex brain disease. It is characterized by drug craving, drug seeking, and use that can persist even in the face of extremely negative consequences. Drug seeking may become compulsive in large part as a result of the effects of prolonged drug use on brain functioning and behavior. For many people, relapses are possible even after long periods of abstinence.
- 3. How quickly can someone become addicted to a drug? If and how quickly someone might become addicted to a drug depends on many factors including individual biology. All drugs are potentially harmful and may have life-threatening consequences associated with their abuse. There are also vast differences among individuals in sensitivity to various drugs. While one person may

- use a drug one or many times and suffer no ill effects, another person may be particularly vulnerable and overdose with first use. There is no way of knowing in advance how someone may react.
- 4. How do I know if someone is addicted to drugs? If a person is compulsively seeking and using a drug despite negative consequences, such as loss of job, debt, physical problems brought on by drug abuse, or family problems, then he or she probably is addicted.
- 5. What are the physical signs of abuse or addiction? The physical signs of abuse or addiction can vary depending on the person and the drug being abused. For example, someone who abuses marijuana may have a chronic cough or worsening of asthmatic symptoms. Each drug has short-term and long-term physical effects. Stimulants like cocaine increase heart rate and blood pressure, whereas opioids like heroin may slow the heart rate and reduce respiration.
- 6. If a pregnant woman abuses drugs, does it affect the fetus? Many substances including alcohol, nicotine, and other drugs of abuse can have negative effects on the developing fetus because they are transferred to the fetus across the placenta. For example, nicotine has been connected with premature birth and low birthweight, as has cocaine. Whether a baby's drug-induced health problems will continue as the child grows is not always known. Research does show that children born to mothers who used marijuana regularly during pregnancy may have trouble concentrating, even when older.
- 7. Are there effective treatments for drug addiction? Drug addiction can be effectively treated with behavioral-based therapies and, for addiction to some drugs such as heroin or nicotine, medications. Treatment will vary for each person depending on the type of drug(s) being used, and multiple courses of treatment may be needed to achieve success.
- 8. What is detoxification, or "detox"? Detoxification is the process of allowing the body to rid itself of a drug while managing the symptoms of withdrawal. It is often the first step in a drug treatment program and should be followed by treatment with a behavioral-based therapy and/or a medication, if appropriate. Detox alone with no follow-up is not treatment.
- 9. What is withdrawal? How long does it last? Withdrawal represents the variety of symptoms that occur after use of addictive drugs is reduced or stopped. Length of withdrawal and symptoms vary with the type of drug. For example, physical symptoms of heroin withdrawal may include restlessness, muscle and bone pain, insomnia, diarrhea, vomiting, and cold flashes. These physical symptoms may last for several days, but the general depression, or dysphoria, that often accompanies heroin withdrawal may last for weeks. In many cases withdrawal can be easily treated with medications to ease the symptoms, but treating withdrawal is not the same as treating addiction.
- 10. What are the costs of drug abuse to society? It is estimated that in 2002 illegal drug use cost America close to \$181 billion: \$129 billion in lost productivity, \$16 billion in healthcare costs, and \$36 billion in other costs, such as efforts to stem the flow of drugs.

#### Statistics

The following drug-use statistics are courtesy of the U.S. Substance Abuse and Mental Health Services Administration (SAMHSA) 2006 surveys of drug use and health. For additional statistics, see Appendix D.

### Illicit Drug Use

- In 2006, an estimated 20.4 million Americans aged 12 or older were current (past-month) illicit drug users, meaning they had used an illicit drug during the month prior to the survey interview. This estimate represents 8.3 percent of the population aged 12 years old or older. Illicit drugs include marijuana/hashish, cocaine (including crack), heroin, hallucinogens, inhalants, or prescription-type psychotherapeutics used nonmedically.
- The rate of illicit drug use among persons aged 12 or older in 2006 (8.3 percent) was similar to the rate in 2005 (8.1 percent).
- In 2006, marijuana was the most commonly used illicit drug (14.8 million past-month users). Among persons aged 12 or older, the rate of past-month marijuana use was the same in 2006 (6 percent) as in 2005.
- In 2006, there were 2.4 million current cocaine users aged 12 or older, which was
  the same as in 2005 but greater than in 2002 when the number was 2 million.
  However, the rate of current cocaine use remained stable between 2002 and 2006.
- Hallucinogens were used during the month prior to the survey by 1 million persons (0.4 percent) aged 12 or older in 2006, including 528,000 (0.2 percent) who had used Ecstasy. These estimates are similar to the corresponding estimates for 2005.
- There were 7 million (2.8 percent) persons aged 12 or older who used prescription-type psychotherapeutic drugs nonmedically during the month prior to the survey. Of these, 5.2 million used pain relievers, an increase from 4.7 million in 2005.
- In 2006, there were an estimated 731,000 current users of methamphetamine aged 12 or older (0.3 percent of the population). These estimates do not differ significantly from estimates for 2002, 2003, 2004, and 2005 and are all based on new survey items added to the National Survey on Drug Use and Health (NSDUH) in 2006 to improve the reporting of methamphetamine use. Among youths aged 12 to 17, current illicit drug use rates remained stable from 2005 to 2006. However, youth rates declined significantly between 2002 and 2006 for illicit drugs in general (from 11.6 to 9.8 percent) and for several specific drugs, including marijuana, hallucinogens, LSD, Ecstasy, prescription-type drugs used nonmedically, pain relievers, tranquilizers, and the use of illicit drugs other than marijuana.
- The rate of current marijuana use among youths aged 12 to 17 declined from 8.2 percent in 2002 to 6.7 percent in 2006. Among male youths, the rate declined from 9.1 to 6.8 percent, but among female youths the rates in 2002 (7.2 percent) and 2006 (6.4 percent) were not significantly different.
- There were no significant changes in past-month use of any drugs among young adults aged 18 to 25 between 2005 and 2006. The rate of past-year use increased for Ecstasy (from 3.1 to 3.8 percent) and decreased for inhalants (2.1 to 1.8 percent).

- From 2002 to 2006, the rate of current use of marijuana among young adults aged 18 to 25 declined from 17.3 to 16.3 percent. Past-month nonmedical use of prescription-type drugs among young adults increased from 5.4 percent in 2002 to 6.4 percent in 2006. This was primarily due to an increase in the rate of pain reliever use, which was 4.1 percent in 2002 and 4.9 percent in 2006. However, nonmedical use of tranquilizers also increased over the 5-year period (from 1.6 to 2 percent).
- Among persons aged 12 or older who used pain relievers nonmedically in the past 12 months, 55.7 percent reported that the source of the drug the most recent time they used was from a friend or relative for free. Another 19.1 percent reported they got the drug from just one doctor. Only 3.9 percent got the pain relievers from a drug dealer or other stranger, and only 0.1 percent reported buying the drug on the Internet. Among those who reported getting the pain reliever from a friend or relative for free, 80.7 percent reported in a follow-up question that the friend or relative had obtained the drugs from just one doctor.
- Among unemployed adults aged 18 or older in 2006, 18.5 percent were current illicit drug users, which was higher than the 8.8 percent of those employed full time and 9.4 percent of those employed part time. However, most drug users were employed. Of the 17.9 million current illicit drug users aged 18 or older in 2006, 13.4 million (74.9 percent) were employed either full or part time.
- In 2006, there were 10.2 million persons aged 12 or older who reported driving under the influence of illicit drugs during the year prior to the survey. This corresponds to 4.2 percent of the population aged 12 or older, similar to the rate in 2005 (4.3 percent), but lower than the rate in 2002 (4.7 percent). In 2006, the rate was highest among young adults aged 18 to 25 (13 percent).

### Further Reading

American Psychiatric Association. *Diagnostic and Statistical Manual of Mental Disorders*, 4th Edition, Text Revision. Washington, DC: American Psychiatric Association, 2000.

Califano, Joseph A., Jr. *High Society: How Substance Abuse Ravages America and What to Do About It.* New York: Perseus Books, 2007.

Hanson, Glen R. Substance Abuse Disorders: Diseases of the Mind. July 2007. Online presentation, The Utah Addiction Center Web site http://uuhsc.utah.edu/uac.

Johnston, L. D., O'Malley, Patrick, Bachman, Jerald, and Schulenberg, John. Monitoring the Future. National Results on Adolescent Drug Use: Overview of Key Findings, 2006. NIH Publication No. 07-6202, May 2007.

Ketcham, Katherine, and Pace, Nicholas A. *Teens Under the Influence: The Truth About Kids, Alcohol, and Other Drugs.* New York: Ballantine Books, 2003.

Kuhn, Cynthia, et al. Buzzed: The Straight Facts About the Most Used and Abused Drugs From Alcohol to Ecstasy. New York: Norton, 2008.

Marlatt, G. Alan, ed. *Harm Reduction: Pragmatic Strategies for Managing High-Risk Behaviors.* New York: The Guilford Press, 1998.

McLellan, A. T., Luborsky, L., O'Brien, C. P., and Woody, G. E. An mproved Diagnostic Evaluation Instrument for Substance Abuse Patients. The Addiction Severity Index. *Journal of Nervous and Mental Disorders* 1980: 168(1), 26–33.

- Moyers, William Cope. Broken: The Story of Addiction and Redemption. New York: Penguin, 2006.
- Nutt, David. Development of a Rational Scale to Assess the Harm of Drugs of Potential Misuse. *Lancet* March 2007: 369, 1047–1053.
- Roffman, R. A., and Stephens, Robert, eds. *Cannabis Dependence: Its Nature, Consequences, and Treatment.* New York: Cambridge University Press, 2006.
- Thombs, Dennis L. *Introduction to Addictive Behaviors*. 3rd Edition. New York: The Guilford Press, 2006.
- Trimpey, J. Rational Recovery: The New Cure for Substance Addiction. New York: Pocket Books, 1996.
- U.S. Department of Health and Human Services. Results from the 2006 National Survey on Drug Use and Health: National Findings. Substance Abuse and Mental Health Services Administration (SAMHSA), Office of Applied Studies. DHHS Publication No. SMA 07-4293, 2007.
- U.S. Department of Health and Human Services, Centers for Disease Control and Prevention (CDC), November 2007. Retrieved from http://www.cdc.gov
- U.S. Department of Health and Human Services, National Cancer Institute (NCI), December 2007. Retrieved from http://www.cancer.gov
- U.S. Department of Health and Human Services, National Institute of Dental and Craniofacial Research (NIDCR), February 2008. Retrieved from http://www.nidcr.nih.gov
- U.S. Department of Health and Human Services, National Institute of Mental Health (NIMH), March 2008. Retrieved from http://www.nimh.nih.gov
- U.S. Department of Health and Human Services, National Institute on Drug Abuse (NIDA), June 2007. Retrieved from http://www.nida.gov
- U.S. Department of Health and Human Services, National Institute on Drug Abuse. Preventing Drug Use Among Children and Adolescents, A Research-Based Guide for Parents, Educators, and Community Leaders. NIH Publication No. 04-4212(B), October 2003.
- U.S. Department of Health and Human Services, National Institute on Drug Abuse. *Research Report Series: Cocaine Abuse and Addiction.* NIH Publication No. 99-4342, November 2004.
- U.S. Department of Health and Human Services, National Institute on Drug Abuse. *Research Report Series: Hallucinogens and Dissociative Drugs.* NIH Publication No. 01-4209, March 2001.
- U.S. Department of Health and Human Services, National Institute on Drug Abuse. Research Report Series: Inhalant Abuse. NIH Publication No. 05-3818, March 2005.
- U.S. Department of Health and Human Services, National Institute on Drug Abuse. *Research Report Series: Heroin Abuse and Addiction*. NIH Publication No. 05-4165, May 2005.
- U.S. Department of Health and Human Services, National Institute on Drug Abuse. *Research Report Series: Marijuana Abuse.* NIH Publication No. 05-3859, July 2005.
- U.S. Department of Health and Human Services, National Institute on Drug Abuse. Research Report Series: Prescription Drugs Abuse and Addiction. NIH Publication No. 05-4881, August 2005.
- U.S. Department of Health and Human Services, National Institute on Drug Abuse. Research Report Series: MDMA (Ecstasy) Abuse. NIH Publication No. 06-4728, March 2006.
- U.S. Department of Health and Human Services, National Institute on Drug Abuse. Research Report Series: Anabolic Steroid Abuse. NIH Publication No. 06-3721, August 2006.
- U.S. Department of Health and Human Services, National Institute on Drug Abuse. Research Report Series: Methamphetamine Abuse and Addiction. NIH Publication No. 06-4210, September 2006.
- U.S. Department of Health and Human Services, Substance Abuse and Mental Health Services Administration (SAMHSA), August 2007. Retrieved from http://www.samhsa.gov
- U.S. Department of Justice, Drug Enforcement Administration (DEA), March 2008. Retrieved from http://www.usdoj.gov/dea

**Subutex.** *See* Buprenorphine.

**Sugar Addiction.** See Food Addiction and Obesity.

**Synanon** Founded by Charles Dederich (1913–1997) in 1958, a man believed to have coined the phrase, "Today is the first day of the rest of your life," Synanon was once a promising drug rehabilitation program that evolved into a cult, eventually disbanding in 1989. Before the organization was overtaken by members with extremist tendencies, most of its then innovative principles based on behavioral modification proved to be so effective that many of them have survived to be incorporated into modern **treatment** approaches.

Even though Dederich was an alcoholic, he formed Synanon to serve people addicted to other drugs because, at that time, **Alcoholics Anonymous** (AA) members did not allow other addicts to join the organization. Based in California, Synanon was originally established as a two-year residential program, but, because Dederich felt **addiction** was a lifelong disorder with no graduates, it evolved into an alternative community that espoused a permanent commitment to its own utopian ideal. Adopting abusive methods to confront others, the group became more abusive in time. Part of its treatment program involved the Synanon Game, initially a truth-telling therapeutic tool that later became a form of dogmatic social control and manipulation. Reports of verbal **abuse**, humiliation, and even physical assault became common. As the organization became more rigid and cult-like, members' personal and sexual lives fell under the domination of the group.

By the 1970s, rumors spread about child abuse, illegal activities, and oppressive treatment of members within the organization. When Synanon proclaimed itself a church, religious and tax-status issues drew focused media attention that revealed some members were engaged in bizarre and occasionally violent criminal activity. Law enforcement investigations increased, which ultimately culminated in charges of assault and murder conspiracies. By the 1990s, the organization had largely been dissolved.

Initially, Synanon was a positive force in the field of addiction and **recovery**, encouraging recovered members to tour the country speaking to high school students. The program inspired television shows, a movie, and several books, and one branch of Synanon still exists today in Germany. Before the organization was corrupted by greed and extremism, positive behavior modification in a highly structured environment of cooperative peer interaction dominated Synanon's approach and became, in part, a model for the therapeutic community approaches to treatment that are widespread today.

Synapse. See Brain and Addiction.

Synaptic Plasticity. See Neuroadaptation.

T

Talwin. See Pentazocine.

**Television Addiction** This so-called **addiction**, like a **work addiction** or an **exercise addiction**, does not fit the American Psychiatric Association's (APA) criteria for the addictive behaviors that are symptomatic of **impulse control disorders**. However, many experts claim that the number of hours young people devote to watching TV has impaired their ability to focus attention and actively monitor their own thought and behavioral processes. This, they argue, negatively affects psychological development, which in turn produces adverse consequences, a hallmark of addiction. In the 1990s, the APA acknowledged that excessive television viewing could be difficult to stop, and many are alarmed that it immerses people in a passive activity that, like a drug, tends to blot out one's surroundings and offers none of the interactive stimulation of online activities like videogames—which pose addictive dangers of their own.

With statistics showing that the average person watches more than 3 hours of television per day and heavier viewers watch more than 8 hours a day, some mental health professionals believe that excessive TV viewing should be treated in the professional literature as a true addiction that must be treated with cognitive behavioral therapies. Others believe that a person can become self-motivated to break the TV-watching cycle simply by making a deliberate effort to engage in more social, active aspects of life.

### Further Reading

Grant, Jon E., and Kim, S. W. Stop Me Because I Can't Stop Myself: Taking Control of Impulsive Behavior. New York: McGraw-Hill, 2003.

Pawlowski, Cheryl. Glued to the Tube. Naperville, IL: Sourcebooks, 2000.

Tenuate. See Stimulants.

Tepanil. See Stimulants.

Testosterone. See Anabolic Steroids.

Tetrahydrocannabinol (THC). See Cannabis.

## Thebaine. See Opium.

**Tiebout, Harry (1896–1966)** A psychiatrist and pioneer in uniting psychiatric medicine with the principles of **Alcoholics Anonymous** (AA), Tiebout strongly believed in AA and served on its Board of Trustees for several years. One of the first psychiatrists to describe **alcoholism** as a disease rather than a moral failing, Tiebout became convinced of AA's effectiveness partly as a result of its effect on one of his patients, **Marty Mann** (1904–1980). In 1939, while treating her at his facility in Connecticut named Blythewood Sanitarium, Tiebout handed Mann the official publication of AA, *Alcoholics Anonymous* (also known as *The Big Book*), suggesting that she contact the organization to see if it might be of help to her. She subsequently joined AA as its first female member, meeting in the home of one of its founders, **Bill Wilson** (1895–1971). When Mann was ultimately able to quit drinking, Tiebout became a proponent of AA's philosophy and an enthusiastic supporter of the organization.

Among other AA principles to which Tiebout subscribed was the idea that it was necessary to surrender one's ego in order to get well, and he wrote extensively about this process. His belief may have been reinforced by his experience in treating Bill Wilson for severe depression during the 1940s, 10 years after Wilson had co-founded AA. Tiebout reportedly found Wilson to have a somewhat grandiose opinion of himself, and the psychiatrist came to believe that this attitude might have impeded Wilson's ability to recover from his depression. In his writing, Tiebout explained that in the act of surrender lies the moment when the "unconscious forces of defiance and grandiosity actually cease," and the individual is able to dwell in the world on a "live and let live" basis. This attitude, he felt, was critical to **recovery**, and even today is fundamental to AA's teachings. Other elements that he felt were necessary to recovery included maintaining one's humility and "hitting bottom," an idea that has since been discounted.

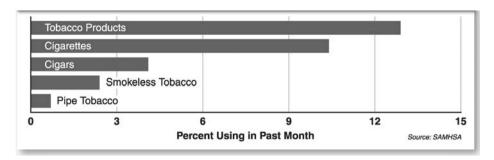
Tiebout was very instrumental in convincing the psychiatric and scientific communities that alcoholism was a treatable medical disease and that AA was an effective therapeutic approach. His efforts to support the AA philosophy and spread its message ultimately made him one of the nation's most knowledgeable psychiatrists on the subject of alcoholism. In 1950, he became Chairman of the National Committee for Education on Alcoholism, later the National Council on Alcoholism and Drug Dependence, the organization that his former patient Marty Mann had helped found.

# Further Reading

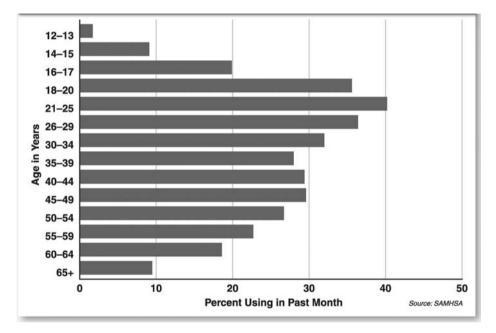
Tiebout, Harry. Harry Tiebout: The Collected Writings. Center City, MN: Hazelden Foundation, 1999.

**Tobacco** Tobacco is the collective name given to the harvested leaves of the plant Nicotiana. It contains the **nicotine** and other compounds found in cigarettes, cigars, and smokeless tobacco products such as snuff. Ancient drawings depict smoking among Native American tribes dating back to 2000 B.C.E., although tobacco was unquestionably used well before that. Historical evidence suggests that it was chewed, sniffed, dipped, and even concocted into mixtures used in enemas. Today, tobacco products are consumed in a variety of forms around the world and their level of carcinogens and other harmful chemicals depends in part on the curing methods used after the tobacco harvest.

In the West, tobacco use probably originated with Native Americans who chewed the leaves and smoked "Indian weed" in a peace pipe. Originally obtained from the *Nicotiana* 



Past-Month Tobacco Use among Youths Aged 12 to 17: 2006



Past-Month Cigarette Use among Persons Aged 12 or Older, by Age: 2006

rustica plant during colonial times, tobacco was subsequently harvested from a milder version, *Nicotiana tabacum*, that Virginia's John Rolfe imported from Bermuda. During the 1600s, his commercial cultivation of the plant in Virginia's Jamestown Settlement made him a wealthy man and caused tobacco agriculture to become the economic mainstay of the American colonies. It also helped drive the African slave trade.

As slavery increased in America, tobacco production skyrocketed to supply a growing worldwide market. Today, different varieties of tobacco are grown and harvested worldwide, then cured, sometimes for months. In the past, traditional tobacco barns were erected in which the leaves would hang for air curing or fire curing, but for mass production purposes today, a bulk method is often used. The tobacco is aged to develop its flavors and compounds, then processed into a number of different types of tobacco products that may be processed under different names in different countries. Tobacco can also be an effective pesticide when diluted in water and sprayed on plants.

Most of the tobacco grown around the world was originally cultivated in Virginia, Kentucky, Louisiana, and the Carolinas, although other varieties came from Greece and the Middle East.

Responsible for the death of nearly a half-million Americans every year, tobacco use is most prevalent among young adults aged 18 to 24. The consumption of both smoked and **smokeless tobacco** is the single most preventable cause of death in the United States. According to the U.S. Department of Health and Human Services' Substance Abuse and Mental Health Services Administration (SAMHSA), there were an estimated 72.9 million Americans age 12 or older using tobacco products in 2006. Of these, 61.6 million persons (25 percent of the population) were **cigarette** smokers; 13.7 million (5.6 percent) smoked **cigars**; 8.2 million (3.3 percent) used smokeless tobacco; and 2.3 million (0.9 percent) smoked tobacco in **pipes**. These SAMHSA statistics reveal the following demographic characteristics (for additional statistics, see Appendix D):

# Age

- Young adults aged 18 to 25 had the highest rate of current use of a tobacco product (43.9 percent) and of each specific product compared with youths aged 12 to 17 and adults aged 26 or older. In 2006, the rates of past-month use by young adults were 38.4 percent for cigarettes, 12.1 percent for cigars, 5.2 percent for smokeless tobacco, and 1.3 percent for pipe tobacco. The rate of current use of a tobacco product by young adults decreased from 2002 to 2006 (45.3 vs. 43.9 percent), as did the rate of cigarette use (40.8 vs. 38.4 percent). However, the rate of current use of cigars by young adults was higher in 2006 than in 2002 (12.1 vs. 11 percent).
- Among youths aged 12 to 17 in 2006, 3.3 million (12.9 percent) used a tobacco product in the past month, and 2.6 million (10.4 percent) used cigarettes. The rate of past-month cigarette use among 12- to 17-year-olds declined from 13 percent in 2002 to 10.4 percent in 2006. Past-month use of smokeless tobacco, however, was higher in 2006 (2.4 percent) than in 2002 (2 percent).
- In 2006, 1.7 percent of 12- or 13-year-olds, 9.1 percent of 14- or 15-year-olds, and 19.9 percent of 16- or 17-year-olds were current cigarette smokers. The percentage of past-month cigarette smokers among 12- or 13-year-olds was lower in 2006 than in 2005 (1.7 vs. 2.4 percent). Across age groups, current cigarette use peaked at 40.2 percent among young adults aged 21 to 25. Less than a quarter (22.5 percent) of persons in the 35 or older age group in 2006 smoked cigarettes in the past month.

#### Gender

- In 2006, current use of a tobacco product among persons aged 12 or older was reported by a higher percentage of males (36.4 percent) than females (23.3 percent). Males also had higher rates of past-month use than females of each specific tobacco product: cigarette smoking (27.8 percent of males vs. 22.4 percent of females), cigar smoking (9.3 vs. 2.1 percent), use of smokeless tobacco (6.6 vs. 0.3 percent), and use of pipe tobacco (1.7 vs. 0.2 percent).
- Among youths aged 12 to 17, the rate of current cigarette smoking in 2006 did not differ significantly for females (10.7 percent) and males (10 percent). The rate for both males and females declined between 2002 and 2006 (12.3 percent for males in 2002; 13.6 percent for females in 2002).

# Pregnant Women

- Among women aged 15 to 44, combined data for 2005 and 2006 indicated that the rate of past-month cigarette use was lower among those who were pregnant (16.5 percent) than it was among those who were not pregnant (29.5 percent).
- Looking at combined 2005–2006 data, rates of past-month cigarette smoking were lower for pregnant women than nonpregnant women among those aged 26 to 44 (10.3 vs. 29.1 percent) and among those aged 18 to 25 (25.6 vs. 35.6 percent). However, among those aged 15 to 17, the rate of cigarette smoking for pregnant women was higher than for nonpregnant women (23.1 vs. 17.1 percent), although the difference was not significant. Similar patterns were observed in the combined 2003–2004 data.

# Race/Ethnicity

- In 2006, the prevalence of current use of a tobacco product among persons aged 12 or older was 16 percent for Asians, 24.4 percent for Hispanics, 29.1 percent for blacks, 31.4 percent for whites, 34.2 percent for persons who reported two or more races, and 42.3 percent for American Indians or Alaska Natives. There were no statistically significant changes in past-month tobacco use between 2005 and 2006 for any of these racial/ethnic groups.
- In 2006, current cigarette smoking among youths aged 12 to 17 and young adults aged 18 to 25 was more prevalent among whites than blacks (12.4 vs. 6 percent for youths and 44.4 vs. 27.5 percent for young adults). Among adults aged 26 or older, however, whites and blacks used cigarettes at about the same rate (24.9 and 27.2 percent, respectively). The rates for Hispanics were 8.2 percent among youths, 28.8 percent among young adults, and 23.6 percent among those aged 26 or older.
- Current use of smokeless tobacco decreased from 8.1 percent in 2005 to 3.2 percent in 2006 among American Indians or Alaska Natives aged 12 to 17. In the same age group, past-month use of smokeless tobacco among blacks increased from 0.1 to 0.5 percent.

# College Students

- Among young adults 18 to 22 years old, full-time college students were less likely to be current cigarette smokers than their peers who were not enrolled full time in college. Cigarette use in the past month in 2006 was reported by 28.4 percent of full-time college students, less than the rate of 43.5 percent for those not enrolled full time.
- In 2006, past-month cigar smoking was equally common among male full-time college students aged 18 to 22 (19 percent) as among males in the same age group who were not enrolled full time in college (20.3 percent).
- Among full-time college students aged 19, current cigarette smoking increased from 24.4 percent in 2005 to 28.8 percent in 2006; however, it decreased for students aged 20 (from 32.3 to 27.2 percent) and 21 (from 36.3 to 30.2 percent). Past-month cigarette smoking also declined from 32.9 to 23.5 percent among Hispanic full-time students aged 18 to 22. Use of any tobacco product and of the individual products remained stable for persons aged 18 to 22 who were not enrolled as full-time college students.

#### **Timeline of Tobacco Facts**

- c. 6000 B.C.E.: Experts believe the tobacco plant, as we know it today, begins growing in the Americas.
- c.1 B.C.E.: Peruvian aboriginals are thought to have used tobacco for smoking, chewing, or in hallucinogenic enemas.
- 1586: Virginia colonists disembarking at Plymouth caused a sensation by smoking tobacco in pipes.
- 1624: The Pope threatens to excommunicate snuff users because the sneezing it triggers is thought to be too similar to sexual ecstasy.
- 1701: Young people are warned that using too much tobacco will cause them to have trembling, unsteady hands, staggering feet, and suffer a withering of "their noble parts."
- 1785: Stogies, another word for cigars, is a term derived from the rolled tobacco leaves stored inside Conestoga wagons heading West.
- 1820: U.S. traders opening the Santa Fe Trail find ladies of that city smoking "seegaritos."
- 1828: In Spain, the cigarette becomes a popular new method of smoking.
- 1860: Manufactured cigarettes appear. A popular early brand is Blackwell Tobacco Company's Bull Durham, which became the most famous brand in world, and gave rise to the term "bull pen" for a baseball dugout.
- 1908: A new law prohibits the sale of tobacco to anyone under age 16 in the belief that smoking stunts children's growth.
- 1911: *Life* magazine's cover features a diapered baby girl smoking one of her mother's cigarettes with a caption reading: "My Lady Nicotine."
- 1912: The first strong link between lung cancer and smoking is made.
- c. 1915: A poster is circulated reading, "The boy who smokes cigarettes need not be anxious about his future, he has none."
- 1927: Philip Morris' Marlboro targets women in a 1927 ad reading, "Women quickly develop discerning taste. That is why Marlboros now ride in so many limousines, attend so many bridge parties, and repose in so many handbags."
- 1934: Eleanor Roosevelt is called the "first lady to smoke in public."
- 1936: The *American Journal of Obstetrics and Gynecology* publishes an article raising concerns about the effect of smoking on unborn children.
- 1940: Emily Post, America's premier arbiter of etiquette, writes, "Those who smoke outnumber those who do not by a hundred to one . . . [so non-smokers] . . . must learn to adapt themselves to existing conditions."
- 1942: *Reader's Digest* publishes "Cigarette Advertising Fact and Fiction," claiming that cigarettes are deadly.
- 1948: Since 1938, the incidence of lung cancer has been shown to grow 5 times faster than that of other cancers; behind stomach cancer, it is now the most common form of the disease.
- 1951: The TV series "I Love Lucy," sponsored by Philip Morris, features an opening cartoon animation of stars Lucy and Desi Arnaz climbing a giant pack of Philip Morris cigarettes.
- 1952: Good Housekeeping magazine refuses ads for cigarettes.
- 1953: A landmark report finds that painting cigarette tar on the backs of mice creates tumors.

- 1954: The Marlboro Cowboy is created for Philip Morris by Chicago ad agency Leo Burnett.
- 1955: The Federal Trade Commission prohibits cigarette advertisers from using terms such as "throat, larynx, lungs, nose, or other parts of the body" or "digestion, energy, nerves, or doctors" to imply there are benefits of tobacco use.
- 1956: The R.J. Reynolds Tobacco Company introduces Salem, the first filtertipped menthol cigarette.
- 1957: President Dwight D. Eisenhower talks about his battle to quit smoking after suffering a heart attack. "I'm a little like the fellow who said I don't know whether I'll start again, but I'll never stop again."
- 1959: The tobacco industry pressures the New York City Transit Authority to order *Reader's Digest* to remove from the subways ads promoting an article titled, "The Growing Horror of Lung Cancer."
- 1963: Philip Morris settles on the cowboy as the sole avatar of the Marlboro Man, featuring him exclusively in scenes of the American West.
- 1967: The first attempt to market king-length cigarettes to women fails when the American Tobacco Company advertises its new Silva Thins with the slogan: "Cigarettes are like girls. The best ones are thin and rich."
- 1969: The National Association of Broadcasters endorses phasing out cigarette ads on television and radio.
- 1970: Congress enacts the Public Health Cigarette Smoking Act of 1969 to require the following warning on cigarettes: "The Surgeon General Has Determined That Cigarette Smoking is Dangerous to Your Health."
- 1970: President Nixon signs a measure banning cigarette advertising on radio and television, to take effect after January 1, 1971.
- 1971: United Airlines is the first major carrier to establish separate passenger sections for smokers and nonsmokers.
- 1973: The U.S. federal government mandates that smoking in bed be forbidden in prisons.
- 1982: The U.S. Surgeon General's Report refers to the possibility that secondhand smoke may cause lung cancer.
- 1983: The creative director of a New York advertising agency admitted that in developing tobacco advertisements, "We were trying very hard to influence kids who were 14 to start smoking."
- 1984: The Food and Drug Administration (FDA) approves nicotine gum as a "new drug" and quit-smoking aid, and the Saturday Evening Post stops accepting tobacco advertising.
- 1986: The grandson of tobacco company founder R.J. Reynolds speaks to a
  House Congressional hearing to advocate a complete ban on tobacco advertising, recounting his memories of watching his father, R.J. Reynolds, Jr., die
  from emphysema.
- 1987: Former "Marlboro Man" ad icon David Millar, Jr. dies from emphysema.
- 1991: The *Journal of the American Medical Association* (JAMA) reports in one study that Joe Camel is as recognizable to preschoolers as Mickey Mouse and that, since the inception of the Joe Camel campaign in 1987, Camel's share of the under-18 market had risen from 0.5 percent to 32.8 percent.
- 1992: The nicotine patch is introduced, and Camel cigarettes model Will Thornbury dies of lung cancer at age of 56.

- 1992: The current "Marlboro Man," Wayne McLaren, dying of lung cancer, asks Philip Morris to voluntarily limit its advertising. The company refuses, and later that year McLaren, at age 51, dies of lung cancer.
- 1993: Incoming President Bill Clinton bans smoking in the White House.
- 1993: The Environmental Protection Agency declares cigarette smoke a Class-A carcinogen.
- 1994: McDonald's bans smoking in its restaurants, and the Department of Defense imposes restrictions on smoking at all U.S. military bases worldwide.
- 1994: Scientists from Canada report finding evidence of cigarette smoke in fetal hair, the first biochemical proof that the offspring of nonsmoking mothers can be affected by passive cigarette smoke.
- 1995: President Clinton declares nicotine an addictive drug.
- 1996: Researchers disclose a molecular link between a substance in tobacco tar and lung cancer.
- 1998: The *Journal of the American Medical Association* (JAMA) publishes a major study that links both active and passive smoking with irreversible artery damage.
- 2000: The United States is shown to have a per capita smoking rate of 1,551 cigarettes, down from the high of 2,905 cigarettes in 1976.
- 2000: The U.S. Department of Transportation bans smoking on all U.S. international flights.
- 2001: Beatle George Harrison dies of lung cancer, having previously battled throat cancer that he attributed to years of smoking. Some of the magazines carrying tobacco ads that reported his death did not even mention Harrison's smoking.
- 2002: The FDA forbids the sale of "Nico Water," ruling the product is a quitsmoking drug, not a dietary supplement.
- 2003: Philip Morris is ordered to pay \$10.1 billion in damages for misleading smokers into believing that low-tar or "light" cigarettes are safer than regular brands.
- 2003: NASCAR drops R.J. Reynolds Tobacco Company sponsorship.
- 2005: ABC news anchor Peter Jennings dies of lung cancer, sparking a renewed interest in the disease and its link to smoking.

Source: Adapted from Borio, Gene. http://www.tobacco.org/resources/history/Tobacco\_ History.html, © 1993–2008. Courtesy of Gene Borio.

### Further Reading

Califano, Joseph A., Jr. *High Society: How Substance Abuse Ravages America and What to Do About It.* New York: Perseus Books, 2007.

Delnevo, C. D., Foulds, Jonathan, and Hrywna, Mary. Trading Tobacco: Are Youths Choosing Cigars Over Cigarettes? *American Journal of Public Health* 2005: 95, 2123.

Federal Trade Commission. October 2007. Retrieved from http://www.ftc.gov/opa/2007/04/cigaretterpt.shtm

U.S. Department of Health and Human Services. Nicotine Addiction: A Report of the Surgeon General. Centers for Disease Control and Prevention, Public Health Service, Center for Health Promotion and Education, Office on Smoking and Health, 1988.

- U.S. Department of Health and Human Services. *Targeting Tobacco Use: The Nation's Leading Cause of Death.* Centers for Disease Control and Prevention, 2003.
- U.S. Department of Health and Human Services. *The Health Consequences of Smoking: A Report of the Surgeon General.* Centers for Disease Control and Prevention, National Center for Chronic Disease Prevention and Health Promotion, Office on Smoking and Health, 2004.
- U.S. Department of Health and Human Services, The Health Consequences of Involuntary Exposure to Tobacco Smoke: A Report of the Surgeon General. Centers for Disease Control and Prevention, National Center for Chronic Disease Prevention and Health Promotion, Office on Smoking and Health, 2006.
- U.S. Department of Health and Human Services. Results from the 2006 National Survey on Drug Use and Health: National Findings. Substance Abuse and Mental Health Services Administration (SAMHSA), Office of Applied Studies. DHHS Publication No. SMA 07-4293, 2007.
- U.S. Department of Health and Human Services, Centers for Disease Control and Prevention (CDC), January 2008. Retrieved from http://apps.nccd.cdc.gov/osh\_faq
- U.S. Department of Health and Human Services, Centers for Disease Control and Prevention (CDC), November 2007. Retrieved from http://www.cdc.gov/tobacco
- U.S. Department of Health and Human Services, National Cancer Institute (NCI), December 2007. Retreived from http://www.cancer.gov/cancertopics/tobacco
- U.S. Department of Health and Human Services, National Institute on Drug Abuse. Research Report Series: Tobacco Addiction. NIH Publication No. 06-4342, July 2006.
- U.S. Environmental Protection Agency. Respiratory Health Effects of Passive Smoking: Lung Cancer and Other Disorders. Washington, DC: U.S. Environmental Protection Agency, 1992.

**Tolerance** Sometimes called habituation, tolerance refers to an organism's diminished response to a stimulus with repeated exposure. A drug tolerance means the person requires more of the substance to achieve the same effect. Tolerance can also be a symptom of behavioral addictions, in which the person is compelled to engage in more frequent or more extreme behavior to satisfy his or her urges. It is the opposite of sensitization, also known as reverse tolerance, in which the person responds more strongly to a drug. Tolerance is believed to arise from synaptic and other adaptations the **brain** makes to compensate for the powerful impact that drugs initially have on the brain.

According to the American Psychiatric Association, the development of tolerance is a symptom of **addiction** when it occurs with other specific diagnostic symptoms, such as a lack of control over the amount or frequency of drug use. The degree of tolerance that develops varies for different substances depending on their effect on the brain. In heavy **opiate** users, tolerance can build to such a degree that the addict can withstand up to 10 times the amount of the drug that a nonuser can. Very strong tolerances to **methamphetamine** tend to occur quickly.

As classic symptoms of addiction, adaptive phenomena like tolerance are under intense study among scientists seeking to unravel their neurological mysteries to devise better methods of reducing the harmful effects of addictive drugs and treating the dependencies they cause.

**Topamax.** See Addiction Medications.

**Topiromate.** *See* Addiction Medications.

Trade Names. See Drug Nomenclature.

**Tramadol** Although it is an analgesic **opiate** derived from thebaine, tramadol was initially marketed to physicians' offices as a drug with no addictive potential and has never been scheduled under the **Controlled Substances Act (CSA)**. However, statistics showing that physicians and other healthcare workers became addicted to tramadol have revealed its **addiction liability**, even though it is much less potent than **morphine**, and it has moved from medical into illicit recreational settings. It is available only by prescription in the United States, but can be obtained without a prescription in certain other countries. Statistics on **abuse** in the United States are difficult to establish because users who have a choice will choose a drug with a stronger euphoric potential than tramadol; thus their tramadol use is sporadic and infrequent. Sold under a variety of trade names throughout the world, tramadol is marketed in the United States as Ultram.

At standard pain-relieving doses, tramadol can evoke mild feelings of euphoria but may also produce nervousness, tremor, or anxiety; in excess, it causes severe nausea and may result in seizures. Although tramadol abuse leads to **dependence** more slowly than abuse of other opiates, **withdrawal** from the drug is reputed to be particularly difficult. Heavy dosing to achieve a greater effect can be fatal because it can suppress respiration, leading to coma and death.

## Further Reading

Califano, Joseph A., Jr. *High Society: How Substance Abuse Ravages America and What to Do About It.* New York: Perseus Books, 2007.

Hoffman, John, and Froemke, Susan, eds. Addiction: Why Can't They Just Stop? New York: Rodale, 2007.

Home Box Office (HBO). In partnership with the Robert Wood Johnson Foundation, the National Institute on Drug Abuse, and the National Institute on Alcohol Abuse and Alcoholism. Addiction: Why Can't They Just Stop? Documentary. March 2007.

Ketcham, Katherine, and Pace, Nicholas A. *Teens Under the Influence: The Truth About Kids, Alcohol, and Other Drugs.* New York: Ballantine Books, 2003.

U.S. Department of Health and Human Services, National Institute on Drug Abuse (NIDA), June 2007. Retrieved from http://www.nida.gov

U.S. Department of Health and Human Services, Substance Abuse and Mental Health Services Administration (SAMHSA), August 2007. Retrieved from http://www.samhsa.gov

U.S. Department of Justice, Drug Enforcement Administration (DEA), March 2008. Retrieved from http://www.usdoj.gov/dea

### Tranquilizers. See Benzodiazepines.

**Treatment** Although **recovery** from **addiction** is often said to begin the moment that addicts squarely confront their condition, every phase of treatment should be carefully planned to ensure that recovery can indeed take place. Successful treatment for both substance and **behavioral addictions** depends on a number of factors, including the nature and duration of the addiction, the addict's level of cooperation, the drug(s) or behavior(s) involved, the level of family support, the availability of treatment and counseling services to help prevent relapse, and—what is especially important—whether medical or psychological co-occurring disorders are addressed. The Substance Abuse and Mental Health Services Administration (SAMHSA) estimated in 2004 that of the 4.6 million people suffering from drug addiction and co-occurring mental health disorders, only a small percentage received treatment for both. SAMHSA also reports that, despite evidence that proper treatment can produce savings

by a ratio of up to 12:1, only about 3.8 million Americans out of the 22.5 million needing treatment (17 percent) will receive it, and only 10 percent of teens and children who need it will receive it. In 2002, illicit drug use alone cost the United States over \$181 billion in terms of lost productivity, health care, and economic drains on the judicial system. The cost to youth is incalculable in terms of permanent neurological damage and lost opportunities for healthy psychological and emotional development.

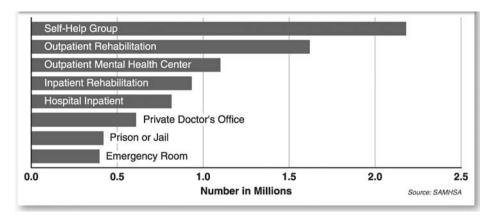
Addicts and concerned others must understand that, as the National Institute on Drug Abuse (NIDA) states, addiction is "a relapsing disease." Recovery is not a one-step process and is likely to involve at least one episode of relapse—and sometimes several. While it is not currently possible to cure addiction, addicts can move on to peaceful and productive lives if their treatment is appropriate and the addiction is carefully monitored and managed over time. Early **intervention** is critical; if treatment is delivered in the first decade of addiction, it can significantly reduce the time to recovery. With statistics showing that at least one episode of relapse occurs in more than 50 percent of addicts after initial treatment, it is critical to provide comprehensive, sustained treatment in the first 90 days to reduce that likelihood.

Addicts often find themselves in treatment due to a crisis in their lives or an intervention, in which family, friends, or professionals unite to confront the addict and urge him to seek help. A crisis may take the form of an automobile accident, an overdose, an emotional breakdown, or other precipitating event that causes the addict to ask for help. The idea that an addict must hit bottom before treatment can be useful is not true—the earlier treatment begins, even under coercion, the better. On the other hand, if interventions or confrontational approaches are ill advised or nonproductive, a more supportive method known as Community Reinforcement and Family Training (CRAFT) has shown significant success, especially with adolescents. Based on solid science, CRAFT is a series of techniques that family members and concerned others can use to help addicts develop a more a healthy reward system, engage in more positive behaviors, and find motivation to change. It is also designed to help the rest of the family maintain a better quality of life while living or dealing with an addicted family member.

Once they agree to treatment, severely addicted people may require treatment under medical management in a hospital. Others may do well in outpatient therapy or **12-step programs** like Alcoholics Anonymous (AA), some may require residential rehabilitation, and others may benefit from a stay in a therapeutic community. Whatever the approach, many addictions specialists insist it must include a comprehensive follow-up plan of action if the addict is to avoid relapse.

Essential support networks include a caring and involved family, counseling services, appropriate 12-step programs, medical attention, and occupational opportunities. It can be extraordinarily helpful when families get counseling to help everyone deal with the inevitable anger and disruption that addiction creates in a family. All of these are critical factors in determining why some addicts are able to permanently stop addictive use or behavior, why others may recover fully with minimal treatment and one instance of relapse, and why others relapse repeatedly. Families and concerned others must realize, too, that each addict's unique combination of genetic and environmental factors will influence the success of treatment.

Treating adolescent addicts may require a slightly different perspective. Teenage addicts have used drugs for a shorter period of time, their bodies react to drugs differently, their usage often stems from different causes, their **abuse** of drugs and recovery can be heavily influenced by their peer group, and their status as a child in a family rather than an autonomous adult can present unique challenges as they struggle to learn ways of coping.



Locations Where Past-Year Substance Use Treatment Was Received among Persons Aged 12 or Older: 2006

Ideally, all treatments should be client-matched—that is, tailored to the unique needs of the individual—and this is particularly true in the case of adolescents. For this reason, rehabilitation centers and counseling services are increasingly focusing on the addict's personality, mental health history, genetic and neurological profiles, socioeconomic status, and other factors to design a treatment approach most likely to rehabilitate the whole person.

Addiction treatment is a relatively new field; except for 12-step programs like AA, there is no long-term standard by which to measure therapeutic methods. Even AA is not truly a treatment approach so much as a support group for continuing care. This has complicated efforts to standardize insurance coverage for addictions treatment; without professional criteria that establish treatment effectiveness, insurers are reluctant to cover extended therapy and thus limit their coverage period to arbitrary time constraints that bear no relation to the needs of the addict. The medical profession is also not trained in addictions diagnosis and treatment. Although addicts should be screened by physicians before entering treatment—to rule out organic diseases and mental disorders that were either causative factors in the development of the addiction or that were the result of it—few members of the medical profession receive formal training in addiction and may not be qualified to recommend treatment options. For this reason, anyone concerned about addiction should be acquainted with some of the issues surrounding its treatment. These include the necessity for assessing the extent of disease, finding an appropriate therapist, integrating addiction treatment with therapy for co-occurring disorders, evaluating and encouraging maximum family involvement in treatment goals, assuring the addict and his or her family can adhere to a long-term treatment regimen, and designing a recovery program.

### Treatment Stages

Treatment generally follows 3 stages: biological, including detoxification (in the case of **substance addictions**) and the use of medications; rehabilitation, recovering from the emotional, physical and psychological devastation that addiction brings, learning about the addiction, and developing coping strategies; and continuing care, support, and evaluation that occur during the critical weeks and months after initial rehabilitation to help the addict sustain sobriety. Each of these stages may combine different approaches from the

fields of cognitive behavioral science, pharmacology, and group/social treatments such as AA that emphasize self-help bolstered by group support that often has a spiritual focus. Some of the treatment may take place in a residential facility, through outpatient local, state, or federally funded mental health services, or through privately financed outpatient psychotherapy. According to the NIDA, there are more than 11,000 specialized drug treatment facilities in the United States providing a wide range of inpatient and outpatient services to people with substance abuse disorders.

In a few cases, usually early in the addiction, some people are able to stop using addictive substances on their own; while experts applaud the achievement, they express concern that if the underlying causes of addiction are not addressed, relapse is very likely. Since the goal of treatment is long-term maintenance and recovery, quitting the substance without follow-up treatment could prove to be a dubious accomplishment.

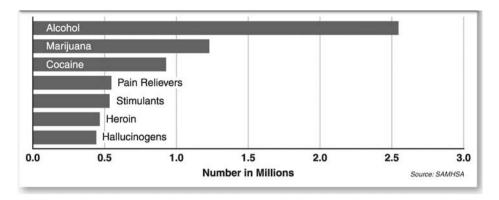
Although residential addiction treatment centers generally treat individuals addicted to substances rather than behaviors like pathological gambling, behavioral addictions do respond to cognitive and motivational counseling as well as certain medications. Ongoing research into addiction and its treatment is occurring on many fronts, some centered on ways to strengthen natural pathways in the **brain** to restore normal functioning and allow addicts to experience normal pleasures again. Cognitive behavioral therapies teach addicts management techniques needed to avoid relapse and offer day-to-day practical assistance. Many approaches target the development of community support services to better serve the needs of addicts and their families struggling to rebuild fractured relationships and lives. And compelling research reported in 2007 suggests that the brain is much more malleable than previously thought. Even in adults, it may be possible to change neural wiring that affects the way people learn, remember, and behave. New findings in this area reveal exciting dimensions of addiction research and treatment.

# Biological Treatment

## Detoxification

Otherwise known as getting clean or detox, detoxification is the process by which an individual chemically withdraws from an addictive substance. Depending on the nature and severity of the addiction, this often requires medical management in a hospital or residential facility where the patient can be monitored for adverse events and where appropriate drugs, such as tranquilizers or sedatives, can be administered to alleviate some of the symptoms. In other cases, increasingly smaller doses of the addictive drug are given to the addict under tightly controlled conditions to wean him or her off the substance until detoxification is complete and he or she is stable. Detoxification can take a few days, although very severe cases may take longer.

While the addict undergoes detoxification, treatment specialists should be assessing the disease. Assessment is a clinical evaluation; counselors or others interview the addict, obtain blood analyses or other data to determine the physiological impact of the addiction, and talk to family members or others close to the addict. Sometimes a very detailed medical history is required. Many professionals use a standardized Addiction Severity Index, a multidimensional interview to help determine the extent of substance use and other social or health problems. The assessment should also evaluate the psychological issues underlying drug use and establish whether the addict has any co-occurring disorders that need concurrent treatment.



Substances for Which Most Recent Treatment Was Received in the Past Year among Persons Aged 12 or Older: 2006

### Medication

Medications can be very helpful in addiction treatment, but by themselves may not be enough, particularly if there are accompanying or precipitating mental disorders. If the addiction arose out of **anxiety disorder**, depression, posttraumatic stress disorder, learning disability, attention deficit hyperactivity disorder (ADHD), or schizophrenia, the symptoms of these should be addressed if the addict is likely to have the psychological stability to adhere to a medical regimen.

Sometimes the addict might be given drug **antagonists**, pharmaceuticals that block the activity of the addictive drug so the motivation to use it is alleviated, or **agonists**, drugs that mimic the action of the addictive drug but are safer, less addictive, and are administered under medical supervision. Examples of these are naltrexone or acamprosate for alcoholics, and **methadone** or **buprenorphine** for **opiate** addicts. Unfortunately, there are no medications currently available that have been approved for the treatment of addiction to **marijuana** or to **stimulants** like **cocaine** or **methamphetamine**.

A drug to deter alcoholics from drinking is disulfiram (Antabuse), which makes alcoholics violently ill if they consume even a small amount of alcohol. A new drug on the market, a partial agonist known as varenicline that eliminates the **craving** for nicotine, is also showing promise in reducing the desire for alcohol. Several over-the-counter and prescription **nicotine** substitutes are commercially available as well; these replace the nicotine found in **cigarettes**, **cigars**, **pipes**, and **smokeless tobacco**. Using these substitutes helps smokers and others break habits associated with usage: the act of lighting and smoking the cigarette, cigar, or pipe; savoring the taste; and being accustomed to using the substance at specific times, such as right after a meal. Although many of these substitutes are addictive in themselves, many former smokers do not obtain the same rush from a replacement and are thus motivated by cost and inconvenience to wean themselves off of it. Caffeine addicts are usually able to cut back on their beverage without assistance.

In addition to these two mainstream approaches, a psychedelic known as **ibogaine** may have treatment potential as an antiaddiction drug. Derived from the *Tabernanthe iboga* root from West Africa, it reportedly has an extraordinary ability to reduce the craving and **withdrawal** associated with many drug addictions and produces long-term remission. However, the drug can be toxic if carelessly administered. In 1993, the Food and Drug Administration approved trials of the hallucinogen, but in 1995, for various reasons,

the NIDA elected not to fund the research. Although it is now illegal in the United States, many other countries have opened clinics in which it is used to treat **heroin** addiction, and renewed efforts are underway in the United States to begin testing.

### Rehabilitation

Once the acute effects of withdrawal have subsided and the addict is feeling better emotionally and physically, rehabilitation can begin. This is the adjustment period during which the addict learns about the disease and how to manage triggers, temptations, and symptoms, and to confront emotional issues that contributed to his or her addiction(s). If residential treatment is indicated—when outpatient treatment fails, when accompanying medical or psychological problems require inpatient services, or when access to local treatment is unavailable—addicts may go into a short-term (3 to 6 weeks) rehabilitation facility. If more structured treatment and geographic relocation away from a drug-infested environment is required, a therapeutic community (TC) may be appropriate. These facilities provide 24-hour care for 6 to 12 months for addicts who have seriously impaired functioning and require highly focused educational, occupational, or social rehabilitation. Both types of facilities as well as outpatient services are likely to include a combination of the following treatment approaches.

### Cognitive Behavioral Therapy (CBT)

CBT consist primarily of counseling and talk therapy to help addicts change thinking patterns that underlie negative emotional reactions, teach coping skills so addicts can resist triggers and avoid relapse, and encourage individuals in recovery to stay in treatment through a series of psychological incentives or rewards. Adolescents tend to respond well to this form of treatment because it helps them develop skill in resisting triggering stimuli, cravings, and social pressure to use drugs. Among this age group, CBT is likely to also involve family counseling so that treatment perspectives and goals can be sustained at home.

Research on the best treatments for addressing behavioral addictions is relatively new, and therapies are evolving as data accumulates about the efficacy of various approaches. Depending on the nature of the addiction—pathological gambling, **kleptomania**, or **sexual addiction**, for example—a customized combination of techniques that could include relaxation therapy, massage, meditation, or acupuncture might be indicated. A technique known as habit reversal therapy may be useful for some; more widely used several decades ago, habit reversal teaches people to substitute one competing behavior for another. It is currently being used in people with neurological disorders that produce involuntary movements, and, in theory, could teach people suffering from **impulse control disorders** to deflect the urge or behavior with another response. While alternative approaches such as these may not treat the disorder by themselves, combined with medication and other forms of CBT they could greatly improve the chance of success.

A cognitive behavioral therapeutic approach originally developed by the Matrix Institute on Addictions in California has shown particular promise in treating methamphetamine addicts. Using family therapy, positive reinforcement, and behavioral conditioning, the matrix model teaches addicts to avoid drug cues and to learn to interrupt ingrained responses to negative emotions such as frustration and anger. By choosing to channel their old emotions in a new direction, they greatly reduce the risk of relapse and, at the same time, build new and healthier behaviors.

# Motivational Enhancement Therapy (MET)

The focus of this counseling is primarily centered on fostering an addict's motivation to commit to change and sustain abstinence by helping him or her resolve conflicts about drug use or behavior. The therapy may involve just a few counseling sessions that instill or heighten innately motivating instincts in the addict. For example, newly abstinent alcoholics discover powerful motivators for staying sober when they realize how well they are feeling in the mornings—often for the first time in years—and how exhilarating the relief of being free of remorse over drunken behavior from the night before.

### Twelve-Step Programs

Based on AA's program and many of the principles that evolved out of the **Minnesota model**, 12-step programs focus on admitting one's powerlessness over the addictive behavior, relying on spiritual help to achieve sobriety and maintain recovery, and adopting 12 steps of specific actions that foster personal growth. Many reject the spiritual aspects of AA that require surrender to a higher power, but they acknowledge the success of the organization in helping millions of suffering addicts stay sober and lead successful and healthy lives. When alternative addictions treatment is too costly, inaccessible, or cannot accommodate busy school and work schedules, AA meetings—held at all hours in nearly every U.S. city—are available to anyone, any time, at little or no cost other than a donation to the "coffee-and-cookie-money" basket.

#### Other Treatments

Other forms of treatment such as psychotherapy, acupuncture, group therapies other than 12-step programs, hypnosis, and self-help techniques such as relaxation techniques may be of some value, but they are seldom effective in completely removing the **impulses** or cravings associated with addiction. Psychotherapy, for example, can be extremely useful for treating some of the depression, shame, or anxiety associated with some addictions, and it can also help resolve issues surrounding childhood abuse or neglect, but it is not likely to stop the acting-out impulsive behaviors or drug abuse that arose from those issues. Hypnosis and deep relaxation have been shown to reduce episodes of hair-pulling characteristic of the impulse control disorder **trichotillomania**, but relaxation, even the profound relaxation seen in hypnosis, does not seem to treat the addiction unless it is accompanied by cognitive behavioral therapy.

### **Principles of Effective Treatment**

The National Institute on Drug Abuse has analyzed research and statistical data to develop several treatment principles to guide anyone seeking help or establishing addiction treatment programs. They are summarized as follows:.

 No single treatment is appropriate for all individuals. Matching treatment settings, interventions, and services to each individual's particular problems and needs is critical to his or her ultimate success in returning to productive functioning in the family, school, workplace, and society.

- 2. Treatment needs to be readily available. Because individuals who are addicted to drugs may be uncertain about entering treatment, taking advantage of the moment they are ready is crucial.
- 3. Effective treatment attends to the medical, psychological, social, vocational, and legal needs of the individual, not just his or her drug use.
- 4. An individual's treatment and services plan must be assessed continually and modified as necessary to ensure that the plan meets the person's changing needs. A patient may require varying combinations of counseling, psychotherapy, medication, other medical services, family therapy, parenting instruction, vocational rehabilitation, and social and legal services. It is critical that the treatment approach be appropriate to the individual's age, gender, ethnicity, and culture.
- 5. Remaining in treatment for an adequate period of time is critical for treatment effectiveness. The appropriate duration for an individual depends on his or her problems and needs, but research indicates that for most patients it should be at least 90 days. After that, additional treatment can produce more progress.
- 6. Counseling and other behavioral therapies are critical components of effective treatment so that patients can address issues of motivation, build skills to resist drug use, replace drug-using activities with constructive and rewarding nondrug-using activities, and improve problem-solving abilities. Behavioral therapy also facilitates interpersonal relationships.
- 7. Medications are an important element of treatment for many patients, especially when combined with counseling and other behavioral therapies. For patients with mental disorders, both behavioral treatments and medications can be critically important.
- 8. Patients presenting with one co-occurring condition should be assessed and treated for the other in an integrated way.
- 9. Medical detoxification is only the first stage of addiction treatment and by itself does little to change long-term drug use.
- 10. Treatment does not need to be voluntary to be effective. Strong motivation in the form of sanctions or family enticements, employment requirements, or the criminal justice system can significantly increase treatment entry and retention rates.
- 11. Drug use during treatment must be monitored through urinalysis or other tests to help the patient withstand urges to use drugs. It also can provide early evidence of drug use so that the individual's treatment plan can be adjusted.
- 12. Treatment programs should provide assessment for HIV/AIDS, hepatitis B and C, tuberculosis and other infectious diseases, and counseling to help patients modify or change behaviors that place themselves or others at risk of infection.
- 13. Recovery from drug addiction can be a long-term process and frequently requires multiple episodes of treatment. As with other chronic illnesses, relapses to drug use can occur during or after successful treatment episodes. Addicted individuals may require prolonged treatment and multiple episodes of treatment to achieve long-term abstinence and fully restored functioning. Participation in self-help support programs during and following treatment often is helpful in maintaining abstinence.

# Continuing Care

The final stage of treatment is continuing care, also known as sustained recovery management, which encompasses both the immediate weeks after rehabilitation and a longer-term plan for post-treatment monitoring and re-evaluation, links to supportive services, crisis management, and, if necessary, re-intervention. A comprehensive chronic-care model is evolving out of a greater understanding of addiction as a brain disease requiring lifelong management. Much like diabetes, hypertension, or depression, the disease does not disappear but goes into remission, and thus can become symptomatic and troublesome at other stages of life. Just as diabetics check their sugar levels, hypertensives test their blood pressure, and people with depression adjust medications when necessary, addicts must learn to identify and treat any signs that their disease is re-emerging.

After rehabilitation, addicts should periodically participate in counseling or support services provided in therapeutic settings—12-step meetings, family and individual counseling sessions, even telephone contact with former or current therapists. These sessions provide tremendous help to an addict trying to re-enter a former life. AA, in particular, regardless of the nature of the addiction or whether the addict subscribes to its spiritual perspective, has provided substantial help to addicts for over 70 years, and many addicts of all kinds credit the organization with their continued recovery.

Adolescent programs often require multidimensional therapy, which involves the whole family, sometimes in community settings, and usually includes random drug testing to ensure abstinence. The adolescent meets with the therapist apart from family members to learn new behaviors, how to cope with stress, and how to solve problems in a productive way. The family meets to gain educational and psychological insights and develop new understanding about how to interact with the adolescent. Issues of trust, betrayal, and anger are a frequent focus in this therapy. Sometimes family counseling may take place in schools, juvenile justice centers, or churches, as well as clinics.

# What to Do If You Have a Problem If You're not Sure You have a Problem:

- Try to reduce or stop the behavior or drug use by yourself; be honest with yourself about your frequency.
- See a physician yourself or ask parents to get professional help and inquire about medications to treat anxiety, depression, or any other contributory disorders; ask about agonists or antagonists that treat drug use directly.

### If you have a problem but don't want to enter a residential program:

- Talk to a psychiatrist or other counselor in private practice; start with school counselors if necessary.
- Talk a member of the clergy.
- Try attending AA or other community support meetings; sometimes other addicts can help point you in the direction of help.
- If you are abusing opiates, see a physician about receiving a prescription for buprenorphine.
- Avoid drug-using friends and situations; if you have an impulse control disorder, try to avoid triggers.

If you cannot control your addiction and find yourself continuing the behavior despite negative consequences, seek help immediately from any of the following sources:

- Parents
- · School counselor
- Clergy
- Physician
- Psychologist
- AA or other 12-step groups
- Community mental health services

Source: Adapted from Hoffman, 2007.

# Other Approaches

Some addictions specialists do not subscribe to the abstinence-only traditional view of recovery and tend to support more behavior-centered approaches and **alternative addiction treatments** such as harm reduction programs that help addicts reduce their use or mitigate the harmful consequences of their use. They believe that strongly motivated individuals with adequate support systems in their families and communities can learn, through counseling of often relatively short duration, how to analyze and moderate their addiction or quit entirely without lifelong involvement in 12-step programs such as AA. Others suggest that circumstances influence addictive use of substances; as circumstances change, so does the addictive behavior. An example is that of Vietnam War veterans. According to federally funded studies, nearly half of all the veterans experimented with heroin or **opium** while in Vietnam, but only about 10 percent continued use of the drug once they returned home, and only 1 percent developed a long-term addiction.

One program that rejects traditional abstinence programs in favor of strategies that attempt to help drinkers moderate their level of intake is Moderation Management (MM). More secular programs that do not emphasize the spiritual aspects of addiction and recovery include Rational Recovery (RR), Secular Organizations for Sobriety (SOS), and Self Management And Recovery Training (SMART).

Other treatments may be used to supplement standard treatment or ease some of the symptoms addicts experience during early rehabilitation and recovery. Acupuncture, biofeedback, nutritional therapy, meditation, and massage can be very helpful for many.

# Finding Treatment

Although experts recommend that anyone seeking treatment consult a reputable source such as a family doctor, most physicians or other medical personnel receive little to no training in **addiction medicine**. Wading through the Yellow Pages or Internet sites is often counterproductive or even dangerous. Advertisements cannot always be trusted and charlatans are everywhere.

Recognizing the difficulty that many encounter when trying to find suitable therapists or treatment approaches, several professional organizations have posted guidelines on their web sites. Among these are the American Society of Addiction Medicine and the American

Academy of Addiction Psychiatry, two organizations dedicated to improving the quality of and access to treatment. The evolution of these organizations during the latter half of the 20th century represents formal recognition of addiction as a medical specialty and helps support greater research into the disease. The NIDA and other research groups dedicated to improving addictions **prevention** and treatment have addressed the issue.

### **Choosing Treatment Providers**

Families and others struggling to select a treatment plan or facility are often bewildered by the wide array of options available. The National Institute on Drug Abuse and other addictions experts suggest some considerations that should be taken into account.

### General information about treatment and treatment goals:

- Avoid treatment programs that are not evidence-based or mainstream; unusual
  approaches or programs claiming to treat addiction quickly or permanently
  should be carefully scrutinized, especially those discovered through Internet
  surfing or word-of-mouth information passed on by people other than treatment
  professionals.
- Even if you subscribe to their religious philosophy, avoid programs that promise to treat addictions through religious means alone.
- Try to visit the residential facility before committing to treatment there.
- Understand that treatment should continue 90 days if the addict is get maximize benefit.
- Be sure the severity of the disease is adequately assessed before deciding on or agreeing to a treatment program.
- Militaristic boot camps often do more harm than good.
- Do not settle for detoxification alone; if there is no treatment after detox, relapse may occur within days.
- Understand that addiction is a chronic, relapsing disease, and that a relapse is not indicative of treatment failure. Even after treatment, many addicts relapse several times before they can achieve permanent abstinence, but the earlier the treatment begins and the longer the addict stays in continuing care, the less likely relapse becomes.
- Recognize that the ultimate goal is for the addict to change his or her lifestyle; stress the need for personal responsibility to recognize, manage, and monitor symptoms that may be present for a lifetime.
- Beware of any treatment plan or facility that claims to have a 90 percent success rate; no treatment facility can promise that, in part because a measure of the success of treatment is determined by long-term maintenance or abstinence.
- Beware of any treatment plan that has a very structured program; within reason, treatment should be adapted to the needs of each individual rather than a one-size-fits-all approach.

### Questions to ask of treatment programs or facilities:

- How will it address the addict's unique behavioral or emotional issues?
- What facilities and staff does it have to treat co-occurring disorders?

- What are the professional credentials of its staff?
- How will the program or facility address age, gender, cultural, and educational considerations?
- What levels of care are offered and how are they determined?
- Does the facility or program have any published material that can document its success or effectiveness rates?
- Will medication be prescribed and, if so, what is it likely to be?
- What programs are in place specifically for teens?
- How long, on average, has the facility retained its counselors?
- In the case of adolescents, how does the program involve the family in the child's overall treatment plan?
- Does the facility have a psychiatrist on staff?
- What are the provisions for continued support after formal treatment?
- What does it view as the ultimate treatment goals?

Source: Adapted from Home Box Office, 2007.

#### Barriers to Treatment

Once appropriate treatment strategies are determined, figuring out how to pay for them can be daunting. Managed healthcare plans for the most part limit the time addicts can stay in residential treatment, and there is often a restriction on the amount they will pay for prescribed medications. With inpatient rehabilitation costing up to \$50,000 a month, and some drugs used in treatment averaging nearly \$200 a month, many people cannot afford treatment. For those with no health insurance or inadequate insurance, Medicaid, Medicare, or block grants may cover treatment, but coverage may be limited to certain pre-approved facilities. Many community-based programs are available in hospitals or clinics, but these are often overcrowded and have long waiting lists.

Some states have passed laws requiring insurers to cover addiction treatment, and there are efforts in Congress at the federal level to require insurance companies to provide the same type of coverage for addiction that they do for other medical conditions. Many employers, persuaded by the significant savings treatment produces in terms of reduced healthcare costs and restored productivity, have established Employee Assistance Programs that offer aftercare and insurance assistance to employees.

The stigmatization associated with addiction prevents many addicts from admitting their problem, much less seeking treatment, and the misperception that treating addicts does not work compounds the problem. Gradually, however, attitudes toward addiction are changing, so that what was once viewed as a shameful character deficit is increasingly accepted as a public health issue. As this occurs, experts hope that treatment barriers will crumble so that everyone, regardless of their ability to pay, has a good chance for recovery through adequate treatment. With the right combination of medication and therapy, the NIDA reports, it may someday be possible to actually reset the brain and allow every addict to regain the neurological balance necessary for good health.

#### Statistics

The following drug-use statistics are courtesy of the U.S. Substance Abuse and Mental Health Services Administration (SAMHSA) 2006 surveys of drug use and health. For additional statistics, see Appendix D.

- Adults aged 21 or older who had first used alcohol before age 21 were more likely than adults who had their first drink at age 21 or older to be classified with alcohol dependence or abuse (9.6 vs. 2.4 percent).
- There were 4 million persons aged 12 or older (1.6 percent of the population) who received some kind of treatment for a problem related to the use of alcohol or illicit drugs in 2006. More than half (2.2 million) received treatment at a self-help group. There were 1.6 million persons who received treatment at a rehabilitation facility as an outpatient, 1.1 million at a mental health center as an outpatient, 934,000 at a rehabilitation facility as an inpatient, 816,000 at a hospital as an inpatient, 610,000 at a private doctor's office, 420,000 at a prison or jail, and 397,000 at an emergency room. None of these estimates changed significantly between 2005 and 2006.
- More than half (2.5 million) of the 4 million persons who received treatment for a substance use problem in the year prior to the survey received treatment for alcohol use during their most recent treatment. There were 1.2 million persons who received treatment for marijuana use during their most recent treatment. Estimates for other drugs were 928,000 persons for cocaine, 547,000 for pain relievers, 535,000 for stimulants, 466,000 for heroin, and 442,000 for hallucinogens.
- In 2006, the number of persons aged 12 or older needing treatment for an illicit drug or alcohol use problem was 23.6 million (9.6 percent of the population aged 12 or older). Of these, 2.5 million (1 percent of persons aged 12 or older and 10.8 percent of those who needed treatment) received treatment at a specialty facility. Thus, there were 21.1 million persons (8.6 percent of the population aged 12 or older) who needed treatment for an illicit drug or alcohol use problem but did not receive treatment at a specialty substance abuse facility in the year prior to the survey.
- Of the 21.1 million people in 2006 who were classified as needing substance use treatment but did not receive treatment at a specialty facility in the year prior to the survey, 940,000 persons (4.5 percent) reported that they felt they needed treatment for their illicit drug or alcohol use problem. Of these 940,000 persons who felt they needed treatment, 314,000 (33.5 percent) reported that they made an effort to get treatment, and 625,000 (66.5 percent) reported making no effort to get treatment.
- The number of people who felt they needed treatment and made an effort to get it among those who needed but did not receive treatment was not statistically different in 2006 (314,000) from the number reported in 2005 (296,000).

# Further Reading

Califano, Joseph A., Jr. *High Society: How Substance Abuse Ravages America and What to Do About It.* New York: Perseus Books, 2007.

Engs, Ruth C., ed. Controversies in the Addiction Field. Dubuque, IA: Kendall-Hunt, 1990.

Halpern, John H. Addiction Is a Disease. Psychiatric Times October 2002: 19(10), 54-55.

Hoffman, John, and Froemke, Susan, eds. Addiction: Why Can't They Just Stop? New York: Rodale, 2007.

Home Box Office (HBO). In partnership with the Robert Wood Johnson Foundation, the National Institute on Drug Abuse, and the National Institute on Alcohol Abuse and Alcoholism. *Addiction: Why Can't They Just Stop?* Documentary. March 2007.

Kaminer, Y., Bukstein, O., and Tarter, R. The Teen Addiction Severity Index: Rationale and Reliability. *The International Journal of the Addictions* 1991: 26, 219–226.

Ketcham, Katherine, and Asbury, William. Beyond the Influence: Understanding and Defeating Alco-holism. New York: Bantam Books, 2000.

Ketcham, Katherine, and Pace, Nicholas A. *Teens Under the Influence: The Truth About Kids, Alcohol, and Other Drugs.* New York: Ballantine Books, 2003.

Lemanski, Michael. A History of Addiction and Recovery in the United States. Tucson, AZ: See Sharp Press, 2001.

Lewis, D. C. A Disease Model of Addiction. In Miller, N. S., ed., *Principles of Addiction Medicine*. Chevy Chase, MD: American Society on Addiction Medicine, 1993.

Marlatt, G. Alan, ed. *Harm Reduction: Pragmatic Strategies for Managing High-Risk Behaviors.* New York: The Guilford Press, 1998.

Milam, James and Ketcham, Katherine. Under the Influence: A Guide to the Myths and Realities of Alcoholism. New York: Bantam Books, 1983.

Miller, Shannon C. Language and Addiction. American Journal of Psychiatry 2006: 163, 2015.

Peele, Stanton. 7 Tools to Beat Addiction. New York: Three Rivers Press, 2004.

Potenza, Marc N. Should Addictive Disorders Include Non-Substance-Related Conditions? Addiction 2006: 101(s1), 142–151.

Schaler, Jeffrey A. Addiction Is a Choice. Psychiatric Times October 2002: 19(10), 54, 62.

Thombs, Dennis L. *Introduction to Addictive Behaviors*. 3rd Edition. New York: The Guilford Press, 2006.

U.S. Department of Health and Human Services, National Cancer Institute (NCI), December 2007. Retrieved from http://www.cancer.gov

U.S. Department of Health and Human Services, National Institute of Dental and Craniofacial Research (NIDCR), February 2008. Retrieved from http://www.nidcr.nih.gov

U.S. Department of Health and Human Services, National Institute of Mental Health (NIMH), March 2008. Retrieved from http://www.nimh.nih.gov

U.S. Department of Health and Human Services, National Institute on Alcohol Abuse and Alcoholism (NIAAA), July 2007. Retrieved from http://www.niaaa.nih.gov

U.S. Department of Health and Human Services, National Institute on Drug Abuse (NIDA), June 2007. Retrieved from http://www.nida.gov

**Trichotillomania** The American Psychiatric Association's *Diagnostic and Statistical Manual of Mental Disorders* describes trichotillomania as a disorder in which the individual pulls out or damages his or her hair so that there is noticeable hair loss severe enough to affect the individual's social functioning. The most common sites where hair is pulled are the head, eyebrows, and eyelashes, but it can occur anywhere on the body.

Hair-pulling can emerge when the individual is under stress or when he or she is relaxed and distracted, often while reading or watching television. It may be in response to a compelling but unconscious urge or to efforts to suppress that urge. Instead of pulling out their hair, some people bite or eat their hair, pull the hair of others, or pluck hair-like fibers from inanimate objects such as dolls or rugs. Although certain dermatological or other conditions can result in hair loss and damage to the scalp, laboratory analysis and physical examination by a trained professional can identify the characteristic damage that is diagnostic of the condition.

A disorder predominantly affecting females that usually begins in early adolescence, trichotillomania has been associated in anecdotal family studies with **obsessive-compulsive disorder** (OCD). Although study results are not statistically significant, this suggests to many experts that trichotillomania shares with OCD a common neurological pathway for compulsive behavior. However, a critical difference is that hair pulling, to most of the people who suffer from it, relieves anxiety and can be very gratifying—a hallmark of an **impulse control disorder** rather than an OCD. Individuals with trichotillomania tend to be nail biters, skin pickers, or compulsive scratchers, and are more likely to suffer from anxiety or mood disorders.

Trichotillomania is best treated with a combination of antidepressants or other medications and cognitive behavioral therapy; specific behavioral techniques that have shown the most promise include habit-reversal therapy in which the patient learns to substitute a benign behavior for the more destructive one.

### DSM Criteria for Diagnosing Trichotillomania

The following criteria used for diagnosing trichotillomania have been adapted from the 4th edition of the American Psychiatric Association's *Diagnostic and Statistical Manual of Mental Disorders (DSM)*.

In trichotillomania, the person:

- 1. repeatedly pulls out his or her own hair to the extent that there is significant and noticeable loss of hair;
- 2. displays increasing tension just before pulling hair or trying to resist the urge to pull hair;
- 3. receives pleasure or gratification from hair pulling;
- 4. is not suffering from another mental or medical disorder that would account for the hair-pulling behavior.
- 5. experiences significant distress and impairment in daily social, academic, or occupational activities as a result of hair-pulling urges and behaviors.

Source: Adapted from American Psychiatric Association, 2000.

### Further Reading

American Psychiatric Association. *Diagnostic and Statistical Manual of Mental Disorders*, 4th Edition, Text Revision. Washington, DC: American Psychiatric Association, 2000.

Erickson, Carlton K. The Science of Addiction: From Neurobiology to Treatment. New York: Norton, 2007.

Grant, Jon E., and Kim, S. W. Stop Me Because I Can't Stop Myself: Taking Control of Impulsive Behavior. New York: McGraw-Hill, 2003.

Penzel, Fred. *The Hair-Pulling Problem: A Complete Guide to Trichotillomania*. New York: Oxford University Press, 2003.

**Tryptamines.** See Psilocybin and Psilocin.

Twelve-Step Programs The 1930s witnessed the historic founding of the first 12-step treatment program when Alcoholics Anonymous (AA) was formed, an organization on

which dozens of others have since been modeled. In 1939, AA produced its 12 steps to **recovery** based on a series of specific principles that **Bill Wilson** (1895–1971) and **Bob Smith** (1879–1950), the alcoholic founders, developed to help guide other drinkers through recovery. With membership requiring only a desire to quit drinking, the AA program transformed **alcoholism** treatment and helped millions of formerly hopeless alcoholics recover permanently. The focus of treatment is simple: in coming together in fellowship, members share their hope, strength, and experience to help others stop drinking and regain their physical, mental, and spiritual health.

Rather than a prescription for recovery, the 12 steps are principles that guide members seeking to address their **addiction**. Frequent meetings generally consist of sharing experiences and wisdom as well as readings from *Alcoholics Anonymous: The Big Book*, the basic text of AA. There is usually a strong focus on spiritual growth that, for some, is a religious

### The Twelve Steps of Alcoholics Anonymous\*

- 1. We admitted we were powerless over alcohol—that our lives had become unmanageable.
- 2. Came to believe that a Power greater than ourselves could restore us to sanity.
- Made a decision to turn our will and our lives over to the care of God as we understood Him.
- 4. Made a searching and fearless moral inventory of ourselves.
- 5. Admitted to God, to ourselves, and to another human being the exact nature of our wrongs.
- 6. Were entirely ready to have God remove all these defects of character.
- 7. Humbly asked Him to remove our shortcomings.
- 8. Made a list of all persons we had harmed, and became willing to make amends to them all.
- 9. Made direct amends to such people wherever possible, except when to do so would injure them or others.
- Continued to take personal inventory and when we were wrong promptly admitted it.
- 11. Sought through prayer and meditation to improve our conscious contact with God as we understood Him, praying only for knowledge of His Will for us and the power to carry that out.
- 12. Having had a spiritual awakening as the result of these steps, we tried to carry this message to alcoholics, and to practice these principles in all our affairs.

\*The Twelve Steps and Twelve Traditions are reprinted with permission of Alcoholics Anonymous World Services, Inc. (AAWS). Permission to reprint the Twelve Steps and Twelve Traditions does not mean that AAWS has reviewed or approved the contents of this publication, or that AA necessarily agrees with the views expressed herein. AA is a program of recovery from alcoholism only—use of the Twelve Steps and Twelve Traditions in connection with programs and activities which are patterned after AA, but which address other problems, or in any other non-AA context, does not imply otherwise.

Source: Alcoholics Anonymous. http://www.alcoholics-anonymous.org

journey. For others, the experience is embodied in AA's philosophy of reaching out to other addicts through fellowship and service, a healing and maturing process that takes place over a lifetime and is considered critical to recovery. Many 12-step members who resist the religious perspective have found that their desire to be free of addiction can be a viable substitute for the higher power or deity to whom other members might direct their appeals and prayers. Exploring the 12 steps together and sharing common experiences have been shown to create a solid support structure on which millions of former and current members have been able to rebuild their lives.

### The Twelve Traditions of Alcoholics Anonymous\*

- 1. Our common welfare should come first; personal recovery depends upon AA unity.
- 2. For our group purpose there is but one ultimate authority—a loving God as He may express Himself in our group conscience. Our leaders are but trusted servants; they do not govern.
- 3. The only requirement for AA membership is a desire to stop drinking.
- 4. Each group should be autonomous except in matters affecting other groups or AA as a whole.
- Each group has but one primary purpose—to carry its message to the alcoholic who still suffers.
- 6. An AA group ought never endorse, finance, or lend the AA name to any related facility or outside enterprise, lest problems of money, property, and prestige divert us from our primary purpose.
- 7. Every AA group ought to be fully self-supporting, declining outside contributions.
- 8. AA should remain forever nonprofessional, but our service centers may employ special workers.
- 9. AA, as such, ought never be organized; but we may create service boards or committees directly responsible to those they serve.
- 10. AA has no opinion on outside issues; hence the AA name ought never be drawn into public controversy.
- 11. Our public relations policy is based on attraction rather than promotion; we need always maintain personal anonymity at the level of press, radio, and films.
- 12. Anonymity is the spiritual foundation of all our traditions, ever reminding us to place principles before personalities.

\*The Twelve Steps and Twelve Traditions are reprinted with permission of Alcoholics Anonymous World Services, Inc. (AAWS). Permission to reprint the Twelve Steps and Twelve Traditions does not mean that AAWS has reviewed or approved the contents of this publication, or that AA necessarily agrees with the views expressed herein. AA is a program of recovery from alcoholism only—use of the Twelve Steps and Twelve Traditions in connection with programs and activities which are patterned after AA, but which address other problems, or in any other non-AA context, does not imply otherwise.

Source: Alcoholics Anonymous. http://www.alcoholics-anonymous.org

Recognizing that any organization, no matter how loosely structured, must have a central philosophy and a governing framework, AA developed a set of 12 traditions; these were designed to prevent the development of a hierarchical power structure among members or service personnel and to reinforce the unifying, egalitarian spirit of local AA groups.

AA's 12 steps and 12 traditions have been adapted by other addiction treatment groups that have altered words or principles only as necessary to define their philosophy and goals appropriately. The traditions ensure that the organizations can provide an accessible, safe, therapeutic environment in which addicts find acceptance, support, and fellowship, and thus they represent a form of group therapy that has saved millions from the ravages of addiction. Although modern research into the neurobiology of addiction has shown that medications and other forms of counseling such as cognitive behavioral therapy also produce effective results, 12-step organizations have a very important and in some cases essential role in helping addicts take critical steps toward recovery and maintenance of long-term sobriety.

Twelve-step addiction-related groups, many of which include additional links to help-ful resources and other 12-step programs, include the following. On many of their websites are self-assessment questionnaire to help people determine whether they or someone they care about have a problem with addiction.

- Alcoholics Anonymous
- All Addictions Anonymous
- Cocaine Anonymous
- Compulsive Eaters Anonymous
- Crystal Meth Anonymous
- Debtors Anonymous
- Dual Recovery Anonymous
- Eating Disorders Anonymous
- Food Addicts Anonymous
- Gamblers Anonymous
- Gamers Anonymous
- GreySheeters Anonymous (overeating)
- Marijuana Anonymous
- Narcotics Anonymous
- Nicotine Anonymous
- On-Line Gamers Anonymous
- Overeaters Anonymous
- Rageaholics Anonymous
- Sex Addicts Anonymous
- Sex and Love Addicts Anonymous
- Sexaholics Anonymous
- Sexual Compulsives Anonymous
- Sexual Recovery Anonymous
- Spenders Anonymous

Many self-help support groups for the families and friends of people suffering from addictions of various types have emerged based on the 12-step model. These include:

- Adult Children of Alcoholics (regarding alcoholism)
- Al-Anon/Alateen (regarding alcoholism)

- Co-Anon (regarding cocaine)
- Co-Sex and Love Addicts Anonymous (regarding codependency and sexual addiction)
- Families Anonymous (addiction in general)
- Gam-Anon (regarding pathological gambling)
- Nar-Anon (regarding narcotics)
- S-Anon (regarding sexual addiction)

Several websites serve as clearinghouses that provide general information and links to 12-step organizations:

- http://www.myaddiction.com
- http://www.serenityfound.org
- http://www.12step.org

# Further Reading

Carnes, Patrick. A Gentle Path Through the Twelve Steps. Center City, MN: Hazelden Foundation, 1993.



**Ultram.** See Tramadol.



Valium. See Benzodiazepines.

Varenicline. See Addiction Medications.

Ventral Tegmental Area. See Brain and Addiction.

Vicodin, Vicoprofen. See Hydrocodone.

Vivitrol. See Addiction Medications.

**Volkow, Nora (1956–)** Born in 1956 in Mexico, Nora Volkow is the great-granddaughter of the Russian revolutionary Leon Trotsky and the current Director of the National Institute on Drug Abuse (NIDA), the arm of the National Institutes of Health devoted to research into drug **abuse** and to the dissemination of information to both the public and the scientific community on issues related to drug use and neurology. An eminent psychiatrist, Volkow is considered one of the world's foremost experts on **addiction**, and she has pioneered the use of **brain** imaging to investigate the toxic effects of drugs and why addiction must be considered a disease of the brain. Her studies have documented changes in the dopamine system affecting the frontal brain regions involved with motivation, drive, and pleasure, and the decline of brain dopamine function with age. Other important work includes her investigations into the effects of **stimulants** on mechanisms of reward, reinforcement, and learning in the brain and how these improve attention and performance. She has also made important contributions to the neurobiology of obesity, attention-deficit hyperactivity disorder (ADHD), and the behavioral changes that occur with aging.

Volkow earned her medical degree from the National University of Mexico in Mexico City, where she received the Premio Robins award for best medical student of her generation. Her psychiatric residency was at New York University. She spent most of her professional career at the Department of Energy's Brookhaven National Laboratory in New York, where she held several leadership positions including Director of Nuclear Medicine, Chairman of the Medical Department, and Associate Director for Life Sciences. Volkow was also a Professor in the Department of Psychiatry and Associate Dean of the Medical School at the State University of New York (SUNY)-Stony Brook. She was appointed to the NIDA in May of 2003.



Dr. Nora Volkow, Director, National Institute on Drug Abuse. (Courtesy of Nora Volkow)

Volkow has published more than 380 peer-reviewed articles and more than 60 book chapters and non-peer-reviewed manuscripts, and has also edited 3 books on the use of neuroimaging in studying mental and addictive disorders. She was recently named one of *Time* magazine's "Top 100 People Who Shape our World" and was included as one of the 20 people to watch by *Newsweek* magazine in its "Who's Next in 2007" feature. She was also named "Innovator of the Year" by *U.S. News & World Report* in 2000.

# Further Reading

Biegon, Anat, and Volkow, Nora. Sites of Drug Action in the Human Brain. Boca Raton, FL: CRC Press, 1995.



War on Drugs In terms of official U.S. policy, the War on Drugs began in the late 1960s and early 1970s under the administration of Richard Nixon, who declared illicit drugs to be "public enemy number one in the United States." The Controlled Substances Act (CSA) that was passed in 1970 as a result of this declaration of war categorized different classes of drugs according to their potential for abuse, prescribed penalties for distribution and use, and laid out the legal parameters of the drug war. In 1973, shortly after the passage of the CSA, the Drug Enforcement Administration (DEA) was created to combine previous federal drug-fighting organizations under the Department of Justice. The Anti-Drug Abuse Acts of 1986 and 1988 redefined mandatory sentencing laws for possessing, using, or selling drugs, and an Office of National Drug Control Policy was created under a national drug "czar" for coordinating federal drug policies.

Many critics of the War on Drugs say it is nothing more than an attempt to infringe on personal rights by prohibiting people from using certain substances. In this respect, they say, it is no different from the **Prohibition** Act of the 1920s that banned alcohol and, just as that legislation proved to be a spectacular failure, so is the drug war. Statistics seem to support this allegation. Despite hundreds of billions of dollars spent on interdiction and law enforcement efforts, demand for drugs of abuse remains staggeringly high, especially in the United States, Europe, and the Far East, and it continues to grow. **Marijuana** production has increased dramatically on the domestic front, in Mexico, and especially in Canada, where Asian groups are reportedly beginning to dominate high-potency marijuana wholesale distribution systems.

The drug war is estimated to cost the United States about \$45 billion a year. However, many say this figure does not take into account hidden costs such as the disruption in lives that occurs when people are imprisoned for minor drug infractions, the diversion of police away from attending to more serious crimes, or the tensions and outright conflicts that arise with other nations over drug interdiction policies. Drugs are known to finance terrorism—especially the highly lucrative and productive poppy fields of Afghanistan—and the country's resurgent Taliban, which U.S. intelligence officials acknowledge is connected to Osama bin Laden and the al Qaeda organization, takes full advantage of the lush crop whose production levels continue to rise. The DEA reported in 2001 that the Taliban built its financial base from **heroin** trafficking, using it as a major source of funding. In 2006, the Taliban increased **opium** production by 57 percent over the previous year despite the presence of 35,000 NATO troops in the country. The figures for 2007 were even worse.



The U.S. Drug Enforcement Administration "arrests" of puppies like these have saved some of their lives. Rescued in raids, they had been cruelly exploited by Colombian drug dealers using the animals as mules to smuggle drugs into the United States. The puppies are cut open to have packets of drugs sewn in their stomachs in preparation for shipment to the United States. Of the puppies shown here, three died from infection. (*Drug Enforcement Administration, U.S. Department of Justice*)



The Drug Enforcement Administration displays a replica of an Elmo doll used to conceal four pounds of drugs taken from a methamphetamine distribution facility in the United States. The organization was affiliated with a California manufacturer making a highly potent form of the drug. (*Drug Enforcement Administration, U.S. Department of Justice*)

Critics cite these statistics, and many others that are equally disturbing, to support their contention that the War on Drugs has been lost. They suggest that the key to controlling rampant drug manufacture, distribution, and use is to reduce demand, and the way to do that is to legalize—or at least decriminalize—the drugs. They argue that this would topple the profit structure that fuels international crime and ensure that the drugs

that do get into user's hands are untainted. It would also provide substantial tax revenues that could be diverted to **treatment** rather than to the incarceration of victimless users.

However, other experts and some members of the general public insist the War on Drugs must continue. They believe that **decriminalization** would lead to vastly increased rates of drug abuse and give tacit permission, especially to adolescents, that using psychoactive substances is acceptable. Few, if any, politicians have the courage to argue in favor of decriminalization for fear of being branded pro-drug, and others state that dismantling the huge bureaucracy that the DEA represents at home and abroad is too disruptive and daunting a process, despite what some say is the overall ineffectiveness of the agency's efforts.

### Drug Enforcement Administration Report on State Efforts to Decriminalize Drugs

In fall 2002, drug decriminalization or legalization initiatives were on the ballot in several states. Widespread passage was expected but because of a strong grassroots movement by parents, antidrug coalitions, and law enforcement, 4 of the 6 initiatives failed. The results were:

- Arizona: 57 percent of voters killed a plan that would have made state law enforcement the broker for medicinal marijuana.
- Nevada: 61 percent of voters opposed a proposal that would have allowed anyone to possess up to 3 ounces of marijuana.
- Ohio: 67 percent opposed a proposal that would have allowed nonviolent drug offenders to seek treatment instead of serve jail time.
- South Dakota: 62 percent of voters defeated an industrial hemp initiative.
- Washington, DC: 78 percent of voters approved an initiative that would offer drug rehabilitation instead of prison for some nonviolent offenders.
- San Francisco: 63 percent approved a measure to have the city study growing and dispensing marijuana for medical purposes.


### Further Reading

Fisher, Gary L. Rethinking Our War on Drugs: Candid Talk about Controversial Issues. Westport, CT: Praeger, 2006.

### Waterpipe. See Hookah.

Wilson, William G. ("Bill W.") (1895–1971) So immediate were the euphoric effects of alcohol when he was introduced to the substance in the early 1900s that William Wilson, the founder of Alcoholics Anonymous (AA) who continues to be known affectionately within the organization as "Bill W.," said he had "found the elixir of life." Several years later, as a desperately ill alcoholic undergoing detoxification, he had a spiritual experience that convinced him God was showing him a path to healing; from that moment on, he wrote, his recovery from alcoholism began.

Despite a family history of alcoholism and marriage to Lois Burnham, a young woman who had earlier been involved in the temperance movement, Wilson made drinking a part of his life. As a soldier, then a businessman, he used alcohol to celebrate happy occasions or to alleviate his chronic depression, and he showed unmistakable signs of compulsive drinking very early in his drinking career. Although he managed to get through law school despite showing



Bill Wilson. (Courtesy of The Stepping Stones Foundation)

up drunk for his exams, he was too intoxicated to receive his diploma during commencement exercises and was not allowed to graduate. He went into business instead and initially did quite well, but gradually his alcoholism began to destroy his life. In less than 20 years, he went from being a healthy, successful young stock analyst to an unemployable alcoholic living on the charity of his in-laws.

In 1934, during his 4th incarceration at Manhattan's Towns Hospital where he was undergoing withdrawal from acute alcoholism, he was treated by William D. Silkworth (1873–1951), a neurologist regarded with great affection and esteem for his compassion and early support of the disease concept of alcoholism. After crying out in despair for help, Wilson claimed to have had a transcendent experience—a bright light and a feeling of great peace

flooded through him. When Wilson expressed to Silkworth his worry that the experience might have been nothing more than a hallucination associated with the DTs, the doctor urged him to view the event as divine and to use it as a tool for healing. If he did not, Silkworth warned, Wilson would either die or be incarcerated forever with alcoholic psychosis.

Newly determined, Wilson remained sober for months, but was badly tempted to drink again during a business trip to Akron, Ohio. Acting on his hunch that if he could talk to another alcoholic, perhaps they could remain sober together, he arranged to meet with a local Akron physician and struggling alcoholic named **Robert Smith** (1879–1950). Talking for hours, they discovered that bringing 2 or more alcoholics together could, indeed, help them both remain sober, and it was in this realization that the concept of AA was born.

Wilson began hosting meetings with alcoholics in his home focused on extending mutual support, accepting their own powerlessness over alcohol, and recognizing the need to yield control of their lives to a higher power—conceived of, by most members, as God. By 1937, when Wilson and Smith had shown that their program had helped 40 alcoholics become sober, they decided to formalize their message. Two years later, both in an effort to raise operating funds and to publicize their successful program more widely, Wilson began writing the official text of their fledgling organization. Originally titled *Alcoholics Anonymous*, the book is more familiarly known as *The Big Book* and is widely read and discussed in AA meetings all over the world. It contains stories of recovering alcoholics, lists the 12 steps to recovery that Wilson and Smith developed, and affirms that the only requirement for membership in AA is the desire to quit drinking.

Although Wilson has a well-deserved reputation as a social architect of great consequence for his contribution to public health, he is reported to have had an inflated ego and grandiose opinions that some found distasteful. However, the record also shows

that he refused an honorary law degree from Yale University, and, named one of the 20th century's 100 most important people by *Time* magazine, he maintained the anonymity principle of AA by refusing to allow his photograph to appear on the cover of the magazine.

Unable to overcome an **addiction** to nicotine, Wilson died in 1971 of emphysema and pneumonia. He described himself as a man who, "because of his bitter experience, discovered, slowly and through a conversion experience, a system of behavior and a series of actions that works for alcoholics who want to stop drinking." Once Wilson left Towns Hospital in 1934, he never drank alcohol again.

### Further Reading

Alcoholics Anonymous. *Alcoholics Anonymous (The Big Book)*, 3rd Edition. New York: Alcoholics Anonymous World Services, 1976.

Cheever, Susan. My Name Is Bill. Bill Wilson: His Life and the Creation of Alcoholics Anonymous. New York: Simon & Schuster, 2004.

Wing, Nell. Grateful to Have Been There: My 42 Years with Bill and Lois, and the Evolution of Alcoholics Anonymous. Revised Edition. Center City, MN: Hazelden Foundation, 1998.

**Withdrawal** Often cited as a symptom of **addiction**, many experts regard withdrawal as rebound hyperexcitability, a period during which the **brain** struggles to rebalance its normal level of **neurotransmitters** that had been disrupted by the artificial stimulus of drugs.

Sometimes referred to in its early acute stages as detoxification, withdrawal varies depending on the nature of the drug. Symptoms are usually most pronounced during withdrawal from alcohol, **opiates**, sedatives, and **anxiolytics**, and less so during withdrawal from **stimulants** like **amphetamines**, **cocaine**, and nicotine. The classic signs—tremor, nausea, diarrhea, anxiety, and depression—can range from relatively mild, as in hangovers, to severe, as in seizures and hallucinations.

In its early stages, withdrawal may require medical management in a hospital or residential facility where the patient can be monitored for adverse events and appropriate drugs such as tranquilizers or sedatives can be administered to alleviate some of the symptoms. In other cases, increasingly smaller doses of the addictive drug are given under tightly controlled conditions to wean the addict off the substance until he or she is stable.

Detoxification can take a few days, although very severe cases may take longer. According to the American Psychiatric Association, the half-life of a substance—the time it takes to reduce the amount of a drug in the body by one-half—seems to predict the course of withdrawal; the longer the intoxicating effect of the substance persists, the longer it will take for withdrawal to be completed.

See also Hangovers.

Women for Sobriety. See Alternative Addiction Treatment.

**Women, Pregnancy, and Drugs** Posing a substantial threat to a developing fetus, most addictive substances can cross the placental barrier uniting the mother and the unborn baby, resulting in a range of developmental or other problems such as fetal alcohol syndrome.

If the mother repeatedly doses herself with addictive substances, the fetus is likely to become addicted as well and may suffer **withdrawal** symptoms after birth.

### Women, Pregnancy, and Drugs

Women should not drink if they are pregnant, planning to become pregnant, or could become pregnant (i.e., sexually active and not using an effective form of birth control).

During pregnancy, the use of any drugs such as alcohol, nicotine, and other substances of abuse including prescription drugs can have very serious consequences depending on the drug in question and the degree to which the pregnant (or soon-to-be-pregnant) woman uses it. In the 1990s, the National Institute on Drug Abuse (NIDA) conducted a nationwide hospital survey to determine the extent of drug abuse among pregnant women in the United States. It showed that of the 4 million women who gave birth during the period, 757,000 (18.8 percent) women drank alcohol—among the most damaging drugs a pregnant woman can use—and 820,000 (20.4 percent) women smoked cigarettes during their pregnancies. The study also showed that 221,000 women (slightly over 5.5 percent) used illegal drugs during their pregnancies, with marijuana and cocaine being the most prevalent: 119,000 (2.9 percent) women reported use of marijuana and 45,000 (1.1 percent) reported use of cocaine. Rates of marijuana use were highest among those under 25 and rates of cocaine use were higher among those 25 and older. The survey estimated that the number of babies born to these women was 222,000, a close parallel to the number of mothers. Generally, rates of any illegal drug use were higher in women who were not married, had less than 16 years of formal education, were not working, and relied on some public source of funding to pay for their hospital stay.

The report also pointed to prevalence differences among ethnic groups. The estimated number of white women using illegal drugs during pregnancy was the largest at 113,000, with African-American women at 75,000 and Hispanic women at 28,000; other groups comprised the rest, about 5,000 women. As for legal drugs, estimates of alcohol use were also highest among white women at about 588,000, compared to 105,000 among African-American women and 54,000 among Hispanic women. Whites had the highest rates of cigarette use as well: 632,000 compared with 132,000 for African Americans and 36,000 for Hispanics.

#### Alcohol

Of the various drugs a pregnant woman might consume, alcohol is the most harmful to her fetus. Pregnant women are often told that whatever they drink, their fetuses drink as well, and babies undergoing critical organ and neurological development in the womb are exquisitely vulnerable to the damage alcohol causes. Ranging from mild to severe depending on the amount of alcohol the mother consumes and the stage of her pregnancy, the lifelong and often disabling effects—known collectively as fetal alcohol spectrum disorder or FASD—include the following:

- Small birth weight and size, including a small head
- Delayed or retarded intellectual development

- Facial abnormalities, some severe
- Ribcage deformities
- Missing toes and fingers
- Eyes that do not move properly
- Neurological impairment
- Major organ defects
- Poor coordination

#### Alcohol's Effects on the Fetus

Alcohol use during pregnancy reduces blood flow to the fetus, causes chemical damage to fetal tissues, and produces toxic byproducts during the breakdown of alcohol in the body. Although the highest risk is to babies whose mothers drink heavily, there is potential for harm even if pregnant women consume only a small amount of alcohol.

Given the risks, and given that FASD—while 100 percent preventable—is the major cause of birth defects around the world, experts advise that abstinence is the safest policy. In 1981 and again in 2005, the U.S. Surgeon General released advisories urging women who are pregnant or may become pregnant to avoid drinking entirely.

FASD represents a range of disorders from mild to extreme. Within this group are fetal alcohol syndrome (FAS), which affects babies the most severely and involves the worst birth defects and neurological problems, such as missing fingers or toes, facial deformities, small brain, and low IQ. Less severe forms of the FASD range of disorders are fetal alcohol effects (FAE), alcohol-related neurodevelopmental disorder (ARND), and alcohol-related birth defects (ARBD).

The data on whether nursing mothers can drink is not entirely clear, although some evidence suggests that alcohol may reduce the quantity of breast milk.

#### Fetal Alcohol Spectrum Disorders (FASDs)

### 1. What are FASDs?

The term fetal alcohol spectrum disorders (FASDs) has emerged to describe the spectrum of disorders related to fetal alcohol exposure. These effects can include physical, mental, behavioral, and learning disabilities, or a combination of these, with possible lifelong implications.

#### 2. What is FAS?

FAS stands for fetal alcohol syndrome. It is one of the leading known preventable causes of mental retardation and birth defects. FAS represents the severe end of a spectrum of effects. Fetal death is the most extreme outcome. FAS is characterized by abnormal facial features, growth deficiency, and central nervous system (CNS) problems. People with FAS can have difficulties with learning, memory, attention span, communication, vision, hearing, or a combination. These disorders often lead to difficulties in school and in getting along with others. FAS is a permanent condition. It affects every aspect of an individual's life and the lives of his or her family.

### 3. What are FAE, ARND, and ARBD?

Many terms have been used to describe children who have some, but not all, of the clinical signs of FAS. Three terms are fetal alcohol effects (FAE), alcohol-related neurodevelopmental disorder (ARND), and alcohol-related birth defects (ARBD). The term FAE has been used to describe behavioral and cognitive problems in children who were prenatally exposed to alcohol but who do not have all of the typical diagnostic features of FAS. People with ARND can have functional or mental problems including behavioral or cognitive deficits, or both. Examples are learning difficulties, poor school performance, and poor impulse control. They can have difficulties with mathematical skills, memory, attention, judgment, or a combination of these. People with ARBD can have problems with the heart, kidneys, bones, hearing, or a combination of these.

4. How common are fetal alcohol syndrome (FAS) and other FASDs?

The reported rates of FAS vary widely depending on the population studied and the surveillance methods used. Studies by the Centers for Disease Control and Prevention (CDC) show FAS rates ranging from 0.2 to 1.5 cases per 1,000 live births in different areas of the United States. Other prenatal alcohol-related conditions, such as ARND and ARBD, are believed to occur about 3 times as often as FAS.

#### 5. Can FASDs be treated?

FASDs are permanent conditions that last a lifetime. There is no cure for these conditions. However, FASDs can be completely prevented—if a woman does not drink alcohol while she is pregnant. With early identification and diagnosis, a child with an FASD can get services that can help him or her lead a more productive life.

6. If a woman has a FASD but does not drink during pregnancy, can her child have a FASD? Are FASDs hereditary?

FASDs are not genetic or hereditary. If a woman drinks alcohol during her pregnancy, her baby can be born with a FASD. But if a woman has an FASD, her own child cannot have it unless the mother drinks alcohol during pregnancy.

7. What are the economic consequences of FAS?

The 10th Special Report to the U.S. Congress on Alcohol and Health estimated the annual cost of FAS in 1998 to be \$2.8 billion. A recent report estimates that the lifetime cost for one individual with FAS in 2002 was \$2 million. This is an average for all people with FAS. People with severe problems, such as profound mental retardation, have much higher costs.

Source: Centers for Disease Control and Prevention. http://www.cdc.gov/ncbddd/fas/faqs.htm

#### FAQs about Pregnancy and Alcohol Use

1. Is there a safe time during pregnancy to drink alcohol?

No, there is no safe time during pregnancy to drink alcohol. Alcohol can have negative effects on a fetus in every trimester of pregnancy. Therefore,

women should not drink if they are pregnant, planning to become pregnant, or could become pregnant (i.e., sexually active and not using an effective form of birth control).

2. What is a "drink"? What if I drink only beer or wine coolers?

All drinks containing alcohol can hurt an unborn baby. A standard drink is defined as 0.6 ounces of pure alcohol. This is equivalent to one 12-ounce beer or wine cooler, one 5-ounce glass of wine, or 1.5 ounces of 80 proof distilled spirits (hard liquor). Some alcoholic drinks have high alcohol concentrations and come in larger containers (22- to 45-ounce containers). There is no safe kind of alcohol.

3. How does alcohol cause these problems?

Alcohol in the mother's blood crosses the placenta freely and enters the embryo or fetus through the umbilical cord. Alcohol exposure in the first 3 months of pregnancy can cause structural defects (e.g., facial changes). Growth and central nervous system problems can occur from drinking alcohol any time during pregnancy. The brain is developing throughout pregnancy, so it can be damaged at any time. For example, brain images of some people with FAS show that certain areas have not developed normally, that certain cells are not in their proper place and tissues have died in some areas.

4. If a woman is already pregnant, is there anything she can do to decrease the chances of having a child with a FASD?

If a woman is drinking during pregnancy, it is never too late for her to stop. The sooner she does, the better it will be for her baby. If she is unable to stop drinking, she should get help through local AA groups, alcohol treatment centers, or counselors. If a sexually active woman who is not *knowingly* pregnant is not using an effective form of birth control, she should not drink alcohol. She could be pregnant and not know it for several weeks or more.

5. If a woman who just learned she is pregnant stopped drinking now but was drinking in the first few weeks of her pregnancy, could her baby have a FASD?

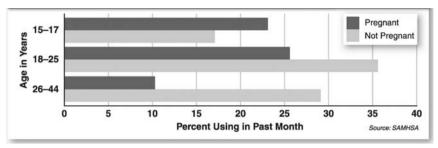
It is not possible to know what harm might have been done already. Some women can drink heavily during pregnancy and their babies do not seem to have any problems. Others drink less and their babies show various signs of alcohol exposure. Many body parts and organs are developing in the embryonic stage (weeks 3 to 8 of the pregnancy). This is the time when most women do not know they are pregnant.

6. Can a father's drinking cause FASDs?

FASDs are caused specifically by the mother's alcohol use during pregnancy. However, the father's role is important. He can help the woman avoid drinking alcohol during pregnancy. He can encourage her abstinence from alcohol by avoiding social situations that involve drinking. He can also help her by avoiding alcohol himself.

Source: Centers for Disease Control and Prevention. http://www.cdc.gov/ncbddd/fas/faqs.htm

# Smoking and Nicotine



Past-Month Cigarette Use among Women Aged 15–44, by Age and Pregnancy Status: 2005–2006 Combined

#### Fetal Alcohol Spectrum Disorders (FASD)

FASDs are permanent conditions. They last a lifetime and affect every aspect of a child's life and the lives of his or her family members. There is no cure for these conditions.

Health experts are alarmed that the gap between the rate of women who smoke and that of men has narrowed. This is due, statistics show, to the fact that more men quit smoking than women. Even though women smoke fewer cigarettes per day and tend to smoke products with lower **nicotine** content, it appears that female teens are taking up smoking in greater numbers than their male counterparts. There is also some evidence that women's rates of relapse are higher, which may be due in part to the fact that they do not seem to respond as well to nicotine replacement therapies. Other studies suggest that women's fear of the weight gain that can accompany quitting reinforces their smoking habit and may influence decisions to reject drugs like Zyban that in themselves can promote weight gain. Many experts recommend that **prevention** messages should be expanded to address self-image concerns of teen girls and young women. In addition to information that stresses the health dangers of smoking, they suggest that these messages emphasize that smoking and the illnesses it causes are much less attractive than temporary weight gain.

#### **Targeting Women Smokers**

Women have been extensively targeted in tobacco marketing, and tobacco companies have produced brands specifically for women. Such marketing toward women is dominated by themes of social desirability and independence, which are conveyed by advertisements featuring slim, attractive, and athletic models.

# **Smoking Statistics**

According to the U.S. Department of Health and Human Services' Centers for Disease Control and Prevention:

• Cigarette smoking kills an estimated 178,000 women in the United States annually. The 3 leading smoking-related causes of death in women are lung cancer (45,000), heart disease (40,000), and chronic lung disease (42,000).

- Ninety percent of all lung cancer deaths in women smokers are attributable
  to smoking. Since 1950, lung cancer deaths among women have increased by
  more than 600 percent. By 1987, lung cancer had surpassed breast cancer as
  the leading cause of cancer-related deaths in women.
- Women who smoke have an increased risk for other cancers, including cancers
  of the oral cavity, pharynx, larynx (voice box), esophagus, pancreas, kidney,
  bladder, and uterine cervix. Women who smoke double their risk for developing coronary heart disease and increase by more than tenfold their likelihood of
  dying from chronic obstructive pulmonary disease.
- Cigarette smoking increases the risk for infertility, preterm delivery, stillbirth, low birth weight, and sudden infant death syndrome (SIDS).
- Prevalence of cigarette smoking is highest among women who are American Indians or Alaska Natives (26.8 percent), followed by whites (20 percent), African Americans (17.3 percent), Hispanics (11.1 percent), and Asians—excluding Native Hawaiians and other Pacific Islanders (6.1 percent).
- Cigarette smoking estimates are highest for women with a General Educational Development (GED) diploma (38.8 percent) or 9-11 years of education (29 percent), and lowest for women with an undergraduate college degree (9.6 percent) or a graduate college degree (7.4 percent).
- Smoking prevalence is higher among women living below the poverty level (26.9 percent) compared with women living at or above the poverty level (17.6 percent).
- An estimated 18 percent of pregnant women aged 15 to 44 years smoke cigarettes, compared with 30 percent of nonpregnant women of the same age.
- Despite increased knowledge of the adverse health effects of smoking during pregnancy, survey data suggest that a substantial number of pregnant women and girls smoke.

Women who smoke have a higher incidence of reproductive disorders and usually enter menopause earlier than nonsmokers. If they take birth control pills, their risks of side effects and complications from taking the pills increase significantly. If pregnant women smoke, the problems are compounded. The nicotine in cigarettes crosses the placenta and can concentrate in the fetus, reaching levels 15 percent higher than those in the mother and causing the unborn child to become addicted and endure the distress of withdrawal, either after birth or when their smoking mothers stop breastfeeding. During gestation, the chemicals in cigarettes can deprive the fetus of oxygen and cause it to abort, a risk that is quadruple that of nonsmoking women. If the pregnancy continues to completion, the child may have a lower than normal birth weight, exhibit retarded development and learning difficulties later in life, or may even suffer from sudden death. In the last four decades, 94,000 infant deaths have been associated with mothers who smoked during the pregnancy. Other studies suggest that the children of smoking mothers are more likely to develop **conduct disorders** and become smokers themselves. This raises the intriguing possibility that smoking during pregnancy and using other addictive drugs affect the child's

developing **brain** circuitry in ways that make him or her more vulnerable to **addiction** later in life.

The U.S. Department of Health and Human Services' Substance Abuse and Mental Health Services Administration (SAMHSA) reports that:

- For women aged 15 to 44, combined data for 2005 and 2006 indicated that the rate of past-month cigarette use was lower for those who were pregnant (16.5 percent) than it was for those who were not pregnant (29.5 percent).
- Looking at combined 2005–2006 data, rates of past-month cigarette smoking were lower for pregnant women than nonpregnant women aged 26 to 44 (10.3 vs. 29.1 percent) and those aged 18 to 25 (25.6 vs. 35.6 percent). However, among those aged 15 to 17, the rate of cigarette smoking for pregnant women was higher than for nonpregnant women (23.1 vs. 17.1 percent), although the difference was not significant. Similar patterns were observed in the combined 2003–2004 data.

#### The Effect of Prenatal Exposure to Smoking on Later Tobacco Use among Girls

A National Institute of Drug Abuse (NIDA) study carried out during the 1990s documented a relationship between prenatal exposure to nicotine and adolescent's use of tobacco. It found that daughters of women who smoked cigarettes while they were pregnant are 4 times more likely to begin smoking during adolescence and to continue smoking than daughters of women who did not smoke during pregnancy. The study suggests that nicotine, which crosses the placental barrier, may affect the female fetus during an important period of development so as to predispose the brain to the addictive influence of nicotine many years later. Prenatal smoking by these mothers did not have a strong effect on sons' smoking, but it is not clear why. Male hormones or structural differences between male and female brains may protect the developing male brain, but how or why this might occur is not known.

Source: National Institute on Drug Abuse. http://www.nida.gov

#### FAQs about Pregnancy and Smoking

1. Can a pregnant woman take quit-smoking medications?

Anyone who is pregnant or thinks she might be pregnant should not use any type of smoking cessation medication without first consulting her doctor because these medications may present risks to mothers and their babies. The physician must decide the type of medication and the dosage that is safest.

Counseling is the treatment strongly preferred for pregnant women and the one that should be tried first. Several programs are tailored to address the concerns and needs of the pregnant smoker. One program is Great Start, which is sponsored by the American Legacy Foundation and the American

Cancer Society. State "quit lines" can provide free telephone counseling, mail helpful information, and refer smokers to other local resources.

2. Is it safe to smoke while breastfeeding?

The American Academy of Pediatrics stresses that it is always best for a nursing mother to quit smoking. If she can't quit, it recommends reducing the number of cigarettes smoked during the time she is breastfeeding. Maternal milk production is reduced in smokers compared with nonsmokers, and the production decreases as the number of cigarettes smoked per day increases.

3. How does smoking affect children and adolescents?

In general, young people who smoke are not as healthy as their peers. Smoking by children and adolescents impairs lung growth and reduces lung function. Teenage smokers suffer from shortness of breath almost 3 times as often as teens who don't smoke, and they produce phlegm more than twice as often. Early smoking is also related to respiratory infections, chronic cough, wheezing, periodontal problems, tooth loss, vision problems, and headaches.

Smoking at a young age increases the risk for lung cancer, and because most people who begin smoking in adolescence continue to smoke as adults, they have an increased risk for many types of cancer that escalates over time. Studies also have shown that early signs of heart disease and stroke can be found in adolescents who smoke.

# Drugs

Drug use during pregnancy can cause significant harm in addition to the baby's small birth weight or the withdrawal he or she is likely to suffer. If the mother injects the drugs, there is a substantial risk of transmitting serious infections such as hepatitis or AIDS to the child. Babies born to mothers using cocaine seem to be at higher risk for various problems, which may be associated with prenatal neglect rather than damage specifically related to the drug.

Specific drugs known to cause problems include:

- Ecstasy, Rohypnol, ketamine, methamphetamine, and LSD may increase the chance of miscarriage and premature delivery.
- Opiates can addict the fetus, leading to withdrawal symptoms from hours to days after birth, and may cause miscarriages or stillborn deliveries. **Heroin** is associated with small birth weight.
- Amphetamines can produce heart defects.
- The use of marijuana during pregnancy does not appear to increase the risk of birth
  defects even though its active ingredient, THC, crosses the placental barrier. However, there is evidence that babies born to marijuana-using mothers showed signs of
  neurological problems. As preschool- and school-age children, they had a greater incidence of attention and memory deficits.
- Caffeine in any form—from coffee, tea, soft drinks, or chocolate—increases the risk
  of miscarriage.

The data on the effects of addictive drugs other than alcohol and smoking-related chemicals on the developing fetus and the newborn baby during breastfeeding is incomplete. However, nursing mothers are advised not to take amphetamines, cocaine, heroin, or PCP, and must be informed of the many dangers of smoking or using alcohol. Antianxiety drugs, antidepressants, and antipsychotic medications, while safe for a pregnant or nursing mother if they are carefully administered under a physician's supervision, remain in the fetal system for a longer period of time than other classes of drugs, and should be avoided if possible.

# Further Reading

- Beers, Mark H., Porter, Robert, and Jones, Thomas, eds. *The Merck Manual*, 18th Edition. Whitehouse Station, NJ: Merck Research Laboratories, 2006.
- Califano, Joseph A., Jr. *High Society: How Substance Abuse Ravages America and What to Do About It.* New York: Perseus Books, 2007.
- Erickson, Carlton K. The Science of Addiction: From Neurobiology to Treatment. New York: Norton, 2007.
- Federal Trade Commission. October 2007. Retrieved from http://www.ftc.gov/opa/2007/04/ciga-retterpt.shtm
- Streissguth, Ann. Fetal Alcohol Syndrome: A Guide for Families and Communities. Baltimore, MD: Paul H. Brookes, 1997.
- U.S. Department of Health and Human Services. *Nicotine Addiction: A Report of the Surgeon General.* Centers for Disease Control and Prevention, Public Health Service, Center for Health Promotion and Education, Office on Smoking and Health, 1988.
- U.S. Department of Health and Human Services. *Targeting Tobacco Use: The Nation's Leading Cause of Death.* Centers for Disease Control and Prevention, 2003.
- U.S. Department of Health and Human Services. *The Health Consequences of Smoking: A Report of the Surgeon General.* Centers for Disease Control and Prevention, National Center for Chronic Disease Prevention and Health Promotion, Office on Smoking and Health, 2004.
- U.S. Department of Health and Human Services. *The Health Consequences of Involuntary Exposure to Tobacco Smoke: A Report of the Surgeon General.* Centers for Disease Control and Prevention, National Center for Chronic Disease Prevention and Health Promotion, Office on Smoking and Health, 2006.
- U.S. Department of Health and Human Services. *Results from the 2006 National Survey on Drug Use and Health: National Findings.* Substance Abuse and Mental Health Services Administration (SAMHSA), Office of Applied Studies. DHHS Publication No. SMA 07-4293, 2007.
- U.S. Department of Health and Human Services, Centers for Disease Control and Prevention (CDC), January 2008. Retrieved from http://apps.nccd.cdc.gov/osh\_faq
- U.S. Department of Health and Human Services, Centers for Disease Control and Prevention (CDC), November 2007. Retrieved from http://www.cdc.gov/tobacco
- U.S. Department of Health and Human Services, National Cancer Institute (NCI), December 2007. Retrieved from http://www.cancer.gov
- U.S. Department of Health and Human Services, National Institute on Drug Abuse. *Research Report Series: Tobacco Addiction*. NIH Publication No. 06-4342, July 2006.
- U.S. Environmental Protection Agency. Respiratory Health Effects of Passive Smoking: Lung Cancer and Other Disorders. Washington, DC: U.S. Environmental Protection Agency, 1992.

Work Addiction (Workaholism) Many interpret an extreme commitment to one's work as an addiction. However, people deal with stress, depression, and anxiety in different ways, and workaholism, rather than an addiction, is more likely an attempt to alleviate the psychological stress associated with other areas of one's life. It may have to do with

avoidance of problems at home or an anxiety-driven need for perfection. When underlying issues are addressed and the person is still unable to restrict the time and energy invested in work and continues to maintain an excessive work schedule despite negative consequences, then his or her behavior may be akin to addictive behavior. Nevertheless, mental health professionals do not regard an extreme devotion to or intense focus on work as true addiction.

# Further Reading

Robinson, Bryan E. Chained to the Desk: A Guidebook for Workaholics, Their Partners and Children, and The Clinicians Who Treat Them. 2nd Edition. New York: New York University, 2007.





Xanax. See Benzodiazepines.

XTC. See Ecstasy.

Xyrem. See Gamma Hydroxybutyric Acid (GHB).



**Zyban.** See Addiction Medications.



# Appendix A

# CONTROLLED SUBSTANCES ACT

#### Introduction

The Controlled Substances Act (CSA) regulates 5 classes of drugs: narcotics, depressants, stimulants, hallucinogens, and anabolic steroids. Each class has distinguishing properties, and drugs within each class often produce similar effects. However, all controlled substances, regardless of class, share a number of common features. It is the purpose of this introduction to familiarize the reader with some of these shared features and to give definition to terms frequently associated with these drugs.

All controlled substances have abuse potential or are immediate precursors to substances with abuse potential. With the exception of anabolic steroids, controlled substances are abused to alter mood, thought, and feeling through their actions on the central nervous system (brain and spinal cord). Some of these drugs alleviate pain, anxiety, or depression. Some induce sleep and others energize. Though therapeutically useful, the feel-good effects of these drugs contribute to their abuse. The extent to which a substance is reliably capable of producing intensely pleasurable feelings (euphoria) increases the likelihood of that substance being abused.

When drugs are used in a manner or amount inconsistent with the medical or social patterns of a culture, it is called drug abuse. In legal terms, the nonsanctioned use of substances controlled in Schedules I through V of the CSA is considered drug abuse. While legal pharmaceuticals placed under control in the CSA are prescribed and used by patients for medical treatment, the use of these same pharmaceuticals outside the scope of sound medical practice is drug abuse.

In addition to having abuse potential, most controlled substances are capable of producing dependence, either physical or psychological. Physical dependence refers to the changes that have occurred in the body after repeated use of a drug that necessitates the continued administration of the drug to prevent a withdrawal syndrome. This withdrawal syndrome can range from mildly unpleasant to life-threatening and is dependent on a number of factors. The type of withdrawal experienced is related to: the drug being used; the dose and route of administration; concurrent use of other drugs; frequency and duration

of drug use; and the age, sex, health, and genetic makeup of the user. Psychological dependence refers to the perceived need or craving for a drug. Individuals who are psychologically dependent on a particular substance often feel that they cannot function without continued use of that substance. While physical dependence disappears within days or weeks after drug use stops, psychological dependence can last much longer and is one of the primary reasons for relapse (initiation of drug use after a period of abstinence).

Contrary to common belief, physical dependence is not addiction. While addicts are usually physically dependent on the drug they are abusing, physical dependence can exist without addiction. For example, patients who take narcotics for chronic pain management or benzodiazepines to treat anxiety are likely to be physically dependent on that medication. Addiction is defined as compulsive drug-seeking behavior where acquiring and using a drug becomes the most important activity in the user's life. This definition implies a loss of control regarding drug use, and the addict will continue to use a drug despite serious medical and/or social consequences. The National Institute on Drug Abuse (NIDA) and others estimate that about 22 million Americans suffer from drug addiction.\*

Individuals that abuse drugs often have a preferred drug that they use, but may substitute other drugs that produce similar effects (often found in the same drug class) when they have difficulty obtaining their drug of choice. Drugs within a class are often compared with each other with terms like potency and efficacy. Potency refers to the amount of a drug that must be taken to produce a certain effect whereas efficacy refers to whether or not a drug is capable of producing a given effect regardless of dose. Both the strength and the ability of a substance to produce certain effects play a role in whether that drug is selected by the drug abuser.

It is important to keep in mind that the effects produced by any drug can vary significantly and is largely dependent on the dose and route of administration. Concurrent use of other drugs can enhance or block an effect and substance abusers often take more than one drug to boost the desired effects or counter unwanted side effects. The risks associated with drug abuse cannot be accurately predicted because each user has his or her own unique sensitivity to a drug. There are a number of theories that attempt to explain these differences, and it is clear that a genetic component may predispose an individual to certain toxicities or even addictive behavior.

Youths are especially vulnerable to drug abuse. According to NIDA, young Americans engaged in extraordinary levels of illicit drug use in the last third of the 20th century. Today, at least half of young people (about 50 percent) have used an illicit drug by the time they leave high school and over 20 percent of all seniors are current (within the past month) users.\* The behaviors associated with teen and preteen drug use often result in tragic consequences with untold harm to others, themselves, and their families. For example, an analysis of data from the National Household Survey on Drug Abuse indicates that youngsters between the ages of 12 and 17 who have smoked marijuana within the past year are more than twice as likely to cut class, steal, commit assault, and destroy property than are those who did not smoke marijuana. The more frequently a youth smokes marijuana, the more likely he or she is to engage in these antisocial behaviors.

In the sections that follow, each of the 5 classes of drugs is reviewed and various drugs within each class are profiled. Although marijuana is classified in the CSA as a hallucinogen, a separate section is dedicated to that topic. There are also a number of substances that are abused but not regulated under the CSA. Alcohol and tobacco, for example, are specifically exempt from control by the CSA. A whole group of substances called inhalants are

<sup>\*</sup>Figures updated in January 2007.

commonly available and widely abused by children. Control of these substances under the CSA would not only impede legitimate commerce, but would likely have little effect on the abuse of these substances by youngsters. An energetic campaign aimed at educating both adults and youth about inhalants is more likely to prevent abuse. To that end, a section is dedicated to providing information on inhalants.

The Controlled Substances Act (CSA), Title II and Title III of the Comprehensive Drug Abuse Prevention and Control Act of 1970, is the legal foundation of the U.S. government's fight against the abuse of drugs and other substances. This law is a consolidation of numerous laws regulating the manufacture and distribution of narcotics, stimulants, depressants, hallucinogens, anabolic steroids, and chemicals used in the illicit production of controlled substances. Since its passage in 1970, the CSA has been amended on a number of occasions. The most recent change in the scope of the CSA is the implementation of amendments and regulations regarding chemicals and equipment used in the illicit production of controlled substances. The clandestine production of drugs is dependent on the availability of chemicals necessary to accomplish the illicit activity. Most of the drugs in the illicit traffic, with the exception of marijuana, require chemicals to be produced. For example, although cocaine is produced naturally in the coca plant, large amounts of chemicals are needed to successfully extract the drug and purify it for the illicit market.

# **Chemical Control**

The controls placed on chemicals are substantially less than those imposed on controlled drugs because most of the chemicals have legitimate industrial applications. For this reason, the term "regulated" more appropriately describes chemicals covered under the CSA as compared to the term "controlled" that is used for drugs. Several items that are regulated as chemicals under the CSA are also noncontrolled ingredients in drug products lawfully marketed under the federal Food, Drug and Cosmetic Act and are, therefore, widely available to the general public. Examples of these products include over-the-counter (OTC) medications containing ephedrine, pseudoephedrine, and/or phenylpropanolamine.

The Drug Enforcement Administration (DEA) chemical control was initiated in the United States with the passage of the Chemical Diversion and Trafficking Act of 1988 (CDTA) that became effective on August 1, 1989. The initial legislation was drafted in 1985. The CDTA regulated 12 precursor chemicals, 8 essential chemicals, tableting machines, and encapsulating machines by imposing record keeping and import/export reporting requirements on transactions involving these materials. U.S. companies were the main source of tons of chemicals used in the production of cocaine in the Andean countries of South America. The principal chemicals used in the production of cocaine at that time included acetone, methyl ethyl ketone, methyl isobutyl ketone, ethyl ether, potassium permanganate, hydrochloric acid, and sulfuric acid. Soon after the CDTA became effective, the quantity of many of these chemicals exported from the United States declined significantly.

Cocaine traffickers reacted to the reduction in the availability of U.S. chemicals for illicit production by developing new sources of supply in other parts of the world. The U.S. government, with the leadership and assistance of the DEA, responded by eliciting the support of the international community for worldwide chemical control. The international community responded by incorporating Article 12 into the U.N. Convention Against Illicit Drug Traffic of 1988. Article 12 established chemical controls on a list of 22 chemicals used in the production of heroin, cocaine, LSD, PCP, amphetamine, methamphetamine, MDMA and related drugs, and numerous other clandestinely produced drugs. The DEA

has sponsored a number of international meetings and training seminars to educate other nations in the benefits of chemical control as a tool to fight drug trafficking. DEA efforts have resulted in chemical control legislation and active programs to prevent the diversion of chemicals used in the clandestine production of drugs in many nations.

The CDTA also had an initial impact on the number of clandestine methamphetamine laboratories in the United States. In the first 3 years after the law was passed, the number of clandestine laboratories seized by the DEA declined by 61 percent. Injuries attributed to illicitly manufactured controlled substances that were reported to the Drug Abuse Warning Network (DAWN) declined by almost 60 percent during the same time period.

The provisions of the CDTA regarding bulk ephedrine and pseudoephedrine caused methamphetamine traffickers to look for other sources of the precursors. The traffickers noted that the CDTA contained an exemption for OTC products that contained regulated chemicals. They took advantage of this loophole by turning to single entity OTC ephedrine tablets and capsules whose single active ingredient was ephedrine as a source of precursor material for the illicit production of methamphetamine.

Federal legislation was passed in 1993 in response to the methamphetamine traffickers' switch to OTC ephedrine products. The legislation was the Domestic Chemical Diversion and Control Act of 1993 (DCDCA) that became effective on April 16, 1994. The DCDCA eliminated the CDTA terminology of "precursors" and "essential" for chemicals regulated under that act and replaced them with the terms List I and List II chemicals. The DCDCA also removed the exemption for OTC single-entity ephedrine tablets, thus closing the loophole left by the CDTA. It also gave the DEA authority to remove the exemption for any other drugs containing listed chemicals if it was shown that they were being diverted for the illicit production of controlled substances. The DCDCA required that all manufacturers, distributors, importers, and exporters of List I chemicals be registered with the DEA and that bulk manufacturers of List I and List II chemicals reported on the total quantity of listed chemicals produced during the year. Record keeping and reporting requirements for transactions in single-entity ephedrine products were also imposed by the DCDCA.

Methamphetamine traffickers quickly reacted to the provisions of the DCDCA by switching to single-entity pseudoephedrine products and combination products of ephedrine. The comprehensive Methamphetamine Control Act of 1996 (MCA) was passed to counter the traffickers' response to the DCDCA. The MCA expanded regulatory controls on all lawfully marketed drug products containing ephedrine, pseudoephedrine, and phenylpropanolamine, and it increased penalties for the trafficking and manufacturing of methamphetamine and listed chemicals. The MCA also made it unlawful for any person to distribute a laboratory supply to a person who uses, or attempts to use, that "laboratory supply" to manufacture a controlled drug or listed chemicals with reckless disregard for the illegal uses to which such laboratory supply will be put. The Special Surveillance List was published by the Attorney General and consisted of all listed chemicals, all mixtures, and all OTC products and dietary supplements that contain listed chemicals, 28 other chemicals frequently used in the clandestine production of controlled drugs, or listed chemicals and 4 pieces of laboratory equipment commonly found at clandestine drug laboratories. Individuals who violate the laboratory supply provision of the MCA are subject to a maximum civil fine of \$25,000. Businesses that violate the provision are subject to a maximum civil fine of \$250,000.

Ready access to chemical supplies is critical to drug traffickers. Traffickers continuously look for loopholes in legislation and new methods of clandestine production routes in an effort to continue their illegal activity. The DEA has embraced chemical control as

an important tool in reducing the availability of clandestinely produced drugs and is committed to depriving drug traffickers of the chemicals needed to manufacture illicit drugs. Currently, List I and List II of the CSA contain 38 chemicals.

# Formal Scheduling

The CSA places all substances which were in some manner regulated under existing federal law into 1 of 5 schedules. This placement is based upon the substance's medical use, potential for abuse, and safety or dependence liability. The CSA also provides a mechanism for substances to be controlled, or added to a schedule; decontrolled, or removed from control; and rescheduled or transferred from one schedule to another. The procedure for these actions is found in Section 201 of the CSA (21 U.S.C. 811).

Proceedings to add, delete, or change the schedule of a drug or other substance may be initiated by the DEA, the Department of Health and Human Services (HHS), or by petition from any interested person: the manufacturer of a drug, a medical society or association, a pharmacy association, a public interest group concerned with drug abuse, a state or local government agency, or an individual citizen. When a petition is received by the DEA, the agency begins its own investigation of the drug.

The DEA also may begin an investigation of a drug at any time based upon information received from law enforcement laboratories, state and local law enforcement and regulatory agencies, or other sources of information.

Once the DEA has collected the necessary data, the DEA administrator, by authority of the Attorney General, requests from HHS a scientific and medical evaluation and recommendation as to whether the drug or other substance should be controlled or removed from control. This request is sent to the Assistant Secretary of Health of HHS. HHS solicits information from the Commissioner of the Food and Drug Administration (FDA), evaluations and recommendations from the NIDA, and on occasion from the scientific and medical community at large. The Assistant Secretary, by authority of the Secretary, compiles the information and transmits back to the DEA a medical and scientific evaluation regarding the drug or other substance, a recommendation as to whether the drug should be controlled, and in what schedule it should be placed.

The medical and scientific evaluations are binding on the DEA with respect to scientific and medical matters and form a part of the scheduling decision. The recommendation on the initial scheduling of a substance is binding only to the extent that if HHS recommends that the substance not be controlled, the DEA may not add it to the schedules.

Once the DEA has received the scientific and medical evaluation from HHS, the administrator will evaluate all available data and make a final decision whether to propose that a drug or other substance should be removed or controlled and into which schedule it should be placed.

The threshold issue is whether the drug or other substance has potential for abuse. If a drug does not have a potential for abuse, it cannot be controlled. Although the term "potential for abuse" is not defined in the CSA, there is much discussion of the term in the legislative history of the act. The following items are indicators that a drug or other substance has a potential for abuse:

1. There is evidence that individuals are taking the drug or other substance in amounts sufficient to create a hazard to their health or to the safety of other individuals or to the community; or

- 2. There is significant diversion of the drug or other substance from legitimate drug channels; or
- Individuals are taking the drug or other substance on their own initiative rather than on the basis of medical advice from a practitioner licensed by law to administer such drugs; or
- 4. The drug is a new drug so related in its action to a drug or other substance already listed as having a potential for abuse to make it likely that the drug will have the same potential for abuse as such drugs, thus making it reasonable to assume that there may be significant diversions from legitimate channels, significant use contrary to or without medical advice, or that it has a substantial capability of creating hazards to the health of the user or to the safety of the community. Of course, evidence of actual abuse of a substance is indicative that a drug has a potential for abuse.

Determining into which schedule a drug or other substance should be placed, or whether a substance should be decontrolled or rescheduled, certain factors are required to be considered. Specific findings are not required for each factor. These factors are listed in Section 201 (c), [21 U.S.C. 811 (c)] of the CSA as follows:

- 1. The drug's actual or relative potential for abuse.
- 2. Scientific evidence of the drug's pharmacological effects. The state of knowledge with respect to the effects of a specific drug is, of course, a major consideration. For example, it is vital to know whether or not a drug has a hallucinogenic effect if it is to be controlled due to that effect. The best available knowledge of the pharmacological properties of a drug should be considered.
- 3. The state of current scientific knowledge regarding the substance. Criteria (2) and (3) are closely related. However, (2) is primarily concerned with pharmacological effects and (3) deals with all scientific knowledge with respect to the substance.
- 4. Its history and current pattern of abuse. To determine whether or not a drug should be controlled, it is important to know the pattern of abuse of that substance, including the socioeconomic characteristics of the segments of the population involved in such abuse.
- 5. The scope, duration, and significance of abuse. In evaluating existing abuse, the DEA administrator must know not only the pattern of abuse but also whether the abuse is widespread. In reaching a decision, the administrator should consider the economics of regulation and enforcement attendant to such a decision. The administrator also should be aware of the social significance and impact of such a decision upon those people, especially the young, which would be affected by it.
- 6. What, if any, risk there is to the public health. If a drug creates dangers to the public health, in addition to or because of its abuse potential, then these dangers must also be considered by the administrator.
- 7. The drug's psychic or physiological dependence liability. There must be an assessment of the extent to which a drug is physically addictive or psychologically habit forming, if such information is known.
- 8. Whether the substance is an immediate precursor of a substance already controlled. The CSA allows inclusion of immediate precursors on this basis alone into the appropriate schedule and thus safeguards against possibilities of clandestine manufacture.

After considering the above listed factors, the administrator must make specific findings concerning the drug or other substance. This will determine into which schedule the drug or other substance will be placed. These schedules are established by the CSA. They are as follows:

#### Schedule I

- The drug or other substance has a high potential for abuse.
- The drug or other substance has no currently accepted medical use in treatment in the United States.
- There is a lack of accepted safety for use of the drug or other substance under medical supervision.
- Examples of Schedule I substances include heroin, lysergic acid diethylamide (LSD), marijuana, and methaqualone.

#### Schedule II

- The drug or other substance has a high potential for abuse.
- The drug or other substance has a currently accepted medical use in treatment in the United States or a currently accepted medical use with severe restrictions.
- Abuse of the drug or other substance may lead to severe psychological or physical dependence.
- Examples of Schedule II substances include morphine, phencyclidine (PCP), cocaine, methadone, and methamphetamine.

#### Schedule III

- The drug or other substance has less potential for abuse than the drugs or other substances in schedules I and II.
- The drug or other substance has a currently accepted medical use in treatment in the United States.
- Abuse of the drug or other substance may lead to moderate or low physical dependence or high psychological dependence.
- Anabolic steroids, codeine and hydrocodone with aspirin or Tylenol, and some barbiturates are examples of Schedule III substances.

#### Schedule IV

- The drug or other substance has a low potential for abuse relative to the drugs or other substances in Schedule III.
- The drug or other substance has a currently accepted medical use in treatment in the United States.
- Abuse of the drug or other substance may lead to limited physical dependence or psychological dependence relative to the drugs or other substances in Schedule III.
- Examples of drugs included in Schedule IV are Darvon, Talwin, Equanil, Valium, and Xanax.

#### Schedule V

- The drug or other substance has a low potential for abuse relative to the drugs or other substances in Schedule IV.
- The drug or other substance has a currently accepted medical use in treatment in the United States.
- Abuse of the drug or other substances may lead to limited physical dependence or psychological dependence relative to the drugs or other substances in Schedule IV.
- Cough medicines with codeine are examples of Schedule V drugs.

When the DEA administrator has determined that a drug or other substance should be controlled, decontrolled, or rescheduled, a proposal to take action is published in the Federal Register. The proposal invites all interested persons to file comments with the DEA. Affected parties may also request a hearing with the DEA. If no hearing is requested, the DEA will evaluate all comments received and publish a final order in the Federal Register, controlling the drug as proposed or with modifications based upon the written comments filed. This order will set the effective dates for imposing the various requirements of the CSA.

If a hearing is requested, the DEA will enter into discussions with the party or parties requesting a hearing in an attempt to narrow the issue for litigation. If necessary, a hearing will then be held before an administrative law judge. The judge will take evidence on factual issues and hear arguments on legal questions regarding the control of the drug. Depending on the scope and complexity of the issues, the hearing may be brief or quite extensive. The administrative law judge, at the close of the hearing, prepares findings of fact and conclusions of law and a recommended decision which is submitted to the DEA administrator. The DEA administrator will review these documents, as well as the underlying material, and prepare his or her own findings of fact and conclusions of law (which may or may not be the same as those drafted by the administrative law ludge). The DEA administrator then publishes a final order in the Federal Register either scheduling the drug or other substance or declining to do so.

Once the final order is published in the Federal Register, interested parties have 30 days to appeal to a U.S. Court of Appeals to challenge the order. Findings of fact by the administrator are deemed conclusive if supported by substantial evidence. The order imposing controls is not stayed during the appeal, however, unless so ordered by the Court.

# Emergency or Temporary Scheduling

The CSA was amended by the Comprehensive Crime Control Act of 1984. This act included a provision which allows the DEA administrator to place a substance, on a temporary basis, into Schedule I when necessary to avoid an imminent hazard to the public safety.

This emergency scheduling authority permits the scheduling of a substance which is not currently controlled, is being abused, and is a risk to the public health while the formal rule-making procedures described in the CSA are being conducted. This emergency scheduling applies only to substances with no accepted medical use. A temporary scheduling order may be issued for 1 year with a possible extension of up to 6 months if formal scheduling procedures have been initiated. The proposal and order are published in the Federal Register as are the proposals and orders for formal scheduling. [21 U.S.C. 811 (h)]

# Controlled Substance Analogues

A new class of substances was created by the Anti-Drug Abuse Act of 1986. Controlled substance analogues are substances which are not controlled substances, but may be found in the illicit traffic. They are structurally or pharmacologically similar to Schedule I or II controlled substances and have no legitimate medical use. A substance which meets the definition of a controlled substance analogue and is intended for human consumption is treated under the CSA as if it were a controlled substance in Schedule I. [21U.S.C.802(32), 21U.S.C.813]

# International Treaty Obligations

U.S. treaty obligations may require that a drug or other substance be controlled under the CSA, or rescheduled if existing controls are less stringent than those required by a treaty. The procedures for these scheduling actions are found in Section 201 (d) of the Act. [21 U.S.C. 811 (d)]

The United States is a party to the Single Convention on Narcotic Drugs of 1961, designed to establish effective control over international and domestic traffic in narcotics, coca leaf, cocaine, and cannabis. A second treaty, the Convention on Psychotropic Substances of 1971, which entered into force in 1976, is designed to establish comparable control over stimulants, depressants, and hallucinogens. Congress ratified this treaty in 1980.

# Regulation

The CSA creates a closed system of distribution for those authorized to handle controlled substances. The cornerstone of this system is the registration of all those authorized by DEA to handle controlled substances. All individuals and firms that are registered are required to maintain complete and accurate inventories and records of all transactions involving controlled substances, as well as security for the storage of controlled substances.

# Registration

Any person who handles or intends to handle controlled substances must obtain a registration issued by DEA. A unique number is assigned to each legitimate handler of controlled drugs: importer, exporter, manufacturer, distributor, hospital, pharmacy, practitioner, and researcher. This number must be made available to the supplier by the customer prior to the purchase of a controlled substance. Thus, the opportunity for unauthorized transactions is greatly diminished.

# Recordkeeping

The CSA requires that complete and accurate records be kept of all quantities of controlled substances manufactured, purchased, and sold. Each substance must be inventoried every 2 years. Some limited exceptions to the record-keeping requirements may apply to certain categories of registrants.

From these records it is possible to trace the flow of any drug from the time it is first imported or manufactured, through the distribution level, to the pharmacy or hospital

that dispensed it, and then to the actual patient who received the drug. The mere existence of this requirement is sufficient to discourage many forms of diversion. It actually serves large drug corporations as an internal check to uncover diversion, such as pilferage by employees.

There is one distinction between scheduled items for record keeping requirements. Records for Schedule I and II drugs must be kept separate from all other records of the handler; records for Schedule III, IV, and V substances must be kept in a readily retrievable form. The former method allows for more expeditious investigations involving the highly abusable substances in Schedules I and II.

# Distribution

The keeping of records is required for distribution of a controlled substance from one manufacturer to another, from manufacturer to distributor, and from distributor to dispenser. In the case of Schedule I and II drugs, the supplier must have a special order form from the customer. This order form (DEA Form 222) is issued by DEA only to persons who are properly registered to handle Schedules I and II. The form is preprinted with the name and address of the customer. The drugs must be shipped to this name and address. The use of this device is a special reinforcement of the registration requirement; it ensures that only authorized individuals may obtain Schedule I and II drugs. Another benefit of the form is the special monitoring it permits. The form is issued in triplicate: the customer keeps 1 copy; 2 copies go to the supplier who, after filling the order, keeps a copy and forwards the 3rd copy to the nearest DEA office. For drugs in Schedules III, IV, and V, no order form is necessary. The supplier in each case, however, is under an obligation to verify the authenticity of the customer. The supplier is held fully accountable for any drugs which are shipped to a purchaser who does not have a valid registration. Manufacturers must submit periodic reports of the Schedule I and II controlled substances they produce in bulk and dosage forms. They also report the manufactured quantity and form of each narcotic substance listed in Schedules III, IV, and V, as well as the quantity of synthesized psychotropic substances listed in Schedules I, II, III, and IV. Distributors of controlled substances must report the quantity and form of all their transactions of controlled drugs listed in Schedules I and II and narcotics listed in Schedule III. Both manufacturers and distributors are required to provide reports of their annual inventories of these controlled substances. This data is entered into a system called the Automated Reports and Consolidated Orders System (ARCOS). It enables the DEA to monitor the distribution of controlled substances throughout the country, and to identify retail level registrants that receive unusual quantities of controlled substances.

# Dispensing to Patients

The dispensing of a controlled substance is the delivery of the controlled substance to the ultimate user, who may be a patient or research subject. Special control mechanisms operate here as well. Schedule I drugs are those which have no currently accepted medical use in the United States; they may, therefore, be used in the United States only in research situations. They generally are supplied by only a limited number of firms to properly registered and qualified researchers. Controlled substances may be dispensed by a practitioner by direct administration, by prescription, or by dispensing from office supplies.

Records must be maintained by the practitioner of all dispensing of controlled substances from office supplies and of certain administrations. The CSA does not require the practitioner to maintain copies of prescriptions, but certain states require the use of multiple-copy prescriptions for Schedule II and other specified controlled substances.

The determination to place drugs on prescription is within the jurisdiction of the FDA. Unlike other prescription drugs, however, controlled substances are subject to additional restrictions. Schedule II prescription orders must be written and signed by the practitioner; they may not be telephoned into the pharmacy except in an emergency. A prescription for a Schedule II drug may not be refilled; the patient must see the practitioner again in order to obtain more drugs. For Schedule III and IV drugs, the prescription order may be either written or oral (that is, by telephone to the pharmacy). The patient may (if authorized by the practitioner) have the prescription refilled up to 5 times and at anytime within 6 months from the date the prescription was issued.

Schedule V includes some prescription drugs and many narcotic preparations, including antitussives and antidiarrheals. Even here, however, the law imposes restrictions beyond those normally required for the OTC sales; for example, the patient must be at least 18 years of age, must offer some form of identification, and have his or her name entered into a special log maintained by the pharmacist as part of a special record.

#### **Quotas**

DEA limits the quantity of Schedule I and II controlled substances which may be produced in the United States in any given calendar year. By utilizing available data on sales and inventories of these controlled substances, and taking into account estimates of drug usage provided by the FDA, the DEA establishes annual aggregate production quotas for Schedule I and II controlled substances. The aggregate production quota is allocated among the various manufacturers who are registered to manufacture the specific drug. DEA also allocates the amount of bulk drug which may be procured by those companies which prepare the drug into dosage units.

# Security

DEA registrants are required by regulation to maintain certain security for the storage and distribution of controlled substances. Manufacturers and distributors of Schedule I and II substances must store controlled substances in specially constructed vaults or highly rated safes, and maintain electronic security for all storage areas. Lesser physical security requirements apply to retail level registrants such as hospitals and pharmacies. All registrants are required to make every effort to ensure that controlled substances in their possession are not diverted into the illicit market. This requires operational as well as physical security. For example, registrants are responsible for ensuring that controlled substances are distributed only to other registrants that are authorized to receive them, or to legitimate patients and consumers.

# **Penalties**

The CSA provides penalties for unlawful manufacturing, distribution, and dispensing of controlled substances. The penalties are basically determined by the schedule of the drug or other substance, and sometimes are specified by drug name, as in the case of marijuana. As the statute has been amended since its initial passage in 1970, the penalties have been altered by Congress. The following are an overview of the penalties for trafficking or unlawful

distribution of controlled substances. This is not inclusive of the penalties provided under the CSA.

# User Accountability/Personal Use Penalties

On November 19, 1988, Congress passed the Anti-Drug Abuse Act of 1988, P. L. 100-690. Two sections of this act represent the U.S. government's attempt to reduce drug abuse by dealing not only with the person who sells the illegal drug but also with the person who buys it. The first new section is titled "User Accountability" and is codified at 21 U.S.C. § 862 and various sections of Title 42, U.S.C. The second involves "personal use amounts" of illegal drugs, and is codified at 21 U.S.C. § 844a.

# User Accountability

The purpose of User Accountability is to not only make the public aware of the federal government's position on drug abuse, but to describe new programs intended to decrease drug abuse by holding drug abusers personally responsible for their illegal activities, and imposing civil penalties on those who violate drug laws.

It is important to remember that these penalties are in addition to the criminal penalties drug abusers are already given, and do not replace those criminal penalties.

The new User Accountability programs call for more instruction in schools, kindergarten through senior high school, to educate children on the dangers of drug abuse. These programs will include participation by students, parents, teachers, local businesses and the local, state and federal governments.

User Accountability also targets businesses interested in doing business with the federal government. This program requires those businesses to maintain a drug-free workplace, principally through educating employees on the dangers of drug abuse, and by informing employees of the penalties they face if they engage in illegal drug activity on company property.

There is also a provision in the law that makes public housing projects drug-free by evicting those residents who allow their units to be used for illegal drug activity, and denies federal benefits, such as housing assistance and student loans, to individuals convicted of illegal drug activity. Depending on the offense, an individual may be prohibited from ever receiving any benefit provided by the federal government.

#### Personal Use Amounts

This section of the 1988 Act allows the government to punish minor drug offenders without giving the offender a criminal record if the offender is in possession of only a small amount of drugs. This law is designed to impact the user of illicit drugs, while simultaneously saving the government the costs of a full-blown criminal investigation.

Under this section, the government has the option of imposing only a civil fine on individuals possessing only a small quantity of an illegal drug. Possession of this small quantity, identified as a "personal use amount" carries a civil fine of up to \$10,000.

In determining the amount of the fine in a particular case, the drug offender's income and assets will be considered. This is accomplished through an administrative proceeding rather than a criminal trial, thus reducing the exposure of the offender to the entire criminal justice system, and reducing the costs to the offender and the government.

The value of this section is that it allows the government to punish a minor drug offender, gives the drug offender the opportunity to fully redeem him- or herself, and have all public record of the proceeding destroyed. If this was the drug offender's first offense, and the offender has paid all fines, can pass a drug test, and has not been convicted of a crime after 3 years, the offender can request that all proceedings be dismissed.

If the proceeding is dismissed, the drug offender can lawfully say he or she had never been prosecuted, either criminally or civilly, for a drug offense.

Congress has imposed 2 limitations on this section's use. It may not be used if (1) the drug offender has been previously convicted of a federal or state drug offense; or (2) the offender has already been fined twice under this section.

# **Federal Trafficking Penalties**

# For Methamphetamine (Schedule II)

# For 5-49 grams pure or 50-499 grams mixture:

- *First offense*, not less than 5 years and not more than 40 years. If death or serious injury, not less than 20 or more than life. Fine of not more than \$2 million if an individual, \$5 million if other than an individual.
- Second offense, not less than 10 years and not more than life. If death or serious injury, not less than life. Fine of not more than \$4 million if an individual, \$10 million if other than an individual.

# For 50 grams or more pure or 500 grams or more mixture:

- First offense, not less than 10 years and not more than life. If death or serious injury, not less than 20 years or more than life. Fine of not more than \$4 million if an individual, \$10 million if other than an individual.
- Second offense, not less than 20 years and not more than life. If death or serious injury, not less than life. Fine of not more than \$8 million if an individual, \$20 million if other than an individual.
- Third offense or more, life imprisonment.

# For Heroin (Schedule I)

# For 100-999 grams mixture:

- *First offense*, not less than 5 years and not more than 40 years. If death or serious injury, not less than 20 or more than life. Fine of not more than \$2 million if an individual, \$5 million if other than an individual.
- Second offense, not less than 10 years and not more than life. If death or serious injury, not less than life. Fine of not more than \$4 million if an individual, \$10 million if other than an individual.

# For 1 kilogram or more mixture:

• First offense, not less than 10 years and not more than life. If death or serious injury, not less than 20 years or more than life. Fine of not more than \$4 million if an individual, \$10 million if other than an individual.

- Second offense, not less than 20 years and not more than life. If death or serious injury, not less than life. Fine of not more than \$8 million if an individual, \$20 million if other than an individual.
- Third offense or more, life imprisonment.

# For Cocaine (Schedule II)

# For 500-4,999 grams mixture:

- First offense, not less than 5 years and not more than 40 years. If death or serious injury, not less than 20 or more than life. Fine of not more than \$2 million if an individual, \$5 million if other than an individual.
- Second offense, not less than 10 years and not more than life. If death or serious injury, not less than life. Fine of not more than \$4 million if an individual, \$10 million if other than an individual.

# For 5 kilograms or more mixture:

- First offense, not less than 10 years and not more than life. If death or serious injury, not less than 20 years or more than life. Fine of not more than \$4 million if an individual, \$10 million if other than an individual.
- Second offense, not less than 20 years and not more than life. If death or serious injury, not less than life. Fine of not more than \$8 million if an individual, \$20 million if other than an individual.
- Third offense or more, life imprisonment.

#### For Cocaine Base (Schedule II)

# For 5-49 grams mixture:

- *First offense*, not less than 5 years and not more than 40 years. If death or serious injury, not less than 20 or more than life. Fine of not more than \$2 million if an individual, \$5 million if other than an individual.
- Second offense, not less than 10 years and not more than life. If death or serious injury, not less than life. Fine of not more than \$4 million if an individual, \$10 million if other than an individual.

# For 50 grams or more mixture:

- *First offense*, not less than 10 years and not more than life. If death or serious injury, not less than 20 years or more than life. Fine of not more than \$4 million if an individual, \$10 million if other than an individual.
- Second offense, not less than 20 years and not more than life. If death or serious injury, not less than life. Fine of not more than \$8 million if an individual, \$20 million if other than an individual.
- Third offense or more, life imprisonment.

# For PCP (Schedule II)

# For 10-99 grams pure or 100-999 grams mixture:

- First offense, not less than 5 years and not more than 40 years. If death or serious injury, not less than 20 or more than life. Fine of not more than \$2 million if an individual, \$5 million if other than an individual.
- Second offense, not less than 10 years and not more than life. If death or serious injury, not
  less than life. Fine of not more than \$4 million if an individual, \$10 million if other
  than an individual.

# For 100 grams or more pure or 1 kilogram or more mixture:

- First offense, not less than 10 years and not more than life. If death or serious injury, not less than 20 years or more than life. Fine of not more than \$4 million if an individual, \$10 million if other than an individual.
- Second offense, not less than 20 years and not more than life. If death or serious injury, not less than life. Fine of not more than \$8 million if an individual, \$20 million if other than an individual.
- Third offense or more, life imprisonment.

# For LSD (Schedule I)

# For 1-9 grams mixture:

- First offense, not less than 5 years and not more than 40 years. If death or serious injury, not less than 20 or more than life. Fine of not more than \$2 million if an individual, \$5 million if other than an individual.
- Second offense, not less than 10 years and not more than life. If death or serious injury, not less than life. Fine of not more than \$4 million if an individual, \$10 million if other than an individual.

#### For 10 grams or more mixture:

- First offense, not less than 10 years and not more than life. If death or serious injury, not less than 20 years or more than life. Fine of not more than \$4 million if an individual, \$10 million if other than an individual.
- Second offense, not less than 20 years and not more than life. If death or serious injury, not less than life. Fine of not more than \$8 million if an individual, \$20 million if other than an individual.
- Third offense or more, life imprisonment.

# For Fentanyl (Schedule II)

#### For 40-399 grams mixture:

• First offense, not less than 5 years and not more than 40 years. If death or serious injury, not less than 20 or more than life. Fine of not more than \$2 million if an individual, \$5 million if other than an individual.

• Second offense, not less than 10 years and not more than life. If death or serious injury, not less than life. Fine of not more than \$4 million if an individual, \$10 million if other than an individual.

# For 400 grams or more mixture:

- *First offense*, not less than 10 years and not more than life. If death or serious injury, not less than 20 years or more than life. Fine of not more than \$4 million if an individual, \$10 million if other than an individual.
- Second offense, not less than 20 years and not more than life. If death or serious injury, not less than life. Fine of not more than \$8 million if an individual, \$20 million if other than an individual.
- Third offense or more, life imprisonment.

# For Fentanyl Analogues (Schedule I)

# For 10-99 grams mixture:

- *First offense*, not less than 5 years and not more than 40 years. If death or serious injury, not less than 20 or more than life. Fine of not more than \$2 million if an individual, \$5 million if other than an individual.
- Second offense, not less than 10 years and not more than life. If death or serious injury, not less than life. Fine of not more than \$4 million if an individual, \$10 million if other than an individual.

# For 100 grams or more mixture:

- *First offense*, not less than 10 years and not more than life. If death or serious injury, not less than 20 years or more than life. Fine of not more than \$4 million if an individual, \$10 million if other than an individual.
- Second offense, not less than 20 years and not more than life. If death or serious injury, not less than life. Fine of not more than \$8 million if an individual, \$20 million if other than an individual.
- Third offense or more, life imprisonment.

# For others Schedules I & II (Includes 1 Gram or More of Flunitrazepam and Gamma Hydroxybutyric Acid)

# Any quantity:

- First offense, not more than 20 years. If death or serious injury, not less than 20 years, not more than life. Fine of \$1 million if an individual, \$5 million if other than an individual.
- Second offense, not more than 30 years. If death or serious injury, life. Fine of \$2 million if an individual, \$10 million if other than an individual.

# For others Schedule III (Includes 30–999 Milligrams of Flunitrazepam) Any quantity:

- First offense, not more than 5 years, fine not more than \$250,000 if an individual, \$1 million if other than an individual.
- Second offense, not more than 10 years, fine not more than \$500,000 if an individual,
   \$2 million if other than an individual.

# For others\* (Schedule IV), (Including Less Than 30 Milligrams of Flunitrazepam) Any quantity:

- First offense, not more than 3 years, fine not more than \$250,000 if an individual, \$1 million if other than an individual.
- *Second offense*, not more than 6 years, fine not more than \$500,000 if an individual, \$2 million if other than an individual.

#### For All Schedules V

# Any quantity:

- First offense, not more than 1 year, fine not more than \$100,000 if an individual, \$250,000 if other than an individual.
- *Second offense*, not more than 2 years, fine not more than \$200,000 if an individual, \$500,000 if other than an individual.

\*Although flunitrazepam is a Schedule IV controlled substance, 30 or more milligrams of flunitrazepam are subject to greater statutory maximum penalties than the above-referenced penalties for Schedule IV controlled substances. See 21 U.S.C. §841(b)(1)(C) and (D).

# Federal Trafficking Penalties for Marijuana (Includes Hashish and Hashish Oil)

Marijuana is a Schedule I Controlled Substance

The federal drug trafficking penalties for marijuana are as follows:

# For 1,000 kilograms or more mixture or 1,000 or more plants:

- First offense, not less than 10 years, not more than life. If death or serious injury, not less than 20 years, not more than life. Fine not more than \$4 million individual, \$10 million other than individual.
- Second offense, not less than 20 years, not more than life. If death or serious injury, then life. Fine not more than \$8 million individual, \$20 million other than individual.
- *Third offense*, life imprisonment without release.

# For 100 kilograms to 999 kilograms mixture or 100-999 plants:

• *First offense*, not less than 5 years, not more than 40 years. If death or serious injury, not less than 20 years, not more than life. Fine not more than \$2 million individual, \$5 million if other than individual.

<sup>\*</sup>Figures updated in January 2007.

• Second offense, not less than 10 years, not more than life. If death or serious injury, then life. Fine not more than \$4 million individual, \$10 million other than individual.

# For 50 to 99 kilograms mixture or 50 to 99 plants:

- First offense, not more than 20 years. If death or serious injury, not less than 20 years, not more than life. Fine \$1 million individual, \$5 million other than individual.
- Second offense, not more than 30 years. If death or serious injury, then life. Fine \$2 million individual, \$10 million if other than individual.

# For less than 50 kilograms mixture or 1 to 49 plants:

- First offense, not more than 5 years. Fine not more than \$250,000 individual, \$1 million other than individual.
- Second offense, not more than 10 years. Fine \$500,000 individual, \$2 million other than individual.

# For more than 10 kilograms of hashish:

- First offense, not more than 20 years. If death or serious injury, not less than 20 years, not more than life. Fine \$1 million individual, \$5 million other than individual.
- Second offense, not more than 30 years. If death or serious injury, then life. Fine \$2 million individual, \$10 million if other than individual.

# For 10 kilograms or less of hashish:

- First offense, not more than 5 years. Fine not more than \$250,000 individual, \$1 million other than individual.
- Second offense, not more than 10 years. Fine \$500,000 individual, \$2 million other than individual.

# For more than 1 kilogram of hashish oil:

- First offense, not more than 20 years. If death or serious injury, not less than 20 years, not more than life. Fine \$1 million individual, \$5 million other than individual.
- Second offense, not more than 30 years. If death or serious injury, then life. Fine \$2 million individual, \$10 million if other than individual.

# For 1 kilogram or less of hashish oil:

- First offense, not more than 5 years. Fine not more than \$250,000 individual, \$1 million other than individual.
- Second offense, not more than 10 years. Fine \$500,000 individual, \$2 million other than individual.

# Regulatory Requirements Controlled Substances

The regulatory requirements for controlled substances are as follows:

#### For Schedule I

Registration is required.

Records shall be maintained separately from all other records.

A DEA order form is required for distribution.

Distribution is restricted to research use only.

Security requirements in the manufacturing process require a vault or safe.

Manufacturing quotas are issued.

A permit is required to import or export narcotics.

A permit is required to import or export non-narcotics.

Manufacturers and distributors are required to submit reports to DEA for narcotics.

Manufacturers and distributors are required to submit reports to DEA for non-narcotics.

#### For Schedule II

Registration is required.

Records shall be maintained separately from all other records.

A DEA order form is required for distribution.

Distribution requires a written prescription, which may not be refilled.

Security requirements in the manufacturing process require a vault or safe.

Manufacturing quotas are issued.

A permit is required to import or export narcotics.

A permit is required to import or export non-narcotics.

Manufacturers and distributors are required to submit reports to DEA for narcotics.

Manufacturers and distributors are required to submit reports to DEA for non-narcotics.

#### For Schedule III

Registration is required.

Records must be readily retrievable.

Records are required for distribution.

Distribution requires a written or oral prescription, which may include up to 5 refills in 6 months with medical authorization.

Security requirements in the manufacturing process require a secure storage area.

Manufacturing quotas are not issued, but some drugs are limited by Schedule II.

A permit is required to import or export narcotics.

A permit is required for some drugs, a declaration for others to import or export non-narcotics.

Manufacturers and distributors are required to submit reports to DEA for narcotics.

Manufacturers are required to submit reports to DEA for specific non-narcotics drugs.

#### For Schedule IV

Registration is required.

Records must be readily retrievable.

Records are required for distribution.

Distribution requires a written or oral prescription, which may include up to 5 refills in 6 months with medical authorization.

Security requirements in the manufacturing process require a secure storage area.

Manufacturing quotas are not issued, but some drugs are limited by Schedule II.

A permit is required to import or export narcotics.

A declaration is required to import or export non-narcotics.

Manufacturers only are required to submit reports to DEA for narcotic drugs.

Manufacturers only are required to submit reports to DEA for specific non-narcotic drugs.

# For Schedule V

Registration is required.

Records must be readily retrievable.

Records are required for distribution.

Distribution is over the counter; prescription drugs limited to doctor's order.

Security requirements in the manufacturing process require a secure storage area.

Manufacturing quotas are not issued, but some drugs are limited by Schedule II.

A permit is required to import and a declaration is required to export narcotics.

A declaration is required to import or export non-narcotics.

Manufacturers only are required to submit reports to DEA for narcotic drugs.

Manufacturers and distributors are not required to submit reports to DEA for non-narcotics.

# Listed Chemicals Regulated Under the Controlled Substances Act

# List I Chemicals

- N-Acetylanthranilic Acid<sup>2</sup> is a precursor in the manufacture of the controlled substance methaqualone. The domestic threshold is 40 kilograms and the imports and exports threshold is 40 kilograms.
- 2. **Anthranilic Acid**<sup>2</sup> is a precursor in the manufacture of the controlled substance methaqualone. The domestic threshold is 30 kilograms and the imports and exports threshold is 30 kilograms.
- 3. Benzaldehyde is a precursor in the manufacture of the controlled substances amphetamine and phenyl-2-propanone. The domestic threshold is 4 kilograms and the imports and exports threshold is 4 kilograms.
- 4. **Benzyl cyanide** is a precursor in the manufacture of the controlled substance phenyl-2-propanone. The domestic threshold is 1 kilogram and the imports and exports threshold is 1 kilogram.
- 5. **Ephedrine**<sup>3 & 7</sup> is a precursor in the manufacture of the controlled substances methamphetamine and methcathinone. The domestic threshold is 0 kilograms and the imports and exports threshold is 0 kilograms.

<sup>2.</sup> and its salts and esters.

<sup>3.</sup> and its salts, optical isomers, and salts of optical isomers.

<sup>7.</sup> For pseudoephedrine, phenylpropanolamine, and combination ephedrine drug products, see 21 USC §§ 802(39)(A)(iv), 802 (45), and Historical and Statutory Notes following 21 USC § 802 on Public Law 104–237 § 041(f).

- 6. **Ergonovine**<sup>1</sup> is a precursor in the manufacture of the controlled substance LSD. The domestic threshold is 0.010 kilogram and the imports and exports threshold is 0.010 kilogram.
- 7. **Ergotamine**<sup>1</sup> is a precursor in the manufacture of the controlled substance LSD. The domestic threshold is 0.020 kilograms and the imports and exports threshold is 0.020 kilograms.
- 8. **Ethylamine**<sup>1</sup> is a precursor in the manufacture of the controlled substances ethylamphetamine and MDE. The domestic threshold is 1 kilogram and the imports and exports threshold is 1 kilogram.
- 9. **Gamma-Butyrolactone (GBL)** is a precursor in the manufacture of the controlled substance GHB. The domestic threshold is 0 kilograms and the imports and exports threshold is 0 kilograms.
- 10. **Hydriodic acid** is a reagent in the manufacture of the controlled substance methamphetamine. The domestic threshold is 1.7 kilograms and the imports and exports threshold is 1.7 kilograms.
- 11. **Hypophosphorous acid**<sup>1</sup> is a reagent in the manufacture of the controlled substances amphetamine and methamphetamine. The domestic threshold is 0 kilograms and the imports and exports threshold is 0 kilograms.
- 12. **Isosafrole** is a precursor in the manufacture of the controlled substances MDA, MDE, and MDMA. The domestic threshold is 4 kilograms and the imports and exports threshold is 4 kilograms.
- 13. **Methylamine**<sup>1</sup> is a precursor in the manufacture of the controlled substances MDMA and methamphetamine. The domestic threshold is 1 kilogram and the imports and exports threshold is 1 kilogram.
- 14. **3,4 Methylenedioxyphenyl-2-propanone** is a precursor in the manufacture of the controlled substances MDA, MDE, and MDMA. The domestic threshold is 4 kilograms and the imports and exports threshold is 4 kilograms.
- 15. **N-Methylephedrine**<sup>3</sup> is a precursor in the manufacture of the controlled substance N,N-Dimethylamphetamine. The domestic threshold is 1 kilogram and the imports and exports threshold is 1 kilogram.
- 16. **N-Methylpseudoephedrine**<sup>3</sup> is a precursor in the manufacture of the controlled substance N,N-Dimethylamphetamine. The domestic threshold is 1 kilogram and the imports and exports threshold is 1 kilogram.
- 17. **Nitroethane** is a precursor in the manufacture of the controlled substances amphetamine, MDA, and phenyl-2-propanone. The domestic threshold is 2.5 kilograms and the imports and exports threshold is 2.5 kilograms.
- 18. **Norpseudoephedrine**<sup>3</sup> is a precursor in the manufacture of the controlled substances amphetamine and 4-Methylaminorex. The domestic threshold is 2.5 kilograms and the imports and exports threshold is 2.5 kilograms.
- 19. **Phenylacetic acid**<sup>2</sup> is a precursor in the manufacture of the controlled substance phenyl-2-propanone. The domestic threshold is 1 kilogram and the imports and exports threshold is 1 kilogram.

<sup>1.</sup> and its salts.

<sup>2.</sup> and its salts and esters.

<sup>3.</sup> and its salts, optical isomers, and salts of optical isomers.

- 20. **Phenylpropanolamine**<sup>3 & 7</sup> is a precursor in the manufacture of the controlled substances amphetamine and 4-Methylaminorex. The domestic threshold is 2.5 kilograms and the imports and exports threshold is 2.5 kilograms.
- 21. **Phosphorous (red)** is a reagent in the manufacture of the controlled substances amphetamine and methamphetamine. The domestic threshold is 0 kilograms and the imports and exports threshold is 0 kilograms.
- 22. **Phosphorous (white or yellow)** is a reagent in the manufacture of the controlled substances amphetamine and methamphetamine. The domestic threshold is 0 kilograms and the imports and exports threshold is 0 kilograms.
- 23. **Piperidine**<sup>1</sup> is a precursor in the manufacture of the controlled substance phencyclidine. The domestic threshold is 0.500 kilograms and the imports and exports threshold is 0.500 kilograms.
- 24. **Piperonal** is a precursor in the manufacture of the controlled substances MDA, MDE, and MDMA. The domestic threshold is 4 kilograms and the imports and exports threshold is 4 kilograms.
- 25. **Propionic anhydride** is a precursor in the manufacture of the controlled substance Fentanyl and its analogues. The domestic threshold is 0.001 kilograms and the imports and exports threshold is 0.001 kilograms.
- 26. **Pseudoephedrine**<sup>3 & 7</sup> is a precursor in the manufacture of the controlled substances methamphetamine and methcathinone. The domestic threshold is 1 kilogram and the imports and exports threshold is 1 kilogram.
- 27. **Safrole** is a precursor in the manufacture of the controlled substances MDA, MDE, and MDMA. The domestic threshold is 4 kilograms and the imports and exports threshold is 4 kilograms.

#### List II Chemicals

- 1. **Acetic anhydride** is a precursor in the manufacture of the controlled substances heroin, methaqualone, and phenyl-2-propanone. The domestic threshold is 1.023 kilograms and the imports and exports threshold is 1.023 kilograms.
- 2. **Acetone** is a solvent used in the manufacture of the controlled substances cocaine, heroin, LSD, MDA, MDE, MDMA, and methamphetamine. The domestic threshold is 150 kilograms and the imports and exports threshold is 1,500 kilograms.
- 3. **Benzyl chloride** is a precursor in the manufacture of the controlled substance methamphetamine. The domestic threshold is 1 kilogram and the imports and exports threshold is 4 kilograms.
- 4. **Ethyl ether** is a solvent used in the manufacture of the controlled substances amphetamine, cocaine, Fentanyl and its analogues, heroin, LSD, MDA, MDE, MDMA, methamphetamine, methaqualone, methcathinone, phencyclidine (PCP), and phenyl-2-propanone. The domestic threshold is 135.8 kilograms and the imports and exports threshold is 1,364 kilograms.

<sup>1.</sup> and its salts.

<sup>3.</sup> and its salts, optical isomers, and salts of optical isomers.

<sup>7.</sup> For pseudoephedrine, phenylpropanolamine, and combination ephedrine drug products, see 21 USC  $\$  802(39)(A)(iv), 802 (45), and Historical and Statutory Notes following 21 USC  $\$  802 on Public Law 104–237  $\$  041(f).

- 5. **Hydrochloric acid**<sup>5 & 6</sup> is a reagent in the manufacture of the controlled substances amphetamine, cocaine, N,N-Dimethylamphetamine, ethylamphetamine, Fentanyl and its analogues, heroin, LSD, MDA, MDE, MDMA, methamphetamine, methaqualone, methcathinone, and phencyclidine (PCP). The domestic threshold is not controlled and the imports and exports threshold is 222.3 kilograms.
- 5a. **Hydrogen chloride gas**<sup>5 & 6</sup> is a reagent in the manufacture of the controlled substances amphetamine, cocaine, N,N-Dimethylamphetamine, ethylamphetamine, Fentanyl and its analogues, heroin, LSD, MDA, MDE, MDMA, methamphetamine, methaqualone, methcathinone, and phencyclidine (PCP). The domestic threshold is 0 kilograms and the imports and exports threshold is 27 kilograms.
- 6. **Iodine** is a reagent in the manufacture of the controlled substances amphetamine and methamphetamine. The domestic threshold is 0.4 kilograms and the imports and exports threshold is not controlled.
- 7. Methyl ethyl ketone (2-Butanone) is a solvent used in the manufacture of the controlled substances cocaine, heroin, MDA, MDE, and methamphetamine. The domestic threshold is 145 kilograms and the imports and exports threshold is 1,455 kilograms.
- 8. **Methyl isobutyl ketone**<sup>4</sup> is a solvent used in the manufacture of the controlled substances cocaine, heroin, MDA, MDE, and methamphetamine. The domestic threshold is not controlled and the imports and exports threshold is 1,523 kilograms.
- Potassium permanganate is a reagent in the manufacture of the controlled substance cocaine. The domestic threshold is 55 kilograms and the imports and exports threshold is 500 kilograms.
- 10. **Sulfuric acid**<sup>5 & 6</sup> is a reagent in the manufacture of the controlled substances amphetamine, cocaine, MDA, MDE, MDMA, methamphetamine, and phenyl-2-propanone. The domestic threshold is not controlled and the imports and exports threshold is 347 kilograms.
- 11. **Toluene** is a solvent used in the manufacture of the controlled substances cocaine, Fentanyl and its analogues, methaqualone, phencyclidine (PCP), and phenyl-2-propanone. The domestic threshold is 159 kilograms and the imports and exports threshold is 1,591 kilograms.

<sup>4.</sup> Exports only, to all Western Hemisphere except Canada.

<sup>5.</sup> Exports to all South American countries & Panama— Domestic for HCl gas.

<sup>6.</sup> Threshold for HCl acid and sulfuric acid is 50 gallons, the equivalent weight in kilograms is shown.



# Appendix B

# Drug Index

- I. Classification of Addictive and Abused Drugs
- II. Medications Used to Treat Addiction
- III. Generic and Trade Names
- IV. Index of Drug Street Names

# I. Classification of Addictive and Abused Drugs

# Anabolic Steroids

- Boldenone undecylenate (Equipoise)
- Fluoxymesterone
- Methandriol
- Methandrostenolone (Dianabol)
- Methenolone
- Methyltestosterone
- Nandrolone decanoate (Deca-Durabolin)
- Nandrolone phenpropionate (Durabolin)
- Oxandrolone (Oxandrin)
- Oxymetholone (Anadrol)
- Stanozolol (Winstrol)
- Sten
- Sustanon
- Testosterone cypionate (Depo-Testosterone)
- Trenbolone

# Cannabis

- Hashish
- Hashish Oil
- Marijuana

## Depressants

- Alcohol
- Barbiturates
- Benzodiazepines
- · Chloral hydrate
- Flunitrazepam
- Gamma Hydroxybutyric Acid (GHB)
- Glutethimide
- Meprobamate
- Methaqualone
- Paraldehyde

## Hallucinogens

- Dextromethorphan
- Ecstasy
- Flunitrazepam (See Depressants)
- Gamma Hydroxybutyric Acid (See Depressants)
- Ibogaine
- Ketamine
- Lysergic acid diethylamide (LSD)
- Mescaline
- Phencyclidine (PCP) and similar compounds
- Psilocybin, Psilocin, other tryptamines

### Inhalants

- Gases such as those found in aerosols and dispensers (whippets), lighters, and propane tanks; refrigerants; and ether, nitrous oxide, or chloroform that are used in medical settings.
- Volatile solvents, which are regular- or industrial-strength products that contain solvents; these include gasoline, glue, felt-tip markers, paint thinners, degreasers, and drycleaning fluids.
- Aerosols, which are widely available in most households, include hair spray, vegetable sprays, spray paint, and similar products.
- Nitrites fall into 2 categories: organic, such as butyl or amyl nitrites (poppers), and volatile, such as those found in brown bottles featuring products such as leather cleaner, room odorizer, or liquid aroma.

## **Opiates**

- Buprenorphine
- Butorphanol
- Codeine (derived from opium)
- Dextropropoxyphene
- Fentanyl

- Heroin
- Hydrocodone
- Hydromorphone
- LAAM
- Meperidine
- Methadone
- Morphine
- Opium
- Oxycodone
- Oxymorphone
- Pentazocine
- Thebaine
- Tramadol

#### Stimulants

- Amphetamines
- Ephedrine
- Pseudoephedrine
- Caffeine
- Cocaine and Crack
- Dextroamphetamine
- Khat
- Methamphetamine
- Methcathinone
- Methylphenidate
- Nicotine

#### II. Medications Used to Treat Addiction

Both behavioral and substance addictions respond to treatment with antidepressants, which modulate serotonin and other neurotransmitter activity. Usually prescribed to treat obsessive-compulsive or mood disorders such as depression, they have been shown to be very helpful in mediating the impulses, cravings, and dysfunctional behaviors seen in addictions. In the case of impulse control disorders, therapists have achieved the best results by combining an antidepressant with a neuroleptic or mood stabilizing medication. Commonly prescribed antidepressants include:

- Bupropion (Wellbutrin)
- Citalopram (Celexa)
- Clomipramine (Anafranil)
- Escitalopram oxalate (Lexapro)
- Fluoxetine (Prozac)
- Fluvoxamine (Luvox)
- Nefazodone (generic versions only available in United States)
- Paroxetine (Paxil)
- Sertraline (Zoloft)
- Venlafaxine (Effexor)

# Medicating Impulse Control Disorders

In addition to antidepressants, therapists have found that many drugs, used alone or in certain combinations, to be remarkably effective at reducing or eliminating the impulsive urges associated with behavioral addictions. Patient responses to these medications are highly individual, and it may take several weeks of therapy with different formulations or combinations before positive results are seen. However, the results can be dramatic. Many patients are freed of their impulsive urges for the first time in years, and, with counseling, can begin to resume normal lives.

## Medications that Treat Impulse Control Disorders

(Drug trade names are shown in parentheses)

## Opioid Antagonists

Opioid antagonists were designed to treat a narcotic addiction by blocking the brain receptors that are stimulated by the addictive drug. However, since narcotics and the rush associated with certain behavioral addictions affect the same reward pathway in the brain, opioid antagonists have been shown to be very effective in treating behavioral addictions such as kleptomania as well.

- **Naltrexone** (**Depade** and **ReVia** are oral formulations; **Vivitrol** is an extended-release injectable suspension)
- Nalmefene (Revex)

#### Mood Stabilizers

These anticonvulsants, designed to treat bipolar disorders, can be helpful in treating behavioral addictions that share features of the depression and mania that are characteristic of bipolar disease.

- Lamotrigine (Lamictal)
- Lithium (Eskalith, Lithobid)
- Carbamazepine (Tegretol)
- Divalproex [Sodium Valproate and Valproic Acid] (Depakene, Depakote)

## Atypical Neuroleptics

These drugs are antipsychotic medications that can be used in combination with antidepressants to treat impulse control disorders by blocking dopamine and augmenting the effect of the antidepressant. Although there are no clinical studies evaluating their use for this purpose, they are very effective at helping to suppress the impulses and urges associated with behavioral addictions.

- Olanzapine (Zyprexa)
- Quetiapine (Seroquel)
- Risperidone (Risperdal)

- Ziprasidone (Geodon)
- Clozapine (Clozaril)

#### Stimulants

Methylphenidate (Ritalin) can reduce some of the impulsive behaviors associated with attention deficit disorders.

## **Medicating Substance Addictions**

Like the symptoms of impulse control disorders, some symptoms of substance addictions respond to antidepressants combined with behavioral therapy, but they can also be treated with specifically formulated medications. In many cases, such drugs have proved to be effective in treating an addiction to a class of drug other than the one for which they were designed. Topiramate, for example, can be used to treat alcoholism as well as addictions to nicotine and other stimulants. In most cases, these medications are used in conjunction with behavioral therapy, which is considered an essential counterpart. Otherwise, if the motivating factors that fueled the drug addiction in the first place are not removed, the behavior is likely to re-emerge when the medication is discontinued. Many of the following medications are prescribed off-label—that is, for a purpose other than that for which they were officially approved. Disulfiram, for example, has traditionally been used to treat alcoholism, but it is sometimes prescribed to help cocaine addicts.

### Medications that Treat Substance Addictions

(Drug trade names are shown in parentheses)

#### Cannabis

• None; behavioral therapy is the best treatment

#### Depressants

#### Alcohol

- Acamprosate (Campral): Approved for use in 2004, acamprosate is a drug that affects GABA and the glutamate system to modulate brain activity and mitigate the anxiety, tremors, and discomforts associated with alcohol withdrawal. More effective in supporting abstinence than in reducing consumption, it is prescribed for alcoholics who have already quit drinking. Newer treatment strategies showing promise combine acamprosate with naltrexone.
- Anxiolytics: Anti-anxiety drugs like the benzodiazepines—Valium and Xanax, for
  example—are sometimes used to treat the anxiety and shakiness associated with alcohol withdrawal, but they are addictive in themselves and should be used with caution and on a short-term basis only.
- Baclofen (Kemstro, Lioresal): Targeting the GABA system to reduce the excitatory
  effect of glutamate in the brain, baclofen has an antianxiety effect that helps alleviate
  craving.

- Disulfiram (Antabuse): Used for over 50 years to treat alcoholism, disulfiram interferes with the metabolism of acetaldehyde, a byproduct of the breakdown of alcohol in the body. If the alcoholic takes even 1 drink of alcohol within 12 hours of taking disulfiram, the toxicity of the accumulating acetaldehyde causes extremely uncomfortable symptoms that can last a few hours. These include facial flushing, profuse sweating, throbbing headache, increased cardiac rate, and nausea and vomiting. Even overthe-counter medications containing alcohol must be carefully avoided. Once administered, the medication is a powerful deterrent to any consumption of alcohol but only if the alcoholic is compliant about taking it as prescribed in advance of opportunities to drink. Disulfiram should be used cautiously in people who have problems with their liver, an organ that is often seriously damaged by alcoholism.
- Memantine (Namenda): A new drug developed to treat Alzheimer's disease, memantine may help decrease alcohol craving in moderate drinkers. By blocking the action of glutamate at NMDA receptors, the drug disrupts the effects of the excitatory neurotransmitter.
- Nalmefene (Revex): Targeting the brain's endorphin receptors, nalmefene is an opioid antagonist that can also be used to treat narcotics addiction and impulse control disorders.
- Naltrexone (Depade and ReVia are oral formulations; Vivitrol is an extended-release injectable suspension): In the mid-1990s, naltrexone was approved for the treatment of alcoholism. Like nalmefene, it is an opioid antagonist that blocks the brain's reward system to reduce craving. Since the drug is not effective if addicts do not comply with its dosage schedule, researchers have developed an injectable, sustained-release form of the drug that has shown marked effectiveness in helping alcoholics abstain. Unlike acamprosate, which helps alcoholics maintain abstinence, it is most helpful in reducing consumption. For this reason, many therapists recommend combining naltrexone with acamprosate for best results.
- Ondansetron (Zofran): A drug developed to treat nausea, ondansetron also affects the serotonin system and, by lowering cravings for alcohol, promotes reduced consumption.
- **Prometa**: A new treatment regimen that is still under study, the lack of data concerning the drug's safety and efficacy has left many therapists uneasy about its use. It is promoted by its manufacturer as being remarkably effective in treating cocaine and methamphetamine addictions.
- **Rimonabant** (**Acomplia**): A cannabinoid antagonist that disrupts the pleasurable effect of drinking, rimonabant has also shown effectiveness in treating obesity and smoking.
- Topiramate (Topamax): Targeting GABA and glutamate to modulate the respective inhibitory and excitatory systems of the brain, topiromate seems to have a wide-spread ability to reduce addicts' cravings for different drugs of abuse. It helps alcoholics reduce drinking and mitigates the symptoms of withdrawal. An antiseizure/antiepileptic medication, it may act on the serotonin system as well.
- Varenicline (Chantix): Developed as a partial agonist to treat nicotine addiction, varenicline has been shown to help reduce the cravings associated with alcoholism. A 2008 Food and Drug Administration report, however, suggests that the drug may trigger suicidal thoughts and other symptoms of serious depression.

## Benzodiazepines

• None; behavioral therapy is the best treatment.

## Hallucinogens

 None, although vaccines are in clinical trials for PCP; currently, behavioral therapy is the best treatment

#### Inhalants

• None; behavioral therapy is the best treatment

## Opiates (Narcotics)

# Partial Agonists

- Buprenorphine (Buprenex, Suboxone, Subutex): Approved in 2002, buprenorphine is a partial agonist that binds opiate receptors but does not produce the euphoria associated with narcotics. It works much like methadone, with the advantage that it can be prescribed in a doctor's office.
- Methadone (Dolophine): First approved in 1973, methadone is a synthetic narcotic used to treat heroin addiction. It does not produce the characteristic euphoria of heroin and must be taken daily.

## Antagonists

- Nalmefene (Revex): Nalmefene targets the brain's endorphin receptors to block the effect of narcotics; it is also used to treat some impulse control disorders.
- Naloxone (Narcan): Unlike other opioid antagonists that block opiates from triggering a characteristic rush, naloxone blocks the depressive effects opiates have on the central nervous system and thus prevents respiratory arrest. The drug is most often administered under emergency conditions to prevent a fatal overdose.
- Naltrexone (Depade and ReVia are oral formulations; Vivitrol is an extended-release injectable suspension): Approved during the 1980s, naltrexone is an opioid antagonist that blocks the brain's reward system to reduce craving; because it produces no narcotic effect, some cravings may persist during treatment.

#### Vaccine

• A vaccine for heroin addiction is in development.

#### Stimulants

### Cocaine

- Baclofen (Kemstro, Lioresal): By inhibiting the release of dopamine, baclofen reduces the effect of cocaine and thus the user's desire for the drug. The medication seems to be most effective in treating long-term, heavy cocaine users.
- **Diltiazem**: In rat models, diltiazem, a member of the benzothiazepine class of drugs known as calcium channel blockers that are used to treat high blood pressure, has

been shown to help reduce cocaine craving. Diltiazem disrupts a critical dopamineglutamate link that occurs during chronic cocaine use. By breaking this link, it interferes with cocaine-induced memory associations that teach the brain to crave cocaine. Although no medications based on calcium channel blockers have yet been developed to treat cocaine addiction, this class of drugs may have promise.

- **Disulfiram** (**Antabuse**): Although this drug was developed to treat alcoholism by interfering with alcohol metabolism, cocaine addicts who take disulfiram report subsequent nausea and discomfort that discourage their use of the addictive drug. Disulfiram combined with naltrexone or other opioid partial agonists or antagonists is even more effective at reducing cocaine use.
- **Gabapentin** (**Neurontin**): A mood stabilizer and newer drug that helps modulate GABA to reduce cocaine craving.
- **Modafinil** (**Provigil**): Modafinil is a new drug that targets the glutamate system to help regulate craving.
- **Prometa**: A new treatment regimen that is still under investigation. Many therapists are uneasy about its safety and effectiveness. It is promoted by its manufacturer as being remarkably effective in treating alcohol addiction.
- **Topiramate** (**Topamax**): A new drug that targets the GABA and glutamate systems and also affects the brain's serotonin levels.
- **Vaccines**, now in clinical trials, are designed to produce antibodies that bind to the drug to prevent its reaching the brain.

## Methamphetamine

- Prometa: A new treatment regimen that is still in clinical trials, the lack of study results concerning the drug's safety and efficacy has left many therapists uneasy about its use. Its manufacturer claims it is very effective in treating cocaine and alcohol addictions.
- A **vaccine** is in development that is designed to produce antibodies that bind to the drug and prevent its reaching the brain.

### Other Stimulants

None, although vaccines such as NicVAX for nicotine addiction are in clinical trials. NicVAX has been approved by the FDA for fast-track status; if the trials are
successful, the vaccine could be on the commercial market in a relatively short
time. Until then, behavioral therapy is still the best treatment for an addiction to
most stimulants.

### Nicotine

- **Bupropion** (**Zyban**): The same antidepressant medication as that marketed under the trade name Wellbutrin, Zyban reduces cravings and the severity of withdrawal; it is especially effective if it is combined with a nicotine substitute such as gum or a patch.
- **Nicotine replacement therapies**: These include nicotine gum, patches, or lozenges, all available without a prescription, as well as a nicotine inhaler and nasal spray, both of which require a doctor's prescription.

- Rimonabant (Acomplia): Also used to treat alcoholism, rimonabant is a cannabinoid receptor antagonist. It has been approved by the FDA to treat obesity and but can also be prescribed to reduce a smoker's addiction to nicotine.
- **Topiramate** (**Topamax**): Targeting GABA and glutamate, topiromate reduces cravings for nicotine and alleviates withdrawal symptoms. By affecting serotonin as well, it may help relieve the symptoms of depression that often accompany quitting smoking.
- **Vaccines** such as NicVAX are in clinical trials; the vaccines are designed to produce antibodies that bind to nicotine and prevent its reaching the brain.
- Varenicline (Chantix): This drug is a partial agonist that activates nicotinic receptors so it blocks the nicotine itself. This drug has shown some promise in treating alcoholism. A 2008 FDA report, however, suggests that the drug may produce serious psychiatric symptoms.

### III. Generic and Trade Names

#### Addictive Medications, Alphabetically by Generic Names

Generic Names	Trade Names
Alprazolam	Xanax
Benzphetamine	Didrex
Butorphanol	Stadol NS
Carisoprodol	Soma
Clonazepam	Klonopin
Dextroamphetamine	Dexedrine
Dextropropoxyphene	Darvocet, Darvon
Diazepam	Valium
Eszopiclone	Lunesta
Ethchlorvynol	Placidyl
Fentanyl	Actiq, Duragesic, Sublimaze
Flunitrazepam	Rohypnol
Gamma Hydroxybutyric Acid	Xyrem
Hydrocodone	Hicomine, Lorcet, Lortab ASA,
	Vicodin, Vicoprofen
Hydromorphone	Dilaudid, Palladone
Lorzepam	Ativan
Mazindol	Mazanor, Sanorex
Meperidine	Demerol, Mepergan
Meprobamate	Equanil, Miltown
Oxycodone	OxyContin, Percocet, Percodan
Oxymorphone	Numorphan, Opana
Pentazocine	Talwin
Phendimetrazine	Bontril, Prelu-27
Phenobarbital	Nembutal
Phentermine	Adipex, Fastin, Lonamin
Ramelteon	Rozerem
Secobarbital	Seconal
Zaleplon	Sonata
Zolpidem	Ambien

# Addictive Medications, Alphabetically by Trade Names

Trade Names	Generic Names
Actiq	Fentanyl
Adipex	Phentermine
Ambien	Zolpidem
Ativan	Lorzepam
Bontril	Phendimetrazine
Darvocet	Dextropropoxyphene
Darvon	Dextropropoxyphene
Demerol	Meperidine
Dexedrine	Dextroamphetamine
Didrex	Benzphetamine
Dilaudid	Hydromorphone
Duragesic	Fentanyl
Equanil	Meprobamate
Fastin	Phentermine
Hicomine	Hydrocodone
Klonopin	Clonazepam
Lonamin	Phentermine
Lorcet	Hydrocodone
Lortab ASA	Hydrocodone
Lunesta	Eszopiclone
Mazanor	Mazindol
Mepergan	Meperidine
Miltown	Meprobamate
Nembutal	Phenobarbital
Numorphan	Oxymorphone
Opana ER	Oxymorphone
Opana	Oxymorphone
OxyContin	Oxycodone
Palladone	Hydromorphone
Percocet	Oxycodone
Percodan	Oxycodone
Placidyl	Ethchlorvynol
Prelu-27	Phendimetrazine
Rohypnol	Flunitrazepam
Rozerem	Ramelteon
Sanorex	Mazindol
Seconal	Secobarbital
Soma	Carisoprodol
Sonata Stadal NS	Zaleplon
Stadol NS Sublimaze	Butorphanol
Talwin	Fentanyl
Valium	Pentazocine
	Diazepam
Vicodin	Hydrocodone
Vicoprofen	Hydrocodone
Xanax	Alprazolam
Xyrem	Gamma Hydroxybutyric Acid

# Treatment Medications, Alphabetically by Generic Names

Generic Names	Trade Names
Acamprosate	Campral
Baclofen	Kemstro, Lioresal
Buprenorphine	Buprenex, Suboxone, Subutex
Bupropion	Wellbutrin, Zyban
Citalopram	Celexa (gambling)
Clomipramine	Anafranil
Clozapine	Clozaril
Disulfiram	Antabuse
Divalproex (Sodium Valproate	
and Valproic Acid)	Depakene, Depakote
Escitalopram oxalate	Lexapro
Fluoxetine	Prozac
Fluvoxamine	Luvox
Gabapentin	Neurontin
Lamotrigine	Lamictal
Lithium	Eskalith, Lithobid
Memantine	Namenda
Methadone	Dolophine
Modafinil	Provigil
Nalmefene	Revex
Naloxone	Narcan
Naltrexone	Depade, ReVia, Vivitrol
Nicotine polacrilex	Nicorette
Olanzapine	Zyprexa
Ondansetron	Zofran
Paroxetine	Paxil
Quetiapine	Seroquel
Rimonabant	Acomplia
Risperidone	Risperdal
Sertraline	Zoloft
Topiromate	Topamax
Varenicline	Chantix
Venlafaxine	Effexor
Ziprasidone	Geodon

# Treatment Medications, Alphabetically by Trade Names

Trade Names	Generic Names
Acomplia	Rimonabant
Anafranil	Clomipramine
Antabuse	Disulfiram
Buprenex	Buprenorphine
Campral	Acamprosate
Celexa	Citalopram
Chantix	Varenicline
Clozaril	Clozapine
Depakene	Divalproex (Sodium Valproate and Valproic Acid)

#### Continued

Trade Names	Generic Names
Depakote	Divalproex (Sodium Valproate
	and Valproic Acid)
Depade	Naltrexone
Dolophine	Methadone
Effexor	Venlafaxine
Eskalith	Lithium
Geodon	Ziprasidone
Kemstro	Baclofen
Lamictal	Lamotrigine
Lexapro	Escitalopram oxalate
Lioresal	Baclofen
Lithobid	Lithium
Luvox	Fluvoxamine
Namenda	Memantine
Narcan	Naloxone
Neurontin	Gabapentin
Nicorette	Nicotine polacrilex
Paxil	Paroxetine
Provigil	Modafinil
Prozac	Fluoxetine
Revex	Nalmefene
ReVia	Naltrexone
Risperdal	Risperidone
Seroquel	Quetiapine
Suboxone	Buprenorphin
Subutex	Buprenorphine
Topamax	Topiromate
Vivitrol	Naltrexone
Wellbutrin	Bupropion
Zofran	Ondansetron
Zoloft	Sertraline
Zyban	Bupropion
Zyprexa	Olanzapine

# IV. Index of Drug Street Names

# Drug Name / Street Name

Anabolic Steroids:

Arnolds, Gear, Gym Candy, Juice, Pumpers, Roids, Stackers, and Weight Trainers

## Cannabis

- Hashish: Boom, Chronic, Gangster, Hash, Hash Oil, Hemp
- Marijuana: Acapulco Gold, Aunt Mary, Boom, Bud, Dope, Dube, Gangster, Ganja, Grass, Grifa, Hemp, Herb, Hydro, Joint, Kif, Mary Jane, MJ, Mota, Pot, Reefer, Roach, Sinsemilla, Skunk, Smoke, Thai Sticks, Weed, Widow, Yerba

## Depressants

- Barbiturates: Barbies, Barbs, Blues, Downers, Nembies, Phennies, Red Birds, Reds, Tooies, Yellow Jackets, Yellows
- · Benzodiazepines: Candy, Downers, Sleeping Pills, Tranks
- Chloral Hydrate: Knockout Drops, Mickey Finn
- Flunitrazepam: Baptist Communion, Circles, Forget-Me Pill, Mexican Valium, R2, Roach-2, Roche, Roofies, Roofinol, Rope, Rophies, Ruffles
- Gamma Hydroxybutyric Acid (GHB): Cherry Meth, Easy Lay, G, Georgia Home Boy, Goop, Grievous Bodily Harm, Liquid Ecstasy, Liquid X, Scoop
- Glutethimide (with Codeine): Doors & Fours, Loads, Pancakes and Syrup
- Meprobamate: Uncle Miltie
- Methaqualone: Ludes, Mandrex, Quad, Quay, Sporos

## Hallucinogens

- Dextromethorphan: DXM, Robo, Robotripping, Skittles, Triple C
- Flunitrazepam (see Depressants)
- Gamma Hydroxybutyric Acid (see Depressants)
- Ketamine: Bump, Cat Killer, Cat Valium, Green, Honey Oil, Jet, K, New Ecstasy, New X, Purple, Special K, Special La Coke, Super Acid, Super C, Vitamin K
- Lysergic Acid Diethylamide (LSD): Acid, Bart Simpson, Bartman, Blotter, Blotter Acid, Dots, Electric Kool Aid, Gelatin Chips, Lucy in the Sky with Diamonds, Mellow Yellow, Microdots, Pane, Paper, Paper Acid, Purple Haze, Rainbow, Sugar, Sugar Cubes, Sunshine, Trip, Window Glass, Window Pane, Zen
- MDMA: Adam, Beans, Clarity, E, Ecstasy, Essence, Eve, Hug, Love Drug, Lover's Speed, MBDB, MDEA, Pink Panthers, Rolls, Smurfs, STP, White Diamonds, X, XTC
- Mescaline: Big Chief, Buttons, Cactus, Crystal, Mes, Mesc, Peyote
- Phencyclidine (PCP) and Similar Compounds (including PCP-Marijuana combinations): Angel Dust, Boat, Crystal, Crystal Supergrass, Dummy Dust, Elephant Trank, Embalming Fluid, Gorilla Biscuits, Hog, Killer Joints, Killer Weed, Love Boat, Mad Dog, Ozone, Peace Pill, Peter Pan, Rocket Fuel, Supergrass, Whack, Zombie
- Psilocybin, Psilocin, other Tryptamines: Boomers, God's Flesh, Hippieflip, Hombrecitos, Las Mujercitas, Little Smoke, Magic Mushroom, Mexican Mushrooms, Mushies, Musk, Purple Passion, Sacred Mushroom, Shrooms, Silly Putty, Simple Simon

#### Inhalants

Air Blast, Ames, Amy, Bang, Bolt, Boppers, Bullet, Bullet Bolt, Buzz Bomb, Discorama, Glue, Highball, Hippie Crack, Huff, Kick, Laughing Gas, Locker Room, Medusa, Moon Gas, Oz, Pearls, Poor Man's Pot, Poppers, Quicksilver, Rush, Satan's Secret, Shoot the Breeze, Snappers, Snotballs, Spray, Texas Shoe Shine, Thrust, Toilet Water, Tolley, Whiff, Whippets

## **Opiates**

- Buprenorphine: Bupe, Sub
- Codeine (derived from Opium): Captain Cody, Schoolboy
- Fentanyl: Apache, China Girl, China White, Dance Fever, Drop Dead, Friend, Goodfella, Jackpot, Lollipop, Murder 8, Perc-O-Pop, Suicide Packet, Tango and Cash, TNT

- Heroin: Antifreeze, Aries, Aunt Hazel, Bad Seed, Ballot, Big H, Bin Laden, Black Pearl, Black Tar, Blanco, Brown Sugar, Crank, Dirt, Dope, Dust, Fix, H, Harry, Horse, Junk, Mother Pearl, Negra, Skag, Smack, Snow, Whack, White Horse
- Hydrocodone: Hydro, Norco, Vike, Watson-387
- Hydromorphone: D, Dillies, Dust, Footballs, Juice, Smack
- Meperidine: Demmies
- Morphine: Dreamer, Hows, M, Miss Emma, Monkey, Morf, Unkie, White Stuff
- Opium: Auntie Emma, Big O, Black Stuff, Block, Dover's Powder, God's Medicine, Gum, Hop, OP, Zero
- Oxycodone: Blue Babies, Cotton, Hillbilly Heroin, Kicker, Killer, OC, Oxy
- Pentazocine: Yellow Football

#### Stimulants

- Amphetamines: Beans, Bennies, Bikers Coffee, Black Beauties, Bumblebees, Chalk, Chicken Feed, Copilots, Crank, Crosses, Crystal, Crystal Meth, Dexies, Fire, Footballs, Glass, Go-Fast, Hearts, Ice, Krystal, LA Turnaround, Lid Poppers, Meth, Methlies Quick, Pep Pills, Poor Man's Cocaine, Shabu, Speed, Stove Top, Truck Drivers, Tweak, Uppers, Yaba, Yellow Bam
- Ephedrine: Herbal Ecstasy, Mahuang, Mini Thins, Trucker's Speed
- Cocaine and Crack: Blanca, Blow, Bolivian Marching Powder, Bump, Coca, Coke, Flake, Freebase, Girlfriend, Happy Dust, Line, Nieve, Nose Candy, Perico, Rock, Snort, Snow, Toot, Uptown
- Khat: Abyssinian Tea, African Salad, Catha, Chat, Gat, Kat, Miraa, Oat, Qat
- Methcathinone: Bathtub Speed, Cat, Jeff, Kitty, Meth's Cat, Meth's Kitten, Wannabe-Speed
- Methylphenidate: JIF, MPH, R-Ball, Skippy, The Smart Drug, Vitamin R

Street Name	Drug Name
Abyssinian Tea	Stimulants/Khat
Acapulco Gold	Cannabis/Marijuana
Acid	Hallucinogens/Lysergic Acid Diethylamide (LSD)
Adam	Hallucinogens/MDMA
African Salad	Stimulants/Khat
Air Blast	Inhalants
Ames	Inhalants
Amy	Inhalants
Angel Dust	Hallucinogens/PCP and Similar Compounds
Antifreeze	Opiates/Heroin
Apache	Opiates/Fentanyl
Aries	Opiates/Heroin
Arnolds	Anabolic Steroids
Aunt Hazel	<b>Opiates</b> /Heroin
Aunt Mary	Cannabis/Marijuana
Auntie Emma	Opiates/Opium
Bad Seed	Opiates/Heroin
Ballot	Opiates/Heroin

Bang Inhalants

Barbies Depressants/Barbiturates
Barbs Depressants/Barbiturates
Depressants/Barbiturates

Bart Simpson **Hallucinogens**/Lysergic Acid Diethylamide (LSD)
Bartman **Hallucinogens**/Lysergic Acid Diethylamide (LSD)

Bathtub Speed Stimulants/Methcathinone

Beans Hallucinogens/MDMA; Stimulants/Amphetamines

Bennies Stimulants/Amphetamines
Big Chief Hallucinogens/Mescaline

Big H Opiates/Heroin
Big O Opiates/Opium

Bikers Coffee Stimulants/Amphetamines

Bin Laden **Opiates**/Heroin

Black Beauties Stimulants/Amphetamines

Black PearlOpiates/HeroinBlack StuffOpiates/OpiumBlack TarOpiates/Heroin

Blanca Stimulants/Cocaine and Crack

Blanco Opiates/Heroin Block Opiates/Opium

Blotter Acid Hallucinogens/Lysergic Acid Diethylamide (LSD)
Blotter Hallucinogens/Lysergic Acid Diethylamide (LSD)

Blow Stimulants/Cocaine and Crack

Blue Babies **Opiates**/Oxycodone Blues **Depressants**/Barbiturates

Boat Hallucinogens/PCP and Similar Compounds

Bolivian Marching Powder Stimulants/Cocaine and Crack

Bolt Inhalants

Boom Cannabis/Hashish, Marijuana

Boomers Hallucinogens/Psilocybin, Psilocin, other Tryptamines

Boppers Inhalants
Brown Sugar Opiates/Heroin
Bud Cannabis/Marijuana

Bullet Bolt Inhalants
Bullet Inhalants

Bumblebees Stimulants/Amphetamines

Bump Hallucinogens/Ketamine; Stimulants/Cocaine and

Crack

Bupe Opiates/Buprenorphine
Buttons Hallucinogens/Mescaline

Buzz Bomb Inhalants

Cactus Hallucinogens/Mescaline
Candy Depressants/Benzodiazepines

Captain Cody Opiates/Codeine

Cat Killer Hallucinogens/Ketamine
Cat Valium Hallucinogens/Ketamine
Cat Stimulants/Methcathinone

Catha Stimulants/Khat

Chalk Stimulants/Amphetamines

Chat Stimulants/Khat

Cherry Meth Depressants/Gamma Hydroxybutyric Acid (GHB)

Chicken Feed Stimulants/Amphetamines

China Girl Opiates/Fentanyl
China White Opiates/Fentanyl
Chronic Cannabis/Hashish

Circles

Clarity

Clarity

Hallucinogens/MDMA

Coca

Stimulants/Cocaine and Crack

Coke

Copilots

Cotton

Depressants/Flunitrazepam

Hallucinogens/MDMA

Stimulants/Cocaine and Crack

Stimulants/Cocaine and Crack

Opiates/Oxycodone

Crank Opiates/Heroin; Stimulants/Amphetamines

Crosses Stimulants/Amphetamines

Crystal Hallucinogens/Mescaline, PCP and Similar Compounds; Stimulants/Amphetamines

Crystal Meth Stimulants/Amphetamines

Crystal Supergrass Hallucinogens/PCP and Similar Compounds

D Opiates/Hydromorphone
Dance Fever Opiates/Fentanyl
Demmies Opiates/Meperidine
Dexies Stimulants/Amphetamines
Dillies Opiates/Hydromorphone

Dirt **Opiates**/Heroin Discorama **Inhalants** 

Doors & Fours

Depressants/Glutethimide

Dope Cannabis/Marijuana; Opiates/Heroin

Dots Hallucinogens/Lysergic Acid Diethylamide (LSD)

Dover's Powder Opiates/Opium

Downers Depressants/Barbiturates, Benzodiazepines

Dreamer Opiates/Morphine
Drop Dead Opiates/Fentanyl
Dube Cannabis/Marijuana

Dummy Dust Hallucinogens/PCP and Similar Compounds

Dust **Opiates**/Heroin, Hydromorphone DXM **Hallucinogens**/Dextromethorphan

E Hallucinogens/MDMA

Easy Lay Depressants/Gamma Hydroxybutyric Acid (GHB)

Ecstasy Hallucinogens/MDMA

Electric Kool Aid Hallucinogens/Lysergic Acid Diethylamide (LSD)
Elephant Trank Hallucinogens/PCP and Similar Compounds
Embalming Fluid Hallucinogens/PCP and Similar Compounds

Essence Hallucinogens/MDMA
Eve Hallucinogens/MDMA
Fire Stimulants/Amphetamines

Fix Opiates/Heroin

Flake Stimulants/Cocaine and Crack
Footballs Opiates/Hydromorphone;

Stimulants/Amphetamines

Forget-Me Pill **Depressants**/Flunitrazepam

Freebase Stimulants/Cocaine and Crack

Friend Opiates/Fentanyl

G Depressants/Gamma Hydroxybutyric Acid (GHB)

Gangster Cannabis/Hashish, Marijuana

Ganja Cannabis/Marijuana
Gat Stimulants/Khat
Gear Anabolic Steroids

Gelatin Chips Hallucinogens/Lysergic Acid Diethylamide (LSD)
Georgia Home Boy Depressants/Gamma Hydroxybutyric Acid (GHB)

Girlfriend Stimulants/Cocaine and Crack
Glass Stimulants/Amphetamines

Glue Inhalants

God's Flesh Hallucinogens/Psilocybin, Psilocin, other

Tryptamines

God's Medicine Opiates/Opium

Go-Fast Stimulants/Amphetamines

Goodfella **Opiates**/Fentanyl

Goop Depressants/Gamma Hydroxybutyric Acid (GHB)
Gorilla Biscuits Hallucinogens/PCP and Similar Compounds

Grass Cannabis/Marijuana
Green Hallucinogens/Ketamine

Grievous Bodily Harm Depressants/Gamma Hydroxybutyric Acid (GHB)

Grifa Cannabis/Marijuana
Gum Opiates/Opium
Gym Candy Anabolic Steroids
H Opiates/Heroin

Happy Dust Stimulants/Cocaine and Crack

Harry Opiates/Heroin
Hash/Hash Oil Cannabis/Hashish
Hearts Stimulants/Amphetamines
Hemp Cannabis/Hashish, Marijuana

Herb Cannabis/Marijuana
Herbal Ecstasy Stimulants/Ephedrine

Highball Inhalants

Hillbilly Heroin Opiates/Oxycodone

Hippie Crack Inhalants

Hippieflip Hallucinogens/Psilocybin, Psilocin, other

Tryptamines

Hog Hallucinogens/PCP and Similar Compounds
Hombrecitos Hallucinogens/Psilocybin, Psilocin, other

Tryptamines

Honey Oil Hallucinogens/Ketamine

Hop Opiates/Opium
Horse Opiates/Heroin
Hows Opiates/Morphine

Huff Inhalants

Hug Hallucinogens/MDMA

Hydro Cannabis/Marijuana; Opiates/Hydrocodone

Ice Stimulants/Amphetamines

Jackpot Opiates/Fentanyl

JeffStimulants/MethcathinoneJetHallucinogens/KetamineJIFStimulants/MethylphenidateJointCannabis/Marijuana

Joint Camadis Manipulana

Juice Anabolic Steroids; Opiates/Hydromorphone

Junk Opiates/Heroin

K Hallucinogens/Ketamine
Kat Stimulants/Khat
Kick Inhalants

Kicker **Opiates**/Oxycodone Kif **Cannabis**/Marijuana

Killer Joints Hallucinogens/PCP and Similar Compounds Killer Weed Hallucinogens/PCP and Similar Compounds

Killer Opiates/Oxycodone
Kitty Stimulants/Methcathinone
Knockout Drops Depressants/Chloral Hydrate
Krystal Stimulants/Amphetamines
LA Turnaround Stimulants/Amphetamines

Las Mujercitas Hallucinogens/Psilocybin, Psilocin, other

Tryptamines

Laughing Gas Inhalants

Lid Poppers Stimulants/Amphetamines
Line Stimulants/Cocaine and Crack

Liquid Ecstasy Depressants/Gamma Hydroxybutyric Acid (GHB)
Liquid X Depressants/Gamma Hydroxybutyric Acid (GHB)

Little Smoke Hallucinogens/Psilocybin, Psilocin, other

Tryptamines

Loads Depressants/Glutethimide

Locker Room Inhalants
Lollipop Opiates/Fentanyl

Love Boat Hallucinogens/PCP and Similar Compounds

Love Drug Hallucinogens/MDMA
Lover's Speed Hallucinogens/MDMA

Lucy in the Sky with Diamonds Hallucinogens/Lysergic Acid Diethylamide (LSD)

Ludes **Depressants**/Methaqualone M **Opiates**/Morphine

Mad Dog Hallucinogens/PCP and Similar Compounds
Magic Mushroom Hallucinogens/Psilocybin, Psilocin, other

**Tryptamines** 

Mahuang Stimulants/Ephedrine
Mandrex Depressants/Methaqualone
Mary Jane Cannabis/Marijuana
MBDB Hallucinogens/MDMA
MDEA Hallucinogens/MDMA

Medusa Inhalants

Mellow Yellow Hallucinogens/Lysergic Acid Diethylamide (LSD)

MesHallucinogens/MescalineMescHallucinogens/MescalineMethStimulants/AmphetaminesMeth's CatStimulants/Methcathinone

Meth's Kitten Stimulants/Methcathinone Methlies Quick Stimulants/Amphetamines

Mexican Mushrooms Hallucinogens/Psilocybin, Psilocin, other

Tryptamines

Mexican ValiumDepressants/FlunitrazepamMickey FinnDepressants/Chloral Hydrate

Microdots Hallucinogens/Lysergic Acid Diethylamide (LSD)

Mini ThinsStimulants/EphedrineMiraaStimulants/KhatMiss EmmaOpiates/MorphineMJCannabis/MarijuanaMonkeyOpiates/Morphine

Moon Gas Inhalants

Morf Opiates/Morphine
Mota Cannabis/Marijuana
Mother Pearl Opiates/Heroin

MPH **Stimulants**/Methylphenidate

Murder 8 Opiates/Fentanyl

Mushies Hallucinogens/Psilocybin, Psilocin, other

Tryptamines

Musk Hallucinogens/Psilocybin, Psilocin, other

Tryptamines

Negra **Opiates**/Heroin

NembiesDepressants/BarbituratesNew EcstasyHallucinogens/KetamineNew XHallucinogens/KetamineNieveStimulants/Cocaine and Crack

Norco Opiates/Hydrocodone

Nose Candy Stimulants/Cocaine and Crack

Oat Stimulants/Khat
OC Opiates/Oxycodone
OP Opiates/Opium
Oxy Opiates/Oxycodone

Oz Inhalants

Ozone Hallucinogens/PCP and Similar Compounds

Pancakes and Syrup Depressants/Glutethimide

Pane Hallucinogens/Lysergic Acid Diethylamide (LSD)
Paper Acid Hallucinogens/Lysergic Acid Diethylamide (LSD)
Paper Hallucinogens/Lysergic Acid Diethylamide (LSD)
Peace Pill Hallucinogens/PCP and Similar Compounds

Pearls Inhalants

Pep Pills Stimulants/Amphetamines

Perc-O-Pop Opiates/Fentanyl

Perico Stimulants/Cocaine and Crack

Peter Pan Hallucinogens/PCP and Similar Compounds

Peyote Hallucinogens/Mescaline
Phennies Depressants/Barbiturates
Pink Panthers Hallucinogens/MDMA
Poor Man's Cocaine Stimulants/Amphetamines

Poor Man's Pot Inhalants

Poppers Inhalants

Pot Cannabis/Marijuana
Pumpers Anabolic Steroids

Purple Haze Hallucinogens/Lysergic Acid Diethylamide (LSD)
Purple Passion Hallucinogens/Psilocybin, Psilocin, other

**Tryptamines** 

Purple Hallucinogens/Ketamine
Oat Stimulants/Khat

Quad Depressants/Methaqualone
Quay Depressants/Methaqualone

Quicksilver Inhalants

R2 **Depressants**/Flunitrazepam

Rainbow Hallucinogens/Lysergic Acid Diethylamide (LSD)

R-Ball Stimulants/Methylphenidate Red Birds **Depressants**/Barbiturates Reds **Depressants**/Barbiturates Cannabis/Marijuana Reefer Roach Cannabis/Marijuana Roach-2 Depressants/Flunitrazepam Robo Hallucinogens/Dextromethorphan Robotripping Hallucinogens/Dextromethorphan Roche **Depressants**/Flunitrazepam Rock Stimulants/Cocaine and Crack

Rocket Fuel Hallucinogens/PCP and Similar Compounds

Rush Inhalants

Sacred Mushroom Hallucinogens/Psilocybin, Psilocin, other

Tryptamines

Satan's Secret Inhalants
Schoolboy Opiates/Codeine

Scoop Depressants/Gamma Hydroxybutyric Acid (GHB)

Shabu **Stimulants**/Amphetamines

Shoot the Breeze Inhalants

Shrooms Hallucinogens/Psilocybin, Psilocin, other

**Tryptamines** 

Silly Putty Hallucinogens/Psilocybin, Psilocin, other

**Tryptamines** 

Simple Simon Hallucinogens/Psilocybin, Psilocin, other

**Tryptamines** 

Sinsemilla Cannabis/Marijuana
Skag Opiates/Heroin

Skippy Stimulants/Methylphenidate
Skittles Hallucinogens/Dextromethorphan

Skunk Cannabis/Marijuana

Sleeping Pills **Depressants**/Benzodiazepines
Smack **Opiates**/Heroin, Hydromorphone

Smoke Cannabis/Marijuana
Smurfs Hallucinogens/MDMA

Snappers Inhalants

Snort Stimulants/Cocaine and Crack

Snotballs Inhalants

Snow Opiates/Heroin; Stimulants/Cocaine and Crack

Special KHallucinogens/KetamineSpecial La CokeHallucinogens/KetamineSpeedStimulants/AmphetaminesSporosDepressants/Methaqualone

Spray Inhalants

StackersAnabolic SteroidsStove TopStimulants/AmphetaminesSTPHallucinogens/MDMASubOpiates/Buprenorphine

Sugar Cubes Hallucinogens/Lysergic Acid Diethylamide (LSD)
Sugar Hallucinogens/Lysergic Acid Diethylamide (LSD)

Suicide Packet Opiates/Fentanyl

Sunshine Hallucinogens/Lysergic Acid Diethylamide (LSD)

Super Acid Hallucinogens/Ketamine
Super C Hallucinogens/Ketamine

Supergrass Hallucinogens/PCP and Similar Compounds

Tango and Cash
Opiates/Fentanyl
Texas Shoe Shine
Inhalants

Thai Sticks Cannabis/Marijuana

The Smart Drug Stimulants/Methylphenidate

Thrust Inhalants
TNT Opiates/Fentanyl
Toilet Water Inhalants
Tolley Inhalants

TooiesDepressants/BarbituratesTootStimulants/Cocaine and CrackTranksDepressants/Benzodiazepines

Trip Hallucinogens/Lysergic Acid Diethylamide (LSD)

Triple C Hallucinogens/Dextromethorphan

Truck Drivers

Trucker's Speed

Stimulants/Ephedrine

Stimulants/Amphetamines

Stimulants/Amphetamines

Stimulants/Amphetamines

Uncle Miltie

Unkie

Unkie

Opiates/Morphine

Uppers

Stimulants/Amphetamines

Uptown Stimulants/Cocaine and Crack
Vike Opiates/Hydrocodone
Vitamin K Hallucinogens/Ketamine
Vitamin R Stimulants/Methylphenidate
Wannabe-Speed Stimulants/Methcathinone
Watson-387 Opiates/Hydrocodone

Weed Cannabis/Marijuana

Weight Trainers Anabolic Steroids

Whack Hallucinogens/PCP and Similar Compounds;

Opiates/Heroin

Whiff Inhalants
Whippets Inhalants

White Diamonds
White Horse
Opiates/Heroin
White Stuff
Opiates/Morphine
Widow
Cannabis/Marijuana

Window Glass

Hallucinogens/Lysergic Acid Diethylamide (LSD)
Window Pane

Hallucinogens/Lysergic Acid Diethylamide (LSD)

Χ Hallucinogens/MDMA XTC Hallucinogens/MDMA Yaba Stimulants/Amphetamines Yellow Bam Stimulants/Amphetamines Yellow Football Opiates/Pentazocine Yellow Jackets **Depressants**/Barbiturates Yellows **Depressants**/Barbiturates Yerba Cannabis/Marijuana

Zen Hallucinogens/Lysergic Acid Diethylamide (LSD)

Zero Opiates/Opium

Zombie Hallucinogens/PCP and Similar Compounds

# Appendix C

# Federal and State Marijuana Laws and Penalties\*

## Federal Marijuana Laws

Possession of marijuana is punishable by up to 1 year in jail and a minimum fine of \$1,000 for a first conviction. For a second conviction, the penalties increase to a 15-day mandatory minimum sentence with a maximum of 2 years in prison and a fine of up to \$2,500. Subsequent convictions carry a 90-day mandatory minimum sentence and a maximum of up to 3 years in prison and a fine of up to \$5,000.

Distribution of a small amount of marijuana, for no remuneration, is treated as possession. Manufacture or distribution of less than 50 kilograms of marijuana is punishable by up to 5 years in prison and a fine of up to \$250,000. For 50 kilograms or more, the penalty increases to a possible 20 years in prison and a fine of up to \$1,000,000. Manufacture or distribution of 100 kilograms or more carries a penalty of 5 to 40 years in prison and a fine of up to \$2,000,000. For 1000 kilograms or more, the penalty increases to 10 years to life in prison and a fine of up to \$4,000,000.

Distribution of greater than 5 grams of marijuana to a minor under the age of 21 doubles the possible penalties. Distribution within 1,000 feet of a school, playground, or public housing, or within 100 feet of a youth center, public pool or video arcade also doubles the possible penalties.

The sale of paraphernalia is punishable by up to 3 years in prison.

The sentence of death can be carried out on a defendant who has been found guilty of manufacturing, importing, or distributing a controlled substance if the act was committed as part of a continuing criminal enterprise—but only if the defendant is (1) the principal administrator, organizer, or leader of the enterprise or is one of several such principal administrators, organizers, or leaders, and (2) the quantity of the controlled substance is 60,000 kilograms or more of a mixture or substance containing a detectable amount of

\*Source: National Organization for the Reform of Marijuana Laws. http://www.norml.org. Courtesy of NORML.

marijuana, or 60,000 or more marijuana plants, or the if the enterprise received more than \$20 million in gross receipts during any 12-month period of its existence.

## State Marijuana Laws

### Enforcement

State laws and penalties for marijuana use change rapidly; anyone relying on the information presented here should verify this information with the appropriate state. Current laws might be enforced differently within the same legal jurisdiction. For example, some states have marijuana tax stamp laws, and people caught using the drug could, at the discretion of the local authorities, be held liable for failure to appropriate taxes.

## Decriminalization and Use of Medical Marijuana

Some states have decriminalized marijuana, which typically means there are no prison sentences or criminal records kept for first-time possession of a small amount of marijuana. Some states permit the use of medical marijuana for certain medical conditions even though such use is prohibited by federal law. States that decriminalize possession and/or permit medical marijuana are distinguished (below) from the other states by the addition of the words "Decriminalized" and/or "Medical Marijuana," respectively, at the end of the text that discusses that state's overall marijuana laws.

## Mandatory Minimum Sentences

When someone is convicted of an offense punishable by a mandatory minimum sentence, the judge must sentence the defendant to that sentence or to a heavier sentence; the judge cannot impose a sentence lighter than the mandatory minimum one. People serving mandatory minimum sentences are not eligible for parole.

#### Alabama

Possession of marijuana is a criminal offense leading to arrest. For possession of an amount of 1 kilogram (2.2 lbs.) or less, the crime is a misdemeanor, punishable by up to 1 year in jail and a fine of up to \$2,000. For possession of any amount over 1 kilogram, the crime is a felony, punishable by 1 to 10 years in prison and a fine of up to \$5,000.

The sale, cultivation, or manufacture of marijuana is a felony offense. If the amount is 1 kilogram or less, the mandatory minimum sentence is 3 years in prison and a fine of up to \$25,000. For an amount greater than 1 kilogram but less than 100 lbs., the sentence is a minimum of 5 years in prison and a fine of up to \$50,000. For an amount up to 500 lbs., the sentence is a minimum of 15 years in prison and a fine of up to \$200,000. Any amount of 1,000 lbs. or greater is punishable by life without the possibility of parole.

The penalties for sale of marijuana are enhanced if the sale takes place within a 3-mile radius of a school or public housing project, adding 5 years to the sentence for the sale. Sale to minors (under 18) can increase the penalty by 10 years to life in prison, and no suspension or probation can be granted to this sentence.

The possession or sale of drug paraphernalia is a misdemeanor punishable by up to 1 year in jail and a fine of up to \$2,000. If the paraphernalia is sold to a minor at least 3 years younger than the seller, the penalty becomes a felony and is punishable by 2 to 20 years in prison and a fine of up to \$10,000.

Any conviction for possession, sale, manufacture, or cultivation also results in the suspension of the offender's driver's license for a period of 6 months.

#### Alaska

Possession of 1 ounce or less of marijuana in the privacy of the home is legal. The status of possessing an amount between 1 ounce and 4 ounces is unclear, pending clarification by the courts. Possession of 4 ounces or more of marijuana is a felony punishable by up to 5 years in prison and a fine of up to \$50,000.

Possession of less than 25 plants is protected under the Alaska Constitution's right to privacy. Possession of 25 or more marijuana plants is "Misconduct involving a controlled substance in the fourth degree" and is punishable by a fine of up to \$50,000 or 5 years in prison.

Any possession within 500 feet of school grounds or a recreation center or possession on any school bus is a felony punishable by up to 5 years in prison and a fine of up to \$50,000.

Sale, delivery, or manufacture of marijuana of less than 1 ounce is a misdemeanor and is punishable by up to 1 year in jail and a fine of up to \$5,000. For amounts of 1 ounce or greater, the crime is a felony which can be punished with a sentence of up to 5 years in prison and a fine of up to \$50,000.

It is an affirmative defense to possession, manufacture, or delivery that the offender is a patient or caregiver who is registered with the state for medical use of marijuana.

Maintaining any structure or dwelling, including vehicles, to use for keeping and distributing marijuana, is a felony offense and punishable by up to 5 years in prison and a fine of up to \$50,000.

## Decriminalized; Medical Marijuana

## Arizona

The possession of marijuana is a criminal offense. For possession of an amount less than 2 lbs., the sentence can range from 6 months to 1.5 years and a fine of \$750 to \$150,000. Possession of 2 or more lbs. but less than 4 lbs. is punishable by 9 months to 2 years in jail and a fine of \$750 to \$150,000. Possession of 4 lbs. or more is punishable by 1.5 to 3 years in prison and a fine of \$750 to \$150,000.

Any person convicted of personal possession or use of marijuana is eligible for probation. The court is required to suspend the imposition or execution of the sentence. The person on probation is required to participate in an appropriate drug treatment or education program and may be required to attend a more stringent treatment program for a 2nd offense. Persons convicted of a 3rd or subsequent offense are not eligible for probation. Persons on probation must also submit to urine drug tests as a condition of their probation with the only exception being made for those who use marijuana under a prescription.

The penalties of possession for sale of less than 2 lbs. of marijuana are 1.5 to 3 years in prison and a \$750 to \$150,000 fine. For amounts of less than 4 lbs., the penalties increase to 2.5 to 7 years in prison and a \$750 to \$150,000 fine. Possession for sale of 4 lbs. or more is punishable by 4 to 10 years in prison and a \$750 to \$150,000 fine.

Production or cultivation of less than 2 lbs. of marijuana is punishable by 9 months to 2 years in jail and a \$750 to \$150,000 fine. For less than 4 lbs., the penalties increase to 1.5 to 3 years in prison and a \$750 to \$150,000 fine. Production or cultivation of 4 lbs. or more is punishable by 2.5 to 7 years in prison and a \$750 to \$150,000 fine.

Sale or delivery for sale of less than 2 lbs. of marijuana is punishable by 2.5 to 7 years in prison and a fine of \$750 to \$150,000. Sale or delivery of 2 lbs. or more is punishable by 4 to 10 years in prison and a fine of \$750 to \$150,000.

Possession or sale within 300 feet of a school, on any public property within 1000 feet of any school, at any school bus stop, or on any bus transporting pupils to or from school adds an additional 1 year to the sentence and requires a minimum fine of \$2,000.

Possession and sale of paraphernalia is punishable by 6 months to 1.5 years in jail and a fine of up to \$150,000.

#### Arkansas

The penalty for possession of 1 ounce or less of marijuana is a misdemeanor and is punishable by up to 1 year in prison and a fine of up to \$1,000. The court may defer the proceedings and grant probation for no less than 1 year. Upon granting probation, the court may require drug treatment. If the terms of the probation are fulfilled, the court can discharge and dismiss the proceedings.

There is a rebuttable presumption that any possession greater than 1 ounce is possession for sale.

Possession for sale or cultivation of marijuana is a felony. For amounts greater than 1 ounce, the punishment is 4 to 10 years in prison and a fine of up to \$25,000. For amounts of 10 lbs. or more, the sentence can range from 5 to 20 years in prison and a fine of \$15,000 to \$50,000. For any amounts of 100 lbs. or more, the punishment is 6 to 10 years in prison and a fine of \$15,000 to \$100,000.

Second convictions of possession, sale, delivery, or cultivation can result in sentences up to twice that allowed for first offenses.

Any sale to a minor at least 3 years younger than the seller can double the above penalties.

Any sale within 1000 feet of a school, public park, community or recreation center, public housing, day care center, church, skating rink or video arcade increases the penalty for the offense by 10 years.

Minors convicted of any drug offense are subject to a driver's license suspension of 6 months.

Possession or use of drug paraphernalia in furtherance of a felony violation is punishable by 3 to 10 years in prison and a fine of up to \$10,000.

## California

Possession of 28.5 grams or less of marijuana is not an arrestable offense. As long as the offender can provide sufficient identification and promises to appear in court, the officer will not arrest the offender. Upon conviction of the misdemeanor charge the offender is subject to a fine of \$100. Possession of greater than 28.5 grams is punishable by up to 6 months in jail and a fine of up to \$500.

Possession of 28.5 grams or less of marijuana on school grounds when the school is open is punishable by up to 10 days in jail and a \$500 fine. Possession of greater than 28.5 grams or more of marijuana in a school zone is punishable by up to 6 months in jail and a fine of up to \$500.

The cultivation or processing of any amount of marijuana is punishable by up to 16 months in state prison. There is an exception to the cultivation prohibition for patients or

patients' caregivers who possess or cultivate for personal use by the patient upon approval of a physician.

The laws regarding possession and cultivation of marijuana do not apply to patients or patients' primary caregivers who possess or cultivate marijuana for the personal medical use of the patient, on the recommendation or approval of a physician.

Selling marijuana in any amount is punishable by 2 to 4 years in the state prison. Giving away less than 28.5 grams is a misdemeanor and is punishable by a fine of up to \$100.

Sale of marijuana to a minor is punishable by 3 to 5 years in prison.

For anyone under the age of 21 convicted of any of the above offenses, the state may suspend the offender's driver's license for up to 1 year.

Possession of paraphernalia is a civil fine of \$200 to \$300 for the 1st offense and goes up to \$5,000 to \$6,000 for a 5th or subsequent violation within a 5-year period.

## Decriminalized; Medical Marijuana

#### Colorado

Possession of 1 ounce or less of marijuana is a petty offense. The offender receives a summons to appear in court, and upon a promise to appear in court, the offender is to be released from detention. The maximum penalty for a violation is \$100. Failure to appear at the specified time and location results in the increase of the charges to a misdemeanor. Displaying or using the marijuana in public results in the added penalty of up to 15 days in jail. Possession of greater than 1 ounce is a misdemeanor, punishable by 6 to 18 months in jail and a fine of \$500 to \$5,000, plus a \$600 surcharge. Possession of greater than 8 ounces of marijuana is a felony, punishable by 1 to 3 years in prison and a fine of \$1,000 to \$100,000 and a surcharge of \$1,125. Generally, subsequent convictions of possession of over 1 ounce double the possible penalties.

Transfer of less than 1 ounce of marijuana for no consideration is considered possession and is punished as such. Any other transfer, sale, manufacture, or cultivation is a felony, punishable by 2 to 4 years in prison and a fine of \$2,000 to \$500,000 and a \$1,500 surcharge. Any transport of greater than 100 lbs. is punishable by 8 to 24 years in prison and a fine of \$5,000 to \$1,000,000. Any transfer to a minor is also a felony punishable by 2 to 4 years in prison and a fine of \$2,000 to \$500,000. Any sale within 1000 feet of a school or public housing area increases the penalties to 8 to 24 years in prison and a fine of \$10,000 to \$1,000,000.

Patients who possess written documentation from their physician recommending the use of marijuana and are registered with the state and issued an identification card may legally possess no more than 2 ounces of marijuana or no more than 6 marijuana plants.

Any convictions for drug offenses that involve diversion from the prison system require a mandatory 16 to 48 hours of community service.

Any felony convictions involving possession or sale of marijuana also result in the suspension of the offender's driver's license for a period of up to 1 year.

Possession or sale of paraphernalia is a petty offense punishable by a fine of up to \$100.

Conditional release: The state allows conditional release or alternative or diversion sentencing for people facing their first prosecutions. Usually, conditional release lets a person opt for probation rather than trial. After successfully completing probation, the individual's criminal record does not reflect the charge.

#### Decriminalized; Medical Marijuana

#### Connecticut

Possession of up to 4 ounces of marijuana is punishable by up to 1 year in jail and a fine of up to \$1,000 for the 1st offense. A subsequent offense is punishable by up to 5 years in prison and a fine of up to \$3,000. Possession of 4 ounces or more of marijuana is punishable by up to 5 years in prison and a fine of up to \$2,000 for a 1st offense. Subsequent offenses are punishable by up to 10 years in prison and a fine of up to \$5,000. Possession of any amount within 1500 feet of a school adds a 2-year minimum mandatory sentence to run consecutively with any other sentence imposed.

Cultivation, delivery, or sale of marijuana is punishable by up to 7 years in prison and a fine of up to \$25,000. Sale to a minor adds a 2-year mandatory minimum sentence to run consecutively with any other sentence. Sale within 1500 feet of a school, public housing project or day care center adds a 3-year mandatory minimum sentence to run consecutively with any other sentence.

Possession of paraphernalia is punishable by up to 3 months in jail and a fine of up to \$500. If the possession of paraphernalia occurs within 1500 feet of a school, an additional 1-year mandatory minimum sentence is imposed to run consecutively with any other sentence.

Conviction of any violation involving marijuana allows the court to recommend to the licensing boards within the state that the offender's license to practice or carry on his profession be suspended or revoked.

#### Delaware

Possession of any amount of marijuana is a misdemeanor, punishable by up to 6 months in jail and a fine of \$1,150. If the possession or sale of marijuana occurs within 1000 feet of a school, the penalty can be up to 15 years in prison and a fine of up to \$250,000, and if it occurs within 300 feet of a church, park or recreation area, the penalty can be up to 15 years in prison and a fine of up to \$250,000.

Manufacture or delivery of marijuana in any amount is a felony, punishable by up to 5 years in prison and a fine of \$10,000. If the sale of marijuana is made to a person under the age of 21, the punishment can be up to 5 years in prison. If the person is under 16 years of age, there is a mandatory minimum sentence of 6 months imposed. If the person is under 14 years of age, there is a mandatory 1-year minimum sentence imposed.

If marijuana is purchased from a minor under 21 years old, the sentence can be up to 5 years in prison. If purchased from a minor younger than 16-years-old, there is a 6-month mandatory minimum sentence imposed, with a maximum sentence of 5 years. If marijuana is purchased from a minor under 14-years-old, a mandatory minimum sentence of 1 year and no more than 5 years will be imposed.

It is a felony to traffic in marijuana and all violations have mandatory minimum sentences. For greater than 5 lbs., the minimum sentence is 2 years and a fine of \$25,000. For 100 lbs. or more, the minimum sentence is 4 years and a fine of \$50,000. For 500 lbs. or more, the minimum sentence is 8 years and a fine of \$100,000.

The use or possession of paraphernalia is a misdemeanor punishable by up to 1 year in jail and a fine of up to \$2,300. The sale of paraphernalia is a felony punishable by up to 2 years in prison. Sale or delivery of paraphernalia to a minor is punishable by up to 5 years in prison.

## District of Columbia

Possession of any amount of marijuana is a misdemeanor and is punishable by up to 6 months in jail and a fine of up to \$1,000. First time offenders are eligible for probation and dismissal of the charges upon successful completion of the probation contract.

The cultivation, sale, or delivery of any amount of marijuana is punishable by up to 1 year in jail and a fine of up to \$10,000. If the distribution occurs within 1000 feet of a school, pool, playground, arcade, library, youth center, or public housing or if the distribution is made to a minor, the penalties can be doubled.

Upon conviction of a drug offense, the offender's driver's license can be suspended from 6 months to 2 years.

The possession of paraphernalia is punishable by up to 30 days in jail and a \$100 fine. The sale of paraphernalia is punishable by up to 6 months in jail and a fine of up to \$1,000 unless the sale is made to a minor, in which case the penalty increases to a possible 8 years in prison and a fine of up to \$15,000.

## Florida

Possession of 20 grams or less of marijuana is a misdemeanor, punishable by up to 1 year in jail and a fine of up to \$1,000. Possession of greater than 20 grams of marijuana is a felony, punishable by up to 5 years in prison and a fine of up to \$5,000.

The delivery of 20 grams or less of marijuana for no consideration is a misdemeanor and is punishable by up to 1 year in jail and a fine of up to \$1,000. Sale, delivery or cultivation of any other amount up to 25 lbs. is a felony and punishable by up to 5 years in prison and a fine of up to \$5,000.

Sale, delivery, or cultivation of greater than 25 lbs. is considered trafficking, and all trafficking offenses have mandatory minimum sentences. For less than 2,000 lbs. or less than 2,000 plants, there is a mandatory minimum sentence of 3 years and a fine of \$25,000. For less than 10,000 lbs. or less than 10,000 plants there is a mandatory minimum sentence of 7 years and a fine of \$50,000. For 10,000 lbs. or 10,000 plants or greater, the mandatory minimum sentence is 15 years in prison and a fine of \$200,000.

Any sale or delivery occurring within 1,000 feet of a school, college, public park, public housing, daycare center, or church is punishable by up to 15 years in prison and a fine of \$10,000.

The possession of paraphernalia is a misdemeanor, punishable by up to 1 year in jail and a fine of up to \$1,000.

Conviction of a drug-related offense also requires suspension of the offender's driver's license for at least 6 months but not longer than 2 years.

# Georgia

Possession of less than 1 ounce of marijuana is a misdemeanor and can be punished by up to 1 year in jail and a fine of up to \$1,000. However, upon a 1st drug conviction the offender may be placed on probation, and upon successful completion the proceedings against him or her may be discharged. Possession of 1 ounce or more is a felony and is punishable by 1 to 10 years in prison.

Any cultivation, manufacture, or distribution is a felony, punishable by 1 to 10 years in prison.

Any possession, manufacture, or distribution of greater than 50 lbs. is considered trafficking and all trafficking offenses carry mandatory minimum sentences. For amounts greater than 50 lbs. but less than 2,000 lbs., the sentence is a minimum of 5 years in prison and a \$100,000 fine. For 2,000 lbs. to less than 10,000 lbs., the minimum sentence is 7 years in prison and a fine of \$250,000. For 10,000 lbs. or more, the minimum sentence is 15 years and a \$1,000,000 fine.

The use of any communication facility such as a telephone or radio during any drug felony may add 1 to 4 years to the sentence and a fine of \$30,000.

Distribution or possession within 1,000 feet of any school, park, playground, recreational center or drug free commercial zone is punishable by up to 20 years in prison and a fine of up to \$20,000, for the first conviction. A second conviction is punishable by 5 to 40 years in prison and a fine of up to \$40,000.

Upon a first conviction of a drug offense, the offender's driver's license is suspended for at least 6 months and will be reinstated only upon completion of a drug use program. For a second conviction the suspension will be at least 1 year and for a third conviction the suspension will be at least 2 years.

Professional licenses can also be suspended upon a drug conviction.

#### Hawaii

Possession of less than 1 ounce of marijuana is a misdemeanor offense, punishable by up to 30 days in jail and a fine of up to \$1,000. Possession of 1 ounce or more is a misdemeanor punishable by up to 1 year in prison and a fine of up to \$2,000. Any possession of amounts of 1 pound or more are felonies. The possible sentence for possession of 1 pound or more is up to 5 years in prison and a fine of up to \$10,000. Possession of 2 lbs. or more is punishable by up to 10 years in prison and a fine of up to \$25,000. Possession of 25 lbs. or more is punishable by up to 25 years in prison and a fine of up to \$50,000.

For first time offenders, the court can defer proceedings, place the accused on probation and upon completion of the probationary period the court can dismiss the charges.

For cultivation of 25 plants or more, the possible sentence can be up to 5 years in prison and a fine of up to \$10,000. For 50 plants or more, the sentence can be up to 10 years in prison and a fine of up to \$25,000. For 100 plants or more, the sentence can be up to 20 years in prison and a fine of up to \$50,000.

Sale or distribution of less than 1 ounce of marijuana is a misdemeanor, punishable by up to 1 year in prison and a fine of up to \$2,000. Sale or distribution of any amount greater than 1 ounce is a felony. For 1 ounce or more, the sentence can be up to 5 years in jail and a fine of up to \$10,000. For 1 pound or more, the sentence can be up to 10 years in prison and a fine of up to \$25,000. For 5 lbs. or more, the penalty rises to a possible 20 years in prison and a fine of up to \$50,000.

It is an affirmative defense to any marijuana-related offense that the person distributing or possessing the marijuana was authorized to do so for medical purposes.

Any marijuana found in a vehicle results in all the occupants of the vehicle being charged with its possession unless the marijuana was found on the person of one of the occupants.

### Medical Marijuana

### Idaho

It is a crime to be under the influence of marijuana in a public place or to use marijuana in a public place, punishable by up to 6 months in jail and a fine of up to \$1,000.

The penalty for possession of 3 ounces or less of marijuana is up to 1 year in jail and a fine of up to \$1,000. Possession of greater than 3 ounces is a felony and punishable by up to 5 years in prison and a fine of up to \$10,000.

The penalty for cultivation, sale, or distribution of less than 1 pound (or less than 25 plants) is a prison term of up to 5 years and a fine of up to \$15,000. Cultivation, sale, or distribution of amounts greater than 1 pound are all subject to mandatory minimum sentences. The maximum possible punishment for any cultivation, sale, or delivery is 15 years in prison and a fine of up to \$50,000. For amounts of 1 pound or more (or more than 24 plants), the punishment is a mandatory minimum sentence of 1 year in prison and a fine of not less than \$5,000. Cultivation, sale, or distribution of 5 lbs. or more (or more than 49 plants) is punishable by a mandatory minimum prison term of 3 years and a fine of not less than \$10,000. For amounts of 25 lbs. or more (or more than 99 plants), the punishment is a mandatory minimum sentence of 5 years in prison and a fine of not less than \$15,000.

Any sale to a minor, at least 3 years younger than the seller, doubles the possible prison sentence. Any sale on premises where minors are present is punishable by up to 5 years in prison and a fine of up to \$5,000.

It is also a crime to be present in a place where the person knows that there is illegal drug activity taking place and is punishable by up to 90 days in jail and a fine of up to \$300.

Possession of paraphernalia is punishable by up to 1 year in jail and a fine of up to \$1,000. Sale or manufacture of paraphernalia is punishable by up to 9 years in prison and a fine of up to \$30,000.

Any second conviction for a drug offense can double the possible penalties.

#### Illinois

Possession of 2.5 grams or less of marijuana is a misdemeanor, punishable by up to 30 days in jail and a fine of up to \$1,500. Possession of greater than 2.5 grams is punishable by up to 6 months in jail and a fine of up to \$1,500. Possession of greater than 10 grams is punishable by up to 1 year in jail and a fine of up to \$2,500.

All possession of greater than 30 grams is considered a felony. Possession of greater than 30 grams is punishable by 1 to 3 years in prison and a fine of up to \$25,000. For a subsequent conviction, the penalty increases to 2 to 5 years in prison and a fine of up to \$25,000. For possession of greater than 500 grams, the penalty is 2 to 5 years in prison and a fine of up to \$25,000. For possession of greater than 2,000 grams, the penalty is 3 to 7 years in prison and a fine of up to \$25,000. For any possession of an amount greater than 5,000 grams, the penalty is 4 to 15 years in prison and a fine of up to \$25,000.

The cultivation of no more than 5 marijuana plants is a misdemeanor, punishable by up to 1 year in jail and a fine of up to \$2,500. Cultivation of more than 5 plants is a felony, punishable by 1 to 3 years in prison and a fine of up to \$25,000. Cultivation of more than 20 plants is punishable by 2 to 5 years in prison and a fine of up to \$25,000. The penalty for cultivation of more than 50 plants is 3 to 7 years in prison and a fine of up to \$100,000.

Casual delivery of marijuana is treated as possession. Manufacture or delivery of 2.5 grams or less is considered a misdemeanor and is punishable by up to 6 months in jail and a fine of up to \$1,500, unless activity occurred in school zone, then up to 1 year in jail and a fine of up to \$2,500. Manufacture or delivery of greater than 2.5 grams is punishable by up to 1 year in jail and a fine of up to \$2,500 (in school zone: 1 to 3 years in prison and a fine of up to \$25,000). For manufacture or delivery of greater than 10 grams,

the penalty is 1 to 3 years in prison and a fine of up to \$25,000 (in school zone: 2 to 5 years in prison and a fine of up to \$50,000). For manufacture or delivery of more than 30 grams, the penalty is 2 to 5 years in prison and a fine of up to \$50,000 (in school zone: 3 to 7 years in prison and a fine of up to \$100,000). The penalty for manufacture or delivery of greater than 500 grams is 3 to 7 years in prison and a fine of up to \$100,000 (in school zone: 4 to 15 years in prison and a fine of up to \$200,000). The penalty for manufacture or delivery of greater than 2,000 grams is 4 to 15 years in prison and a fine of up to \$150,000. Any manufacture or delivery of amounts greater than 5,000 grams is punishable by 6 to 30 years in prison and a fine of up to \$200,000.

Bringing more than 2,500 grams into the state for manufacture or delivery is considered trafficking and the penalties are doubled. Any sale to a minor at least 3 years younger than the seller also doubles the penalty and fine.

When convicted of a drug-related offense, the court may impose an additional fine of at least the full street value of the marijuana seized.

For any first conviction for possession of less than 30 grams, cultivation of any amount or manufacture or delivery of less than 50 plants, the court can defer judgment, place the offender on probation for 24 months, and upon successful completion of the probation the court can discharge the proceedings.

#### Indiana

The possession of 30 grams or less of marijuana is a misdemeanor punishable by up to 1 year in jail and a fine of up to \$5,000. For first offenders, the court may consider a conditional discharge. For possession of more than 30 grams, the penalties range from 6 months to 3 years in prison and a fine of up to \$10,000.

The cultivation, delivery, or sale of 30 grams or less is a misdemeanor, punishable by up to 1 year in jail and a fine of up to \$5,000. Cultivation or delivery of more than 30 grams is a felony, punishable by 6 months to 3 years in prison and a fine of up to \$10,000. For cultivation or delivery of any amount of 10 lbs. or more, the penalties range from 2 to 8 years in prison and a fine of up to \$10,000.

Any sale within 1,000 feet of a school, public park, or a family housing complex, or any sale on a school bus is punishable by 2 to 8 years in prison and a fine of up to \$10,000. Sale to a minor is punishable by 6 months to 3 years in prison and a fine of up to \$10,000.

Possession of paraphernalia can be a misdemeanor if it is committed "recklessly," and is punishable by imprisonment for a fixed term of not more than 1 year and a fine of not more than \$5,000. There is no mention in the statute of what "recklessly" means. Possession of paraphernalia can be a felony if the person has a previous judgment or conviction under the statute, and is punishable by imprisonment for a fixed term of 1 and 1.5 years and a fine of not more than \$10,000.

Knowingly visiting a place where drugs are used is a misdemeanor, punishable by up to 6 months in jail and a fine of up to \$1,000.

A person convicted of dealing or possessing marijuana will have his or her operator's license suspended, his or her existing motor vehicle registration suspended, and the ability to register motor vehicles suspended.

#### Iowa

The possession of any amount of marijuana is a misdemeanor, punishable by up to 6 months in jail and a fine of up to \$1,000. For a second offense, the penalties increase to

up to 1 year in jail and a fine of up to \$1,500. Subsequent offenses are punishable by up to 2 years and a fine of \$500 to \$5,000. There is the possibility for conditional discharge for possession charges. Possession within 1,000 feet of a school, public park, swimming pool or recreation center adds an additional 100 hours of community service to the sentence.

Manufacture or delivery of 50 kilograms or less of marijuana is punishable by up to 5 years in prison and a fine of \$750 to \$7,500. The penalty for manufacture or delivery of greater than 50 kilograms is up to 10 years in prison and a fine of \$1,000 to \$50,000. Manufacture or delivery of greater than 100 kilograms is punishable by up to 25 years in prison and a fine of \$5,000 to \$100,000. For any manufacture or delivery of any amount greater than 1,000 kilograms, the sentence can be up to 50 years in prison and a fine of up to \$1,000,000.

Sale to a minor carries a 5-year mandatory minimum sentence with a 25-year maximum sentence. Sale within 1,000 feet of a school or public park carries a 10-year mandatory minimum sentence with a 25-year maximum sentence.

Possession or sale of paraphernalia is a simple misdemeanor punishable by up to 30 days in jail and a fine of \$50 to \$500.

Second or subsequent offenses are punishable by up to 3 times the sentence for first offenses.

For juveniles convicted of drug charges, driver's licenses are suspended for up to 1 year.

#### Kansas

Possession of any amount of marijuana for personal use is punishable by up to 1 year in jail and a fine of up to \$2,500. For a second conviction, the penalty increases to 10 to 42 months in jail and a fine of up to \$100,000.

Possession with intent to sell or actual sale is punishable by 14 to 51 months in jail and a fine of up to \$300,000. Probation is possible for sentences of less than 32 months. Sale or possession with intent within 1,000 feet of a school is punishable by 46 to 83 months in prison and a fine of up to \$300,000.

Manufacture of a controlled substance is punishable by 138 to 204 months in prison. Possession of paraphernalia for personal use is punishable by up to 1 year in jail and a

fine of up to \$2,500. Possession of paraphernalia that would be used for planting or growing more than 5 marijuana plants is punishable by 10 to 42 months in jail and a fine of up to \$100,000.

## Kentucky

Possession of less than 8 ounces of marijuana is a misdemeanor, punishable by up to 1 year in jail and a fine of up to \$500. For subsequent offenses, the penalties increase to 1 to 5 years in jail and a fine of \$1,000 to \$10,000. Possession of 8 ounces or more is considered possession with intent to sell and is charged as trafficking.

Sale or delivery (trafficking) of less than 8 ounces is punishable by up to 1 year in jail and a fine of up to \$500. The penalties for sale or delivery of 8 ounces or greater are 1 to 5 years in prison and a fine of \$1,000 to \$10,000. Sale or delivery of 5 lbs. or more is punishable by 5 to 10 years in prison and a fine of \$1,000 to \$10,000.

Any sale to a minor is punishable by 5 to 10 years in prison and a fine of \$1,000 to \$10,000 for a first offense, and 10 to 20 years in prison and a fine of \$1,000 to \$10,000 for a second or subsequent offense.

Any sale within 1,000 yards of a school is punishable by 1 to 5 years in prison and a fine of \$1,000 to \$10,000.

Cultivation of less than 5 plants is punishable by up to 1 year in jail and a fine of up to \$500. For subsequent offenses, the penalties increase to 1 to 5 years in prison and a fine of \$1,000 to \$10,000. For cultivation of 5 plants or more, the penalties are 1 to 5 years in prison and a fine of \$1,000 to \$10,000. For subsequent offenses, the penalties increase to 5 to 10 years in prison and fines of \$1,000 to \$10,000.

Possession of paraphernalia is a misdemeanor for the first offense, punishable by up to 1 year in jail and a fine of up to \$500. Subsequent offenses are punishable by 1 to 5 years in prison and a fine of \$1,000 to \$10,000.

Minors convicted of drug offenses are also subject to suspension of their driver's licenses for 1 year for the first offense and 2 years for the second offense.

#### Louisiana

Possession of any amount of marijuana is punishable by up to 6 months in jail and a fine of up to \$500 for a first offense. For a second offense, the penalties increase to up to 5 years in prison and a fine of up to \$2,000. A third or subsequent offense increases the penalty to up to 20 years in prison.

Cultivation or sale, or possession with intent to distribute less than 60 lbs. of marijuana is punishable by 5 to 30 years in prison and a fine of up to \$50,000. For greater than 60 lbs. of marijuana, the penalty increases to 10 to 60 years in prison and a fine of up to \$50,000 to \$100,000. For greater than 2,000 lbs., the punishment ranges from 20 to 80 years in prison and a fine of \$100,000 to \$400,000. For greater than 10,000 lbs., the penalty increases to 50 to 80 years in prison and a fine of \$400,000 to \$1,000,000.

Any sale to a minor at least 3 years younger than the seller doubles the possible penalties.

For felony possession or sale within 1,000 feet of a school, religious building, or public housing, the penalty includes a mandatory minimum sentence of at least one half of the maximum penalty for the offense.

Possession or sale of paraphernalia is punished by up to 6 months in jail and a fine of up to \$500 for the first offense. For a second offense, the penalty increases to up to 1 year in jail and a fine of up to \$1,000. For a third offense, the penalty is up to 5 years in prison and a fine of up to \$5,000.

### Maine

Possession of less than 1.25 ounces is a civil violation, punishable by a fine of \$200 to \$400. Possession of 1.25 ounces or more is considered evidence of intent to distribute and is punished as such.

Possession of a usable amount of marijuana is lawful if at the time of the possession the person has an authenticated copy of a medical record demonstrating that the person has a physician's recommendation.

Cultivation of 5 plants or less of marijuana is punishable by up to 6 months in jail and a fine of up to \$1,000. For greater than 5 plants, the penalties increase to up to 1 year in jail and a fine of up to \$2,000. For greater than 100 plants, the possible punishment is up to 5 years in prison and a fine of up to \$5,000. For any amount of plants greater than 500, the penalties increase to up to 10 years in prison and a fine of up to \$20,000.

The penalty for sale of marijuana is up to 1 year in jail and a fine up to \$2,000. The penalties increase to up to 5 years in prison and a fine of up to \$5,000 if the sale was made to a minor or if it occurred within 1,000 feet of a school or on a school bus.

Possession of greater than 1 pound of marijuana is considered trafficking and is punishable by up to 1 year in jail and a fine of up to \$2,000.

Possession and personal use of paraphernalia is a civil violation punishable by a fine of \$200. The sale of paraphernalia is punishable by up to 6 months in prison and a fine of up to \$1,000, unless the sale was to a minor, in which case the penalty increases to up to 1 year in jail and a fine of up to \$2,000.

Upon conviction, the court may suspend or revoke the professional license of the offender.

## Decriminalized; Medical Marijuana

## Maryland

Possession or use of any amount of marijuana is punishable by up to 1 year in jail and a fine of up to \$1,000.

Cultivation, delivery, or sale of less than 50 lbs. of marijuana is punishable by up to 5 years in prison and a fine of up to \$15,000. For 50 lbs. or more, the penalties increase to a 5-year mandatory minimum sentence and a fine of up to \$100,000. If the sale occurs within 1,000 feet of a school, while the school is in session, or on a school bus, the penalty is up to 20 years in prison and a fine of up to \$20,000.

Bringing 5 to 45 kilograms of marijuana into the state is punishable by up to 10 years in prison and a fine of up to \$10,000. Transporting 45 kilograms or more into the state is punishable by up to 25 years in prison and a fine of up to \$50,000.

Possession, use, or sale of paraphernalia is a criminal fine of \$500 for the first offense. For a second or subsequent offense, the penalties increase to a term of up to 2 years in prison and a fine of up to \$2,000.

For any second or subsequent conviction, the sentence may double from that for a first offense.

### Medical Marijuana

#### Massachusetts

Possession of any amount of marijuana is punishable by up to 6 months in jail and a fine of up to \$500. For first time offenders, the court will sentence the offender to probation and upon successful completion of the probation period, the offender's record will be sealed. For subsequent offenses, probation may still be possible.

Cultivation, delivery, or sale of less than 50 lbs. of marijuana is punishable by up to 2 years in prison and a fine of up to \$5,000. For 50 lbs. or more, the penalty increases to a mandatory minimum of 1 year in prison and a possible range of 2.5 to 15 years in prison and a fine of \$500 to \$10,000. For cultivation or sale of 100 lbs. or more, the mandatory minimum sentence is 3 years and up to 15 years in prison, along with a fine of \$2,500 to \$25,000. For 2,000 lbs. or more, the penalties increase to a mandatory minimum 5-year sentence up to 15 years in prison and a fine of \$5,000 to \$50,000. For any amount of 10,000 lbs. or more, the mandatory minimum sentence is 10 years with up to 15 years in prison possible and a fine of \$20,000 to \$200,000.

Sale of marijuana within 1,000 feet of a school adds another 2-year mandatory minimum sentence for sale and can go as high as an additional 15 years in prison and a fine of \$1,000 to \$10,000.

The manufacture or sale of paraphernalia is punishable by 1 to 2 years in prison and a fine of \$500 to \$5,000, unless the sale was to a minor, in which case the penalty is 3 to 5 years in prison and a fine of \$1,000 to \$5,000.

## Michigan

The penalty for the use of marijuana is up to 90 days in jail and a fine of up to \$100. Possession of marijuana in any amount is punishable by up to 1 year in jail and a fine of up to \$2,000, unless the possession occurred in a public or private park, which increases the penalty to a possible 2 years in prison.

Conditional discharge is available in all use and possession cases.

Distribution of marijuana without remuneration is a misdemeanor, punishable by up to 1 year in jail and a fine of up to \$1,000. For cultivation of less than 20 plants or sale of less than 5 kilograms, the punishment is up to 4 years in jail and a fine of up to \$20,000. For cultivation of 20 or more plants or sale of 5 kilograms or more, the punishment is up to 7 years in prison and a fine up to \$500,000. Cultivation of 200 or more plants or sale of 45 kilograms or more is punishable by up to 15 years in prison and a fine up to \$10,000,000.

The sale of paraphernalia is punishable by up to 90 days in jail and a fine of up to \$5,000. The arrest for sale of paraphernalia is preceded by a cease and desist order, and if the order is complied with, it is a complete defense to the charges.

**Ann Arbor**: The penalty for being caught with marijuana is \$25 for the first offense, \$50 for the second, and \$100 for the third or subsequent offense (and no incarceration or probation). However, laws do not apply on university property—that is, the dorms; the university has a much more strict policy on possession and/or use.

#### Minnesota

The penalty for possession of a small amount (less than 42.5 grams) of marijuana is a fine of up to \$200 and possible requirement of drug education. Possession of 42.5 grams or more of marijuana is punishable by up to 5 years in prison and a fine up to \$10,000. Possession of 10 kilograms or more of marijuana increases the penalty to a fine up to \$250,000 and up to 20 years in prison. Possession of 50 kilograms or more is punishable by up to 25 years in prison and a fine up to \$500,000. For any possession of 100 kilograms or more, the penalty is up to 30 years in prison and a fine up to \$1,000,000.

Possession of greater than 1.4 grams in a motor vehicle (except in the trunk) is punishable by up to 1 year in prison.

Conditional discharge is a possibility for first time offenders.

For distribution of a small amount of marijuana (42.5 grams or less) for no remuneration, the penalty is a fine of up to \$200 and possible requirement of drug education. For sale of any amount less than 5 kilograms, the punishment is up to 5 years in prison and a fine of up to \$10,000. Sale of 5 kilograms or more is punishable by up to 20 years in prison and a fine up to \$250,000. For sale of 25 kilograms or more, the penalties increase to a possible 25 years in prison and a fine up to \$500,000. Sale of 50 kilograms or more is punishable by up to 30 years in prison and a fine up to \$1,000,000.

The penalty for sale to a minor is up to 20 years in prison and a fine up to \$250,000. Sale within a school zone, park zone, public housing area, or near a drug treatment facility increases the penalty to up to 15 years in prison and a fine up to \$100,000.

The importing of 50 kilograms or more into the state is punishable by up to 35 years in prison and a fine up to \$1,250,000.

Driver's licenses can be suspended for 30 days if the offense was committed while driving a motor vehicle.

#### Decriminalized

## Mississippi

Possession of 30 grams or less of marijuana is punishable by a fine of \$100 to \$250 for the first offense. For possession of greater than 30 grams, the penalty increases to a fine of up to \$3,000 and up to 3 years in prison. The penalty for possession of 250 grams or more is 2 to 8 years in prison and a fine up to \$50,000. For possession of 500 grams or more, the penalty is 6 to 24 years in prison and a fine up to \$500,000. For possession of 5 kilograms or greater, the penalty is 10 to 30 years in prison and a fine up to \$1,000,000. There are additional penalties for possession in any part of a motor vehicle except the trunk.

Sale or delivery of less than 1 ounce is punishable by up to 3 years in prison and a fine up to \$3,000. Sale of 1 ounce or more is punishable by up to 20 years in prison and a fine up to \$30,000. For sale of 1 kilogram or more, the penalty is up to 30 years in prison and a fine of \$5,000 to \$1,000,000. For sale of more than 10 lbs., the penalty is life in prison without the possibility of parole.

Sale to a minor doubles the penalty. Sale within 1,500 feet of the buildings of a school, church, public park, ballpark, gymnasium, youth center, or movie theater also doubles the penalties available.

Possession of 30 grams or less of marijuana in the passenger compartment of a car is a misdemeanor with a fine of no more than \$1000 and no more than 90 days in county jail.

For second or subsequent offenses of over 30 grams of marijuana, the penalty increases to twice the amount available to first offenders. A second conviction within 2 years for possession of 30 grams or less carries a fine of \$250 and not less than 5 or more than 60 days in county jail.

For drug convictions, the offender's driver's license is suspended for 6 months.

#### Decriminalized

#### Missouri

Possession of 35 grams or less of marijuana is a misdemeanor, punishable by up to 1 year in jail and a fine up to \$1,000. Possession of greater than 35 grams is a felony and is punishable by up to 7 years in prison and a fine of up to \$5,000. Possession of greater than 30 kilograms is considered trafficking and the penalty is 5 to 15 years in prison. Possession of 100 kilograms or more carries a penalty of 10 years to life in prison.

Sale or manufacture of 5 grams or less of marijuana is a felony, punishable by up to 7 years in prison and a fine of up to \$5,000. Sale of greater than 5 grams carries a penalty of 5 to 15 years in prison. Sale of greater than 30 kilograms is punishable by 10 years to life in prison and sale of 100 kilograms or more is punishable by 10 years to life in prison with no probation or parole.

Any sale to a minor increases the penalties by 5 to 15 years in prison. Any sale within 2,000 feet of a school or within 1,000 feet of a public housing project increases the penalties to 10 years to life in prison.

The possession of paraphernalia is a misdemeanor, punishable by up to 1 year in jail and a fine of up to \$1,000. The sale of paraphernalia is punishable by up to 5 years in prison and a fine of up to \$5,000.

#### Montana

Possession of 60 grams or less of marijuana is a misdemeanor, punishable by up to 6 months in jail and a fine of \$100 to \$500 for the first conviction. For subsequent convictions, the penalties increase to up to 3 years in prison and a fine up to \$1,000. Possession of more than 60 grams carries a sentence of up to 20 years in prison and a fine up to \$50,000.

Production or manufacture of 1 pound or less of marijuana is punishable by up to 10 years in jail and a fine up to \$50,000. For amounts greater than 1 pound or more than 30 plants, the penalty includes a 2-year mandatory minimum sentence to life in prison and a fine up to \$50,000. Subsequent convictions can double the possible sentence.

Sale or distribution of marijuana carries a penalty of 1 year to life in prison and a fine up to \$50,000. Sale to a minor carries an additional penalty of 2 years to life in prison and a fine up to \$50,000. Any sale within 1,000 feet of a school also adds an additional 3 years to life in prison and a fine up to \$50,000.

All dangerous drug convictions require the offender to attend a dangerous drug information course. There is also the possibility of alternative sentencing such as fines, drug treatment, community service or probation if the court feels that incarceration is not warranted.

The penalty for possession or sale of paraphernalia is up to 6 months in jail and a fine up to \$500.

## Medical Marijuana

#### Nebraska

Possession of 1 ounce or less of marijuana is an infraction, and the offender receives a citation and is subject to a \$100 fine and possible referral to a drug education course for the first offense. For a second offense, the penalty increases to a possible 5 days in jail and a fine of \$200. For subsequent offenses, the fine increases to \$300 and a possible 7 days jail time. For possession of greater than 1 ounce, the penalty is up to 7 days in jail and a fine up to \$500. Possession of greater than 1 pound is punishable by up to 5 years in prison and a fine up to \$10,000.

The penalty for distribution of marijuana is up to 20 years in prison and a fine up to \$25,000. The penalty increases for sale to minors and sale within 1,000 feet of a school, college, or playground, or within 100 feet of a youth center, public swimming pool, or video arcade to the next higher classification of offense.

Possession of paraphernalia is punishable by a fine of \$100 for the first offense. For the second offense, the fine increases to \$200 to \$300, and for subsequent offenses, the fine increases to \$200 to \$500. Sale of paraphernalia is punishable by up to 6 months in jail and a fine up to \$1,000.

## Decriminalized

#### Nevada

Possession of marijuana by persons 21 years of age or older is a misdemeanor and is punishable by a fine of \$600 or possible drug treatment. For a second offense, the fine increases to \$1,000. For a third offense, the punishment is up to 1 year in jail and a fine of up to \$2,000. A fourth offense changes the classification to a felony and is punishable by 1 to 4 years in prison and a fine of up to \$5,000.

Possession of marijuana by persons under 21 years of age for less than 1 ounce of marijuana is a felony, punishable by 1 to 4 years in prison and a fine of up to \$5,000. Probation is usually granted in lieu of imprisonment for first and second offenses; for third offenses, there is a presumption of imprisonment.

Cultivation, delivery, or sale of less than 100 lbs. of marijuana is punishable by 1 to 6 years in prison and a fine of up to \$20,000 for the first offense. For a second offense, the penalty increases to 2 to 10 years in prison and a fine up to \$20,000. For a third or subsequent offense, the penalty increases to 3 to 15 years in prison and a fine up to \$20,000. Cultivation, delivery, or sale of 100 lbs. or more is punishable by up to 5 years in prison and a fine up to \$25,000. For amounts of 2,000 lbs. or greater, the penalty increases to 2 to 20 years in prison and a fine up to \$50,000. For amounts greater than 10,000 lbs., the penalty can be up to life in prison, with the possibility for parole after a minimum of 5 years and a fine up to \$200,000.

It is an affirmative defense to any charge of possession, delivery, or production of marijuana that the person is engaged in the medical use of marijuana if the amount is no more than 1 ounce of usable marijuana, 3 mature plants, or 4 immature plants.

Any sale to a minor is punishable by 1 to 20 years in prison for the first offense, and up to life for a second offense. Sale within 1,000 feet of a school, video arcade, public pool, or youth center doubles the possible penalty.

Possession of paraphernalia is punishable by up to 6 months in jail and a fine up to \$1,000. Sale of paraphernalia is punishable by 1 to 4 years in prison and a fine up to \$5,000.

#### Decriminalized; Medical Marijuana

## New Hampshire

Possession of any amount of marijuana is a misdemeanor and is punishable by up to 1 year in jail and a fine up to \$2,000.

Manufacture or distribution of less than 1 ounce of marijuana is punishable by up to 3 years in prison and a fine up to \$25,000. For 1 ounce or more, the penalty increases to a possible 7 years in prison and fine up to \$100,000. Manufacture or distribution of 5 lbs. or more is punishable by up to 20 years in prison and a fine up to \$300,000.

Penalties for sale or distribution within 1,000 feet of a school are up to two times the possible prison term and fine.

Upon conviction of a person aged 15 to 18 years for possession with intent to sell, an additional penalty of a 1- to 5-year driver's license suspension may be imposed. For persons aged 15 to 18 years convicted of possession or use, the offender's driver's license is suspended for 90 days to 1 year. For persons over 18-years-old convicted of possession with intent to sell, the driver's license suspension may be for as long as life.

Sale or manufacture of paraphernalia is a misdemeanor, punishable by up to 1 year in jail and a fine up to \$2,000.

# New Jersey

Possession of 50 grams or less of marijuana or being under the influence of marijuana is a disorderly persons offense, punishable by up to 6 months in jail and a fine of up to \$1,000. Possession of greater than 50 grams is punishable by up to 18 months in jail and a fine of up to \$25,000. Any possession within 1,000 feet of a school adds an additional 100 hours or more of community service to the sentence.

Manufacture or distribution of less than 1 ounce of marijuana is punishable by up to 18 months in jail and a fine up to \$10,000. For amounts of 1 ounce or more, the penalty increases to 3 to 5 years in prison and a fine up to \$25,000. Manufacture or sale of 5 lbs. or more or cultivation of 10 to 50 plants is punishable by 5 to 10 years in prison and a fine up to \$150,000. For amounts of 25 lbs. or greater, or cultivation of greater than 50 plants, the penalties increase to 10 to 20 years in prison and a fine up to \$300,000.

If you are growing marijuana and caught with over 10 plants, the presumption of operating a narcotics manufacturing facility occurs, which is a first degree felony carrying 10 to 20 years.

Sale or distribution of marijuana within 1,000 feet of school property or on a school bus adds the imposition of a minimum sentence. For less than 1 ounce of marijuana, the minimum sentence imposed is between one third and one half of the total sentence or 1 year, whichever is greater. For 1 ounce or more, the minimum sentence imposed is between one third and one half of the total sentence or 3 years, whichever is greater. An additional fine of up to \$150,000 may also be imposed for these violations.

Sale or distribution of marijuana within 500 feet of public housing, a public park, or a public building increases the possible penalties. For sale of less than 1 ounce, the penalty increases by 3 to 5 years in prison and a fine up to \$15,000. Sale or distribution in these zones of 1 ounce or more is punishable by 5 to 10 years in prison and a fine up to \$150,000.

Distribution to minors or pregnant females increases the penalty to twice the possible sentence.

Use or possession of paraphernalia is punishable by up to 6 months in jail and a fine up to \$1,000. Distribution of paraphernalia is punishable by up to 18 months in jail and a fine up to \$10,000. Any distribution of paraphernalia to a person under 18 years of age is punishable by 3 to 5 years in prison and a fine up to \$15,000.

## New Mexico

Possession of 1 ounce or less of marijuana is a petty misdemeanor, punishable by up to 15 days in jail and a fine of \$50 to \$100 for the first offense. For subsequent offenses, the penalty increases to a possible 1 year in jail and a fine of \$100 to \$1,000. Possession of greater than 1 ounce is punishable by up to 1 year in jail and a fine of \$100 to \$1,000. For possession of 8 ounces or greater, the penalty increases to up to 18 months in jail and a fine up to \$5,000.

For a first offense, manufacture or distribution of 100 lbs. or less of marijuana is punishable by up to 18 months in prison and a fine up to \$5,000. For subsequent offenses the penalty increases to a possible 3 years in prison and a fine up to \$5,000. For amounts greater than 100 lbs., the penalty can be up to 3 years in prison and a fine up to \$5,000. For subsequent offenses, the penalty increases to a possible 9 years in prison and a fine up to \$10,000.

Distribution to a minor is punishable by up to 3 years in prison and a fine up to \$5,000 for the first offense and up to 9 years in prison and a fine up to \$10,000 for subsequent offenses.

Distribution of 100 lbs. or less within a drug-free school zone is punishable by up to 3 years in prison and a fine up to \$5,000 for the first offense and up to 9 years in prison and a fine up to \$10,000 for subsequent offenses. For distribution of greater than 100 lbs. within a drug-free school zone, the penalty increases to up to 9 years in prison and a fine up to \$10,000 for the first offense and up to 18 years in prison and a fine up to \$15,000 for subsequent offenses.

Possession of paraphernalia is punishable by up to 1 year in jail and a fine of \$50 to \$100. Delivery of paraphernalia is punishable by up to 1 year in jail and a fine up to \$1,000 unless the delivery was to a minor at least 3 years younger than the offender, in which case the penalty increases to a possible 18 months in jail and a fine up to \$5,000.

## Medical Marijuana

#### New York

Possession of 25 grams or less of marijuana is punishable by a fine of \$100 for the first offense. For the second offense, the penalty increases to a \$200 fine and for subsequent offenses the fine increases to \$250 and a maximum of 15 days in jail time may be imposed.

Possession of greater than 25 grams or possession of any amount in public where the marijuana is burning or open to public view is a Class B misdemeanor and is punishable by up to 3 months in jail and a fine up to \$500.

For possession of greater than 2 ounces, the penalty increases to a possible 1 year in jail and a fine up to \$1,000.

Possession of greater than 8 ounces increases the penalties to a possible 1 to 1.5 years in prison and a fine up to \$5,000. The penalties for possession of greater than 16 ounces are 1 to 2.5 years in prison and a fine up to \$5,000. For possession of any amount greater than 10 lbs., the penalty is 1 to 5.5 years in prison and a fine up to \$5,000.

Delivery or manufacture of 2 grams or less of marijuana for no remuneration is punishable by up to 3 months in jail and a fine up to \$500. For delivery or manufacture of 25 grams or less, the penalty is up to 1 year in jail and a fine up to \$1,000. For amounts greater than 25 grams, the penalty increases to 1 to 1.5 years in jail and a fine up to \$5,000. Delivery or manufacture of greater than 4 ounces is punishable by 1 to 2.5 years in prison and a fine up to \$5,000. For any amount greater than 16 ounces, the penalty increases to 1 to 5.5 years in prison and a fine up to \$5,000.

Any sale or delivery to a minor is punishable by 1 to 2.5 years in prison and a fine up to \$5,000.

Possession or sale of paraphernalia is punishable by up to 1 year in jail or a fine up to \$1,000.

#### Decriminalized

#### North Carolina

Possession of one-half ounce or less is punishable by up to 30 days in jail, most likely suspended. Possession of greater than one-half ounce is punishable by 1 to 120 days in jail, with a possibility of community service or probation in lieu of jail. Possession greater than 1.5 ounces increases the penalties to up to 12 months in jail.

Manufacture, cultivation, sale, or delivery of less than 5 grams, for no remuneration (payment, barter, or exchange of any kind), is considered possession and not sale. For amounts of 10 lbs. or less, the penalty is up to 12 months in jail.

Penalties for sale, delivery, or manufacture are increased if the sale occurs within 300 feet of a school zone if the offender is over 21 and if the sale was made to a minor or to a pregnant woman.

Possession of paraphernalia is punishable by up to 6 months in jail.

#### Decriminalized

## North Dakota

Possession of less than one-half ounce of marijuana is a misdemeanor, punishable by up to 30 days in jail and a fine of up to \$1,000. Possession of one-half ounce or more is punishable by up to 1 year in jail and a fine of up to \$2,000. First convictions for possession of 1 ounce or less of marijuana can be expunged from the record after 2 years if no further criminal violations occur. Possession of greater than 1 ounce of marijuana is punishable by up to 5 years in prison and a fine up to \$5,000.

Possession of less than one-half ounce while operating a motor vehicle is punishable by up to 1 year in jail and a fine of up to \$1,000.

Sale, distribution, or manufacture of less than 100 lbs. of marijuana is punishable by up to 10 years in prison and a fine up to \$10,000. For amounts of 100 lbs. or more, the penalty increases to a possible 20 years in prison and a fine up to \$10,000.

Penalties for sale or distribution increase if the sale occurs within 1,000 feet of a school. All convictions also require the offender to undergo a drug addiction evaluation.

#### Ohio

Possession of less than 100 grams of marijuana is a citable offense only with a fine of \$100. Possession of 100 grams or more is punishable by a fine of up to \$250. For possession of 200 grams or more, the penalty increases to a possible sentence of 6 months to 1 year in jail. Possession of 1,000 grams or more is punishable by 1 to 5 years in prison. Any possession of less than 5,000 grams does not carry the presumption of prison, which leaves available the possibility of probation. Possession of 5,000 grams of marijuana or more is punishable by 1 to 5 years in prison. For any amount or 20,000 grams or more, the penalty increases to a mandatory minimum sentence of 8 years in prison.

Delivery of 20 grams or less, for no remuneration, is considered possession and is punished with a fine of \$100. Sale or distribution of less than 200 grams carries a penalty of 6 to 18 months in jail. Sale or distribution of 200 grams or more is punishable by 1 to 5 years in prison. Sale or distribution of 600 grams or greater carries a mandatory minimum sentence of 6 months and a possible 2- to 8-year sentence.

Sale to minors, sale within 1,000 feet of a school, sale within 100 feet of a juvenile, and previous felony drug convictions all increase the penalty for the sale or distribution of marijuana.

Possession of paraphernalia is punishable by up to 30 days in jail and sale of paraphernalia is punishable by up to 90 days in jail.

For all drug convictions, including minor misdemeanors, the offender's driver's license is also suspended for a period of 6 months to 5 years. Professional licenses are also suspended.

## Decriminalized

#### Oklahoma

Possession of any amount of marijuana is punishable by up to 1 year in jail for the first offense and 2 to 10 years in prison for subsequent offenses. Conditional discharge is available to first time offenders.

Cultivation of 1,000 plants or less is punishable by 2 years to life in prison and a fine up to \$20,000. Cultivation of greater than 1,000 plants is punishable by 20 years to life in prison and a fine up to \$50,000.

Sale or delivery of less than 25 lbs. is punishable by 2 years to life in prison and a fine of \$20,000. For sale or delivery of 25 lbs. or more, the penalties increase to 4 years to life in prison and a fine of \$25,000 to \$100,000. Sale or delivery of 1,000 lbs. or more is also punishable by 4 years to life in prison, but the fine increases to \$100,000 to \$500,000. Any sale to a minor doubles the penalties. Sale within 2,000 feet of schools, public parks, or public housing doubles the available penalties and carries a mandatory minimum sentence of 50 percent of the imposed sentence.

Anyone 18 years of age or older delivering or selling drug paraphernalia to a person under 18 years of age shall, upon conviction, be guilty of a felony and have his or her driver's license suspended for 6 months to 3 years.

Any person convicted of any offense described herein shall, in addition to any fine imposed, pay a special assessment trauma-care fee of \$100 to be deposited into the Trauma Care Assistance Revolving Fund.

If a person who has never been previously convicted of these offenses under any statute of the United States or of any state relating to narcotic drugs, marijuana, or stimulant, depressant, or hallucinogenic drugs pleads guilty to or is found guilty of possession of a controlled dangerous substance, the court may, without entering a judgment of guilt and with the consent of such person, defer further proceedings and place him on probation upon such reasonable terms and conditions as it may require including the requirement that such person cooperate in a treatment and rehabilitation program of a state-supported or state-approved facility, if available.

Any student loan, grant, fellowship, teaching fellowship, or other means of financial assistance authorized by and/or under the control of the Oklahoma State Regents for Higher Education, any operating Board of Regents of Oklahoma Universities or Colleges, or any employee or employees of any university, college, or other institution of higher learning, whether such loan, grant, fellowship, teaching fellowship, or other means of financial assistance be financed by state or federal funds, or both, may be revoked or terminated by the person or persons authorizing and/or controlling same for any of the following reasons: unlawful manufacture, preparation, delivery, sale, offering for sale, barter, furnishing, giving away, possession, control, use or administering of narcotic drugs, marijuana, barbiturates, or stimulants.

## Oregon

Possession of less than 1 ounce of marijuana is punishable by a fine of \$500 to \$1,000. Possession of 1 ounce or more is punishable by up to 10 years in prison. Conditional discharge is possible for possession offenses. Possession of greater than 110 grams is considered a commercial drug offense and penalties are substantially greater, depending on the prior record of the offender.

Delivery of less than 5 grams, for no remuneration, is punishable by a fine of \$500 to \$1,000. Delivery for no remuneration of less than 1 ounce is punishable by up to 1 year

in jail and a fine of up to \$5,000. Any sale of marijuana is punishable by up to 10 years in prison and a fine of up to \$100,000.

Possession of 1 ounce or less or cultivation of 3 plants or less is lawful for any person who possesses a registry identification card indicating that the person is a patient who uses marijuana for medicinal purposes. This is an affirmative defense to any charges of possession or cultivation within the amount limits.

If you are over 17 years old and deliver any amount of marijuana to a minor who is at least 3 years younger than you (whether or not you receive something for it), you committed a Class A felony punishable by a maximum sentence of 20 years and a \$100.000 fine.

Any sale to a minor, at least 3 years younger than the offender, or any sale within 1,000 feet of a school is punishable by up to 20 years in prison and a fine of up to \$300,000.

Manufacturing any amount of marijuana is a very serious offense. Manufacturing means growing even one plant and packaging, repackaging, labeling, or relabeling marijuana. Manufacturing marijuana is a Class A felony punishable by a maximum sentence of 20 years in prison and a \$100,000 fine.

Knowingly maintaining, visiting, or even staying at a place where people are using, storing, or selling marijuana is a Class A misdemeanor punishable by up to a year in jail and a \$5,000 fine. However, if the amount of marijuana is 1 ounce or less, and it is just kept or used on the premises, the fine is \$100 and not a criminal conviction.

Any manufacture of marijuana is punishable by up to 20 years in prison and a fine of up to \$300,000.

Sale of paraphernalia is punishable by up to 1 year in jail and a fine of up to \$5,000.

A conviction for manufacturing, possessing, or delivering marijuana, or for driving under the influence of marijuana will result in a 6-month driver's license suspension, unless the court finds compelling circumstances not to order the suspension of driving privileges.

Senate Bill 1085, which takes effect on January 1, 2006, raises the quantity of *Cannabis* that authorized patients may possess from 7 plants (with no more than 3 mature) and 3 ounces of *Cannabis* to 6 mature *Cannabis* plants, 18 immature seedlings, and 24 ounces of usable *Cannabis*. However, those state-qualified patients who possess *Cannabis* in amounts exceeding the new state guidelines will no longer retain the ability to argue an "affirmative defense" of medical necessity at trial. Patients who fail to register with the state, but who possess medical *Cannabis* in amounts compliant with state law, still retain the ability to raise an "affirmative defense" at trial.

## Decriminalized; Medical Marijuana

## Pennsylvania

Possession of 30 grams or less of marijuana is a misdemeanor, punishable by up to 30 days in jail and a fine of up to \$500. The penalties for possession of greater than 30 grams increase to a possible 1 year in prison and a fine up to \$5,000.

Delivery for no remuneration of 30 grams or less of marijuana is treated as possession with a possible penalty of 30 days in jail and a fine up to \$500. Cultivation, delivery, or sale of 1,000 lbs. or less is punishable by up to 5 years in prison and a fine of up to \$15,000. For amounts greater than 1,000 lbs., the penalty increases to a possible 10 years in prison and a fine up to \$100,000. The court is authorized to increase the fines beyond

the maximum to exhaust the proceeds of the crime. Sale or distribution to a minor by a person over the age of 21 doubles the possible penalties.

Delivery of marijuana within 1,000 feet of a school or within 250 feet of recreational playground is punishable by 2 to 4 years in prison.

Possession or sale of paraphernalia is punishable by up to 1 year in jail and a fine up to \$2,500, unless the sale was to a minor, in which case the possible penalties double.

For first offenders, the court may grant probation without verdict.

Any second or subsequent drug conviction increases the possible penalties to twice those for first time offenders.

#### Rhode Island

Possession of less than 1 kilogram of marijuana is punishable by up to 1 year in jail and a fine of \$200 to \$500.

Driving while in possession of marijuana is penalized by suspension of the offender's driver's license for 6 months for the first offense and for 1 year for subsequent offenses.

Manufacture or delivery of less than 1 kilogram of marijuana is punishable by up to 30 years in prison and a fine of \$3,000 to \$100,000. Delivery to a minor at least 3 years younger than the offender adds an additional 2 to 5 years in prison and a fine up to \$10,000. Sale or possession within 300 yards of a school, public park, or playground doubles the possible penalties.

Convictions for possession, manufacture, or sale of 1 kilogram or more carry mandatory minimum sentences. For 5 kilograms or less, the penalty is a mandatory minimum sentence of 10 years in prison with a maximum of 50 years and a fine of \$10,000 to \$500,000. For more than 5 kilograms, the penalty is a mandatory minimum sentence of 20 years in prison with a maximum of life in prison and a fine of \$25,000 to \$100,000.

For sentences of probation with no imprisonment, the offender is required to undergo a drug abuse evaluation, attend a drug education course, and perform 100 hours of community service.

#### Medical Marijuana

#### South Carolina

Possession of 1 ounce or less is punishable by up to 30 days in jail and a fine of \$100 to \$200 for a first offense. For subsequent offenses, the penalties increase to up to a year in jail and a fine of \$200 to \$1,000. Convictions for a first offense are eligible for conditional discharges. Possession of greater than 1 ounce is considered evidence of intent to sell and is punished as such.

Sale or delivery of less than 10 lbs. of marijuana is punishable by up to 5 years in prison and a fine up to \$5,000. Sale or delivery of 10 lbs. or more is considered trafficking and all trafficking offenses are subject to mandatory minimum sentences. For trafficking of less than 100 lbs., the mandatory minimum sentence is 1 year with a maximum of 10 years and a fine of \$10,000. For sale or delivery of less than 2,000 lbs., the mandatory minimum sentence is 25 years in prison and a fine of \$25,000. For less than 10,000 lbs., the penalty is also a minimum of 25 years in prison and the fine increases to \$50,000. For amounts of 10,000 lbs. or more, the mandatory minimum is 25 years with a maximum of 30 and a fine of \$200,000.

Sale to a minor or within a one-half mile radius of a school, public park, or play-ground is a separate offense and carries a penalty of up to 10 years in prison and a fine up to \$10,000.

Cultivation of less than 100 marijuana plants is punishable by up to 5 years in prison and a fine of up to \$5,000. Cultivation of 100 marijuana plants or more is punishable by a mandatory minimum sentence of 25 years in prison and a fine of \$25,000. For more than 1,000 plants, the mandatory minimum stays at 25 years, but the fine increases to \$50,000. For greater than 10,000 plants, the mandatory minimum sentence is 25 years with a maximum of 30 years and a fine of \$200,000.

Possession of paraphernalia is punishable by a civil fine of \$500.

#### South Dakota

Possession of 2 ounces or less of marijuana is a misdemeanor and is punishable by up to 1 year in jail and a fine up to \$1,000. Possession of less than 8 ounces is punishable by up to 2 years in prison and a fine up to \$2,000. For less than 1 pound, the penalty increases to a possible 5 years in prison and a fine up to \$5,000. Possession of 10 lbs. or less carries up to 10 years in prison and a fine up to \$10,000. For amounts over 10 lbs., the penalty is up to 15 years in prison and a fine up to \$15,000.

A positive urine test or other evidence of recent marijuana use is considered possession and is punished as such.

Inhabiting a room where marijuana is being stored or used is punishable by up to 1 year in jail and a fine of up to \$1,000.

Transferring less than one-half ounce of marijuana for no remuneration is punishable by not less than 15 days and not more than 1 year in jail and a fine up to \$1,000. Cultivation, delivery, or sale of 1 ounce or less is punishable by up to 2 years in prison and a fine up to \$2,000. For amounts less than 8 ounces, the penalties increase to a possible 5 years in prison and a fine up to \$5,000. Cultivation, delivery, or sale of less than 1 pound carries a penalty of up to 10 years in prison and a fine up to \$10,000. For any amounts of 1 pound or more, the penalty increases to a possible 15 years in prison and a fine up to \$15,000.

All convictions for sale, cultivation, or distribution carry a mandatory minimum sentence of 30 days for the first offense and 1 year for the second or subsequent offense.

Any sale to a minor is punishable by up to 10 years in prison and a fine of up to \$10,000. Any sale within 1,000 feet of a school or within 500 feet of a youth center, public pool, or video arcade carries a penalty of a 5-year mandatory minimum prison sentence.

The use or possession of paraphernalia is punishable by up to 30 days in jail and a fine up to \$200.

#### Tennessee

Possession, delivery, or sale of one-half ounce or less is punishable by up to 1 year in jail and a fine up to \$2,500.

For delivery or sale of amounts over one-half ounce, the penalty increases to 1 to 6 years in prison and a fine up to \$5,000. Delivery or sale of 10 lbs. or more is punishable by 2 to 12 years in prison and a fine up to \$5,000. For amounts of 70 lbs. or more, the penalty increases to 8 to 30 years in prison and a fine up to \$200,000. Delivery or sale of 300 lbs. or more carries a penalty of 15 to 60 years in prison and a fine up to \$500,000.

Any sale to a minor or any sale within 1,000 feet of a school increases the penalty classification one level.

Cultivation of 10 to 19 plants is punishable by 2 to 12 years in prison and a fine up to \$50,000. For cultivation of 20 to 99 plants, the penalty increases to 3 to 15 years in prison and a fine up to \$100,000. For 100 to 499 plants, the penalty increases to 8 to 30 years in prison and a fine up to \$200,000. Cultivation of 500 or more plants is punishable by 15 to 60 years in prison and a fine up to \$500,000.

For all first convictions for misdemeanor drug offenses, there is a mandatory minimum fine of \$250. For second convictions, the mandatory minimum increases to \$500, and for subsequent convictions, it increases to \$1,000. For all first convictions of felony drug offenses, there is a mandatory minimum fine of \$2,000, increasing to \$3,000 for second convictions and to \$5,000 for any subsequent convictions.

The use or possession of paraphernalia is punishable by up to 1 year in jail and a fine up to \$2,500. Sale of paraphernalia carries a penalty of 1 to 6 years in prison and a fine up to \$3,000.

#### Texas

Possession of 2 ounces or less of marijuana is punishable by up to 180 days in jail and a fine up to \$2,000. Possession of greater than 2 ounces is punishable by up to 1 year in jail and a fine up to \$4,000. For greater than 4 ounces, the penalty increases to 180 days to 2 years in jail and a fine up to \$10,000. Possession of greater than 5 lbs. carries a penalty of 2 to 10 years in prison and a fine up to \$10,000. For greater than 50 lbs., the penalties increase to 2 to 20 years in prison and a fine up to \$10,000. For any amount greater than 2,000 lbs., the penalty is 5 to 99 years and a fine up to \$50,000.

The penalty for delivery, without remuneration, of one quarter of an ounce or less is up to 180 days in jail and a fine up to \$2,000. For delivery or sale of one quarter of an ounce or less, the penalty is up to 1 year in jail and a fine of up to \$3,000. For delivery or sale of amounts greater than one-quarter ounce of marijuana, the penalty increases to 180 days to 2 years in jail and a fine up to \$10,000. Sale or delivery of greater than 5 lbs. is punishable by 2 to 20 years in prison and a fine up to \$10,000. The penalty for delivery or sale of greater than 50 lbs. is 5 to 99 years in prison and a fine up to \$10,000. For any amount of 2,000 lbs. or greater, the penalty is a mandatory minimum 10 to 99 years in prison and a fine up to \$100,000.

Any sale to a minor is punishable by 2 to 20 years in prison and a fine up to \$10,000. Sale within 1,000 feet of a school or within 300 feet of a youth center, public pool, or video arcade increases the penalty classification to the next highest level.

## Repeat Misdemeanor Offenses:

- If charged with a Class A misdemeanor and defendant has before been convicted of a Class A misdemeanor or any degree of felony: 90 days to 1 year; \$4,000
- If charged with a Class B misdemeanor and defendant has before been convicted of a Class A or Class B misdemeanor or any degree of felony: 30 days to 180 days; \$2,000
- If charged with a Class C misdemeanor and defendant has before been convicted under 1 or a combination of the 2 above 3 times and the prior offense was committed within 24 months of incident: >180 days; \$2,000

## Repeat Felony Offenses:

- If charged with a state jail felony punishable and defendant has previously been finally convicted of 2 state jail felonies, on conviction the defendant shall be punished for a third-degree felony.
- If charged with a state jail felony punishable and defendant has previously been finally convicted of 2 felonies, and the second previous felony conviction is for an offense that occurred subsequent to the first previous conviction having become final, on conviction the defendant shall be punished for a second-degree felony.
- If charged with a state jail felony or of a third-degree felony and defendant has been once before convicted of a felony, on conviction he or she shall be punished for a second-degree felony.
- If charged with a second-degree felony and the defendant has been convicted once before of a felony, on conviction he or she shall be punished for a first-degree felony.
- If it is a first-degree felony and defendant has been once before convicted of a felony, on conviction he or she shall be punished by imprisonment in the institutional division of the Texas Department of Criminal Justice for life, or for any term of not more than 99 years or less than 15 years. In addition to imprisonment, an individual may be punished by a fine not to exceed \$10,000.

## Utah

Any conviction results in a 6-month driver's license suspension.

Possession of less than 1 ounce of marijuana is punishable by up to 6 months in jail and a fine up to \$1,000. For possession of 1 ounce or more, the penalty increases to up to 1 year in jail and a fine up to \$2,500. Amounts of 1 pound or more carry a penalty of up to 5 years in prison and a fine up to \$5,000. Possession of greater than 100 lbs. is punishable by 1 to 15 years in prison and a fine up to \$10,000.

The penalty for sale or delivery of marijuana is up to 5 years in prison and a fine up to \$5,000. Sale in the presence of a minor or sale within 1,000 feet of a school, public park, amusement park, recreation center, church, synagogue, shopping mall, sports facility, theater, or public parking lot increases the level of the offense to the next highest degree.

Possession of paraphernalia is punishable by up to 6 months in jail and a fine up to \$1,000. The penalty for sale of paraphernalia is up to 1 year in jail and a fine up to \$2,500, unless the sale was to a minor, in which case the penalty increases to up to 5 years in prison and a fine up to \$5,000.

#### Vermont

Possession of less than 2 ounces of marijuana is punishable by up to 6 months in jail and a fine up to \$500 for the first offense. For a second offense, the penalty increases to a possible 2 years in prison and a fine up to \$2,000. There is a possibility of deferred sentencing for first offenders. For possession of 2 ounces or more, the penalty is up to 3 years in prison and a fine up to \$10,000. Possession of 1 pound or more is punishable by up to 5 years in prison and a fine up to \$100,000. Possession of 10 lbs. or more carries a penalty of up to 15 years in prison and a fine up to \$500,000.

Cultivation of greater than 3 plants is punishable by up to 3 years in prison and a fine up to \$10,000. For greater than 10 plants, the penalties increase to a possible 5 years in

prison and a fine up to \$100,000. Cultivation of greater than 25 plants carries a penalty up to 15 years in prison and a fine up to \$500,000.

Sale or delivery of less than one-half ounce of marijuana is punishable by up to 2 years in prison and a fine up to \$10,000. For amounts of one-half ounce or more, the penalties increase to a possible 5 years in prison and a fine up to \$100,000. Sale or delivery of 1 pound or more carries a penalty of up to 15 years in jail and a fine up to \$500,000.

Anyone over 18 who delivers marijuana to a minor who is at least 3 years his or her junior faces an additional penalty of up to 5 years in prison and a fine up to \$25,000. Any sale of marijuana to a minor or any sale on school grounds or on a school bus carries an additional sentence of up to 10 years in prison.

Sale of paraphernalia is punishable by up to 1 year in jail and a fine of up to \$1,000.

#### Medical Marijuana

## Virginia

Possession of marijuana is punishable by up to 30 days in jail and a fine up to \$500 for the first offense and up to 1 year in jail and a fine up to \$2,500 for subsequent offenses.

Cultivation of marijuana is punishable by 5 to 30 years in prison and a fine up to \$10,000. A conviction for manufacturing marijuana must include proof that the marijuana was being grown for a purpose other than the grower's personal use.

The delivery or sale of one-half ounce of marijuana or less is punishable by up to 1 year in jail and a fine up to \$2,500. For greater than one-half ounce, the penalties increase to a possible 1 to 10 years in prison and a fine up to \$2,500. Sale or delivery of greater than 5 lbs. carries a penalty of 5 to 30 years in prison. Any amount of 100 kilograms or greater is punishable by a mandatory minimum sentence of 20 years in prison with a possible maximum of life in prison and a fine of up to \$1,000,000.

Any sale to a minor carries a penalty of 10 to 50 years in prison and a fine of up to \$100,000. Any sale within 1,000 feet of a school, school bus, school bus stop, recreation center, public library, or state hospital is punishable by 1 to 5 years in prison and a fine up to \$100,000.

Transporting 5 lbs. or more into the state with the intent to sell carries a sentence of 5 to 40 years in prison, with a 3-year mandatory minimum sentence, and a fine of up to \$1,000,000.

Probation with deferred proceedings is possible for first offenders in some instances.

The sale of paraphernalia is punishable by up to 1 year in jail and a fine up to \$2,500, unless the sale was to a minor, in which case the penalty increases to 1 to 5 years in prison and a fine up to \$2,500.

# Washington

Possession of less than 40 grams is punishable by up to 90 days in jail and a fine up to \$1,000. For amounts of 40 grams or more, the penalties increase to up to 5 years in prison and a fine up to \$10,000.

Cultivation, delivery, or sale of marijuana is punishable by up to 5 years in prison and a fine up to \$10,000. Any sale to a minor at least 3 years younger than the offender doubles the possible penalties.

It is an affirmative defense to violations of marijuana-related laws that the person, possessing no more than is necessary for personal medical use for up to 60 days, has valid documentation and meets all criteria as a qualifying patient or as a primary caregiver.

Possession, manufacture, or delivery of paraphernalia is punishable by up to 90 days in jail and a fine up to \$1,000.

Any convictions of a misdemeanor carry a 24-hour mandatory minimum jail sentence and a mandatory minimum fine of \$250.

For any subsequent convictions, the possible prison sentence doubles.

For drug offense convictions of juveniles, the offender's driver's license is suspended for 1 year.

## Medical Marijuana

## West Virginia

Possession of marijuana is punishable by 90 days to 6 months in jail and a fine up to \$1,000. Possession with intent to manufacture or deliver a controlled substance is a felony and can result in imprisonment of not less than 1 year and not more than 5 years, or a fine of \$15,000, or both.

Conviction of possession of less than 15 grams triggers an automatic conditional discharge. Conditional discharge does not apply to a defendant who has previously been convicted of any offense relating to narcotic drugs or marijuana.

Cultivation, delivery, or sale is punishable by 1 to 5 years in prison and a fine up to \$15,000. Sale to a minor or sale within 1,000 feet of a school requires a 2-year mandatory minimum sentence for the sale.

Transportation of marijuana into the state with the intent to deliver is punishable by 1 to 5 years in prison and a fine up to \$15,000.

Subsequent offenses double the possible penalties.

Operating an illegal drug paraphernalia business is punishable by 6 months to 1 year in jail and a fine up to \$5,000.

#### Wisconsin

Possession of marijuana is punishable by 6 months in jail and/or a fine of \$1,000 for the first offense, and for second or subsequent offenses (includes ANY prior controlled substance conviction), 3.5 years in jail and a fine of \$10,000. Conditional discharge is available for first offenders. Possession within 1,000 feet of a school, school bus, public park, public pool, youth center, or community center adds an additional 100 hours of community service to the sentence for possession.

Manufacture, distribution, delivery, possession-with-intent of 200 grams or less of marijuana is punishable by 3.5 years in prison and a fine of \$10,000. For amounts greater than 200 grams, the penalty increases to 6 to 15 years in prison and a fine of \$10,000 to \$25,000.

If a person 17 years of age or over delivers a controlled substance to a person 17 years of age or under who is at least 3 years his or her junior, the applicable maximum term of imprisonment may be increased by 5 years. Sale within 1,000 feet of a school, school bus, public park, public pool, youth center, community center, treatment facility, jail, or public housing project adds 5 years to the maximum possible prison term. Distribution or sale on a public transit vehicle also increases the maximum possible prison sentence by 5 years.

Possession of paraphernalia is punishable by up to 30 days in jail and a fine up to \$500. Delivery or possession with intent to distribute is punishable by up to 90 days in jail and a fine up to \$1,000, unless the sale or delivery was to a minor, in which case the penalties increase to a possible 9 months in jail and a fine up to \$10,000.

Upon conviction of a drug offense, the offender's driver's license is suspended for 6 months to 5 years.

## Wyoming

Using or being under the influence of marijuana is punishable by up to 90 days in jail and a fine up to \$100.

Possession of 3 ounces or less of marijuana is punishable by up to 1 year in jail and a fine up to \$1,000. Possession of greater than 3 ounces carries a penalty of up to 5 years in prison and a fine up to \$10,000. Any possession within 500 feet of a school increases the fine by \$500. First offenders may be placed on conditional probation and may have the proceedings discharged.

Cultivation of marijuana is punishable by up to 6 months in jail and a fine of up to \$1,000.

Sale or delivery of marijuana is punishable by up to 10 years in prison and a fine up to \$10,000. Sale to a minor at least 3 years younger than the offender doubles the possible prison sentence. Sale within 500 feet of a school requires a mandatory minimum sentence of 2 years in prison and a fine up to \$1,000.

Second and subsequent offenses are subject to double the possible penalties.

Source: National Organization for the Reform of Marijuana Laws. http://www.norml.org



# Appendix D Statistics

These findings of the 2006 National Survey on Drug Use and Health (NSDUH) reflects the results of an annual survey sponsored by the U.S. Department of Health and Human Services' Substance Abuse and Mental Health Services Administration (SAMHSA). NSDUH is the primary source of statistical information on the use of illegal drugs by the U.S. population. The survey collects data by administering questionnaires to a representative sample of the population through face-to-face interviews at the respondent's place of residence. The survey is managed by SAMHSA's Office of Applied Studies (OAS). Data collection is conducted under contract with RTI International, Research Triangle Park, North Carolina. The highlights section summarizes the current findings, and the introduction helps explain how the data is collected.

The survey is the most current source of information on the use of illicit drugs, alcohol, and tobacco in the civilian, noninstitutionalized population of the United States aged 12-years-old or older. The survey interviews approximately 67,500 persons each year. Unless otherwise noted, all comparisons in this report described using terms such as "increased," "decreased," or "more than" are statistically significant at the 05 level. As it becomes available, updated survey data can be obtained at the Web site http://www.oas.samhsa.gov.

#### Contents

# Highlights

- Illicit Drug Use
- Alcohol Use
- Tobacco Use
- Initiation of Substance Use (Incidence, or First-Time Use)
- Youth Prevention-Related Measures
- Substance Dependence, Abuse, and Treatment
- Prevalence and Treatment of Mental Health Problems and Unmet Treatment Needs

## Introduction

## Illicit Drug Use

- Age
- Youths Aged 12 to 17
- Young Adults Aged 18 to 25
- Adults Aged 26 or Older
- Gender
- Pregnant Women
- Race/Ethnicity
- Education
- College Students
- Employment
- Geographic Area
- Criminal Justice Populations
- Frequency of Use
- · Association with Cigarette and Alcohol Use
- Driving Under the Influence of Illicit Drugs
- Source of Prescription Drugs

## Alcohol Use

- Age
- Underage Alcohol Use
- Gender
- Pregnant Women
- Race/Ethnicity
- Education
- College Students
- Employment
- · Geographic Area
- Association with Illicit Drug and Tobacco Use
- Driving Under the Influence of Alcohol

#### Tobacco Use

- Age
- Gender
- Pregnant Women
- Race/Ethnicity
- Education
- College Students
- Employment
- · Geographic Area
- · Association with Illicit Drug and Alcohol Use

# Initiation of Substance Use

- Illicit Drugs
- Marijuana

- Cocaine
- Heroin
- Hallucinogens
- Inhalants
- Psychotherapeutics
- Alcohol
- Tobacco

#### Youth Prevention-Related Measures

- Perceptions of Risk
- Perceived Availability
- Perceived Parental Disapproval of Substance Use
- Feelings about Peer Substance Use
- Fighting and Delinquent Behavior
- · Religious Beliefs and Participation in Activities
- Exposure to Substance Use Prevention Messages and Programs
- Parental Involvement

## Substance Dependence, Abuse, and Treatment

## • Substance Dependence or Abuse

- Age at First Use
- Age
- Gender
- Race/Ethnicity
- Education/Employment
- Criminal Justice Populations
- · Geographic Area
- Past-Year Treatment for a Substance Use Problem
- Need and Receipt of Specialty Treatment
  - Illicit Drug or Alcohol Use Treatment and Treatment Need
  - Illicit Drug Use Treatment and Treatment Need
  - Alcohol Use Treatment and Treatment Need

#### Prevalence and Treatment of Mental Health Problems

#### Adults Aged 18 or Older

- Serious Psychological Distress and Substance Use and Dependence or Abuse
- Treatment among Adults with Co-Occurring Serious Psychological Distress and Substance Use Disorders
- Major Depressive Episode and Substance Use and Dependence or Abuse
- Treatment for Major Depressive Episode
- Treatment for Mental Health Problems and Unmet Treatment Need among Adults

#### Youths Aged 12 to 17

- Major Depressive Episode and Substance Use
- Treatment for Major Depressive Episode
- Mental Health Treatment among Youths

## Discussion of Trends in Substance Use Among Youths and Young Adults

• Figure and Tables

## Highlights

## Illicit Drug Use

- In 2006, an estimated 20.4 million Americans aged 12 or older were current (pastmonth) illicit drug users, meaning they had used an illicit drug during the month prior to the survey interview. This estimate represents 8.3 percent of the population aged 12 years old or older. Illicit drugs include marijuana/hashish, cocaine (including crack), heroin, hallucinogens, inhalants, or prescription-type psychotherapeutics used nonmedically.
- The rate of current illicit drug use among persons aged 12 or older in 2006 (8.3 percent) was similar to the rate in 2005 (8.1 percent).
- Marijuana was the most commonly used illicit drug (14.8 million past-month users).
   Among persons aged 12 or older, the rate of past-month marijuana use was the same in 2006 (6 percent) as in 2005.
- In 2006, there were 2.4 million current cocaine users aged 12 or older, which was the same as in 2005 but greater than in 2002 when the number was 2 million. However, the rate of current cocaine use remained stable between 2002 and 2006.
- Hallucinogens were used in the past month by 1 million persons (0.4 percent) aged 12 or older in 2006, including 528,000 (0.2 percent) who had used Ecstasy. These estimates are similar to the corresponding estimates for 2005.
- There were 7 million (2.8 percent) persons aged 12 or older who used prescriptiontype psychotherapeutic drugs nonmedically in the past month. Of these, 5.2 million used pain relievers, an increase from 4.7 million in 2005.
- In 2006, there were an estimated 731,000 current users of methamphetamine aged 12 or older (0.3 percent of the population). These estimates do not differ significantly from estimates for 2002, 2003, 2004, and 2005 and are all based on new survey items added to NSDUH in 2006 to improve the reporting of methamphetamine use. These improved estimates should not be compared with estimates of methamphetamine use shown in prior NSDUH reports.
- Among youths aged 12 to 17, current illicit drug use rates remained stable from 2005 to 2006. However, youth rates declined significantly between 2002 and 2006 for illicit drugs in general (from 11.6 to 9.8 percent) and for several specific drugs, including marijuana, hallucinogens, LSD, Ecstasy, prescription-type drugs used nonmedically, pain relievers, tranquilizers, and the use of illicit drugs other than marijuana.
- The rate of current marijuana use among youths aged 12 to 17 declined from 8.2 percent in 2002 to 6.7 percent in 2006. Among male youths, the rate declined from 9.1 to 6.8 percent, but among female youths the rates in 2002 (7.2 percent) and 2006 (6.4 percent) were not significantly different.
- There were no significant changes in past-month use of any drugs among young adults aged 18 to 25 between 2005 and 2006. The rate of past-year use increased for Ecstasy (from 3.1 to 3.8 percent) and decreased for inhalants (2.1 to 1.8 percent).
- From 2002 to 2006, the rate of current use of marijuana among young adults aged 18 to 25 declined from 17.3 to 16.3 percent. Past-month nonmedical use of prescription-type drugs among young adults increased from 5.4 percent in 2002 to 6.4 percent in 2006. This was primarily due to an increase in the rate of pain reliever use, which was 4.1 percent in 2002 and 4.9 percent in 2006. However, nonmedical use of tranquilizers also increased over the 5-year period (from 1.6 to 2 percent).

- Among persons aged 12 or older who used pain relievers nonmedically in the past 12 months, 55.7 percent reported that the source of the drug the most recent time they used was from a friend or relative for free. Another 19.1 percent reported they got the drug from just one doctor. Only 3.9 percent got the pain relievers from a drug dealer or other stranger, and only 0.1 percent reported buying the drug on the Internet. Among those who reported getting the pain reliever from a friend or relative for free, 80.7 percent reported in a follow-up question that the friend or relative had obtained the drugs from just one doctor.
- Among unemployed adults aged 18 or older in 2006, 18.5 percent were current illicit drug users, which was higher than the 8.8 percent of those employed full time and 9.4 percent of those employed part time. However, most drug users were employed. Of the 17.9 million current illicit drug users aged 18 or older in 2006, 13.4 million (74.9 percent) were employed either full or part time.
- In 2006, there were 10.2 million persons aged 12 or older who reported driving under the influence of illicit drugs during the past year. This corresponds to 4.2 percent of the population aged 12 or older, similar to the rate in 2005 (4.3 percent), but lower than the rate in 2002 (4.7 percent). In 2006, the rate was highest among young adults aged 18 to 25 (13 percent).

## Alcohol Use

- Slightly more than half of Americans aged 12 or older reported being current drinkers of alcohol in the 2006 survey (50.9 percent). This translates to an estimated 125 million people, which is similar to the 2005 estimate of 126 million people (51.8 percent).
- More than one fifth (23 percent) of persons aged 12 or older participated in binge drinking (having 5 or more drinks on the same occasion on at least 1 day in the 30 days prior to the survey) in 2006. This translates to about 57 million people, similar to the estimate in 2005.
- In 2006, heavy drinking was reported by 6.9 percent of the population aged 12 or older, or 17 million people. This rate is similar to the rate of heavy drinking in 2005 (6.6 percent). Heavy drinking is defined as binge drinking on at least 5 days in the past 30 days.
- In 2006, among young adults aged 18 to 25, the rate of binge drinking was 42.2 percent, and the rate of heavy drinking was 15.6 percent. These rates are similar to the rates in 2005.
- The rate of current alcohol use among youths aged 12 to 17 was 16.6 percent in 2006. Youth binge and heavy drinking rates were 10.3 and 2.4 percent, respectively. These rates are essentially the same as the 2005 rates.
- Underage (persons aged 12 to 20) past-month and binge drinking rates have remained essentially unchanged since 2002. In 2006, about 10.8 million persons aged 12 to 20 (28.3 percent of this age group) reported drinking alcohol in the past month. Approximately 7.2 million (19 percent) were binge drinkers, and 2.4 million (6.2 percent) were heavy drinkers.
- Among persons aged 12 to 20, past-month alcohol use rates were 18.6 percent among blacks, 19.7 percent among Asians, 25.3 percent among Hispanics, 27.5 percent among those reporting 2 or more races, 31.3 percent among American Indians or Alaska Natives, and 32.3 percent among whites. The 2006 rate for American Indians or Alaska Natives is higher than the 2005 rate of 21.7 percent.

- Among pregnant women aged 15 to 44, binge drinking in the 1st trimester dropped from 10.6 percent in 2003–2004 combined data to 4.6 percent in 2005–2006 combined data.
- In 2006, an estimated 12.4 percent of persons aged 12 or older drove under the influence of alcohol at least once in the past year. This percentage has decreased since 2002, when it was 14.2 percent. The 2006 estimate corresponds to 30.5 million persons.

## Tobacco Use

- In 2006, an estimated 72.9 million Americans aged 12 or older were current (pastmonth) users of a tobacco product. This represents 29.6 percent of the population in that age range. In addition, 61.6 million persons (25 percent of the population) were current cigarette smokers; 13.7 million (5.6 percent) smoked cigars; 8.2 million (3.3 percent) used smokeless tobacco; and 2.3 million (0.9 percent) smoked tobacco in pipes.
- The rates of current use of cigarettes, smokeless tobacco, cigars, and pipe tobacco
  were unchanged between 2005 and 2006 among persons aged 12 or older. However,
  between 2002 and 2006, past-month cigarette use decreased from 26 to 25 percent.
  Rates of past-month use of cigars, smokeless tobacco, and pipe tobacco were similar
  in 2002 and 2006.
- The rate of past-month cigarette use among 12 to 17 year olds declined from 13 percent in 2002 to 10.4 percent in 2006. However, past-month smokeless tobacco use was higher in 2006 (2.4 percent) than in 2002 (2 percent).
- Among pregnant women aged 15 to 44, combined data for 2005 and 2006 indicated that the rate of past-month cigarette use was 16.5 percent. The rate was higher among women in that age group who were not pregnant (29.5 percent).

# Initiation of Substance Use (Incidence, or First-Time Use)

- The illicit drug use categories with the largest number of recent initiates among persons aged 12 or older were nonmedical use of pain relievers (2.2 million) and marijuana use (2.1 million). These estimates are not significantly different from the numbers in 2005.
- In 2006, there were 783,000 persons aged 12 or older who had used inhalants for the first time within the past 12 months; 77.2 percent were under age 18 when they first used. There was no significant change in the number of inhalant initiates from 2005 to 2006.
- The number of recent new users of methamphetamine taken nonmedically among persons aged 12 or older was 259,000 in 2006. This estimate was not significantly different from the estimates from 2002 to 2005.
- Ecstasy initiation, which had declined from 1.2 million in 2002 to about 600,000 per year during 2004 and 2005, increased to 860,000 in 2006.
- Most (89.2 percent) of the 4.4 million recent alcohol initiates were younger than 21 at the time of initiation.
- The number of persons aged 12 or older who smoked cigarettes for the first time within the past 12 months was 2.4 million in 2006, which was significantly greater than the estimate for 2002 (1.9 million). Most new smokers in 2006 were under age 18 when they first smoked cigarettes (61.2 percent).

#### Youth Prevention-Related Measures

- Perceived risk is measured by NSDUH as the percentage reporting that there is great risk in the substance use behavior. Among youths aged 12 to 17, there were no changes in the perceived risk of marijuana, cocaine, or heroin between 2005 and 2006. However, between 2002 and 2006, there were increases in the perceived risk of smoking marijuana once a month (from 32.4 to 34.7 percent) and smoking marijuana once or twice a week (from 51.5 to 54.2 percent). On the other hand, the percentage of youths who perceived that trying heroin once or twice is a great risk declined from 58.5 percent in 2002 to 57.2 percent in 2006, and those who perceived that using cocaine once a month is a great risk declined from 50.5 to 49 percent. There was also a decrease in the perceived risk of using LSD once or twice a week, from 76.1 percent in 2005 to 74.7 percent in 2006.
- The proportion of youths aged 12 to 17 who reported perceiving great risk from smoking 1 or more packs of cigarettes per day increased from 63.1 percent in 2002 to 68.7 percent in 2006.
- About half (50.1 percent) of youths aged 12 to 17 reported in 2006 that it would be "fairly easy" or "very easy" for them to obtain marijuana if they wanted some. Around one quarter reported it would be easy to get cocaine (25.9 percent). About 1 in 7 (14.4 percent) indicated that heroin would be "fairly" or "very" easily available, and 14 percent reported easy availability for LSD.
- Among youths, the perceived availability decreased between 2002 and 2006 for marijuana (from 55.0 to 50.1 percent), heroin (from 15.8 to 14.4 percent), and LSD (from 19.4 to 14.0 percent). However, the percentage reporting that it would be easy to obtain cocaine showed no decline over this period (25 percent in 2002 and 25.9 percent in 2006).
- A majority of youths (90.4 percent) in 2006 reported that their parents would strongly disapprove of their trying marijuana or hashish once or twice. Current marijuana use was much less prevalent among youths who perceived strong parental disapproval for trying marijuana or hashish once or twice than for those who did not (4.6 vs. 26.5 percent).
- In 2006, 11.4 percent of youths reported that they had participated in substance use prevention programs outside of school within the past year. Approximately four fifths (79.4 percent) reported having seen or heard drug or alcohol prevention messages from sources outside of school, lower than in 2005 when the percentage was 81.1 percent. Most (59.8 percent) youths reported in 2006 that they had talked with a parent in the past year about the dangers of drug, tobacco, or alcohol use.

# Substance Dependence, Abuse, and Treatment

- In 2006, an estimated 22.6 million persons (9.2 percent of the population aged 12 or older) were classified with substance dependence or abuse in the past year based on criteria specified in the *Diagnostic and Statistical Manual of Mental Disorders*. Of these, 3.2 million were classified with dependence on or abuse of both alcohol and illicit drugs, 3.8 million were dependent on or abused illicit drugs but not alcohol, and 15.6 million were dependent on or abused alcohol but not illicit drugs.
- Between 2002 and 2006, there was no change in the number of persons with substance dependence or abuse (22 million in 2002, 22.6 million in 2006).

- The specific illicit drugs that had the highest levels of past-year dependence or abuse in 2006 were marijuana (4.2 million), followed by cocaine (1.7 million) and pain relievers (1.6 million).
- Adults aged 21 or older who had first used alcohol before age 21 were more likely than adults who had their first drink at age 21 or older to be classified with alcohol dependence or abuse (9.6 vs. 2.4 percent).
- There were 4 million persons aged 12 or older (1.6 percent of the population) who received some kind of treatment for a problem related to the use of alcohol or illicit drugs in 2006. More than half (2.2 million) received treatment at a self-help group. There were 1.6 million persons who received treatment at a rehabilitation facility as an outpatient, 1.1 million at a mental health center as an outpatient, 934,000 at a rehabilitation facility as an inpatient, 816,000 at a hospital as an inpatient, 610,000 at a private doctor's office, 420,000 at a prison or jail, and 397,000 at an emergency room. None of these estimates changed significantly between 2005 and 2006.
- More than half (2.5 million) of the 4 million persons who received treatment for a substance use problem in the past year received treatment for alcohol use during their most recent treatment. There were 1.2 million persons who received treatment for marijuana use during their most recent treatment. Estimates for other drugs were 928,000 persons for cocaine, 547,000 for pain relievers, 535,000 for stimulants, 466,000 for heroin, and 442,000 for hallucinogens. (Note that respondents could indicate that they received treatment for more than one substance during their most recent treatment.)
- In 2006, the number of persons aged 12 or older needing treatment for an illicit drug or alcohol use problem was 23.6 million (9.6 percent of the population aged 12 or older). Of these, 2.5 million (1 percent of persons aged 12 or older and 10.8 percent of those who needed treatment) received treatment at a specialty facility. Thus, there were 21.1 million persons (8.6 percent of the population aged 12 or older) who needed treatment for an illicit drug or alcohol use problem but did not receive treatment at a specialty substance abuse facility in the past year.
- Of the 21.1 million people in 2006 who were classified as needing substance use treatment but did not receive treatment at a specialty facility in the past year, 940,000 persons (4.5 percent) reported that they felt they needed treatment for their illicit drug or alcohol use problem. Of these 940,000 persons who felt they needed treatment, 314,000 (33.5 percent) reported that they made an effort to get treatment, and 625,000 (66.5 percent) reported making no effort to get treatment.
- The number of people who felt they needed treatment and made an effort to get it among those who needed but did not receive treatment was not statistically different in 2006 (314,000) from the number reported in 2005 (296,000).

## Prevalence and Treatment of Mental Health Problems and Unmet Treatment Needs

Serious psychological distress (SPD) is an overall indicator of past-year symptoms known to be indicative of a mental disorder such as an anxiety disorder. An MDE represents a major depressive episode.

• In 2006, there were an estimated 24.9 million adults aged 18 or older in the United States with SPD in the past year. This represents 11.3 percent of all adults in this country, a rate equal to the rate in 2005.

- Rates of SPD in 2006 were highest for adults aged 18 to 25 (17.7 percent) and lowest for adults aged 50 or older (6.9 percent).
- The prevalence of SPD among women aged 18 or older (13.7 percent) was higher than that among men in that age group (8.7 percent).
- SPD in the past year was associated with past-year substance dependence or abuse in 2006. Among adults with SPD in 2006, 22.3 percent (5.6 million) were dependent on or abused illicit drugs or alcohol. The rate among adults without SPD was 7.7 percent (15 million).
- Among the 24.9 million adults with SPD in 2006, 10.9 million (44 percent) received treatment for a mental health problem in the past year. Among adults with SPD, 39 percent received a prescription medication, 27.2 percent received outpatient treatment, and 3.9 percent received inpatient treatment for a mental health problem in the past year.
- Among the 5.6 million adults with both SPD and substance dependence or abuse
   (i.e., a substance use disorder) in 2006, about half (50.8 percent) received mental
   health treatment or substance use treatment at a specialty facility; 8.4 percent re ceived both treatment for mental health problems and specialty substance use treat ment, 39.6 percent received only treatment for mental health problems, and 2.8
   percent received only specialty substance use treatment.
- In 2006, there were 30.4 million adults (13.9 percent of persons aged 18 or older) who had at least one MDE in their lifetime, and 15.8 million adults (7.2 percent of persons aged 18 or older) had at least one MDE in the past year.
- Having MDE in the past year was associated with past-year substance dependence or abuse. Among adults who had MDE in 2006, 24.3 percent were dependent on or abused alcohol or illicit drugs, while among adults without MDE only 8.1 percent were dependent on or abused alcohol or illicit drugs. Persons with MDE were more likely than those without MDE to be dependent on or abuse illicit drugs (9.4 vs. 2.1 percent) and alcohol (19.3 vs. 7 percent).
- Among adults aged 18 or older who had MDE in the past year, 69.1 percent received treatment (i.e., saw or talked to a medical doctor or other professional or used prescription medication) for depression in the same time period.
- Among adults aged 18 or older with MDE in the past year in 2006, women were more likely than men to receive treatment for depression in the past year (73.7 vs. 60.8 percent).
- In 2006, there were 3.2 million youths aged 12 to 17 years (12.8 percent of the population aged 12 to 17) who had at least one MDE in their lifetime and 2 million youths (7.9 percent) who had MDE during the past year. These rates are lower than the 2005 estimates of 13.7 percent lifetime and 8.8 percent past-year MDE.
- The rate of MDE in the past year was higher for adolescent females (11.8 percent) than for adolescent males (4.2 percent).
- In 2006, one third (34.6 percent) of youths with MDE in the past year had used illicit drugs in the past year, while the rate of illicit drug use among youths who did not report MDE was 18.2 percent. Similarly, the rates of past-month daily cigarette use and heavy alcohol use were higher for youths with MDE (5.2 and 4.5 percent, respectively) than for youths who did not report MDE (2.5 and 2.2 percent, respectively).
- In 2006, 38.9 percent of youths aged 12 to 17 with past-year MDE received treatment for depression (saw or talked to a medical doctor or other professional or used

- prescription medication). Among youths with depression, 23.9 percent saw or talked to a medical doctor or other professional only, 2.1 percent used prescription medication only, and 12.7 percent received treatment from both sources for depression in the past year.
- In 2006, there were 5.4 million youths (21.3 percent) who received treatment or counseling for emotional or behavioral problems in the year prior to the interview. Adolescent females were more likely than adolescent males to report past-year treatment for mental health problems (23 vs. 19.6 percent, respectively).
- In 2006, there were 10.5 million adults aged 18 or older (4.8 percent) who reported an unmet need for treatment or counseling for mental health problems in the past year. This included 4.8 million adults who did not receive mental health treatment and 5.6 million adults who did receive some type of treatment or counseling for a mental health problem in the past year. That is, about 20 percent of the 23.8 million adults that received treatment for a mental health problem in the past 12 months reported an unmet need. (Unmet need among adults who received treatment may reflect a delay in treatment or a perception of insufficient treatment.)
- Among the 4.8 million adults who reported an unmet need for treatment or counseling for mental health problems and did not receive treatment in the past year, several barriers to treatment were reported. These included an inability to afford treatment (41.5 percent), believing at the time that the problem could be handled without treatment (34 percent), not having the time to go for treatment (17.1 percent), and not knowing where to go for services (16 percent).

#### Introduction

This report presents the first information from the 2006 National Survey on Drug Use and Health (NSDUH), an annual survey of the civilian, noninstitutionalized population of the United States aged 12 years old or older. This initial report on the 2006 data presents national estimates of rates of use, numbers of users, and other measures related to illicit drugs, alcohol, and tobacco products. Measures related to mental health problems also are presented, including data on depression and on the co-occurrence of substance use and mental health problems. Estimates from NSDUH for states and areas within states will be presented in separate reports.

A major focus of this report is a comparison of substance use prevalence estimates between 2005 and 2006. Trends since 2002 also are discussed for some measures. Because of improvements to the survey in 2002, the 2002 data constitute a new baseline for tracking trends in substance use and other measures. Therefore, estimates from the 2002 through 2006 NSDUHs should not be compared with estimates from the 2001 and earlier surveys in the series to assess changes in substance use and mental health problems over time.

NSDUH collects information from residents of households and noninstitutional group quarters (e.g., shelters, rooming houses, dormitories) and from civilians living on military bases. The survey excludes homeless persons who do not use shelters, military personnel on active duty, and residents of institutional group quarters, such as jails and hospitals.

Data are presented for racial/ethnic groups based on current guidelines for collecting and reporting race and ethnicity data (Office of Management and Budget [OMB], 1997). Because respondents were allowed to choose more than one racial group, a "2 or more races" category is presented that includes persons who reported more than one category among the basic groups listed in the survey question (white, black or African American,

American Indian or Alaska Native, Native Hawaiian, Other Pacific Islander, Asian, Other). Respondents choosing both Native Hawaiian and Other Pacific Islander but no other categories mentioned above are classified in the combined "Native Hawaiian or Other Pacific Islander" category instead of the "2 or more races" category. It should be noted that, except for the "Hispanic or Latino" group, the racial/ethnic groups discussed in this report include only non-Hispanics. The category "Hispanic or Latino" includes Hispanics of any race.

Data also are presented for 4 U.S. geographic regions and 9 geographic divisions within these regions. These regions and divisions, defined by the U.S. Census Bureau, consist of the following groups of states:

- Northeast Region—New England Division: Connecticut, Maine, Massachusetts, New Hampshire, Rhode Island, Vermont; Middle Atlantic Division: New Jersey, New York, Pennsylvania.
- Midwest Region—East North Central Division: Illinois, Indiana, Michigan, Ohio, Wisconsin; West North Central Division: Iowa, Kansas, Minnesota, Missouri, Nebraska, North Dakota, South Dakota.
- South Region—South Atlantic Division: Delaware, District of Columbia, Florida, Georgia, Maryland, North Carolina, South Carolina, Virginia, West Virginia; East South Central Division: Alabama, Kentucky, Mississippi, Tennessee; West South Central Division: Arkansas, Louisiana, Oklahoma, Texas.
- West Region—Mountain Division: Arizona, Colorado, Idaho, Montana, Nevada, New Mexico, Utah, Wyoming; Pacific Division: Alaska, California, Hawaii, Oregon, Washington.

## Illicit Drug Use

The NSDUH obtains information on 9 different categories of illicit drug use: use of marijuana, cocaine, heroin, hallucinogens, and inhalants; and the nonmedical use of prescription-type pain relievers, tranquilizers, stimulants, and sedatives. The categories of prescription-type drugs cover numerous pharmaceutical drugs available by prescription and drugs within these groupings that may be manufactured illegally, such as methamphetamine, which is included under stimulants. Respondents are asked to report only nonmedical use of these drugs, defined as use without a prescription of the individual's own or simply for the experience or feeling the drugs caused. Use of over-the-counter drugs and legitimate use of prescription drugs are not included. NSDUH reports combine the 4 prescription-type drug groups into a category referred to as "psychotherapeutics."

Estimates of illicit drug use reported from NSDUH reflect the use of any of the drug categories listed above. Use of alcohol and tobacco products, while illegal for youths, is not included in these estimates.

This section includes new estimates of methamphetamine use based on data obtained from survey items added to NSDUH in 2005 and 2006. The new survey items were added to better account for how methamphetamine is supplied and obtained. Unlike other stimulants that are available by prescription, most methamphetamine is supplied through illicit manufacturing and trafficking rather than through the conventional prescription drug distribution process. Therefore, one concern is that methamphetamine use may have been underestimated in NSDUH due to its inclusion within a set of questions about prescription-type drugs. Specifically, respondents who used methamphetamine might

not have reported its use when questions about it were asked in the context of other questions about prescription pharmaceuticals.

The new methamphetamine use estimates in this report are generally 15 to 25 percent higher than estimates of methamphetamine use published in prior reports. Estimates for stimulant use and use of psychotherapeutic drugs do not incorporate data from the new items. To assess trends, a statistical adjustment was applied to the 2002–2005 methamphetamine use data, resulting in estimates comparable with the 2006 estimates. Because of these changes, the methamphetamine use estimates presented here are different from those in prior NSDUH reports and should not be compared or combined with them. Because of the differences in measurement, the methamphetamine use estimates are not presented with the estimates for other drugs in the 2006 detailed tables posted on the SAMHSA Web site.

It is important to note that only the methamphetamine use estimates have been changed. Estimates for the more general drug use categories that include methamphetamine use (i.e., stimulants used nonmedically, prescription psychotherapeutic drugs used nonmedically, use of illicit drugs other than marijuana, and illicit drug use) have not been modified and are comparable with those presented in previous NSDUH reports. However, estimates for use of these grouped categories of drugs should not be compared or combined with the new methamphetamine use estimates. It is expected that the 2007 NSDUH data will fully integrate the new survey items on methamphetamine use with existing incidence and prevalence measures for other drugs.

- In 2006, an estimated 20.4 million Americans aged 12 or older were current (pastmonth) illicit drug users, meaning they had used an illicit drug during the month prior to the survey interview. This estimate represents 8.3 percent of the population aged 12 years old or older.
- The overall rate of current illicit drug use among persons aged 12 or older in 2006 (8.3 percent) was similar to the rate in 2005 (8.1 percent) and has remained stable since 2002 (8.3 percent).
- Marijuana was the most commonly used illicit drug (14.8 million past-month users). In 2006, marijuana was used by 72.8 percent of current illicit drug users and was the only drug used by 52.8 percent of them. Illicit drugs other than marijuana were used by 9.6 million persons or 47.2 percent of illicit drug users aged 12 or older. Current use of other drugs but not marijuana was reported by 27.2 percent of illicit drug users, and 20 percent used both marijuana and other drugs.
- Among persons aged 12 or older, the overall rate of past-month marijuana use in 2006 (6 percent) was the same as in 2005 and was similar to the rates in earlier years going back to 2002.
- An estimated 5.2 million persons were current nonmedical users of prescription pain relievers in 2006, which is more than the estimated 4.7 million in 2005. However, the change in the rate of current nonmedical use of pain relievers between 2005 and 2006 (1.9 and 2.1 percent, respectively) was not statistically significant.
- In 2006, there were 2.4 million current cocaine users, the same as in 2005 (2.4 million) but more than in 2002 (2 million). However, the rate of current cocaine use remained stable between 2002 and 2006. The number of past-month crack users was similar in 2005 and 2006 with 682,000 and 702,000, respectively.
- Hallucinogens were used in the past month by 1 million persons (0.4 percent) in 2006, including 528,000 (0.2 percent) who had used Ecstasy. These estimates are similar to the corresponding estimates for 2005. However, lifetime use of Ecstasy

- increased from 10.2 million persons in 2002 to 12.3 million in 2006 (4.3 to 5 percent of persons aged 12 or older), but past-year use of Ecstasy decreased from 3.2 million (1.3 percent) to 2.1 million (0.9 percent) over the same period.
- There were 9.6 million people aged 12 or older (3.9 percent) who were current users of illicit drugs other than marijuana in 2006. Most (7 million persons, or 2.8 percent of the population) used psychotherapeutic drugs nonmedically. In addition to the estimated 5.2 million nonmedical users of pain relievers in 2006, 1.8 million used tranquilizers, 1.2 million used stimulants, and 385,000 used sedatives. The numbers of nonmedical users of tranquilizers, stimulants, and sedatives were similar to the corresponding numbers in 2005, and the percentage rates also remained stable.
- In 2006, there were an estimated 731,000 current users of methamphetamine aged 12 or older. This constitutes 0.3 percent of the population. These estimates do not differ significantly from those for 2002, 2003, 2004, and 2005. However, the rate of lifetime methamphetamine use in 2006 (5.8 percent) was higher than that in 2005 (5.2 percent) but lower than that in 2002 (6.5 percent).

## Age

- Rates of past-month illicit drug use varied with age. Through the adolescent years from 12 to 17, the rates of current illicit drug use increased from 3.9 percent at ages 12 or 13 to 9.1 percent at ages 14 or 15 to 16 percent at ages 16 or 17. The highest rate was among persons aged 18 to 20 (22.2 percent). The rate was 18.3 percent among those aged 21 to 25 and declined with increasing age among adults aged 26 or older.
- Although adults aged 26 or older were less likely to be current drug users than youths aged 12 to 17 or young adults aged 18 to 25 (6.1 vs. 9.8 and 19.8 percent, respectively), there were more drug users aged 26 or older (11.4 million) than in the 12- to 17-year age group (2.5 million) and 18- to 25-year age group (6.5 million) combined.
- Current illicit drug use remained stable from 2005 to 2006 among youths aged 12 to 17, young adults aged 18 to 25, and adults aged 26 or older. From 2002 to 2006, however, the rate of illicit drug use among 12 to 17 year olds decreased from 11.6 to 9.8 percent.

# Youths Aged 12 to 17

- In 2006, 9.8 percent of youths aged 12 to 17 were current illicit drug users: 6.7 percent used marijuana, 3.3 percent engaged in nonmedical use of prescription-type drugs, 1.3 percent used inhalants, 0.7 percent used hallucinogens, and 0.4 percent used cocaine.
- Among youths aged 12 to 17, the types of drugs used in the past month varied by age group. Among 12 or 13 year olds, 2 percent used prescription-type drugs nonmedically, 1.2 percent used inhalants, and 0.9 percent used marijuana. Among 14 or 15 year olds, marijuana was the dominant drug used (5.8 percent), followed by prescription-type drugs used nonmedically (3.1 percent), and then by inhalants (1.7 percent). Marijuana also was the most commonly used drug among 16 or 17 year olds (13 percent), followed by prescription-type drugs used nonmedically (4.7 percent), and then by hallucinogens (1.3 percent), inhalants (1.1 percent), and cocaine (0.8 percent).
- Current illicit drug use rates remained stable from 2005 to 2006 among youths aged 12 to 17. However, rates of current use declined significantly from 2002 to 2006 for

- any illicit drug and several specific drugs (including marijuana, hallucinogens, LSD, Ecstasy, prescription-type drugs used nonmedically, pain relievers, tranquilizers, and the use of illicit drugs other than marijuana). For any illicit drug use, the rates were 11.6 percent in 2002, 11.2 percent in 2003, 10.6 percent in 2004, 9.9 percent in 2005, and 9.8 percent in 2006.
- The rate of current marijuana use among youths aged 12 to 17 declined from 8.2 percent in 2002 to 6.7 percent in 2006. Significant declines were also evident between 2002 and 2006 for past-year use (from 15.8 to 13.2 percent) and lifetime use (from 20.6 to 17.3 percent).
- Prevalence rates among 12 to 17 year olds also were lower in 2006 than in 2002 for current use of illicit drugs other than marijuana; nonmedical use of psychotherapeutics, pain relievers, and tranquilizers; and use of hallucinogens, LSD, and Ecstasy. The rate for illicit drugs other than marijuana declined from 5.7 percent in 2002 to 4.9 percent in 2006; nonmedical use of psychotherapeutic drugs decreased from 4.0 to 3.3 percent; nonmedical use of pain relievers declined from 3.2 to 2.7 percent; and nonmedical use of tranquilizers decreased from 0.8 to 0.5 percent. Adolescents' current use of hallucinogens declined from 1 percent in 2002 to 0.7 percent in 2006, reflecting decreases in current use of Ecstasy (from 0.5 to 0.3 percent) and LSD (from 0.2 to 0.1 percent).

## Young Adults Aged 18 to 25

- Rates of current use of illicit drugs were higher for young adults aged 18 to 25 (19.8 percent) than for youths aged 12 to 17 and adults aged 26 or older, with 16.3 percent using marijuana, 6.4 percent using prescription-type drugs nonmedically, 2.2 percent using cocaine, and 1.7 percent using hallucinogens.
- There were no significant changes in past-month use of any drugs among young adults aged 18 to 25 between 2005 and 2006. The rate of past-year use increased for Ecstasy (from 3.1 to 3.8 percent) and decreased for inhalants (2.1 to 1.8 percent).
- From 2002 to 2006, the rate of current use of marijuana among young adults aged 18 to 25 declined from 17.3 to 16.3 percent. Past-month nonmedical use of prescription-type drugs among young adults increased from 5.4 percent in 2002 to 6.4 percent in 2006. This was primarily due to an increase in the rate of pain reliever use, which was 4.1 percent in 2002 and 4.9 percent in 2006. However, nonmedical use of tranquilizers also increased over the 5-year period (from 1.6 to 2 percent).
- Among young adults aged 18 to 25, lifetime use of hallucinogens decreased from 24.2 percent in 2002 to 20.2 percent in 2006. Similarly, past-year use of hallucinogens decreased between 2002 and 2006 (8.4 and 6.6 percent, respectively). Lifetime and past-year nonmedical use of psychotherapeutic drugs increased between 2002 and 2006 (27.7 vs. 30.3 percent for lifetime use and 14.2 vs. 15.5 percent for past-year use), with increases in the rates of pain reliever and tranquilizer use.

# Adults Aged 26 or Older

Among adults aged 26 or older, 6.1 percent reported current illicit drug use in 2006.
 In this age group, 4.2 percent used marijuana, and 2.2 percent used prescription-type drugs nonmedically. Less than 1 percent used cocaine (0.8 percent), hallucinogens

- (0.1 percent), and inhalants (0.2 percent). The only significant change between 2005 and 2006 in the rates of past-month use among adults in this age group involved heroin, which increased from 0.03 to 0.14 percent. Lifetime nonmedical use of Oxy-Contin among adults aged 26 or older increased from 0.9 percent in 2005 to 1.1 percent in 2006, and past-year use of stimulants and heroin also increased (stimulants, from 0.6 to 0.9 percent; heroin, from 0.1 to 0.2 percent).
- Among adults aged 50 to 59, the rate of current illicit drug use increased between 2002 and 2005, then remained unchanged in 2006. For those aged 50 to 54, the rate increased from 3.4 in 2002 to 6 percent in 2006. Among those aged 55 to 59, current illicit drug use showed a mixed trend with no significant difference between the rates in 2002 and 2006. These patterns and trends may partially reflect the aging into these age groups of the baby boom cohort, whose lifetime rates of illicit drug use are higher than those of older cohorts.

#### Gender

- As in prior years, males were more likely than females among persons aged 12 or older to be current illicit drug users in 2006 (10.5 vs. 6.2 percent, respectively). The rate of past-month marijuana use for males was about twice as high as the rate for females (8.1 vs. 4.1 percent). However, males and females had similar rates of past-month use of stimulants (0.5 percent for both males and females), Ecstasy (0.2 percent for both), sedatives (0.1 and 0.2 percent, respectively), OxyContin (0.1 percent for both), LSD (0.1 and less than 0.1 percent), and PCP (less than 0.1 percent for both).
- From 2005 to 2006, the rate of past-month nonmedical use of prescription-type psychotherapeutic drugs increased from 2.8 to 3.2 percent among males aged 12 or older, mirroring an increase in the nonmedical use of pain relievers (from 2.1 to 2.5 percent). The rate of current heroin use also increased among males (from 0.1 to 0.2 percent). There were no significant changes from 2005 to 2006 in the rate of pastmonth drug use among females aged 12 or older.
- Among youths aged 12 to 17, the rate of current illicit drug use was similar for boys (9.8 percent) and girls (9.7 percent). In 2006, male and female adolescents had similar rates of current marijuana use (6.8 and 6.4 percent) and nonmedical use of prescription-type psychotherapeutics (3.1 and 3.5 percent, respectively).
- Past-month marijuana use among male youths aged 12 to 17 declined gradually from 9.1 percent in 2002 to 6.8 percent in 2006. Among female youths, the trend was less clear with the rates in 2006 (6.4 percent) and 2002 (7.2 percent) not being significantly different.

# Pregnant Women

 Among pregnant women aged 15 to 44 years, 4 percent reported using illicit drugs in the past month based on combined 2005 and 2006 NSDUH data. This rate was significantly lower than the rate among women aged 15 to 44 who were not pregnant (10 percent). The 2003–2004 combined rate of current illicit drug use among pregnant women (4.6 percent) was not significantly different from the 2005–2006 combined rate.

## Race/Ethnicity

- Current illicit drug use varied by race/ethnicity in 2006. Among persons aged 12 or
  older, the rate was lowest among Asians (3.6 percent). Rates were 13.7 percent for
  American Indians or Alaska Natives, 9.8 percent for blacks, 8.9 percent for persons
  reporting 2 or more races, 8.5 percent for whites, 7.5 percent for Native Hawaiians
  or Other Pacific Islanders, and 6.9 percent for Hispanics.
- Among youths aged 12 to 17 in 2006, the rate of current illicit drug use among American Indians or Alaska Natives was about twice the overall rate among youths (18.7 vs. 9.8 percent, respectively). The rates were 11.8 percent among youths reporting 2 or more races, 10.2 percent among blacks, 10 percent among whites, 8.9 percent among Hispanics, and 6.7 percent among Asians.
- There were no statistically significant changes between 2005 and 2006 in the rate of current illicit drug use for any racial/ethnic subgroup among persons aged 12 or older or among youths aged 12 to 17. Among young adults aged 18 to 25 who reported 2 or more races, the rate of current illicit drug use decreased from 31.8 percent in 2005 to 22.4 percent in 2006. In that 18- to 25-year age group, 28.5 percent of American Indians or Alaska Natives, 22.7 percent of whites, 17.3 percent of blacks, 13.9 percent of Hispanics, and 9 percent of Asians were current illicit drug users in 2006.

#### Education

• Illicit drug use in 2006 varied by educational status. Among adults aged 18 or older, the rate of current illicit drug use was lower for college graduates (5.9 percent) than for those who did not graduate from high school (9.2 percent), high school graduates (8.6 percent), and those with some college (9.1 percent). However, adults who had graduated from college were more likely to have tried illicit drugs in their lifetime when compared with adults who had not completed high school (50.1 vs. 37.2 percent). Among college graduates, the rate of current illicit drug use increased from 5 percent in 2005 to 5.9 percent in 2006.

# College Students

- In the college-aged population (persons aged 18 to 22), the rate of current use of illicit drugs was lower among full-time college students (19.2 percent) than among other persons aged 18 to 22 years, which includes part-time college students, students in other grades, and nonstudents (22.6 percent). Current illicit drug use among college students and other 18- to 22-year-olds did not change between 2005 and 2006.
- There was a significant decrease in current use of crack among persons aged 18 to 22 who were not full-time college students, from 0.6 percent in 2005 to 0.2 percent in 2006. The rate was unchanged among full-time college students (0.1 percent in both 2005 and 2006).

## Employment

• Current illicit drug use differed by employment status in 2006. Among adults aged 18 or older, the rate of drug use was higher for unemployed persons (18.5 percent)

- than for those who were employed full time (8.8 percent) or part time (9.4 percent). These rates were all similar to the corresponding rates in 2005.
- Although the rate of past-month illicit drug use was higher among unemployed persons compared with those from other employment groups, most drug users were employed. Of the 17.9 million current illicit drug users aged 18 or older in 2006, 13.4 million (74.9 percent) were employed either full or part time.

## Geographic Area

- Among persons aged 12 or older, the rate of current illicit drug use in 2006 was 9.5 percent in the West, 8.9 percent in the Northeast, 7.9 percent in the Midwest, and 7.4 percent in the South.
- Past-year methamphetamine use was higher in the West (1.6 percent) than in the Northeast (0.3 percent), Midwest (0.5 percent) or South (0.7 percent) in 2006. The rates of past-year use in 2006 were similar to those in 2002 in each region.
- Among youths aged 12 to 17, there was evidence of regional differences in the trends of marijuana use between 2002 and 2006. Current marijuana use rates declined in the Northeast, Midwest, and South between 2002 and 2006. In the West, the rates were steady between 2002 and 2004 (8 percent in 2002, 8.7 percent in 2003, and 9.3 percent in 2004) and then declined to 6.8 percent in 2005 and remained steady at 7.3 percent in 2006.
- The rate of current illicit drug use in metropolitan areas was higher than the rate in nonmetropolitan areas in 2006. The rates were 8.7 percent in large metropolitan counties, 8.3 percent in small metropolitan counties, and 6.8 percent in nonmetropolitan counties as a group. Within nonmetropolitan areas, counties that were urbanized had a rate of 7.1 percent, less urbanized counties had a rate of 6.5 percent, while completely rural counties had a rate of 7.8 percent. The rates in 2005 were similar to those in 2006.
- The rate of current illicit drug use among the population aged 12 or older in completely rural counties in 2006 (7.8 percent) was similar to that observed in 2002 (6.7 percent) and 2005 (5.1 percent) but higher than the rate in 2003 (3.1 percent) and 2004 (4.6 percent).

# Criminal Justice Populations

- In 2006, there were an estimated 1.6 million adults aged 18 or older on parole or other supervised release from prison during the past year. Over one fourth of these (29.7 percent) were current illicit drug users, higher than the 7.9 percent among adults not on parole or supervised release.
- Among the 4.6 million adults on probation at some time in the past year, 31.9 percent reported current illicit drug use in 2006. This was higher than the rate of 7.6 percent among adults not on probation in 2006.

# Frequency of Use

• In 2006, among past-year marijuana users aged 12 or older, 12.3 percent used marijuana on 300 or more days within the past 12 months. This translates into 3.1 million using marijuana on a daily or almost daily basis over a 12-month period, similar

to the estimate in 2005. Among past-month marijuana users aged 12 or older, 34.4 percent (5.1 million) used the drug on 20 or more days in the past month.

## Association with Cigarette and Alcohol Use

- In 2006, the rate of current illicit drug use was almost 9 times higher among youths aged 12 to 17 who smoked cigarettes in the past month (47.8 percent) than it was among youths who did not smoke cigarettes in the past month (5.4 percent).
- Past-month illicit drug use also was associated with the level of past-month alcohol
  use. Among youths aged 12 to 17 in 2006 who were heavy drinkers (those who
  drank 5 or more drinks on the same occasion, i.e., at the same time or within a
  couple of hours of each other, on each of 5 or more days in the past 30 days), 57.6
  percent also were current illicit drug users, which was higher than among nondrinkers (4.8 percent).

## Driving Under the Influence of Illicit Drugs

• In 2006, there were 10.2 million persons aged 12 or older who reported driving under the influence of illicit drugs during the past year. This corresponds to 4.2 percent of the population aged 12 or older, similar to the rate in 2005 (4.3 percent), but lower than the rate in 2002 (4.7 percent). In 2006, the rate was highest among young adults aged 18 to 25 (13 percent).

## Source of Prescription Drugs

- Nonmedical users of prescription-type psychotherapeutic drugs are asked questions regarding how they obtained the drugs they recently used nonmedically. In both 2005 and 2006, over half of the nonmedical users of prescription-type pain relievers, tranquilizers, stimulants, and sedatives said they obtained the drugs they used most recently "from a friend or relative for free." A follow-up question added in 2006 asked these respondents where their friend or relative had obtained the drugs.
- Among persons aged 12 or older who used pain relievers nonmedically in the past 12 months, 55.7 percent reported in 2006 that they got the pain relievers they most recently used from a friend or relative for free. Another 9.3 percent bought the drugs from a friend or family member. Around one fifth (19.1 percent) reported they got the drugs from just one doctor. Only 3.9 percent got the pain relievers from a drug dealer or other stranger, and only 0.1 percent reported buying the drug on the Internet.
- In 80.7 percent of the cases where nonmedical users of prescription pain relievers
  obtained the drugs from a friend or relative for free, the individuals indicated that
  their friend or relative had obtained the drugs from just one doctor. Only 1.6 percent reported that the friend or relative had bought the drug from a drug dealer or
  other stranger.
- In 2006, over half (53.6 percent) of past-year methamphetamine users reported that they obtained the methamphetamine they used most recently from a friend or relative for free. Another 21.4 percent bought it from a friend or relative. Around 1 in 5 users (21.1 percent) bought it from a drug dealer or other stranger.

### Alcohol Use

The NSDUH includes questions about the recentness and frequency of consumption of alcoholic beverages, such as beer, wine, whiskey, brandy, and mixed drinks. An extensive list of examples of the kinds of beverages covered is given to respondents prior to the question administration. A drink is defined as a can or bottle of beer, a glass of wine or a wine cooler, a shot of liquor, or a mixed drink with liquor in it. Times when the respondent only had a sip or 2 from a drink are not considered to be consumption. For this report, estimates for the prevalence of alcohol use are reported primarily at 3 levels defined for both males and females and for all ages as follows:

**Current (past-month) use**—At least 1 drink in the past 30 days (includes binge and heavy use).

**Binge use**—Five or more drinks on the same occasion (i.e., at the same time or within a couple of hours of each other) on at least 1 day in the past 30 days (includes heavy use).

**Heavy use**—Five or more drinks on the same occasion on each of 5 or more days in the past 30 days.

- Slightly more than half of Americans aged 12 or older reported being current drinkers of alcohol in the 2006 survey (50.9 percent). This translates to an estimated 125 million people, which is similar to the 2005 estimate of 126 million people (51.8 percent).
- More than one fifth (23 percent) of persons aged 12 or older participated in binge drinking at least once in the 30 days prior to the survey in 2006. This translates to about 57 million people. The rate in 2006 is similar to the rate in 2005 (22.7 percent).
- In 2006, heavy drinking was reported by 6.9 percent of the population aged 12 or older, or 17 million people. This percentage is similar to the rate of heavy drinking in 2005 (6.6 percent).

## Age

- In 2006, rates of current alcohol use were 3.9 percent among persons aged 12 or 13, 15.6 percent of persons aged 14 or 15, 29.7 percent of 16 or 17 year olds, 51.6 percent of those aged 18 to 20, and 68.6 percent of 21 to 25 year olds. Among older age groups, the prevalence of alcohol use decreased with increasing age, from 63.5 percent among 26 to 29 year olds to 48 percent among 60 to 64 year olds and 38.4 percent among people aged 65 or older.
- Rates of binge alcohol use in 2006 were 1.5 percent among 12 or 13 year olds, 8.9 percent among 14 or 15 year olds, 20.0 percent among 16 or 17 year olds, 36.2 percent among persons aged 18 to 20, and 46.1 percent among those aged 21 to 25. The rate peaked at ages 21 to 23 (49.3 percent at age 21, 48.9 percent at age 22, and 47.2 percent at age 23), then decreased beyond young adulthood from 34.2 percent of 26 to 34 year olds to 18.4 percent of persons aged 35 or older.
- The rate of binge drinking was 42.2 percent for young adults aged 18 to 25. Heavy alcohol use was reported by 15.6 percent of persons aged 18 to 25. These rates are similar to the rates in 2005 (41.9 and 15.3 percent, respectively).

- Persons aged 65 or older had lower rates of binge drinking (7.6 percent) than adults in other age groups. The rate of heavy drinking among persons aged 65 or older was 1.6 percent.
- The rate of current alcohol use among youths aged 12 to 17 was 16.6 percent in 2006. Youth binge and heavy drinking rates were 10.3 and 2.4 percent, respectively. These rates are essentially the same as the 2005 rates (16.5 percent, 9.9 percent, and 2.4 percent, respectively).

## Underage Alcohol Use

- In 2006, about 10.8 million persons aged 12 to 20 (28.3 percent of this age group) reported drinking alcohol in the past month. Approximately 7.2 million (19 percent) were binge drinkers, and 2.4 million (6.2 percent) were heavy drinkers. These figures have remained essentially the same since the 2002 survey.
- More males than females aged 12 to 20 reported current alcohol use (29.2 vs. 27.4 percent, respectively), binge drinking (21.3 vs. 16.5 percent), and heavy drinking (7.9 vs. 4.3 percent) in 2006.
- Among persons aged 12 to 20, past-month alcohol use rates were 18.6 percent among blacks, 19.7 percent among Asians, 25.3 percent among Hispanics, 27.5 percent among those reporting 2 or more races, 31.3 percent among American Indians or Alaska Natives, and 32.3 percent among whites. The 2006 rate for American Indians or Alaska Natives is higher than the 2005 rate of 21.7 percent.
- Among persons aged 12 to 20, binge drinking was reported by 23.6 percent of American Indians or Alaska Natives, 22.7 percent of whites, 20.7 percent of persons reporting 2 or more races, and 16.5 percent of Hispanics, but only by 11.8 percent of Asians and 8.6 percent of blacks. The 2006 rate among Asians is higher than the 2005 rate of 7.4 percent.
- Across geographic regions in 2006, underage current alcohol use rates were higher in the Northeast (32 percent) and Midwest (29.7 percent) than in the South (25.8 percent). The rate in the West (28.1 percent) was similar to rates in the South and Midwest regions, but significantly lower than the rate in the Northeast.
- In 2006, underage current alcohol use rates were similar in small metropolitan areas (28.9 percent), large metropolitan areas (27.8 percent), and nonmetropolitan areas (29.1 percent). The rate in completely rural nonmetropolitan areas was 28.2 percent.

#### Gender

- In 2006, 57 percent of males aged 12 or older were current drinkers, higher than the rate for females (45.2 percent). However, among youths aged 12 to 17, the percentage of males who were current drinkers (16.3 percent) was similar to the rate for females (17 percent).
- Among adults aged 18 to 25, an estimated 57.9 percent of females and 65.9 percent
  of males reported current drinking in 2006. The 2006 rate among females aged 18
  to 25 is higher than the 2005 rate of 55.4 percent.

## Pregnant Women

 Among pregnant women aged 15 to 44, an estimated 11.8 percent reported current alcohol use, 2.9 percent reported binge drinking, and 0.7 percent reported heavy drinking. These rates were significantly lower than the rates for nonpregnant women in the same age group (53 percent, 23.6 percent, and 5.4 percent, respectively). Binge drinking during the 1st trimester of pregnancy dropped from 10.6 percent in combined 2003–2004 data to 4.6 percent in combined 2005–2006 data. All of the current estimates for pregnant women are based on data averaged over 2005 and 2006.

## Race/Ethnicity

- Among persons aged 12 or older, whites in 2006 were more likely than other racial/ ethnic groups to report current use of alcohol (55.8 percent). The rates were 47.1 percent for persons reporting 2 or more races, 41.8 percent for Hispanics, 40 percent for blacks, 37.2 percent for American Indians or Alaska Natives, 36.7 percent for Native Hawaiians or other Pacific Islanders, and 35.4 percent for Asians.
- The rate of binge alcohol use was lowest among Asians (11.8 percent). Rates for other racial/ethnic groups were 19.1 percent for blacks, 22.8 percent for persons reporting 2 or more races, 23.9 percent for Hispanics, 24.1 percent for whites, 24.1 percent for Native Hawaiians or other Pacific Islanders, and 31 percent for American Indians or Alaska Natives.
- Among youths aged 12 to 17 in 2006, Asians and blacks had the lowest rates of pastmonth alcohol use. Only 7.6 percent of Asian youths and 10.5 percent of black youths were current drinkers, while 15.3 percent of Hispanic youths, 16.2 percent of those reporting 2 or more races, 19.2 percent of white youths, and 20.5 percent of American Indian or Alaska Native youths were current drinkers.

## Education

• Among adults aged 18 or older, the rate of past-month alcohol use increased with increasing levels of education. Among adults with less than a high school education, 36.5 percent were current drinkers in 2006, significantly lower than the 67.3 percent of college graduates who were current drinkers. However, among adults aged 26 or older, binge and heavy alcohol use rates were lower among college graduates (19.1 and 5.4 percent, respectively) than among those who had not completed college (22.3 vs. 6.2 percent, respectively).

# College Students

- Young adults aged 18 to 22 enrolled full time in college were more likely than their peers not enrolled full time (i.e., part-time college students and persons not currently enrolled in college) to use alcohol in the past month, binge drink, and drink heavily. Past-month alcohol use was reported by 66.4 percent of full-time college students compared with 54.1 percent of persons aged 18 to 22 who were not enrolled full time. Binge and heavy use rates for college students were 45.5 and 19 percent, respectively, compared with 38.4 and 13.3 percent, respectively, for 18- to 22-year-olds not enrolled full time in college.
- The pattern of higher rates of current alcohol use, binge alcohol use, and heavy alcohol use among full-time college students compared with rates for others aged 18 to 22 has remained consistent since 2002.

# **Employment**

- Rates of current alcohol use were 62 percent for full-time employed adults aged 18 or older in 2006, higher than the rate for unemployed adults (52.1 percent). However, the pattern was different for binge and heavy alcohol use. Rates of binge and heavy use for unemployed persons were 34.2 and 12.2 percent, respectively, while these rates were 29.7 and 8.9 percent for full-time employed persons.
- Most binge and heavy alcohol users were employed in 2006. Among 54 million adult binge drinkers, 42.9 million (79.4 percent) were employed either full or part time. Among 16.3 million heavy drinkers, 12.9 million (79.2 percent) were employed.

# Geographic Area

- The rate of past-month alcohol use for people aged 12 or older in 2006 was lower in the South (46.9 percent) than in the Northeast (56.3 percent), Midwest (53.5 percent), or West (50.4 percent).
- Among people aged 12 or older, the rate of past-month alcohol use in large metropolitan areas (53.5 percent) was higher than the 49.6 percent in small metropolitan areas and 45 percent in nonmetropolitan areas. Binge drinking was equally prevalent in small metropolitan areas (22.6 percent), large metropolitan areas (23.4 percent), and nonmetropolitan areas (22.2 percent). The rate of heavy alcohol use in large metropolitan areas increased from 6.1 percent in 2005 to 6.7 percent in 2006. The rates in small metropolitan areas and nonmetropolitan areas in 2006 were both 7.1 percent.
- The rates of binge alcohol use among youths aged 12 to 17 were 11.2 percent in nonmetropolitan areas, 9.8 percent in small metropolitan areas, and 10.3 percent in large metropolitan areas, where the rate increased from 9.3 percent in 2005. In completely rural counties of nonmetropolitan areas, 12.2 percent of youths reported binge drinking in 2006.

# Association with Illicit Drug and Tobacco Use

- The level of alcohol use was associated with illicit drug use in 2006. Among the 16.9 million heavy drinkers aged 12 or older, 32.6 percent were current illicit drug users. Persons who were not current alcohol users were less likely to have used illicit drugs in the past month (3.4 percent) than those who reported (a) current use of alcohol but did not meet the criteria for binge or heavy use (6.4 percent), (b) binge use but did not meet the criteria for heavy use (16 percent), or (c) heavy use of alcohol (32.6 percent).
- Alcohol consumption levels also were associated with tobacco use. Among heavy alcohol users aged 12 or older, 58.3 percent smoked cigarettes in the past month, while only 20.4 percent of nonbinge current drinkers and 17.2 percent of persons who did not drink alcohol in the past month were current smokers. Smokeless tobacco use and cigar use also were more prevalent among heavy drinkers (11.4 and 18.7 percent, respectively) than among nonbinge drinkers (2.1 and 4.6 percent) and nondrinkers (2.2 and 2.1 percent).

# Driving Under the Influence of Alcohol

• In 2006, an estimated 12.4 percent of persons aged 12 or older drove under the influence of alcohol at least once in the past year. This percentage has dropped since

- 2002, when it was 14.2 percent, and is significantly lower than 2005, when it was 13 percent. The 2006 estimate corresponds to 30.5 million persons.
- Driving under the influence of alcohol was associated with age in 2006. An estimated 7.9 percent of 16- or 17-year-olds, 19.7 percent of 18- to 20-year-olds, and 27.3 percent of 21- to 25-year-olds reported driving under the influence of alcohol in the past year. Beyond age 25, these rates showed a general decline with increasing age.
- Among persons aged 12 or older, males were nearly twice as likely as females (16.3 vs. 8.6 percent) to drive under the influence of alcohol in the past year.

#### Tobacco Use

The NSDUH includes a series of questions about the use of tobacco products, including cigarettes, chewing tobacco, snuff, cigars, and pipe tobacco. Cigarette use is defined as smoking "part or all of a cigarette." For analytic purposes, data for chewing tobacco and snuff are combined as "smokeless tobacco."

- In 2006, an estimated 72.9 million Americans aged 12 or older were current (pastmonth) users of a tobacco product. This represents 29.6 percent of the population in that age range. In addition, 61.6 million persons (25 percent of the population) were current cigarette smokers; 13.7 million (5.6 percent) smoked cigars; 8.2 million (3.3 percent) used smokeless tobacco; and 2.3 million (0.9 percent) smoked tobacco in pipes.
- The rates of current use of cigarettes, smokeless tobacco, cigars, and pipe tobacco were unchanged between 2005 and 2006. However, between 2002 and 2006, pastmonth cigarette use decreased from 26 to 25 percent. Rates of pastmonth use of cigars, smokeless tobacco, and pipe tobacco were similar in 2002 and 2006.

# Age

- Young adults aged 18 to 25 had the highest rate of current use of a tobacco product (43.9 percent) and of each specific product compared with youths aged 12 to 17 and adults aged 26 or older. In 2006, the rates of past-month use among young adults were 38.4 percent for cigarettes, 12.1 percent for cigars, 5.2 percent for smokeless tobacco, and 1.3 percent for pipe tobacco. The rate of current use of a tobacco product by young adults decreased from 2002 to 2006 (45.3 vs. 43.9 percent), as did the rate of cigarette use (40.8 vs. 38.4 percent). However, the rate of current use of cigars by young adults was higher in 2006 than in 2002 (12.1 vs. 11 percent).
- Among youths aged 12 to 17 in 2006, 3.3 million (12.9 percent) used a tobacco product in the past month, and 2.6 million (10.4 percent) used cigarettes. The rate of past-month cigarette use among 12- to 17-year-olds declined from 13 percent in 2002 to 10.4 percent in 2006. Past-month use of smokeless tobacco, however, was higher in 2006 (2.4 percent) than in 2002 (2 percent).
- In 2006, 1.7 percent of 12- or 13-year-olds, 9.1 percent of 14- or 15-year-olds, and 19.9 percent of 16- or 17-year-olds were current cigarette smokers. The percentage of past-month cigarette smokers among 12- or 13-year-olds was lower in 2006 than in 2005 (1.7 vs. 2.4 percent). Across age groups, current cigarette use peaked at 40.2 percent among young adults aged 21 to 25. Less than a quarter (22.5 percent) of persons in the 35 or older age group in 2006 smoked cigarettes in the past month.

#### Gender

- In 2006, current use of a tobacco product among persons aged 12 or older was reported by a higher percentage of males (36.4 percent) than females (23.3 percent). Males also had higher rates of past-month use than females of each specific tobacco product: cigarette smoking (27.8 percent of males vs. 22.4 percent of females), cigar smoking (9.3 vs. 2.1 percent), use of smokeless tobacco (6.6 vs. 0.3 percent), and use of pipe tobacco (1.7 vs. 0.2 percent).
- Among youths aged 12 to 17, the rate of current cigarette smoking in 2006 did not differ significantly for females (10.7 percent) and males (10 percent). The rate for both males and females declined between 2002 and 2006 (12.3 percent for males in 2002; 13.6 percent for females in 2002).

# Pregnant Women

- Among women aged 15 to 44, combined data for 2005 and 2006 indicated that the rate of past-month cigarette use was lower among those who were pregnant (16.5 percent) than it was among those who were not pregnant (29.5 percent).
- Looking at combined 2005–2006 data, rates of past-month cigarette smoking were lower for pregnant women than nonpregnant women among those aged 26 to 44 (10.3 vs. 29.1 percent) and among those aged 18 to 25 (25.6 vs. 35.6 percent). However, among those aged 15 to 17, the rate of cigarette smoking for pregnant women was higher than for nonpregnant women (23.1 vs. 17.1 percent), although the difference was not significant. Similar patterns were observed in the combined 2003–2004 data.

# Race/Ethnicity

- In 2006, the prevalence of current use of a tobacco product among persons aged 12 or older was 16 percent for Asians, 24.4 percent for Hispanics, 29.1 percent for blacks, 31.4 percent for whites, 34.2 percent for persons who reported 2 or more races, and 42.3 percent for American Indians or Alaska Natives. There were no statistically significant changes in past-month tobacco use between 2005 and 2006 for any of these racial/ethnic groups.
- In 2006, current cigarette smoking among youths aged 12 to 17 and young adults aged 18 to 25 was more prevalent among whites than blacks (12.4 vs. 6 percent for youths and 44.4 vs. 27.5 percent for young adults). Among adults aged 26 or older, however, whites and blacks used cigarettes at about the same rate (24.9 and 27.2 percent, respectively). The rates for Hispanics were 8.2 percent among youths, 28.8 percent among young adults, and 23.6 percent among those aged 26 or older.
- Current use of smokeless tobacco decreased from 8.1 percent in 2005 to 3.2 percent in 2006 among American Indians or Alaska Natives aged 12 to 17. In the same age group, past-month use of smokeless tobacco among blacks increased from 0.1 to 0.5 percent.

#### Education

 Cigarette smoking in the past month was less prevalent among adults with more education. Among adults aged 18 or older, current cigarette use in 2006 was reported

- by 35.6 percent of those who had not completed high school, 31.9 percent of high school graduates who did not attend college, 27.7 percent of persons with some college, and 14.3 percent of college graduates. Past-month cigarette smoking among young adults aged 18 to 25 who had some college decreased from 36.1 percent in 2005 to 33.8 percent in 2006.
- In 2006, the use of smokeless tobacco in the past month was reported by 4.5 percent of persons aged 18 or older who had not completed high school, 4.1 percent of those who completed high school but did not attend college, and 3.4 percent of those who attended some college. The prevalence among college graduates, 2.1 percent, was lower than among the other groups.

# College Students

- Among young adults aged 18 to 22, full-time college students were less likely to be current cigarette smokers than their peers who were not enrolled full time in college. Cigarette use in the past month in 2006 was reported by 28.4 percent of full-time college students, less than the rate of 43.5 percent for those not enrolled full time.
- In 2006, past-month cigar smoking was equally common among male full-time college students aged 18 to 22 (19 percent) as among males in the same age group who were not enrolled full time in college (20.3 percent).
- Among full-time college students aged 19, current cigarette smoking increased from 24.4 percent in 2005 to 28.8 percent in 2006; however, it decreased for students aged 20 (from 32.3 to 27.2 percent) and 21 (from 36.3 to 30.2 percent). Past-month cigarette smoking also declined from 32.9 to 23.5 percent among full-time Hispanic students aged 18 to 22. Use of any tobacco product and of the individual products remained stable for persons aged 18 to 22 who were not enrolled as full-time college students.

# Employment

- In 2006, current cigarette smoking was more common among unemployed adults aged 18 or older than among adults who were working full time or part time (47.8 vs. 28.8 and 25.4 percent, respectively). Cigar smoking followed a similar pattern, with 11.3 percent of unemployed adults reporting past-month use compared with 6.8 percent of full-time workers and 5.6 percent of part-time workers.
- Current use of smokeless tobacco was higher among adults aged 18 or older who were employed full time (4.6 percent) than among adults who were employed part time (1.9 percent) and the "other" employment category, which includes persons not in the labor force (2 percent). The rate among unemployed adults was 3.4 percent.

# Geographic Area

• In 2006, current cigarette smoking among persons aged 12 or older was lowest in the West (21.2 percent) and Northeast (23 percent) and higher in the Midwest (27.4 percent) and South (27 percent). Use of smokeless tobacco was higher in the South and Midwest (4.3 and 3.8 percent, respectively) than in the West and Northeast (2.7 and 1.8 percent, respectively), with the lowest rate occurring in the Northeast. Cigar smoking was highest in the Midwest (6.5 percent).

- In the West, the prevalence of current smokeless tobacco use among persons aged 12 or older increased from 2 percent in 2005 to 2.7 percent in 2006; this increase also occurred both among youths aged 12 to 17 (from 1 to 1.8 percent) and adults aged 18 or older (from 2.2 to 2.8 percent). In the South, current cigarette smoking among adults aged 26 or older increased from 25 percent in 2005 to 27.1 percent in 2006.
- Among persons aged 12 or older, the rate of current cigarette use was associated with county type in 2006. The rates of cigarette smoking were 30.1 percent in completely rural counties, 29.3 percent in less urbanized nonmetropolitan areas, 26.6 percent in urbanized nonmetropolitan areas, 26.3 percent in small metropolitan areas, and 23.3 percent in large metropolitan areas.
- In completely rural nonmetropolitan counties, current cigarette use among persons aged 12 or older increased from 23.3 percent in 2005 to 30.1 percent in 2006, a rate similar to those observed in 2002 and 2003 (31.8 percent and 28 percent, respectively). This pattern was largely attributable to persons aged 18 or older, whose rate of current smoking increased from 24.2 percent in 2005 to 32.2 percent in 2006, similar to the rate in 2002 (33.2 percent). Among rural youths aged 12 to 17, the percentage of current cigarette smokers in 2006 was lower than it was in 2002 (12 percent vs. 20.4 percent).
- Use of smokeless tobacco in the past month among persons aged 12 or older was lowest in large metropolitan areas (2 percent). In small metropolitan areas, the rate was 3.7 percent; in nonmetropolitan areas, it was 7.1 percent; and in completely rural nonmetropolitan counties, the rate was 10 percent.

# Association with Illicit Drug and Alcohol Use

- Use of illicit drugs and alcohol was more common among current cigarette smokers than among nonsmokers in 2006, as in 2002 through 2005. Among persons aged 12 or older, 20.4 percent of past-month cigarette smokers reported current use of an illicit drug compared with 4.2 percent of persons who were not current cigarette smokers. Past-month alcohol use was reported by 66.3 percent of current cigarette smokers compared with 45.8 percent of those who did not use cigarettes in the past month. The association also was found with binge drinking (43.6 percent of current cigarette users vs. 16.1 percent of current nonusers) and heavy drinking (16 vs. 3.8 percent, respectively).
- Use of tobacco products other than cigarettes was higher among current cigarette smokers than among current nonsmokers. Smokeless tobacco use in the past month was reported by 5 percent of current cigarette smokers compared with 2.8 percent of nonsmokers. Moreover, 12.5 percent of current cigarette smokers also smoked cigars in the past month compared with 3.3 percent of those who did not smoke cigarettes, and 2.1 percent of current cigarette smokers also used pipes in the past month compared with 0.6 percent of those who did not smoke cigarettes.

#### Initiation of Substance Use

Information on substance use initiation, also known as incidence or first-time use, is important for policymakers and researchers. Measures of initiation are often leading indicators of emerging patterns of substance use. They provide valuable information that can be used in the assessment of the effectiveness of current prevention programs and in focusing prevention efforts.

# Illicit Drugs

- In 2006, an estimated 2.8 million persons aged 12 or older used an illicit drug for the first time within the past 12 months; this averages to nearly 8,000 initiates per day. This estimate was not significantly different from the number in 2005 (2.9 million). More than half of initiates (57.8 percent) were younger than age 18 when they first used, and about half of new users (53.2 percent) were female. The average age at initiation among persons aged 12 to 49 was 19 years.
- The specific drug categories with the largest number of recent initiates among persons aged 12 or older were nonmedical use of pain relievers (2.2 million) and marijuana use (2.1 million), followed by nonmedical use of tranquilizers (1.1 million), cocaine (1 million), Ecstasy (0.9 million), stimulants (0.8 million), and inhalants (0.8 million).
- Among persons aged 12 to 49, the average age at first use of inhalants in 2006 was 15.7 years; it was 17.4 years for marijuana, 20.3 years for cocaine, 20.6 years for Ecstasy, 21.9 years for pain relievers, and 26.5 for sedatives.

# Marijuana

- In 2006, there were 2.1 million persons who had used marijuana for the first time within the past 12 months; this averages to approximately 6,000 initiates per day. This estimate was about the same as the number in 2005 (2.1 million), 2004 (2.1 million), 2003 (2 million), and 2002 (2.2 million).
- Most (63.3 percent) of the 2.1 million recent marijuana initiates were younger than age 18 when they first used. Among youths aged 12 to 17, an estimated 4.7 percent had used marijuana for the first time within the past year, similar to the rate in 2005 (4.5 percent).
- As a percentage of those aged 12 to 17 who had not used marijuana prior to the past year, youth marijuana initiation in 2006 (5.4 percent) was similar to the rate in 2005 (5.2 percent).
- In 2006, the average age at first marijuana use among recent initiates aged 12 to 49 was 17.4 years, the same as the average in 2005. Among recent initiates aged 12 or older who initiated use prior to the age of 21, the mean ages at first use were 15.9 years in 2002, 15.9 years in 2003, 16 years in 2004, 16 years in 2005, and 16.1 years in 2006.

#### Cocaine

- In 2006, there were 977,000 persons aged 12 or older who had used cocaine for the first time within the past 12 months; this averages to approximately 2,700 initiates per day. This estimate was not significantly different from the number in 2005 (872,000).
- Most (66.1 percent) of the 1 million recent cocaine initiates were 18 or older when they first used. The average age at first use among recent initiates aged 12 to 49 was 20.3 years, which was slightly higher than the average age in 2005 (19.7 years), although this difference in the average was not statistically significant.

#### Heroin

• In 2006, there were 91,000 persons aged 12 or older who had used heroin for the first time within the past 12 months. The average age at first use among recent initiates

aged 12 to 49 was 20.7 years in 2006. There were no significant changes in the number of initiates or in the average age at first use from 2005 to 2006.

# Hallucinogens

- In 2006, there were 1.1 million persons aged 12 or older who had used hallucinogens for the first time within the past 12 months. This estimate was not significantly different from the estimate in 2005 (953,000), but it was higher than the estimates in 2004 (934,000) and 2003 (886,000).
- There was no significant change between 2005 and 2006 in the number of past-year initiates of LSD.
- There was an increase in the past-year initiates of Ecstasy between 2005 and 2006. The number of Ecstasy initiates in the past year was 1.2 million in 2002, 642,000 in 2003, 607,000 in 2004, 615,000 in 2005, and 860,000 in 2006. Most (70.1 percent) of the recent Ecstasy initiates in 2006 were aged 18 or older at the time they first used Ecstasy. The corresponding figure was 65.9 percent in 2005. Among past-year initiates aged 12 to 49, the average age at initiation of Ecstasy in 2006 was 20.6 years, similar to the average age in 2005 (20.7 years).

#### Inhalants

• In 2006, there were 783,000 persons aged 12 or older who had used inhalants for the first time within the past 12 months; 77.2 percent were under age 18 when they first used. The average age at first use among recent initiates aged 12 to 49 was 15.7 years in 2006. There was no significant change in the number of inhalant initiates or the average age at first use from 2005 to 2006.

## **Psychotherapeutics**

- Psychotherapeutics include the nonmedical use of any prescription-type pain relievers, tranquilizers, stimulants, or sedatives. Over-the-counter substances are not included. In 2006, there were 2.6 million persons aged 12 or older who used psychotherapeutics nonmedically for the first time within the past year. The numbers of new users of specific psychotherapeutics in 2006 were 2.2 million for pain relievers, 1.1 million for tranquilizers, 845,000 for stimulants, and 267,000 for sedatives. There was a significant increase in the number of past-year initiates of stimulants from 2005 (647,000) to 2006, but there were no significant changes in the estimates for the remaining psychotherapeutics.
- The average age at first nonmedical use of psychotherapeutics among recent initiates aged 12 to 49 was 22.9 years. For specific drug classes, the average ages were 21.9 years for pain relievers, 23 years for stimulants, 24 years for tranquilizers, and 26.5 years for sedatives.
- In 2006, the number of new nonmedical users of OxyContin aged 12 or older was 533,000, with an average age at first use of 22.6 years among those aged 12 to 49. These estimates are similar to those for 2005 (526,000 and 23.2 years, respectively).
- The number of recent new users of methamphetamine taken nonmedically among persons aged 12 or older was 259,000 in 2006. This estimate was not significantly different from the estimate in each year between 2002 and 2005, although there was

a decline in methamphetamine initiates from 318,000 in 2004 to 192,000 in 2005. The average age of new methamphetamine users aged 12 to 49 was 18.9 years in 2002, 20.4 years in 2003, 20.6 years in 2004, 18.6 years in 2005, and 22.2 years in 2006. The difference in the 2006 estimate of this average age was not significantly different from the estimate in each year between 2002 and 2005.

#### Alcohol

- In 2006, there were 4.4 million persons aged 12 or older who had used alcohol for the first time within the past 12 months; this averages to approximately 12,000 initiates per day. The number of alcohol initiates was significantly greater than in 2002 (3.9 million) and 2003 (4.1 million), but similar to the numbers in 2004 (4.4 million) and 2005 (4.3 million).
- Most (89.2 percent) of the 4.4 million recent alcohol initiates were younger than 21 at the time of initiation.
- In 2006, the average age at first alcohol use among recent initiates aged 12 to 49 was 16.6 years, similar to the corresponding 2005 estimate (16.4 years). The mean age at first use among recent initiates aged 12 or older who initiated use prior to the age of 21 was 15.8 years. This is significantly higher than the 2005 estimate (15.6 years).

#### Tobacco

- The number of persons aged 12 or older who smoked cigarettes for the first time within the past 12 months was 2.4 million in 2006, which was similar to the estimate in 2005 (2.3 million) but significantly greater than the estimate for 2002 (1.9 million). Most new smokers in 2006 were under age 18 when they first smoked cigarettes (61.2 percent).
- In 2006, among recent initiates aged 12 to 49, the average age of first cigarette use was 17.1 years, similar to the average in 2005 (17.3 years).
- Of those aged 12 or older who had not smoked cigarettes prior to the past year, the past-year initiation rate for cigarettes was 2.9 percent in 2006, similar to the rate in 2005 (2.7 percent). Among youths aged 12 to 17 years, incidence showed no significant changes between 2002 (6.7 percent) and 2006 (6.6 percent). This pattern was observed for both male and female youths.
- In 2006, the number of persons who had started smoking cigarettes daily within the past 12 months was 1.1 million. This estimate is similar to the estimates for 2002 (1 million), 2003 (1.1 million), 2004 (1.1 million), and 2005 (1 million). Of these new daily smokers in 2006, 44.2 percent, or 0.5 million (an average of about 1,300 initiates per day), were younger than age 18 when they started smoking daily.
- The average age of first daily smoking among new daily smokers aged 12 to 49 in 2006 was 18.9 years. This was not significantly different from the average in 2005 (19.7 years).
- In 2006, there were 3.1 million persons aged 12 or older who had used cigars for the first time in the past 12 months, similar to the number in 2005 (3.3 million). However, this estimate reflects a significant increase in the number of initiates from 2003 (2.7 million). Among past-year cigar initiates aged 12 to 49, the average age at first use was lower in 2006 (19.9 years) than in 2005 (21.2 years).

- The number of persons aged 12 or older initiating use of smokeless tobacco in the past year was higher in 2006 (1.3 million) than in 2005 (1.1 million) and more than 30 percent higher than in 2002 (951,000). More than three quarters (77.8 percent) of new initiates in 2006 were male, and about half (49.3 percent) were under age 18 when they first used.
- The average age at first smokeless tobacco use among recent initiates aged 12 to 49 in 2006 was 19 years. Averages were 18.5 years for males and 20.9 years for females.

#### Youth Prevention-Related Measures

The National Survey on Drug Use and Health (NSDUH) includes questions for youths aged 12 to 17 about a number of risk and protective factors that may affect the likelihood that they will engage in substance use. Included are measures of perceived risk from substance use (cigarettes, alcohol, and illicit drugs), perceived availability of substances, perceived parental disapproval of substance use, feelings about peer substance use, involvement in fighting and delinquent behavior, participation in religious and other activities, exposure to substance use prevention messages and programs, and parental involvement.

# Perceptions of Risk

One factor that can influence whether youths will use tobacco, alcohol, or illicit drugs is the extent to which youths believe these substances might cause them harm. NSDUH respondents were asked how much they thought people risk harming themselves physically and in other ways when they use various substances. Response choices for these items were "great risk," "moderate risk," "slight risk," or "no risk."

- The percentages of youths reporting binge alcohol use and use of cigarettes and marijuana in the past month were lower among those who perceived great risk in using these substances than among those who did not perceive great risk. For example, in 2006, 6 percent of youths aged 12 to 17 who perceived great risk from "having 5 or more drinks of an alcoholic beverage once or twice a week" reported binge drinking in the past month (consumption of 5 or more drinks of an alcoholic beverage on a single occasion on at least 1 day in the past 30 days); by contrast, pastmonth binge drinking was reported by 13.2 percent of youths who saw moderate, slight, or no risk from having 5 or more drinks of an alcoholic beverage once or twice a week. Past-month marijuana use was reported by 1.5 percent of youths who saw great risk in smoking marijuana once a month compared with 9.5 percent of youths who saw moderate, slight, or no risk.
- Increases in the perceived risk of using a substance often are associated with decreases in the rate of use of that substance. Looking over the 5-year period, the proportion of youths aged 12 to 17 who reported perceiving great risk from smoking 1 or more packs of cigarettes per day increased from 63.1 percent in 2002 to 68.7 percent in 2006. The rate of past-month cigarette smoking among youths aged 12 to 17 dropped from 13 to 10.4 percent during the same period.
- The percentage of youths aged 12 to 17 indicating great risk in having 4 or 5 drinks nearly every day increased from 62.2 percent in 2002 to 64.6 percent in 2006. However, the rates of past-month heavy alcohol use among youths aged 12 to 17 were about the same in 2002 (2.5 percent) and 2006 (2.4 percent).

- The percentage of youths aged 12 to 17 perceiving great risk in having 5 or more drinks of an alcoholic beverage once or twice a week was stable between 2002 and 2006 (38.2 percent in 2002 and 39.4 percent in 2006) with the exception of a significant increase between 2004 (38.1 percent) and 2006. The rates of past-month binge alcohol use among youths remained unchanged (10.7 percent in 2002 and 10.3 percent in 2006).
- The percentage of youths aged 12 to 17 indicating great risk in smoking marijuana once a month increased from 32.4 percent in 2002 to 34.7 percent in 2006. The percentage of youths aged 12 to 17 perceiving great risk in smoking marijuana once or twice a week also increased from 51.5 percent in 2002 to 54.2 percent in 2006.
- Coincident with the increase in the perceived great risk of marijuana use, the prevalence of lifetime, past-year, and past-month marijuana use among youths aged 12 to 17 decreased between 2002 and 2006. During this period, lifetime use of marijuana dropped from 20.6 to 17.3 percent, past-year use declined from 15.8 to 13.2 percent, and past-month use fell from 8.2 to 6.7 percent.
- Between 2002 and 2006, the percentage of youths aged 12 to 17 perceiving great risk declined for the following substance use patterns: trying heroin once or twice (from 58.5 to 57.2 percent), using heroin once or twice a week (from 82.5 to 81.2 percent), using cocaine once a month (from 50.5 to 49 percent), and using LSD once or twice a week (from 76.2 to 74.7 percent). Over the same period, however, the percentage of youths aged 12 to 17 indicating great risk for using cocaine once or twice a week (79.8 percent in 2002 and 79.2 percent in 2006) and for trying LSD once or twice (52.6 percent in 2002 and 51.6 percent in 2006) remained unchanged.

# Perceived Availability

- In 2006, about half (50.1 percent) of the youths aged 12 to 17 reported that it would be "fairly easy" or "very easy" for them to obtain marijuana if they wanted some. Around one quarter reported it would be easy to get cocaine (25.9 percent). One in seven (14 percent) indicated that LSD would be "fairly" or "very" easily available, and 14.4 percent reported so for heroin. Between 2002 and 2006, the perceived availability of substances decreased among youths aged 12 to 17 for marijuana (from 55 to 50.1 percent), LSD (from 19.4 to 14 percent), and heroin (from 15.8 to 14.4 percent).
- The percentage of youths who reported that illicit drugs would be easy to obtain was
  associated with age, with perceived availability increasing with age. For example, in
  2006, 20.7 percent of those aged 12 or 13 said it would be fairly or very easy to obtain marijuana compared with 52.9 percent of those aged 14 or 15 and 73.9 percent
  of those aged 16 or 17.
- In 2006, 15.3 percent of youths aged 12 to 17 indicated that they had been approached by someone selling drugs in the past month. This was down from the 16.7 percent reported in 2002.

# Perceived Parental Disapproval of Substance Use

 Most youths aged 12 to 17 believed their parents would "strongly disapprove" of their using substances. In 2006, 91.4 percent of youths aged 12 to 17 reported that their parents would strongly disapprove of their smoking 1 or more packs of cigarettes per day. A majority of youths (90.4 percent) reported that their parents would

- strongly disapprove of their trying marijuana or hashish once or twice, and 89.6 percent reported their parents would strongly disapprove of their having 1 or 2 drinks of an alcoholic beverage nearly every day. These rates of perceived parental disapproval in using substances in 2006 were similar to those reported in 2005.
- Youths aged 12 to 17 who believed their parents would strongly disapprove of their using a particular substance were less likely to use that substance than were youths who believed their parents would somewhat disapprove or neither approve nor disapprove. For example, in 2006, past-month cigarette use was reported by 7.4 percent of youths who perceived strong parental disapproval of their smoking 1 or more packs of cigarettes per day compared with 42.1 percent of youths who believed their parents would not strongly disapprove. Current marijuana use also was much less prevalent among youths who perceived strong parental disapproval for trying marijuana or hashish once or twice than among those who did not (4.6 vs. 26.5 percent, respectively).

# Feelings about Peer Substance Use

- A majority of youths aged 12 to 17 reported that they disapprove of their peers using substances. In 2006, 89.1 percent of youths "strongly" or "somewhat" disapproved of their peers smoking 1 or more packs of cigarettes per day, and 82.8 percent strongly or somewhat disapproved of peers using marijuana or hashish once a month or more. These rates were higher than those reported in 2005 (88.2 and 81.4 percent, respectively). In 2006, 81.7 percent of youths strongly or somewhat disapproved of peers trying marijuana or hashish once or twice, and 86.4 percent of youths strongly or somewhat disapproved of peers having 1 or 2 drinks of an alcoholic beverage nearly every day. Both estimates were similar to those reported in 2005 (80.8 and 85.6 percent, respectively).
- The percentage strongly or somewhat disapproving of peers' substance use generally decreased with age. In 2006, disapproval of peers using marijuana once a month or more, for example, was reported by 92.4 percent of youths aged 12 or 13, 82.5 percent of those aged 14 or 15, and 74 percent of those aged 16 or 17.
- In 2006, past-month marijuana use was reported by 2.5 percent of youths aged 12 to 17 who strongly or somewhat disapproved of their peers using marijuana once a month or more compared with 26.4 percent of youths who reported that they neither approved nor disapproved of such behavior from their peers.

# Fighting and Delinquent Behavior

- In 2006, 22.6 percent of youths aged 12 to 17 reported that, in the past year, they had gotten into a serious fight at school or at work; 17 percent had taken part in a groupagainst-group fight; 3.2 percent had carried a handgun at least once; 3.3 percent had sold illegal drugs; 4.8 percent had, at least once, stolen or tried to steal something worth more than \$50 (increased from 4.2 percent in 2005); and 7.9 percent had, in at least one instance, attacked others with the intent to harm or seriously hurt them.
- Youths aged 12 to 17 who had engaged in fighting or other delinquent behaviors were more likely than other youths to have used illicit drugs in the lifetime, past year, and past month. For example, in 2006, past-month illicit drug use was reported by 17.3 percent of youths who had gotten into serious fights at school or work in the past year

compared with 7.6 percent of those who had not engaged in fighting, and by 37.2 percent of those who had stolen or tried to steal something worth over \$50 in the past year compared with 8.4 percent of those who had not engaged in such theft.

# Religious Beliefs and Participation in Activities

• In 2006, 31.7 percent of youths aged 12 to 17 reported that they had attended religious services 25 or more times in the past year; 77 percent expressed agreement with the statement that religious beliefs are a very important part of their lives; 68.3 percent agreed with the statement that religious beliefs influence how they make decisions in life; and 35.1 percent agreed with the statement that it is important for their friends to share their religious beliefs. Findings for these measures remained unchanged from 2005 to 2006. Lifetime, past-year, and past-month use of illicit drugs, cigarettes, and alcohol (including binge alcohol) were lower among youths who agreed with these statements than among those who disagreed. For example, past-month illicit drug use was reported by 7.6 percent of those who agreed that religious beliefs are a very important part of life compared with 17.1 percent of those who disagreed with that statement.

# Exposure to Substance Use Prevention Messages and Programs

- In 2006, approximately 1 in 8 youths aged 12 to 17 (11.4 percent) reported that they had participated in drug, tobacco, or alcohol prevention programs outside of school in the past year. However, the prevalence of past-month use of illicit drugs, marijuana, cigarettes, or binge alcohol was not significantly lower among those who participated in these prevention programs outside of school (8.9 percent, 6.1 percent, 8.9 percent, and 9.8 percent, respectively) than among those who did not (9.9 percent, 6.7 percent, 10.6 percent, and 10.4 percent, respectively).
- In 2006, 79.4 percent of youths aged 12 to 17 reported having seen or heard drug or alcohol prevention messages from sources outside of school, which declined from 81.1 percent in 2005. The prevalence of past-month use of illicit drugs, marijuana, cigarettes, or binge alcohol was lower among those who reported having such exposure (9.2 percent, 6.2 percent, 9.5 percent, and 10.0 percent, respectively) than among those who reported having no such exposure (12 percent, 8.5 percent, 13.8 percent, and 11.5 percent, respectively).
- In 2006, 59.8 percent of youths aged 12 to 17 reported that they had talked at least once in the past year with at least one of their parents about the dangers of drug, tobacco, or alcohol use, which was the same as in 2005. Among youths who reported having had such conversations with their parents, rates of past-month use of illicit drugs, cigarettes, and alcohol (including binge alcohol) were lower than among youths who did not talk about substance abuse. That is, past-month use of illicit drugs was reported by 8.6 percent of youths who had talked with their parents about drug, tobacco, or alcohol use compared with 11.3 percent of those who had not. Past-month cigarette use was lower among youths who had talked with their parents (9.4 percent) than among those who had not (11.8 percent), and past-month binge drinking was lower among youths who had talked with their parents (9.3 percent) than among those who had not (11.8 percent).

#### Parental Involvement

- Youths aged 12 to 17 were asked a number of questions related to the extent of support, oversight, and control that they perceived their parents exercised over them in the year prior to the survey. In 2006, among youths aged 12 to 17 enrolled in school in the past year, 79.5 percent reported that in the past year their parents always or sometimes checked on whether or not they had completed their homework, 79.8 percent reported that their parents always or sometimes provided help with their homework, and 69.1 percent reported that their parents limited the amount of time that they spent out with friends on school nights. Also in 2006, among youths aged 12 to 17, 87.5 percent reported that in the past year their parents made them always or sometimes do chores around the house, 39.4 percent reported that their parents limited the amount of time they watched television, and 86.6 percent reported their parents always or sometimes let them know that they had done a good job. All of these percentages were similar to those reported in 2005. Among youths aged 12 to 17 in 2006, 86 percent reported that their parents let them know they were proud of something they had done, which increased from the 84.8 percent in 2005.
- In 2006, past-month use of illicit drugs, cigarettes, and alcohol (including binge alcohol) was lower among youths aged 12 to 17 who reported that their parents always or sometimes engaged in monitoring behaviors than among youths whose parents "seldom" or "never" engaged in such behaviors. For example, the rate of past-month use of any illicit drug was 8.1 percent for youths whose parents always or sometimes helped with homework compared with 16.9 percent among youths who indicated that their parents seldom or never helped. Rates for current cigarette smoking were 8.9 and 17.4 percent for the 2 groups of youths, respectively, and rates of pastmonth binge alcohol use were 9.0 versus 17 percent correspondingly.

## Substance Dependence, Abuse, and Treatment

The National Survey on Drug Use and Health (NSDUH) includes a series of questions to assess the prevalence of substance use disorders (i.e., dependence on or abuse of a substance) in the past 12 months. Substances include alcohol and illicit drugs, such as marijuana, cocaine, heroin, hallucinogens, and inhalants, and the nonmedical use of prescription-type psychotherapeutic drugs. These questions are used to classify persons as dependent on or abusing specific substances based on criteria specified in the *Diagnostic and Statistical Manual of Mental Disorders*, 4th edition (*DSM*).

The questions related to dependence ask about health and emotional problems associated with substance use, unsuccessful attempts to cut down on use, tolerance, withdrawal, reducing other activities to use substances, spending a lot of time engaging in activities related to substance use, or using the substance in greater quantities or for a longer time than intended. The questions on abuse ask about problems at work, home, and school; problems with family or friends; physical danger; and trouble with the law due to substance use. Dependence is considered to be a more severe substance use problem than abuse because it involves the psychological and physiological effects of tolerance and withdrawal. Although individuals may meet the criteria specified for both dependence and abuse, persons meeting the criteria for both are classified as having dependence, but not abuse. Persons defined with abuse in this report do not meet the criteria for dependence.

This section provides estimates of the prevalence and patterns of substance use disorders occurring in the past year from the 2006 NSDUH and compares these estimates

against the results from the 2002, 2003, 2004, and 2005 surveys. It also provides estimates of the prevalence and patterns of the receipt of treatment in the past year for problems related to substance use. This section concludes with a discussion of the need for and the receipt of treatment at specialty facilities for problems associated with substance use.

# Substance Dependence or Abuse

- In 2006, an estimated 22.6 million persons aged 12 or older were classified with substance dependence or abuse in the past year (9.2 percent of the population aged 12 or older). Of these, 3.2 million were classified with dependence on or abuse of both alcohol and illicit drugs, 3.8 million were dependent on or abused illicit drugs but not alcohol, and 15.6 million were dependent on or abused alcohol but not illicit drugs.
- The number of persons with substance dependence or abuse was stable between 2002 and 2006 (22 million in 2002, 21.6 million in 2003, 22.5 million in 2004, 22.2 million in 2005, and 22.6 million in 2006). In 2006, 18.8 million persons aged 12 or older were classified with dependence on or abuse of alcohol (7.6 percent), which has remained unchanged since 2002.
- The specific illicit drugs that had the highest levels of past-year dependence or abuse in 2006 were marijuana, followed by cocaine and pain relievers. Of the 7 million persons aged 12 or older classified with dependence on or abuse of illicit drugs in 2006, 4.2 million were dependent on or abused marijuana and hashish (representing 1.7 percent of the total population aged 12 or older, and 59.4 percent of all those classified with illicit drug dependence or abuse), 1.7 million persons were classified with dependence on or abuse of cocaine, and 1.6 million persons were classified with dependence on or abuse of pain relievers.
- Between 2002 and 2006, the percentages of persons with dependence on or abuse of illicit drugs (3 percent in 2002, 2.9 percent in 2003, 3 percent in 2004, 2.8 percent in 2005, and 2.9 percent in 2006) and with dependence on or abuse of alcohol (7.7 percent in 2002, 7.5 percent in 2003, 7.8 percent in 2004, 7.7 percent in 2005, and 7.6 percent in 2006) remained unchanged.

# Age at First Use

- In 2006, among adults aged 18 or older who first tried marijuana at age 14 or younger, 12.9 percent were classified with illicit drug dependence or abuse, higher than the 2.2 percent of adults who had first used marijuana at age 18 or older.
- Among adults, age at first use of alcohol was associated with dependence on or abuse of alcohol in 2006. For example, among adults aged 18 or older who first tried alcohol at age 14 or younger, 17.5 percent were classified with alcohol dependence or abuse compared with only 3.7 percent of adults who had first used alcohol at age 18 or older. Adults aged 21 or older who had first used alcohol before age 21 were more likely than adults who had their first drink at age 21 or older to be classified with alcohol dependence or abuse (9.6 vs. 2.4 percent).

# Age

• Rates of substance dependence or abuse were associated with age. In 2006, the rate of substance dependence or abuse among adults aged 18 to 25 (21.3 percent) was

- higher than that among youths aged 12 to 17 (8 percent) and among adults aged 26 or older (7.2 percent).
- In 2006, among persons with substance dependence or abuse, the proportion with dependence on or abuse of illicit drugs also was associated with age: 57.4 percent of youths aged 12 to 17, 36.9 percent of young adults aged 18 to 25, and 24.1 percent of adults aged 26 or older.
- The rate of substance dependence or abuse among youths aged 12 to 17 remained the same between 2005 and 2006 (8 percent in each year). The rate of alcohol dependence or abuse among youths aged 12 to 17 remained stable during the same period (5.5 percent in 2005 vs. 5.4 percent in 2006).

#### Gender

- As was the case from 2002 through 2005, the rate of substance dependence or abuse for males aged 12 or older in 2006 was about twice as high as the rate for females (12.3 vs. 6.3 percent). Among youths aged 12 to 17, however, the rate of substance dependence or abuse among males was similar to the rate among females (8 vs. 8.1 percent).
- The rate of illicit drug dependence or abuse among males aged 12 or older was similar between 2005 and 2006 (3.5 percent in 2005 and 3.7 percent in 2006). The rate for females remained unchanged during the same period (2.1 percent in 2005 vs. 2 percent in 2006).

# Race/Ethnicity

• In 2006, among persons aged 12 or older, the rate of substance dependence or abuse was the lowest among Asians (4.3 percent). Racial/ethnic groups reporting similar rates included Native Hawaiians or other Pacific Islanders (12 percent), persons reporting 2 or more races (12 percent), Hispanics (10 percent), whites (9.2 percent), and blacks (9 percent). The rate among American Indians or Alaska Natives (19 percent) was higher than the rates among Hispanics, whites, and blacks. These rates were all similar to the rates reported in 2005.

# Education/Employment

- Rates of substance dependence or abuse were associated with level of education in 2006. Among adults aged 18 or older, those who graduated from a college or university had a lower rate of dependence or abuse (7.3 percent) than those who graduated from high school (9.4 percent), those who did not graduate from high school (10.3 percent), and those with some college (10.8 percent).
- Rates of substance dependence or abuse were associated with current employment status in 2006. A higher percentage of unemployed adults aged 18 or older were classified with dependence or abuse (19.5 percent) than were full-time employed adults (10.4 percent) or part-time employed adults (10.2 percent).
- Most adults aged 18 or older with substance dependence or abuse were employed full time in 2006. Of the 20.6 million adults classified with dependence or abuse, 12.7 million (61.5 percent) were employed full time.

#### Criminal Justice Populations

- In 2006, adults aged 18 or older who were on parole or a supervised release from jail during the past year had higher rates of dependence on or abuse of a substance (36.9 percent) than their counterparts who were not on parole or supervised release during the past year (9.1 percent).
- In 2006, probation status was associated with substance dependence or abuse. The rate of substance dependence or abuse was 39.7 percent among adults who were on probation during the past year, which was significantly higher than the rate among adults who were not on probation during the past year (8.7 percent).

#### Geographic Area

• In 2006, rates of substance dependence or abuse for persons aged 12 or older showed evidence of differences by region, with the West (10.2 percent) and Midwest (10 percent) having higher rates than the South (8.5 percent) and Northeast (8.4 percent). However, rates for substance dependence or abuse among persons aged 12 or older in 2006 did not vary significantly by county type (9.4 percent in large metropolitan counties, 9 percent in small metropolitan counties, and 8.9 percent in nonmetropolitan counties).

#### Past-Year Treatment for a Substance Use Problem

Estimates described in this section refer to treatment received to reduce or stop illicit drug or alcohol use, or for medical problems associated with the use of illicit drugs or alcohol. This includes treatment received in the past year at any location, such as a hospital (inpatient), rehabilitation facility (outpatient or inpatient), mental health center, emergency room, private doctor's office, prison or jail, or a self-help group, such as Alcoholics Anonymous or Narcotics Anonymous. Persons could report receiving treatment at more than one location. Note that the definition of treatment in this section is different from the definition of specialty treatment described in Section 7.3. Specialty treatment only includes treatment at a hospital (inpatient), a rehabilitation facility (inpatient or outpatient), or a mental health center.

Individuals who reported receiving substance use treatment but were missing information on whether the treatment was specifically for alcohol use or illicit drug use were not counted in estimates of illicit drug use treatment or in estimates of alcohol use treatment; however, they were counted in estimates for drug or alcohol use treatment.

- In 2006, 4 million persons aged 12 or older (1.6 percent of the population) received some kind of treatment for a problem related to the use of alcohol or illicit drugs. Of these, 1.6 million received treatment for the use of both alcohol and illicit drugs, 0.9 million received treatment for the use of illicit drugs but not alcohol, and 1.2 million received treatment for the use of alcohol but not illicit drugs. (Note that estimates by substance do not add to the total number of persons receiving treatment because the total includes persons who reported receiving treatment but did not report for which substance the treatment was received.)
- The number and the percentage of the population receiving substance use treatment within the past year remained stable between 2005 and 2006 (3.9 million, 1.6 percent in 2005; 4 million, 1.6 percent in 2006).

- In 2006, among the 4 million persons aged 12 or older who received treatment for alcohol or illicit drug use in the past year, 2.2 million persons received treatment at a self-help group, and 1.6 million received treatment at a rehabilitation facility as an outpatient. There were 1.1 million persons who received treatment at a mental health center as an outpatient, 934,000 persons who received treatment at a rehabilitation facility as an inpatient, 816,000 at a hospital as an inpatient, 610,000 at a private doctor's office, 420,000 at a prison or jail, and 397,000 at an emergency room. None of these estimates changed significantly between 2005 and 2006.
- In 2006, during their most recent treatment in the past year, 2.5 million persons reported receiving treatment for alcohol use, and 1.2 million persons reported receiving treatment for marijuana use. Accordingly, estimates on receiving treatment for the use of other drugs were 928,000 persons for cocaine, 547,000 for pain relievers, 535,000 for stimulants, 466,000 for heroin, and 442,000 for hallucinogens. (Note that respondents could indicate that they received treatment for more than one substance during their most recent treatment.)

# Need and Receipt of Specialty Treatment

This section discusses the need for and receipt of treatment for a substance use problem at a specialty treatment facility. Specialty treatment is defined as treatment received at any of the following types of facilities: hospitals (inpatient only), drug or alcohol rehabilitation facilities (inpatient or outpatient), or mental health centers. It does not include treatment at an emergency room, private doctor's office, self-help group, prison or jail, or hospital as an outpatient. An individual is defined as needing treatment for an alcohol or drug use problem if he or she met the *DSM* (APA, 1994) diagnostic criteria for dependence on or abuse of alcohol or illicit drugs in the past 12 months or if he or she received specialty treatment for alcohol use or illicit drug use in the past 12 months.

In this section, an individual needing treatment for an illicit drug use problem is defined as receiving treatment for his or her drug use problem only if he or she reported receiving specialty treatment for drug use in the past year. Thus, an individual who needed treatment for illicit drug use but only received specialty treatment for alcohol use in the past year or who received treatment for illicit drug use only at a facility not classified as a specialty facility was not counted as receiving treatment for drug use. Similarly, an individual who needed treatment for an alcohol use problem was only counted as receiving alcohol use treatment if the treatment was received for alcohol use at a specialty treatment facility. Individuals who reported receiving specialty substance use treatment but were missing information on whether the treatment was specifically for alcohol use or drug use were not counted in estimates of specialty drug use treatment or in estimates of specialty alcohol use treatment; however, they were counted in estimates for drug or alcohol use treatment.

In addition to questions about symptoms of substance use problems that are used to classify respondents' need for treatment based on *DSM* criteria, NSDUH includes questions asking respondents about their perceived need for treatment (i.e., whether they felt they needed treatment or counseling for illicit drug use or alcohol use). In this report, estimates for perceived need for treatment are only discussed for persons who were classified as needing treatment (based on *DSM* criteria) but did not receive treatment at a specialty facility. Similarly, estimates for whether a person made an effort to get treatment are only discussed for persons who felt the need for treatment.

# Illicit Drug or Alcohol Abuse Treatment and Treatment Need

- In 2006, 23.6 million persons aged 12 or older needed treatment for an illicit drug or alcohol use problem (9.6 percent of the persons aged 12 or older). Of these, 2.5 million (1 percent of persons aged 12 or older and 10.8 percent of those who needed treatment) received treatment at a specialty facility. Thus, 21.1 million persons (8.6 percent of the population aged 12 or older) needed treatment for an illicit drug or alcohol use problem but did not receive treatment at a specialty substance abuse facility in the past year. These estimates are similar to the estimates for 2005.
- Of the 2.5 million people aged 12 or older who received specialty substance use treatment in 2006, 731,000 persons received treatment for both alcohol and illicit drug use, 826,000 received treatment for alcohol use only, and 845,000 received treatment for illicit drug use only.
- In 2006, among persons who received their last or current substance use treatment at a specialty facility in the past year, 42.1 percent reported using their own savings or earnings as a source of payment for their most recent specialty treatment. In addition, 37.4 percent reported using private health insurance, 26.9 percent reported using Medicaid, 21.4 percent reported using public assistance other than Medicaid, 20.9 percent reported using Medicare, and 16.3 percent reported relying on family members. (Note that persons could report more than one source of payment.)
- In 2006, more than half of the 2.5 million persons aged 12 or older who received specialty substance use treatment in the past year also received treatment at a self-help group (1.5 million persons). Among those who received specialty substance use treatment, 377,000 received treatment at a prison or jail and 369,000 received treatment at an emergency room. The number who received treatment at a private doctor's office in 2006 was higher than the number in 2005 (422,000 vs. 254,000, respectively).
- Of the 21.1 million persons in 2006 who were classified as needing substance use treatment but not receiving treatment at a specialty facility in the past year, 940,000 persons (4.5 percent) reported that they perceived a need for treatment for their illicit drug or alcohol use problem. Of these 940,000 persons who felt they needed treatment but did not receive treatment in 2006, 314,000 (33.5 percent) reported that they made an effort to get treatment, and 625,000 (66.5 percent) reported making no effort to get treatment. These estimates were similar to the numbers reported in 2005 (296,000 and 865,000, respectively).
- The number and the percentage of youths aged 12 to 17 who needed treatment for an illicit drug or alcohol use problem remained unchanged between 2005 and 2006 (2.1 million youths, and 8.3 percent of the population in 2005; 2.1 million youths, and 8.2 percent of the population in 2006). Of the 2.1 million persons in 2006, only 181,000 youths received treatment at a specialty facility (about 8.7 percent of youths who needed treatment), leaving 1.9 million youths who needed treatment for a substance use problem but did not receive it at a specialty facility.
- Based on 2004–2006 combined data, the 5 most often reported reasons for not receiving illicit drug or alcohol use treatment among persons who needed but did not receive treatment at a specialty facility and perceived a need for treatment included (a) not ready to stop using (37.2 percent), (b) no health coverage and could not afford cost (30.9 percent), (c) possible negative effect on job (13.3 percent), (d) not knowing where to go for treatment (12.6 percent), and (e) concern that might cause neighbors/community to have negative opinion (11 percent).

• Based on 2004–2006 combined data, among persons who needed but did not receive illicit drug or alcohol use treatment, made an effort to receive treatment, and felt a need for treatment, the 4 most often reported reasons for not receiving treatment were (a) no health insurance and could not afford cost (36.3 percent), (b) not ready to stop using (23.9 percent), (c) able to handle the problem without treatment (11.2 percent), and (d) no transportation/inconvenient (10 percent).

# Illicit Drug Use Treatment and Treatment Need

- In 2006, the number of persons aged 12 or older needing treatment for an illicit drug use problem was 7.8 million (3.2 percent of the total population). Of these, 1.6 million (0.6 percent of the total population and 20.3 percent of the persons who needed treatment) received treatment at a specialty facility for an illicit drug use problem in the past year. Thus, there were 6.2 million persons (2.5 percent of the total population) who needed treatment but did not receive treatment at a specialty facility for an illicit drug use problem in 2006.
- The number of persons needing treatment for illicit drug use in 2006 (7.8 million) was similar to the number needing treatment in 2002 (7.7 million), 2003 (7.3 million), 2004 (8.1 million), and 2005 (7.6 million). Also, the number of persons needing but not receiving specialty treatment in the past year for an illicit drug use problem in 2006 (6.2 million) was similar to the estimates in 2002 (6.3 million), 2003 (6.2 million), 2004 (6.6 million), and 2005 (6.3 million).
- Of the 6.2 million people who needed but did not receive specialty treatment for illicit drug use in 2006, 496,000 (8 percent) reported that they perceived a need for treatment for their illicit drug use problem. Of the 496,000 persons who felt a need for treatment in 2006 (similar to the number reported in 2005, 601,000 persons), 182,000 (36.6 percent) reported that they made an effort and 314,000 (63.4 percent) reported making no effort to get treatment.
- Among youths aged 12 to 17, there were 1.2 million (4.8 percent) who needed treatment for an illicit drug use problem in 2006. Of this group, only 136,000 received treatment at a specialty facility (11.2 percent of youths aged 12 to 17 who needed treatment), leaving 1.1 million youths who needed treatment but did not receive it at a specialty facility.
- Among people who needed but did not receive illicit drug use treatment and felt they needed treatment (based on 2004–2006 combined data), the 6 most often reported reasons for not receiving treatment were (a) no health coverage and could not afford cost (35.1 percent), (b) not ready to stop using (31.8 percent), (c) not knowing where to go for treatment (14.7 percent), (d) concern that getting treatment might cause neighbors/community to have negative opinion (13.5 percent), (e) possible negative effect on job (12.8 percent), and (f) being able to handle the problem without treatment (12.4 percent).

#### Alcohol Use Treatment and Treatment Need

• In 2006, the number of persons aged 12 or older needing treatment for an alcohol use problem was 19.5 million (7.9 percent of the population aged 12 or older). Of these, 1.6 million (0.6 percent of the total population and 8 percent of the people who needed treatment for an alcohol use problem) received alcohol use treatment at a

- specialty facility. Thus, there were 18 million people who needed treatment but did not receive treatment at a specialty facility for an alcohol use problem. Between 2005 and 2006, there were no statistically significant changes in the number and the percentage of persons needing, receiving, or needing but not receiving treatment for an alcohol use problem.
- Among the 18 million people who needed but did not receive treatment for an alcohol use problem in 2006, there were 541,000 (3 percent) who felt they needed treatment for their alcohol use problem. Of these, 220,000 (40.6 percent) made an effort but were unable to get treatment, and 321,000 (59.4 percent) did not make an effort to get treatment.
- In 2006, there were 1.4 million youths (5.5 percent) aged 12 to 17 who needed treatment for an alcohol use problem. Of this group, only 101,000 received treatment at a specialty facility (0.4 percent of all youths and 7.2 percent of youths who needed treatment), leaving 1.3 million youths who needed but did not receive treatment.

#### Prevalence and Treatment of Mental Health Problems

This section presents findings on mental health problems in the United States that cooccurred with substance use disorders. The mental health conditions were categorized as
episodes marked by serious psychological distress (SPD) or as major depressive episodes
(MDE). Although there is substantial overlap in the populations classified with SPD and
MDE, there are important distinctions between the definitions of the two. Meeting the
criteria for SPD indicates that the respondent endorsed having symptoms at a level known
to be indicative of having a mental disorder (i.e., any disorder such as an anxiety or mood
disorder). Meeting the criteria for MDE indicates that the respondent had the specific
physical and emotional symptom profile indicative of MDE in the past 12 months. MDE
is known to be a fairly common disorder that often has a significant impact on a person's
work, home, and social life.

It is important to note that because the survey covers only the U.S. civilian, noninstitutionalized population, persons who were residing in long-term psychiatric or other institutions at the time of the interview were not included in the NSDUH sample.

# Adults Aged 18 or Older

Serious Psychological Distress and Substance Use and Dependence or Abuse

- Past-year illicit drug use was higher among adults aged 18 or older with SPD (27.2 percent) than among adults without SPD (12.3 percent). Similarly, the rate of pastmonth cigarette use was higher among adults with SPD (44.2 percent) than among adults without SPD (24.5 percent).
- Among adults aged 18 or older with SPD, the rate of binge alcohol use (drinking 5 or more drinks on the same occasion on at least 1 day in the past 30 days) was 28.8 percent, higher than the 23.9 percent among adults who did not meet the criteria for SPD. Similarly, the rate of heavy alcohol use (drinking 5 or more drinks on the same occasion, i.e., at the same time or within a couple of hours of each other, on each of 5 or more days in the past 30 days) among adults with SPD in the past year was higher (9.4 percent) than the rate reported among adults without SPD in the past year (7.2 percent).

• SPD in the past year was associated with past-year substance dependence or abuse in 2006. Among adults aged 18 or older with SPD, 22.3 percent were dependent on or abused illicit drugs or alcohol. The rate among adults without SPD was 7.7 percent.

# Treatment among Adults with Co-Occurring Serious Psychological Distress and Substance Use Disorders

Among the 5.6 million adults aged 18 or older with both SPD and substance dependence or abuse (i.e., a substance use disorder) in 2006, half (50.8 percent) received mental health treatment or substance use treatment at a specialty facility; 8.4 percent received both treatment for mental health problems and specialty substance use treatment, 39.6 percent received only treatment for mental health problems, and 2.8 percent received only specialty substance use treatment.

# Major Depressive Episode and Substance Use and Dependence or Abuse

- In 2006, adults aged 18 or older with MDE in the past year were more likely than those without MDE to have used an illicit drug in the past year (27.7 percent vs. 12.9 percent). A similar pattern was observed for specific types of past-year illicit drug use, such as marijuana, cocaine, hallucinogens, inhalants, and the nonmedical use of prescription-type psychotherapeutics.
- Past-month heavy alcohol use also was associated with MDE in the past year in 2006. Among adults aged 18 or older with MDE in the past year, 8.6 percent were heavy alcohol users, higher than the 7.3 percent of adults without MDE in the past year. Similarly, among adults with MDE, the rate of daily cigarette use in the past month was 29.7 percent, while the rate was 16 percent among adults without MDE.
- Having MDE in the past year was associated with past-year substance dependence or abuse. Among adults aged 18 or older who had MDE in 2006, 24.3 percent were dependent on or abused alcohol or illicit drugs, while among adults without MDE only 8.1 percent were dependent on or abused alcohol or illicit drugs. Adults with MDE were more likely than those without MDE to be dependent on or abuse illicit drugs (9.4 percent vs. 2.1 percent) and alcohol (19.3 percent vs. 7 percent).

# Treatment for Major Depressive Episode

- Among adults aged 18 or older who had MDE in the past year, 69.1 percent received treatment (i.e., saw or talked to a medical doctor or other professional or used prescription medication) for depression in the same time period. The treatment rate in 2006 was higher than in 2005 (65.6 percent), particularly for persons 50 years or older (85.4 percent vs. 78.2 percent).
- In 2006, women who had MDE in the past year were more likely than men to receive treatment for depression in the past year (73.7 percent vs. 60.8 percent).
- Among adults aged 18 or older with MDE in the past year, approximately half
  of those with no insurance (49.6 percent) received treatment for depression in
  the past year compared with higher rates for those with insurance: 71.1 percent of

adults with private insurance, 79.9 percent of adults covered by Medicaid or CHIP, and 86.8 percent of adults with other health insurance (including Medicare, CHAMPUS, TRICARE, CHAMPVA, VA, and other sources of health care or insurance).

# Treatment for Mental Health Problems and Unmet Treatment Need among Adults

- In 2006, 28.3 million adults (12.9 percent of the population 18 years or older) received treatment for mental health problems during the past 12 months. This is similar to the rate in 2005 (13 percent).
- In 2006, the treatment type most often reported by adults aged 18 or older was prescription medication (10.9 percent), followed by outpatient treatment (6.7 percent). Rates of prescription medication and outpatient treatment in 2006 were similar to the rates in 2005 (10.7 and 6.8 percent, respectively). Respondents could report more than one type of treatment.
- About 1.6 million adults (0.7 percent of the population 18 years or older) received inpatient care for mental health problems during the past year. This was significantly lower than the rate of inpatient treatment in 2005 (1 percent, or 2.1 million adults). Declines were particularly prominent among women (1.1 percent in 2005 vs. 0.7 percent in 2006), persons living in the South (1.3 vs. 0.7 percent), persons with a family income of less than \$20,000 (2.7 percent vs. 1.9 percent), and persons receiving government assistance (3.3 percent vs. 2.2 percent).
- Rates of treatment for mental health problems varied by age for adults aged 18 or older: 10.8 percent for adults aged 18 to 25, 14.0 percent for adults aged 26 to 49, and 12.4 percent for adults aged 50 or older.
- Men were less likely than women to receive outpatient treatment (4.8 percent vs. 8.4 percent) and prescription medication (7.2 percent vs. 14.2 percent) for mental health problems in the past year. There was no significant gender difference in inpatient treatment (0.8 percent vs. 0.7 percent).
- Among racial/ethnic groups, the rates of treatment for adults aged 18 or older in 2006 were 21.6 percent for persons reporting 2 or more races, 15.2 percent for whites, 11.9 percent for American Indians or Alaska Natives, 7.4 percent for blacks, 7 percent for Native Hawaiians or other Pacific Islanders, 7 percent for Hispanics, and 5.6 percent for Asians.
- In 2006, there were 10.5 million adults aged 18 or older (4.8 percent) who reported an unmet need for treatment or counseling for mental health problems in the past year. This included 4.8 million adults who did not receive mental health treatment and 5.6 million adults who did receive some type of treatment or counseling for a mental health problem in the past year. That is, about 20 percent of the 23.8 million adults that received treatment for a mental health problem in the past 12 months reported an unmet need. (Unmet need among adults who received treatment may reflect a delay in treatment or a perception of insufficient treatment.)
- Among the 4.8 million adults who reported an unmet need for treatment or counseling for mental health problems and did not receive treatment in the past year, several barriers to treatment were reported. These included an inability to afford treatment (41.5 percent), believing at the time that the problem could be handled without treatment (34 percent), not having the time to go for treatment (17.1 percent), and not knowing where to go for services (16 percent).

#### Youths Aged 12 to 17

# Major Depressive Episode and Substance Use

- Among youth aged 12 to 17 who had past-year MDE, 34.6 percent had used illicit
  drugs during the same period. This was higher than the 18.2 percent of youths
  who did not have past-year MDE who used illicit drugs during the past year. This
  pattern was similar for specific types of illicit drug use, including marijuana, cocaine, heroin, hallucinogens, inhalants, and the nonmedical use of prescriptiontype psychotherapeutics.
- In 2006, youths aged 12 to 17 who had MDE during the past year were more likely to report daily cigarette use in comparison with those who did not have MDE during the past year (5.2 percent vs. 2.5 percent). Similarly, youths who had past-year MDE were more likely to report heavy use of alcohol than those who did not have MDE (4.5 percent vs. 2.2 percent).
- The occurrence of MDE in the past year among youths aged 12 to 17 was associated
  with a higher prevalence of illicit drug or alcohol dependence or abuse (18.8 percent). Among youths who did not report past-year MDE, 7.1 percent had illicit
  drug or alcohol dependence or abuse during the same period.

# Treatment for Major Depressive Episode

• In 2006, 38.9 percent of youths aged 12 to 17 with past-year MDE received treatment for depression (saw or talked to a medical doctor or other professional or used prescription medication). Among youths with past-year MDE, 23.9 percent saw or talked to a medical doctor or other professional only, 2.1 percent used prescription medication only, and 12.7 percent received treatment from both sources for depression in the past year.

# Mental Health Treatment among Youths

- In 2006, there were 5.4 million youths (21.3 percent) who received treatment or counseling for emotional or behavior problems in the year prior to the interview. Adolescent females were more likely than adolescent males to report past-year treatment for mental health problems (23 percent vs. 19.6 percent, respectively).
- The rate of illicit drug use in the past year was higher among youths aged 12 to 17 who received mental health treatment or counseling in the past year than among those who did not receive treatment or counseling (28.8 percent vs. 17 percent, respectively). This pattern also was observed for marijuana, cocaine, hallucinogens, inhalants, and the nonmedical use of prescription-type psychotherapeutics.
- Youths aged 12 to 17 who received mental health treatment or counseling in the past year were more likely to use alcohol in the past year than those who did not receive treatment or counseling (40 percent vs. 31 percent, respectively). Youths receiving mental health treatment or counseling in the past year also were more likely to have smoked cigarettes in the past year (25.2 percent vs. 14.7 percent).
- In 2006, 14.5 percent of youths aged 12 to 17 who received mental health treatment or counseling in the past year were dependent on or abused illicit drugs or alcohol in the past year, higher than the 6.3 percent who did not receive treatment or counseling.

# Discussion of Trends in Substance Use among Youths and Young Adults

This report presents findings from the 2006 National Survey on Drug Use and Health (NSDUH). Conducted since 1971 and previously named the National Household Survey on Drug Abuse (NHSDA), the survey underwent several methodological improvements in 2002 that have affected prevalence estimates. As a result, the 2002 through 2006 estimates are not comparable with estimates from 2001 and earlier surveys. Therefore, the primary focus of the report is on comparisons of measures of substance use and mental health problems across subgroups of the U.S. population in 2006 and changes between 2005 and 2006, as well as between 2002 and 2006. This section provides an additional discussion of the findings concerning a topic of great interest—trends in substance use among youths and young adults.

An important step in the analysis and interpretation of NSDUH or any other survey data is to compare the results with those from other data sources. This can be difficult sometimes because the other surveys typically have different purposes, definitions, and designs. Research has established that surveys of substance use and other sensitive topics often produce inconsistent results because of different methods used. Thus, it is important to understand that conflicting results often reflect differing methodologies, not incorrect results. Despite this limitation, comparisons can be very useful. Consistency across surveys can provide confirmation or support for conclusions about trends and patterns of use, and inconsistent results can point to areas for further study.

Unfortunately, few additional data sources are available at this time to compare with NSDUH results. One established source is Monitoring the Future (MTF), a study sponsored by the National Institute on Drug Abuse (NIDA). MTF surveys students in the 8th, 10th, and 12th grades in classrooms during the spring of each year, and it also collects data by mail from a subsample of adults who had participated earlier in the study as 12th graders. Historically, NSDUH rates of substance use among youths have been lower than those of MTF, and occasionally the 2 surveys have shown different trends over a short time period. Nevertheless, the 2 sources have shown very similar long-term trends in prevalence. NSDUH and MTF rates of substance use generally have been similar among young adults, and the 2 sources also have shown similar trends.

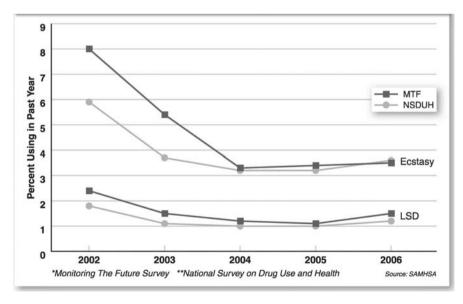
A comparison of NSDUH and MTF estimates for 2002 to 2006 is shown in the tables at the end of this section for several substances that are defined similarly in the 2 surveys. MTF data on 8th and 10th graders combined give the closest match on age to estimates for NSDUH youths aged 12 to 17 whereas MTF follow-up data on persons aged 19 to 24 provide the closest match on age to estimates for NSDUH young adults aged 18 to 25. The NSDUH results are remarkably consistent with MTF trends for both youths and young adults, as discussed below.

Both surveys generally show decreases between 2002 and 2006 in the percentages of youths who used marijuana, Ecstasy, LSD, alcohol, and cigarettes in the lifetime, past year, and past month. Exceptions were for LSD in the past month for MTF and cigarettes in the past year for MTF. For the latter, an estimate is not available. Both surveys show no difference in the rates of past-month cocaine and inhalant use among youths between 2002 and 2006, although NSDUH does show a significant decrease from 2003 to 2006 in past-month cocaine use. Declines between 2002 and 2006 in past-year and lifetime cocaine use are evident in NSDUH data, but not in MTF. The consistency between NSDUH and MTF trend data is found not only in terms of the specific drugs showing decreases, but also in terms of the magnitude of the decreases. Despite the higher levels of

prevalence estimated from MTF, the 2 surveys show very similar rates of change in prevalence, especially for the 3 substances used most commonly by youths: alcohol, cigarettes, and marijuana. Between 2002 and 2006, the rate of current alcohol use among youths declined 6 percent according to NSDUH and 7 percent according to MTF. Current cigarette use prevalence rates in 2006 were 20 percent lower in NSDUH and 18 percent lower in MTF compared with 2002 rates. For past-month marijuana use, the NSDUH decline was 18 percent, and the MTF decline was 21 percent.

Data on young adults also show similar trends in the 2 surveys, although not as consistent as for the youth data. Potential reasons for differences are the relatively smaller MTF sample size for young adults and possible bias in the MTF sample due to noncoverage of school dropouts and a low overall response rate, considering nonresponse by schools, by students in the 12th-grade survey, and in the follow-up mail survey. Both surveys show declines from 2002 to 2006 in past-year and past-month cigarette and marijuana use among young adults. However, the NSDUH rates of decline in current cigarette and marijuana use were less than for youths and were less in the NSDUH data than in MTF. Past-month marijuana prevalence declined 6 percent according to NSDUH and 14 percent according to MTF. For past-month cigarette use, declines were 6 percent in NSDUH and 15 percent in MTF. Both surveys show stable trends in past-month cocaine, LSD, and inhalant use among young adults, although in NSDUH there was a small but statistically significant increase for current alcohol use, from 60.5 percent in 2002 to 61.9 percent in 2006.

Considering past-year prevalence data, both NSDUH and MTF generally show large decreases in the use of Ecstasy and LSD between 2002 and 2004, then a leveling in 2005 (see Figure 17). These trends occurred for both youths and young adults. The 2006 data from both surveys show a continued leveling among youths, but suggest a possible resurgence in the use of these 2 hallucinogens among young adults. Although the only statistically significant change between 2005 and 2006 was for past-year Ecstasy use among young adults in NSDUH (from 3.1 percent to 3.8 percent), rates were higher in 2006



Past-Year Ecstasy and LSD Use among Young Adults in MTF and NSDUH: 2002-2006

than in 2005 among young adults for past-month Ecstasy use in NSDUH, past-month and past-year Ecstasy use in MTF, past-year LSD use in NSDUH, and past-month and past-year LSD use in MTF.

Because of the lack of statistical significance for most of these results, they should not be considered conclusive. Nevertheless, the consistency in the results from these 2 independent surveys serves as evidence of a possible increase in hallucinogen use. This resurgence is further supported in NSDUH by a statistically significant increase between 2005 and 2006 in past-year initiation of Ecstasy use. The number of initiates increased from 615,000 in 2005 to 860,000 in 2006. There was no increase in LSD initiation.

Table D-1. Comparison of NSDUH and MTF Prevalence Estimates among Youths: 2002–2006

	Ages 12–17					8th and 10th Grades					
Substance/ Time Period	2002	2003	2004	2005	2006	2002	2003	2004	2005	2006	
Marijuana											
Lifetime	$20.6^{a}$	19.6ª	$19.0^{a}$	17.4	17.3	$29.0^{a}$	$27.0^{a}$	25.7a	$25.3^{a}$	23.8	
Past Year	$15.8^{a}$	$15.0^{a}$	$14.5^{a}$	13.3	13.2	22.5a	$20.5^{a}$	19.7	19.4	18.5	
Past Month	$8.2^{a}$	7.9a	$7.6^{a}$	6.8	6.7	13.1a	$12.3^{a}$	11.2	10.9	10.4	
Cocaine											
Lifetime	$2.7^{a}$	2.6	2.4	2.3	2.2	4.9	4.4	4.4	4.5	4.1	
Past Year	2.1ª	1.8	1.6	1.7	1.6	3.2	2.8	2.9	2.9	2.6	
Past Month	0.6	$0.6^{a}$	0.5	0.6	0.4	1.4	1.1	1.3	1.3	1.3	
Ecstasy											
Lifetime	$3.3^{a}$	$2.4^{a}$	2.1	1.6	1.9	5.5ª	$4.3^{a}$	3.6	3.4	3.5	
Past Year	$2.2^a$	1.3	1.2	1.0	1.2	$3.9^{a}$	2.6	2.1	2.2	2.1	
Past Month	$0.5^{a}$	0.4	0.3	0.3	0.3	1.6a	0.9	0.8	0.8	1.0	
LSD											
Lifetime	$2.7^{a}$	$1.6^{a}$	$1.2^{a}$	$1.1^{a}$	0.9	$3.8^{a}$	$2.8^{a}$	2.3	2.2	2.2	
Past Year	$1.3^{a}$	$0.6^{a}$	$0.6^{a}$	0.6	0.4	2.1a	1.5	1.4	1.4	1.3	
Past Month	$0.2^{a}$	0.2	0.2	0.1	0.1	0.7	0.6	0.6	0.6	0.6	
Inhalants											
Lifetime	10.5	10.7	$11.0^{a}$	10.5	10.1	14.4	14.3	14.9	15.1	14.7	
Past Year	4.4	4.5	4.6	4.5	4.4	$6.8^{a}$	7.1	7.8	7.8	7.8	
Past Month	1.2	1.3	1.2	1.2	1.3	3.1	3.2	3.5	3.2	3.2	
Alcohol											
Lifetime	$43.4^{a}$	$42.9^{a}$	$42.0^{a}$	40.6	40.4	$57.0^{a}$	55.8ª	54.1ª	52.1	51.0	
Past Year	$34.6^{a}$	$34.3^{a}$	33.9	33.3	32.9	$49.4^{a}$	$48.3^{a}$	47.5ª	45.3	44.7	
Past Month	17.6a	$17.7^{a}$	17.6a	16.5	16.6	$27.5^{a}$	$27.6^{a}$	26.9	25.2	25.5	
Cigarettes											
Lifetime	$33.3^{a}$	$31.0^{a}$	29.2ª	26.7	25.8	$39.4^{a}$	35.7ª	$34.3^{a}$	$32.4^{a}$	30.4	
Past Year	$20.3^{a}$	$19.0^{a}$	$18.4^{a}$	17.3	17.0	_	_	_	_	_	
Past Month	$13.0^{a}$	12.2ª	11.9ª	10.8	10.4	$14.2^{a}$	13.5ª	12.6	12.1	11.6	

<sup>-</sup>Not available.

<sup>&</sup>lt;sup>a</sup>Difference between this estimate and the 2006 estimate is statistically significant at the .05 level. *Source:* SAMHSA.

**Table D-2.** Comparison of NSDUH and MTF Prevalence Estimates among Young Adults: 2002–2006

Substance/ Time Period	NSDUH Ages 18-25					MTF Ages 19-24					
	Marijuana										
Lifetime	53.8	53.9ª	52.8	52.4	52.4	56.1	56.4ª	55.6	54.4	53.8	
Past Year	$29.8^{a}$	28.5	27.8	28.0	28.0	$34.2^{a}$	33.0	31.6	31.4	30.9	
Past Month	$17.3^{a}$	17.0	16.1	16.6	16.3	$19.8^{a}$	19.9ª	18.2	17.0	17.0	
Cocaine											
Lifetime	15.4	15.0	15.2	15.1	15.7	12.9	14.5	14.3	12.6	13.6	
Past Year	6.7	6.6	6.6	6.9	6.9	6.5	7.3	7.8	6.9	7.0	
Past Month	2.0	2.2	2.1	2.6	2.2	2.5	2.6	2.4	2.1	2.4	
Ecstasy											
Lifetime	15.1ª	$14.8^{a}$	13.8	13.7	13.4	$16.0^{a}$	16.6a	14.9ª	12.4	11.5	
Past Year	5.8a	3.7	3.1a	3.1a	3.8	$8.0^{a}$	5.3a	3.3	3.4	3.6	
Past Month	1.1	$0.7^{a}$	$0.7^{a}$	0.8	1.0	1.6a	1.0	0.8	0.6	0.9	
LSD											
Lifetime	15.9ª	$14.0^{a}$	12.1a	$10.5^{a}$	8.9	13.9a	$13.8^{a}$	$10.4^{a}$	7.9	6.7	
Past Year	$1.8^{a}$	1.1	1.0	1.0	1.2	$2.4^{a}$	1.5	1.2	1.1	1.5	
Past Month	0.1	0.2	0.3	0.2	0.2	0.4	0.2	0.2	0.2	0.3	
Inhalants											
Lifetime	15.7a	$14.9^{a}$	$14.0^{a}$	13.3	12.5	$11.7^{a}$	$11.4^{a}$	10.6	9.3	9.7	
Past Year	$2.2^{a}$	2.1	2.1	$2.1^{a}$	1.8	2.2	1.5	2.3	1.6	1.8	
Past Month	0.5	0.4	0.4	0.5	0.4	0.8	0.3	0.4	0.3	0.4	
Alcohol											
Lifetime	86.7	87.1	86.2	85.7	86.5	88.4	87.6	87.2	87.1	87.0	
Past Year	77.9	78.1	78.0	77.9	78.8	83.9	82.3	83.1	82.8	83.2	
Past Month	$60.5^{a}$	61.4	$60.5^{a}$	60.9	61.9	67.7	66.3	67.3	66.8	67.0	
Cigarettes											
Lifetime	$71.2^{a}$	$70.2^{a}$	$68.7^{a}$	67.3	66.6	_	_	_	_	_	
Past Year	$49.0^{a}$	47.6	47.5	47.2	47.0	$41.8^{a}$	$40.8^{a}$	$41.4^{a}$	$40.2^{a}$	37.1	
Past Month	$40.8^{a}$	$40.2^{a}$	39.5	39.0	38.4	$31.4^{a}$	$29.5^{a}$	$30.2^{a}$	28.7	26.7	

<sup>—</sup> Not available

Source: U.S. DHHS Substance Abuse and Mental Health Services Administration, 2007.

<sup>&</sup>lt;sup>a</sup>Difference between this estimate and the 2006 estimate is statistically significant at the .05 level. *Source:* SAMHSA.

# APPENDIX E

# Abbreviations and Acronyms

AA Alcoholics Anonymous

AAP American Academy of Pediatrics
AAPM American Academy of Pain Medicine
AAWS Alcoholics Anonymous World Services, Inc.
ADHD Attention-Deficit Hyperactivity Disorder

AET Alpha-Ethyltryptamine

AHA American Hospital Association
AI/AN American Indians/Alaska Natives
AMA American Medical Association

AMDA α-Amino-3-Hydroxy-5-Methylisoxazole-4-Propionic Acid

APA American Psychiatric Association

APS American Pain Society

ARBD Alcohol-Related Birth Defects

ARND Alcohol-Related Neurodevelopmental Disorder
ASAM American Society of Addiction Medicine

ASHRAE American Society of Heating, Refrigerating, and Air-Conditioning

Engineers

AVRT Addictive Voice Recognition Technique

BAC Blood Alcohol Concentration

BAFT Bureau of Alcohol, Tobacco, and Firearms

BDAC Bureau of Drug Abuse Control

BMI Body Mass Index CA Cocaine Anonymous

CBT Cognitive Behavioral Therapy
CDC Centers for Disease Control

CDTA Chemical Diversion and Trafficking Act

CEA-HOW Compulsive Eaters Anonymous—Honesty, Openminded, Willing

CNS Central Nervous System
CO Carbon Monoxide

COGA Collaborative Study on the Genetics of Alcoholism

COPD Chronic Obstructive Pulmonary Disease

CRAFT Community Reinforcement and Family Training CREB (Protein) cAMP Response Element-Binding (Protein)

CSA Controlled Substances Act
DARE Drug Abuse Resistance Education
DAWN Drug Abuse Warning Network

DCDCA Domestic Chemical Diversion and Control Act

DEA Drug Enforcement Administration

DET Diethyltryptamine
DHEA Dehydroepiandrosterone

DHEW Department of Health, Education, and Welfare DHHS Department of Health and Human Services

DMT Dimethyltryptamine

DOB 4-bromo-2,5-dimethoxyamphetamine DOM 4-methyl-2,5-dimethoxyamphetamine

DSM Diagnostic and Statistical Manual of Mental Disorders, 4th Edition

DTs Delirium Tremens

DUI Driving Under the Influence

DWI Driving While Intoxicated (also: Driving While Impaired)

DXM Dextromethorphan

EPA Environmental Protection Agency
ETS Environmental Tobacco Smoke

FAE Fetal Alcohol Effects
FAS Fetal Alcohol Syndrome

FASD Fetal Alcohol Spectrum Disorders
FBN Federal Bureau of Narcotics
FDA Food and Drug Administration
FTC Federal Trade Commission
GA Gamblers Anonymous
GABA Gamma-Aminobutyric Acid
GBL Gamma-Butyrolactone

GED General Educational Development
GERD Gastroesophageal Reflux Disease
GHB Gamma Hydroxybutyric Acid
HGH Human Growth Hormone

HHS Department of Health and Human Services (also DHHS)

HPPD Hallucinogen Persisting Perception Disorder

ICD Impulse Control Disorder

ICDInternational Classification of DiseasesLAAMLevo-Alpha-Acetyl-MethadolLSDLysergic Acid DiethylamideMADDMothers Against Drunk DrivingMCAMethamphetamine Control ActMDA3,4-Methylenedioxyamphetamine

MDEA 3,4-methylenedioxyethylamphetamine

Major Depressive Episode

**MDE** 

MDMA 3,4-methylenedioxymethamphetamine

MDS Mesolimbic Dopamine System
MET Motivational Enhancement Therapy

MM Moderation Management
MTF Monitoring the Future
NA Nucleus Accumbens

NACOA National Association for Children of Alcoholics

NARA Narcotic Addiction Rehabilitation Act

NCAAD National Council on Alcoholism and Drug Dependence
NCADI National Clearinghouse for Alcohol and Drug Information
NCEA National Committee for Education on Alcoholism (now NCADD)

NCI National Cancer Institute

NHTSA National Highway Traffic Safety Administration
NIAAA National Institute on Alcohol Abuse and Alcoholism

NIDA National Institute on Drug Abuse
NIH National Institutes of Health
NIMH National Institute of Mental Health

NLAES National Longitudinal Alcohol Epidemiologic Survey

NMDA N-Methyl-D-Aspartate

NRIs Norepinephrine Reuptake Inhibitors NRT Nicotine Replacement Therapy

NSDUH National Survey on Drug Use and Health

NIDCR National Institute of Dental and Craniofacial Research

OCD Obsessive-Compulsive Disorder
ONDCP Office of National Drug Control Policy

OTC Over-the-Counter PCP Phencyclidine

PMA Para-methoxyamphetamine
PMMA Para-methoxymethamphetamine
PREP Potentially Reduced Exposure Product

PTSD Posttraumatic Stress Disorder

RR Rational Recovery

SADD Students Against Destructive Decisions

(formerly, Students Against Driving Drunk)

SAMHSA Substance Abuse and Mental Health Services Administration

SCA Sexual Compulsives Anonymous SIDS Sudden Infant Death Syndrome

SMART Self Management and Recovery Training

SNP Single Nucleotide Polymorphism

SOS Secular Organizations for Sobriety (also: Save Our Selves)

SPD Serious Psychological Distress SRIs Serotonin Reuptake Inhibitors

SSRIs Selective Serotonin Reuptake Inhibitors

TC Therapeutic Community
THC Delta-9-tetrahydrocannabinol
THIQ (also: TIQ) Tetrahydroisoquinoline
TMJ Temporomandibular Joint

# Appendix E

TSNA Tobacco-Specific Nitrosamine VTA Ventral Tegmental Area

WCTU Women's Christian Temperance Union

WFS Women For Sobriety
WHO World Health Organization

XTC Ecstasy

# APPENDIX F

# Examples of Research-Based Drug Abuse Prevention Programs

Preventing drug use among adolescents is the key to preventing addiction because compelling evidence shows that if individuals can avoid any drug use until they are 25, there is very little chance they will later become addicted, no matter what their drug exposure may be. This makes adequate prevention programs essential. To this end, the National Institute on Drug Abuse (NIDA) has prepared a list of examples of research-based programs that feature a variety of prevention strategies proven to be effective. Each program, shown below, was developed as part of a research study demonstrating that, over time, youth who participated in the programs had better outcomes than those who did not.

For more information on program materials and references, consult *Preventing Drug Use among Children and Adolescents: A Research-Based Guide for Parents, Educators, and Community Leaders*, 2nd edition, at http://www.drugabuse.gov/prevention/prevopen.html

## Adolescent Transitions Program (ATP)

ATP is a school-based program that uses a tiered approach to provide prevention services to students in middle and junior high school and their parents. The interventions establish a Family Resource Center, offer family assessment and support, and provide direct professional help to the family.

Thomas J. Dishion, Ph.D. University of Oregon Child and Family Center Eugene, OR 97401-3408

Phone: 541-346-4805 E-mail: tomd@uoregon.edu

Web site: http://cfc.uoregon.edu/atp.htm

## Adolescents Training and Learning to Avoid Steroids (ATLAS)

ATLAS is a selective program for male high school athletes that is designed to reduce risk factors for use of anabolic steroids and other drugs while providing healthy nutrition and strength-training alternatives to illegal use of athletic-enhancing substances. Coaches and peer teammates are part of the program. Parents are involved through homework and a take-home guide on sports nutrition.

Linn Goldberg, M.D., FACSM
Division of Health Promotion and Sports Medicine
Oregon Health & Science University
Portland, OR 97201-3098

Phone: 503-494-8051 E-mail: goldberl@ohsu.edu

Web site: http://www.ohsu.edu/hpsm/atlas.cfm

#### Caring School Community Program

This is a universal family-plus-school program to reduce risk and strengthen protective factors among elementary school children. The program focuses on strengthening student's sense of community, or connection, to school. Research has shown that this sense of community has been a key to reducing drug use, violence, and mental health problems, while promoting academic motivation and achievement.

Eric Schaps, Ph.D. Caring School Community Program Developmental Studies Center Oakland, CA 94606-5300 Phone: 510-533-0213

E-mail: Eric Schaps@devstu.org

Web site: http://www.devstu.org/csc/videos/index.shtml

#### Classroom-Centered (CC) and Family-School Partnership (FSP) Intervention

The CC and FSP interventions are universal first-grade interventions to reduce later onset of violence and aggressive behavior and to improve academic performance. Program strategies include classroom management and organizational strategies, reading and mathematics curricula, parent-teacher communication, and children's behavior management in the home.

Nicholas Ialongo, Ph.D. Department of Mental Health Johns Hopkins University Baltimore, MD 21205 Phone: 410-550-3441 E-mail: nialongo@jhsph.edu

#### **Coping Power**

Coping Power is a multicomponent child and parent preventive intervention directed at pre-adolescent children at high risk for aggressiveness and later drug abuse and delinquency. The Coping Power Child Component is a program for 5th and 5thgraders, usually in an

after-school setting. Training teaches children how to identify and cope with anxiety and anger; control impulses; and develop social, academic, and problem-solving skills. Parents are also provided training.

John E. Lochman, Ph.D. Department of Psychology University of Alabama Tuscaloosa, AL 35487 Phone: 205-348-7678

E-mail: jlochman@gp.as.ua.edu

#### Early Risers "Skills for Success" Risk Prevention Program

Early Risers is a selective, preventive intervention for elementary school children at heightened risk for early onset of serious conduct problems, including legal and illegal drug use. The program's focus is on improving academic ability, self-control, social skills, and parental involvement in the child's activities.

Gerald J. August, Ph.D. Division of Child and Adolescent Psychiatry University of Minnesota Medical School Minneapolis, MN 55454-1495

Phone: 612-273-9711

Email: augus001@tc.umn.edu

#### Fast Track Prevention Trial for Conduct Problems

Fast Track is a preventive intervention for young children at high risk for long-term antisocial behavior. The intervention includes a universal classroom program (adapted from the PATHS curriculum) for high-risk children selected in kindergarten. The selective intervention reaches parents and children at higher risk for conduct problems.

Karen L. Bierman, Ph.D. Conduct Problems Prevention Research Group Pennsylvania State University University Park, PA 16802-6504 Phone: 814-865-3879

E-mail: prevention@psu.edu

#### Focus on Families (FOF)

FOF, a selective program for parents receiving methadone treatment and their children, seeks to reduce parents' use of illegal drugs and teaches family management skills to reduce their children's risk for future drug abuse. The promise of the FOF program—particularly for very high-risk families—is evident in the early reduction in family-related risk factors with an overall trend toward positive program effects on child outcomes.

Richard F. Catalano, Ph.D. Social Development Research Group University of Washington Seattle, WA 98115

Phone: 206-543-6382

E-mail: catalano@u.washington.edu

Web site: http://www.channing-bete.com/prevention-programs/guiding-good-choices

#### **Guiding Good Choices (GGC)**

This curriculum was designed to educate parents on how to reduce risk factors and strengthen bonding in their families. In five two-hour sessions, parents are taught skills on family involvement and interaction; setting clear expectations, monitoring behavior, and maintaining discipline; and other family management and bonding approaches.

J. David Hawkins, Ph.D. Social Development Research Group University of Washington Seattle, WA 98115 Phone: 206-543-7655

E-mail: jdh@u.washington.edu

# Life Skills Training (LST) Program

LST is a universal program for middle school students designed to address a wide range of risk and protective factors by teaching general personal and social skills along with drug resistance skills and education. An elementary school version was recently developed and the LST booster program for high school students helps to retain the gains of the middle school program.

Gilbert Botvin, Ph.D.
Institute for Prevention Research
Weill Medical College of Cornell University
New York, NY 10021
Phone: 212-746-1270
E-mail: gjbotvin@med.cornell.edu

Web site: http://www.lifeskillstraining.com

#### Lions-Quest Skills for Adolescence (SFA)

SFA is a commercially available, universal, life skills education program for middle school students in use in schools nationwide. The focus is on teaching skills for building self-esteem and personal responsibility, communication, decision-making, resisting social influences and asserting rights, and increasing drug use knowledge and consequences.

Marvin Eisen, Ph.D. Population Studies Center The Urban Institute Washington, DC 20037 Phone: 202-261-5858

E-mail: meisen@ui.urban.org

Web site: http://www.lions-quest.org

#### **Project ALERT**

Project ALERT is a 2-year, universal program for middle school students that is designed to reduce the onset and regular use of drugs among youth. It focuses on preventing the use of alcohol, tobacco, marijuana, and inhalants. Project ALERT Plus, an enhanced version, has added a high school component, which is being tested in 45 rural communities.

Phyllis L. Ellickson, Ph.D.

Director, Center for Research on Maternal, Child and Adolescent Health

The RAND Corporation Santa Monica, CA 90407-2138

Phone: 310-393-0411

E-mail: Phyllis\_ellickson@rand.org

Web site: http://rand.org

#### **Project STAR**

Project STAR is a comprehensive drug abuse prevention community program to be used by schools, parents, community organizations, the media, and health policymakers. The middle school portion focuses on social influence and is included in classroom instruction by trained teachers over a 2-year timetable. The parent program helps parents work with children on homework, learn family communication skills, and get involved in community action.

Karen Bernstein, M.P.H. University of Southern California Institute for Prevention Research Alhambra, CA 91803

Phone: 626-457-6687 E-mail: Karenber@usc.edu

# Project Towards No Drug Abuse (Project TND)

This indicated prevention intervention targets high school age youth who attend alternative or traditional high schools. The goal is to prevent the transition from drug use to drug abuse by focusing on developmental issues faced by older teens.

Steve Sussman, Ph.D., FAAHB Institute for Health Promotion and Disease Prevention Research University of Southern California Alhambra, CA 91803

Phone: 626-457-6635 E-mail: ssussma@hsc.usc.edu

#### Promoting Alternative Thinking Strategies (PATHS)

PATHS is a comprehensive program for promoting emotional health and social skills. The program also focuses on reducing aggression and behavior problems in elementary school children while enhancing the educational process in the classroom.

Mark T. Greenberg, Ph.D. Prevention Research Center Pennsylvania State University University Park, PA 16802-6504

Phone: 814-863-0112 E-mail: mxg47@psu.edu

Web site: http://www.prevention.psu.edu

#### Reconnecting Youth Prevention Research Program (RY)

RY is a school-based prevention program for high school students with poor school achievement and potential for dropping out. The program goals are to increase school performance, reduce drug use, and learn skills to manage mood and emotions.

Jerald R. Herting, Ph.D.

Psychosocial and Community Health University of Washington School of Nursing

Seattle, WA 98115

Phone: 206-543-3810 or 206-616-6478 E-mail: herting@u.washington.edu

Web site: http://www.son.washington.edu/departments/pch/ry

#### Skills, Opportunity, and Recognition (SOAR)

This universal school-based intervention for grades 1 through 6 seeks to reduce child-hood risks for delinquency and drug abuse by enhancing protective factors. The multi-component intervention combines training for teachers, parents, and children during the elementary grades to promote children's bonding to school, positive school behavior, and academic achievement.

J. David Hawkins, Ph.D. Social Development Research Group University of Washington Seattle, WA 98115 Phone: 206-543-7655

E-mail: jdh@u.washington.edu

Web site: http://www.channing-bete.com/prevention-programs/soar

#### Strengthening Families Program (SFP)

SFP, a universal and selective multicomponent, family-focused prevention program, provides support for families with 6- to 11-year-olds. The program, which began as an effort to help drug-abusing parents improve their parenting skills and reduce their children's risk for subsequent problems, has shown success in elementary schools and communities.

Karol Kumpfer, Ph.D. University of Utah Department of Health Promotion Salt Lake City, UT 84112-0920 Phone: 801-581-7718

E-mail: karol.kumpfer@health.utah.edu

Web site: http://www.strengtheningfamiliesprogram.org

### The Strengthening Families Program: For Parents and Youth 10–14 (SFP 10–14)

This program offers 7 sessions, each attended by youth and their parents, and is conducted through partnerships that include state university researchers, cooperative extension staff, local schools, and other community organizations.

Virginia Molgaard, Ph.D. Prevention Program Development Institute for Social and Behavioral Research Iowa State University Ames, IA 50010-8296

Phone: 515-294-8762

E-mail: vmolgaar@iastate.edu

Web site: http://www.extension.iastate.edu/sfp



### Appendix G

### Resources for Further Information

#### **Publications**

- Amen, Daniel. Change Your Brain, Change Your Life: The Breakthrough Program for Conquering Anxiety, Depression, Obsessiveness, Anger, and Impulsiveness. New York: Three Rivers Press, 1998.
- Bayer, Linda. Out of Control: Gambling and Other Impulse-Control Disorders. New York: Chelsea House, 2000.
- Berman, L., and Siegel, M-E. *Behind the 8-Ball: A Guide for Families of Gamblers*. New York: Parkside Publishing, 1992.
- Blum, Kenneth. Alcohol and the Addictive Brain. New York: The Free Press, 1991.
- Brick, J., ed. *Handbook of the Medical Consequences of Alcohol and Drug Abuse*, 2nd Edition. New York: Haworth Medical Press, 2008.
- Carnes, Patrick. Facing the Shadow: Starting Sexual and Relationship Recovery. Carefree, AZ: Gentle Path Press, 2005.
- DesMaisons, Kathleen. *The Sugar Addict's Total Recovery Program*. New York: Ballantine, 2000.
- Graham, Allan, Schultz, T., Mayo-Smith, M., Ries, R., and Wilford, B., eds. *Principles of Addiction Medicine*, 3rd Edition. Chevy Chase, MD: American Society of Addiction Medicine, 2003.
- Grant, Jon. Impulse Control Disorders: A Clinician's Guide to Understanding and Treating Behavioral Addictions. New York: Norton, 2008.
- Greenfield, David. Virtual Addiction: Help for Netheads, Cyberfreaks, and Those Who Love Them. Oakland, CA: New Harbinger, 1999.
- Lee, Bill. Born to Lose: Memoirs of a Compulsive Gambler. Center City, MN: Hazelden Foundation, 2005.
- Meyers, Robert J. and Wolfe, Brenda L. *Get Your Loved One Sober: Alternatives to Nagging, Pleading, and Threatening.* Center City, MN: Hazelden Foundation, 2003.

Schuckit, Marc. Educating Yourself about Alcohol and Drugs: A People's Primer. New York: Plenum Press, 1998.

Wesson, Carolyn. Women Who Shop Too Much: Overcoming the Urge to Splurge. New York: St. Martin's Press, 1991.

#### Organizations and Programs of Interest

Users navigating any of the following Web sites will find a wealth of information about the causes, prevention, and treatment of various types of addiction as well as guidelines on how and where to get help. The National Cancer Institute's Web site at www.cancer.gov, for example, links readers to a QUIT-NOW program for smoking cessation and sponsors another program at the Web site <a href="http://www.smokefree.gov">http://www.smokefree.gov</a> that guides smokers to various local, state, and federal resources. Whether they are investigating their own addiction or that of loved ones, conducting academic research, or satisfying their interest in the pharmacology or effects of different drugs, users will find that these fertile sites will link them to a valuable array of resources.

#### Addiction Resource Guide—http://www.addictionresourceguide.com

The Guide is an Internet service sponsored by Cortland Medical, an outpatient addiction treatment center, designed to help professionals and consumers find resources for dealing with addiction issues. The Web site lists important characteristics and qualities of various treatment programs.

#### Addiction Science Research and Education Center (ASREC), University of Texas—http://www.utexas.edu/research/asrec

ASREC is a group of scientists dedicated to communicating the latest scientific findings about addiction to the general public in easily understood terms.

#### Agency for Healthcare Research and Quality (AHRQ)—http://www.ahrq.gov

The AHRQ issues quit-smoking guidelines and other materials for physicians, health-care professionals, and the general public. Printed copies of the organization's materials are available.

### American Academy of Child and Adolescent Psychiatry (AACAP)—http://www.aacap.org

Established in 1953, the AACAP is a membership of psychiatrists and physicians who research, evaluate, diagnose, and treat psychiatric disorders in adolescents. Their goal is to promote an understanding of mental illnesses and remove the stigma associated with them, advance efforts in the prevention of mental illnesses, and assure proper treatment and access to services for children and adolescents.

#### American Cancer Society (ACS)—http://www.cancer.org

The ACS offers materials on quitting smoking and other smoking- and tobacco-related topics. It also sponsors a quit-smoking clinic called FreshStart that is available in most of the United States.

#### American Lung Association (ALA)—http://www.lungusa.org

An organization dedicated to fighting smoking-related diseases, the ALA provides information about local quit-smoking programs as well as its Freedom From Smoking clinics for individuals and organizations.

#### American Psychiatric Association (APA)—http://www.psych.org

With more than 38,000 members in the United States, Canada, and worldwide, the APA offers support and education to fellow psychiatrists and serves as an advocate at the local and national level to educate policy makers, the media, and the public about mental illness. The APA also produces the *Diagnostic and Statistical Manual of Mental Disorders*.

#### American Psychological Association (APA)—http://www.apa.org

With the mission of promoting health, education, and human welfare, the APA seeks to promote research in psychology, help establish and maintain the highest standard of professional ethics, and disperse psychological knowledge.

#### American Society of Addiction Medicine (ASAM)—http://www.asam.org

An organization dedicated to establishing addiction medicine as a primary specialty, ASAM focuses on educating physicians in treating addiction, increasing public access to quality addiction treatment, and supporting research.

# Association for Behavioral and Cognitive Therapies (ABCT)—http://www.aabt.org

The ABCT is a nonprofit international organization of psychologists, psychiatrists, and others committed to the investigation and application of behavioral, cognitive, and other evidence-based principles to assessment, prevention, and treatment of addiction.

#### Association of Recovery Schools (ARS)—http://www.recoveryschools.org

The ARS works to promote secondary and postsecondary programs for students and families committed to a recovery program integrating treatment with education.

#### Center for Internet Behavior—http://www.virtual-addiction.com

The Center for Internet Behavior is devoted to providing therapeutic services and information to help prevent the negative behaviors that result from Internet abuse and addiction. Through consulting, training, and research services to the business community, schools and universities, mental health providers, and families, the Center's goal is to help people suffering from Internet and other behavioral addictions, such as pathological gambling, live fuller and healthier lives.

#### Center for Substance Abuse Prevention (CSAP), Substance Abuse and Mental Health Services Administration—http://www.prevention.sambsa.gov

Providing national leadership in the federal government's effort to prevent alcohol, tobacco, and other drug problems, CSAP promotes a structured, community-based approach to substance abuse prevention through the Strategic Prevention Framework (SPF), which offers information and tools that states and communities can use to build an effective prevention infrastructure.

### Center for Substance Abuse Treatment (CSAT), Substance Abuse and Mental Health Services Administration—http://csat.sambsa.gov

CSAT promotes the quality and availability of community-based substance abuse treatment services for individuals and families. It works with states and community-based groups to improve and expand existing substance abuse treatment services under the Substance Abuse Prevention and Treatment Block Grant Program. It also provides printed materials on alcohol and drugs, helps locate treatment facilities for callers, and makes referrals. The Buprenorphine Information Center at the Web site <a href="http://www.buprenorphine.samhsa.gov">http://www.buprenorphine.samhsa.gov</a>, provides information to physicians, counselors, and patients about buprenorphine.

#### Center of Alcohol Studies at Rutgers University (CAS) http://alcoholstudies.rutgers.edu

The CCAS is a multidisciplinary institute dedicated to the dissemination of information on the use of psychoactive substances, primarily alcohol. Its research is conducted by scientists drawn chiefly from the biological sciences, psychology, and sociology.

#### Centers for Disease Control and Prevention (CDC) http://www.cdc.gov

The CDC distributes pamphlets, posters, scientific reports, and public service announcements about smoking and maintains a bibliographic database of smoking- and health-related materials. The CDC's Smoking and Tobacco Use web page is the home page of the CDC's Office on Smoking and Health. This Web site offers links to information about the prevention of tobacco use by youth, smoking cessation, and tobacco-related statistics.

#### Collaborative Studies on the Genetics of Alcoholism (COGA) http://www.niaaa.nih.gov/ResearchInformation/ExtramuralResearch/ SharedResources/projcoga.htm

The National Institute on Alcohol Abuse and Alcoholism has funded COGA to identify the specific genes underlying a vulnerability to alcoholism. Investigators have assembled over 300 extended families strongly affected by alcoholism, collected their extensive genetic data, and created a repository of their DNA for further research.

#### Common Sense for Drug Policy (CSDP)—http://www.csdp.org

A nonprofit organization, CSDP is dedicated to reforming drug policy and expanding harm reduction programs such as syringe exchanges and increased availability of methadone and buprenorphine treatment. The organization favors regulating marijuana the same way as alcohol and decriminalizing hard drugs. It also advocates better federal guidelines for pain management so that physicians need not fear undue legal consequences for prescribing opiates or other drugs to ease their patients' discomfort.

#### Community Anti-Drug Coalitions of America (CADCA) http://www.cadca.org

By supporting members with training and technical assistance, public policy advocacy, media strategies, and marketing programs, CADCA seeks to strengthen the ability of community coalitions to create and maintain drug-free communities.

#### Community Epidemiology Work Group (CEWG) http://www.drugabuse.gov/about/organization/cewg/pubs.html

CEWG is a National Institute on Drug Abuse-sponsored network of researchers from 21 major U.S. metropolitan areas and selected foreign countries who meet semiannually to discuss the current epidemiology of drug abuse.

# Compulsive and Impulsive Disorders Program, Mt. Sinai School of Medicine—http://www.mountsinai.org

The Compulsive and Impulsive Disorders Program is a comprehensive program dedicated to research in obsessive-compulsive and impulse control disorders. Aimed at developing more effective treatments to improve the quality of life of those suffering from the disorders, research studies are conducted by an experienced staff that includes psychiatrists, psychologists, and research assistants.

#### Drug Abuse Resistance Education (DARE)—http://www.dare.com

DARE, founded in 1983 in Los Angeles, is a police officer-led series of classroom lessons that teaches children from kindergarten through 12th grade how to resist peer pressure and live productive drug- and violence-free lives. It has proven so successful that it is now being implemented in 75 percent of the nation's school districts and in more than 43 countries around the world.

#### Drug Abuse Warning Network (DAWN)—http://dawninfo.samhsa.gov

DAWN is a service of the Substance Abuse and Mental Health Services Administration, a public health surveillance system that monitors drug-related hospital emergency department visits and drug-related deaths to track the impact of drug use, misuse, and abuse in the United States.

### Drug Enforcement Administration (DEA), U.S. Department of Justice—http://www.usdoj.gov/dea/index.htm

The mission of the DEA is to enforce the controlled substances laws and regulations of the United States. It brings to the criminal and civil justice system those organizations and their principal members involved in the growing, manufacture, or distribution of controlled substances, and recommends and supports programs aimed at reducing the availability of illicit controlled substances on domestic and international markets.

#### Drug Strategies, Inc.—http://www.drugstrategies.org

Created in 1993 with support from major foundations, Drug Strategies is a nonprofit research institute whose mission is to identify and promote more effective approaches to

substance abuse issues and to increase public awareness of current research on what works and what does not. Drug Strategies projects assess education, prevention, and treatment initiatives across the country and reviews federal, state, and local drug policies and programs. Drug Strategies also has developed a unique, interactive Web site designed to provide young people with accurate, anonymous information about drugs.

#### Faces and Voices of Recovery—http://www.facesandvoicesofrecovery.org

This advocacy group, comprised of individuals and families in recovery as well as support groups throughout the community and the private sector, promotes addictions recovery.

### Food and Drug Administration Consumer Health Information (FDA)—http://www.fda.gov/consumer

The FDA provides information through this site regarding FDA-regulated products and programs such as food, biological products, human or animal drugs, and medical devices.

#### Impulse Control Disorders Clinic, University of Minnesota http://www.umphysicians.umn.edu/clinics\_objectname\_Psychiatry%20 Clinic.html

The Web site for this clinic located at the University of Minnesota offers a variety of information on impulse control and obsessive-compulsive disorders. The clinicians are conducting research to find pharmacological means of dampening the urges that affect behavior and are working to devise improved treatments for patients.

#### Join Together Online—http://www.jointogether.org

Join Together supports community-based efforts to advance effective alcohol and drug policy, prevention, and treatment. It leads initiatives to help communities respond to the harms caused by excessive alcohol and drug use and provides free Internet services supporting their efforts.

#### Just Think Twice—http://www.justthinktwice.com

Sponsored by the Drug Enforcement Administration, this Web site provides young people with straightforward facts about the health, social, and legal consequences of drug use and trafficking, including international issues. It contains information on various drugs, and links are provided to guide teens to additional materials.

#### Latino Behavioral Health Institute (LBHI)—http://www.lbhi.org

LBHI is dedicated to eliminating discrimination against persons in need of behavioral health services, human services, or health care. Its activities are intended for consumers, family members, professional care providers, administrators, educators, researchers, and trainers.

#### Mental Health America (MHA)—http://www.nmha.org

Formerly known as the National Mental Health Association, MHA has more than 320 affiliates nationwide dedicated to helping all people live mentally healthier lives.

#### Mothers Against Drunk Driving (MADD)—http://www.madd.org

Established to prevent drunk driving, MADD supports the victims of drunk drivers. The organization is comprised of volunteers committed to advocacy and education.

### National Asian Pacific American Families Against Substance Abuse (NAPAFASA)—http://www.napafasa.org

NAPAFASA is a private, nonprofit membership organization dedicated to addressing alcohol, tobacco, and other drug issues of Asian-American and Pacific Islander populations. Founded in 1988, NAPAFASA involves service providers, families, and youth in efforts to reach target communities to promote health and social justice and to reduce substance abuse and related problems.

### National Association for Children of Alcoholics (NACoA)—http://www.nacoa.org

To help break the generational cycles that characterize alcoholism, NACoA is committed to helping people who are currently or were formerly growing up in an environment where alcoholism exists.

#### National Association of Addiction Treatment Providers (NAATP) http://www.naatp.org

By providing accurate information about treatment resources and working with individuals and organizations to advocate for increased accessibility to effective treatment, NAATP promotes the delivery of ethical, research-based treatment for alcoholism and other drug addictions.

#### National Cancer Institute (NCI)—http://www.cancer.gov

The NCI's Smoking Quitline offers a wide range of services, including individualized counseling, printed information, referrals to other sources, and recorded messages about nicotine products, including smokeless tobacco.

### National Center on Addiction and Substance Abuse (CASA) at Columbia University—http://www.casacolumbia.org

Led by former U.S. Secretary of Health, Education, and Welfare Joseph Califano, CASA is a think tank dedicated to educating the American public about the economic and social costs of substance abuse and to reduce the stigma associated with addiction.

# National Center for Chronic Disease Prevention and Health Promotion (NCCDPHP), Office on Smoking and Health, Centers for Disease Control and Prevention—http://www.cdc.gov/nccdphp

CDC's Office on Smoking and Health works to prevent and control chronic diseases associated with smoking. The NCCDPHP conducts studies to better understand the causes of

these diseases, supports programs to promote healthy behaviors, and monitors the health of the nation through surveys. Critical to the success of these efforts are partnerships with state health and education agencies, voluntary associations, private organizations, and other federal agencies.

### National Clearinghouse for Alcohol and Drug Information (NCADI)— http://ncadi.samhsa.gov

An agency of the U.S. Department of Health and Human Services, this is a one-stop resource for the most current and comprehensive information on substance abuse prevention and treatment. NCADI disseminates free and low-cost materials such as studies and surveys, fact sheets, brochures, pamphlets, monographs, posters, books, videos, and other published information. Other services include customized subject searches, access to the Prevention Materials Database and the Treatment Resources Database, dissemination of federal grant announcements for alcohol, tobacco, and drug contract funding opportunities, and referrals to appropriate substance abuse prevention and treatment organizations. English- and Spanish-speaking information specialists are available 24 hours a day, 7 days a week.

# National Council on Alcoholism and Drug Dependence (NCADD)—http://www.ncadd.org

A voluntary organization devoted to educating the public and professionals about alcohol and drug addiction, NCADD's 24-hour hotline offers a variety of information. Callers may also be connected to their local NCADD affiliate for referrals to treatment services in their area.

#### National Criminal Justice Reference Service (NCJRS)—http://www.ncjrs.org

Funded by the U.S. Department of Justice and the Office of National Drug Control Policy, this service offers justice and substance abuse information and resources to anyone interested in crime, victim assistance, and public safety, including policymakers, practitioners, researchers, educators, community leaders, and the general public. NCJRS answers questions and disseminates free and low-cost publications, reports, and other products, and provides access to the NCJRS database that contains thousands of publications, reports, articles, and audiovisual products.

#### National Families in Action (NFIA)—http://www.nationalfamilies.org

NFIA's mission is to help families and communities prevent drug use among children by promoting policies based on science.

#### National Institute of Mental Health (NIMH)—http://www.nimh.nih.gov

The NIMH is focused on the understanding, treatment, and prevention of mental disorders and the promotion of mental health. It supports innovative science designed to transform the diagnosis, treatment, and prevention of mental disorders and to find cures. Among its priorities are supporting the integrative science of brain and behavior, defining genetic and environmental risks, and developing better diagnostic tests and treatments.

### National Institute on Alcohol Abuse and Alcoholism (NIAAA)—http://www.niaaa.nih.gov

Providing leadership in the national effort to reduce alcohol-related problems, the NIAAA offers extensive resources covering a wide range of alcohol-related topics including causes, prevention, and treatment of alcoholism. It disseminates information to the public, researchers, and health professionals.

#### National Institute on Drug Abuse (NIDA)—http://www.drugabuse.gov

The mission of the NIDA is to bring the power of science to bear on drug abuse and addiction. It offers a rich collection of information resources on drug abuse and treatment for many audiences, including youth, parents, and educators, and provides information on all aspects of drug abuse, particularly the effects of drugs on the brain and body, prevention of drug use among children and adolescents, the latest research on treatment for addiction, and statistics on the extent of drug abuse in the United States.

#### National Institutes of Health (NIH)—http://www.nih.gov

Part of the U.S. Department of Health and Human Services, the NIH provides leadership and financial support to researchers in every state and throughout the world. Composed of 27 institutes and centers, it is the primary federal agency for conducting and supporting medical research to help prevent, detect, diagnose, and treat diseases and disabilities.

#### National Library of Medicine (NLM)—http://www.nlm.nih.gov

Located on the campus of the National Institutes of Health in Bethesda, MD, the NLM is the world's largest medical library. It collects materials in all areas of biomedicine and health care, as well as works on biomedical aspects of technology, the humanities, and the physical, life, and social sciences. Its collection may be consulted in the reading room or requested on interlibrary loan, and is a national resource for all U.S. health science libraries.

#### National Network of Tobacco Cessation Quitlines http://cancercontrol.cancer.gov/TCRB/national\_quitlines.html

The National Network of Tobacco Cessation Quitlines is a state/federal partnership that provides tobacco users in every state with access to the tools and resources they need to quit smoking, ensuring the highest level of assistance to tobacco users who want to quit. The toll-free number 1-800 QUIT NOW (1-800-784-8669) serves as a single point of access to state-based quitlines.

#### National Organization for the Reform of Marijuana Laws (NORML) http://norml.org

NORML's mission is to move public opinion sufficiently to achieve the repeal of marijuana prohibition so that the responsible use of *Cannabis* by adults is no longer subject to penalty.

### National Prevention Information Network, Centers for Disease Control and Prevention (NPIN)—http://www.cdcnpin.org

This network is a U.S. reference, referral, and distribution service for information about HIV/AIDS, sexually transmitted diseases (STDs), and tuberculosis. NPIN produces, collects, catalogs, processes, stocks, and disseminates materials and information about HIV/AIDS, STDs, and TB to organizations and people working in these fields in international, national, state, and local settings.

#### Office of National Drug Control Policy (ONDCP) http://www.whitehousedrugpolicy.gov

A component of the Executive Office of the President, the ONDCP establishes policies, priorities, and objectives for the nation's drug control program. Its goals are to reduce illicit drug use, manufacturing, trafficking, drug-related crime and violence, and drug-related health consequences. The Director of ONDCP is the drug "czar" heading up the War on Drugs; he or she establishes guidelines for cooperation among federal, state, and local entities.

#### Office of the Surgeon General—http://www.surgeongeneral.gov

The Surgeon General serves as the United States chief health educator by providing the best scientific information available on how to improve health and reduce the risk of illness and injury. As part of its mission, this office provides information about treating tobacco use and dependence.

#### Partnership for a Drug-Free America—http://www.drugfree.org

A nonprofit organization uniting communications professionals, renowned scientists, and parents, Partnership for a Drug-Free America is best known for its national drug-education campaign to reduce illicit drug use in the United States. The Partnership helps parents and caregivers address drug and alcohol abuse with their children, and a major new program integrates the latest science and research with the most effective communication techniques to give parents the tools, resources, and support they need to help their children lead healthy lives.

#### Society for Prevention Research—http://www.preventionresearch.org

The Society for Prevention Research seeks to advance science-based prevention programs and policies through empirical research on the etiology, epidemiology, and the prevention of drug and alcohol abuse. The international membership of the organization includes scientists, practitioners, advocates, administrators, and policy makers.

#### Stanford Obsessive-Compulsive Disorders Program http://ocd.stanford.edu

Part of Stanford University's School of Medicine, the Obsessive-Compulsive Disorders Program was created to improve the diagnosis and treatment of obsessive-compulsive and related clinical problems in adults by advancing patient diagnosis, care, treatment, clinical research, and education.

#### Students Against Destructive Decisions (SADD)—http://www.sadd.org

Originally known as Students Against Driving Drunk, this organization is a peer leadership organization dedicated to preventing destructive decisions, particularly underage drinking, other drug use, impaired driving, teen violence, and teen depression and suicide. Its mission is to provide students with the best prevention and intervention tools possible to deal with these issues.

### Substance Abuse and Mental Health Services Administration (SAMHSA)—http://www.samhsa.gov

An agency of the U.S. Department of Health and Human Services, SAMHSA is focused on mental or substance use disorders. Through its three centers and supporting offices, SAMHSA funds and administers grant programs and contracts that support state and community efforts to expand and enhance prevention and early intervention programs and to improve the quality, availability, and range of substance abuse treatment, mental health, and recovery support services in local communities.

#### Treatment Research Institute—http://www.tresearch.org

The Treatment Research Institute is a nonprofit research and development organization dedicated to reducing the devastating effects of alcohol and other drug abuse on individuals, families, and communities by employing scientific methods and disseminating evidence-based information.

#### **Finding Treatment**

The following is a representative sampling of online resources that provide guidelines for finding appropriate addiction treatment, including support services. The inclusion of these resources does not imply endorsement of the sites or their services in any way. Anyone seeking treatment is strongly advised to get several recommendations or referrals rather than making a decision based on a single source. To guide people to reputable treatment centers, the Substance Abuse and Mental Health Services Administration includes a Locator service on its Web site that lists facilities which individual states license, certify, or otherwise approve. The National Drug and Alcohol Treatment Referral Routing Service also offers information at its toll-free telephone number 1-800-662-HELP (4357).

#### Addiction Resource Guide—http://addictionresourceguide.com

This online listing of licensed in-patient treatment facilities is organized by facility name, state, type of program (psychiatric, long-term residential) and special populations (age, gender).

#### Addiction Treatment Forum—http://atforum.com

This Web site focuses on the use of methadone in treating opioid addiction. It features a Methadone Clinical Locator by state. Facility name, address, phone, and fax are provided. It also includes reports on substance abuse and addiction research, regularly updated news reports, frequently asked questions, resources, and links to related Web sites.

#### Alcohol and Treatment Referrals—http://www.alcohol-drug-treatment.net

Through an online evaluation form, this Web site is designed to help people identify addiction problems and direct them to substance abuse programs. Referrals are based on a variety of individual factors such as geographic location, financial ability, past history with recovery programs, and more.

#### Recovery Connection—http://www.recoveryconnection.org

Recovery Connection is a private referral network nationally recognized for guiding people in need to reputable addiction treatment centers. It also serves as a complete addiction guide to information about drug addiction, alcohol abuse, dual diagnosis, and associated issues.

#### Sober Recovery—http://www.soberrecovery.com

This Web site lists addiction treatment resources around the world, whether inpatient residential, day treatment, outpatient, and 12-step traditional and alternative programs. The Web site also lists programs for troubled teens, wilderness camps, and schools for teenagers struggling with early addiction.

### Substance Abuse and Mental Health Services Administration (SAMHSA)—http://findtreatment.samhsa.gov

An agency of the U.S. Department of Health and Human Services, SAMHSA provides a resource for locating drug and alcohol abuse treatment programs—public and private facilities that are licensed, certified, or otherwise approved for inclusion by their state substance abuse agency, or treatment facilities administered by the Department of Veterans Affairs, the Indian Health Service, and the Department of Defense. SAMHSA is not a treatment referral agency and cannot make specific recommendations or endorsements regarding individual treatment facilities or types of treatment.

#### Treatment Coordination and Advocacy—http://treatmentcoordination.net

A specialized referral and placement service, this Web site includes assessments, national referrals, treatment recommendations, and more.

#### Support Groups

In addition to the 12-step support groups listed below, community mental health agencies can provide citizens with information about other support groups meeting in their area. Frequently, local newspapers carry listings of the times and dates of nearby meetings. Through a partnership with AOL Search, the Open Directory Project offers a comprehensive listing of support resources. It is a comprehensive human-edited directory of the World Wide Web that is constructed and maintained by a community of volunteer editors who cull through Web sites to find the best in each category and organize it for Internet users.

See the Web site <a href="http://www.dmoz.org/Health/Addictions/Substance\_Abuse/Support\_Groups">http://www.dmoz.org/Health/Addictions/Substance\_Abuse/Support\_Groups</a>. Further, a new online quit-smoking support group has recently been formed at the Web site <a href="http://www.becomeanex.org">http://www.becomeanex.org</a>.

- Adult Children of Alcoholics—http://www.adultchildren.org
- Al-Anon/Alateen—http://www.al-anon.alateen.org
- Alcoholics Anonymous—http://www.alcoholics-anonymous.org
- All Addictions Anonymous—http://www.alladdictionsanonymous.com
- Center for Online Addiction Recovery—http://www.netaddiction.com
- Cocaine Anonymous—http://www.ca.org
- Co-Anon—http://www.co-anon.org
- Co-Dependents Anonymous—http://www.codependents.org
- Compulsive Eaters Anonymous—http://www.ceahow.org
- Co-Sex and Love Addicts Anonymous—http://www.coslaa.org
- Criminals & Gangs Anonymous—http://www.angelfire.com/id/CGAnonymous
- Crystal Meth Anonymous—http://www.crystalmeth.org
- Debtors Anonymous—http://www.debtorsanonymous.org
- Dual Recovery Anonymous— http://www.draonline.org
- Eating Addictions Anonymous—http://www.eatingaddictionsanonymous.org
- Eating Disorders Anonymous—http://eatingdisordersanonymous.org
- Emotional Health Anonymous—http://www.flash.net/ sgveha
- Emotions Anonymous—http://www.emotionsanonymous.org
- Families Anonymous—http://www.familiesanonymous.org
- Food Addicts Anonymous—http://foodaddictsanonymous.org
- Gam-Anon—http://www.gam-anon.org
- Gamblers Anonymous—http://www.gamblersanonymous.org
- GreySheeters Anonymous—http://www.greysheet.org
- Internet Addiction Online Support Group—http://health.groups.yahoo.com/group/ Internet-addiction
- Marijuana Anonymous—http://www.marijuana-anonymous.org
- Moderation Management—http://www.moderation.org
- Nar-Anon—http://www.nar-anon.org
- Narcotics Anonymous—http://www.na.org
- Nicotine Anonymous—http://www.nicotine-anonymous.org
- Obsessive Compulsive Anonymous—http://members.aol.com/west24th
- On-Line Gamers Anonymous—http://www.olganon.org
- Overeaters Anonymous—http://www.oa.org
- Pills Anonymous—http://www.pillsanonymous.net
- Rageaholics Anonymous—http://www.rage-anon.org
- Rational Recovery—http://www.rational.org
- Recovering Couples Anonymous—http://www.recovering-couples.org
- S-Anon—http://www.sanon.org
- Secular Organizations for Sobriety—http://www.secularsobriety.org
- Self Management and Recovery Training—http://www.smartrecovery.org
- Sex Addicts Anonymous—http://www.sexaa.org
- Sex and Love Addicts Anonymous—http://www.slaa-sfeb.org
- Sexaholics Anonymous—http://www.sa.org
- Sexual Compulsives Anonymous—http://www.sca-recovery.org

- Sexual Recovery Anonymous—http://sexualrecovery.org
- Shoplifters Alternative—http://www.shopliftingprevention.org/SAredirect/?domain=shoplifters.org
- Shoplifters Anonymous—http://www.shopliftersanonymous.com
- Spenders Anonymous—http://www.spenders.org
- Women for Sobriety—http://www.womenforsobriety.org
- Workaholics Anonymous—http://www.workaholics-anonymous.org

### Bibliography

- Alcoholics Anonymous. *Alcoholics Anonymous (The Big Book)*, 3rd Edition. New York: Alcoholics Anonymous World Services, 1976.
- American Psychiatric Association. *Diagnostic and Statistical Manual of Mental Disorders*, 4th Edition, Text Revision. Washington, DC: American Psychiatric Association, 2000.
- Anatomica: The Complete Home Medical Reference, 2nd Edition. New South Wales, Australia: Global Book, 2001.
- Beers, Mark H., Porter, Robert, and Jones, Thomas, eds. *The Merck Manual*, 18th Edition. Whitehouse Station, NJ: Merck Research Laboratories, 2006.
- Borio, Gene. Tobacco BBS. April 2008. Retrieved from http://www.tobacco.org
- Brown, Stephanie, Lewis, Virginia, and Liotta, Andrew. *The Family Recovery Guide: A Map for Healthy Growth*. Oakland, CA: New Harbinger, 2000.
- Califano, Joseph A., Jr. *High Society: How Substance Abuse Ravages America and What to Do About It.* New York: Perseus Books, 2007.
- Carnes, Patrick. *Out of the Shadows: Understanding Sexual Addiction*, 3rd Edition. Center City, MN: Hazelden Educational Materials, 2001.
- Conyers, Beverly. *Addict in the Family: Stories of Loss, Hope, and Recovery.* Center City, MN: Hazelden Publishing and Educational Services, 2003.
- Davis, Caroline. Addiction and the Eating Disorders. *Psychiatric Times* February 2001. Retrieved from http://www.psychiatrictimes.com/p010259.html
- Delnevo, C. D., Foulds, Jonathan, and Hrywna, Mary. Trading Tobacco: Are Youths Choosing Cigars Over Cigarettes? *American Journal of Public Health* 2005: 95, 2123.
- Engs, Ruth C., ed. Controversies in the Addiction Field. Dubuque, IA: Kendall-Hunt, 1990.
- Erickson, Carlton K. *The Science of Addiction: From Neurobiology to Treatment*. New York: Norton, 2007.
- Ewing, J. A. Detecting Alcoholism: The CAGE Questionnaire. *Journal of the American Medical Association* 1984: 252, 1905–1907.
- Federal Trade Commission. October 2007. Retrieved from http://www.ftc.gov/opa/2007/04/cigaretterpt.shtm
- Fingarette, Herbert. *Heavy Drinking: The Myth of Alcoholism as a Disease*. London: University of California Press, 1988.
- Grant, Jon E., and Kim, S. W. Stop Me Because I Can't Stop Myself: Taking Control of Impulsive Behavior. New York: McGraw-Hill, 2003.

- Halpern, John H. Addiction Is a Disease. *Psychiatric Times* October 2002: 19(10), 54–55.
- Hanson, David J. *Alcohol Problems and Solutions*. August 2007. Retrieved from http://www.alcoholinformation.org.
- Hanson, Glen R. Substance Abuse Disorders: Diseases of the Mind. Online presentation, July 2007. The Utah Addiction Center Web site http://uuhsc.utah.edu/uac.
- Hoffman, John, and Froemke, Susan, eds. *Addiction: Why Can't They Just Stop?* New York: Rodale, 2007.
- Home Box Office (HBO). In partnership with the Robert Wood Johnson Foundation, the National Institute on Drug Abuse, and the National Institute on Alcohol Abuse and Alcoholism. *Addiction: Why Can't They Just Stop?* Documentary. March 2007.
- Hyman, S. E., and Malenka, R. C. Addiction and the Brain: The Neurobiology of Compulsion and Its Persistence. *Nature Reviews Neuroscience* 2001: 2(10), 695–703.
- Jellinek, E. M. The Disease Concept of Alcoholism. New Haven: Hillhouse Press, 1960.
- Johnson, Vernon E. I'll Quit Tomorrow. Revised Edition. New York: Harper-Collins, 1980.
- Johnston, L. D., O'Malley, Patrick, Bachman, Jerald, and Schulenberg, John. *Monitoring the Future. National Results on Adolescent Drug Use: Overview of Key Findings, 2006.* NIH Publication No. 07-6202, May 2007.
- Kalivas, P. W., and Volkow, Nora. The Neural Basis of Addiction: A Pathology of Motivation and Choice. *American Journal of Psychiatry* August 2005: 162(8), 1403–1413.
- Kaminer, Y., Bukstein, O., and Tarter, R. The Teen Addiction Severity Index: Rationale and Reliability. *The International Journal of the Addictions* 1991: 26, 219–226.
- Kauer, Julie A. Addictive Drugs and Stress Trigger a Common Change at VTA Synapses. *Neuron* February 2003: 37(4), 549–550.
- Ketcham, Katherine, and Asbury, William. Beyond the Influence: Understanding and Defeating Alcoholism. New York: Bantam Books, 2000.
- Ketcham, Katherine, and Pace, Nicholas A. *Teens Under the Influence: The Truth About Kids, Alcohol, and Other Drugs.* New York: Ballantine Books, 2003.
- Knapp, Caroline. Drinking: A Love Story. New York: The Dial Press, 1996.
- Lemanski, Michael. A History of Addiction and Recovery in the United States. Tucson, AZ: See Sharp Press, 2001.
- Lewis, D. C. A Disease Model of Addiction. In Miller, N. S., ed., *Principles of Addiction Medicine*. Chevy Chase, MD: American Society on Addiction Medicine, 1993.
- McGovern, George. Terry: My Daughter's Life-and-Death Struggle with Alcoholism. New York: Penguin Books, 1997.
- McLellan, A. T., Luborsky, L., O'Brien, C. P., and Woody, G. E. An Improved Diagnostic Evaluation Instrument for Substance Abuse Patients. The Addiction Severity Index. *Journal of Nervous and Mental Disorders* 1980: 168(1), 26–33.
- Milam, James and Ketcham, Katherine. *Under the Influence: A Guide to the Myths and Realities of Alcoholism*. New York: Bantam Books, 1983.
- Miller, Shannon C. Language and Addiction. *American Journal of Psychiatry*, 2006: 163, 2015.
- Mosby's Medical, Nursing, and Allied Health Dictionary, 4th Edition. St. Louis, MO: Mosby-Yearbook, 1994.
- Moyers, William Cope. *Broken: The Story of Addiction and Redemption*. New York: Penguin, 2006.
- National Institute on Drug Abuse. *The Science of Addiction: Drugs, Brains, and Behavior.* NIH Publication No. 07-5605, February 2007.

- Nestler, Eric J., and Malenka, Robert. The Addicted Brain. *Scientific American*, September 2007. Retrieved from http://www.sciam.com/article.cfm?chanID=sa006&colID=1& articleID=0001E632-978A-1019-978A83414B7F0101
- Neumark-Sztainer, Dianne, Eisenberg, Marla, Fulkerson, Jayne, Story, Mary, and Larson, Nicole. Family Meals and Disordered Eating in Adolescents. *Archives of Pediatrics and Adolescent Medicine* 2008: 162(1), 17–22.
- Nurnberger, John I., Jr., and Bierut, Laura Jean. Seeking the Connections: Alcoholism and Our Genes. *Scientific American* April 2007: 296(4), 46–53.
- Nutt, David. Development of a Rational Scale to Assess the Harm of Drugs of Potential Misuse. *Lancet* March 2007: 369, 1047–1053.
- Ozelli, Kristin Leutwyler. This Is Your Brain on Food. *Scientific American* September 2007: 297(3), 84–85.
- Pawlowski, Cheryl. Glued to the Tube. Naperville, IL: Sourcebooks, 2000.
- Peele, Stanton. Is Gambling an Addiction Like Drug and Alcohol Addiction? *Electronic Journal of Gambling Issues* February 2001. Retrieved from http://www.camh.net/egambling/issue3/feature/index.html
- Peele, Stanton. 7 Tools to Beat Addiction. New York: Three Rivers Press, 2004.
- Potenza, Marc N. Should Addictive Disorders Include Non-Substance-Related Conditions? *Addiction* 2006: 101(s1), 142–151.
- Powter, Susan. Sober . . . And Staying That Way. New York: Simon & Schuster, 1997.
- Quertemont, Etienne, and Didone, Vincent. Role of Acetaldehyde in Mediating the Pharmacological and Behavioral Effects of Alcohol. *Alcohol Research & Health* 2006: 29(4), 258–265.
- Roffman, R. A., and Stephens, Robert, eds. *Cannabis Dependence: Its Nature, Consequences, and Treatment.* New York: Cambridge University Press, 2006.
- Schaler, Jeffrey A. Addiction Is a Choice. *Psychiatric Times* October 2002: 19(10), 54, 62. Selzer, M. L. The Michigan Alcoholism Screening Test: The Quest for a New Diagnostic Instrument. *American Journal of Psychiatry* 1971: 127, 1653–1658.
- Sheff, David. Beautiful Boy: A Father's Journey Through His Son's Addiction. Boston: Houghton Mifflin, 2008.
- Sheff, Nicholas. Tweak: Growing Up on Amphetamines. New York: Atheneum Books, 2007.
- Tracy, S., and Acker, Caroline Jean, eds. *Altering American Consciousness: The History of Alcohol and Drug Use in the United States, 1800–2000.* Amherst, MA and Boston: University of Massachusetts Press, 2004.
- Trimpey, J. Rational Recovery: The New Cure for Substance Addiction. New York: Pocket Books, 1996.
- U.S. Department of Health and Human Services. *Nicotine Addiction: A Report of the Surgeon General.* Centers for Disease Control and Prevention, Public Health Service, Center for Health Promotion and Education, Office on Smoking and Health, 1988.
- U.S. Department of Health and Human Services. *Targeting Tobacco Use: The Nation's Leading Cause of Death.* Centers for Disease Control and Prevention, 2003.
- U.S. Department of Health and Human Services. The Health Consequences of Smoking: A Report of the Surgeon General. Centers for Disease Control and Prevention, National Center for Chronic Disease Prevention and Health Promotion, Office on Smoking and Health, 2004.
- U.S. Department of Health and Human Services. *Morbidity and Mortality Weekly Report:* Surveillance Summaries. Centers for Disease Control and Prevention, Youth Risk Behavior Surveillance. United States, 2005.

- U.S. Department of Health and Human Services. *The Health Consequences of Involuntary Exposure to Tobacco Smoke: A Report of the Surgeon General.* Centers for Disease Control and Prevention, National Center for Chronic Disease Prevention and Health Promotion, Office on Smoking and Health, 2006.
- U.S. Department of Health and Human Services. Results from the 2006 National Survey on Drug Use and Health: National Findings. Substance Abuse and Mental Health Services Administration, Office of Applied Studies. DHHS Publication No. SMA 07-4293, 2007.
- U.S. Department of Health and Human Services, Centers for Disease Control and Prevention (CDC), January 2008. Retrieved from http://apps.nccd.cdc.gov/osh\_faq
- U.S. Department of Health and Human Services, Centers for Disease Control and Prevention (CDC), November 2007. Retrieved from http://www.cdc.gov
- U.S. Department of Health and Human Services, Centers for Disease Control and Prevention (CDC), November 2007. Retrieved from http://www.cdc.gov/tobacco
- U.S. Department of Health and Human Services, National Cancer Institute (NCI), December 2007. Retrieved from http://www.cancer.gov
- U.S. Department of Health and Human Services, National Institute of Dental and Cranio-facial Research (NIDCR), February 2008. Retrieved from http://www.nidcr.nih.gov
- U.S. Department of Health and Human Services, National Institute of Mental Health (NIMH), March 2008. Retrieved from http://www.nimh.nih.gov
- U.S. Department of Health and Human Services, National Institute on Alcohol Abuse and Alcoholism (NIAAA), July 2007. Retrieved from http://www.niaaa.nih.gov.
- U.S. Department of Health and Human Services, National Institute on Drug Abuse (NIDA), June 2007. Retrieved from http://www.nida.gov
- U.S. Department of Health and Human Services, National Institute on Drug Abuse. *Research Report Series: Hallucinogens and Dissociative Drugs.* NIH Publication No. 01-4209, March 2001.
- U.S. Department of Health and Human Services, National Institute on Drug Abuse. Preventing Drug Use Among Children and Adolescents, A Research-Based Guide for Parents, Educators, and Community Leaders. NIH Publication No. 04-4212(B), October 2003.
- U.S. Department of Health and Human Services, National Institute on Drug Abuse. Research Report Series: Cocaine Abuse and Addiction. NIH Publication No. 99-4342, November 2004
- U.S. Department of Health and Human Services, National Institute on Drug Abuse. *Research Report Series: Inhalant Abuse.* NIH Publication No. 05-3818, March 2005.
- U. S. Department of Health and Human Services, National Institute on Drug Abuse. Research Report Series: Heroin Abuse and Addiction. NIH Publication No. 05-4165, May 2005.
- U.S. Department of Health and Human Services, National Institute on Drug Abuse. *Research Report Series: Marijuana Abuse.* NIH Publication No. 05-3859, July 2005.
- U.S. Department of Health and Human Services, National Institute on Drug Abuse. Research Report Series: Prescription Drugs Abuse and Addiction. NIH Publication No. 05-4881, August 2005.
- U.S. Department of Health and Human Services, National Institute on Drug Abuse. *Research Report Series: MDMA (Ecstasy) Abuse.* NIH Publication No. 06-4728, March 2006.
- U.S. Department of Health and Human Services, National Institute on Drug Abuse. *Research Report Series: Tobacco Addiction.* NIH Publication No. 06-4342, July 2006.

- U.S. Department of Health and Human Services, National Institute on Drug Abuse. *Research Report Series: Anabolic Steroid Abuse.* NIH Publication No. 06-3721, August 2006.
- U.S. Department of Health and Human Services, National Institute on Drug Abuse. *Research Report Series: Methamphetamine Abuse and Addiction*. NIH Publication No. 06-4210, September 2006.
- U.S. Department of Health and Human Services, National Institute on Drug Abuse. *The Science of Addiction: Drugs, Brains, and Behavior.* NIH Publication No. 07-5605, February 2007.
- U.S. Department of Health and Human Services, Substance Abuse and Mental Health Services Administration (SAMHSA), August 2007. Retrieved from http://www.samhsa.gov
- U.S. Department of Justice, Drug Enforcement Administration (DEA), March 2008. Retrieved from http://www.usdoj.gov/dea
- U.S. Environmental Protection Agency. Respiratory Health Effects of Passive Smoking: Lung Cancer and Other Disorders. Washington, DC: U.S. Environmental Protection Agency, 1992.
- Vaillant, George. *The Natural History of Alcoholism Revisited*. Cambridge, MA: Harvard University Press, 1995.
- Virtual Addiction Web site. January 2008. Retrieved from http://www.virtual-addiction..com
- White, William. A Disease Concept for the 21st Century. *AddictionInfo.com*. June 2007. Retrieved from http://www.addictioninfo.org/articles/1051/1/A-Disease-Concept-for-the-21st-Century/Page1.html
- White, William. *Slaying the Dragon: The History of Addiction Treatment.* Bloomington, IL: Chestnut Health Systems, 1998.
- White, William. Addiction as a Disease: Birth of a Concept. *Counselor Magazine* October 2000: 1(1), 46–51, 73.
- White, William. The Rebirth of the Disease Concept of Alcoholism in the 20th Century. *Counselor Magazine* December 2000: 1(2), 62–66.
- White, William. Addiction Disease Concept: Advocates and Critics. *Counselor Magazine* February 2001, 2(1), 42–46.
- Winters, Ken. Adolescent Brain Development and Drug Abuse. Philadelphia, PA: Treatment Research Institute, 2008.
- World Health Organization. June 2007. Retrieved from http://www.who.int/substance\_abuse/publications/alcohol/en/index.html
- World Health Organization. *International Classification of Diseases (ICD)*. Version 2007. F-10-F19. August 2007. Retrieved from http://www.who.int/classifications/apps/icd/icd10online
- Young, Kimberly S. Caught in the Net: How to Recognize the Signs of Internet Addiction. New York: Wiley, 1998.



### INDEX

Items with **boldface** page numbers have been accorded their own entry. Other **boldface** pages denote appearances elsewhere.

Abuse, 1 Acetaldehyde, 1-2 Acetylcholine, 244-45 Acomplia. See Medical marijuana Addiction, 2-15; vs. abuse, 1; attitudes toward, 6; causes, 8-10; vs. dependence, 132-33, 404; destructive consequences, 5–6; history, 6-8; myths about, 13; nature of, 2, 3; neurobiology, 2-4; signs of, 4; terminology, 2, 4; types of, 2 Addiction liability, 15-16 Addiction medications, 12, 16-20. See also Medications, used to treat substance addictions Addiction medicine, 20-21, 41; organizations involved in, 21, 41 Addiction potential. See Addiction liability Addictionology, 21. See also Addiction medicine Addictive personality, 21 Addictive voice recognition technique (AVRT), 60 Adipex. See Stimulants Adolescent drug use and abuse, 491-92; alcohol use, 36, 44, 46, 82-83, 232; cigarette use initiation, 105; fighting, delinquent behavior, and, 510-11; prevention-related measures, 294-95, 485, 508-12 (see also Prevention); signs of, 46, 343; tobacco product use, 44, 105, 107, 249-51, 353, 507-8; treatment, 361-62; trends in, 231-36, 523-26. See also under Marijuana use Adolescent Transitions Program (ATP), 531 Adolescents: depression, 522; mental health treatment, 522; perceived availability of

drugs, 509; signs of mental health problems in, 219–20. *See also* Schools

Adolescents Training and Learning to Avoid Steroids (ATLAS), 532

AET. *See* Psilocybin and psilocin

Age: and addiction, 5, 513–14; and alcohol use, 45, 497–98, 507 (*see also* Underage drinking); at first use of illicit drugs, 344, 513; and illicit drug use, 491–93, 513–14; and tobacco product use, 354, 501. *See also* Adolescents; First-time use; Initiation of substance use

Agonists, 21–22, 93

Alabama, marijuana laws in, 450–451

Alaska, marijuana laws in, 451

Alcohol: driving under the influence of, 149–53; effects, 44, 46–48; facts about,

Alaska, marijuana laws in, 450–451
Alaska, marijuana laws in, 451
Alcohol: driving under the influence of,
149–53; effects, 44, 46–48; facts about,
54–58; medications that interact with, 53;
metabolized in liver, 1–2; neurobiology, 27.

See also under Women
Alcohol agonists, 50

Alcohol dependence: prevalence, 45. *See also* Alcoholism Alcohol poisoning, 46

Alcohol poisoning, 46 Alcohol psychoses, 46–47

Alcohol use: age and, 45, 497–98, 507; cost of, 126, 127; evaluating, 33–37; how much is too much, 28; illicit drug use and, 85–86, 496, 500, 504; initiation of, 45, 507; during pregnancy, 52, 83–84, 388–92; prevalence, 44, 45, 232; problem drinking, **296–98**; safe level of, 52; statistics, 30, 483–84, 497–501; tobacco product use and, 85–86, 504;

Antagonists, 69-70, 93 Alcohol use (cont'd) underage, 36, 44, 46, 82-83, 232, 498. Anti-Drug Abuse Act of 1988, 414 See also Alcoholism Anti-Saloon League, 38-40 Alcohol Use Disorder Test (AUDIT), 35-37 Anxiety disorders, 70; caffeine-induced, 101 Alcohol withdrawal, 27 Anxiolytics, 70-71, 431 Alcoholic beverages. See Hard liquor vs. soft Arizona, marijuana laws in, 451-52 Arkansas, marijuana laws in, 452 liquor Alcoholics Anonymous (AA), 22-26; Arson. See Pyromania controversies, 25-26; history, 22-25, 40-41, Ativan. See Benzodiazepines 325, 352, 374-75; success rate, 25-26. See AUDIT (Alcohol Use Disorder Test), 35-37 also Twelve Steps; Twelve Traditions Axon. See Brain and addiction Alcoholism, 26-59; causes, 42-44, 52 (see also Disease model of addiction, alcohol and); "Bagging." See Inhalants definitions, 26, 42; diagnosis, 29, 31-36, 51 Barbiturates, 73-74; trends in adolescent use (see also Calahan Scale); FAQs about, 50-53; of. 231 genetics and, 2, 51, 53-54, 176-77; Beecher, Lyman, 7, 298 incidence, 27, 29; medications that treat, Begleiter, Henri, 74 18-19, 49, 51; nature of, 26-27, 29, 50-51; Behavioral addictions, 2, 5, 74-78; signs of, 4 neurobiology and, 2; prevention, 48; stages Behavioral sensitization, 78 of, 32-33, 36-37; terminology, 37-41; Behavioral therapy, 12, 124, 256-57 treatment, 49-51, 517-19 (see also specific Benzodiazepines, 78-79, 289, 432 topics); types of, 32, 201-2. See also Binge Benzphetamine. See Stimulants Betel quid. See Ghutka and heavy drinking Alcoholism movement, modern, 41-43 Bidis and kreteks, 79-81 Alcohol-related birth defects. See Women, Binge and heavy drinking, 12, 81-86; statistics, pregnancy, and drugs Alcohol-related neurological disorder. See Binge-eating disorder: characteristics, 96. See Women, pregnancy, and drugs also Eating disorders ALDH1, 54 Bingeing and purging. See Bulimia nervosa Alpha-ethyltryptamine (AET). See Psilocybin Birth defects. See Women, pregnancy, and and psilocin Alternative addiction treatment, 59-62, 369 Blood alcohol concentration (BAC), 28 Alternative medicine, 49 Blood tests, 148 Ambien. See Barbiturates Blum, Kenneth, 43, 86 American Association for the Study and Cure of Body dysmorphic disorder. See Eating disorders Inebriety, 7 Body mass index (BMI), 168 Bontril. See Stimulants American Society of Addiction Medicine (ASAM), 21, 41 Brain, impact of drug abuse on, 5 Amino acids, 243-44 Brain and addiction, 86-94 Amphetamines, 62-63 Brain damage, alcohol abuse and, 47, 48 Amvedala, 87 Brain structures involved in addiction, 86-89. Anabolic steroids, 63-65, 427, 438; trends in See also specific structures use among adolescents, 232 Broad disease concept, 8 Bulimia nervosa, **94–98**; characteristics, 94–95; Analgesics. See Opiates Analogs. See Designer drugs symptoms, 97. See also Eating disorders Anesthesia. See Opiates Buprenex. See Buprenorphine Anhedonia, 64-66, 65-66 Buprenorphine, 98, 433 "Anonymous" groups. See Twelve-step programs Bupropion, 267-68, 434 Anorexia nervosa, 66-69, 103; prevalence and Butorphanol, 98-99 characteristics, 68, 155; symptoms, 67; types of, 66. See also Eating disorders Caffeine addiction, 101-2 Antabuse, 2, 432. See also Addiction medications Cage Questionnaire, 33

penalties, 416; initiation of use of, 505;

medications used to treat addiction to,

19-20, 433-34; trends in use among

adolescents, 232

Calahan Scale, 297 Cocaine and crack, 117-18; federal trafficking California, marijuana laws in, 452-53 cAMP response element-binding protein. See CREB protein Campral. See Addiction medications Cocaine Anonymous (CA), 118-19 Cancer, smoking and, 114-17, 252, 260, Codeine, 119 265-66 Cannabis, 102-3, 140, 184-85, 438. See also Marijuana Caring School Community Program, 532 Carisoprodol. See Meprobamate Carpenter, Karen, 103-4 CEA-HOW, 122 Cerebellum. See Brain and addiction Cerebral cortex. See Brain and addiction Cerebrum. See Brain and addiction Cesamet, See Medical marijuana Chantix, 268. See also Addiction medications Chemical dependence. See Dependence Chemical Diversion and Trafficking Act of 1988 (CDTA), 405-6 Chew tobacco/chewing tobacco. See Smokeless tobacco Children: stages of alcoholism in, 36. See also Adolescents; Schools Chloral hydrate, 104 Chocolate addiction. See Food addiction and obesity Choice model, 8 Chronic obstructive pulmonary disease (COPD), 259 Cigarellos. See Mini cigars Cigarette smoking: drug use and, 496, 500; effects on health, 251-53, 259-62 (see also Secondhand smoke); FAQs about, 109-10; initiation among teenagers, 105, 507-8; during pregnancy, 262, 355, 392-95, 502;

Codependency, 119-20 Cognitive behavioral therapy (CBT), 12, 365. See also Treatment College students: drug use among, 494, 499; smoking among, 353, 503 Colorado, marijuana laws in, 453 Co-morbid disorders, 153-54, 520 Compulsions and impulses, 120-21 Compulsive computer use, 121-22 Compulsive Eaters Anonymous (CEA), 122 Compulsive masturbation. See Sexual addiction Compulsive shopping or spending, 123-24 Computer addiction. See Compulsive computer use Concerta. See Methylphenidate Conditioning, 124-25 Conduct disorders, 125, 533 Connecticut, marijuana laws in, 454 Controlled Substances Act (CSA), 125, 403-5; chemical control, 405-7; formal scheduling, 407-11, 421-22; listed chemicals regulated under, 422-25; penalties, 413-20; regulation, 411-13; regulatory requirements for controlled substances, 421-22 Controlled substances analogues, 411. See also Designer drugs Coping Power, 532–33 Costs of drug abuse and addiction, 126-27, Crack. See Cocaine statistics, 105-9, 231-32, 245, 249-51, Crank. See Methamphetamine Craving, 128. See also Withdrawal 392-94, 484; treatment, 256-58. See also Adolescent drug use and abuse; Tobacco CREB (cAMP response element-binding) product use protein, 128 Cigarettes, 105–10; advertising, 246; brands, Criminal justice populations, drug use among, 246; harmful ingredients, 112, 246, 265; 495, 515. See also Delinquent behavior light, 246, 254, 263-64; low-tar, 254; "safe," Cross-addiction and cross-tolerance, 128–29 253-54. See also Bidis and kreteks Cutting behavior. See Self-injury/self-mutilation Cigars, 105, **110–14**; and cancer, 114–17; Cybersex addiction, 129-30 cigarettes and, 111, 112, 115, 116; Cycling, 64 ingredients, 111, 112, 117; patterns of use and risk, 112. See also Mini cigars Darvon and Darvocet. See Dextropropoxyphene Cirrhosis, 48 Date-rape drugs. See Predatory drugs Classroom-Centered (CC) intervention, 532 Decriminalization, 131, 384-85, 450 Club drugs. See Hallucinogens Dederich, Charles, 350

Dopamine, 241-42. See also Mesolimbic Delaware, marijuana laws in, 454 dopamine system Delinquent behavior, substance use and, 510-11. See also Criminal justice populations Driving under the influence (DUI), 149, Delirium tremens (DTs), 47 151-53; of alcohol, 150, 500-501; of drugs Delta FosB, 131-32 other than alcohol, 150, 496 Delta-9-tetrahydrocannabinol. See Cannabis Driving while intoxicated (DWI), 149 Dementia, 47 Drug administration, 139 Demerol. See Meperidine Drug classes, 139-43, 333, 427-29 Dendrite. See Brain and addiction Drug dependence. See Dependence; Substance Denial, 132 dependence Depade. See Addiction medications Drug Enforcement Agency (DEA), 405-7 Dependence, 3-5, 132-33; vs. addiction, Drug interactions, 143-44 132-33, 404 Drug nomenclature, 144-45; street names, Dependence liability. See Addiction liability 438-48; trade and generic names, 144-45, Depressants, 133-34, 140, 141, 428, 439; 435-38 medications used to treat addiction to, Drug screening/testing, 145-49 18-19, 431-32 Drug tests, types of, 148-49 Depression: alcoholism and, 47. See also Major Drugged driving, 149-53; facts about, 151-52; depressive episode groups at risk, 152-53; occurrence and Designer drugs, 134-35. See also Controlled consequences, 152 DSM. See Diagnostic and Statistical Manual of substances analogues DET. See Psilocybin and psilocin Mental Disorders Detoxification, 346, 363 Dual diagnosis, 153-54, 520 Dexedrine. See Dextroamphetamine Duragesic. See Fentanyl DXM. See Dextromethorphan Dextroamphetamine (Dexedrine), 135-36 Dextromethorphan (DXM), 136 Dextropropoxyphene (Darvon and Darvocet), Early Risers "Skills for Success" risk prevention 136-37 program, 533 Diagnostic and Statistical Manual of Mental Eating disorders, 75, 122, 155-60; diagnosis, Disorders (DSM), 4, 31, 137 158-59; FAQs about, 157-59; nature of, Didrex. See Stimulants 157-58; prevalence, 68, 155, 157; prevalence Diethylpropion. See Stimulants among males, 156; symptoms, 158; Diethyltryptamine (DET). See Psilocybin and treatment, 159. See also Food addiction and Dimethyltryptamine (DMT). See Psilocybin Ecstasy (MDMA), 160-61, 232, 236, 524 and psilocin Education: and drug use, 494, 499, 514; and Dip. See Smokeless tobacco prevention, 291; and tobacco product use, Dipsomania, 37 502 - 3Disease Concept of Alcoholism, The (Jellinek), Educational levels and drinking, 84-85 201 Employment: drinking and, 85; drug use and, Disease model of addiction, xviii-xix, 7, 8, 494-95, 500, 514; tobacco product use and, 503 138–39, 283; addiction compared with type II diabetes, 9; alcohol and, 7-8, 41, 42, 51, 201 Endocannabinoids, 245 Dispensing controlled substances to patients, Endogenous opioids. See Opiates 412-13 Endorphins. See Opiates Distribution of controlled substances, 412 Environmental tobacco smoke (ETS). See District of Columbia, marijuana laws in, 455 Secondhand smoke Disulfiram, 2, 432, 434. See also Addiction Ephedrine and pseudoephedrine, 161-62 medications Equanil. See Meprobamate DMT. See Psilocybin and psilocin Esophageal varices, 47 Domestic Chemical Diversion and Control Act Ethnicity/race: and alcohol abuse, 29, 43, 499; of 1993 (DCDCA), 406 and binge alcohol use, 84; and drug use,

336–37, 388, 494, 514; and tobacco product use, 355, 502

Exercise addiction, 162-63

Families and prevention, 291 Family-School Partnership (FSP) intervention, 532

Famous addicts, 165

Fast Track prevention trial for conduct disorders, 533

Fastin. See Stimulants

Fentanyl, **165–66**; federal trafficking penalties, 417–18

Fetal alcohol spectrum disorders (FASDs), 47, 388–92

Fetal alcohol syndrome (FAS), 389, 390

Fingarette, Herbert, 42

Fire-safe cigarettes, 262

Fire-starting. See Pyromania

First-time use, 105, 344, 484, 513. See also under Age; Initiation of substance use

Flashbacks, 166

Florida, marijuana laws in, 455

Flunitrazepam (Rohypnol), 167, 418-19

Focus on Families (FOF), 533-34

Food addiction and obesity, 122, 167-69

Ford, Betty, 169-70

Foxy-methoxy. See Psilocybin and psilocin

GABA (gamma-aminobutyric acid), 243–44; glutamate and, 92, 244

Gamblers Anonymous (GA), **171–75**; FAQs, 173–75; 12 steps, 171–72; Unity Program, 172

Gambling. See Pathological gambling disorder Gamma aminobutyric acid. See GABA

Gamma hydroxybutyric acid (GHB), **175–76**, 288, 418–19

Gastrointestinal problems, 47

Gateway drugs, 176

Gender differences in drug use, 334, 336, 354, 493, 498, 502, 514

Generalized anxiety disorder. See Anxiety disorders

Generic names. See Drug nomenclature Genetic variations associated with addiction, 177–78

Genetics of addiction, 9, 43, 74, **176–78**. See also under Alcoholism

Geographic patterns: and alcohol use, 84; and drug use, 495, 500, 515; and tobacco product use, 503–4

Georgia, marijuana laws in, 455–56 GHB. *See* Gamma hydroxybutyric acid Ghutka, **178–79** Glia. *See* Brain and addiction Glutamate, 243; GABA and, 92, 244 Guiding Good Choices (GGC), 534

Habituation. See Tolerance

Hair tests, 148

Hair-pulling addiction. *See* Trichotillomania Hallucinogen persisting perception disorder (HPPD), 166

Hallucinogens, 140–42, **181–83**, 428, 439; initiation of use of, 506; treatments for addiction to, 433

Hangovers, 47, 183

Hard drugs vs. soft drugs, 183-84

Hard liquor vs. soft liquor, 184

Harm-reduction strategies, 59-60, 283

Hash (hashish) and hashish oil, **184–85**, 419–20

Hawaii, marijuana laws in, 456

Hazelden Foundation. See Minnesota model

Heart disease: alcohol and, 47, 53; smoking and, 252

Hemp, 185. See also Cannabis

Hepatitis, 47

Heroin, **185–87**, 236; federal trafficking penalties, 415–16; initiation of use of, 505–6

Hippocampus, 88

Hookah, 187-88, 262, 285

"Huffing." See Inhalants

Human growth hormone (HGH), 63

Hycomine. See Hydrocodone

Hydrocodone, 188-89

Hydromorphone, 189

Hyperexcitability, 74

Hypersexuality, 189-90

Hypoglycemia, 47–48

Ibogaine, 191, 364-65

Idaho, marijuana laws in, 456-57

Illinois, marijuana laws in, 457–58

Impulse control disorders (ICDs), 75–77, 120,

**192–94**; FAQs about, 193; medications used to treat, 17, 18, 144–45, 429–31, 437–38

Impulses. See Compulsions and impulses

Incentive salience. See Conditioning

Indiana, marijuana laws in, 458

Inhalants, 140, 142, **194–96**, 428, 433, 439; initiation of use of, 506; trends in adolescent

use of, 231

Initiation of substance use, 105, 484, 504–8.

See also First-time use
Injecting drugs, 139
Insular cortex, 88, 91
Insurance coverage and addiction, 196–97
Intermittent explosive disorder, 197–98
Internet addiction. See Compulsive computer use
Intervention, 198
Intoxication, 198–99; caffeine, 101
Iowa, marijuana laws in, 458–59

Jellinek, Elvin Morton, 32, 41, **201–2** Jung, Carl Gustav, **202** 

Kansas, marijuana laws in, 459 Kentucky, marijuana laws in, 459–60 Ketamine, **203–4** Khat, **204** Kishline, Audrey, 60 Kleptomania, **204–6** Klonopin. *See* Benzodiazepines Korsakoff's syndrome, 48 Kreteks. *See* Bidis and kreteks

LAAM. See Levo-alpha-acetyl-methadol Legalization of drugs. See Decriminalization Levo-alpha-acetyl-methadol (LAM), 207 Life Skills Training (LST) program, 534 Light cigarettes. See Nicotine Limbic system, 88 Lions-Quest Skills for Adolescence (SFA), 534 Little cigars. See Mini cigars Liver disease, 47, 48 Locus ceruleus, 88 Lonamin. See Stimulants Long-term depression. See Long-term potentiation Long-term potentiation, 208 Louisiana, marijuana laws in, 460 Love addiction. See Relationship addiction Low-tar cigarettes. See Nicotine LSD. See Lysergic acid diethylamide Lysergic acid diethylamide (LSD), 166, 209-10, 524; federal trafficking

Maine, marijuana laws in, 460–61 Major depressive episode (MDE), 295, 487, 520; in teenagers, 522; treatment, 520–22 Malnutrition, 48 Mandatory minimum sentences, 450 Mann, Marty, 41, **211** 

penalties, 417

Marijuana, 102, 140, 212-17; facts about, 213-14; FAQs about, 214-17. See also Cannabis; Hash (hashish) and hashish oil Marijuana laws: enforcement, 450; federal, 449-450; federal trafficking penalties, 419-20; state, 450-77 Marijuana use: initiation, 505; perceived risk and, 294; prevalence in teenagers, 12; trends in adolescent, 231 Marinol. See Medical marijuana Maryland, marijuana laws in, 461 Massachusetts, marijuana laws in, 461-62 Masturbation, compulsive. See Sexual addiction Mazanor. See Stimulants Mazindol. See Stimulants MDMA. See Ecstasy Medical marijuana, 217-18, 450 Medications: interaction with alcohol, 53; used to treat impulse control disorders, 17, 18, 144-45, 429-31, 437-38; used to treat substance addictions, 17-20, 144-45, 257, 267-68, 339-40, 364-65, 431-35, 437-38 (see also Addiction medications) Mental disorders, 10, 48, 153-54, 218-20, 219-20, 295. See also Diagnostic and Statistical Manual of Mental Disorders Mental health problems, prevalence and treatment of, 486-87, 519-22; among youths, 522; unmet treatment need among adults, 521 Mepergan. See Meperidine Meperidine, 220-21 Meprobamate, 221 Mescaline, 221 Mesolimbic dopamine system (MDS), 90, 91, Metadate. See Methylphenidate Methadone, 222-23, 433 Methamphetamine, 223-26; federal trafficking penalties, 415; medications used to treat addiction to, 20, 434; trends in adolescent use of, 231 Methamphetamine Control Act (MCA), 406 Methaqualone. See Depressants Methcathinone, 226 Methylenedioxymethamphetamine (MDMA). See Ecstasy Methylphenidate, 226-27 Michigan, marijuana laws in, 462 Michigan Alcohol Screening Test (MAST),

Miltown. See Meprobamate

Mini cigars, 227-29 Miniatures. See Mini cigars Minnesota, marijuana laws in, 462-63 Minnesota model, 229-30; principles of, 229 - 30Mississippi, marijuana laws in, 463 Missouri, marijuana laws in, 463–64 Moderation Management (MM), 60 Monitoring the Future (MTF), 230-36, 523-26 Monoamines, 241-43 Montana, marijuana laws in, 464 Mood stabilizers, 18, 430 Moral model of addiction, 6, 7 Morphine, 236-37 Motivational enhancement therapy (MET), 366 Multisubstance addiction. See Cross-addiction and cross-tolerance Muscle dysmorphia. See Eating disorders N, N-diisopropyl-5-methoxytrptamine. See Psilocybin and psilocin Naltrexone, 432, 433. See also Addiction medications Narcotics. See Opiates Narcotics Anonymous. See Twelve-step programs Nation, Carrie Amelia, 239-40 National Committee for Education on Alcoholism (NCEA), 41, 201, 211 National Council on Alcoholism and Drug Dependence (NCADD), 41 National Institute on Drug Abuse (NIDA), 50 National Survey on Drug Use and Health (NSDUH), 488–90, 523–26 Nebraska, marijuana laws in, 464 Nembutal. See Barbiturates Neuroadaptation, 93, 240 Neuroleptics, atypical, 18, 430-31 Neurons, 89 Neurotransmission, 90 Neurotransmitters, 91-94, **241-45** Nevada, marijuana laws in, 465 New Hampshire, marijuana laws in, 465 New Jersey, marijuana laws in, 466 New Mexico, marijuana laws in, 466-67 New York, marijuana laws in, 467 Nicotine, 116, **245–69**; history, 248–49; medications used to treat addiction to, 20, 434-35; withdrawal, 255. See also Cigarettes; Cigars; Tobacco Nicotine Anonymous, 248. See also Twelve-step

programs

Nicotine replacement therapies (NRTs), 255, 257, 266–67, 434

Nicotine use: cost, 126, 127; incidence, 249–51. See also Tobacco product use Noradrenaline. See Neurotransmitters

Norepinephrine, 242

North Carolina, marijuana laws in, 467–68

North Dakota, marijuana laws in, 468

Nucleus accumbens, 88–89

Numorphan. See Oxymorphone

Nutraceuticals, 86

Nymphomania. See Hypersexuality

Obesity. See Food addiction and obesity Obsessive-compulsive disorder (OCD), 120, 121, **271–72**, 374 Ohio, marijuana laws in, 468 Oklahoma, marijuana laws in, 469 Online gaming, 121, 272-73 Online pornography. See Pornography Opana. See Oxymorphone Opiates, 140, 142, 243, 273-75, 428-29; history, 339-40; medications used to treat addiction to, 19, 433; opioid antagonists, 18, 19, 430, 433; partial agonists, 19, 433; street names, 439-40; trends in use among adolescents, 236 Opioids. See Opiates Opium, 275-76 Oregon, marijuana laws in, 469-70 Overeaters Anonymous. See Compulsive Eaters Anonymous Overeating. See Food addiction and obesity Oxford Group, 40 Oxycodone, 276-77 OxyContin. See Oxycodone Oxymorphone, 277-78

Pain relievers. See Opiates
Palladone. See Hydromorphone
Pancreatitis, 48
Panic attack. See Anxiety disorders
Paraldehyde. See Depressants
Paraphernalia, 279–80. See also Hookah
Paraphilias, 280
Parental disapproval of substance use, perceived, 509–10
Parental involvement, 512
Parents and prevention, 291, 344, 509–10
Passive smoke. See Secondhand smoke
Pathological gambling disorder, 280–83.
See also Gamblers Anonymous

PCP. See Phencyclidine Project ALERT, 535 Peele, Stanton, 283 Project STAR, 535 Project Towards No Drug Abuse (Project Peer substance use, feelings about, 510 Pennsylvania, marijuana laws in, 470-71 TND), 535 Pentazocine, 284 Prometa, 16, 302, 432, 434 Percocet/Percodan. See Oxycodone Promoting Alternative Thinking Strategies "Personal use amounts" of illegal drugs, 414-15 (PATHS), 535-36 Personality, addictive. See Addictive personality Proof. See Hard liquor vs. soft liquor Pevote. See Mescaline Propoxyphene. See Dextropropoxyphene Phencyclidine (PCP), 284-85; federal Protective factors, 10 trafficking penalties, 417 Pseudoaddiction, 133, 302 Phendimetrazine. See Stimulants Pseudoephedrine. See Ephedrine and Phenethylamine. See Methamphetamine pseudoephedrine Phenobarbital. See Barbiturates Psilocybin and psilocin, 302–3 Phentermine. See Stimulants Psychedelics. See Hallucinogens Phenylpropanolamine. See Amphetamines Psychiatry, addiction, 21 Phobia. See Anxiety disorders Psychoses, alcohol, 46-47 Pipe smoking, 285-86 Psychotherapeutics, initiation of use of, 506-7 Placidyl. See Barbiturates Pyromania, 303-4 Pleasure pathway. See Brain and addiction Polyneuropathy, 48 Race. See Ethnicity/race Polysubstance addiction. See Cross-addiction Rage addiction. See Intermittent explosive and cross-tolerance disorder Rape. See Sexual addiction Pornography, 287 Pornography addiction, 287 Rational Recovery (RR), 60 Postsynaptic cell. See Presynaptic cell Receptor. See Brain and addiction Posttraumatic stress disorder (PTSD). See Reconnecting Youth (RY) prevention research Anxiety disorders program, 536 Potency, 404 Recovery, 305-6 Potentiation, long-term. See Long-term Rehabilitation, 365 potentiation Relationship addiction, 119, 306 Predatory drugs, 167, 175, 287-88 Religious beliefs and participation, and Prefrontal cortex, 89 substance use, 511 Pregnancy and drugs. See Women, pregnancy, Reproductive system, damage to, 48, 260 and drugs Respiratory health, smoking and, 252, 259 Prelu-27. See Stimulants Reverse addiction, 306 Prescription drugs, 126, 232, 288-90; source Reverse tolerance. See Behavioral sensitization of, 496 ReVia. See Addiction medications Presynaptic cell, 290 Reward deficiency syndrome, 306-7 Prevention, 10-12, 290-96, 343-44, 485; of Reward pathway. See Brain and addiction alcoholism, 48; tertiary levels of, 59-60, 291 Rhode Island, marijuana laws in, 471 Prevention messages, exposure to, 511 Risk, perceptions of, 12, 508-9 Prevention programs, 10–11; exposure to, 511; Risk factors, 10, 11; multiple, 11. See also research-based, 531-37 Addictive personality; Prevention Prevention strategies, evidence-based principles Ritalin. See Methylphenidate Rohypnol. See Flunitrazepam Prevention-related measures, youth, 508-12. See Rozerem. See Barbiturates also under Adolescent drug use and abuse Rush, Benjamin, 6, 37, 307 Problem drinking, 296-98 "Process" addiction, 2. See also Behavioral "Safe" cigarettes. See Nicotine addictions Saliva tests, 149 Prohibition, 7, 298-301; facts about, 300-301 Salvation Army, 38

Salvinorin A (Sage, Salvia). See Hallucinogens Spit tobacco. See Smokeless tobacco Stadol NS. See Butorphanol Sanorex. See Stimulants Satyriasis. See Hypersexuality Steroids. See Anabolic steroids Save Our Selves. See Secular Organizations for Stimulants, 140, 142–43, **330–31**, 429, 440; medications used to treat addiction to, Sobriety Scheduling. See under Controlled Substances Act 19-20, 433-34 Schools, drug testing in, 145-48 Strengthening Families Program (SFP), 536-37 Secobarbital. See Barbiturates Strengthening Families Program: For Parents Seconal. See Barbiturates and Youth (SFP 10-14), 537 Secondhand smoke, 110, 115, 309-14; Sublimaze. See Fentanyl Surgeon General's report on, 310-12. See also Suboxone. See Buprenorphine Nicotine Substance addiction, 331-49; causes, 342; Secular Organizations for Sobriety (SOS), 60-61 diagnosis, 337-39, 346; effects, 342-43; Security for storage and distribution of FAQs about, 345-46; history, 339-42; controlled substances, 413 nature of, 345. See also specific topics Sedative-hypnotics. See Barbiturates Substance dependence, 512-13; prevalence, 10, Self Management and Recovery Training 332; statistics, 13. See also Dependence Substance use and abuse, 512-13; cost of, (SMART), 61 Self-injury, self-mutilation, 314-16 126-27; FAQs about, 345-46; frequency, Serenity Prayer, 316-17 495-96; prevalence, 10, 332-37, 484; Serious psychological distress (SPD), 295, statistics, 13, 294-95, 347-48, 482-83, 486-87, 519-20. See also Mental disorders 485-86, 489-91. See also specific topics Serotonin, 242-43 Subutex. See Buprenorphine Sexual addiction, 280, **317–21**; causes, 317–18; Sugar addiction. See Food addiction and obesity consequences, 319-20; diagnosis, 318-20; Sweat patches, 149 treatment, 320-21. See also Cybersex Sweetser, William, 7 addiction; Pornography addiction Synanon, 350 Sexual Compulsives Anonymous (SCA), Synapse. See Brain and addiction 321-22 Synaptic plasticity. See Neuroadaptation Shisha, 322-23 Shopping addiction, 323 Talwin. See Pentazocine Television addiction, 351 Sidestream smoke. See Secondhand smoke Temperance movement, 37-39, 239; facts Silkworth, William D., 323-24 about, 300-301. See also Prohibition Skills, Opportunity, and Recognition (SOAR), 536 Tennessee, marijuana laws in, 472-73 Skills for Adolescence (SFA), 534 Tenuate. See Stimulants "Skills for Success" risk prevention program, 533 Tepanil. See Stimulants Smith, Robert Holbrook, 22-24, 40, 324-25, Tertiary levels of prevention and treatment, Smokeless tobacco, 111, 178-79, 260, 325-29 Testosterone. See Anabolic steroids Smoking cessation, 252-53, 255-56, 264-68. Tetrahydrocannabinol (THC), 212, 213, 217-18. See also Cannabis See also Cigarette smoking, treatment Snuff. See Smokeless tobacco Texas, marijuana laws in, 473-74 Snus, 329 Thebaine. See Opium Sobriety. See Recovery Tiebout, Harry, 352 Social phobia. See Anxiety disorders Tobacco, 253, 352-59. See also Cigarettes; Soma. See Meprobamate Shisha; Smokeless tobacco Tobacco facts, timeline of, 356-58 Sonata. See Barbiturates South Carolina, marijuana laws in, 471-72 Tobacco product use: illicit drug use and, 496, South Dakota, marijuana laws in, 472 500, 504; initiation of, 105, 507-8; Spending addiction. See Compulsive shopping prevalence, 44, 45, 106, 111, 113, 116–17, or spending 228, 249, 484, 501-4 (see also Cigarette

Tobacco product use (cont'd) smoking, statistics). See also under Adolescent drug use and abuse; Cigarette smoking; Nicotine use
Tolerance, 302, **359**; vs. behavioral sensitization, 78

Topiromate/Topamax, 432, 434, 435. See also Addiction medications

Trade names. *See* Drug nomenclature Tramadol, **360** 

Tranquilizers. *See* Benzodiazepines Treaties, international, 411

Treatment, 12, 14, 344–45, **361–73**, 512–13; barriers to, 371; continuing care, 368; finding, 369–70; goals, 370; location of, 362; need and receipt of specialty, 516–19; need for, 517–19; principles of effective, 366–67; stages of, 362–63; statistics, 13, 372, 486, 515–19. *See also specific topics* 

Treatment programs and facilities, questions to ask of, 370–71

ask or, 5/0–/1
Treatment providers, choosing, 370
Trichotillomania, 373–74
Tryptamines. See Psilocybin and psilocin
Twelve Steps, 23, 171–72, 375
Twelve Traditions, 24, 172, 376
Twelve-step programs, 12, 14, 138, 366, 374–78;
success rates, 25–26. See also specific groups

Ultram. See Tramadol Underage drinking, 36, 44, 46, 82–83, 232, 498 Urine tests, 149 User Accountability (Anti-Drug Abuse Act), 414 Utah, marijuana laws in, 474

Vaccine therapy, 16, 268, 433–35 Vaillant, George, 42 Valium. *See* Benzodiazepines Varenicline, 268, 432. *See also* Addiction medications Ventral tegmental area (VTA), 89 Vermont, marijuana laws in, 474–75 Vicodin/Vicoprofen. *See* Hydrocodone Virginia, marijuana laws in, 475 Vivitrol. *See* Addiction medications Volkow, Nora, 8, 381–82

War on Drugs, **383–85**Washington, D.C., marijuana laws in, 455
Washington, marijuana laws in, 475–76
Waterpipe. *See* Hookah
Wernicke's encephalopathy, 48
West Virginia, marijuana laws in, 476
Wilson, William G. ("Bill W."), 22–25, 40, 202, 323, **385–87**Wisconsin, marijuana laws in, 476–77
Withdrawal, 133, 346, **387**; alcohol, 27; drugs

used to ease, 12 (*see also* Addiction medications). *See also* Craving; Dependence Women: alcohol and, 38, 39, 52–53, 83–84, 388–92; drug use and, 340; smoking and, 392–95. *See also* Gender differences in drug use

Women, pregnancy, and drugs, 346, 387–96, 493, 498–99; alcohol use during pregnancy, 52, 83–84, 388–92; smoking during pregnancy, 262, 355, 392–95, 502

Women for Sobriety (WFS), 61–62

Women's Christian Temperance Union (WCTU), 38

Woodward, Samuel, 7

Work addiction (workaholism), 396–397

Workaholism, 75

Xanax. See Benzodiazepines XTC. See Ecstasy Xyrem. See Gamma hydroxybutyric acid

Zyban. See Addiction medications

Wyoming, marijuana laws in, 477

### ABOUT THE AUTHOR

KATHRYN H. HOLLEN is a science writer who has worked extensively with the National Institutes of Health, especially the National Cancer Institute, as well as many other organizations devoted to the life sciences. She is the author of *The Reproductive System*, a volume of the Human Body Systems series published by Greenwood Press in 2004, and has written numerous articles reporting on oncology-related events in the Washington area.