



Supodities, Emissible Disminits and other medical monitores.

The beauty of ruble, apphires, emeralds and diamonds attracts and fascinates millions of people. This book gives an insight into the exclusive world of precious gemstones as well as providing the specialist information needed by anyone scriously interested in gem investment.

The author sketches the history of gem collecting from the voyages of Marco Polo, and the great collection in Iran, to De Beers explaining how the company first developed and how it operates today. He takes the reader on a trip through the gem mining areas of the world—Sri Lanka, Thailand, Burma, and South Africa and livens his narrative throughout with anecdotes, both personal and legendary, about custom, cutting, faceting, and dealing.

With synthetic stones appearing more frequently on the market, Mr. Zucker explains their introduction and methods, offers guidelines on how to determine if a gem is synthetic or genuine, and presents the latest discoveries in gemmology.

The colour illustrations demonstrate how an appreciation of the varying colours in gems from different locations is a critical factor in assessing their quality and value. The book includes details of past and present prices, and possible future fluctuations in value.

Benjamin Zucker is a recognised authority on gems and precious stones and comes from a family which has been involved in the world of international gem trading for three generations. He is currently investment counsellor and gem merchant for the Precious Stones Co., in New York.





HOW TO INVEST IN GEMS



HOW TO INVEST IN GEMS

A Layman's Guide to the Connoisseur's World of Rubies, Sapphires, Emeralds, Diamonds and other precious gemstones

BENJAMIN ZUCKER

BLANDFORD PRESS POOLE DORSET

Originally published in USA by Quadrangle; The New York Times Book Co. 1976. First published in England 1977 by Blandford Press Ltd., Link House, West Street, Poole, Dorset BHI5 1LL.

Copyright © Benjamin Zucker 1976

ISBN 0 7137 0838 7

All rights reserved. No part of this book may be reproduced or transmitted in any form or by any means, electronic or mechanical, including photocopying, recording or any information storage and retrieval system, without permission in writing from the Publisher.

Printed and bound in Great Britain by Butler & Tanner Ltd., Frome and London

Contents

	Introduction: Gems—An excellent Contem-			
	porary Investment	9		
I.	Why Gems Today?	11		
II.	What Is a Gem?			
III.	How to Invest in Rubies			
IV.	How to Invest in Sapphires			
v.	How to Invest in Emeralds	40		
VI.	Comparative Prices of Rubies, Sapphires,			
	and Emeralds in the Past Seven Years	48		
VII.	How to Invest in Diamonds 5			
VIII.	De Beers and How It Stabilises Prices (CSO)			
IX.	Other Gemstones			
х.	Gem Appraisals for Owners and Estate Trustees			
XI.	What You Can Learn from Auctions 7			
XII.	Investment Portfolio: Gems for £3,000, £12,000,			
	£60,000 and £1,000,000	80		
Appei	NDIX 1. Current Prices of Rubies, Sapphires,			
	Emeralds, and Diamonds	85		
	2. Learning about Gems—A Visit to			
	Gem Museums Throughout the World	90		

6 Contents

	3.	The Gemological Institute of America	
		and Various European Gemmological	
		Institutes	98
	4.	The Evolution of Jewellery and	
		Cutting Techniques	103
	5.	The History of Fabergé: The Ultimate	
		Craftsman	109
	6.	Two Men Who Preferred Gems to	
		Paper Money and the Stock Market:	
		Marco Polo and Louis XIV	111
Glossary			117
Bibliography			
Acknowledgments			
Index			126

(Illustrations follow pages 40 and 72)

I dedicate this book to my three wonderful friends
whom I love—
CHARLES ZUCKER
LOTTY ZUCKER
and
DIANE



Introduction: Gems—An Excellent Contemporary Investment

Precious gems are an excellent area of investment today for anyone with £3,000 or more. Unlike stocks and bonds, which are sensitive to the volume and flow of paper money and have generally decreased in value during our current inflation, the value of coloured stones and diamonds has consistently risen. In fact, the price of rubies, emeralds, sapphires, and diamonds has increased thirtyfold in the period since 1900.

Recentlytheupswinghas been dramatic: a 1 carat Colombian emerald of blue green, green green, or yellow green colour purchased for £800 in 1970 would sell today at auction for approximately £3,500. A 2–3 carat Siamese ruby bought at the same time has appreciated similarly over the past seven years. There are many indications that this pattern will continue.

The book is designed to teach you how to invest in rubies, sapphires, emeralds, and diamonds, beginning with as little excess capital as £3,000 and working a gem portfolio into hundreds of thousands of pounds.

People have invested in precious coloured stones and diamonds for thousands of years. In the thirteenth century, Marco Polo, probably the most famous gem dealer of all time, left his native Venice and travelled East to the Tartar and Mongol empires in search of gems. We all know how young Marco delighted the Mongol leader Kubla Khan with his storytelling and was rewarded with Chinese gems of

sumptuous turquoise and jade, rubies mined in Burma, and sapphires from Sri Lanka. In the sixteenth century, King Louis XIV wore rubies, sapphires, and emeralds in the daytime and colourless diamonds at night when their 'fire' and brilliance would add magic to his candlelit ballrooms.

Kings and princes, financiers, businessmen, and wealthy people in every age have collected these extremely liquid jewels and jewellery, much as art and antiques, to be traded for other goods or resold, to individuals, stores, and at auction. Previously, precious stones were thought to be the province of the very rich, but today a person with £3,000 to £6,000 can purchase selected small stones that may realise a nice

profit if held for a number of years.

The step-by-step programme outlined here should provide the prospective investor with the background and practical information needed for making wise and enjoyable investments. As with other types of investments, the more knowledgeable you are, the greater are your chances of success. In preparation for sound gem investment, you should plan to visit the gem collections at museums and attend auctions of fine jewellery to train your eye to recognise goodquality stones and to record their current market value. It is helpful to find an expert 'guide' whom you can trust. It is useful to know how gems are mined and how business is conducted on a 'typical day' in the world's diamond centres. All of these points are discussed in the following pages.

The core of the book, however, will be the gems themselves: how to evaluate their quality and worth; the mechanics of buying them, including how to talk knowledgeably to a gem retailer and help him to help you; when to resell (gems are a long-term investment). I have planned gem-investment portfolios for £3,000, £,12,000, £,60,000, and £1,000,000, with some recommendations on the sizes and types of gems to buy. Finally, I discuss the less precious stones that have also proved to be good investments. These cost much less than the precious variety and are newcomers to the gem world. They, too, are worth considering. I recommend that 10 to 20 per cent

of your assets be invested in gems.

Why Gems Today?

The fact that precious gems have risen in value almost every year—even during periods of inflation and deflation—is of crucial importance to you, the potential investor. While we cannot reinstate the barter system of the past and replace gems for paper money, we can accept the reality that our money is buying less and less today, and that this inflationary spiral is likely to continue.

Let's take a simple example. In capitalistic countries not long ago, a man might work most of his life, be able to put a small sum of money in the bank each month, and have a sizable nest egg for his retirement. Today, the situation has dramatically changed. Inflation has become so pronounced that savings (money in the bank) are hardly able to keep up with it. Faced with this, a man might decide to divide his money between savings banks and common stock. A computer study prepared by an American business school revealed that during the period 1925-70, in spite of the 1929-40 depression, an investment in common stock would have put the average investor well ahead of the inflationary pattern of those years, and would have left him with a compounded real annual yield of about 8 per cent. However, in the last few years the market has substantially declined, both in Britain and the rest of the world. Consequently, these statistics now would be much less favourable.



Gem traveller Jean-Baptiste Tavernier, who travelled from France to India six times in the seventeenth century. He was the gem buyer for Louis XIV of France.

The recent oil crisis has intensified the international monetary crisis. Arab and Iranian leaders have long maintained that because of inflation the oil they were selling to the rest of the world was worth considerably more than the paper dollars they were getting for it. After organising a cartel of producers, they were able to raise the price from £1 to £7 a barrel. This resulted in the transfer of £60 billion from the West to the Middle East.

The money was passed in the form of paper currency (cheques, primarily). Thus the Middle Eastern countries are now in a position similar to the ageing citizen who wants to provide for his old age. They suddenly have the opportunity to invest on a huge scale, but they don't know exactly where or how to dispose of their money.

At first, the money was left on an overnight basis in banks at home and abroad. Withdrawal could be made on twenty-four hours' notice. The Arabs distrust the stock markets because of the irregularities they have seen and the difficulty of understanding the true worth of each share of stock. They have bought shares of small, quality-producing companies such as Mercedes-Benz and a property company in London.

It is my guess that eventually their investments will be scattered, resulting in a percentage in property, a percentage in undeveloped land, a percentage in shares of publicly traded companies, as well as a percentage in gold, precious stones, and art objects. In other words, no single possibility would seem to offer the absolute solution, so that a balanced approach of, say, 20 per cent in property, 20 per cent in publicly owned company shares, 20 per cent in foreign government bonds guaranteed by those governments, 20 per cent in gold and precious stones, and 20 per cent in currency holdings would seem to be the best long-term investment. This applies, of course, to the money left over after their own domestic capital needs are met.

On the other side of the coin, the West has had to pay for the £60 billion outflow. There are two ways for Western governments to pay such a massive bill. One is to consume less at home and increase taxes, which would, in effect, save money that needs to be sent abroad for oil. However, this would result in a reduction in the standard of living in West-

ern society.

The other method is simpler: print more paper currency, give it to the Arabs, and hope for the best. While it seems incredible that Western countries would follow such a course, this in fact is what happened in the USA in 1975 and 1976. The reserve assets—the amounts of currency and gold in the European and American national accounts—did not decline during 1975 or in 1976. Obviously, the money sent abroad was basically newly printed currency. Or, to put it somewhat differently, the American government printed up large amounts of new currency, let it flow through the system, and a good deal of this extra cash happened to find its way abroad to the oil kingdoms. Thirty billion dollars of new paper money was thus created.

Since prices of goods are related to the volume of currency, what happened in 1975 as well as in 1976 caused a 10 to 30 per cent increase in prices among the Western nations. It is also to be noted that, in general, prices of gems and art objects increased substantially.

For the last ten years the prices of rubies, sapphires, emeralds, and diamonds have been expressed largely in dollars. Precious stone prices are generally fairly uniform throughout the world. What this means is that if a D-flawless diamond sells for \$7,500 per carat on the diamond exchange in New York it would similarly sell for the same sterling equivalent in London, the same franc equivalent in Antwerp, and the same mark equivalent in Frankfurt. In other words, it is not so much the specific demand within a country for a precious stone or so much the inflationary picture of the country that determines the price of a diamond or coloured stone. Should a dealer in Antwerp feel that his selling price is lower than he could realise by selling the stone in Frankfurt, he would immediately ship the precious stone to Germany.

At this point, one realises a very important virtue in purchasing coloured stones and diamonds. Since the price of coloured stones is an international one, by purchasing a pre-

cious stone, one has a hedge against devaluation of one's national currency. What this means in concrete terms is that if in one year, for example, the pound is worth \$2.40, a \$7,500 per carat diamond would sell in England for £3,125. If several years later the pound is devalued from \$2.40 to \$1.65, that same diamond would be worth £4,545. Thus, by purchasing a precious stone in Britain, even if the price of the stone does not go up, one can still make a sterling 'profit' in pounds by this 'hedge' process. The reverse is also true—if the German mark or Swiss franc strengthens considerably against the dollar, the price per carat as expressed in German marks or Swiss francs might decline. In the past years, however, while the dollar weakened vis-à-vis these currencies, still one showed a profit because of the extraordinary price rise of fine coloured stones and diamonds.

In summary, therefore, where one purchased precious stones in a strong economy in the past ten years, one made a very impressive profit and where one purchased precious stones in a currency that was later devalued, the profits realized were truly extraordinary.

THE FUTURE: WHAT WILL HAPPEN TO MONEY?

It would seem that the long-range prognosis for the economies of the world would include a continuing inflationary spiral, tempered occasionally by sharp deflationary periods where prices will suddenly drop due to unemployment, over-production, or lack of bank credit (illiquidity). These deflationary periods will tend to be short-lived, and the basic long-term trend of the economies will be inflationary in character. Increasingly more money will move around the world. Because of computers and the latest communications devices, the velocity of money—how quickly it moves between banks, institutions, and governments—will increase (there may be an hourly interest rate instead of a daily interest rate in our not-too-distant future). The system will also become more fragile, and if a mistake is made, it will be made on a vast scale and very swiftly.

SUMMARY

Gems through the ages have enjoyed a 'real' value that is not possible with paper money and stocks, which are more volatile. Gems are also highly liquid and can be converted into cash quickly and with relative ease. Finally, gems are easily transportable (witness refugees fleeing during the past wars, who sewed rubies and diamonds into the hems of their clothes and sold them at a profit when they arrived in a safe haven). A ring or necklace containing a precious stone may be worn for pleasure and sold, in five years, at a price that often far exceeds what was originally paid for it.

Π

What Is a Gem?

In every culture throughout civilised man's history, men and women have adorned themselves with bracelets, necklaces, amulets, seals, and other forms of jewellery. Today all cultures in our world wear jewellery.

A Masai herdsman going into the fields in East Africa may carry a walking stick and wear a simple cotton robe, but his neck and arms are bedecked with bright bead bracelets and a red bead necklace. In one respect, he is little different from the guitar-playing eighteen-year-old girl in California, who wears a whole series of intertwined silver necklaces and turquoise rings, or from the fashionable French doctor's wife with her delicate red ruby ring.

The reasons for this fascination with gems are many, encompassing psychology and magic. I will treat this extensive subject very briefly in the following pages.

A GEM'S SHAPE

In her book, *The Universal Bead* (New York: W. W. Norton, 1969), Joan Erickson posits an interesting theory about gems which relates primarily to their shape. Dr. Erickson notes that many primitive societies, among them the Eskimos, African tribesmen, and American Indians, have used beads as currency. The beads were relatively rare and therefore



Eye beads. In all bead-wearing societies, the beads with dots on them, resembling eyes, are the most sought-after. There is a connection between beads, gems, and a mother's eyes. Photo courtesy of W. W. Norton, New York, from *The Universal Bead* by Joan Erickson, 1969.

served as an effective method of valuation. In many cultures, the most highly prized bead was one with a dot in the centre, which was called the 'eye bead' because it looked like a human eye. In fact, the Chinese character for the pupil of the eye is the same as the character for bead.

Dr. Erickson refers to psychological experiments showing that when a child is very young, one of his first means of contact with his mother and father is through their eyes. If a parent looks away, the child will begin to cry. Other experiments show that a circular mask with painted eyes, but without a nose or mouth, will elicit a smile and a favourable response from a very young infant. On a deep psychological level, therefore, gems may represent a reflection of the parents' eyes.

This could provide an answer to those people like myself

What Is a Gem?

who have wondered why the Indians sold Manhattan for a mere \$24 worth of beads. On an existential level, the beads had a value to the Indians that far surpassed the value of Manhattan Island, beautiful as it must have been in those days.

Beads=Gems=A Mother's Eyes

This eye-bead-gem is therefore a symbol of contact between the individual and the outside world. One would expect, in various art forms, to find this shape used to symbolise reassurance or the search for reassurance. Van Gogh's portraits, for example, reveal the luminescent qualities of the eyes. Toward the end of his life, Van Gogh painted at terrific speed—nearly one painting a day—and some of his finest masterpieces, such as 'The Starry Night' or 'Wheat Field and Cypress Trees,' have a circular bead pattern repeated endlessly in the sky. The sun, the moon, and the starry night appear simultaneously, and one can almost see the universe in Van Gogh's mind dissolving back into this primitive, circular, beadlike gem pattern. A gem is the centre of the world.

A GEM'S COLOUR

The colour of a ruby, emerald, or sapphire is most important, both as an indication of its value in the marketplace and with regard to psychological preference and status. There are literally thousands of shades of red, blue, and green. Each stone you are considering buying should be judged according to what shade and colour you personally like and what that colour stone might command when you decide to sell it.

In the Middle Ages, the colour blue was identified with heaven, the sky, and life after death. Blue sapphires were sought as jewels for the church hierarchy. Bishops always wore them.

Red, in most cultures, conveys feelings of vibrancy, excitement, and passion, as it is the colour of blood. Green, with its basic vegetation-like shades, carries an organic feeling and is usually regarded as soothing and optimistic.

With diamonds, it is the absence of colour, the perfect

whiteness, that makes them a 'good colour.' The pure white colour was the focal point of Herman Melville's *Moby Dick*, where the whiteness of the whale made it an otherworldly symbol of perfection. That which is white would seem to endure forever, and combined with the hardness of the diamond material, the stone has the underlying symbolism and reality of durability.

A GEM'S INTERNAL BRILLIANCE

A gem contains an inner light that can be accentuated by careful faceting or cutting. The fact that the stone has this ability to sparkle when it is turned endows it with a magical property. At one time, each type of stone was said to have magical powers against specific illnesses or evils and the wearers of certain stones were regarded as especially powerful. A ruby would be ground up and used as an antidote for heart trouble; sapphire powder in liquid would cure headaches.

Therefore, whether one considers the shape, colour, or brilliance of a stone as the source of its appeal, one is left with a feeling that there are deep-seated reasons why generation after generation has treasured the wearing of stones.

III

How to Invest in Rubies

The Bible contains frequent reference to rubies, such as 'Who can find a virtuous woman, for her price is far above rubies?' (Proverbs 31:10)

A ruby is a red variety of aluminium oxide. The red variety of this mineral, which is called corundum, is caused by minute traces of chromium. The more chromium, the redder the stone. The ruby tends to grow in crystal form and is part of the hexagonal crystal family. It develops over millions of years under the ground. Sometimes crystals work their way up through the ground because of geological disturbances. They might then be carried by rivers to points far from the original concentration of ruby crystal underground.

MINING FOR RUBIES

Where did the rubies of biblical times come from? Most likely they came from the ruby mines at Mogok, Burma, where the finest shades of rubies are still mined. Ruby mining has always been primitive. The mine is essentially a well, hand dug by a few people, often a family, to a depth of ten to thirty feet. A man is lowered by a rope pulley system to the bottom, where he scrapes up layers of gravel. The gravel is then lifted in buckets to the top of the well. When the day's scraping is finished, the miners sort the gravel for possible ruby crystals.

This system is still used today because it prevents the careless crushing of the valuable ruby crystals found haphazardly imbedded in the rock. Ancient cutting tools have been found at the Mogok mining site, giving archaeological proof that mining for 'ruby rough,' as the uncut crystals are called, has been going on since prehistoric times. The chips of crystal rock are eventually cut and faceted and sold to travelling gem merchants.

Geologists to date have been unable to perfect a system that can detect an underground ruby deposit. Wells are dug in a hit-or-miss fashion wherever ruby crystals are seen on the surface. Sometimes the veins of accompanying minerals are traced and mining is based on an educated guess, but usually this method, too, is doomed to failure (99.9 per cent of the time the presence of crystals on the surface signifies nothing).

In the mountainous valley at Mogok and in Sri Lanka, the people have for many centuries, through exceedingly hard work and at great risk, scraped the surface of the earth and wrested tiny bits and pieces of these beautiful, rough stones.

Mining areas have historically been fairly dangerous places for outsiders. In ancient Burma, for example, miners were required to give the king any ruby rough that would yield a stone greater than six carats. Consequently, many large stones were broken into smaller parts. Burmese mines were excavated clandestinely at night: a dangerous practice, but considered necessary to avoid the king's supervision. Local miners engaged in secretive daytime mining that could be halted at a minute's notice in the event of a visit from royal inspectors.

This pattern of local people mining for themselves and fearing outsiders is common today in Thailand, Brazil, Colombia, Kenya, and other parts of the world. In Colombia, for example, there are bandit miners who carry guns while they mine, and the Colombian government recently had to send in the army to introduce a semblance of law and order.

From the mining areas throughout the world, the rough stones are sent to more civilised, safer trading centres, often far away from the mines, to be cut. The stones are seldom cut at the site of the mine. Gem dealers come to the trading centres to buy the cut and faceted output in large lots.

In Burma today, because the mines are so ancient and have been so carefully worked over, there are very few top-quality pieces of rough left. The situation is further complicated by the Burmese government, which is carefully building a socialist society and opposes freewheeling capitalism. Consequently, there is no active gem centre for buying and selling rough in Burma. Nor is there centralised, well-financed export cartel that might successfully market coloured stones on a worldwide basis, as exists in Russia for its diamond output. What does exist is a series of fairly small, frequently undercapitalised coloured stone dealers and a highly fragmented, worldwide coloured stone market.

So small is the supply of rubies and so close-knit are the dealers that the following anecdote represents a common occurrence. A fairly large retailer placed an advertisement in a New York newspaper to sell a 14 carat ruby, priced at £125,000. This stone was, in fact, recognised by a dealer as one that he had passed up in Bangkok. Another dealer had bought the ruby in Bangkok in partnership with still a third dealer; the latter shipped the stone to New York and had it mounted in a ring at a French jewellery mounting house, which did a lovely job of bringing out the splendid colour inherent in the stone. The ruby was then given on a six-month consignment basis to the retailer who advertised the ring.

Even if the stone had been less than 7 carats, it probably would have been recognised as there are so few fine rubies available. One could even give each stone in the market a name! Quite often dealers can recognise the stones, having seen them before in the Far East, Europe, or in New York.

JUDGING THE COLOUR OF A RUBY

The colour of a ruby and other precious stones is critical in judging origin and market value. In the case of a ruby, the shade is determined by the chromium deposits within the stone. The amount of chromium in a ruby varies to an infinitesimally small degree among mining sites in Sri Lanka, Burma, Thailand, Cambodia, 'Afghanistan, and, more recently, Kenya; but it can make all the difference between a £3,000 stone and one of the same size that is worth less. A Thai ruby has often increased in percentage more than a Burma ruby over the past few years.

One of the talents that marks the expert in coloured stones is the ability to remember shades of red within rubies and to keep that memory clear and accurate over many years. Because diamonds have been standardised to such a great extent by the Gemological Institute of America, this colour memory for a diamond dealer is no longer as important. He can simply say, 'In the early 1970s I sold a 3.22 carat round diamond D-flawless stone for £5,200 per carat.' Or, 'I sold a 3.22 G-colour VVS I stone for £1,600 per carat.' The colour and clarity (flawlessness) grades serve to recall the exact stone for the dealer.

But the coloured stone expert must remember, for example, the balance among the blue, violet, and orange shadings within the red ruby. The investor, likewise, must be knowledgeable about the different shades of red that connote a ruby's origin. You can seek advice from a reputable dealer—always a good idea even for those who have trained their eye—but it is important to have a grasp of the essential differences yourself. The following simple chart may help.

CHARACTERISTIC COLOURS OF RUBIES

Burmese Ruby

Finest shade is full-bodied red with a touch of orange in it at the very centre of the red spectrum. Called 'pigeon's blood' or 'Burmese red.' A blackish, blu-

ish red stone or one with too strong a hint of pink is of lesser quality.

Sinhalese Ruby More pink variety of red, called 'Ceylon red' in gem dealer shorthand.

Thai Ruby

Slightly violet shade of red, called 'Siamese red,' and often exceedingly brilliant.

African Ruby

Somewhat brownish shade of red.

Unfortunately, colour differentiation isn't always simple. One can sometimes see a Burmese stone that is pink or a fine Sinhalese ruby that has a deep red colour. There is no doubt that Marco Polo would have called a very pink Burmese ruby a Sinhalese ruby. Likewise, a spinel has a peculiar cast of red that is generally unmistakable, a kind of deep, raspberry purplish cast or, more commonly, an orange shade of red.

The Bank Melli in Iran houses some of the world's finest rubies along with many spinels. There is proof that when the original collections were formed over the centuries by the Moghul rulers in Delhi, little differentiation was made between the spinels (a different gem, which crystallises in a different fashion and is chemically different) and the rubies. If the spinel had less purple and contained a more natural red shade, it was probably considered a ruby. In those times, there was a stone called a 'balas' ruby, which was actually a spinel. Only after these gems had been carried off by the Nadir Shah of Persia, and scientific testing of the stones completed some two hundred years later, could the spinels be distinguished from the rubies. The price of a ruby can be one thousand times greater than that of a spinel because of the ruby's greater rarity and beauty. But have no fears for the Iranian treasury despite the profusion of spinels. There are many rubies left over for even the rainiest days in Teheran!

Gem dealers and buyers are not always in agreement about the origin of a stone. A dealer might say: 'Here is a nice 3 carat Burmese ruby,' and the buyer might immediately protest, 'That's not Burmese, that's Sinhalese. Can't you see all the pink in that stone?' And because there has been no precise method of measuring the colour shades of coloured gems, this argument and its variations often lead to zesty disputes.

A fascinating aspect of determining whether a ruby is pink

or red has always been that the colour is dependent on the light it is seen in—in a shop window along Fifth Avenue; in a room with an overhead incandescent light; in a broad, outdoor Indian setting; in an overcast Northern natural light; in an Amsterdam gem office. Each of these lights has a distinct effect on how the human eye views the ruby. One of the gem dealer's distinctive talents must be to add or subtract in his mind portions of the colour and brilliance that he sees, so he can make allowances for being in Amsterdam, in India, or inside a New York retail establishment with incandescent lighting.

A June afternoon in Bombay, aside from the fact that it may be 110 degrees outdoors, will emit a light so overpoweringly bright that the ruby will take on a magnificent deep red colour with a vibrant cast of brilliance. Perhaps this is why gems are so highly prized in India; the sun seems to reveal all the inherent possibilities of the beauty of the light within the gemstone.

If the same stone is shipped to New York and examined in natural New York daylight, it will appear a considerably darker shade of red and less brilliant. This is due to the high amount of pollution over New York and to the fact that New York lies farther from the equator than Bombay. But Amsterdam light is even greyer than New York daylight! And finally, under an incandescent light indoors a ruby will appear to be more brilliant and will sparkle more, but the colour might change enough to make the ruby look a bit more purple.

There are two possible solutions to the problem. Socrates said that if a man is wise enough he can sit in his own home in his own chair and wait, and the whole world of knowledge will stream to his doorstep. At the very top of the gem profession today there are men who sit at their desks and examine each stone offered them under their own, never varying lighting conditions. At first I thought these men had become so wealthy that they did not want to face the rigours of travelling to the far corners of the gem world. However, I now see that by standardising the light they have greatly reduced their chances for unpleasant surprises in the purchase of gems.

The other possibility, however, is the more adventurous one, the riskier one, the one that leads to seeing more gems, the one that Marco Polo used, namely buying under any light, but examining the stone in as many lights as possible within that environment. A gem dealer in Bombay, on that sunny afternoon, would hold the ruby at the window and look at the stone. He would then examine the stone in the shade. He might take it indoors and examine it under artificial light. In general, he would try to play with the ruby at different times of the day—when the sun was more intense, and then less bright—so that he could achieve a balanced idea of how the stone really looked.

As inexact as this seems, it has been employed for generations and is still used today.

WHAT THE INSIDE OF RUBIES LOOK LIKE

Inclusions are one of the most fascinating distinguishing characteristics of the gem. They are tiny growth markings within the coloured stone or the diamond. Gems take many millions of years to grow; if there are any unusual occurrences during this long, slow period—for example, if spinel crystals are suddenly interjected into a ruby—the resulting ruby crystal will, under magnification, show a tiny spinel crystal. When the layman sees such a ruby, he will assume that this is simply a flaw or a darkish spot within the stone.

Within rubies or sapphires from Burma one can find elongated, crisscrossing needles of foreign material called 'rutile.' This rutile is so densely intertwined that if the stone is tilted at a certain angle the markings can sometimes be seen with the naked eye. This is called 'silk.' If these needles extend virtually through the whole stone, we have a silk that is characteristic of Sinhalese rubies or sapphires.

The silk in rubies helps determine whether a stone is from Burma of Sri Lanka, but there are a host of other inclusions that will point the way to the ruby being of Thai or African origin. Both Thai and African rubies are created under conditions of enormous geological pressure. Consequently, when these stones are examined under a microscope, parallel lines, which are called 'stress lines' or 'twinning lines,' can often be seen. The material has been subjected to so much pressure that the crystal has actually spun around on its axis repeatedly while growing.

HOW TO VALUE A RUBY

The primary consideration in determining the value of a ruby is the depth of the redness of the stone. A 1 carat ruby can vary between £30 a carat and £5,000 a carat depending on the shade of red. Each stone differs in its internal land-scape—the amount of chromium, the number and length of inclusions—and this can affect redness. The red colour is generally not spread uniformly throughout the stone, but is more intense in one section. Rubies are never without inclusions (flawless).

Like other commodities, supply and demand affect the price. Very few new ruby mines have been discovered in the last three thousand years. Aside from the ruby mines discovered recently in Kenya, there have been no mines of any consequence found in the last generation.

The supply of rubies, therefore, which has always been limited, is becoming smaller. It follows that the larger the ruby, the more valuable it will be (provided it is relatively free of inclusions and colour deficiencies). Fine rubies over 5 carats are considered extremely rare.

HOW TO DISTINGUISH GENUINE FROM SYNTHETIC RUBIES

Stones that are cut and faceted bend light (refract) as the light passes through them. The denser the atoms are packed within an object the more the light will bend as it hits the material. The amount of bending can actually be measured on a fairly simple instrument called a refractometer, manufactured by the Gemological Institute of America in California. The instrument ranges between 1.80 on its upper length and 1.45 at the bottom length. The higher the number

the more optically dense the material and the higher the 'refractive index.'

The degree of bending varies from extreme highs, found in diamonds, to low degrees of refractiveness, as in opals. In a highly refractive stone that is cut well one will see a great amount of brilliance. If one were to place a diamond and a ruby next to an emerald, one would immediately see that the emerald, even if well-cut and not greatly flawed, is considerably less brilliant than the diamond. Because emeralds are less densely packed than rubies or diamonds, generations of gem cutters have learned that if they make the bottom part of the stone (the pavilion section) deeper, the stone will often improve somewhat in brilliance.

If a stone is placed on a refractometer, the machine will measure the amount of light bending. If the figure, which is clearly visible on the index, reads 1.77, there is an indication that the stone is a possible corundum; if it is a red stone, as opposed to any other colour, it can be called a ruby. Glass, for example, has a different degree of bending and would not register the same figure on a refractometer. Neither would most red garnets. However, interestingly enough, a synthetic ruby would register exactly such a reading on the refractometer. A microscope would finally confirm corundum and separate a synthetic from a genuine ruby, by revealing curved striae and bubbles.

The ruby has been sought after for many centuries. Occasionally a stone that resembles a ruby, such as a spinel or garnet, might be mistaken for one and sold at a ruby price to the unwary buyer. Gem testing in the early days was virtually nonexistent. The most common look-alike for a ruby was a spinel; while the two stones can generally be distinguished from each other by a sensitive, trained eye, it is only in our century that one has been able to distinguish *scientifically* between the two red stones. The refractive reading would immediately give a reading of 1.718 for a spinel, a reading much lower than for the more densely packed 1.77 ruby reading.

In ancient times, a great deal of glass was cut and faceted to simulate rubies. Today, a refractometer or a microscope can distinguish between glass and rubies. Around the turn of the century, in Paris, a very impressive tour de force was achieved by Verneuil. He was able to reproduce synthetically a stone that had the same density as a ruby, the same specific gravity, and similar chemical constituents. He set up a tiny spatula onto which slowly fell a powdered mixture of aluminium oxide, and chromium. This powder passed through a flame before it built up on the spatula. The material which collected on the spatula in the shape of a *boule* looked somewhat like a short-stemmed wine goblet, with the spatula forming the base.

Because Verneuil's gems took only a few hours to grow, compared with the millions of years that it takes nature to create a ruby, differences do exist that betray these differing growth rates. On a refractometer, the synthetic ruby shows the same reading as a genuine stone. However, under microscopic investigation, the material building up in circular fashion on the spatula and following the curved outside lines of the goblet reveals rounded 'growth' lines. In nature, the ruby grows in a six-sided (hexagonal) pattern so that the gem, when viewed under a jeweller's loupe or microscope, will show a straight ground line pattern. A natural ruby also contains many tiny foreign crystals that, of course, are not present in the synthetic gem.

Finally, there is the fluorescence test. A natural ruby placed under an ultra-violet lamp reveals atoms and electrons within the stone that are excited and glow. If the stone is of Burmese origin, it will have a moderate red fluorescence. If it is from Sri Lanka, the fluorescence will be a bit less pronounced. Most other rubies—Thai for example—will remain very dark. If you put a synthetic ruby under an ultra-violet machine, the stone will generally turn a vivid red colour.

In summary, by submitting your gem to the refractive index test, looking at the stone under fluorescent light, and examining it under a microscope, you can ascertain if it is genuine or synthetic. If any uncertainty remains despite these tests the Laboratory of the London Chamber of Commerce will examine the stone in question and give a written certificate of authenticity to a member (such as a retail jeweller) of the Gemmological Association of Great Britain or the National Association of Goldsmiths. There is a charge for this service.

WHERE TO BUY RUBIES

You might think that the obvious place to buy a ruby, or any precious gem, would be the Far East. The fact is that each step in the miner-cutter-wholesaler-retail dealer journey adds an amount of expertise. It is difficult even for an experienced gem merchant to evaluate the worth of a stone directly from the mine, before it is cut and faceted. The layman would generally be out of his element. Likewise, Chinese gem dealers in Hong Kong or Bangkok do not look favourably on the one-time amateur buyer.

I advise you to purchase your gems from a fine retail establishment, even though you admittedly pay a retail markup. Your retailer should give you a certificate of genuineness on your purchase and can arrange for exchanges or refunds (in some cases). If you establish a good rapport, your relationship can be a mutually profitable one lasting for a good many years. Many stores are willing to purchase gems from their investorcustomers at the market price when you are ready to sell.

A common custom in the precious stones business is for a retail jeweller to act as an adviser to the investor for a fee of 5–10 per cent. It is understood that the retail jeweller will aid the investor in making a sound decision. The 'guide' is under a fiduciary responsibility to the investor.

RUBY VALUATIONS IN DIFFERENT CURRENCIES

There is yet another yardstick for computing the value of rubies, and that is rubies as opposed to the dollar or other paper currencies. We have already discussed the diminishing purchasing power of American currency since World War II. But what about money in other countries?

Unfortunately, currencies have not moved together. This

means that a 1 carat gem ruby may sell for anywhere from £3,000 to £5,000 wholesale today, depending on whether the currency in use is American dollars, German marks, or Kuwaiti dhirams.

IMPORTANCE OF VIEWING MORE THAN ONE STONE

The dealer in coloured gems maintains a large inventory of rubies. When he is shown a ruby for appraisal or possible purchase, he compares its colour with stones he already has in stock. As an investor, likewise, you should expect to see four or five rubies at the retail store before you decide to buy. You owe it to yourself to compare colour (one may be too pink), size (too small or too big), and shape. By making these comparisons, you will also sharpen your eye for colour and brilliance.

WEIGHT VERSUS PURITY OF RUBIES AND OTHER PRECIOUS STONES

In the past, when gem material was more plentiful and cheaper, only the finest grades of inclusion-free materials were used. More recently, second-grade material with various inclusions, colour flaws, and other detriments has been faceted and sold to unsophisticated buyers. In addition, a cutter may prefer to get a larger, more imperfect stone—one that will weigh more and probably sell for more money to the uninitiated—than a smaller, more perfect one. Naturally one can recut a stone; but this is relatively rare in the coloured stone and diamond fields.

WHERE TO SELL A RUBY AND WHEN TO SELL IT

Selling a ruby, as well as selling any sapphire, emerald, diamond, or other precious stone, should be done by first appraising the stone as to the current market value. After ascertaining the market value, either the stone should be auctioned or sold to a dealer or reliable retailer. An important dealer or retailer

is always keen to buy precious stones at wholesale prices. Precious stones are among the very few products for which advertisements to buy (not to sell) exist each day in major newspapers. Important precious stones can always be sold in the wholesale market.

SIGNIFICANT EVALUATIONAL QUESTIONS FOR RUBIES

1. Authenticate it as being corundum and a ruby.

2. Try to ascertain, by looking at the colour, which area of the world the stone comes from. Thai and Sinhalese rubies (of fine quality) have risen proportionately as much as Burmese rubies, although they are generally less expensive per carat.

3. With the aid of gemmological instruments, examine the internal properties of the stone and establish more definitely, on the basis of these physical findings, the origin of the stone.

4. Judge the stone in relation to its mounting. Does the mounting do the stone justice? Is the mounting too overpowering for the stone itself? How could the mounting be changed or made to better enhance the stone? Is there a way that the stone itself could be altered to fit the mounting?

5. What is the value of the stone? This is a highly subjective question, especially in the field of rubies. We shall deal with it more fully in the Appraisal section of this book. It is based on how fine the red is, how large the stone is, and, finally, how brilliant and clear the ruby is. No ruby is flawless.

6. Try to obtain a reputable guide who, for a 5–10 per cent advisory fee, can aid you in negotiations with the seller of the ruby.

IV

How to Invest in Sapphires

A sapphire is a stone that has the same chemical and physical properties as a ruby. Both are varieties of the corundum family, which is an aluminium oxide compound that crystallises in the ground over millions of years. All corundum that is not red is considered sapphire, while red corundum is ruby.

Sapphires appear in colours other than blue, including yellow, green, and purple. However, the blue shade has always been considered the most desirable and therefore the most valuable of sapphires.

The blue colour of sapphires is caused by an iron impurity within the stone. Differing amounts of iron will give different tints of blue. Sapphires with a greenish tint usually come from Australian rough. Those of a greyish or violet cast are often from Sri Lanka; those with a royal blue colour are from Burma. Sapphires with a fine cornflower velvety blue colour are from Kashmir. Thai sapphires range from a very delicate blue to a blackish blue.

MINING AND CUTTING SAPPHIRES

Sri Lanka is the major source of sapphire today; Thailand is the second. Principally, the stones are found either in the ground or on the banks of a river. In Sri Lanka, for example, the rivers carry the sapphire far from the original institute

deposit. By sorting out the gravel along riverbanks and washing away extraneous rock, miners can rescue the sapphire crystals.

This process of searching for alluvial gem deposits—deposits carried by a river—is the most ancient of mining processes. Panning for gold, searching for river diamonds, and looking for river sapphires are all somewhat similar techniques. One can spend thousands of hours hoping to recover, perhaps once or twice in a lifetime, a significantly large sapphire crystal. Frequently, the key to finding sapphires is to search where the river used to flow, not in its current location. Over the course of millions of years, geologists believe, rivers that make wide bends have tended to change direction inch by inch. Sapphire crystals may be found in the debris if stones have settled down and formed sedentary rock.

Once a Sinhalese panner has collected a goodly supply of sapphire crystals, he passes them along to a merchant who buys from all of the miners at work on the riverbank. The merchant, in turn, takes the crystals to a cutting centre. An expert planner looks at each individual crystal, holding it up to the sun to guess what is inside, where the imperfections lie, and how large a stone can be cut from that piece of rough crystal. He might be able to look into the stone only through certain angles; or the rough stone may be completely opaque from the outside and a section of it must be cleaved off for an interior view.

The Ceylon State Gem Corporation has revolutionised the gem business in Sri Lanka. As the corporation explained to my partner, Luzer Kaufman, and to me, each sapphire or ruby now exported from Sri Lanka is tested so that only genuine stones can leave the country. In addition, many mining surveys are being conducted by the State Gem Corporation. Cutters are being trained and the Sinhalese government is actively trying to modernise the sapphire and ruby business with the hope of earning more foreign exchange to speed Sri Lanka's growth. Worldwide publicity concerning the beauty of Sinhalese stones is sent to the major trading areas of precious stones throughout the world. Sri Lanka has been the largest source

of stones to the world for the last three thousand years. It is impressive to see that the government is trying to nationalise its precious stone business and assure its growth in the future.

HOW TO DISTINGUISH GENUINE FROM SYNTHETIC STONES

Because of the high price of sapphires and the great demand for them, there are large amounts of synthetic sapphires being manufactured today. The Gemological Institute of America has perfected instruments that test the genuineness of sapphires. The process for testing synthetic sapphires is very similar to the testing procedure for synthetic rubies, including the use of the microscope and ultra-violet light to detect the nature of the inclusions and the growth patterns.

Dr. Gubelin, Dr. Schubnel, and several other gemmologists have done landmark research on both microscopic and photographic analyses of gemstone inclusions. A Burmese sapphire contains rutile needles that crisscross each other in a densely woven pattern that resembles silk. If the Burmese sapphire is heavily included, the sunlight can often pick up the reflections of the silk so that they may be seen with the naked eye. This silk is certainly apparent under a 10-power jeweller's loupe and even more apparent under a microscope.

Over the millions of years that Burmese sapphires were being formed in the Mogok Valley of Burma, liquid-like inclusions were forming within the stones. Dr. Gubelin has identified a 'crumpled flag' type of inclusion: a tiny, fanshaped liquid inclusion. Amazingly enough, under 100-power magnification this fan will have a serrated edge similar to the folds in a velvet curtain. If this edge is not serrated but simply rounded, it is a sign that the sapphire is from Sri Lanka. Highly accurate pictures in synthetic shades of colour have been taken of these minute inclusions.

Dr Gubelin has also isolated patterns of inclusions that are common to the Kashmir sapphires from India. Kashmir stones are a fabulous cornflower blue colour. However, their liveliness is dulled somewhat by a velvety, foggy texture. With the aid of a microscope, a mass of internal, slender, capillary-

like rutile fragments that pervade the internal world of the Kashmir stone are apparent. Sapphires from Thailand have a large number of included crystals; deposits of minerals that entered the sapphires (zircon, pyrite, rutile, etc.) became trapped there while the stones were crystallising. Sapphires also come from Australia and from Yogo Gulch, Montana. They have a distinctive colour cast, but more telling is the fact that their included crystals and liquid-like inclusions form a definable unit. Sapphires tend to have fewer inclusions than rubies or emeralds, but the investor should not expect to find a flawless coloured stone.

COMPARISON OF PRICES OF PRECIOUS GEMS

It is interesting to note the long-term relationship between the prices of rubies, sapphires, emeralds, and diamonds. Rubies and emeralds of fine quality, in sizes above 3 carats, are more valuable than diamonds above 3 carats. Sapphires have a value of generally one-third to one-half less than rubies and emeralds. These ratios have been in existence for three thousand years, subject only to such changes in supply as the opening of diamond mines in Brazil in 1724 (which resulted in a major drop in the price of diamonds).

In this country, a sapphire rough could conceivably be cut in some six to ten hours. But that is like saying a Rembrandt canvas could be painted in an hour of diligent work. The more delicate the desired results, the more human decision and imagination will be required each step of the way.

For the last three thousand years, Sinhalese sapphires have been cut with a very deep pavilion, or bottom, to the stone—like cutting an egg in half, with the flat top of the egg as the table of the stone and the rounded part the bottom. This deep portion assures a lot of internal reflection, and Sinhalese stones tend to be very lively.

On the minus side, this large bottom half of the stone adds considerable weight to it. Since the gem world quotes prices on a per carat basis, as opposed to a per stone basis, one pays for the extra weight. Dealers derisively refer to such sapphires as having a 'Bombay back' and want to pay less per carat. Another frustrating feature of the deep pavilion is that the back of the stone cannot be seen when a Sinhalese stone is mounted in a ring. Only the smaller tabletop is visible, giving the sapphire a 10–20 per cent smaller appearance than its total weight would indicate.

It is an amusing experience to show a Sinhalese sapphire to a diamond dealer who may have a call for a sapphire. The first thing a coloured stone dealer will do when shown a coloured gem is to put it on his fingers and look down without the use of an eye loupe in order to examine the stone for colour. The first thing a diamond dealer does when shown a stone is to grip it fiercely with a pair of tweezers and immediately apply a jeweller's loupe to it. Colour in a diamond can be seen very clearly by a trained jeweller's eye through a loupe, especially when the stone is viewed through the girdle, or edge, of a stone. In any case, white is white, and the major nightmare for a diamond dealer is not that the colour may be off, but rather that there may be some incredible flaw within a stone—and that is what he is looking for.

Put a Sinhalese sapphire on a table before an Antwerp diamond merchant and invariably, within one second, he will inspect it through a loupe. The facets of a Sinhalese sapphire appear so helter-skelter and misproportioned that from the diamond dealer's viewpoint the cutter might as well have been drunk while he cut the stone! Nothing could be further from the truth. Sinhalese sapphire cutters have a most difficult problem: the colour often radiates from one portion of the stone; other portions of the stone may be pale or even colourless. The cutter's art is to angle the piece of rough in such a way as to bring this spot of colour closest to the table of the stone. Symmetry is invariably sacrificed to achieve depth of colour.

In addition to newly mined sapphires from Thailand and Sri Lanka, large numbers of very fine stones are appearing throughout the world via secondhand jewellery pieces. At auctions and through estate settlements, a New York gem dealer can buy quality stones that often may be superior to stones found at any given time in the Far East.

MELEE

When shopping for loose gems, you can see thousands of carats of small, round stones approximately 2 to 3 mm. in diameter. These stones are called 'melee,' the French word for confusion. They are sold in large boxes by the thousands, and their colours vary markedly. Ring manufacturers worldwide buy these stones to set with diamonds in cocktail rings and other jewellery. A typical cocktail ring might contain five sapphire stones worth £2 each and five diamonds worth £15 each, as well as a gold mounting. The whole ring would sell for £120 to £180 in a local retail shop.

Sapphire melee, along with ruby melee, emerald melee, and diamond melee, account for the vast percentage of precious stones in the world: far greater in weight than the single carat size stones. The reason lies in the method of formation of the precious stone rough.

Generally speaking, a piece of rough is so flawed internally that only a tiny portion of it—perhaps 1 per cent—can be used to facet a gemstone. Just a little squiggle at the end of the rough is clear and consistent in colour. This tiny piece will become material for a faceted round stone.

HOW TO VALUE A SAPPHIRE

In the last three years, sapphire prices have increased by a factor of two, if not by more, and a quality gemstone on a wholesale basis sells at a price often exceeding £3,000 per carat. This is for the finest quality stone of a Burmese or Kashmir colour that is fairly well proportioned. As mentioned earlier, the best way to ascertain value is to have a comparative selection of sapphires in different shades of blue and different levels of clarity and proportion. Shade of colour is the most important price factor.

How to Invest in Emeralds

HISTORY OF EMERALDS

Like rubies and sapphires, emeralds have a long and interesting history, which I shall touch upon only briefly.

In ancient Egypt, emeralds were mined not far from the Red Sea. Judging by the quality of Egyptian emerald jewellery, we know that their stones were of a spotty, light colour variety. This tranquil green colour was much prized in the Egyptian world, although it is not very popular among dealers and investors today, as finer grades of emeralds have been discovered.

Emeralds in ancient Rome were valued for the cool, calming effect of their colour. Nero watched the Roman games in the Colosseum; when he tired, he would peer at the exhibition through emerald glasses.

It was not until much later, however—at the time of the Spanish capture of Central and South America in the sixteenth century—that fine emeralds really entered the gem world of Europe.

The first precious stones found in a mine tend to be the largest and most beautiful. The deeper one goes into the earth, the less perfect the colour and the less pure the crystallisation. When Pizarro and Cortez subdued the Americas, they claimed the great emerald and gold wealth of the Inca and Mayan civilisations for their native Spain. As these stones



These four rubies, gem quality, are 3–7 carat sizes. The upper left cushion shape is from Burma. The upper right oval shape and the square shape are more purple and are from Thailand. The small, pinkish, lower right stone is from Sri Lanka.

Photograph by John Cubitto



The Burmese variety, purer red, is the top ruby colour. As the red colour contains more orange, more purple, or more pink the price declines.

Photograph by Reid Rutherford





Top Thai ruby, square cut. Practically flawless internally.

Photograph by John Cubitto
Bottom Luminescent view of ruby—oval shape, most common in
rubies. 10 carat size. Can be worth £9,000 per carat.

Photograph by Reid Rutherford





Top These are ruby melee of small faceted stones (about 3 mm.). These stones can wholesale for £2.50 to £6 apiece, in commercial Thai quality.

Bottom Close-up of ruby melee. It is amazing how a human can put fifty-eight facets on a stone all by hand.

Photographs by Milton Moses Ginsberg



The range of colour in sapphires. Note the violet, grey, green, and cornflower shades of blue.

Photograph by Reid Rutherford



The Star of India, on display at the American Museum of Natural History, New York City, is the large, greyish blue star sapphire. The deep blue sapphire to the right (gem top quality colour) is from Burma (on loan from Precious Stones Company, New York). On the left is a star ruby, and on the bottom, the brownish, midnight-star sapphire.

Photograph by Dr. Vincent Manson



The black dotlike substances are zircon crystals imbedded within the sapphire. This photo was taken in a microscope and is a 100 times magnification. Because the zircon crystal does not have a colour halo around it, the stone is presumed to have come from Burma. This is a detail of the Precious Stones Company's sapphire now at the Museum of Natural History, New York.

Photograph by Dr. Vincent Manson



This extraordinary 94 carat Kashmir-colour, fine blue star sapphire is on display at the American Museum of Natural History, on loan from the Precious Stones Company, New York.

Photograph by John Cubitto

were the first fruits of the rich mines of the Americas, it is believed that the finest examples of emeralds came from this period in history.

Many of the first fine South American emeralds were shipped to India through the trading ports of the Philippines. Some Chinese still call emerald the 'Philippino stone.' A study of the inclusion patterns of the emeralds in the collection of the Moghul rulers of Delhi reveal that these

gems originated in the mines of Colombia.

In Pizarro's time, the mines at Muzo and Chivor had been working, but they were covered up and hidden by the Indians before the Spaniards could seize them. The mineral wealth of the Mayan civilisation was more than a sign of affluence. The Mayans believed that their gold, silver, and emeralds were direct gifts from the gods, and the gems held a prominent place in all celebrations. Given the religious significance of these precious gems, it is no wonder that the Mayan and Incan people, even under torture, refused to disclose the whereabouts of their emerald mines. A jungle enclosed these Colombian mines in much the same way that the Angkor Wat temple lay covered by the jungle in Cambodia, until it was discovered after a thousand years by a wandering Parisian tourist.

In 1895, traces of emeralds were found near Muzo, and that ancient and fabulous mine was reopened. Chivor was rediscovered in the 1920s.

There are other sources of emeralds besides Egypt and Colombia. Emeralds have been found in Russia—unmistakably pale in colour—and in large quantities (but poor quality) in Austria and India. More recently, emeralds have been discovered in Brazil, Rhodesia, Zambia, and Afghanistan, Norway and the USA.

MINING EMERALDS

Emeralds are not found along riverbanks like diamonds, rubies, and sapphires, but are imbedded in the rock itself; this accounting for the high price of extraction. Emerald

deposits are often found in conjunction with layers of mica schist. They also often run along pegmatite dykes. A small pocket of emeralds might well be located by cutting through the mica area. This is extremely laborious work.

The recently discovered mines near Carnaiba, Brazil, provide an example of what an emerald strike is like. About fifteen years ago, the Brazilian government decided to build its section of the Pan American highway, linking numerous countries in North and South America with Central America. This huge and ambitious road project meant, in effect, that people with a high degree of geological engineering skills were sent from the capital and from Rio to the very underdeveloped hinterlands. As these roadbuilders cut roads through the jungles of Brazil, they uncovered incredible sources of mineral wealth.

Rumours circulated that there were pockets of emeralds near Carnaiba. Within weeks, vast numbers of Brazilians descended upon this small town to begin mining on the most primitive scale. Tens of thousands of claims were filed with the government. The Brazilian government has long favoured the protection of the small miner; at one time there were twenty thousand mines with separate shafts going into the ground in Carnaiba.

In the centre of town, where traffic is most dense and a roundabout has been built, there exists an emerald mine of about fifty feet across and two hundred feet straight down. Similarly, in the back of stores, in front of people's homes, there are small-scale mines being dug and worked each day. Workers are lowered into the mines on ropes, where they gouge out rocks with the simplest of hand tools. Blasting is an impossibility because it might destroy the fragile emerald crystals. Once they are prised from the bottom of the mine, the rocks are hoisted up with a pulley system to be sorted and evaluated by a partner above ground. Generally, the mines are a co-operative effort on the part of three or four individuals. The output of the mines is traded either in Carnaiba itself or in Rio de Janeiro.

Carnaiba gives the appearance of being a 'gold rush' boom

town, with its tens of thousands of wandering and hopeful prospectors, its dance halls, bordellos, and its strange, transient beauty. One has a feeling that if the mines were to run out, the town would become a jungle within several weeks and its entire population would travel to another part of Brazil with the same idea of striking it rich through a combination of luck and hard work.

JUDGING THE COLOUR OF EMERALDS

The emerald reveals much of its origin through the shade of green visible to the eye. I remember a 2 carat Muzo Colombian emerald of a very rich green colour which was in our office. Upon seeing it, an elderly French coloured stone dealer said: 'This is what we used to call a wild colour—une couleur sauvage.' He explained that in Paris in the 1920s and 1930s, this particular shade of green was immediately recognised not only as coming from Colombia but as originating in Muzo.

Similarly, a more bluish green has been identified as coming from the mines of Chivor. Colombian stones in general possess a deep colour that is preferred by most collectors—in comparison to the Russian emeralds of the nineteenth century that tended towards a patchy, very pale green.

The Sandawana emeralds from Rhodesia are a very deep, rich green colour; but the size of the crystals has been so small that they are most appropriate for small, round, or melee stones.

Brazilian emeralds are characterised by an even lighter shade of colour than the Russian emeralds, although new mines have been discovered recently in which the quality appears to be more promising. Emeralds were mined in India after 1944. They had a deep bluish cast to the green and today are highly prized by dealers and investors in fine gems.

What gives an emerald this green tint? The chromium within the emerald crystal is composed of aluminium oxide and accounts for the depth of colour. If a stone has 1/100th of 1 per cent too much chromium, what will remain is a very

blackish bluish green emerald. Similarly, a 1/100th of 1 per cent difference in the chromium count might result in an extremely yellowish green stone. Grading emeralds is said to be among the most difficult tasks in precious stone dealings, and it is a terriffic help to have other fine emeralds on hand against which to evaluate the stone in question.

A large number of emeralds fall into the melee category. These stones, varying between 2, 3, and 4 millimetres in size, constitute the bulk of dollar volume of emeralds traded in the world today. Most emerald crystals are opaque, with very little usable material within a crystal. Therefore, a small, thin sliver of clear green at the edge of a piece of rough can be utilised to make a tiny round stone; that is what happens in a great number of cases.

One can see Indian coloured stone merchants travelling throughout the world to every mining centre of Brazil, Africa, and elsewhere. These dealers will buy tens of thousands of carats and ship them back to India, where they will be cut and faceted by thousands of Indian gem cutters. Gem cutting in India has existed for over two thousand years. On a roof in Bombay, for example, there may be a group of ten cutters who will use the most rudimentary of tools—a wheel that is turned by hand and a cutting device so primitive that it has not changed in several hundred years. And day after day, year after year, century after century, these Hindus, Moslems, and Jains have fashioned under that incredibly bright Indian sky the majority of the world's emeralds. The destination of these emeralds can be a ring that is interspersed with emeralds and diamonds, or simply a complicated pin or necklace using the small round emeralds.

Rough buyers purchase all grades and sizes of crystals. Generally speaking, emerald rough is sold in 50,000-piece, 100,000-piece, and even larger lots. Every rough dealer of emeralds throughout the world who is worth his salt has put aside a few fine emerald rough pieces as a kind of saving for the future. And there are, of course, legends about these dealers. One man supposedly has a houseful. Another, in Brazil, has a treasure chest containing rough that will yield

over five carats for each stone. But these are legends. The fact is that fine emeralds are becoming more scarce each day. In my observation, the vast majority of fine emeralds on the market have actually been set in pieces of jewellery for the last fifty years. Only now are they beginning to be taken from mountings and recut to give them better colour and brilliance. Very exciting emeralds have been bought in our office as part of old estate pieces of jewellery.

HOW TO DISTINGUISH GENUINE FROM SYNTHETIC EMERALDS

Synthetic emeralds are made by mixing aluminium oxide with traces of chromium under high heat and large amounts of pressure. There are two great makers of synthetic emeralds in the world today, and they are extremely secretive about their methods of operation.

Caryl Chatham and his son from San Francisco, California, have developed a most remarkable, exceedingly beautiful emerald. Chatham has priced his product in the hundreds of dollars per carat, and he refuses to discuss his production methods. Similarly, in the south of France, another technological genius, Pierre Gilson, has utilised a method of creating synthetic emeralds.

The secret in distinguishing the natural from the manmade emerald may lie in the inclusions. A natural emerald is created over the course of millions of years, and the inclusions are a shorthand diary of that stone's birth pains and growth history. The short, perhaps month-long, history of the creation of the synthetic emerald has another set of inclusions that betray that gemstone's man-made origins.

Under the microscope, one can see wispy, veil-like inclusions permeating the Chatham or Gilson emeralds. These contrast with the included crystals of pyrite, calcite, and actinolite that dot the interior landscape of a naturally formed emerald crystal.

Similarly, man-made emeralds become easily activated under ultra-violet light, appearing reddish, while natural emeralds do not generally appear to light up. This test is not hard to perform. One word of caution, however: after a few years' study, the ingenious Mr. Gilson managed to mix an amount of iron with his synthetic emeralds; this prevented any fluorescence. Nonetheless, the Gemological Institute of America has been able to analyse the chemical compositions and impurities in this emerald by means of a spectroscope, but the primary identification tool is a microscope and an ultra-violet lamp.

HOW TO VALUE AN EMERALD

There are no industrial uses for emeralds as there are for diamonds. Consequently, an emerald mine owner's only profit is from the sale of his gemstones. If there is no gem content in his mine, the mine simply cannot be worked. As diamond melee has gone up to £120 to £180 per carat for finer stones, so too, emerald melee has sharply increased in price over the past few years. It is not unusual on a wholesale level to see emeralds selling at £400 per carat of melee, which often translates into £80 per stone—a stone the size of the letter 'o' on this page.

The stones, however, that capture the dealer's and investor's imagination are mainly the bigger stones—those that are cut into carat sizes or better. Emeralds over 10 carats are a great, great rarity. However, unlike rubies, which had to be presented to the king if they exceeded 6 carats, emeralds were never placed under this constraint in Colombia or in other gem-mining areas. Consequently, we can see in the Smithsonian Institution two emeralds that are over 30 carats, of superb, sea-like transparency.

The popularity of emeralds has been so strong in recent years that most auctions offer at least one important stone for sale. Even if you have no immediate intention of buying an emerald, an auction is a good place in which to become familiar with its various shades of colour and market value.

If you want to get an idea of the full, delicate range of the emerald colours, there is no question but that a trip to the Iranian collection of precious stones would easily be the finest

education possible! Barring this, the same mechanics are involved in purchasing an emerald as in purchasing other precious gems. Ultimately, you will depend upon the reputation, knowledge, and skill of the establishment or person from whom you are buying the gem. It is thus wise to find, by means of inquiry, who in your town has an understanding ear and a stock of emeralds for sale. *And* arm yourself in advance with as much knowledge of the subject as possible.

One thing that always shocks a new investor is the fact that almost every emerald contains some blemishes or inclusions. Although it seems incredible that one could pay several thousand pounds for a stone that is not perfectly flawless, the overwhelming factor in the price of emeralds is the strength and purity of their green colour. Flawless emeralds are nonexistent!

Finally, by comparing the sizes of the stones, the shades of green, and the relative absence of flaws with the price of a stone, one can normally make a decision as to which emerald is most suitable for purchase.

VI

Comparative Prices of Rubies, Sapphires, and Emeralds in the Past Seven Years

It is rather difficult to state exactly what the price for a superb ruby, sapphire, or emerald should be, as each stone has an individual 'personality' and is slightly different from other stones. However, the price increase in the past years has been considerable. A stone should be held for a long period of time—at least five years—and the fact that prices have gone up in the past does not necessarily mean they will go up in the future.

RUBIES

In May 1969, in Geneva, a 3·25 carat 'specimen' ruby was auctioned for £1,900 per carat. A similar group of 3 specimen rubies, of 4 carat size, was sold at the Geraldine Rockefeller Dodge sale at Sotheby Parke-Bernet Galleries in New York, for £9,000 per carat (October 1975.)

SAPPHIRES

In May 1970, in Geneva, Christie's auctioned a superb 42 carat sapphire for £540 per carat. A similar quality stone, a

superb 28 carat sapphire, was auctioned in May 1975 for £2,800 per carat. Just recently, at the remarkable Geraldine Rockefeller Dodge sale in New York at Sotheby Parke-Bernet Galleries on October 15, 1975, a 40 carat 'magnificent' sapphire was auctioned for £3,400 per carat.

EMERALDS

At the Enid Haupt sale in 1972, there was a beautiful 34 carat emerald sold for £3,800 per carat. Such a stone, if it were to come on the market today, would easily sell for twice that price, which is more than three times its price in 1968, when it sold for £2,300 per carat.

For medium grade rubies, sapphires, and emeralds, price increases have also been exceptionally dramatic.

VII

How to Invest in Diamonds

THE ORIGINS OF DIAMONDS

The original source of the diamond is the very depths of the earth. Under the stable, relatively unchanging outer layer of earth is a sea of churning liquid—a molten substance, fiery and hot beyond imagination. This molten interior, or 'magma,' erupts from time to time through the earth's surface in a volcanic process. The remnants of such eruption and subsequent cooling in very rare cases create a long, thin shaft of a mineral called kimberlite, and kimberlite, in turn, contains diamond crystals in minute traces. Even today, scientists are not exactly sure of the way nature, by heat and pressure, actually crystallised diamonds.

Sometimes kimberlite and diamond crystals are weathered on the earth's surface; the crystal may come into contact with rivers and be carried away. In ancient India, such rare rivercarried alluvial stones—diamonds—were cut in very rudimentary fashion and worn as talismans and magical symbols.

As early as the time of Alexander the Great, in the fourth century B.C., diamond mines were believed to exist in India. Legend has it that these mines were guarded by snakes and terrible demons. No one could approach the diamonds. But the wily Greeks supposedly figured out a ruse whereby they would slaughter a sheep and throw the carcass into the diamond pit. The meat would adhere to the diamonds. Then

vultures would retrieve the meat and diamond combination and discard the diamonds, which would be gathered by the Greeks. Most myths and legends contain elements of historical truth; interestingly, diamonds do adhere to grease. Thus, such a story is not altogether impossible.

Diamonds played second fiddle to coloured stones in the Middle Ages, and it was only in the early part of the fifteenth century that they gained popularity. Part of the credit for this increase in popularity must be given to Louis de Berquem, a Jewish diamond cutter from Bruges, Belgium, who developed a more sophisticated system of faceting to accentuate the brilliance of the stone.

Diamonds possess two optical characteristics that are somewhat in conflict, and cutters must take both into consideration when working on a stone. One is the stone's brilliance, defined as 'the return of white light to the observer's eye.' The other is its light which spits into many colours. This is called 'dispersion.'

In the 1600s, 1700s, and 1800s, what was sought in diamonds was this quality of dispersion. Diamonds were considered to be most beautiful when they shimmered in multicoloured light. Consequently, stones were cut to accentuate this feature, and the top of the diamond, or table facet, was kept small—to enlarge it would cause less dispersion. In the late nineteenth century, however, there was a desire for balance between dispersion and brilliance, and the table thus became larger and slightly flatter in proportion to the stone.

For centuries, diamond cutting was a skill passed on within families and was very much of an experimental operation. When the Venetian diamond cutter Peruzzi was able to perfect a fifty-eight-facet stone in the early 1700s, diamonds truly came into their own.

The discovery of diamonds in Brazil in 1725 sent tremendous commercial shock waves throughout the world. Until that time, the same Indian diamond mines on the riverbanks had been worked for centuries. Indian diamond mines around Golconda employed over seventy thousand workers and were

so intensively worked that by the early 1700s, most of the diamonds had been retrieved and production had begun to fall sharply.

The decline in production coincided with the increasing interest in diamonds to balance out the reds, blues, and greens of coloured stones. Discovery of the Brazilian mines was therefore both fortuitous and timely.

When the huge Brazilian diamond mines were opened in the 1730s, diamonds were selling at all-time high prices because the supply from India had by then been exhausted. Gem merchants as well as bankers throughout the world reacted in predictable ways. First they denied that diamonds had been found in Brazil. Then they claimed that Brazilian diamonds were so hard that they could never be faceted, and were thus for the interest of collectors alone and would not have universal appeal.

The Brazilian diamond traders, a resourceful group who had to go deep into the interior of Brazil to retrieve the early diamonds, hit upon a rather clever scheme. Diamonds were transhipped from Brazil to Goa, where they were sold to London dealers as Indian-mined merchandise. After several years it became apparent that, in fact, the stones came from Brazil, and they were no more difficult to cut than Indian ones. This discovery suddenly flooded the market with diamonds, and the price fell very substantially. Within five years, however, the Dutch merchants were able to stabilise prices at their former high level by obtaining a production monopoly in Brazil.

PRICES OF DIAMONDS

In the late 1700s, Jeffries formulated his rule of squares (after Tavernier's rule of squares), which stated that knowing the base price for a precious stone (diamond) of 1 carat would enable one to ascertain the value of a 3 or 4 carat stone. In other words, if a 1 carat diamond cost £2,000 per carat, a 2 carat diamond would cost £2,000 times two times two, which would be £8,000 for the stone. Similarly, a 3 carat diamond

would cost £2,000 per carat (base price) times three times three—or a total of £,18,000.

The base price or the price of a 1 carat stone is extremely important as it is the cornerstone on which all other prices are computed. In the above example, the per carat price of a 1 carat stone is £2,000, the per carat price of a 2 carat stone is £4,000, and the per carat price of a 3 carat stone is £6,000 per carat. This geometric progression is related to the fact that large stones are much rarer than small stones.

PRICES OF COLOURED STONES AND DIAMONDS

The table in Appendix 1 contains the current prices of finequality rubies, sapphires, emeralds, and diamonds. By gem quality I mean fine colour, good clarity, and good cut.

The diamond prices are for D colour flawless stones (according to the Gemological Institute of America's system of grading). The commercial diamonds are of a medium colour (J colour) and medium clarity (VS). The prices are my own estimate and do not constitute an offer to buy or sell.

Remember that all the prices in this book are wholesale prices. The rule of thumb is that a retailer in any country must add a minimum of 30 per cent onto the wholesale cost to arrive at the retail cost in order to conduct his business. Generally speaking, any individual should be willing to pay this retail markup unless he or she is prepared to buy in prohibitively large 'wholesale lots.' It may help to note that you are buying the 'honesty' and 'expertise' that are characteristic of the retail jeweller. Because of the markup, however, gems must be considered long-term and not short-term investments.

VIII

De Beers and How It Stabilises Prices (Central Selling Organisation)

DE BEERS-ITS HISTORY

Another reason for the sharp decrease in diamond prices in the late 1700s was the political upheaval in France—fleeing noblemen were forced to dispose of their gems quickly, flooding the market with diamonds. Both the Brazilian and French upheavals did not last more than five years, however, after which diamonds resumed their upward price spiral.

Meanwhile, in South Africa in the 1800s an historic event occurred. A small child noticed a shiny pebble and gave it to a wandering Irish trader named O'Reilly (a lucky name, according to Gaelic tradition). O'Reilly showed the stone to a South African geologist who identified it as a 21.25 carat diamond!

Like the Indian diamonds, the first South African diamonds were of river origin. Small concentrations of diamonds were discovered around the Orange River and soon a full-fledged diamond rush was under way. Diamond crystals were found on the land of Vooruitzicht, the farm belonging to the de Beers brothers, who subsequently sold their property to miners at a very high price. Diamond fever spread through South Africa. Large numbers of prospectors came to the area from all over the world.

De Beers 55

The same 'panning' method used to locate sapphire crystals was used for diamonds. Outcroppings of yellowish and bluish green mineral deposits were found near the town of Kimberley and came to be called kimberlite. The Kimberley mine turned out to be the richest diamond mine to be discovered in thousands of years, and has retained this distinction ever since.

The competition for diamonds resembled the gold rush of another day. Every few feet another miner had staked out a claim and began digging into the ground. Gradually, the earth around Kimberley was dug in such a helter-skelter fashion, with so many interconnecting tunnels, that large-scale caveins began to occur.

A FEW PERSONALITIES

Two of the main characters who emerged at that time were Cecil Rhodes, known to the world as the creator of the De Beers Consolidated Mines Limited in March 1888, and Barney Barnato, a fabulous though less well-known personality. Barnato came to South Africa with his brother from the Jewish East End of London in the hopes of making his fortune as a song-and-dance man, a comedian, a boxer, basically as an all-round entertainer. After some years, he started to trade in various products, including ostrich feathers, sugar, and spices. But, as everyone knew in the 1880s, the true wealth of South Africa lay in its newly discovered diamond areas.

Cecil Rhodes, an Oxford-trained classicist and a year older than Barnato, was of quite a different disposition and character. Where Barnato was gregarious, easy-going, and shrewd, Rhodes was taciturn and careful. Rhodes came to South Africa for health reasons to stay with his brother, who was a farmer. He bought claims in the Kimberley area where the other leading claim holder was a Kimberley Central diamond mining company whose chairman was Barney Barnato.

It did not take Rhodes long to see that the area could only be worked safely and efficiently if some form of central control was established with regard to the mining. Chaos had reigned as individuals dug deeper and deeper on their claims with a total disregard for the progress of neighbouring claims. Other people's areas had even been undermined causing loss of life.

Rhodes suggested to Barnato that they consolidate and form one large company under the De Beers banner, which could market all the Kimberley diamonds. Barnato also foresaw the need for centralisation of diamond selling. However, he felt that Rhodes should sell out to him and that he, as the better trader, should be the dominant figure in the Kimberley area.

But Rhodes was determined to remain in command. Since he did not have the capital to fight Barnato, he cleverly went back to Europe and, with the aid of a consortium headed by the Rothschilds, kept the pressure on Barnato as they both tried to buy up remaining claims in the Kimberley area.

Finally, after several years of conflict, the two men came to an agreement. Barnato became one of four life governors and Rhodes the chairman of the newly formed De Beers Consolidated Mining Company, Ltd. which then proceeded to buy up other diamond areas.

In the 1890s an experimental system was worked out to supply a group of diamond merchants with the De Beers diamond production by way of co-ordinated sales at fixed prices. In 1899, De Beers controlled at least 90 per cent of the world's production of diamonds. In the next ten years new mines were discovered in South Africa; De Beers have been able to buy up these units of production.

Barnato's life did not end happily. He moved from success to success, becoming the largest builder and owner of property within the city of Johannesburg, developing countless gold-mining areas as well as factory sites throughout South Africa. Yet he suffered increasingly from bouts of melancholy; at the age of forty-six, on a voyage back from London, he committed suicide. His firm continued its operation, controlled by his brother, nephews, and assorted cousins, and has remained a dominant factor in diamonds, gold, and property.

Rhodes, a highly nervous man, also died at an early age after suffering disgrace in South Africa's political scene. The vision



The Oppenheimer family.

of these two men, however, set the stage for one of the most remarkable of modern business structures—De Beers.

In the early 1900s, another personality who would figure prominently in the De Beers history, Sir Ernest Oppenheimer, came to South Africa as a broker for a London diamond firm. He achieved a position of importance by acquiring diamond mine holdings in South West Africa. In 1926 Sir Ernest Oppenheimer joined De Beers board as a result of his company, Anglo American Corporation, investing into De Beers. In 1929 he became chairman. When the crash of 1929 hit De Beers in full force and diamond prices fell to 50 per cent of their pre-depression peak (each day fetching new, lower quotations), Sir Ernest proposed that De Beers draw even closer together. Under his guidance, what is now known as the Central Selling Organisation (CSO) was formed in the 1930s. During the ensuing depression, De Beers was able to sharply curtail production in most mines, going so far as to completely stop production in four of the five large diamond pipe areas. The far-sighted and dramatic move stabilised the price of diamonds, which fell only marginally after 1932 and

began a climb after World War II that has reached extraordinary heights.

As the head of De Beers and as founder of the CSO, Sir Ernest Oppenheimer emphasised the value of conservatism, a policy continued by his son, Harry Oppenheimer. In the period of prosperity following World War II, De Beers consistently attempted to build an extremely strong foundation for all its interlocking mining and financial interests—'hoping for the best and expecting the worst.'

The Diamond Trading Company has, over the years, built up a network of some two hundred and fifty dealers from the world's major diamond cutting centres, who travel to London ten times a year to receive 'sights' from De Beers.

What kind of people are these dealers? A brief look at the personality of a successful diamond trader will give you some idea. Diamond dealers are generally reluctant to speak about the history of their business, but it has been my good fortune to be the son of a rabbi's daughter whose father was, at the same time, a diamond dealer.

My grandfather, Gutman Gutwirth, left his home in Cra-



Harry Oppenheimer with some of De Beers' miners.



The author's grandfather, Gutman Gutwirth, was both a leading diamond merchant and a rabbi in Antwerp before World War II.

cow, Poland, and went to Antwerp, where he became a diamond broker and cutter. He had a large family of four sons and five daughters, and after he began to prosper during the early part of the twentieth century, he lived on quite a lavish scale. His speciality was his ability to peer into a rough diamond and guess how large a faceted stone could be obtained from the rough material. This ability is considered the most important skill in the diamond business. A diamond dealer must first look at a piece of rough and determine: what its internal flaws are; if there are unsightly blemishes, cleavages, or carbon spots; whether they can be cut away, leaving a smaller but clearer, more perfect finished stone; or, as is generally the case, if one cuts away the parts that have faults, is the remaining stone so small that one has lost money in

the transaction? The problem, therefore, is to obtain the largest, purest, most internally clean stone possible, given the

limits of the piece of rough itself.

Diamond rough dealers have traditionally been both quick and painstakingly careful. It is necessary, generally, to buy quickly in the rough market. But once a piece of rough has been purchased, it is not unusual, if it is of large size (yielding, for example, a diamond of perhaps 8 carats or more), to spend many months looking at the same diamond rough, trying to find the best way to cut the stone.

All my grandfather's sons became diamond dealers and travelled to France, Indonesia, Singapore, and Australia to

purchase precious stones.

My uncle Aaron Gutwirth set up diamond-trading companies in the wilder sections of Indonesia. He was a large exporter of rough stones as well as of other products. After World War II, another uncle, Bernard Gutwirth, began a large diamond-trading company in France and set and mounted diamonds into rings. A third uncle, Hendrick Gutwirth, specialised in diamond trading in Australia. Finally, my uncle Henri Gutwirth, unlike the rest of the family, remained a diamond dealer in Antwerp.

Henri Gutwirth was fascinated by rough diamonds. After the war the Diamond Trading Company had such confidence

Examining rough diamonds. The skill is in deciding how the largest, finest stone can be cut from a given piece of rough diamond. Often the diamond rough is examined for many months before the cutting plan is decided upon.



De Beers 61

in him and his family, he was given a 'sight.' He became president of the Antwerp Diamond Club and one of the most respected members of the diamond community there.

All of my uncles shared a tremendous respect for the diamond as a source of value and importance. Even my uncle Aaron Gutwirth, who became a major business figure in the state of Israel and in the Far East, continued to expand the diamond portion of his interests. He felt that diamonds somehow were magical, and that in every country and in all times people would buy them.

After I finished studying law at Harvard and began to work in the coloured stone field, I came into contact with precious stone dealers. Only then did I begin to understand the psychology and motivations of this rather amazing group of people

who are so fascinated by precious stones.

De Beers has tried to find people who will mirror its own personality: diamond dealers who, first of all, have complete confidence in the diamond itself; people who keep their personal expenses down, reinvest their profits within their own industry, work tirelessly, and encourage their own children to enter the diamond business.

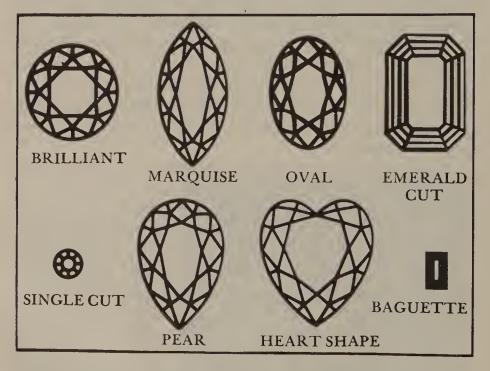
A kind of conservative sensibility permeates the CSO, a feeling that one should not talk about what one does except when necessary, and that one's actions should outweigh one's

pronouncements.

Never, in the many years that De Beers has been a public company, has the corporation tried to hard-sell its stock. In the 1960s it was a common practice among American corporations to acquire other companies by issuing shares and then, each time earnings went up, to take out large advertisements in the major magazines and newspapers proclaiming how well their conglomerate activities were doing. In retrospect, it is easy to see how foolish these activities were. Here were publicly owned companies spending their shareholders' money in order to convince more people to buy their stock at inflated prices. Earnings were juggled from quarter to quarter in a false attempt to buoy stockholder interest. Rather than try to build a truly long-term, solid business foundation,

the corporations were trying to impress their stockholders and the Wall Street analysts.

In 1976, for example, the De Beers Consolidated Mines Ltd. had remarkable financial success. On sales of £914 million the gross group profits, after tax, amounted to £228 million. This ratio is extraordinary, since for most mining companies the ratio is generally about 5 per cent. Interestingly, the company paid approximately £86.5 million in dividends. At that time the shares were selling for approximately £2 and paying a 10 per cent return, which is extremely high for the common stock of an established company. Nevertheless, De Beers shares, quoted daily in the major financial publications, had fallen from the highest they had ever been. In such a case, I am absolutely certain that if De Beers had been an American corporation it would have done two things: Harry Oppenheimer would have called a press conference in South Africa and stated that he was greatly increasing the dividend on his



Shapes of stones. The round, brilliant-cut diamond is now the standard cut. However, all shapes are acceptable, provided the diamond is cut proportionately.

De Beers 63

shares; and he would have said that since the shares were so low in price, the parent company would be buying shares on the open market in large quantities.

These two measures would undoubtedly have pushed up the price of De Beers shares to two or three times their then current value. But what would it all have meant? After all, De Beers is primarily interested in maintaining the stability of the diamond industry for all in keeping its mining costs down and its long-term diamond sales firm. In the past ten years, there has been no significant upward movement in the price of De Beers shares. They have alternately gone up and down, although earnings have risen dramatically and company reserves have increased markedly. And it must be remembered that this is what enabled De Beers to stabilise the diamond prices worldwide, and keep up public confidence in diamonds

THE POLITICAL SITUATION

Because of De Beers' extensive diamond-mining activities in southern Africa, it stands to reason that the company would be concerned about black—white relations there. The fear that blacks may eventually confiscate or nationalise white-owned businesses is a real one; but it is to be hoped that if South Africa will upgrade the quality of life for all of its people, both white and black, chaos may be avoided.

In any case, De Beers is not the spokesman for South African political leaders. To the contrary, Harry Oppenheimer has formed his own political party, the Progressive Party. He is a long-time advocate of higher wages for the black worker and for liberalisation of the national policies of South Africa. He has been a consistent thorn of conscience in the government's side.

The source of his strength in his struggle with the government has been the fact that 10 per cent of the country's exports are directly attributable to the Anglo-American Corporation, to the De Beers company, and other Oppenheimer-headed enterprises.

There is no doubt that De Beers sees the racial situation in South Africa as an extremely complex, dangerous, and important problem that must be dealt with successfully if any long-term business commitments are to be sustained, and it is the aim, policy, and desire of the company to increase black African standards. What Harry Oppenheimer has done is to diversify out of diamonds into other endeavours.

HOW DIAMONDS ARE PRICED AND HOW PRICES ARE STABILISED

The stated policy of De Beers in its last few annual reports has been to distribute enough diamonds to satisfy world demand. As important as this has been De Beers' attempt to maintain the diamond prices following the inflation rate of the American dollar as long as this is consistent with the long-term interests of the diamond industry.

If the inflation rate goes up 10 per cent during a particular year, the diamond syndicate raises its price, say, 10.5 per cent. Rough dealers receive consignments of rough, then pass along this price increase to cutters, and ultimately the increases are passed on to the retail customer. However, if a perfect D colour, internally 'flawless' stone of 1 carat which sold for £3,600 the previous year and now is offered at £4,500, no one can force the consumer to buy that stone, and he may refuse.

The assets of De Beers now far exceed £635 million, and the entire Anglo-American group has at least £1,270 to £1,900 million of additional assets that can readily be turned into liquid assets, if necessary, to support the long-term inventorying of diamonds.

Since De Beers sort diamonds into over two thousand different categories, it would be unrealistic to expect all of them to be in demand at one time. If the production or specific sizes or types of diamonds at any time exceeds demand the balance is put into reserve for sale to the cutting centres when conditions allow. It has been shown repeatedly, however, that when diamond demand falls in one area of the world, it tends to rise in another area. Even in the Great Depression of the De Beers

thirties, there were parts of the world, particularly Europe, that were quite prosperous, and the demand for diamonds was fairly brisk. Diamond and coloured stone prices fell far less than the United States stock market did during the Depression.

65

What is to keep a giant American corporation like General Motors or Du Pont from examining the De Beers balance sheet and deciding to go into the diamond-prospecting business in, say, the Congo, Sierra Leone, Angola, or Ghana? In my opinion, their reluctance to do so lies in their lack of background and expertise. Consider the following story:

In 1953, an African school child in Botswana found a tiny, low-quality diamond crystal at the edge of a cattle-feeding area. Two other cleavages were found, indicating the possible presence of diamond material. De Beers sent its geologists for

a closer examination of the Botswana area.

Botswana is a large, landlocked country eking out an extremely poor living by cattle raising. A portion of Botswana is in the Kalahari desert. The geologists proceeded to draw up extensive geological surveys of the entire country. However, after two years of probing, no single diamond crystal was found. But De Beers is truly persistent in searching for diamonds. Rather than drop the project, as most corporations would have done, the company drew up an amazing plan.

The De Beers interest in finding diamonds is always twofold: first, they want the diamonds, and second, they do not want anyone else to get the diamonds because the other party might market the gems in the wrong way at the wrong time, thereby cheapening De Beers' extensive diamond inventory, as well as reducing the public's confidence in the inevitability of long-term price increases in the stone. So the De Beers plan was simply this:

An on-the-spot team of highly trained geologists recruited Botswana citizens who collected a sample rock every ten yards. The samples were transported to the South African laboratories, where they were studied for kimberlitic material.

Looking at a map of Botswana, one can see the immense

journey these geologists made; starting in the south-eastern corner of the country, they marched northward over a period of years. No luck. Several year's later, they began to walk ten yards by ten yards in a westerly direction. It took twelve years of searching, but finally, near Orapa, a cattle post in western Botswana, a promising group of diamond crystals was found. The area was immediately core-drilled extensively, and an enormous 'pipe' of diamonds has been found. Certainly, no American corporation would have spent the time and the money for such a long-term project.

PROCESSING DIAMOND CRYSTALS

Kimberley and the other major diamond-mining areas are remnants of volcanic activities within the earth that seeped to the surface and solidified, forming a massive kimberlite deposit that contains crystals of diamonds. There are only seven major known pipes of consequence in South Africa. And even when such a so-called rich vein of diamonds is found, it is a major undertaking to extract diamonds from that deposit. Generally speaking, it takes about thirty tons of rock to produce a carat of diamonds.



The big hole outside Kimberley, South Africa. Thousands of tons of earth were removed and sifted for diamonds.

De Beers 67

It is incredible when one thinks that a 1 carat diamond ring represents truckload after truckload of rock that had to be sorted, crushed, graded, and processed. Because of the large rock tonnage, De Beers has perfected many labour-saving devices to process kimberlite. The rock is retrieved by automatic drilling equipment and loaded onto huge open dump trucks. These trucks convey the rock to large crushing bins. The rocks are then fed through a system of grills and meshes where they are sorted into still smaller sizes.

Human eyes are watching these conveyor belts as they move along, and it is extremely rare for a large diamond crystal to be lost by accident. Diamonds adhere to grease and not to water. This fact enabled a grease table to be perfected where diamonds stick to the moving conveyor and from which the other rock can be expelled, leaving the diamonds.

Finally, diamonds fluoresce. If an ultra-violet bulb is lit over the stones—and there is a technique that enables fluorescents to light up a diamond—a special mechanism can select that fluorescent diamond, automatically leaving the other nonfluorescent rocks moving along the conveyor belt. This X-ray luminescence recovery process is replacing the

grease table in most instances now.

Because of these extensive labour-saving devices, diamonds can be extracted and processed on a very economical basis. When the Orapa mines were tested intensively, De Beers concluded that the Orapa pipe was as promising as some of the large, previously discovered mines in the Kimberley area. Consequently, a huge complex was built employing the latest recovery devices. Workers from Botswana work the mines. De Beers arranged a profit-sharing agreement with the government of Botswana, giving the government approximately 65 to 70 per cent of the profits from the mines. The trick, of course, was to give away enough of the future profits to entice that government to agree to the arrangement and to honour the agreement, while at the same time keeping enough for De Beers to make the mining economically profitable.

De Beers miners receive higher wages than their brothers, the poor cattle herders in Botswana and as a result, the Botswana government has been extremely anxious to develop the mining industry. De Beers and the government have found that it is extremely important to set up a security area for the black workers.

Salaries have increased approximately 25 per cent per year for the past several years. Typically, a worker will take the money and return to his native village, where he will buy a few head of cattle or set himself up in a much-improved position. Another benefit for local governments is the tendency for the development of diamond-mining areas to create an infrastructure of roads, communications networks, and human skills that in turn will spark an economic boom throughout Africa. Standards of accommodation at the mine are the same for both black and white miners.


The Botswana mines have been so successful that they now account for approximately 22 per cent of the entire De Beers production of diamonds (2.5 million carats per year).

One reason for De Beers' success is its willingness to send geologists to any part of the world to explore the possibility of the presence of diamonds. The parent company is unceasing in its efforts to find and develop diamond-mining areas. At the same time, the top people at De Beers are extremely honest, shrewd, and tough in their bargaining methods with diamond-mining countries. This skill cannot be overestimated. Recent developments in the Middle East show that it is not enough for companies to have industrial knowledge and the technical ability to extract minerals from unyielding geological formations. If these skills are not accompanied by political sensitivity, there is an overwhelming chance that nationalisation will follow in time. Again, if these large, multinational corporations are to succeed, they must know how to give away enough and vet retain profits. Any lack of balance will result either in nationalisation or bankruptcy.

RUSSIAN DIAMONDS

New discoveries of diamonds have been made in the Soviet Union.

Since World War II, the Soviet Union has had an enormous hunger for hard Western currencies with which to buy machinery and other Western necessities that have often been keyed to Soviet economic health. It is well known, for example, that the Russians have mined gold in such unappealing localities as Siberia. The cost of production has not really entered into Soviet calculations. In other words, when gold was £14 an ounce the Russians were willing to pay £28 for labour costs in order to build up a gold nest egg. This could then be used when crops were poor for the purchase of wheat from the West and to hide the generally poor agricultural planning from Soviet citizens. Because of the secrecy surrounding most Soviet internal economic departments, the Russians have been able to hide both their inventory of precious metals and their cost factors.



The cutting wheel. Diamonds are faceted on these high-speed wheels. The wheels are coated with diamond dust as only diamond can cut diamond.

In the 1950s and early 1960s, the Russians undertook an extensive geological survey, locating several major diamond pipes in Eastern Russia, the largest of these being the MIR (peace) diamond pipe—a fabulously rich find. At first, rather than deal with the rightist regime of South Africa, the Russians hoped to set up their own marketing operations and sell diamonds directly to the Western diamond cutters and to large-scale users. In point of fact, such an ambitious programme might not be beyond Soviet marketing capability, as the Russians do have great banking and financial skills (witness their effective marketing of gold through reciprocal arrangements with large European banks).

The Russians have attempted to set up a cutting industry, which would add greatly to the value of their rough and have all the ingredients and trained personnel to set up an indigenous cutting and ring-mounting operation. It is not improbable, therefore, that we may see large-scale exports of finished diamond ring production emanating from the Soviet Union that will be marketed throughout the world.

FUTURE PRICE OF DIAMONDS

The price of diamonds is truly controlled and stabilised by the economic strategy of De Beers. Each sight that occurs, ten times a year in London, parcels out only the amount of rough that is required by dealers and can be absorbed by the world market without lowering existing prices. De Beers has also made a major effort to create international demand. This has been done through radio and TV advertising. De Beers advertisements of a sophisticated institutional nature are seen in almost every country.

More importantly, De Beers has a way of saturating every possible future market. For example, when it became obvious that Japan potentially represented a large future consumer of diamonds, De Beers made a huge investment in educating the Japanese consciousness to the beauty of gems. Rather than wait for the Japanese demand to develop slowly, the De Beers people staged a saturation advertising campaign throughout

De Beers 71

Japan, with the ultimate aim of creating a diamond-conscious people.

It is, however, interesting to note that De Beers did *not* change its system of distribution. In other words, the company did not approach one of the financially strong Japanese trading companies, such as Itoh, Mitsubishi, or Mitsui, and offer to ship them large amounts of rough so that they could set up their own cutting operations because they would be more aware of their local Japanese diamond needs. Rather, De Beers continued to ship stones to the traditional diamond-cutting centres in New York and Antwerp, as well as to Israel. Japanese diamond dealers scurried around the world in a frenzied attempt to buy enough diamonds quickly enough and to bring them back to Japan, often charging two or three times their original cost.

The De Beers company has always preferred to be the party

that calls the financial tune.

In the early 1970s, the Japanese became the third largest diamond user in the world, following the United States and Germany. However, the oil-induced recession of 1973–74 was responsible for some bankruptcies of major jewellery companies in Tokyo and Osaka, resulting in tens of millions of dollars in lost sales. Many diamond dealers in New York found themselves unpaid for the diamonds they had shipped to Japan.

Although the Japanese demand declined to a great degree by the latter part of 1974, world diamond sales of the De Beers company did not decline greatly for 1974, as compared with the previous year. In 1973, total De Beers sales were £520 million, as opposed to £568 million in 1974. This represents proof that De Beers still retains the ability, on a worldwide basis, to stimulate diamond demand even during inflationary

and uncertain economic times.

Price increases have varied according to size and quality of diamonds. An interesting fact emerges: the price of D colour (the finest colour) 'flawless' one carat stones has risen from £625 in 1970 to £4,500 wholesale in 1977. At the same time, a 7 point diamond, that is to say, diamonds that are

1/15th of a carat or about the size of a full stop on this page, have risen less by comparison. They were £110 in 1968, and the price has risen to £280 in 1977. The lesson is clear: the larger and finer the stone, the greater its potential as an investment.




These commercial quality emeralds are average colour and clarity. Each emerald would sell for £1,200 to £1,800 apiece.

Photograph by John Cubitto



Fine colour emerald. The tiny diamonds and the gold mounting account for little of the resale value; however a well-mounted emerald can be worn and enjoyed; in addition, it can be auctioned. Thus the mounting's beauty is, in fact, most important.

Photograph by Reid Rutherford



Emerald crystallises in a six-sided (hexagonal) pattern in the earth. Because of its fragility, no blasting is done in emerald mining and the recovery costs are high.

Photograph courtesy of the American Museum of Natural History



Above Ruby often crystallises in calcite. Traces of ruby are exceedingly rare with almost no new mines having been discovered in the last one thousand years.

Photograph courtesy of the American Museum of Natural History

Below Diamonds adhere to grease. Rocks with diamond crystals are poured on the grease. These rocks are then jetted with water, leaving only the diamonds sticking to the grease table.





This round, brilliant cut diamond is proportionately cut. One can see both the dispersion (the splitting into colours of the white light reflected from the stone) and the brilliance (the sparkle, or return of white light).



The heart of the De Beers system of 'sights' is the careful sorting into over two thousand grades (by size, shape, quality and colour) of rough diamond crystals. Note: Some diamond piles are yellowish.



The diamond crystal rough is marked carefully with indian ink and then is expertly cleaved (below). A mistake can shatter the stone.









Top Cut orange grossularite garnet, incorrectly called 'semiprecious.' Gems other than ruby, sapphire, emerald, and diamond have appreciated strongly over the past five years. Bottom left Cut tourmaline at £120 per carat.

Bottom right Crystal specimen that is dramatic.

Photograph by Reid Rutherford

IX

Other Gemstones

It used to be that ruby, sapphire, emerald, and diamonds were referred to by the trade as precious stones while all the other gemstones, such as tourmaline, topaz, quartz, peridot, zircon, opal, garnet, etc., were called semiprecious stones. The Gemological Institute of America has strongly objected to this term. Generally speaking, these other stones have been much less expensive than ruby, sapphire, emerald, or diamonds. However, there has been a tremendous explosion of interest in these stones over the past ten years and fine specimens of the rough crystal groups and the cut varieties of these stones have risen dramatically.

In the £3,000 'Other Gems' portfolio I suggest that fine-quality specimen crystal groups with a mounting can be purchased. Very often you can see a lovely, massive uncut tourmaline from Maine or an amethyst crystal group from Brazil. Buying crystal group specimens is a very difficult thing. The piece should have balance as well as good colour and a certain amount of dramatic aesthetic appeal. Generally, what looks most beautiful is the best investment.

Similarly, cut specimens (for example, aquamarine) that today will sell for £120 to £240 per carat in the top-quality blue colour are probably an excellent investment. Five years ago, the price of top-quality aquamarine was £30 per carat. Similarly, chrome tourmaline, which costs one quarter the price of green tourmaline, is an excellent investment.

Green grossularite garnet—called tsavorite—has been discovered and is selling for prices upwards of £600 per carat, but it still can be purchased for investment. Orange grossularite garnet, at £150 per carat, is also a lovely and dramatic-looking stone.

In general, the best way to enter the investment field, as far as these stones are concerned, is to go to the hobby shops and spend a good deal of time window-shopping. As the prices are lower here, one can assemble a large number of specimens for a modest investment.

X

Gem Appraisals for Owners and Estate Trustees

Two important concerns of the potential gem investor are how much the stone he is considering is worth and how much he will be paid for it when he decides to resell. In economics, the ease with which one can sell a stock or bond or any other investment is referred to as 'liquidity.' One of the reasons that the American stock market has remained so powerful is that if one wanted to sell, say, £30 million worth of IBM stock in a day, it could be done without seriously adversely affecting the price of IBM shares.

Coloured gems and diamonds do not have this kind of liquidity. But the whole point of investing in precious stones is that they are meant to be held over a long period of time. They are an 'ace in the hole,' not to be used in the opening or even in the middle of a card game, but rather to be held almost to the end, if at all possible.

Suppose you inherit a 3 carat ruby from your grandmother. The Laboratory of the London Chamber of Commerce will ascertain whether the stone is a genuine ruby. You have done your homework and you know your stone's colour and possibly its origin. You now think you want to sell the stone.

The next step is to obtain an appraisal. One problem that arises with appraisals is that the appraiser generally asks the

purpose of the evaluation. If the stone is being appraised for estate tax purposes, there is likely to be one price; if it is for insurance purposes, a second price. If you are showing the stone to a retailer and say, for example, 'What's it worth?' expecting the retailer to purchase the stone, his appraisal will be on a third level. Finally, if you show the stone to an appraiser with a view to buying a matching stone for the same amount of money, it will be yet a fourth figure.

Such a prodedure is extremely discouraging to anyone hoping to find the value of his ruby listed daily in the paper. Take heart. Paintings, antiques, objets d'art, and a host of other items suffer from a similar lack of standardised appraising. The trick is to find a reputable, honest dealer or retailer who will be willing to give an accurate estimate of what a stone would cost or fetch in today's market, and who would be likely to submit the highest bid. Armed with a rough idea of these valuations—even though there may be a spread of from 20 to 30 per cent between the bid and asked figure estimates—you can properly decide on a course of action: to sell or hold for future sale. An appraiser should be judged as one would judge any professional. Apply the following criteria:

Investigate his technical background. Has he been trained at the Gemmological Association of Great Britain—or does he have the 'experiential' equivalent of such training? (When a person has looked at gems for many years, the handling of them is often as good as, if not better than, gemmological

courses.)

Next, what is the reputation of the appraiser in the jewellery field? Often, your local jeweller can give you information on the character and competence of appraisers in your area.

An appraiser should have either a large stock of coloured stones and diamonds or access to them. He can arrive at an infinitely better appraisal if he has comparison stones than if he is working entirely from memory.

Finally, an appraiser should reveal openly and fairly all he knows about the stone in question. His primary responsibility is to the person to whom he is giving the appraisal.

XI

What You Can Learn from Auctions

Auctions are an excellent place to examine and learn more about precious gems. By all means attend them to sharpen your eyes to gem colour and obtain some indication of the market value of jewellery and stones. But beware: the major buyers at auctions are usually dealers who either have a specific customer in mind for the gems or who want to complete the layout of a bracelet or necklace. They are willing and able to bid higher for the piece than the average layman.

The principal auction houses are Christie's and Sotheby's. Together they bring in a total of well over £150 million a year in fine art and gems.

Although there is a mystique surrounding the major auction houses, you *are* welcome. For a few days before a sale, prospective buyers may examine the rings and other pieces of jewellery to be offered at the sale. The auction houses have developed a high level of expertise in evaluating what is suitable for auction and in which market the auction should take place. For example, Sotheby's may advise a client to sell a ring in New York, London, Zurich, or in other cities throughout the world.

Briefly, the conduct of an auction follows this pattern: the auction house accepts a ring from a client, places it in an

auction, and prints a catalogue for that sale. About one month before the auction, these catalogues are sent out to the mailing list. The description of the ring might read something like this.

Lot No. 58. Sapphire and diamond ring, Van Cleef & Arpels. Platinum mounting set with 30 round diamonds weighing approx. 3.25 cts., centering a cushion-shaped sapphire weighing approx. 12.50 cts.

estimated selling price: £10,000

The description would normally be accompanied by a lifesize photograph of the ring. If the stone is an important one, the picture might be in colour. Do not expect information on the quality of the stone or its origins. It is seldom given.

The estimated value of the above piece—£10,000—is what the Sotheby experts think it should fetch in normal times at an open auction.

At the same time, the seller of the ring may place a 'reserve' price of, say, £7,500 on the piece. This means that if no one in the hall bids more than £7,500, the auction house will buy it back on behalf of the consignor.

The commission for selling gems at Sotheby's in London is a flat rate of 10 per cent. In the USA at Sotheby Parke-Bernet the commission ranges from $12\frac{1}{2}$ per cent for individual lots over \$15,000 to 25 per cent for lots below \$1,000; there is also a minimum charge of \$35. Christie's commission is 10 per cent.

Generally speaking, the auction houses try to have their estimates match what they think the piece should bring. It seems to me that they have a good record of accuracy in the field of pricing jewellery.

Finally, in all auctions of any kind, in any city, and at any time there is the distinct danger that several dealers will pair together to buy as a group and thus avoid truly competing against each other. This has the effect of keeping the price artificially low, leaving dealers free, at a later time, to manœuvre among themselves and decide who should get the stone and at what price. In the trade this is called the 'knockout.'

The investor wishing to buy or sell precious stones through an auction would do well to seek the advice of a dealer. This advice on such points as quality and market value is generally worth the price of the dealer's commission—usually 5 to 10 per cent. Our firm, as well as most traditional firms, will provide this service.

An examination of past years' auction catalogues reveals an incredible rise in prices. In 1972, for example, the Enid Haupt emerald, a 34.30 carat deep green stone, was sold at auction in New York City for \$385,000. Four years earlier this stone had sold for 40 per cent less. Today, it is estimated in the trade that this same stone might fetch close to \$750,000, a rise of 300 per cent since 1968. In 1971, at a Sotheby Parke-Bernet auction in New York, a 44 carat sapphire sold for \$60,000. Three years later, a stone of similar quality and size was sold for \$200,000.

XII

Investment Portfolio: Gems for £3,000, £12,000, £60,000, and £1,000,000

£3,000 INVESTMENT PORTFOLIO

Ruby

For £3,000 one can buy a 1 carat Burmese ruby relatively free of silk. The stone should be brilliant and can be cut in an oval, cushion, or round shape. Any of these shapes are acceptable. Or a 2-3 carat Thai ruby. This is a more brilliant stone and it can be larger than the Burmese stone, Or a 2-3 carat Sinhalese ruby. This will be slightly pinkish. It can be cut in any shape—round, oval, or cushion. The origin of a coloured stone is not as important as the quality of the stone.

Sapphire

A 2 carat Sinhalese sapphire sells for £900 to £1,500 per carat and can be purchased relatively free of silk. Or a 1-2 carat Burmese stone for £3,000. This will be deeper in colour and less brilliant. Or a 3-4 carat very fine Thai sapphire, brilliant, but a darker blue shade.

Emerald

From .8–2 carat stone. A £3,000 stone can be bluish green or yellowish green Colombian material. This stone will not be flawless; however, it should have a good deal of brilliance and have consistent colour throughout. Inclusions in emeralds (as well as in rubies and sapphires) are unavoidable.

Diamond

A 1 carat D, E, or F colour flawless stone can be purchased for approximately £4,500. This stone has appreciated three-fold in the past five years. It should be accompanied by a certificate from the Laboratory of the London Chamber of Commerce or GIA stating its colour and flawlessness.

Other Gems

Fine-quality specimen crystal groups with a mounting stand can be purchased from the following materials: tourmaline from Maine, either limpid blue (not the dark variety) or yellow green; amethyst quartz from Brazil (difficult to tell if it has been artificially treated); pyrite from Elba, Italy; rose quartz crystals from Arkansas; as well as several others. There should be a contrast between the different colours of specimens. The crystal groups should have a sense of dramatic-looking brilliance. The specimens should be carefully stored away from the dust inside a cabinet.

Gem Cut Stones

Tourmaline from Maine offers a wide range of colours to the collector-investor. Blue, yellowish green, red, and purplish red are colours much sought after. 5–10 carat sizes can be purchased for £60 per carat; thus a collection of ten 5 carat stones can be formed for £3,000.

Cut Garnets—Rhodolite Garnets

Grossularite garnets and almandite garnets can be purchased for between £30 and £60 per carat. If purchased in a

clear uniform colour, free from invisible inclusions, £3,000 will buy a magnificently integrated collection of garnets.

£12,000 INVESTMENT PORTFOLIO

Ruby

A 2 carat Burmese stone, fine colour, little silk. *Or* a 4–5 carat Sinhalese ruby, very brilliant, pinkish. *Or* a 4 carat Thai ruby, slightly purplish, should be relatively clean of internal inclusions.

Sapphire

Kashmir is almost unobtainable, but a 2-3 carat stone, if it has a good colour, is always a good buy. Or Burmese sapphire 3 carat stone with no silk visible through the table. Or Thai sapphire, 5 carat, relatively free of inclusions and very brilliant.

Emerald

2 carat stone, Colombian origin. Good colour, not flawless. Flawless material is nonexistent. Can be bluish green or any shade of green, but should be lively.

Diamond

2 carat D, E, or F colour, flawless. Should be accompanied by a certificate from the Laboratory of the London Chamber of Commerce or the GIA.

Crystal Group Gem Specimen

One can sometimes see massive crystal groups of gem quality. These have increased dramatically as museums are big buyers of such crystal groups. *Or* malachite, tourmaline, topaz, peridot, and kunzite are good gem specimens. *Or* other

cut coloured stones. I would recommend that for the £12,000 investor four groups of £3,000 cut stone portfolios be established in the quartz, tourmaline, beryl and topaz family of minerals.

£60,000 INVESTMENT PORTFOLIO

Ruby

4-6 carat Burmese ruby, top colour, little silk on table. This stone should be of museum calibre. Or Thai material, 6-10 carat, almost flawless. Colour not purple red. Or Sri Lanka origin, 6-8 carat, not too pink, little silk.

Sapphire

Can be from Kashmir, Burma, or Sri Lanka, 5–10 carat stone should be very lightly included, if at all.

Emerald

4–6 carat emerald. It is better to get a 6 carat lightly flawed stone than a larger size with heavy inclusions. Colour is all-important.

Diamond

5–7 carat D, or E, or F colour flawless stone. Round shape is better, preferably cut close to ideal proportions.

For a large investment of £60,000 I recommend the above four stones and not the so-called newcomers, although the newcomers, such as tourmaline and topaz, have shown explosive price rises in the last twenty years.

Rubies, sapphires, emeralds, and diamonds have historically—for the past thousand years—been investment vehicles. Therefore, I would advise sticking to them when considering a large purchase.

£1,000,000 investment portfolio—or how to set up your own gem museum

If you happen to have a million pounds that you don't know how to use, I think the best thing would be to form a museum collection of precious gems from all around the world. About seventy years ago, J. P. Morgan did just that. He was offered a collection as a block by Mr. Kunz of Tiffany & Co. Morgan bought these gems and gave them outright to the American Museum of Natural History in New York City.

It's not too late today to consider the formation of a similar collection. Such a dream collection might contain fine cut sapphires from Sri Lanka, Burma, Kashmir (India), Thailand, Australia, and Cambodia. Similarly, one could have fine cut emeralds from Colombia, Brazil, Rhodesia, Tanzania, and Pakistan. Finally, it might contain fine cut rubies from Burma, Sri Lanka, Thailand, Kenya, Cambodia, and Afghanistan.

Diamonds could be displayed under a microscope, which would be visible from a special opening in a glass case. Various shapes of diamond rough crystals from South Africa as well as from Russia could be displayed. Large specimens of topaz, tourmaline, quartz, and many other stones, along with pictures of the mining areas and the cut varieties of those stones, could be assembled. Commercial as well as specimen quality could be collected and displayed.

There is no question that there is considerable interest in the environment today. Precious stones, which are among the most beautiful things that exist in nature, serve as a reminder to all of us of how beautiful the earth can be. With tens of thousands of young people interested in 'rocks,' such a museum would be a welcome addition to any community.

What would be necessary, and most desirable, would be to combine fabulous examples of gems at their best with the less beautiful, but equally important, geological crystal specimens.

Once such a collection is assembled by an investor, many institutions could be prevailed upon to accept and display it.

Appendix 1 Current Prices of Rubies, Sapphires, Emeralds, and Diamonds

Table 1

CURRENT WHOLESALE PRICES OF COLOURED STONES AND DIAMONDS OF FINE QUALITY PER CARAT PRICES (all prices are in Sterling)

Carats		Ruby	~ 4	Sapphire	1	Emerald	Dia	Diamond
	GEM	COMMERCIAL	GEM	COMMERCIAL	GEM	COMMERCIAL	D FLAWLESS	COMMERCIAI
	Ŧ	¥	j	Ŧ	ť	J	j	J
	3,600	360	1,200	300	4,200	1,800	4,500	1.000
2	4,200	200	1,400	400	6,000	2,100	7,300	1,600
3,	5,500	1,800	1,500	, 009	7,200	2,400	9,000	2,000
4	000,9	2,100	2,000	200	7,700	3,000	10,000	2,100
N	11,000	3,300	2,400	850	8,500	3,300	11,000	2,200
9	15,000*	4,200	2,700	1,000	9,000	3,600	11,500	2,300
7	18,000*	4,800	3,000	1,100	9,700	3,800	11,800	2,400
∞	*000,72	000,9	3,600	1,200	11,500	3,900	12,000	2,400
6	27,000*	009'9	4,200	1,300	13,000	4,200	12,500	2,500
10	30,000*	7,300	4,800	1,500	15,000	4,500	13,500	2,700
	,							

* Almost unobtainable

Table 2

HISTORY OF DIAMOND PRICES

These wholesale prices (in Sterling) are for internally and externally flawless diamonds D colour, in a round, brilliant-cut diamond.

		Value per	Total for
	Weight in Carats	Carat	Diamond
1968	3	£1,250	£ 3,750
1970	3	1,700	5,100
1972	3	1,900	5,700
1974	3	5,000	15,000
1976	3	7,000	21,000
1977	3	9,000	27,000
1968	2	800	1,600
1970	2	1,250	2,500
1972	2	1,350	2,700
1974	2	3,600	7,200
1976	2	5,500	11,000
1977	2	7,200	14,400
1968	1	500	600
1970	1	625	625
1972	1	750	750
1974	1	2,200	2,200
1976	1	3,250	3,250
1977	1	4,500	4,500
1968	1/2	300	150
1970	1/2	330	165
1972	1/2	350	175
1974	1/2	590	295
1976	1/2	750	375
1977	1/2	1,050	525
1968	1/10	110	11
1970	1/10	120	12
1972	1/10	130	13
1974	1/10	180	18
1976	1/10	210	21
1977	1/10	280	

Table 3

MEDIUM QUALITY DIAMOND—SLIGHTLY FLAWED
(VS, J COLOUR) (in Sterling)

	Weight in Carats	Value per Carat	Total for Diamond
1968	3	€, 400	£,1,200
1970	3	500	1,500
1972	3	575	1,725
1974	3	1,200	3,600
1976	3	1,500	4,500
1977	3	2,000	6,000
1968	2	350	700
1970	2	450	900
1972	2	500	1,000
1974	2	1,000	2,000
1976	2	1,250	2,500
1977	2	1,600	3,200
1968	1	230	230
1970	1	290	290
1972	1	350	350
1974	1	600	600
1976	1	750	750
1977	1	1,100	1,100

Table 4

DIAMOND COLOUR CLASSIFICATION

	GEMOL. INSTI- TUTE OF AMERICA	СІВЈО	BRITISH SYSTEM	FRENCH SYSTEM	GERMAN SYSTEM	SCANDI- NAVIAN SYSTEM
DLOURLESS	D	Excep- tional White	Finest White	Blanc Excep- tionnel	River	River
	E					
	F	Rare White	Fine White	Extra Blanc	Top Wesselton	Top Wesselton
EAR	G		Wille	Diane	Wessellon	Wessellon
	Н	White	White	Blanc	Wesselton	Wesselton
	I	Slightly Tinted	Commercial White	Blanc Nuance	Top Crystal	Top Crystal
	J	White	Top Silver	Legere-	Crystal	Crystal
IGHTLY ELLOW	K	Tinted White	Cape	Teinte		
	L		Silver Cape	Teinte	Top Cape	Top Cape
	M	Yellowish				

Learning about Gems— A Visit to Gem Museums Throughout the World

THE AMERICAN MUSEUM OF NATURAL HISTORY, NEW YORK CITY

One day, while I was sitting in my office, a most extraordinary thing happened. A man came to show us some sapphires, among which was a lovely, deep colour blue star sapphire estimated at roughly 94 carats in size. Most star sapphires come from Sri Lanka and are quite grey in colour. Often the star pattern—which may be seen if there is a direct overhead light source, and which is due to internal crisscrossing rutile needles within the stone—is not too distinct. In the case of this stone, however, the colour was truly extraordinary and the star was excellent.

I considered this star sapphire to be far superior in colour to the famous Star of India, which can be seen at the American Museum of Natural History in New York. It is ironic that the most famous coloured stone in the United States became famous after Murph the Surf had stolen it in 1963.

The dealer who was offering this star sapphire was clearly aware that we were most interested in the stone. So, using the same technique that Marco Polo used, he immediately tried to sell us the other stones he had with him. After

protracted negotiations, we bought some of the other sapphires. We then began discussing the price for the 94 carat star, which was presented in a right setting and had come from an estate.

What intrigued me was the fact that this was one of the few times in years of looking at gems that I had seen a stone that I believed to be far superior to a museum-quality piece.

The gem world in New York conducts business at a much quicker pace than in the Far East, where there is a long period of beginning offer, counter offer, etc. I had a feeling that if we did not put in a strong bid for this stone, the man would take it to another dealer who would purchase it immediately. I experienced excitement and trepidation. Was this stone really superior to the Star of India? The price asked for it was extremely high by trade standards, and if it was not of museum quality, it was no bargain. We also believed that the stone had changed hands several times among New York City dealers before arriving at our office.

The shade of the colour of this blue star sapphire was a very deep and rich blue—much more reminiscent of the Burmese shade of colour than the Sinhalese shade. In the gem world, when one is shown a stone like this, the seller generally claims the stone to be of Burmese origin, while the buyer generally claims that he believes the stone is from Sri Lanka. The appellation 'Burma Origin' generally connotes a finer colour stone. The very top colour grade for a sapphire is the so-called Kashmir colour, which is a rich and deep velvety cornflower blue. The stone need not have been mined in Kashmir, as those mines only yielded stones from 1860 to 1920. Occasionally a Burmese sapphire will exhibit this Kashmir shade of colour, but it is extremely rare for a Sinhalese sapphire to reach this fantastically delicate hue.

We decided to take a chance and purchase the sapphire on the spot, along with the other sapphires. There were two choices once the transaction was completed. One was to show the stone in the marketplace and try to sell it immediately at a small profit; the alternative—most appealing to me—was to go to the museum and check if the stone was of such high quality. I called Dr. Vincent Manson, curator of the gem collection, Department of Mineralogy, of the American Museum of Natural History in New York City, and told him I believed I had a stone that was superior to the Star of India. He replied enthusiastically, 'Well, Mr. Zucker, if you would like to show it to me now, I would like to see it.'

I went to the museum the same day with my sister. Before going to Dr. Manson's office, we stopped at the gem case that contained the Star of India. At that time (before the Guggenheim Pavilion of Gems was opened at the Museum) the gem case for star stones contained three important gems: the Star of India; the Midnight star sapphire, a purplish mauve-coloured sapphire; and the exquisite 100 carat star ruby called the DeLong Star Ruby.

Nearly every school class in the New York City public and private school system is taken to the Museum of Natural History to see these famous gems, among other exhibits. Many years before, when I was ten years old, I too had visited the J. P. Morgan Collection of Precious Stones.

On the day we were to show the star sapphire to Dr. Manson, there was a group of schoolchildren around the museum case. I removed the 94 carat star sapphire from my pocket and casually asked one of the schoolgirls which stone she preferred—this 94 carat stone or the Star of India. She replied, 'That one is blue, mister, and the Star of India isn't.' It seemed very clear to me that our sapphire was far superior and fitted extremely well with the three stones already in the museum collection.

Dr. Manson was thrilled to see the gem. He called it extraordinary and asked about the price. I politely declined to give a price quotation, but said that I would be interested in having the stone displayed at the museum for a certain length of time since I felt that it was an aesthetic complement to the J. P. Morgan Collection. I mentioned that our office thought it was definitely a gem of Burmese origin and wanted to know what he thought. He put the gem under a microscope and fiddled around awhile with the dials. Suddenly he cried out with joy: 'Look at that!' Dr. Manson is one of the most highly respected mineralogists in the world today, and he has done a great deal of work on tiny inclusions within gems. Under his 100-power microscope one could see a tiny crack that looked almost like a little hole in a piece of glass with shatter marks about it. This, Dr. Manson explained, was a zircon crystal imbedded within the sapphire. Mystery of mysteries, if this zircon crystal did not have a circle of light around it (a radioactive halo), the stone was presumed to be of Burmese origin. After sighting several other minute crystal inclusions, Dr. Manson told us that he believed the stone was of Burmese origin.

The Museum decided to accept this fabulour gem on loan and it may now be seen in the gem case directly alongside the Star of India.

THE SMITHSONIAN INSTITUTION, WASHINGTON, D.C.

In the Smithsonian Institution, Dr. Paul Desautels has expertly and tastefully arranged various stones which serve to demonstrate the shades of green found in emeralds. The 'Spanish Inquisition' necklace has many emeralds dating back to the original pre-Colombian mines in South America. The stones are a deep velvety green and are smoothed and rounded, but not faceted. They were probably mounted in this necklace at least three hundred years ago.

A few feet away, in another case, is a 38 carat emerald, again of a matchless colour—this time faceted precisely into an emerald-cut form. This stone also offers an example of how faceting can enhance the brilliance of a stone, bringing out all the nuances.

The Smithsonian also houses several large sapphires, for example, the 423 carat Logan Sapphire and the 198 carat Bismarck Sapphire, two stones that display very fine shades of blue sapphires.

There are quite a number of extraordinary diamonds in the Smithsonian, among them the dazzling Hope Diamond with its sapphire blueness. The Hope Diamond can now be traced back to one of the stones that Tavernier brought from India and presented to Louis XIV of France.

THE BANK MELLI, TEHERAN, IRAN

While it is somewhat impractical to consider going to Teheran to see gems, there is no question that their collection of coloured stones and diamonds is the finest in the world today. These gems were primarily a part of the ancient Indian collections of precious stones. In 1739 the Nadir Shah, a Persian ruler, captured and sacked the city of Delhi. Delhi had been ruled by a long line of Mongol leaders who placed a great value on gems. The Nadir Shah took the booty back to his capital city, Meshed, Persia. The treasure moved around a great deal throughout Persia and even through Afghanistan. People lost their lives trying to retain these gems.

In the late nineteenth century, Nasir Ud-Din Shah opened a museum in the Golestan Palace, where he planned to show his gems to travelling guests. Finally, in 1938 the gems were made part of the National Bank of Iran—an extremely important fact in gem history, as these gems today are collateral against the currency notes issued by the Iranian government, and are valued at £3.5 billion.

In 1960, the gems were placed on exhibit in the national bank, the Bank Melli, in tastefully lit cavernous vaults. The arrangement was done by Boucheron of Paris, one of the finest gem retailers in the world.

Because the gems are collateral, the Shah of Iran has taken great pains to make them accessible to his people as well as to tourists, with a view to bolstering confidence in the fiscal integrity of his government. In addition, the Iranian collection represents a link with all parts of Asia. The diamonds, for example, came from the Golconda Mines in India, the same mines that yielded the fine stones that Tavernier, the gem merchant, wrote about in his Six Voyages of Jean-Baptiste Tavernier. Fabulous rubies from distant Burma and remarkable spinels from Sri Lanka are also part of this collection.

Two cases in the Bank Melli are devoted to emeralds. One contains a box of cut emeralds, mostly cabochon. It had been believed that the finest emeralds from Colombia were taken

back to Spain and Portugal by the conquistadores. However, upon seeing these boxes of emeralds in the Bank Melli, one realises the correctness of Tavernier's assertion that the finest emeralds of Colombia were sent to the Philippines, where they were sold to the Indian maharajahs.

Why is this so? After all, one would think that the first duty of the Spanish explorers would have been to return the finest gems to their motherland. The fact is, however, that then as now gems are most highly esteemed in the East, where they command extravagantly high prices. It is therefore not surprising that in the long run these stones seem to flow from West to East.

In the Iranian collection, one sees emeralds of incredible quality scattered almost helter-skelter among the cases. A 100 carat deep blue green cabochon rests in a tray with about two hundred cabochons ranging in size from 20 to 100 carats. These stones were the cream of the Muzo, Colombia, (velvety yellowish green mine quality), as well as diggings from the El Chivor mine, which are a deep blue green colour.

Also in the Iranian collection are swords embedded with large emeralds bearing inscriptions lauding Persian rulers. There is one belt buckle composed entirely of Burmese rubies, eighty-four in number. The large 11 carat stones are of the finest pigeon blood colour.

This Iranian gem collection was enlarged in the eighteenth and nineteenth centuries to include examples of European workmanship. Some fine, naturally yellow South African diamonds which were cut on the palace grounds in the late 1800s are exhibited. It is interesting to note that the Iranian sensibility preferred naturally coloured yellow diamonds over flawless white diamonds. While there are some white diamonds of very large size in the collection, these were part of the original Indian treasure trove seized by the Nadir Shah, cut in the old Mongol style—very flat top and only one series of step cuts on the crown.

In visiting museums, of course, it is well to remember Somerset Maugham's dictum that after one hour one's eyes get tired, and it is probably better to visit a museum often and for shorter periods of time than to race through and see a great deal with exhausted eyes.

EUROPEAN GEM MUSEÙMS

Europe has always had kings, queens and other fabulous collectors of gems. It is no wonder that throughout Europe one can visit extraordinary collections which will train the viewer's eye to appreciate the finest of coloured stones and diamonds. Such visits will also deepen an appreciation of the history of the civilisation of Europe which has to a great degree been written in precious stones.

Aside from the splendid collection of crown jewels in London, a visit to the Victoria and Albert Museum is a voyage through the history of jewellery making. One can see fine Renaissance enamelling along with necklaces of emeralds fashioned in the eighteenth century. The entire collection is carefully described in books available in the museum.

In Germany there are two extraordinary collections of historic and important precious stones. In the Treasury of the Residenz Palace in Munich, for example, one can see an extraordinary figure of St. George mounted on a bejewelled horse of agate. St. George's armour is encrusted with sapphires and he leans down to attack the dragon which contains the finest coloured emeralds from the Muzo and Chivor mines.

In Dresden we have many superb examples of South German jewellery of the sixteenth century. There is a Moor carrying a tray holding emeralds in matrix. The colour of this emerald crystal is considered to be the finest shade of green. In the cabinets in the Green Vault in Dresden, one can see a dazzling array of rubies, sapphires and emeralds collected by German nobility of that century.

In France in the Galérie d'Apollon, Musée de Louvre, aside from the historic Regent Diamond, one also sees some rare stones such as a heart-shaped hyacinth which forms the heart of an imperial eagle fashioned in the first half of the seventeenth century.

In Italy in the Museo Degli Argenti in Florence, there are

exhibited thousands of pieces of fine Italian-crafted chairs, dishes, goblets and jewellery from Renaissance times. Italy, throughout the Renaissance, exported crafts from Venice and Florence all over the world. We are not surprised therefore to find a Renaissance enamelled jewel portraying a gondola of natural pearl carrying a beautiful Italian countess being serenaded by two troubadours.

This jewel and others illustrate all forms of Italian life and mythology. I would recommend therefore in addition to the above museums that the following museums be visited:

The Treasury of the Prado, Madrid; The Swedish Treasury, Stockholm; The Rosenburg Castle in Denmark; The Secular Treasury in Vienna;

and, finally, if possible, the great jewellery collections in the State Armoury in the Kremlin and in the Hermitage, USSR.

The Gemological Institute of America and Various European Gemmological Institutes

The Gemological Institute of America was founded by Robert Shipley with its parent office in Los Angeles. Mr. Shipley's dream was to have the Institute launched on a firm scientific foundation. The late Dr. Edward Wigglesworth of the Boston Society of Natural History wrote the first GIA coloured stone course.

An educational institution where one could take courses utilizing microscope techniques, and study precious stones was created. In addition, the GIA offered a professional gem analysis and testing service to both the jewellery trade and private individuals. Because it was during the Depression, and because, in fact, there were very few scientifically trained people involved in the jewellery trade, the Institute got off to a slow start. However, under the guidance of Richard T. Liddicoat, Jr., director (in Los Angeles), Robert Crowningshield (who heads the New York City office), and Bert Krashes, the Institute has grown in importance each year. It is a non-profit-making organisation which sponsors both correspondence courses and a six-month in-residence programme in gemmology that can lead to a graduate gemmology

diploma. Approximately 350 Americans hold its graduate gemmologist diploma.

In addition to these lengthy courses, shorter one-week classes are offered in diamond appraisal, coloured stone identification, jewellery designing, jewellery repair and stone setting, etc. Anyone with a week to spare and about £150 can learn to distinguish between a genuine topaz and a glass imitation, between a naturally coloured diamond and one that has been treated to induce colour, or to recognise a diamond that has been treated with laser beams.

The GIA has perfected the use of a spectroscope to test for the identity as well as the origin of colour in certain precious stones, although the courses employ the microscope as the primary diagnostic instrument.

In both California and New York, the GIA maintains large gem trade laboratories where excellent gemmologists write reports on diamonds and coloured stones which have been submitted to them. A real breakthrough came when the GIA succeeded in establishing an extremely accurate system of grading both the colour and clarity of diamonds. The best colour of diamond, which is a truly colourless white diamond, is called a D colour diamond. An E or an F colour is also a white diamond, but it is less white than the D colour. After F, the colours descend from G to Z, with the bottom range being extremely yellowish. The letters J to K show a trace of yellow in a face-up position, which can be seen even by the untrained eye.

The diamond is also inspected with 10-power magnification and is examined for internal flaws, fractures, inclusions, presence of black 'carbon spots' (rare), and so on. If the stone is flawless under $10 \times$, it is so graded on the report. If it has flaws, depending on how close to the centre of the stone the flaws are and their seriousness, the stone can be graded as follows:

Flawless. Complete absence of internal or external flaws or faults of any description when graded under $10 \times$ binocular magnification.

- Internally flawless. A complete absence of internal flaws or faults, but with minor identifying surface characteristics such as growth lines, small naturals, or extra facets.
- VVS 1-2. Minute inclusions such as a feather or pinpoint that are seen with difficulty even by the trained eye under $10\times$.
- VS. Small inclusions that neither affect the appearance or durability of the diamond and cannot be seen with the unaided eye.
- SI. Fairly obvious inclusions under $10 \times$ magnification with the lower end of this grade containing stones in which the flaws may be visible to the unaided eye when observed through the back of the stone, but not in a face-up position.
- Imperfect. Those diamonds in which flaws can be seen with the unaided eye and are serious enough to lower the durability of the stone.

The nature of the inclusions found in a diamond is fascinating; more than twenty different minerals have been identified as crystals in diamond, including diamond itself, garnet, and peridot. As a matter of fact, the study of these inclusions is the basis for learning a great deal more about how, when, and where diamonds were first formed in nature.

Stones will often be sold with the agreement that if a certificate from the GIA is not issued, the sale may be cancelled or the stone's price reduced. I suggest that people buying very fine diamonds today ask for accompanying certificates stating the colour and clarity classification for the particular stone in question. The cost for a report on a carat stone is £20; the cost on a 10 carat stone, £100.

A number of years back, many diamond dealers objected strenuously to being told by these 'scientists' what a diamond colour or quality was ascertained to be. However, with the passage of time, even these traditional diamond merchants accept and appreciate the GIA certificates. As a result, the work of the GIA laboratory is very much in demand. This service has brought the GIA a great amount of prestige, and

has established worldwide respect for their diamond-grading integrity.

The system of grading varies from country to country. In France, for example, there is much less standardisation of classification grades. A certificate may be issued on the basis of what can be seen through a 2-power loupe, a 6-power loupe, and a 10-power loupe. Similarly, in Belgium and in the Far East there is no gemmological institute of the size of the GIA. Therefore, one can see why at some point the important diamonds from any cutting centre or any precious gem-trading centre eventually find their way to the GIA for grading and certification.

In the coloured stone field, because of the innumerable shades of colour—the myriad tints of red, the large number of delicate shadings of green, and the many nuances and degrees of blue—the GIA has been unable thus far to set up a colour standard for rubies, emeralds, and sapphires. However, this is a subject which is getting the increasing attention and effort of the GIA staff, and it will not be surprising if a workable system emerges in the near future. The Institute will issue a certificate as to whether a stone is a genuine ruby, emerald, or sapphire, a synthetic stone, or glass.

Rabbi Nahman of Braslov, one of the great Hasidic rabbis and storytellers, once said, 'God never repeats himself.' Nothing in nature, including people, is the same as anything else. There is always a difference, however slight it may be. After all, why do the same thing twice? This is one of the factors that make gems so fascinating. For each is an individual with characteristics which make it at least slightly different from any other gem. An Indian merchant I once met claimed he could remember every ruby and sapphire over one carat he had examined—and he had seen many!

In addition to visiting museums, reading gem books, and going to pre-auction sale exhibitions, anyone interested in diamonds and coloured gerns would do well to take a course at the Gemmological Association of Great Britain. This association can also provide details of courses and evening classes available throughout the country.

THE EUROPEAN GEMMOLOGICAL INSTITUTES

Throughout Europe there are very fine gemmological associations. In the United Kingdom, the Gemmological Association of Great Britain also offers an excellent correspondence course leading to a degree in gemmology. In addition, there are now plans for the London Laboratory of the Chamber of Commerce to issue certificates as to the colour and purity of diamonds. How will these certificates compare to the certificates already being issued by the GIA of the USA? Briefly, throughout Europe it is believed that the CIBJO system (Confederation Internationale de la Bijouterie, Joaillerie, Orfevrerie des Diamants, Perles et Pierres) will be accepted. This system dovetails into the GIA Institute colour classification system. (See Table 4.) It will be possible in France, Germany, the United Kingdom and in many other European countries to submit a diamond and get a grading of exceptional white for example. This will correspond to a grade of D or E in the USA. Similarly, a rare white or white grading will correspond to F, G and H colours in the USA. Finally, the word yellowish corresponds to the GIA M classification. The CIBJO system, like the GIA certificate, would be issued by a non-profit-making scientific laboratory and the certificate should normally carry acceptance throughout the world.

In addition to the Gemmological Association of Great Britain, there is a fine Italian gemmological association in Milan and important associations in Germany and France. Dr. Gubelin also issues certificates from his laboratories in Switzerland.

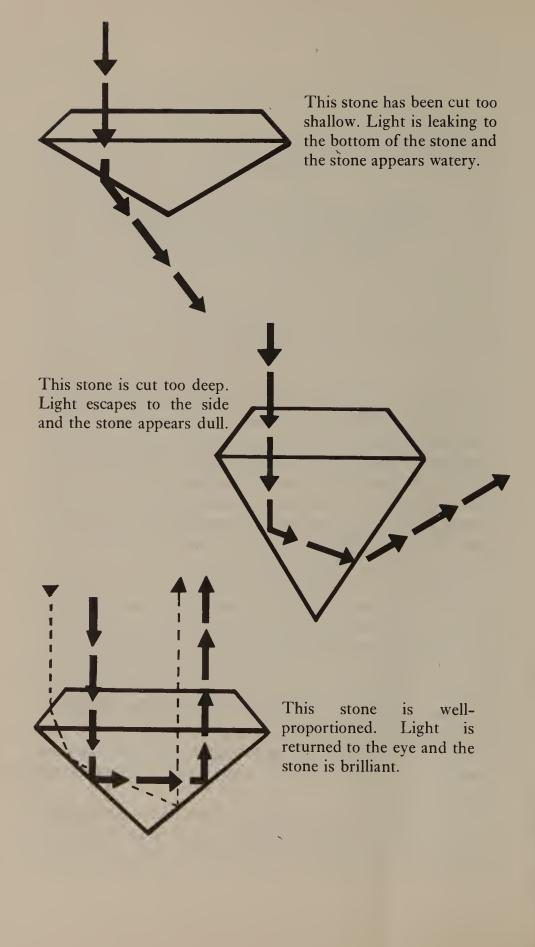
It is to be hoped that in the future there will be one standard grading acceptable throughout the world. This, in my opinion, would lead to great improvement in the worldwide diamond field.


The Evolution of Jewellery and Cutting Techniques


Since Biblical times, there has been a slow, but constant, evolution in emphasis from the style and workmanship of the jewellery mounting to the stone itself. Archaeologists have discovered beautiful emerald necklaces from the early dynasties of Egypt. Although the settings are designed in a spectacularly simple manner, the emeralds themselves are generally of a poor quality and unfaceted. The gold workmanship, though, is of the highest standards.

Similarly, if we visit the international museums and see the fabulous collections of Medieval and Renaissance jewellery, we can appreciate the extraordinary workmanship of European jewellery makers. The finest artists of the Renaissance had a much stricter period of apprenticeship than a painter has today. Ghiberti, for example, began as a goldsmith in the fourteenth century and only later became a painter. Botticelli, a consummate painter, was also trained as a sculptor and goldsmith. The result of this interdisciplinary training was that jewellery was sculpted, crafted, and finished in an artistic and meticulous fashion.

In examining a boat-shaped pendant from the Venetian school of craftsmen of the sixteenth century in the Morgan collection in New York, we can see that the pendant, perhaps







The parts of a diamond.

six inches high, is an exact-scale reproduction of a Venetian trading ship. The sails are of finely worked gold, the bow of the ship is enamelled, and natural pearls dangle playfully from the bow. Coloured stones (rubies, sapphires, and emeralds) mined in India and in remote Burma stud the edges of the deck. These coloured stones, however, were chosen primarily for their colour. The style of cutting was en cabochon—having a rounded top. If such a stone was faceted, the faceting was crude—en table—with only one rudimentary, flat surface. Occasionally one sees a flattish-top stone, also called the 'table' cut. But stones were primarily cut and set for colour, exhibiting little brilliance.

The enamelling was a very slow process. If any faults remained through the final enamelling, continuous buffing of the enamel would remove these imperfections on the surface, and the piece might be re-enamelled to give a more perfect top layer of enamel.

The piece would often be built around a natural pearl of fairly large size. Sometimes the pearl served as a dangling portion to the 'boat,' or it might serve as the torso of a mermaid or sea triton. These pendants were highly imitative of nature, with movable parts that would swing when they were worn.

It is a testimony to the high degree of craftsmanship that went into these pieces that their worth today far exceeds the value of the individual stones making up the pieces. In a recent European auction, for example, a ship pendant fetched upwards of £36,000.

In the 1640s, stones were cut in 'sixteen facets.' What this means is that diamonds, then coming in increasing numbers from India and Brazil, could be cut and faceted to unlock the brilliance within the stone. Light could enter the stone and, as a result of the phenomena of optical reflection and refraction, could emerge and 'sparkle.'

Investors generally are more concerned today about the quality and colour of the stones. A piece that is not quite so ornate but has a fine-quality stone or stones may command a greater price at auction than a Renaissance 'work of art.'

The prices of raw materials for ring mountings-gold,

silver, and platinum—have soared recently. The movement of gold from £14 an ounce to £90 an ounce has not substantially increased the value of any mounting. A rough rule of thumb for any fine piece of jewellery in the £3,000 to £5,000 range is that the mounting costs between 10 and 20 per cent of the value of the whole piece. The remaining value is accounted for by the stones themselves. Gold and silver have had a continuous, more or less equal relationship over many centuries.

The USA fixed the ratio between gold and silver at 16 to 1 for quite a few years around the turn of the century. More recently, however, silver has declined substantially vis-à-vis gold. Platinum has always been a rare metal, and with any minor increase in demand, prices for platinum have moved upward very sharply. Silver has tended to sell over the last few years at £3 an ounce, platinum at £90 an ounce, and gold from £90 an ounce.

Gold may be used in different degrees of fineness, expressed as fractions of purity—24 carat gold, for example, being completely pure, 18 carat gold less pure, and 14 carat gold still less so. Absolutely pure gold, without the addition of any alloy, does not have sufficient hardness to be an effective jewellery metal—so that some amount of debasement—an addition of an alloy—must be employed. It is essential that 18 carat gold or better be used in any piece of jewellery. The 14 carat variety seems to be gaining popularity in the United States, but 18 carat gold remains most popular in Europe.

It seems very foolish to me to spend thousands of pounds on a fine stone and mounting, and then to save a few pounds by using 14 carat instead of 18 carat gold. This lessens the value of the ring at a European or a Far Eastern auction.

Gold can be yellow or white. I regard white gold, however, as a substitute metal and advise against its use. White gold does not have the strength of platinum and is used because it is cheaper than platinum.

There are general styles and theories of the use of yellow gold or platinum in the mounting of the ruby, emerald, sapphire, and diamond. Historically, it has been fashionable to use yellow gold for rubies, as yellow is considered a more flattering colour alongside the red ruby. Emeralds, with their softer nature, have usually been set with gold prongs, although these, in turn, can be soldered onto platinum. In the case of sapphires, it has been more common to use platinum—and yet it is quite permissible, even stylish, to use yellow gold.

The History of Fabergé: The Ultimate Craftsman

The mounting of jewellery is the art of placing a gem within a setting that will enhance the inherent qualities of the stone itself. The current feeling is that the gem should count for the major part of the value, with the setting secondary. I consider this a terribly cold-blooded approach. Just as one would not think of framing a fabulous Rembrandt painting in a perspex frame, so, too, one should try to choose a proper setting for a gem. If the setting is a beautiful one, there is always the chance that the piece as a unit—gem plus setting—will be regarded as a work of art and be worth much more than its constituent parts would bring separately.

Fine mounting of jewellery is never a matter of luck. It is always the result of long years of training and extremely careful preparation.

The greatest jewellery craftsman of the nineteenth century was Fabergé, a French Huguenot whose ancestors had left France because of the persecution of the Protestants. They settled in Russia, and Fabergé became the court jeweller to the czars. Fabergé, a most remarkable man, wanted to assemble a group of international jewellery experts, true specialists in their fields. He hired Finns, Letts, Slavs, Hungarians, Frenchmen, and Italians, and provided them with luxurious quarters in St. Petersburg and Moscow.

The late 1800s in Russia saw the greatest concentration of wealth in the fewest hands. Russia was industrialising rapidly. Because there was no middle class, the money flowed directly to the czars. Once Fabergé gained the confidence of the ruling class, cost was no object in the production of fine jewellery.

Fabergé set up a factory in Moscow that employed seven hundred workers, each with his own workbench, each working on clocks, watches, rings, brooches, necklaces, or small fantasy objects of exquisite art. Some craftsmen would prepare designs for these pieces and others would execute them. Fabergé himself did not work on any of the pieces, although he purchased the coloured stones and diamonds to be used. He roamed through the factory of his seven hundred craftsmen and peered over their shoulders. If a piece did not meet his most exacting standards, he would take the hammer he carried at all times and smash the piece. This system, which does not seem to be in accord with modern psychological techniques of support and encouragement, nevertheless produced incredibly perfect jewellery.

The height of Fabergé's art is represented by his famous Easter egg presents, created each year for the Czar and the Czarina. Easter in Russia has always been a very special time. It is both a celebration of the coming of spring and a religious holiday—almost a melding of Christmas and Easter into one. On a piece of gold and finely powdered, perfectly formed coloured enamel, Fabergé's workmen would encrust rubies, sapphires, emeralds, and diamonds, creating an egg two inches to ten inches high. This egg opened, and from within might come a rooster or other animal that sang a tune or made various motions. All these movable parts would be created by Fabergé's expert watchmakers.

A few of these eggs have been sold at auction over the years—with a recent sale bringing £150,000 at a Geneva auction. The stones within these Fabergé pieces of art are not extraordinary, although they are perfectly matched. But there is no doubt that Fabergé kept alive for future generations standards of workmanship that go back through the Italian Renaissance to ancient cultures.

Two Men Who Preferred Gems
to Paper Money
and the Stock Market:
Marco Polo and Louis XIV

MARCO POLO

Marco Polo is probably the most famous gem dealer of all time. While he was growing up in Italy, his father, Nicolo Polo, and his uncle, Maffeo Polo, decided that there were more opportunities in Constantinople in the precious ruby, sapphire, and emerald trade than in their native Venice.

The Polo family, accordingly, left their beloved Venice in the early part of the thirteenth century and went to Constantinople. After several years there, upon hearing reports of the fabulous wealth of the Tartar and Mongol kingdoms, they decided to travel to the East, with the idea of both buying and selling gems in that barely known kingdom of Cathay. It took them three years to reach the court of Kubla Khan—the voyage was considered so dangerous that the Polos were afraid to bring Marco along.

In those days, when a gem dealer travelled and arrived in a large community, on the first day of his stay he would present a few of his finest gems as a gift to the monarch. This gift would show him to be a man of discriminating taste and a welcome addition to the community. He would then be a guest of the monarch until he left. On the last day of his stay in that town or kingdom, the monarch, in order to show the gem dealer what a beautiful and gracious ruler he was, would give some gems as a gift to the trader:

By giving and receiving gifts, the Polos thus wended their way across the Persian Empire, through the Gobi Desert, until they came to the court of Kubla Khan. After receiving their precious stones, Kubla Khan was entranced with the Polos. They were probably the first Europeans to visit the East. Kubla Khan was a man who combined extraordinary military ruthlessness with a great sense of aesthetics and intellectual curiosity. When he found out that there was such a thing as Christianity, and an institution such as the papacy in Rome, he asked the Polos to return to Rome and bring back a hundred monks with whom he could have a discussion about the true nature of Christian belief.

He gave the Polos beautiful Chinese gems of sumptuous turquoise and jade, as well as rubies mined in Burma and delicate sapphires from the far-away island of Ceylon. With these gifts the Polos returned to Rome.

The Pope was at that time involved in his own pressing political problems, and while he did not want to pass up this opportunity to make contact with the great Kubla Khan, he somehow could not spare the resources to do so. He consequently hit upon a compromise—a few rugs, a small assortment of Venetian jewellery, and two priests.

The Polos decided to take Marco on this long, arduous trip back to the kingdom of Kubla Khan. Although the two priests had been prepared for the rigours of the voyage by the Polo brothers' stories, when the trip became difficult, outside of Tabriz, Persia, the priests deserted the Polo family and ran for their lives back to Rome.

More valuable than any rugs, than any Venetian works of art, the Polo brothers brought one great treasure to Kubla Khan: the terrific storytelling skill of young Marco Polo. When Marco Polo arrived at the court of Kubla Khan, he was nineteen years old. Kubla Khan was so taken with Marco's ability as a storyteller—his vivid descriptions of the

cities in which he had lived as a boy, Venice, Genoa, other trading cities on the Mediterranean—that he made Marco Polo his official ambassador to many parts of his kingdom.

Marco Polo would visit and trade in gems in the various cities of Kubla Khan's empire. He would then return to the court and describe in great detail to Kubla Khan how the people lived, what they thought of the Mongolian rulers, what their beliefs were, and what they treasured and hoped for.

The Polo family wanted to return to Italy, but Kubla Khan was so enchanted with his ambassador that for seventeen years he denied them permission to return home. There were very few Mongol rulers in comparison with the numbers of people they had conquered throughout the Eastern world. With a force of less than a million people, they managed to subjugate hundreds of millions of people from China to Persia, India, and Russia.

Marco Polo was amazed to discover that the Mongols had developed the first paper currency in the world. This consisted of a scrap of rice paper with rudimentary block printing on it; it was countersigned by six Mongol generals. The punishment for counterfeiting was death. The volume of paper currency was quite large, and it was accepted throughout the Mongolian empire.

Marco Polo himself would generally barter gold for gems or gems for gems. The idea of people having faith in a scrap of paper, of turning over a beautiful, rare, irreplaceable gem for a man-made scrap of rice paper, seemed miraculous to him. Marco himself put little trust in this form of currency, and his reluctance and fears for the future of this paper currency, which he expressed to Kubla Khan, later turned out to be true. When hard times came to China several hundred years later, there was a runaway inflationary period; paper currency was discontinued by the Ming Dynasty in the fifteenth century.

Shortly before Kubla Khan died, Marco Polo and his family were permitted to return to Italy. Upon their return to Venice, Marco Polo's stories about Kubla Khan and the empires of the East were at first derided by his fellow

Venetians. Marco was called 'Il Milione' because he never could tell a story about the East without saying that they had a million talents of gold, or a million people built a city, etc.

The Polos invited the cream of Venètian society to a banquet at which Marco first regaled the sceptical audience with stories of Kubla Khan. Dressed as they were in the rough sheepskins of the Mongolian nomadic tribes, a quaint, otherworldly quality clung to their stories. The Venetians were not believers, however. It was only when the Polos ripped out the linings of their jackets and hundreds of beautiful gems, which they had bought during their long stay in the East, came rolling onto the ground that these stories were accepted and treasured by the Venetians. With this combination of great experience and great wealth, the Polos became one of the leading families of Venice.

Shortly after this dinner, Genoa went to war against Venice. Marco Polo, who was the commander of a ship, was captured by the Genoese. He was thrown into jail for a year with a Genoese writer, Rusticello, who wrote down all of Marco Polo's adventures. These now form the kernel of 'The Travels of Marco Polo,' for many hundreds of years the most widely told adventure drama among the European peoples.

LOUIS XIV OF FRANCE—THE SUN KING

Another connoisseur of fine gemstones who was also offered the possibility of paper money was King Louis XIV of France. In the 1600s, his court at Versailles was known as a place where one could see truly fabulous rubies from Burma, sapphires from Sri Lanka, and diamonds from India.

The Sun King had many theories about how to live a civilised life. He had fairy tales read to him each night, never ate less than a twelve-course meal on gold plates, and felt that rubies, sapphires, and emeralds, because of their lovely colours, were appropriate for daytime wear. Colourless diamonds would only be donned at night, when their 'fire' and brilliance could add magic to his candlelit ballrooms.

An extraordinary thing happened to the Sun King late in

his reign. A Scotsman named John Law (who had studied finance in Amsterdam and gambling in Venice) proposed to King Louis XIV that he issue paper money. I would suppose that after having spent his lifetime amongst the material, real world of brocades, rugs, tapestries, coloured stones, diamonds, and silver and gold coins, Louis XIV thought this novel idea extremely bizarre. To ask a French subject to accept a piece of paper in exchange for tangible gold or silver coin seemed too ridiculous for words to Louis, and he flatly refused.

After the death of Louis XIV, John Law had greater success with the Duke of Orleans, the regent of France. The new government of France accepted John Law's proposal and the Scotsman became the most influential economist of his time. Money was printed and accepted and a great prosperity held sway in France in the mid-eighteenth century.

However, much like developments in our time, the French government secretly began to print vast amounts of paper money. Gradually, a discount was established between the worth of paper money and gold and solver coinage. At this point John Law formulated his second great innovation—the flotation of a huge stock issue. With the court's approval, he issued stock in a new company called the Mississippi Company. This company held the rights to develop the vast Louisiana territory in the western part of North America, as well as parts of India and the Far East.

John Law had engravings printed showing the cliffs of Louisiana covered with emeralds! People were anxious to get rid of their devalued paper money and used it to buy shares of Mississippi Company stock. Prices boomed on the stock exchange. Mississippi Company stock offered at 400 French livres rose to 18,000 livres within three years' time. During this period, the word 'millionaire' first came into use.

The government printed and loaned more and more money to sustain and fuel this speculation. Prices for food, rent, and clothing increased astronomically. Paper money again started to sell at a discount to gold and silver coinage. Suddenly the stock market started to weaken and completely collapsed within a year. John Law fled to Venice and died penniless. Throughout this monumental collapse of the French economy, silver and gold coinage maintained its value, as did ruby, sapphire, emerald, and diamond jewellery. This collapse so seriously weakened France that economic historians point to it as a causal factor of the French Revolution of 1789.

Glossary

Alluvial deposit. Debris and gems carried by a river; found along a riverbank

Brilliance. The return of white light to the eye; the 'sparkle' of a precious stone

Carat. 1/5 of a gram; unit of weight

Diamond. Carbon arranged in an isometric way

Dispersion. The splitting of white light into various colours. When a diamond is turned, you can see the play of colours because of this optical phenomenon

GIA. The Gemological Institute of America—a non-profitmaking, educational institute

Inclusion. The internal landscape of a gem

Kimberlite. Diamond-bearing ore

Melee. Precious stones less than .5 carat size. The bulk of diamonds and coloured stones are 'melee size'

Reflection. The return of light to the eye after it passes through the gemstone

Refraction. The bending of light within a stone

Rough. Uncut gem material; cut and faceted rough is a gem Ruby. Corundum that is red

Sapphire. Corundum that is blue or any colour other than red Sight. The parcel containing rough stones of specified categories sent ten times a year to some two hundred and fifty diamond dealers

Silk. Inclusions of rutile that are interwoven and look like silk

Spinel. A gem, often red or blue, which can resemble a ruby Synthetic Stones. Having the same physical and chemical proportions as gems, but man-made and of limited commercial value

Bibliography

BACKGROUND STUDIES

The following books cover the history of jewellery from earliest times to the present day.

Jewelry Through the Ages, by Gregor Gregoretti (New York: McGraw-Hill, 1970). Translated from the Italian, this book is sumptuously illustrated and presents an extensive history of gem cutting and the use of precious stones in jewellery. It is also a marvellously documented study of the major pieces of jewellery to be found in the principal museums and collections throughout the world.

The Great Book of Jewels, by E. and J. Heiniger (Greenwich, Conn.: New York Graphic Society, 1974). This book is a study of the stones themselves and presents the gemmological data on precious stones. Because of the size of the illustrations and the care taken in presenting them, it is a most remarkable study of the principal gems of the world.

The Story of Jewelry, by J. Anderson Black (New York: William Morrow & Co., 1974). An informative, precisely written British treatment of the gem world, this book also contains a history of jewellery from prehistoric times and is

perhaps the best study of the current and possible future trends in modern jewellery.

Jewelry from the Renaissance to Art Nouveau, by Claude Fregnac (New York: Octopus Books, Ltd., 1973). Although this is a very short book, it is clearly written and covers the highlights of style changes in jewellery in the last few hundred years.

The Art of Jewelry, by Graham Hughes (New York: Viking Press, 1972). This book contains excellent chapters that give detailed descriptions of how gold and silver are crafted.

GEMMOLOGICAL TEXTS

There have been several major studies of the methods of testing coloured stones and diamonds published by the Gemological Institute of America. *Handbook of Gem Identification*, by R. T. Liddicoat, Jr. (Los Angeles Gemological Institute of America, 1969) is considered the standard text. Similarly, B. W. Anderson's *Gem Testing* (London: Butterworth, Ltd., 1971) is an excellent standard work. And, finally, R. Webster's *Gems—Their Sources*, *Descriptions*, and *Identification* (New York: Anchor Books, 1970) is another respected study.

Of a more technical nature: E. J. Gubelin's *The Internal World of Gemstones* (Zurich: ABC Edition, 1974). This is a standard text on gem inclusions, i.e., what the inclusions within a gemstone can teach us. Dr. Gubelin is a most remarkable man—a gem merchant, scholar, and photographer. This book is extraordinarily beautiful.

Pierres précieuses dans le monde, by Henri-Jean Schubnel (Paris: Horizons de France, 1972). This book is another excellent photographic study of gem inclusions as well as a fine review of the history of precious stones.

MUSEUM COLLECTION STUDIES

Paul Desautels has written a fine study, Gems in the Smithsonian Museum (Washington, D.C.: Smithsonian Institution Press, 1972). He has also written a most exciting text on minerals as well as precious gems, The Mineral Kingdom (New York: Grosset & Dunlap, 1974).

The Crown Jewels of Iran, by V. B. Meen and A. D. Tushingham (University of Toronto, 1968). This book is a landmark study of the difficulties the authors encountered in examining the fabulous Iranian collection, as well as a most detailed study, with colour illustrations, of the splendours of the collection. An extraordinary book.

A study in Russian and English of the gems in the Soviet Union, which is historically quite accurate, is *Precious Stones in Russian Jewelry Art in the XII to XVIII Centuries*, by M. V. Martynova (Moscow: Iskusstuo Publishing Co., 1973).

BOOKS BY GEM DEALERS

There have been some books written by gem dealers that give a feeling of the profession. Lewis Kornitzer's *The Jeweled Trail* (New York: Sheridan House, 1941) is a lively study of how Mr. Kornitzer learned the gem trade and what the 1920s and 1930s were like among gem dealers in Europe.

HISTORICAL STUDIES

Of interest to the more specialised reader is *The Cheapside Horde*, by R. Wheeler (London: Lancaster House, 1928). This is a study of a sixteenth-century gem dealer's stock that disappeared in an apparent cave-in, only to be unearthed three hundred years later. It makes fascinating reading.

G. D. Goitein's Letters from Indian Merchants (Berkeley: University of California, 1974) consists of a series of letters

which were written by Jewish pearl and stone dealers who travelled to India in the eleventh century. Their correspondence with relatives and fellow stone dealers in Cairo proves that things have not changed too much in the gem-trading world in the last thousand years.

History of Diamond Production and the Diamond Trade, by Godelhard Lenzen (London: Barrie & Jenkins, 1970). This is a most thorough review of the history of diamonds throughout the world. It is an unparalleled, detailed study of the ups and downs in the pricing of diamonds in the past.

Diamonds by Eric Bruton (London: N.A.G. Press Ltd., 1970). Chapters are included on the development of cutting and polishing as well as explanations of the physical properties of diamond, how it is mined and graded.

POPULAR MAGAZINES AND GEMMOLOGICAL STUDIES

The Journal of Gemmology is published quarterly by the Gemmological Association of Great Britain.

The Retail Jeweller is a useful trade magazine.

More general magazines on lapidary are Gems and Gem Craft.

In the USA the Gemological Institute of America publishes a quarterly, Gems & Gemology, containing many fine articles of a technical nature on gems.

The Jewelers Circular Keystone Magazine, published monthly, is a readable, business-oriented review of events within the jewellery business in the United States.

Lapidary Journal (P.O. Box 2369, San Diego, Cal.) is a monthly magazine for rock and lapidary enthusiasts.

The National Jeweler is a retail, jeweller-oriented magazine that specialises in trade gossip in the United States.

Bibliography 123

Quarterly journals are also published by the Gemmological Associations of Australia and Canada, and by Istituto Gemologica in Milan.

Fine business reviews of the jewellery industry are *Diamant* magazine, *Israel Diamond Magazine* published in Ramat Gan and *Gold Schmuck* magazine published in Germany.

Finally 18 Karati is a fashion magazine from Milan which is superb on jewellery design.

Acknowledgments

No book is written in a vacuum. I would like to deeply thank the following: My remarkable father, Charles Zucker, who from the beginning advised me to write this book. I thank Luzer Kaufman for his encouragement and enthusiasm. The rest of the New York office: Willie Rosenfeld, Sang Sup Hahn, Bob Simmons, and Bernie Grosz, as well as Bertha, Cipora, Rachel, and Chumie, have aided greatly. Abroad: Kan Yue's confidence has meant a great deal to me. The help of Victor Klagsbald and Benek Borger was invaluable. Here in the gemmological world: Bob Crowningshield, Bert Krashes, Eunice Miles, and my mentor Cap Beesley have all been untiring in their help.

Photographically, John Cubitto, Peter Schaaf, and Reid Rutherford have enriched the text with their beautiful work.

Dr. Vincent Manson's advice has been most useful. The manuscript was excellently prepared by Marion Lister. The world of gems has been clarified in my discussions with my friends: Milton Moses Ginsberg, Michael and Elizabeth Varet, the other Bernie Zucker, Jeanne and Alfred Moldovan, Bob and B. B. Gray, Bill and Libby Reilly, and John Flattau. Tom Powers urged me to start. Sam Beizer aided on many technical jewellery fine points. My fellow coloured stone dealers have been uniformly helpful, as have so many others in the diamond world. I thank Jan Mitchell for his artistic

advice and Rosser Reeves for his help. I am indebted to Lotty Zucker, Nikki Zucker, as well as to Margot Zucker Mindich and Lenny Mindich for their support and suggestions. Sheri Safran's work as my agent is what enabled this book to see the light of day. Rachel is a gem, and finally, to that most beautiful of storytellers, Diane, I give my thanks.

Index

Advisory fee, 31, 33	Colombia, 9, 22, 41, 43, 46, 84, 95
Afghanistan, 24, 41, 84, 94	Colour of gems, 19–20
American Museum of Natural History,	See also specific types of gems
84, 90–93	Corundum, 29, 33, 34, 117
Amethyst, 73, 81	Courses in gemmology, 98-99, 101,
Appraisals, 75–76	102
See also Prices of gems; and value of	Crystal groups, 73, 81, 82–83
under specific types of gems	Cutting techniques
Aquamarine, 73	Bombay back, 38
Auctions, 77–79	evolution of, 103-108
Australia, 29, 34, 84	See also specific types of gems
Austria, 41	See and opening types of gener
21401114, 11	De Beers, 54–68, 70–72
Barnato, Barney, 55-56	Desautels, Paul, 93
Beads, 17–19	Diamonds, 9, 54–72, 117
Belgium, 101	
	colour classification of, 89
Berquem, Louis de, 51 Beryl, 83	
	current prices of, 86–88
Bismarck Sapphire, 93	De Beers in, 54–68, 70–72
Bombay back, 38	dispersion of, 51
Botswana, 65–66, 67–68	grading of, 99–101
Botticelli, Sandro, 103	history of, 37, 50–52
Boucheron (gem retailer), 94	processing of, 66–68
Brazil, 22, 44	refractive index of, 29
amethyst of, 73, 81	Russian, 69–70
diamonds of, 37, 51–52	in sample investment portfolio, 81,
emeralds of, 41, 42–43, 84	82, 83
Brilliance, 20, 29, 51, 106, 117	value of, 37, 46, 53, 55, 64–65, 70–72
Burma	whiteness of, 20, 38, 95
rubies of, 10, 21–23, 24, 27, 94, 95	Dispersion, 51, 117
sapphires of, 34, 36, 39, 84, 91	T 40 102
C 1 1 04 100	Egypt, 40, 103
Cabochon, 94, 106	Elba (Italy), 81
Cambodia, 24, 41, 84	El Chivor, see Chivor
Carat, 107, 117	Emeralds, 40–47
Carnaiba (Brazil), 42–43	brilliance of, 29
Certification of authenticity and	colour of, 43–45
quality, 30–31, 100, 101, 102	current prices of, 86
Chatham, Caryl, 45	in museums, 93, 94–95, 96
China, 9	in sample investment portfolio, 81,
paper money in, 113	82, 83
Chivor (Colombia), 41, 43, 95	sources of, 40–43
Christie's, 48	synthetic, 45–46
Cocktail rings, 39	value of, 9, 37, 46-47, 49, 79

Erickson, Joan, 17-18 Evolution of jewellery and cutting techniques, 103-108 Eye beads, 18-19

Fabergé (jewellery craftsman), 109-110
Fee for advice, 31, 33
Fluorescence tests, 30, 36, 45-46
France, 101, 102
paper money in, 114-116

Garnets grossularite, 74, 81 red, 29 Gemmological Association of Great Britain, 31, 76, 101, 102 Gemological Institute of America (GIA), 24, 28, 36, 46, 53, 73, 117 description of functions of, 98-101 Germany, 71, 96 Ghiberti, Lorenzo, 103 Gilson, Pierre, 45 Glass, 29-30, 99, 101 Golconda, 51, 94 Gold carats of, 107 price of, 106-107 white, 107 Gubelin, Dr., 36 Gutwirth, Aaron, 60 Gutwirth, Bernard, 60 Gutwirth, Gutman, 58-59 Gutwirth, Hendrick, 60 Gutwirth, Henri, 60

Hong Kong, 31 Hope Diamond, 93

Inca civilisation, 40, 41 Inclusion, 117 India, 26, 41, 43, 44, 50, 51-52, 94 Iran, 25, 94-95 Italy, 81

Japan, 70–71 Jeffries' rule of squares, 52–53

Kashmir, 34, 36-37, 84, 91 Kaufman, Luzer, 35 Kenya, 22, 24, 28, 84 Kimberley (South Africa), 55-56, 66 Kubla Khan, 9, 111-114 Kunz, Mr., 84 Kunzite, 82

Law, John, 115-116 Liquidity, 75 Logan Sapphire, 93 Louis XIV (King of France), 10, 114-115

Magical property of gems, 20 Maine, 73, 81 Malachite, 82 Manson, Vincent, 92-93 Maugham, Somerset, 95 Mayan civilisation, 40, 41 Melee, 39, 46, 117 Melville, Herman, Moby Dick, 20 Metropolitan Museum of Art, 103 MIR diamond pipe, 70 Moghul empire, 25, 41 Mogok (Burma), 21, 22 Morgan, J. P., 84, 92 Mountings, 109 cost of, 106-108 Murph the Surf, 90 Musée de Louvre, 96 Museo Degli Argenti, 96 Muzo (Colombia), 41, 43, 95, 96

Nadir Shah, 25, 94, 95 Nahman, Rabbi, 101 Nasir Ud-Din Shah, 94 Norway, 41

Oil crisis, 13, 71 Opals, refractive index of, 29 Oppenheimer, Sir Ernest, 57–58 Oppenheimer, Harry, 58, 62, 63 Orapa mines (Botswana), 66, 67 O'Reilly (trader), 54

Pakistan, 84
Paper money, 11-14, 115-116
Peridot, 82
Peruzzi (diamond cutter), 51
Philippines, 41, 95
Platinum, 107-108
Polo, Marco, 9, 25, 27, 90, 111-114
Portfolio of gems
samples of, according to cost, 80-84
size of, 10, 13
Precious stones, definition of, 73

Prices of gems	Schubnel, Dr., 36
at auctions, 77–79	Semiprecious stones, definition of, 73
comparison of, 37-39	Shape of gems, 17–19
current, 86–88	Shipley, Robert, 98
increases in, 9, 87, 88	'Sights,' 58, 61, 117
See also value of under specific types	'Silk,' 27, 36, 118
of gems	Silver, price of, 106-107
Pyrite, 81	Smithsonian Institution, 46, 93
- J. 1. 1. 1. 1. 1. 1. 1. 1. 1. 1. 1. 1. 1.	Socrates, 26
Quartz, 81, 83	Sotheby's 77, 78
Quartz, 01, 03	Sotheby Parke-Bernet, 48-49, 78
Reflection, 117	South Africa, 54–58, 63, 66–67, 84, 95
Refraction, 28–29, 117	Spectroscope, 46, 99
Refractometer, 28–30	Spinels, 25, 29, 94, 118 Sri Lanka, 22, 24, 27, 33, 34–38, 84, 90,
Regent Diamond, 96	91
Rhodes, Cecil, 55–56	
Rhodesia, 41, 43, 84	Star of India, 90–93
Rose quarta 81	Stocks, 11–13, 75 Stress lines, 28
Rubies 21 32 117	
Rubies, 21–33, 117	Synthetic stones, 118
colour of, 23–27, 32, 33	See also under specific types of gems
current prices of, 86	Tanzania, 84
in sample investment portfolio, 80, 82, 83, 84	Tavernier, Jean-Baptiste, 12, 52, 93,
inside of, 27–28	94, 95
mounting of, 33	Thailand, 22, 24, 25, 34, 37, 38, 84
selling of, 32–33	Tiffany & Co., 84
sources of, 9, 21–23, 31	Topaz, 82, 83, 84, 99
synthetic, 28–31	Tourmaline, 73, 81, 82, 83, 84
value of, 9, 28, 31–32, 33, 37, 48	Twinning lines, 28
Russia, 41, 43, 69–70, 84, 109, 110	2
Rutiles, 27, 36–37, 118	United States, 41, 71
110	mining in, 37, 73
Sandawana emeralds, 43	
Sapphires, 34–39, 93, 117	Van Gogh, Vincent, 19
author's story of purchase of famous	Verneuil (ruby-maker), 30
stone, 90–93	Victoria and Albert Museum, 96
colour of, 19, 34, 90, 91	
current prices of, 86	Weight vs. purity, 32
in sample investment portfolio, 80,	Wigglesworth, Edward, 98
82, 83, 84	, , , , , , , ,
inside of, 27	Yogo Gulch (Montana), 37
sources of, 10, 34–36	(, , , , , , , , , , , , , , , , , , ,
synthetic, 36–37	Zambia, 41
value of, 37–38, 39, 48–49	Zircon crystal in sapphire, 93
	- F F





Other books from Blandford

Rock and Gem Polishing. A Complete Guide to Amateur I apidary Edward Fletcher

Pebble Polishing. A Guide to Collecting, Tumble Polishing and Making Baroque Jewellery Edward Fletcher

The Blandford Rock and Mineral Guide J. R. Tindall and Roger Thornhill

An Introduction to the Mineral Kingdom Richard II. Pearl I-dited by J.F. Kirkaldy

Minerals and Rocks in Colour J. F. Kirkaldy

Gems and Jewellery in Colour Ove Dragsted

1SBN 0-7137-0838-7

Blandford Press Ltd Link House West Street Poole, Dorset BH15 1LL





connoisseur's world of Rubies Sapphires, Emeralds, Di number and online precions generation