Buy a domain with 35 % OFF! Today only! for JUST 6 \$ Get it now!

# **HackToHell**



Home HTH - Toolbar Search Contact us About

Search

# Hack your friend by using BackTrack 5 | Backtrack 5 tutorial

BackTrack 4 is an penetration testing tool that is run as an live CD , it is an modded form of Linx(Ubuntu) that can be used for hacking. In this tutorial I will show you how to generate payloads in it.

First get backtrack at and set it up as per my guide here.

In this tutorial we will be using a useful tool on Backtrack 4 to create a payload which we will then send a slave, the payload created is in exe, once the slave is Social <u>Engineered</u> into running the payload, A meterpreter session will appear to us. We will set it up with a listener on a port, meaning we will have a shell prompt open, waiting for a connection from the slave, once this occurs we have a session, and entry to the victims machine.

Start by opening Bt 4 etc, then scroll to Backtrack, Penetration, Fast-Track, Fast-Track interactive, this will open a prompt like below.





Kindle Fire, Full Color 7"
Multi-touch Display, Wi-Fi
Amazon Digital Ser...
New \$199.00
Best \$199.00

Marware C.E.O. Hybrid for Kindle Fire Cover, Black Marware (Kindle Ac... New \$44.99 Best \$44.99

Kindle, Wi-Fi, 6" E Ink Display - includes Special Off... Amazon Digital Ser... New \$79.00 Best \$79.00

Kindle Fire MicroShell Folio Cover by Marware, Grey Marware (Kindle Ac... New \$39.99 Best \$39.99

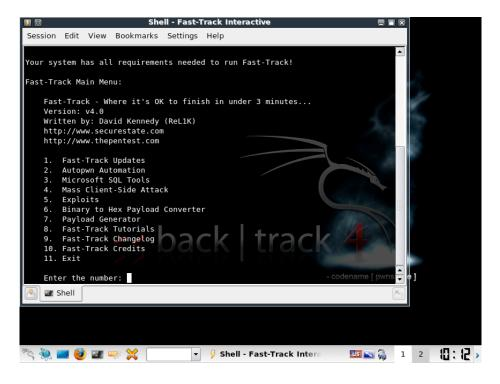
HDMI Cable 2M Ereplacements New \$1.69 Best \$0.01

Privacy Information

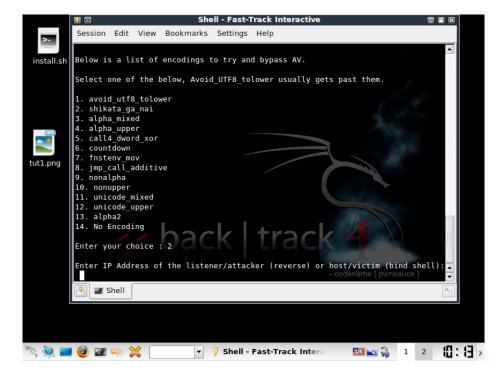
### **RECENT POSTS**

HackToHell

Stuff you must do after moving to a



Choose option 7, it will then ask what exploit you want to use, choose exploit 2.



It will then ask you for an Ip <u>address</u>, you can either enter your own, or the victims, its easier to enter our own (the listener). To obtain your IP on Backtrack 4, open a shall and type ifconfig, your IP appears after inet addr, like below.

#### new domain in blogger

You must do a lot of things so that google recognizes your new domain. Step 1: Create a new site

# I have moved to a custom domain hacktohell.org!

Well i bought anew domain and I have moved to it! I have bought it from namecheap The name...

# Amazon rocks the Tablet PC world with a new Array of Kindle!

Amazon decided to go ballistic into the Table PC <u>world</u> with the launch of <u>Kindle</u> Fire (it's damn hot ).Amazon...

### Control Grooveshark from any tab with Grooveshark Remote | FireFox | Andriod Grooveshark gets lost in the millions of tab open ? You are not alone fortunately an addon fixes that!...

# Google+ now allows circles to be shared


Want to share your group of circles to your friends? Google Plus now allows this too Google+ excels...

Subscribe to this Feed



Powered by Blogger.

## Subscribe to our RSS Feed





#### **GET UPDATES VIA EMAIL!**

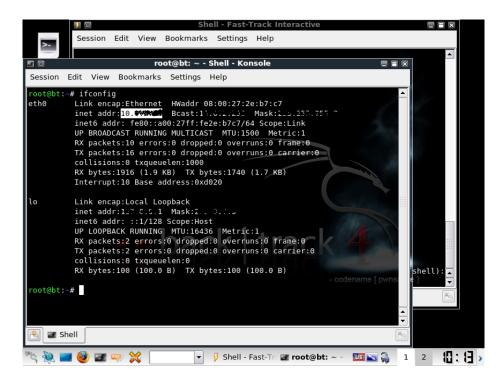
Email address... Submit

#### **RELATED POSTS**

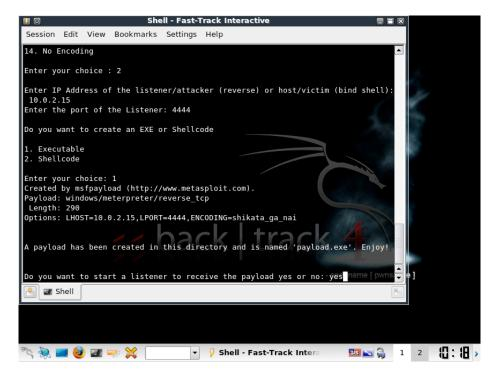
Using VLC Media Player to capture a screencast

1606.

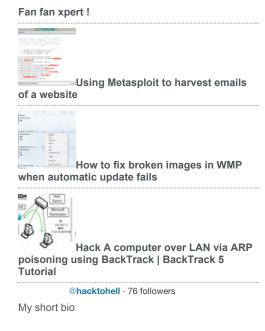
Reduce your core temperature instantly on your Asus motherboard using Asus



It will then ask you to choose a port for the listener, choose a random port that isnt in use, for this we will use port 4444, and then choose the payload to be compiled in exe format rather than shell script (text). Also choose yes on starting a listener, this basically means a shell will be opened blank, waiting for the slave to run the exe, once run the connection is made, and the listening shell will then spawn the meterpreter session between your and the victims machine.



At this point, the payload has been created, and the listener has launched, all you have to do now is <u>locate</u> the payload, I would advise you to rename it, Social Engineer the slave into running it, and then <u>check</u> your listening shell for a connection. If successful you will then have a meterpreter session opened and

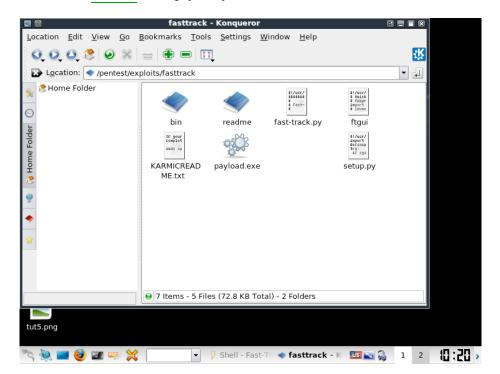


### **FACEBOOK**



entry to the victims machine.

Below is the <u>location</u> of the payload you will send.







Posted in: hack





#### **Ultimate Hacking**

Get hands on Ultimate Hacking at an information security course

# **Vulnerability Scanner**

Integrated vulnerability scanner & penetration testing from SAINT

www.saintcorporation.com

## **Track Ip Address**

Download IPAM Whitepaper to Gain Expert

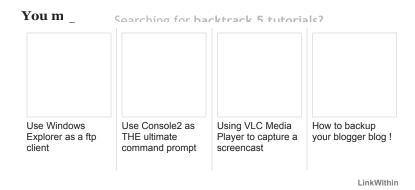
Insight on IP Address Mgmt!

www.BTDiamondIP.com

#### **Application Security**

Avoid being hacked! Free White Paper on common attacks

www.gosoftchoice.com/IBMAppScan



Posted by hackr at 9:56 PM 3 Comments and o Reactions


Tag Cloud

Internet explorer 7 Replacement Window Internet Explorer Displaying Tablet Pcs Backups

Like 2 people liked this.

#### **Add New Comment**

Optional: Login below.



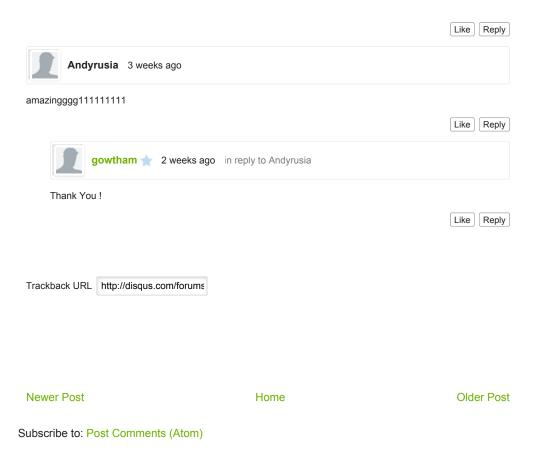
Post as ...

#### **Showing 3 comments**

Kennyge 2 weeks ago

Sort by Popular now Subscribe by email Subscribe by RSS





Copyright © 2011 HackToHell | Powered by Blogger