

# Eyewitness GREAT SCIENTISTS

is a visually stunning guide to the amazing discoveries of men and women who changed the world

### The first computer:

find out about Charles Babbage's enormous "Difference Engine'

### Let there be light:

how Thomas Edison revolutionized the way we live at the flick of a switch with his invention of the light bulb

### Earth-shaking science:

what's happening to the continents, causing earthquakes and volcanoes and changing the face of the Earth

### Radioactive warning:

why Marie Curie's notebooks are too dangerous to handle

### Fast facts at your fingertips:

instant information with a timeline, where to find out more, Nobel Prize winners and a glossary

Look inside for your free clipart CD, turn to the back for your giant wallchart and go to www.ew.dk.com



# Eyewitness GREAT SCIENTISTS







Robert Hooke's microscope





### LONDON, NEW YORK, MUNICH, MELBOURNE, AND DELHI

Consultant Dr Patricia Fara

Managing editor Camilla Hallinan Managing art editor Martin Wilson Publishing manager Sunita Gahir Category publisher Andrea Pinnington Picture researcher Claire Bowers Production Angela Graef DTP designers Andy Hilliard, Siu Ho, Ben Hung Senior art editor David Ball Jacket designer Neal Cobourne Jacket editor Adam Powley

For Cooling Brown Ltd: Creative Director Arthur Brown Editor Jemima Dunne Designers Juliette Norsworthy, Tish Jones Picture researcher Louise Thomas

> First published in Great Britain in 2007 by Dorling Kindersley Limited, 80 Strand, London WC2R 0RL

Copyright © 2007 Dorling Kindersley Limited A Penguin Company

> 2 4 6 8 10 9 7 5 3 1 ED494 - 04/07

All rights reserved. No part of this publication may be reproduced, stored in a retrieval system, or transmitted in any form or by any means, electronic, mechanical, photocopying, recording or otherwise, without the prior written permission of the copyright owner.

A CIP catalogue record for this book is available from the British Library

ISBN: 978-1-40531-860-0

Colour reproduction by Colourscan, Singapore Printed and bound in China by Toppan Printing Co (Shenzen) Ltd

Discover more at **www.dk.com** 

Hooke's law



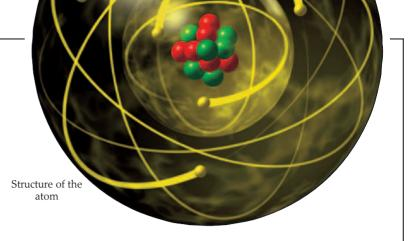
Galileo's pendulum clock



Archimedes' screw

# Contents

6 Aristotle 8 Archimedes 10 Zhang Heng 12 Alhazen 14 Roger Bacon 16 Galileo Galilei 18 William Harvey 20 Robert Hooke 22 Isaac Newton 24 Antoine-Laurent Lavoisier 26 Benjamin Franklin 28 Joseph Banks 30 Georges Cuvier 32 Charles Darwin 34 **Charles Babbage** 36 Michael Faraday 37 Thomas Edison 38 Louis Pasteur 40 **Dmitry Mendeleyev** 



42 Marie Curie 44 Ernest Rutherford 46 Albert Einstein 48 Alfred Wegener 50 Edwin Hubble 52 Crick and Watson 54 Alan Turing 56 James Lovelock 58 Dorothy Hodgkin 60 Richard Feynman 61 Stephen Hawking 62 Science and the future 64 Milestones in science 67 Find out more 68 The Nobel Prize 70 Glossary 72 Index



ARISTOTLE (C.384–322 BCE) This portrait shows how 15th-century Dutch artist Joos van Gent thought the philosopher looked. Aristotle's ideas about an ordered Universe appealed to the Christian Church and became so central to its teaching that it was difficult for later scholars to challenge the theories.

384 BCE	Aristotle born in Stagira, Chalcidice, in southeastern Macedonia, then part of Greece.
367 BCE	Joins Plato's Academy in Athens, remaining a pupil there until the age of 37.
C.350 BCE	Writes On the Parts of Animals, and other works on animals, establishing an area of science later called biology. Also writes Physics, explaining his ideas about natural philosophy.
347 BCE	Leaves the Academy (and Athens) when Plato dies.
336 BCE C.342 BCE	Invited by King Philip of Macedonia to educate his 13-year-old son, who later became known as Alexander the Great.
336 BCE	Arrives at the court of King Philip, where he remains for several years.
335 BCE	Returns to Athens and founds his own school of philosophy, the Lyceum. Many of his written works date from his time here.
323 BCE	Alexander the Great dies. Macedonians become unpopular in Athens so Aristotle retires to Chalcis, Euboea, second largest of the Greek Aegean islands.
322 BCE	Aristotle dies, aged 62, in Chalcis.
0 bce	Aristotle's works first published, by Andronicus of Rhodes.

# Aristotle


IN 387 BCE, THE FAMOUS PHILOSOPHER Plato set up a new centre for learning, called an Academy, in the Greek city of Athens. One of his pupils was Aristotle, a doctor's son from Macedonia, then part of northeastern Greece, who later became tutor to Alexander the Great. Plato valued abstract thought, using reason to arrive at a conclusion and believed the basic units of the Universe were five geometric solids, including the tetrahedron (a solid with four faces) and the cube. Aristotle was interested in what could be learned directly from the physical world. He classified knowledge into different fields, and wrote a book, *Physics*, that described how nature should be studied. Aristotle looked at objects as well as living things to see how they relate to each other and form part of a larger order.



Stone falls with little / or no resistance to air

### CENTRE FOR LEARNING

The ruins of the Parthenon look down on the Greek city of Athens. This temple was begun in 447 BCE by the politician Pericles, to demonstrate the power and wealth of the Athenian empire. The city became a magnet for the arts and learning, especially for scholars known as philosophers, who spent time thinking about the world and how to understand it.



Parthenon

WALKING AND TALKING Aristotle is often depicted in Renaissance religious paintings. In the Vatican in Rome, Italy, this magnificent 16th-century fresco (wall painting) by Raphael celebrates classical learning. Aristotle and his teacher Plato are in the centre, surrounded by philosophers. Plato is pointing upwards to the heavens, and Aristotle's downward gesture reflects his interest in the Earth. Aristotle studied in Plato's Academy for 20 years. In 335 BCE Aristotle set up his own Lyceum in Athens, where students discussed ideas as they strolled through covered walkways, called peripatoi. His followers became known as peripatetics.

School of Athens by Raphael, in the Stanza della Segnatura, Vatican, 1505–11 CE

### FALLING OBJECTS

Prime mover,

shown here as

Christian God

In Aristotle's view, everything on Earth was made of a combination of four elements: earth, fire, water, and air. A stone (mostly earth), is pulled back down to Earth, wheras smoke (mostly air) rises upwards. The speed at which objects fall, he said, is proportional to their weight, so heavier objects fall faster. When comparing a falling stone with something as light as a falling feather, this appears to be true, because air resistance slows the feather down. In fact, without this resistance, objects fall at the same rate, as Galileo (pp.16–17) proved nearly 2,000 years later.

Fire

Air

Chicken embryo

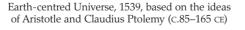
Water and earth

### LOOKING AT ANIMALS

Aristotle encouraged the study of the physical world, particularly living things. He made detailed descriptions of animals, dissected 50 species, and wrote about animal movement and reproduction. Among his observations was a precise account of the development of a chicken embryo. When Aristotle looked at animals (and objects), he considered four "causes". He would ask himself "What is it made of? What is its form or essence? How did it come into being? For what purpose?" This helped him to classify animals into groups.

### CRYSTAL SPHERES

Aristotle thought that the Universe consisted of transparent spheres revolving one inside another, kept in motion around a fixed Earth by an outer sphere called the Prime Mover. This idea of Earth and space with everything in its place did not change until the mid 16th century. The diagram shows the Earth at the centre, made up of four elements (earth, fire, air, and water), with spheres carrying the Sun, Moon, six planets, and the stars.



- 101-

# *"Wisdom is the knowledge about principles and causes."*

**ARISTOTLE** Metaphysics C.350 BCE

### THE FOUR HUMOURS

Greek scholars believed that the four elements that made up all matter on the Earth were also linked to human character, bodily fluids, and seasonal variations, in the four humours. Phlegm stood for a calm personality, winter (cold and moist), and water. Sanguine (blood) was linked with a cheerful character, spring (hot and moist), and air. Choleric (yellow bile) was for active people, summer (hot and dry), and fire. Melancholic was linked with black bile, a depressive temperament, the autumn (cold and dry), and earth. To be healthy, a person's humours had to be balanced.

Venus, and Mercury, with their symbols \_ Heavenly sphere with

Spheres for planets

Saturn, Jupiter, Mars,

Feather appears to

fall more slowly,

because of air

resistance

Moon sphere

Sun sphere

fixed stars and astrological symbols





ARCHIMEDES (287–212 BCE) This 18th-century portrait of Archimedes by Giuseppe Nogari shows him as an elderly man, holding a pair of dividers. Accounts about his life were written long after he died, and it is difficult to tell fact from fiction, because there are many legends about him.

Archimedes born in Syracuse, on the island of Sicily (now in Italy), 287 the son of Phidias, an astronomer. Military takeover of the city-state Syracuse by King Hiero II, a close friend or relative of Archimedes. Solves the problem of calculating gold content of Hiero's crown, after observing the effect of water displacement in his bath. Believed to have studied in Alexandria, Egypt, in the school of the Greek mathematician, Euclid. c.269 May have invented the hydraulic screw here. Returns to Syracuse, for the rest of his life. Develops many major theories here, including principles of mechanics and buoyancy, and methods for finding the surface and volume of geometrical objects. Hiero II of Syracuse dies and is succeeded by his 15-year-old grandson, Hieronymous, who is assassinated about a year later. Syracuse besieged by the Romans 213 ] under Marcus Claudius Marcellus. Dies during the Roman invasion

# Archimedes

For CENTURIES, A MEDIEVAL MANUSCRIPT now in the Walter Art Museum, Baltimore, USA concealed writings by the mathematical genius, Archimedes. The paintings on the pages of the manuscript have been scraped off and the parchments scanned with X-rays, revealing the only known copy of his treatise about buoyancy, On Floating Bodies, in the original Greek. Archimedes valued his mathematical achievements most, in particular working out the ratio of a cylinder's volume to that of a sphere. He also used mathematics to explain the principles behind levers, pulleys, and other important aspects of the physical world. He was a skilful engineer, designing machines to lift water and heavy loads with relatively little effort, and was frequently called on to solve problems by the king of his native city-state, Syracuse, in Sicily.





Irrigation channel at higher level

### ALEXANDRIA

buoyancy, that equals the weight of liquid they displace.

A city founded by Alexander the Great in 313 BCE on the coast of Egypt became a new centre of Greek commerce and learning. As a student in Alexandria, Archimedes is believed to have studied with another outstanding mathematician, Euclid (C.325–265 BCE), who compiled a famous book on geometry called *Elements*.





Coloured engraving of Archimedes in his bath, 1547

### **CROWN VALUE**

A famous story was told by the Roman architect Vitruvius. Archimedes was asked to find out whether King Hiero II's new crown was made of a metal less valuable than gold. As he stepped into a full bathtub, the water overflowed. He sprang out of the bath and ran home naked, shouting "Eureka!" His body had displaced an equal amount of water, and he applied the same principle to measuring the crown. A gold crown would displace less water than one made from a mixture of gold and the heavier metal, silver.

### *"Eureka!"* (I've found it!)

**ARCHIMEDES** told by Vitruvius Pollio, 1st century BCE

Turning handle requires a small amount of effort to lift a heavy load

> Water flows out of tube into irrigation , channel



Leonardo da Vinci's drawings of Archimedes' screw and a waterwheel, from *Codex Atlanticus* 1503–07

> River water at lower level

Sloping blades scoop up water as they turn

Cutaway model of Archimedes' screw, used for irrigation

### THE HYDRAULIC SCREW

Archimedes designed this ingenious device for lifting water to higher levels, such as river water to irrigate crops, or to pump water out of ships. It is still used today. The screw consists of a spiral shaft with sloping blades enclosed within a tube. The tube is placed at an angle with the lower end in the water. When a handle at the top of the shaft is turned, the blades rotate, scooping up water at the bottom and carrying it upwards. The later versions in the drawing by Renaissance artist and inventor Leonardo da Vinci (1452–1519) show spiral tubes wrapped around a shaft.

Effort / Participant needed to lift load Rope passing

Load

over two wheels Heavier load

Same effort in compound pulley applies greater force

### COMPOUND PULLEYS


"Give me a place to stand and I will move the Earth", is a much-quoted remark by Archimedes. Hiero II asked him to prove this by designing a machine that could move a heavy ship. Archimedes devised a set of pulleys, with a rope passing over grooved wheels. This magnifies the force applied when a rope at the end is pulled because the rope moves up more slowly than the weight. This force, known as effort, is represented here by the hooked weights on these pulleys. The effort (pulley weight) is the same in each of the examples, but the force increases with the number of turns of the rope around the wheels.



THE SIEGE OF SYRACUSE Roman warships powered by banks of rowers, seen here in a relief from the 1st century BCE, were a formidable force. When the city of Syracuse was besieged in 212 BCE by Marcellus's fleet, Archimedes' war machines sprang into action. One was a "claw" made from a weighted pole, operated by pulleys and levers, with an iron grappling hook that could grasp and upend enemy ships.

# Zhang Heng

CHINA IN THE SECOND CENTURY CE led the world in many areas of science and technology. Inexpensive paper, accurate water clocks, sundials, the compass, movable type, gunpowder, and medical techniques such as acupuncture were all in use in China long before they appeared elsewhere. The astronomer and mathematician Zhang Heng was a highly principled and versatile official at the Han emperor's court. He applied the first grid system to maps, studied lunar eclipses, and charted 2,500 stars with the help of a moving celestial sphere. Zhang Heng also designed an odometer,



ZHANG HENG (78-139 CE)

28

106

123

138

139

This porcelain statue of Zhang Heng

holding a golden celestial sphere. An

accomplished painter, writer, and poet,

he became interested in astronomy at

about the age of 30. When he became

a government official, he campaigned

against corruption in the civil service.

Zhang Heng (pronounced Chung

Hong) born in Shiqiao, near what is now Nanyang, Henan Province,

China. Leaves home to study literature, and become a writer.

Eastern Han Emperor, An Di, comes to the throne, ruling from a

large palace complex at the capital at Luoyang in Henan Province

Zhang Heng becomes famous for

his poetry and other literary works and begins to study astronomy.

Works for government, eventually in charge of astronomical observation, astrology, calendars, and weather forecasting.

Adjusts the Chinese calendar to

seasonal winds and earth

armillary sphere.

link more closely with the seasons. Designs a device for "measuring

movements", and a water-powered

His early warning system detects

an earthquake in Longxi, China.

Dies at 61, is remembered for prose

poems and scientific achievements.

shows him in flowing robes and


18th-century painting of Chinese papermaking

CHINESE PAPERMAKING Sheets of paper are hung up to dry in the ancient Chinese art of papermaking. The Han Emperor's secretary Cai Lun (50–121 CE) improved papermaking by introducing plant fibres. Paper was lighter, thinner, and cheaper to produce and replaced silk as a writing material for educated people. This played a vital role in spreading knowledge within China, and later in the Middle East and Europe.

(a wheeled device for measuring distances)

### "The sky is like a hen's egg . . . the Earth is like the yolk of the egg."

ZHANG HENG in his book on astronomy, Ling Xiang



Replica of Zhang Heng's Armillary sphere, 1439

### STUDYING THE STARS

Zhang Heng designed the first known armillary sphere to be rotated on its axis by a system of waterpowered gears, shown here in a brass replica in Nanjing, China. This is a cutaway model of a huge imaginary celestial sphere around the Earth that is subdivided by a number of interlocking rings. These rings represent imaginary lines, including a celestial Equator, and celestial meridians that pass over the north and south poles. They are each marked out with measurements to help astronomers locate stars.



#### LUNAR CALENDAR

During each month, the Moon moves through a cycle of changes called phases. A waxing Moon is early in the cycle, and the waning Moon is finishing its cycle. Each cycle is called a lunation, and takes an average of 29.5 days. The months in the traditional Chinese calendar are based on lunations, each beginning with a new moon, making a total of 354 days in their year. As the Emperor's Minister, Zhang Heng made adjustments to the calendar to make it fit more closely with the seasons.

Eight dragons face in main compass directions

> Open-mouthed , toad to catch ball

Central pendulum

Set of levers

Reconstruction of Zhang Heng's earthquake detector

### EARTHQUAKE DETECTOR

Several serious earthquakes in China prompted Zhang Heng to design an early warning device. Experts are still trying to decide exactly how it worked. In this reconstruction a pendulum moves inside the bronze urn when an earthquake's tremors are felt. This operates a lever that opens a dragon's mouth and a ball drops into the mouth of the toad below it, making a noise to sound the alarm. The empty dragon's mouth indicates the direction of the earthquake. Records say that Zhang Heng's machine detected an earthquake 400 miles (640 km) away.



Last

quarter

#### EXPLOSIVE EXPERIMENTS

During the Han dynasty (206 BCE–220 CE), alchemists (early chemists) began to mix sulphur and saltpetre (postassium nitrate) to discover the secret of life, with explosive results. The combination of these chemicals is now called gunpowder. By 1050 CE, this gunpowder was used to create colourful firework displays for celebrations and by the military to fire arrows and lances.



Marco Polo's route to and from China (1271–95)

Cross-section of Zhang Heng's earthquake detector

#### THE SILK ROAD

In the 13th century, Marco Polo made his world-fabled journey from Venice to China along the Silk Road. This grew from a network of tracks within China into a 8,000-km (5,000-mile) trade route crossing China, central Asia, and India to Europe. Under the Han Emperors, traffic along the Silk Road increased, with camel caravans carrying silk, jade, metalwork, and ceramics eastwards from China, and bringing gold and luxury foods to China from the West. Scientific advances that may have left China via this route are printing, gunpowder, the astrolabe, and the compass.



#### A LHAZEN (965-1040)

The seven volumes of Alhazen's Book of Opticsreveal his methodical way of working. His theories about light were supported by careful studies of its properties. He passed light through lenses and water-filled vessels, bounced it from mirrors, curved and flat, and studied moonlight, eclipses, shadows, and the effects of the setting sun.

965	Abu Ali Hasan Ibn al-Haitham, also known as Alhazen, born in Persian city of Basra, now in Iraq. Educated in Basra and Baghdad.
696	Fatimid caliphs (Islamic leaders) conquer the Nile valley and found the city of Cairo, Egypt.
975	Al-Hakim becomes Caliph of Egypt. He is a cruel ruler, but a patron of scientific learning.
c.1000	Alhazen writes works on optics, astronomy, and mathematics.
c.1015 c.1000	Goes to Egypt at the request of Caliph Al-Hakim to regulate the flow of water in the Nile, a task that proves impossible.
c.1020	Philosopher Ibn Sina (Avicenna) writes his great scientific works, The Book of Healing and The Canon of Medicine .
1021	Al-Hakim dies. Some reports say Alhazen went to Spain to study, others say he remained in Egypt.
1027	Gives up being a civil servant to devote himself to scientific study.
1040	Dies possibly in Egypt.
1270	His huge workBook of Optics is translated into Latin asOpticae Thesaurus Alhazeni, and influences scholars in Europe,

including Roger Bacon.

# Alhazen

A fter the collapse of the Roman Empire in 476 CE, Europe lost touch with the learning of the Ancient Greeks, but a golden age dawned in the Middle East. In 762, the city of Baghdad, Irag, became capital of a new Islamic, or Muslim, empire, ruled by Abbasid caliphs. Science flourished in academies such as the House of Wisdom, where manuscripts and books from Greece, India, and Persia (now Iran), were translated and studied. Alhazen, from neighbouring Basra, excelled at physics, mathematics (especially geometry), medicine, and astronomy. He is often regarded as the founder of the science of optics, as he conducted experiments to investigate reflection and refraction (bending of light), and used mathematics to analyze the results.

A STRONO MICAL CO M PUTER Arabic astronomers perfected the astrolabe, an invaluable instrument used in the Middle Ages to measure the heights of stars, tell the time by day or night, and make a host of other calculations. The Universe is shown with the Earth at its centre. This brass example has a base plate with a sky map, and a movable "dial" with pointers representing fixed stars.



Page from 14th-century version of Avicenna's The Canon of Medicine


#### I SLA MIC MANUSCRIPTS

Prized manuscripts written on vellum or on paper provided a invaluable storehouse of information for scholars. The text from this Persian medical book was hand-lettered onto vellum, and illustrated with miniature paintings. Islamic scholars like Alhazen read, copied, and translated many Greek texts, often adding comments. Star map, or rete, / can be rotated Egyptian

Arabic

astrolabe c.1100

Base plate with lines for calculation



In this 17th century Ottoman (Turkish) illustration from Treaty of Medicine Avicenna is seated with scales

#### ADVANCED MEDICINE

Alhazen's contemporary, Persian philospher Ibn Sina, also called Avicenna (980–1037), is shown teaching his pupils how to prepare a remedy for smallpox. His encyclopaedia The Canon of Medicinecombines the expertise of Greek scholars, such as Galen, and of Islamic physicians. It defines medicine as the art of conserving health and restoring it when it is lost, and identifies the elements, earth, air, fire, and water, as the body's building blocks.

### CITY OF CAIRO

Cairo's great mosque was begun just after the city was founded in 969, and became the centre of one of the world's oldest universities. Alhazen probably spent some years here teaching, writing, and copying manuscripts. Accounts say that he was invited to Egypt by Caliph Al-Hakim to help regulate the flow of water on the River Nile. When the project failed, he feared for his life. Al-Hakim had an erratic temper, so Alhazen pretended to be mad until the Caliph died.

Muscle moves eyeball

Tear gland



Al-Azhar mosque, Cairo, Egypt

### INSIDE THE EYE

Some early scholars believed that eyes gave out rays of light. Alhazen used experiments to test this "emission" theory, and proved that light enters the eye, bringing information with it. He gave the first accurate description of the eye's different parts, and explained how the brain and the eye work together to give us sight. Light enters the eye, is refracted by the cornea through the pupil, and then passes through the lens onto the retina. From there information provided by light travels as impulses along the optic nerve to the brain.

> Front of eye is cornea, coloured part behind it is

iris, pupil is central hole

### TWILIGHT

As the Sun sinks below the horizon, the point where the sky and earth seem to meet, it continues to give out a glow. Alhazen made a detailed study of light and the thickness of the atmosphere, and calculated that twilight only ends when the Sun is about 19 degrees below the horizon. He showed that it is caused by light refraction (the bending of light as it moves through materials of different densities) in the atmosphere.

### Optic nerve carries information from retina to brain

Skull

Eyeball



### "It is not a ray that leaves the eye and meets the object that gives rise to vision."

ALHAZEN in his Book of Optics, 11th century



The Mesquita, Córdoba


#### MOORISH SPAIN

The arches and columns inside this famous building in Córdoba are examples of the decorative arts of southern Spain under Moorish, or Muslim, rule (711–1402). Built as a mosque, it is now a Catholic church. From 929 to 1236, Córdoba was capital of an Islamic empire that stretched to northwest Africa. It was the most advanced city in medieval Europe. With a large population and many palaces and libraries, scientific scholarship flourished in an atmosphere of religious tolerance. From Muslim Spain, knowledge and ideas filtered to Christian northern Europe.

### Diagram of the human eye, from Alhazen's *Opticae Thesaurus*, first published in 1572

### CÓRDOBA'S COMMENTATOR

Córdoban philosopher Ibn Rushd, also called Averroes (1126–98), reawakened European interest in Aristotle by writing interpretations of his work. Averroes was expert in mathematics, medicine, and law, and believed that religion and reason need not conflict. This portrait of Averroes in a painting by Benozzo Gozzoli (1471) shows that his ideas were still being debated long after his death.



ROGER BACON (c.1214–92) This picture of Bacon, painted long after he died, shows him wearing a friar's robes. When in the Franciscan monastery, he was isolated from other scholars because of his views. However, Bacon earned the respect of later generations of scientists for his advanced ideas.

Born, probably in Ilchester in Somerset, England, into a land- owning family.Goes to Oxford University, England, aged 13. Becomes a Master and lectures there on Aristotle until 1241.Travels to France to teach at the University of Paris, the centre of European intellectual life at the time.Returns to Oxford, where he buys books and instruments, and deevotes himself entirely to his studies and teaching.Joins the Franciscan Order of Friars Minor, Oxford.
England, aged 13. Becomes a Master and lectures there on Aristotle until 1241. Travels to France to teach at the University of Paris, the centre of European intellectual life at the time. Returns to Oxford, where he buys books and instruments, and devotes himself entirely to his studies and teaching. Joins the Franciscan Order of
University of Paris, the centre of European intellectual life at the time. Returns to Oxford, where he buys books and instruments, and devotes himself entirely to his studies and teaching. Joins the Franciscan Order of
books and instruments, and devotes himself entirely to his studies and teaching. Joins the Franciscan Order of
Sent to a monastery in Paris – isolated from other scholars, he works on calendar reform.
Sends a letter to Pope Clement IV suggesting improvements to the curriculum.
Compiles and sends a summary of his encyclopaedic work, Opus Majus (Great Work), to Pope Clement IV.
Sends further books, Opus Minus (Lesser Work) and Opus Tertium (Third Work) to Rome, but the pope dies in the same year.
Believed to have been imprisoned by the Franciscan order in Ancona, Italy, for 10 years.
Dies in Oxford, England.


# Roger Bacon

 ${
m T}$ не NAME "Doctor Mirabilis", meaning wonderful teacher, was a nickname given to the medieval philosopher, Roger Bacon. He was fiery, hardworking, and an ardent seeker for the truth, at a time when Europe was still behind the Arab world in scientific scholarship. In the 13th century, few people were educated, apart from those working in the church. After teaching the works of Aristotle at the universities of Paris and Oxford, Bacon became a Franciscan friar. He gathered all his ideas about mathematics, physics, grammar, and philosophy into a huge book, Opus Majus, which he then sent to his supporter Pope Clement IV in Rome. But his efforts were in vain as the pope died before he could read this extraordinary compendium. Bacon was eventually imprisoned by the Franciscan order for his outspoken views.



MONASTIC LIFE A Franciscan monk sits at his desk in a writing room called a scriptorium. Bacon had intended to continue the study of science and languages, when he joined a Franciscan monastery in Oxford in 1253. He was convinced that finding out about the natural world was essential to understanding God. However, this was against Franciscan teaching, and because of his views, he was sent to Paris, where he was forbidden to continue his research. Undaunted he set about reforming the Christian calendar.

Alchemical apparatus



REVIVAL IN LEARNING The Spanish town of Toledo was captured by Muslim Arabs, in 712, and later became an important Moorish centre. When it was recaptured by the Spanish in 1085, Moorish manuscripts were collected in a great library and translation school, founded by Archbishop Raymund. European scholars, starved of new ideas, flocked to study and translate important works of science and philosophy from Arabic, including books by Greeks such as Aristotle, that had been lost in Europe. Glass vessel called a retort used for distillation

Oil heated by flame below

> Hourglass with sand to , measure time

> > Bottle for mineral samples

### FASCINATED BY LIGHT AND LENSES

This diagram, drawn by Bacon or his teacher, Robert Grosseteste (c.1170–1253), shows a beam of light refracting (changing direction) as it passes through a glass container full of water. Inspired by Alhazen (pp.12-13), Bacon became interested in optics (the properties of light and how it interacts with matter). He looked at the effects of mirrors and magnifying lenses, and showed light forming a rainbow through glass beads to his students.

Light source

Light ray bending when it reaches glass

### TESTING BY EXPERIMENT

At a time when many scholars merely accepted past learning without question, Bacon argued that ideas should not be accepted without being tested. A man can be told that fire burns, Bacon said, but he needs to experience the effects of burning, by putting something into the fire, to be convinced that he has been told the truth.

13-century manuscript illustrating light refraction

### "Experimental science is the queen of knowledge..."

ROGER BACON Opus Tertium, 1267

#### CHURCH CALENDAR

In medieval Europe, the Church calendar and the changing seasons governed people's lives. Each month had its particular tasks, and Christian duties were strictly observed. This 15th-century French manuscript shows the month of March, with peasants tending the fields, and a congregation being blessed in church. However, the Christian calendar was inaccurately calculated, and some time was lost over a year. Bacon argued for its reform, but change did not come until 300 years later.

> Moving dial Moving dial with Sun with signs of the zodiac and Moon

> > Twenty-four hour face



#### MECHANICAL TIME

1410

Magnificent astronomical clocks made in several parts of Europe reveal medieval ideas about a well-ordered Universe, with the Earth at its centre. On this example moving dials show the Sun and Moon positions as well as the signs of the zodiac, and the Earth is a flat stationary disc behind them. Richard of Wallingford (1292-1336) designed the earliest of these astronomical devices for St Alban's Abbey, Hertfordsire, England.




### ALCHEMICAL EXPERIMENTS

Wood changed to

smoke and ash by

burning in fire

These glass containers resembling modern laboratory equipment were used for distillation in alchemy, an early form of chemistry that spread from Alexandria in Egypt to Europe in the Middle Ages. Alchemists experimented on materials, often trying to change one substance into another, such as lead into gold. Bacon was interested in alchemy and astrology, the study of how stars influence daily life. Both of these disciplines had a spiritual side that would not be regarded as a science today.





### GALILEO GALILEI (1564-1642)

Although his father, a court musician, wanted Galileo to become a doctor, he changed to mathematics. This was the first step in a remarkable scientific career.

1564	February 15, born in Pisa, Italy, first of six, possibly seven children.
1589	Appointed chair of mathematics at the University of Pisa.
1592	Becomes Professor of Mathematics at the University of Padua in the Republic of Venice, lecturing in geometry and astronomy.
1595	Develops an explanation of tides based on the motions of the earth.
1602	Begins to experiment with the pendulum.
1604	Begins to experiment with his theory of accelerated motion, which leads to his law of falling bodies. Observes a new star (supernova) for the first time.
1606	Designs the thermoscope.
1609	Builds a telescope and begins to study the night sky. Makes his first observations of the Moon.
1610	Discovers Jupiter's largest moons. Observes that Venus exhibits a full set of phases similar to the Moon. Observes Saturn for first time.
1616	Cardinals of the Inquisition forbid Galileo to hold Copernican views.
1624	Assured by Pope Urban VII that he can write about his new ideas.
1632	Publication of Dialogue Concerning the Two Chief Systems of the World – Ptolemaic and Copernican.
1633	Placed under house arrest.
642	Dies at his villa in Arcetri.

# Galileo Galilei

### The Italian mathematician,

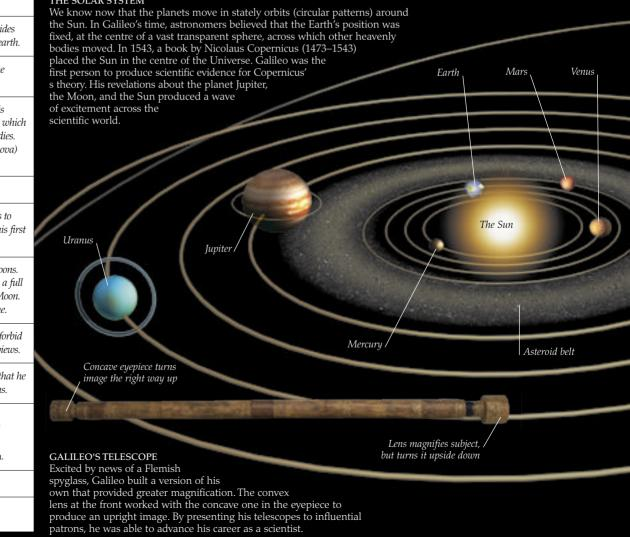
Galileo Galilei, made outstanding advances not only in the fields of mathematics, but also in physics and astronomy. He lived at a time when Italy's powerful city states were at the centre of a revival in learning in Europe, and when new ideas could be



LAW OF FALLING BODIES A famous legend describes Galileo dropping objects from the top of Pisa's leaning tower to prove that objects of different weights and sizes fall to the ground at the same speed. It is likely that others carried out this experiment to prove his theory wrong. Based on similar evidence, Galileo's law of falling bodies (1604) did disprove some of the ideas of the Greek thinker, Aristotle.

spread quickly by printed books. Impressed by the work of Archimedes (pp.8–9), Galileo used mathematics instead of logic to work out problems. His belief in the importance of collecting evidence to support a theory marked a turning point in the way scientists worked. He conducted experiments with moving objects to prove new laws of physics. Among his numerous mechanical inventions was a powerful telescope that began to reveal the secrets of the Solar System. However, for Galileo, challenging existing ideas came at a price and brought him into conflict with the Catholic Church.

### THE SOLAR SYSTEM





GALILEO'S PENDULUM CLOCK As a young man, Galileo watched a huge suspended lamp swing to and fro in Pisa cathedral. Timing it with his pulse, he noticed that it took the same amount of time to swing, whatever the length of the swing. Later, when he was designing a clock, he used a swinging pendulum as a mechanism to help it keep accurate time.

The time a pendulum takes to return to its starting position is called a period

\_ Tube filled with liquid

Some globes

rise as

air inside

changes

expands and density

Each globe

contains

different

amount of

air and liquid

### Reconstruction of Galileo's clock, 1883

### GALILEO'S THERMOSCOPE

This is a modern version of the thermoscope – an early thermometer. A sealed tube contains glass globes filled with liquid and air. Each globe has a different density and temperature mark. When the temperature outside changes, the liquid inside the tube expands or contracts, changing its density, which moves the glass globes. The temperature is read from lowest of the upper globes because its density is closest to that of the surrounding liquid.

→ Pluto (a dwarf planet)

"I discovered in the heavens many things that had not been seen before our own age."

> GALILEO GALILEI in a letter to Grand Duchess Christina, 1615

### THE INQUISITION AND THE TRIAL OF GALILEO

This 19th-century French painting shows an elderly Galileo standing before a tribunal of the Inquisition in Rome in 1633. In 1616, he received a caution from the Catholic Church for openly supporting the ideas of Copernicus. When a sympathetic cardinal was elected Pope in 1624, Galileo felt confident enough to write a new book. This work appeared to defy the Church's earlier ruling and was banned. Penalties for speaking against the Church were severe so Galileo, already a sick man with failing sight, was sentenced to house arrest in Siena.

GALILEO'S MONUMENT Despite Galileo's desire to be buried in the splendid family tomb in Santa Croce in Florence, his relatives were worried about displeasing the Church authorities. When his body was finally placed there in 1727, the middle finger of his right hand was removed by an admirer. It can be seen today, encased in a marble and glass stand, in the Museum of the History of Science in Florence.

> High-gain antenna for transmitting data





View from the Galileo probe

#### JUPITER'S MOONS

Galileo's observations showed that Jupiter had its own orbiting moons. In 1610, he wrote a lively description of his discoveries in a book called *The Starry Messenger*, dedicated to the powerful Medici family. Centuries later, a space probe named after Galileo beamed back magnificent images from Jupiter for eight years, until it crash-landed into the planet's surface in 2003.

One of two generators providing power

Galileo Space

Probe

Neptune

Saturn

# William Harvey

WILLIAM HARVEY (1578–1657)

Seen here looking out of his portrait with an intent gaze, William Harvey was described as a "testy" man, who wore a dagger. The sensitive hands of a skilled anatomist are highlighted against his dark clothing.

1578	April 1, born in Folkestone, Kent, England, the eldest son of a prosperous family.
1597	After a good education at King's School, Canterbury, receives BA from Caius College, Cambridge.
1602	Graduates from the University of Padua in Italy and returns to England. Marries Elizabeth Browne two years later.
1607	Becomes a fellow of the Royal College of Physicians. Given post of Lumleian lecturer, a professorship of anatomy, in 1615.
1609	Becomes a doctor at St Bartholomew's Hospital, London, remaining there until 1643.
1616	In his anatomy lectures, announces discovery of circulatory system, but does not publish.
1618	Becomes Physician Extraordinary to James I.
1628	PublishesAn Anatomical Study of the Motion of the Heart and of the Blood in Animals – his full theory of circulation.
1631	Appointed physician to Charles I, becomes a lifelong friend, goes wit him on diplomatic missions.
1642	English Civil War begins. Remains with Charles I until the King is beheaded seven years later.
1651	Publishes his research on embryology irEssays on the generation of animals .
1657	June 3, dies in London. Buried in Hempstead, Essex.

n 1604, William Harvey married Elizabeth Browne, daughter of the physician to England's Queen Elizabeth I. Already a graduate of the universities of Cambridge, England, and Padua, in Italy, Harvey now had the credentials to establish himself as one of London's leading physicians. He set out on a career as a lecturer, medical practitioner, and Royal Physician, but it was his research that brought lasting fame. Harvey insisted on testing by observation and experiment rather than accepting traditional ideas. He questioned

existing beliefs about the heart and blood, and set out to identify their true function. He published the results in a book that became a cornerstone of modern anatomy.



THE ANA TOMY TH EATRE This engraving shows Belgian anatomist Andreas Vesalius (1514–64) dissecting a corpse in a crowded church. His seven-volume masterpiece, On the Fabric of the Human Body, published in 1543, contains detailed engravings of the interior of the body by Renaissance artists. The book caused a sensation due to the exceptional quality and accuracy of the illustrations.

> Muscular walls contract and relax to pump blood

> > 18

THE BODY'S PUMP This modern model exposes the inner workings of the heart as an anatomist would see them. Throughout history, physicians and philosophers had speculated about the function of this vital organ. The Greek Galen believed that blood was sucked from veins by the heart. William Harvey's careful experiments and work dissecting animals proved that the heart beats because it acts as a pump to circulate the blood around the body.

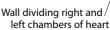
Blood pumped to right side of head, brain, and right arm

Aorta carries blood containing oxygen to the body Pulmonary vein brings blood from right lung

Right upper chamber

nt er er

> Cut-away of right lower chamber



Coronary artery supplies blood rt to heart muscle

THE GLADIA TORS'DOC TOR A medieval manuscript of the works of Claudius Galen (129–200 CE) shows a doctor treating a patient. This influential Greek physician attended Roman emperors, and was surgeon at a school for gladiators. He made the important discovery that blood, not air, flows through the body's arteries – although he thought it was mixed with pneuma (spirit). Many of his ideas about medical science were unchallenged until the 17th century.

Blood to the left side of head and brain

Blood to left arm

Blood to lower , torso and legs

> \_\_ Upper left chamber

Pulmonary artery takes blood to lungs

> Cut-away of left lower chamber

#### BLOOD ON THE MOVE

The Greek physician Galen believed food-laden blood was produced in the liver, and that it ebbed and flowed in the body, before being absorbed by the organs. Harvey took a fresh look at the heart's activity and came to a different conclusion. He cut up different animals and conducted experiments. He measured the amount of blood leaving the heart at a given time, and found that too much was passing through to be replaced; it was being recycled.

> Arteries (coloured red) carry oxygenated blood from heart to body

> > Heart pumps blood through pulmonary artery to lungs for oxygenation, and back via pulmonary vein

Painting by Robert Hannah

Both sides of heart act as pumps



#### THE KING'S PHYSICIAN

William Harvey was physician to England's King James I and his son, Charles I, whose support and interest helped him with his research. This 19th-century painting shows Harvey giving Charles I a demonstration of his theory of the circulation of blood. In one hand he holds a dissecting knife, in the other, he holds the heart of a deer killed in one of the King's royal parks.

#### CONTROVERSIAL BOOK

As a student at Padua University, in Italy, William Harvey was exposed to the latest ideas about anatomy. Hieronymous Fabricius (1537-1619), his teacher, identified valves in veins. Harvey later showed that these valves open to allow blood to flow towards the heart and then close to

Scalpel

Medium

scissors

prevent it flowing back. This was a key to understanding the circulatory system. He gave lectures about his discoveries, but did not feel confident enough to venture into print until 1628. When his book was published, dedicated to the King, it caused a storm of controversy.

Veins (coloured blue) return blood Diagrams from William Harvey's book, On the Motion of the Heart and Blood

Drawings showing blood in veins flowing towards heart

Small scissor

back to the heart

### "I began to think that there might be movement in a circle..."

WILLIAM HARVEY in his book On the Motion of the Heart and Blood, published 1628

### REPRODUCTION OF ANIMALS

Harvey was interested in reproduction, particularly in mammals. He had a theory that the females produced eggs that were fertilized by male sperm, and he put this to the test. With the permission of his patron, Charles I, he dissected the deer killed in weekly hunts in the royal parks. Although he failed to find an egg, his theory was proved to be correct over 200 years later.



TOOLS FOR THE JOB These instruments form part of a 17th-century surgical set. The instruments were carried about in a small case, and would be used for delicate work in a physician's private practice. For dissection and surgery, William Harvey would have also required a set of tools of different sizes, some of them similar to those used in a butcher's shop or kitchen.

Red

deer



SIR ROBERT HOOKE (1635–1703) No known portrait survives of the celebrated recluse, Robert Hooke. This painting was once thought to be of him. Writing in 1705, Richard Waller described Hooke as "an active, restless, indefatigable genius even almost to the last..."



# Robert Hooke

As Curator of Experiments at the Royal Society, Robert Hooke was at the centre of intellectual life in late 17th-century London. He was part of a group interested in investigating the world of nature, but Hooke was exceptional. He was active in architecture, astronomy, chemistry, geology, mathematics, mechanics, medicine, meteorology, natural history, and optics. At weekly demonstrations to fellow Society members, he used scientific instruments he had built himself. After the Great Fire of 1666, he worked with Sir Christopher Wren (1632–1723) to rebuild the City of London. Despite his reputation and achievements, Hooke guarrelled with Isaac Newton (pp.22–23), and became increasingly reclusive. When he died, a huge sum of money was found in a chest in his house.

### BOYLE'S ASSISTANT

In 1655, Hooke was employed as an assistant by Irish-born aristocrat Robert Boyle (1627–91), author of a famous book on chemistry. Hooke helped Boyle to design and build an experiment in which an air pump (left) is used to create a vacuum. They observed how this affected things such as mice and candles placed inside the glass globe. Their research helped to prove Boyle's Law (1662), which defines what happens to a gas under pressure.

### *"The most ingenious book I have ever read in my life."*

SAMUEL PEPYS about *Micrographia* in his diary, 21 January 1665



### MICROGRAPHIA PAGE

A page from Hooke's book *Micrographia* unfolds, revealing an enormous picture of an ant shown in minute detail. He recorded his observations under a miscroscope, drawing tiny objects such as a flea, a bee sting, a snowflake, and an individual cell in a thin slice of cork. This book was one of the first published by the Royal Society and made Hooke world famous.

Oil lamp Scre for lighting dow

Screw to move microscope up and down to focus

Ant drawn under microscope

> Condenser / focuses flame on object to light the specimen

Convex , mirror with converging lens focuses on object Main lens enlarges subject

Specimen mounted on pin



BIRTH OF THE ROYAL SOCIETY Statesman and philosopher Sir Francis Bacon (1561–1626) was a strong believer in experiment and investigation. Bacon inspired a group of people, including Hooke, who began to meet regularly in the 1640s to discuss his ideas. Among them were Robert Boyle and Christopher Wren, who went on to help found the Royal Society in 1660, now the world's leading institution for promoting scientific research.

### COMPOUND MICROSCOPE

Hooke made his observations through his compound microscope. A convex mirror with a lens was used to guide a light towards the subject, which was held in position by a pin. The body of the microscope was made of a series of tubes that moved up and down on a stand to focus. A lens at the lower end magnified the subject, and the eyepiece enlarged this image further.

### HOOKE'S LAW

When a coiled spring is pulled it can extend, but will jump back when let go, unless it is pulled so hard that it ceases to be elastic. In 1660, Hooke discovered that the amount by which the spring extends is proportional to the force applied. In other words, if double the force is used, it will stretch out twice as much.

Spring stretches when force applied Changing aperture controls light entering it

Lens inside eyepiece magnifies image

Aperture rings from a camera, 1840s

> Watch movement regulated by spiral balance spring

### **REBUILDING LONDON**

After the Great Fire destroyed London in 1666, Robert Hooke, as Surveyor to the City, was jointly responsible with Christopher Wren for rebuilding it. A new St Paul's Cathedral rose from the ashes, a tribute to the genius architect Wren. But Hooke was also a skilled architect, involved in planning important buildings, and for

replacing the infrastructure, such as sewers, paving, markets, and quays. The Monument, a huge column that stands near where the fire started, was built to Hooke's design. It records that 13,200 houses and 89 churches were lost.

#### The new St Paul's Cathedral

### GREAT FIRE OF LONDON

On 2 September 1666, a small fire broke out in a baker's shop in Pudding Lane near London Bridge. It raged for four days, destroying large areas of the city. This painting depicts boats full of people jostling on the Thames as an inferno rages through the City of London and threatens to move south of the River Thames. Old St Paul's

Cathedral is ablaze on the horizon.



Bubble positioned

between markers

shows that surface

is horizontally level



Modern spirit level

#### INGENIOUS INVENTOR

Robert Hooke's mechanical ideas appear in many well-known devices. Springs were used to regulate clocks, as in this pocket watch made by Thomas Tompion (1639–1713). Hooke made a model eye with an adjustable diaphragm to control light entering the iris – a principle used in modern cameras. Joints like the one Hooke designed are used in vehicles to link rigid rods and allow them to rotate. He also designed an early version of the spirit level builders use to ensure that surfaces are straight.

> Joint links two rotating shafts

Tompion

pocket watch, 1675



#### Constant velocity joint from car, 1935

1635	July 18, born son of a clergyman, on the Isle of Wight, England.
1648	Becomes apprentice to the London portrait painter Sir Peter Lely. Also accepted as pupil into Westminster School.
1653	Enters Christchurch College, Oxford, where he meets the chemist Robert Boyle.
1655	Employed by Robert Boyle as an assistant and stays for seven years.
1662	Begins five years as Curator of Experiments for the Royal Society, a salaried scientific job. Becomes a Fellow in 1663.
1665	Appointed Professor of Geometry at Gresham College. Publishes his book Micrographia.
1666	Serves as Surveyor to the City of London, helping to rebuild it after the Great Fire.
1668	After nearly 20 years work, announces Law of Elasticity in his lecture Of Springs.
1684	Major disagreement between Hooke and Newton concerning Newton's book Principia Mathematica.
1703	March 3, dies in London. after a period of melancholy and ill health.



SIR ISAAC NEWTON (1642-1727) Newton was a solitary, melancholy, and difficult man. He was highly competitive and had violent disagreements with other philosophers. In his research, he also took extraordinary risks, such as staring directly at the Sun and probing his own eye socket with a bodkin (small dagger).

### Isaac Newton

"I NOW DEMONSTRATE the frame of the System of the World" said Isaac Newton in his great book *Principia Mathematica*. This brilliant English mathematician and experimenter is one of the most important figures in the history of science. He set out a set of simple but fundamental laws using maths to explain the forces that govern everything in the Universe. Newton also explored the properties of light, and devoted himself to the mysterious art of alchemy. Although he preferred to work alone, he became involved in public life, first as a politician, then as Master of the Mint, responsible for England's coinage, and for 24 years as President of the Royal Society in London.

### FALLING APPLES

V5 Capricorn

Legend has it that, as Newton sat in the garden of his home Woolsthorpe Manor, he watched an apple fall to the ground and pondered about the force that brought it down. He came up with the theory of universal gravitation, stating that the force that pulls two objects together (apple to the ground) depends on the mass of each object (how much matter it contains). The force dragging larger objects together is greater than that between smaller objects.



### **PLAGUE YEARS**

In 1665, people fled the cities to escape the Great Plague, a disease that swept through England killing thousands. Cambridge University, where Newton was a student, had to close for a year. He retreated to his childhood home at Woolsthorpe Manor, Lincolnshire, where he developed the most revolutionary ideas about physics since those of Galileo (pp.16–17).

0.3

PHILOSOPHIÆ

Mercury .

Venus

Sun at centre of Solar System

Orerry showing Earth's nearest planets

### La Deventa de aconstante des tras la de la desta de aconstante de la deventa de la desta de la deventa deventa de la deventa deve deventa de

NATURALIS Principia MATHEMATICX Definitions. No. 1 Mathematical and a field of the field of

### PRINCIPIA MATHEMATICA

The astronomer Edmond Halley (1656–1742) persuaded Newton to write down his ideas and offered to pay for their publication. The result was *Principia Mathematica* (published 1687), in which Newton set out three mathematical laws of motion to explain how forces (such as gravity) control the movement of objects. Newton's ideas greatly transformed people's understanding of the Universe until the work of Einstein (pp.46–47), and are still vitally important today. alignment of planets

Pointer shows month for this

Handle to set model in motion

> Disc shows – months and zodiac

> > 22

Beam of sunlight / shines through small hole

> First prism / splits light into a spectrum of colours

Eyepiece lens

Light enters

telescope here

Spectrum fans out

SPLITTING LIGHT

Narrow slit in screen lets only light of a single colour pass through

REFLECTING TELESCOPE

its President in 1703.

While working at Woolsthorpe Manor, Newton projected a light beam

through a slit in some shutters, watching it change into a rainbow of colours. He devised an experiment with two prisms to show that when white light is split into a band of colours, called the spectrum, they cannot be split further. This proved that the colours are a property of light, not the prisms. He describes his discoveries in his book *Opticks*.

Red light passes through slit

Red light meets

an angle

second prism, which bends the light at

 Red light is unchanged by passing through prism

> Some red light not bent because it "grazed", or did not pass through prism

1642	December 25, Newton born, a premature baby, at Woolsthorpe Manor, Lincolnshire, England.
1661	Enters Trinity College, Cambridge University.
1665	Returns to Woolsthorpe Manor, works on mathematics, optics, physics, astronomy, and calculus.
1668	Elected Fellow of Trinity College, Cambridge.
1670	Lectures on optics at Cambridge.
1671	Demonstrates reflecting telescope to the Royal Society of London.
1672	Elected a Fellow of the Royal Society, London.
1687	Principia Mathematica Book I is first published.
1696	Moves to London to become Warden of the Royal Mint.
1704 1703	President of the Royal Society.
1704	Publishes Opticks.
1705	Knighted by Queen Anne.
1727	March 20, dies in Kensington, London. Body lies in state, then buried in Westminster Abbey.

Concave mirror inside bounces light up to eyepiece

Newton's reflecting telescope

Earth rotates as it revolves around Sun

Moon circles Earth

### "If I have seen further, it is by standing on the shoulders of giants."

The first telescopes were refracting telescopes. Light tends to break up into different colours as it passes through their lenses, giving images blurred coloured

edges. In 1668, Newton designed a new telescope

that used mirrors to produce a sharper image. One mirror gathers light coming through the upper lens, and reflects it on to a smaller mirror and on through another lens to the observer's eye. Reflectors are still used today in the Hubble Space Telescope and in huge telescopes in observatories. On the strength of this work,

Newton was elected to the Royal Society, and he became

**ISAAC NEWTON** writing to Hooke about Galileo and Kepler, 1676

### PLANETARY MOTION

Turning the handle of this clockwork model, called an a orrery, sets the Earth and its nearest planets moving around the Sun. The German astronomer Johannes Kepler (1571–1630) explained planetary motion, but believed that it was caused by the Sun's magnetism. Newton calculated that every object in the Universe attracts and is attracted by other objects. The force between the Sun and the planets is the same as the force that pulls an apple to the ground – gravity. This force holds the planets in place as they circle the Sun, and the Moon as it moves around the Earth.

### THE ALCHEMIST

Newton spent 30 years working as an alchemist, exploring the nature of matter. In his laboratory in Cambridge, he did experiments and calculations, all carefully recorded in notebooks. Like many alchemists, he struggled to find the philosopher's stone – the magical substance that brings wisdom to its maker and changes base metals into gold – but he believed alchemy brought him closer to God.



### ANTOINE-LAURENT LAVOISIER (1743–94)

Lavoisier had an excellent education that instilled a respect for reason as a means of understanding the natural world. He became a lawyer, but developed a passion for geology and chemistry.

1743	August 26, born in Paris, France, son of a wealthy family. Was a studious child.
1767	Works on the first geological map of France.
1768	Elected to the Academy of Sciences in France. Buys a share in a tax farm, giving him the right to collect certain taxes.
1771	Marries Marie Anne Pierrette Paulze, aged 13, daughter of the co-owner of his tax farm.
1774	English scientist, Joseph Priestley, discovers oxygen, but calls it phlogiston.
1775	Appointed Commissioner of the Royal Gunpowder Administration.
1778	Lavoisier recognizes and names oxygen.
1787	Publishes his book Method of Chemical Nomenclature, a system of names describing chemical compounds.
1788	Shows that air is a mixture of gases, which he calls oxygen and nitrogen.
1789	Publication of his Elementary Treatise of Chemistry, the first modern chemistry textbook. Mob storms the Bastille in Paris, marking the start of the French Revolution.
1794	May 8, dies. He is tried, found guilty, and beheaded on the same day, along with his father-in-law, by the French Revolutionary Government.

# Antoine-Laurent Lavoisier

LATE 18TH-CENTURY FRANCE was buzzing with new ideas in science and politics, and Antoine-Laurent Lavoisier was at the forefront of the changes they brought. A senior post at the Royal Gunpowder Administration in Paris provided him with a well-equipped laboratory, which became a powerhouse for experiments to refine the science we now know as chemistry. He identified 33 elements, gave oxygen its name, helped to explain the processes of combustion and



### A WINNING TEAM

This ceramic relief portrays Lavoisier and his wife, Marie Anne, working together in the laboratory. She is shown recording data at a table, while he conducts an experiment. Her contribution to his work was invaluable. She learnt English in order to translate the work of other scientists, hosted parties to discuss the latest ideas in chemistry, drew excellent illustrations of acquiment and


first modern chemistry textbook. Lavoisier was a supporter of social reform but, like many aristocrats, he was executed during the French Revolution's Reign of Terror.

### CHEMICAL REVOLUTION

Balances were used in Lavoisier's laboratory to carry out weighing experiments to compare substances before and after chemical reactions such as burning. He demonstrated that a substance may change, but its weight remains the same. This led to the law of the conservation of mass, which states that although

respiration (breathing), reorganized

scientific terms, and published the



Red phosphorus

Sulphur

Carbon

Mercury

#### LAUGHING GAS

Demonstrations of pneumatic chemistry, as the study of gases was called at the time, were given at London's Royal Institution. This gave cartoonists a chance to poke fun at leading figures in science and politics. This German version of a cartoon by James Gillray shows a chemist with his apparatus giving laughing gas (nitrous oxide, which was discovered by Joseph Priestley), to the French emperor, Napoleon – with explosive results.



#### Oxygen and wax combine to produce flame

Wick carries fuel upwards

#### COMBUSTION

As this candle burns, a chemical reaction called combustion is taking place. A fuel, in the form of vapour produced by the wax, combines with oxygen from air to produce heat and light, and form new compounds. One early theory suggested that part of the material being burned was released in the form of a colourless, weightless substance called phlogiston, though this was later found not to exist.

Mercury in base

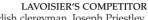
of retort is heated

(mercury oxide)

Heat source

for experiment

forming calx



Nonconformist English clergyman, Joseph Priestley (1733–1804), was working on experiments with gases at the same time as Lavoiser. Priestley saw that carbon dioxide was produced by fermentation in a local brewery (which he called fixed air), and he invented carbonated water. He discovered ten gases, and showed by experiment that air was used up when animals breathe. He was the first to discover oxygen (1774), although he believed it was phlogiston.

Air in bell jar reduces as calx forms in retort

Retort linked

to bell jar



Lavoisier conducted a 12-day experiment to show that there are two parts to air, one of which combines with metals to form oxides and can support life. Mercury was heated in a special glass vessel called a retort, linked to a bell jar. A reddish substance called calx formed in the retort, and the volume of air reduced in the bell jar. The amount of air lost was equal to that released by the calx, when reheated. He called the released air oxygen.

Model of Lavoisier's mercury experiment on oxygen

Trough contains more liquid mercury, which rises as air in bell jar is reduced as air is released by calx

> Scale model of a French guillotine

"It took them only an instant to cut off that head, and a hundred years may not produce another like it."

JOSEPH-LOUIS LAGRANGE, a noted mathematician, on the execution of his colleague Lavoisier MODEL EXECUTION Lavoisier was a liberal, committed to social and political reform, and he helped to establish the metric system for the new Revolutionary Government. However, his membership of a tax-collecting organization had a tragic outcome. He was arrested for conspiracy and beheaded by guillotine.

25



1706	January 17, born in Boston, Massachusetts, USA, the tenth son of a soap and candle maker.
1723	Runs away to Philadelphia to become a printer's apprentice. Printing, writing, and publishing make him a wealthy man.
1737	Appointed Postmaster of Philadelphia.
1743	Founds the American Philosophical Society to help scientific men discuss their discoveries. Also invents the heat-efficient Franklin stove.
1746	Begins extensive electrical experiments, using a Leyden jar, and begins a correspondence with Peter Collinson in London.
1750	Invents the lightning rod. To prove it would work, conducts electrical kite experiment two years later.
1751	Elected to the Pennsylvania Assembly. His electrical experiments are published.
1753	Receives Royal Society's Copley medal for work with electricity. Elected Fellow three years later.
1776	Helps to draft and signs the American Declaration of Independence.
1784	Invents bifocal spectacles. Previous inventions include swimming fins.
1790	Dies on April 17. Buried in Philadelphia, Pennsylvania.

# Benjamin Franklin

IN THE 18TH CENTURY, little was known about the mysterious force now called electricity, until Benjamin Franklin began a series of experiments in his home town of Philadelphia, USA. In the most famous of these, he proved that lightning was a natural form of electrical charge. This extraordinary philosopher, inventor, and statesman began his career as a printer's apprentice and ended as a Founding Father of America's new democracy. He was at the forefront of revolutionary ideas in science and politics, and travelled frequently to Europe. His bestknown inventions are the lightning conductor and bifocal spectacles, and he introduced words like negative, positive, and charge.



POOR RICHARD'S ALMANACK An almanac is a collection of useful maxims, or proverbs. The pages of Franklin's classic almanac are peppered with sayings such as

"haste makes waste". They reflect the humour and wide-ranging interests of the young printer who created *Poor Richard* in 1732. In the 20th edition, published in 1753, he included advice on "How to secure Houses etc. from Lightning". Electricity became one of Franklin's most passionate interests.

> Charge is stored in glass jar's metal coating

THE LEYDEN JAR In 1745, a new device from the Netherlands made it possible to store electricity. Touching the ball and sides with a conducting material such as a forked metal rod creates a spark, releasing the charge built up inside the closed Leyden jar. Franklin started conducting his own experiments with the "miraculous bottle", in the company of friends in Philadelphia. Five letters to his friend Peter Collinson in London record his research in vivid detail.



BENJAMIN FRANKLIN (1706–90) This portrait of Franklin was painted in 1782, while he was in Paris as America's first ambassador to France. He also spent many years living in England, and was a popular member of society in both countries.

> . Metal ball for discharging electricity

> > . Metal lid

 Electrical charge flows down metal chain



THE ELECTRICAL KITE EXPERIMENT

To show how a lightning conductor works, Franklin made a silk kite with a pointed wire fixed to the top, wrapped a dry silk scarf around his hand (to insulate his hand), and flew the kite in a thunderstorm. Attracted by the wire, lightning was drawn from the clouds down the wet string (a good conductor) to a metal key fixed to a Leyden jar. If he held his knuckle close to the key it created a spark.



### ELECTRIC PARLOUR GAMES

Excitement about electricity went far beyond the scientist's laboratory. This picture shows a demonstration at a social gathering, where long metal rods are used to pass electric shocks from person to person. Audiences were also amazed by machines called electrostatic generators, which produced static electricity to electrify people's bodies, sending sparks from their fingers.

*Electricity discharging from cloud as lightning* 

Rod attracts electric charge from the cloud

Charge carried safely to ground via a metal wire on building ANIMAL ELECTRICITY

Italian anatomist Luigi Galvani (1737–98) was surprised to see the muscle in a dead frog twitch at the touch of a knife when he cut it. In experiments he found that the muscles could be stimulated by contact with two metal plates. He concluded that this must be caused by animal electricity inside the frog. Although his theory was not correct, we now know that nerves send signals around the body in electrochemical impulses.

Frog's muscles respond to signals from the brain

### "Well done is better than well said."

BENJAMIN FRANKLIN writing in Poor Richard's Almanack, 1737

### ELECTRIC FIRE

Lightning will hit the highest object and can cause severe damage or injury if not safely earthed (neutralized). Convinced that lightning was electricity, Franklin designed a pointed lightning rod with a metal wire that runs all the way down a building, to draw the charge safely to the ground. Here lightning is drawn to a metal rod on top of New York's Empire State Building, which receives about 100 strikes every year. Zinc disc

Glass rod supports discs


Copper disc

Voltaic pile

Pasteboard

disc

ELECTRIC CURRENT Italian scientist Alessandro Volta (1745–1827) believed that metals produced electricity. He made an electric cell that combined two metals to create a flow of electricity. He used zinc and copper discs and between them pasteboard discs soaked in a solution of salt or acid, which reacts with the metals, producing a flow of electric charge. Piling up discs increased the flow of electric current that could be carried away along a wire. This was the first battery.



#### SENIOR STATESMAN

Benjamin Franklin helped to negotiate for the Treaty of Paris, 1783, which confirmed America's independence from Britain. Franklin's intellect, personality, and scientific reputation made him a natural diplomat. London had become his second home, but he was committed to the American Revolution and returned home before war began in 1775. As one of the Founding Fathers of the USA, his signature is on the Independence documents.

27

# Joseph Banks

ENGLISH NATURALIST and explorer Joseph Banks travelled around the world on the first scientific voyage led by Captain James Cook (1728–79). By his return three years later, Banks had documented hundreds of previously unknown animals and plants. His lifelong enthusiasm for botany (study of plants) is reflected in every aspect of his career. He set up a herbarium of his collections in London and his house in Soho Square became a meeting place for the scientific community. As President of the Royal Society, London, his influence was far-reaching. Many of the specimens he collected are still studied by scientists today.

### Bougainvillea, from Brazil

1743	February 13, Banks born in London, England, into a prosperous landowning family.
1760	Begins studies at Oxford, where he develops a passion for botany. Receives a large family inheritance.
1766	Elected a fellow of the Royal Society. Travels to Newfoundland and Labrador aboard HMS Niger, to make plant, animal, and mineral collections.
1768	Leads the Royal Society delegation on a three-year global voyage with James Cook. Describes many new species on this voyage, and brings back thousands of specimens.
1770	April 20, lands at Botany Bay on Australia's east coast. Later recommends that it should be colonized by convicts.
1772	Leads the first British scientific expedition to Iceland.
1778	Becomes President of the Royal Society – remaining for 42 years.
1781	Knighted for his services in scientific and public life.
1788	Becomes a founding member of London's Linnean Society, the world's oldest biological society.
1797	Becomes unofficial director of the Royal Botanic Gardens at Kew, working with George III to make it a centre for botanical research.
1820	June 19, dies in Isleworth, Middlesex. Leaves his books and specimens to the British Museum.



CARL LINNAEUS Swedish naturalist Carl Linnaeus (1707-78) is shown wearing Lapland costume to celebrate his expedition there to find flora and fauna. He was a keen botanist and created a system for naming and classifying living things, based on their sexual characteristics. His method of naming plants is still used today. Linnaeus's pupil, Daniel Solander, accompanied Joseph Banks on his voyage with Captain Cook.

### "No people went to sea better fitted out for the purpose of Natural History, nor more elegantly."

JOHN ELLIS writing to Carl Linnaeus about Cook's first voyage, 1768

COOK'S FIRST VOYAGE On 12 August 1768, a Royal Society expedition set sail from Plymouth on a scientific voyage to Tahiti, under the command of James Cook and with Banks aboard as botanist. The route took them from Madeira, off the west coast of Africa, across the Atlantic Ocean to South America, around Cape Horn to Tahiti in the South Pacific, then on to New Zealand, Australia, and South Africa, before

and South Africa, before returning to England. Banks's journal records details of the landscape, people, plants, and animals they saw on the way.

Kangaroo



SIR JOSEPH BANKS (1743–1820) This splendid portrait by Sir Joshua Reynolds shows Joseph Banks as a wealthy young man. By the age of 28, he had already acquired a considerable reputation as a botanist. The globe at his elbow is a tribute to his voyage with Captain Cook.


Pressed specimen of Banksia serrata collected on the voyage



### NAMING PLANTS

Banks carefully collected plants on the expedition and dried them between sheets of paper. On his return, the dried plants were stored in a collection called a herbarium. This *Banksia serrata* from Australia, painted by Sydney Parkinson, appears in Banks's book, the *Florilegium*, and was among many plants named after him. Using Linnaeus's system, it has been classified in the genus *Banksia*, and belongs to the species known as *serrata* – a Latin word that describes the serrated leaf edges.





### BREADFRUIT BOUNTY

Banks took a great interest in transplanting food plants across the globe. HMS Bounty, in the charge of Lieutenant William Bligh, was sent to transport breadfruit trees from Tahiti to Jamaica. Cast adrift by mutineers in 1789, Bligh travelled to safety with loyal members of his crew, and returned to Tahiti in 1791 to complete his mission.



### WARDIAN PLANT CASE

Plant collectors scoured the world for specimens for Joseph Banks, bringing them back to him at the Royal Botanical Gardens, Kew. With Banks as unofficial director, and with the support of George III, Kew became a world centre for botanical research. The invention of the Wardian case in 1827 made the transport of living plants easier as it provided a stable environment on long sea voyages. It was used at Kew until the 1960s.



### POLYNESIAN PEOPLE

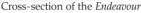
The Endeavour received a mixed reception from the people in the lands she visited. This painting is by Tupaia, a Polynesian high priest who Banks took on board the ship. It shows a Maori trader, resplendent in a feather cloak, offering Banks a piece of bark cloth in exchange for a crayfish. Other encounters were less successful. Skirmishes left several Maori people dead before the ship left New Zealand.



Lattice lid allows light in

Dried specimen of Hibiscus from Banks's herbarium







Banks's Florilegium

Illustration of Banksia serrata

> Acacia tree (Banksia sp.)



### BARON GEORGES CUVIER (1769–1832)

This portrait by Marie-Nicholas Ponce-Camus, who also painted Napoleon, shows Cuvier looking every inch a gentleman. From quite modest origins, he became a member of the French academic elite and survived many political upheavals.

August 23, born in Montbéliard, in the Jura region of France. Begins four years of study at the Carolinian Academy in Stutteart. 1784 then tutors a French family in the early years of the Revolution. Joins the National Museum of Natural History, Paris. Becomes Professor of Natural 1799 History at the Collège de France. Begins research on fish, leading to 801 The Natural History of Fish. Begins work on molluscs (animals such as slugs, snails, and squid). Observes that age of fossil mammals found around Paris suggests Earth was much older than accepted at that time. Placed on the Council of the 808 Imperial University by Napoleon. 1812 Publishes Researches on Fossil Bones, reporting 29 new species. Publishes his Essay on the 813 Theory of the Earth. Publishes The Animal Kingdom, with his own illustrations. Made a Grand Officer of the Legion of Honour and in 1831 1826 becomes Baron and is appointed President of the Council of State. Nominated to the Ministry of the Interior. Dies of cholera, May 13.

# Georges Cuvier

WHEN GEORGES CUVIER JOINED the staff of the National Museum of Natural History in Paris in 1795, France was emerging from a turbulent political revolution. Cuvier used the Museum's collections to forge an exceptional career studying animal anatomy.

He was a brilliant lecturer and draughtsman, and claimed he could reassemble a mammal skeleton from a single bone. As crates of specimens captured by French armies abroad flooded into the Museum, he found evidence to support a theory that would shock his contemporaries. He observed that the fossil bones of prehistoric mammals, such as mammoths, are different from those of mammals alive today, and that these ancient beasts had completely died out. Cuvier was the founder of vertebrate palaeontology (the study of fossils of extinct animals with backbones).

Imprint of brachiopod fossil (shelled marine animal)

Shelly rock from the top of Mount Snowdon, Wales

### MYSTERIOUS ROCK SHELLS

Shells preserved in stone can be found high up on mountaintops. Many 18th-century Europeans believed they were left by the Biblical Flood. However, naturalists were finding evidence that the Earth's surface had gradually changed. The shells were fossils, the remains of animals that fell into soft sediment at the bottom of ancient oceans. This sediment hardened into rock that was later forced upwards to form mountains.

VANISHED BEASTS

Stegodon was a vast, tusked creature, like an elephant, that lived in Asia until about 15,000 years ago. The smaller Asian elephant is one of only three species of elephant alive today. Cuvier examined the skulls of modern elephants and their fossil ancestors, and studied living examples in the Natural History Museum's zoo. In 1796, he presented a paper comparing the teeth of an elephant with those of a fossil Siberian mammoth to show that they were quite different species. He stated that mammoths were extinct (died out completely), an idea that was unacceptable to many at that time. Another extinct elephant-like creature later named by Cuvier was the American mastodon.

> Stegodon's tusks were close together and 3 m (10 ft) long

Fossilized *Stegodon* skull

Teeth

Elephant tusks are half the length of a mammoth's

Modern Asian elephant skull

Teeth



### FOSSIL FINDS

These fossil-hunters are digging out bones at a prehistoric site in Durfort in the south of France. They belong to the huge Mammuthus meridionalis, or southern mammoth, that roamed across Europe and died out about a million years ago. During the 18th and 19th centuries, an increase in quarrying and road, rail, and canal construction uncovered large fossils.

### "Life on this earth has often been disturbed by dreadful events."

GEORGES CUVIER in his book Revolutionary Upheavals on the Surface of the Globe, 1825

> Woolly mammoth

> > Skull structure very different to elephants alive today

Cuvier's colleague, French naturalist Jean Baptiste de Lamarck (1774-1829), was an expert on invertebrates (animals without backbones), who proposed an early theory of evolution. Cuvier was convinced that animals' characteristics were fixed and did not change. Lamarck proposed that living things evolve, adapting their forms to suit different circumstances. These four butterflies found in parts of South America belong to different subspecies (groups within a species). They can interbreed, but are slightly different from each other in appearance. Lamarck was right about living things evolving but not in his method.

CHANGING FORMS


Agrias claudina lugens, Peru

Agrias claudina godmani, central Brazil

Agrias claudina claudianus, south-eastern Brazil


Agrias claudina intermedius, south-eastern Columbia, Venezuela

Fossilized mastodon vertebra



#### VANISHED WORLDS AND SPECIES

Supervolcanoes, earthquakes, and massive floods can have a devastating effect on living things. Cuvier was convinced that due to a series of catastrophic events in Earth's history, some species of animals had become extinct, and surviving species had moved in to take their place. His theory was published in Essay on the Theory of the Earth. He was the first person to provide evidence for extinctions, now known to be an important part of the history of life.



CHARLES DARWIN (1809–82) Darwin grew his trademark white beard in later life. As a young man he was tall, with brown hair, and healthy enough to embark on a long voyage. On his return, he suffered for 40 years with symptoms that may have been caused by a parasitic disease picked up on his travels.

February 12, Darwin born in Shropshire, England. His 809 grandfathers were the physician and philosopher Erasmus Darwin and the potter Josiah Wedgwood. Enters Edinburgh University, Scotland to study medicine but loses interest. Enrols in Christ's College, Cambridge University for a BA. Starts a collection of beetles. Visits 827 the Royal Institution, Linnaean Society, and Zoological Gardens in London. Accompanies Adam Sedgwick (1785–1873) Professor of Geology 831 at Cambridge on a field trip to North Wales. Begins a five-year voyage on board HMS Beagle. Gives his first speech to the 837 Geological Society in London. Publishes volume one of Zoology, 1838 one of five books on fossil mammals. collected on Beagle voyage. Elected fellow of the Royal Society. The Voyage of the Beagle – a 1839 memoir of his journey - published as Journal and Remarks. Publishes On the Origin of 859 Species by Means of Natural Selection, provoking controversy. Publishes The Descent of Man, 1871 expanding his evolutionary ideas. April 19, dies of a heart attack. He is buried in Westminster Abbey.

# Charles Darwin

As a young student, Charles Darwin seemed destined for a career in medicine or the Church, but natural history was his passion. When in 1831 he was offered the opportunity to become the naturalist on the research ship HMS *Beagle*, he accepted at once. The voyage introduced him to the varied wildlife and geology of half the globe, and sowed the seeds of an idea that would later transform the understanding of the history of life. He began to develop the theory that all species derive from previously existing species, and that this process, called evolution, is due to natural selection. For many years Darwin gathered scientific evidence, but he remained silent until naturalist Alfred Wallace (1823–1913) expressed similar ideas in 1858. Darwin's *On the Origin of Species* was published in 1859.

### VOYAGE OF THE BEAGLE

"Tell Edward to send me up my carpet bag," wrote Darwin to his sister, "my slippers, a pair of lightish walkingshoes, my Spanish books, my new microscope, ... my geological compass." Darwin was joining the HMS *Beagle* on a five-year voyage (1831–36). The ship went to the Cape Verde Islands, in the Atlantic, along the South American coast, across the Pacific to Australia, and to Mauritius, off the coast of East Africa. Darwin returned with a diary and a huge collection of specimens.

Vermillion flycatcher

Telescope used on *Beagle*  – Darwin's signature

Butterfly

wing

Part of Darwin's beetle collection

Collecting baxes from Down

Collecting boxes from Down House with Darwin's specimens

### GIANT TORTOISE

Compass

HMS *Beagle* visited the Galapagos, rugged volcanic islands in the Pacific, 1,300 km (800 miles) off Ecuador, South America. Darwin was puzzled by the unique wildlife he found there. Locals pointed out that the giant tortoises on each island were slightly different. Darwin also noticed that the shapes of the beaks of the island finches varied according to the food they ate. He later concluded that one species had arrived from the mainland and, from this, new island species had developed.



Armadillolike scales

Model of Glyptodon



### EVIDENCE FOR CHANGE

On his voyage on the Beagle, Darwin read The Principles of Geology by Charles Lyell (1797-1875), and saw for himself evidence of how Earth's landscapes had been shaped over hundreds of millions of years. He also collected fossils of extinct animals in South America, and noticed the similarities between the vast armoured extinct Glyptodon and the smaller living armadillo. Unlike Lyell, who believed that species could not change, Darwin thought that the *Glyptodon* must be the armadillo's ancestor.

"I have called this principle, by which each slight variation, if useful, is preserved, by the term Natural Selection."



Darwin's pen

slide

CHARLES DARWIN On the Origin of Species, 1859



Page from Darwin's Tree of Life notebook, 1837

offspring, a process that continues with future generations. CONTROVERSY "It's like confessing to a murder," wrote Darwin about his revolutionary book, On the Origin of Species. By tracing living things back to a common ancestor, he showed that humans were related to animals. This challenged the Christian view of creation. Darwin had delayed publishing his theory because he expected a hostile reaction. This

Modern armadillo

First sketch of a

species family tree

THEORY OF NATURAL SELECTION


animals and plants are related. He shows that evolution happens through

natural selection. This means that some individuals in a species survive better than others, because they have

features, such as sharper claws, that suit their environment. They then

pass on this advantage to their

Darwin's sketches links different living organisms in family trees showing that





In 1842 Darwin moved to Down House, Kent. Here he lived quietly, working on evolution, earthworms, and orchids. Ever the naturalist, he even noted down his young children's developing facial expressions for a book he was writing on human emotions. He was a loving parent and was distraught when one of his daughters, Annie, died at the age of 10. Down house is now preserved as a museum



Darwin's Beagle notebook

33



CHARLES BABBAGE (1791-1871) His main interests were mathematics (he had a passion for statistics), manufacturing, technology, and political economy. Babbage also helped found several learned societies. He was a quirky character, a popular dinner guest, who could be temperamental and difficult at times.

1791	December 26, born in London, England. Brought up and married Georgiana Whitmore, in Devon.
1810	Accepted into Trinity College, Cambridge, but disappointed by the level of mathematical instruction available.
1812	Sets up the Analytical Society with fellow undergraduates John Herschel and George Peacock.
1814	Graduates with a BA from Peterhouse College, Cambridge.
1816	Elected fellow of the Royal Society, London.
1819	Begins to construct a small Difference Engine, a calculating machine that is completed by 1822.
1820	Elected a fellow of The Royal Society of Edinburgh. Helps found the Royal Astronomical Society.
1823	Receives a gold medal from the Royal Astronomical Society for the development of his Difference Engine. Starts working on a second, larger, machine.
1827	Becomes Lucasian Professor of Mathematics at Cambridge University. Remains for 12 years, but never lectures.
1833	Meets Ada Lovelace, who translates an Italian paper on his Analytical Engine for him.
1836	Plans for the Analytical Engine completed, but it was never built.
1871	Dies October 18 in London, in relative obscurity.

# Charles Babbage

T hroughout his life, Charles Babbage worked on designs for huge automated calculating machines. He was a gifted mathematician from a wealthy background with a great variety of practical and scientific interests. Saturday evening parties parties at his London home were filled with educated society guests. He had a particular passion for printed astronomical and mathematical tables, which drove him to design his great machines; he wanted to make the tables free from human errors. Babbage spent a fortune on his ambitious projects, but died a disappointed man – although he is now hailed as a pioneer of modern computing. In 1991, a full-scale working model of his Difference Engine No 2 was completed by London's Science Museum. Its printer, with over 4,000 parts and weighing over three tonnes, was finished nine years later.

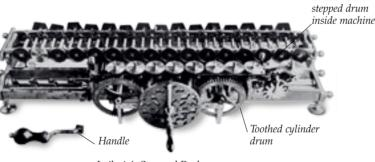


Windows show answers to calculation

Wheels represent numbers 0–9

wheels rotated by

The Pascaline manual calculator



Leibniz's Stepped Reckoner

### MANUAL CALCULATORS

French philosopher Blaise Pascal (1623-62) and German mathematician Gottfried von Leibniz (1646-1716) both designed mechanical calculators. In the Pascaline calculator, figures were calculated by turning a series of toothed wheels that brought up the answers in corresponding windows. Leibniz refined this design in the Stepped Reckoner, made in 1694, which could add, subtract, and do multiplication and division more efficiently.

### BABBAGE'S DIFFERENCE ENGINE No 1

In 1821 Babbage started work on his first large-scale Difference Engine, a machine designed to carry out auomatic calculations. The impressive piece of equipment would have required 25,000 diecast metal parts and weighed 15 tonnes. This small section, made by toolmaker Joseph Clement, was finished in 1832. It is also the oldest surviving example of an automatic calculator. The rest of the Engine was never built. Babbage received government funding for the project, but after many setbacks it was abandoned, so he started on Difference Engine No 2.

Die-cast

Decimal numbers

metal parts

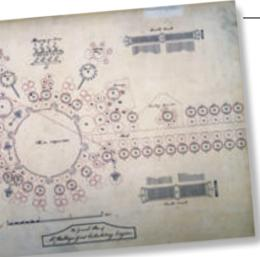


Diagram for Analytical Engine, 1840

Toothed wheel

Punched cards for Analytical Engine

Cards tied together with strings to allow series of instructions

Cards with vunched holes control machine

#### ANALYTICAL ENGINE

In 1833, Babbage moved on from his Difference Engines to the Analytical Engine - a more sophisticated machine that could be programmed for a specific purpose, using strings of cards punched with holes. Like the modern computer, it was to hold figures in a memory called a store, and have a central processing unit called a mill. The Analytical Engine required even more parts than the Difference Engine, and a steam engine to drive it, so was never built.

### "The Analytical Engine weaves algebraical patterns just as the Jacquard-loom weaves flowers and leaves."

ADA LOVELACE in her notes on the translation of Menebrae's paper on the Analytical Engine, published 1842

cowcatcher

# Babbage's



#### ADA LOVELACE

A gifted society hostess, Lady Lovelace (1815-52), daughter of Lord Byron, became a great supporter of Babbage's Analytical Engine. She suggested a method for using it to calculate Bernoulli numbers, now recognized as an early computer programme. Ada Lovelace and Babbage exchanged lively letters about music and horse racing as well as mathematics.



HOLLERITH'S PUNCHED CARDS In 1801, French weaver Joseph-Marie Jacquard invented a system of punched cards to control patterns on his looms. Statistician Herman Hollerith (1860–1929) used the idea to programme his tabulating machine, seen in this photograph, to process data from the 1890 American census.

#### COWCATCHER Babbage designed the cowcatcher, or pilot, in 1838 to clear obstacles such as stray animals, from railway

tracks. This was a metal frame that projected from the front of a train engine to push the obstruction out of its path. He conducted other safety experiments for the Great Western Railway. A keen supporter of industrial progress, he drew on his mechanical experience in his influential book, On the Economy of Machinery and Manufactures, published in 1832.



SIR MICHAEL FARADAY (1791–1867) Together with his wife Sarah, Michael Faraday was a member of a Christian sect, founded in Scotland, called the Sandemanians. His beliefs led him to look for unified laws in nature, but he kept his life as a natural philosopher quite separate from his life as a pastor.

Coil

Magnet

# Michael Faraday

### As a poor apprentice bookbinder in

London, Michael Faradav had little education, but in 1812 a free ticket to lectures by leading chemist Sir Humphry Davy (1778–1829) transformed his life. Employed by Davy as a chemical assistant, he accompanied him on a scientific tour of Europe. By 1821, Faraday became Superintendent of the well-equipped laboratory at London's Royal Institution. He was a dedicated experimental scientist, and became fascinated by electromagnetism (magnetism caused by a moving electric charge). Faraday devised a method of using a magnetic field to produce a continuous electric current, and applied this in a design for an early version of the electric motor and a dynamo, a device that converts mechanical movement

into electric power.

#### MAGNETIC FIELD

One of Faraday's most famous experiments proved that a magnetic field could produce an electric current – a process called induction. In 1831, he demonstrated that moving a magnet in and out of a wire coil produces a force that registers on a galvanometer (a machine that detects and measures electric current). He believed that "lines of force" surround an electrically charged object, similar to patterns that appear when iron filings are sprinkled around a magnet.

Swing of pointer indicates induced current



CHILDREN'S CHRISTMAS LECTURES A rapt audience of children watch Faraday at one of his annual Christmas Day lectures, later published in a classic book, *The History of a Candle*. He was an exceptional communicator, committed to taking science to a wider audience. The Christmas lectures by leading scientists for young people continue in the Royal Institution to this day.

1791	September 22, Faraday born in London, son of a blacksmith from the north of England.
1805	Apprenticed as a bookbinder to George Riebau.
1810	Joins the City Philosophical Society, a group that meets weekly to discuss and hear lectures on scientific topics.
1813	Appointed as Davy's chemical assistant at the Royal Institution.
1821	Promoted to Superintendent of the Royal Institution.
1830	Becomes Professor of Chemistry at the Royal Military Academy in Woolwich; remains there 21 years.
1831	Discovers electromagnetic induction, the principle behind the electric transformer and generator.
1836	Appointed scientific adviser to Trinity House, the lighthouse authority for England in charge of safe navigation in the coastal waters of England and Wales.
1845	Discovers diamagnetism – that magnetism is exhibited in a substance in the presence of a magnetic field. Also establishes that magnetic force and light are related.
1867	August 25, dies in London.

Electromagnet creates strong magnetic field

Hand crank and chain turn copper disk within <sub>1</sub>magnetic field

\ Spring contacts

#### ELECTRIC MOTOR

In 1831 Faraday devoted his time to investigating electromagnetism, and made the first example of an electric generator. In this model, a copper disc spins between the poles of an electromagnet, producing electromotive force. If terminals on the base link the copper disc in the circuit to a galvanometer, the galvanometer will indicate a steady flow of current. When the disc stops, the current ceases.


Terminal

Copper disc

### Thomas Edison

 ${
m T}_{
m HE}$  "Wizard of Menlo Park", Thomas Edison, was a tireless inventor and shrewd businessman. His inventing career began when he was a young telegraph operator, and he went on to establish a highly productive laboratory in Menlo Park, New Jersey, USA. He researched 3,000 different materials for filaments in the search for a long-lasting electric light bulb. He set up an electrical distribution company – a pioneering

step in the mass production of electricity – and exploited the potential of this energy source to transform work, home, and entertainment.



#### Edison's phonograph

#### THE WIZARD INVENTOR

Edison was notoriously hard working - he even returned to his laboratory on his wedding day. He improved on the ideas of others to produce the first commercial incandescent light bulb. Teams of people were employed in his laboratories and he patented over 1,000 inventions. Among those actually produced were the electrical vote recorder, the phonograph (for recording and replaying sound), the ticker tape telegraph, the kinetograph (an early camera to create moving images), and an improved design for Bell's telephone.

#### FRED OTT'S SNEEZE

This motion picture was made in 1889 in Edison's New Jersey studio. Every stage of a sneeze by laboratory worker Fred Ott is recorded in a series of images on film. A viewing machine called a kinetoscope passed the images through a viewer. Edison was inspired by the work of Eadweard Muybridge (1830-1904), who used hundreds of frames to capture movement.



Edison's incandescent light bulb



#### THE AGE OF ELECTRICITY

Carbon filament

glows when heated

Vacuum in

burning up


bulb prevents filament from

Electric current

heats carbon

filament

New York City's streets are illuminated by a blaze of neon lights. In 1882 Edison helped to build the Pearl Street power plant for the south of Manhattan. He was determined to break the monopoly of gas, which was the main power source for street lights. As electricity became supplied on a grid system, a huge market developed for the electrical components Edison manufactured



THOMAS ALVA EDISON 1847-1931 Edison displays the kinetoscope, a peephole viewer and forerunner to the projector, designed by his assistant William Dickson. This coincided with the birth of the motion picture industry in a studio called the Black Maria, at Edison's West Orange Laboratory, New Jersey.

"Genius is one per cent inspiration, 99 per cent perspiration."

THOMAS EDISON

Harper's Monthly magazine, published September 1932

1847	February 11, born in Ohio, USA; is home-schooled by his mother.
1862	Starts work as a telegraph operator in Port Huron, Michigan.
1868	Invents the electric vote recorder, his first patented invention.
1876	Moves to Menlo Park, New Jersey, and establishes his first full-scale industrial research laboratory.
1877	Invents the carbon microphone, used in telephone handsets to transmit sound.
1879	Gives first demonstration of the incandescent light bulb.
1881	Forms the Edison Electric Light Company in New York City.
1893	Demonstrates and patents his system for making and showing motion pictures.
1909	Markets the Alkaline storage battery, now used in numerous commercial applications.
1931	October 18, dies at home in West Orange, New Jersey, now maintained as the Edison National Historic Site.

### Louis Pasteur

 $\mathrm{T}_{\mathrm{HE}}$  ROLE OF BACTERIA, and other microscopic organisms (so small they can only be seen under a miscroscope) in causing disease was a mystery in the early 19th century. Many people believed that infections could appear spontaneously, out of the air or in living matter. The French biochemist Louis Pasteur was the first person to prove that microbes reproduce. His germ theory of disease revolutionized medical science, and he urged hospitals to use hygiene practices, such as handwashing, to prevent the spread of infection. Through patient, methodical work and careful experimentation, Pasteur tracked down dangerous micro-organisms, and went on to develop vaccines to protect both animals and humans from some of the most feared diseases.

#### LIFE FROM LIFE

The tiny natural yeasts covering these grapes are single-celled fungi that grow by budding off parts of their cells. People used to believe that micro-organisms like these appeared as if from nowhere, springing into life where conditions were suitable a theory known as spontaneous generation. Pasteur used his experiments to prove that microscopic organisms are actually produced by living things like themselves.

Carbon dioxide bubbles out through water

entering

Coloured water prevents air

"In the field of observation, chance favours the prepared mind."

LOUIS PASTEUR from his inaugural lecture at the

University of Lille, 1854

Bung to keep out microorganisms

Yeast-covered grapes

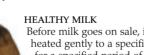
LOUIS PASTEUR (1822-95) Finnish artist Albert Edelfelt spent

for his research on rabies.

weeks in Louis Pasteur's laboratory

making sketches for this portrait in the 1880s. Pasteur was already a world-famous scientist and is shown examining a piece of a spinal column

> Sugar works with yeast to produce alcohol



Before milk goes on sale, it has to be heated gently to a specific temperature for a specified period of time to reduce the number of harmful organisms (such as bacteria, viruses, and moulds) that it may contain. This technique is called pasteurization, after Pasteur, who first used it in the 1860s to improve fermenting wine.

#### IMPROVING FERMENTATION OF ALCOHOL

The French wine and beer industry asked for Pasteur's help because they often had to throw away sour batches of their products. Pasteur detected differences in shape between yeast cells in good and sour wine. He discovered that living yeast produced alcohol (1856), even though the fermentation process was oxygen free. The correct yeast had to be used, and other microorganisms removed by heating the liquid to 55°C (122°F).

Carbon dioxide gas bubbles form as yeast converts sugar to alcohol

> Grape juice and sugar fermenting

Budding yeast cell



ry Mirror increases light on object	1822	December 27, born in the Jura region of France.
eders, Stage for slide Eyepiece lens to be placed	1849	Becomes Professor of Chemistry at Strasbourg University, where he makes important discoveries about crystal structures in organic compounds.
Objective	1854	Becomes Professor of Chemistry at University of Lille, where he begins his work on fermentation.
lens	1857	Made Administrator and Director of Scientific Studies of the École Normale Supérieure in Paris.
	1861	Publishes experiments to disprove the theory of spontaneous generation of disease.
	1864	Travels to southern France to study silkworm diseases. Confirms that a specific microbe causes each disease.
	1865	Patents the method of pasteurization and uses it to destroy unwanted organisms in wine.
	1881	Experiments with vaccines for sheep against the disease anthrax.
Pasteur's microscope		First successful rabies vaccination
INVISIBLE ENEMIES A modern electron microscope reveals the bacillus (rod-shaped bacterium) of the deadly disease anthrax. Pasteur became convinced that microbes	1885	test on a person. Joseph Meister recovers after being bitten by a rabid dog.
made people ill, and in 1878 published his germ theory of disease. German physician Robert Koch (1843–1910) made the first positive identification of the specific microbe that caused anthrax in 1876. Pasteur's research confirmed this, and he experimented on sheep to produce an injection, called a	1888	First Pasteur Institute opens in Paris, a private research foundation for the prevention and treatment of disease.
cination, to give immunity (protection) from anthrax.		

September 28, Pasteur dies in Saint Cloud, near Paris.

#### Electron microscope image of anthrax

SAVING THE SILKWORM

Southwest France had a flourishing silkworm industry that supplied silk for Paris fashions. In 1864, the government asked Pasteur to help the silkworm breeders,

whose cocoons were ravaged by disease. Locals were skeptical about the scientist with a microscope; but he proved to be

their saviour. After two years Pasteur

found that the infection was caused by two types of parasite. All infected worms, eggs, and the mulberry leaves they fed on, were destroyed.

> Rod-shaped anthrax bacillus

#### RABID DOG

Saliva foams at the mouth of this dog, indicating that it is suffering from rabies. The disease is caused by a virus - a tiny organism too small to be detected by Pasteur's microscope. He realized that the disease affects the central nervous system and, by extracting fluid from the spinal columns of infected animals, he produced a vaccine that worked successfully on dogs.

#### FIRST RABIES VACCINE

In 1885, nine-year-old Joseph Meister was the first person to receive a vaccination to prevent the onset of rabies, a terrible disease transmitted by a bite from an infected dog. Pasteur had discovered that a weaker strain of the disease could give animals immunity to it, but he had been reluctant to test the vaccine on a human. He was very relieved when the boy made a successful recovery.

vaccination, to give immunity (protection) from anthrax.

Rabies virus causes dog to foam at the mouth





#### DMITRY IVANOVICH MENDELEYEV (1834–1907)

Mendeleyev's untidy appearance was legendary; it was rumoured that he worked too hard to have his hair cut. He was an excellent teacher and a supporter of liberal causes. On long journeys, he travelled third class to discuss issues with Russian peasants.

1834	February 8, Mendeleyev born in Tobolsk, Siberia, Russia.
1849	Travels to Moscow to apply to University, but is not accepted.
1850	Enrols as a student teacher at St Petersburg Pedagogical Institute.
1859	Studies under Robert Bunsen (1811–1899) in Germany.
1864	Becomes professor at Technological Institute, St Petersburg.
1867	Appointed Professor of Chemistry at St Petersburg University and starts famous textbook in 1868.
1869	Produces the first effective version of the Periodic Table of the Elements.
1876	Sent by government to USA to study production of petroleum.
1882	Receives Davy Medal jointly with German chemist Lothar Meyer (1830–95).
1890	Resigns professorship in support of protesting students.
1893	Appointed Director of the Bureau of Weights and Measures.
1907	February 2, dies of influenza in St Petersburg.
	THE REAL

# Dmitry Mendeleyev

WHEN RUSSIAN CHEMISTRY PROFESSOR Dmitry Mendeleyev first began to plan a textbook for his students in 1869, there were 63 known elements – now 117 have been identified. These were not the elements of Aristotle (pp.7–8), but the single substances that form the basis of all matter, which are often bound together into materials called compounds. In the 19th century, chemists developed new techniques that allowed them to split up compounds and isolate more elements. As knowledge grew about atoms (the units that make up elements), scientists began



to look at ways of classifying elements. Mendeleyev arranged them in a Periodic Table that has become the cornerstone of modern chemistry.

#### WHAT IS AN ELEMENT?

An element is a substance made up of only one type of atom, which cannot be broken down into other substances. Embedded in this rock is gold, a metallic element. Elements can occur naturally, like gold, or can be isolated artificially, like phosphorus, from compounds (substances made from a combination of two or more elements).

Gold embedded in quartz rock

#### ORDERING THE ELEMENTS

When Mendeleyev devised his Periodic Law and table, he was among several chemists trying to put elements into some kind of order. One approach was to sort them by physical properties, such as hardness, colour, and brittleness, much as you might describe people by appearance. Another approach was to sort them by their chemical properties – for example, how they react with other substances, or at what temperature they melt. Copper (Cu), for example, is a reddish metal, softer than iron, and easy to

bend. Magnesium (Mg) catches fire when heated. Silvery mercury (Hg) is the only metal that is liquid at room temperature.

Zinc



Bromine

Iron



#### ST PETERSBURG'S PROFESSOR

Sodium

In the Russian city of St Petersburg, the apartment where Mendeleyev lived while he was a professor at the university is preserved as a museum. He was immensely popular with his students, and used his own success to raise the profile of scientists in Russia. The lack of a good chemistry textbook for students prompted him to write one of his own – *Principles of Chemistry*.

Copper

ISOLATION OF PURE POTASSIUM The English chemist Sir Humphry Davy (1778-1829) was famous for inventing a miners' safety lamp, but he also discovered new elements. Using an electric current, he melted potash and soda (now called potassium carbonate and sodium carbonate) to produce small shiny globules. This isolated two metallic elements, potassium and sodium, by a process that was later called electrolysis. Davy's brother described him dancing with joy at his success

Potash melted by electric current

"The elements, if arranged according to their atomic weights, exhibit an apparent periodicity of properties."

DMITRY MENDELEYEV

writing in the Journal of the Chemical Society (London), 1889

CHEMISTRY CARDS Mendeleyev made a card for each element rows on a table in order of atomic weight, with the lightest first (hydrogen). This produced a pattern that repeated itself elements that behaved in similar ways lined up vertically with each other. If an element its atomic weight. By March 1869, the table

and wrote on it its symbol, its weight, and its physical properties. He arranged the cards in and a statement of Periodic Law were ready.

did not fit the pattern, Mendeleyev reassessed

Magnesium

Wire carries

electric current


Battery

provides

electric

current

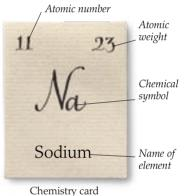
Mercurv





#### ATOMIC WEIGHT

In 1808 English scientist John Dalton (1776-1844) proposed that each element is made up of atoms of the same size and that the atoms of different elements could be identified by their weight. Atoms were believed to be the smallest particles of matter, so how could something so tiny be weighed? Dalton devised a way of comparing the weights of different atoms with the weight of one atom of the lightest element, hydrogen.



Elements lined up vertically in each column are chemically similar

Horizontal rows are called periods

MENDELEYEV'S PERIODIC TABLE No chemistry textbook would be complete without the latest version of the Periodic Table, and there are colourful interactive versions on the Internet. The table is a quick-reference tool that provides information about each of the elements. The grid-shaped pattern devised by Mendeleyev placed them in order of atomic weight, starting with hydrogen, top left. Each element has an atomic number and he arranged them in rows so that those with similar properties lined up with each other vertically. Mendeleyev's system was not the only one available at the time, but it was exceptional in that he predicted as yet undiscovered elements, and he left spaces for them in his table in the correct positions.



#### MARIE CURIE (1867-1934)

Shown here working in her laboratory, Marie Curie was a worldfamous scientist. She had many medals, honorary doctorates, and distinctions, and was the first female professor at the Sorbonne. She has been a remarkable role model for women, inspiring them to pursue their own careers and encouraging them to become scientists.

1867	November 7, born Manya Sklowdowska in Warsaw, Poland.
1891	Moves to France to study science in Paris.
1895	Marries Pierre Curie, Professor of Physics, Sorbonne University, Paris.
1898	They discover two new radioactive elements – polonium and radium.
1903	Becomes first woman in France to complete a doctorate. Receives the Nobel Prize for Physics jointly with her husband and her tutor Henri Becquerel.
1906	Pierre is killed by a horse-drawn carriage. Marie takes over his position at the Sorbonne.
1911	Awarded the Nobel Prize for Chemistry, so becomes first person to win two Nobel prizes.
1914	Becomes the head of Paris Institute of Radium. Organizes X-ray services during World War I.
1920	Creates Curie Foundation to explore radioactivity further.
1921	Goes on fundraising tour of USA. Visits the White House in Washington, and receives honorary doctorate from Yale University.
1934	July 4, dies of cancer.

### Marie Curie

A KEEN YOUNG STUDENT, Manya Sklowdowska, arrived in Paris in 1891, in search of a university education that was denied her in her native Poland. She married a French physics professor, Pierre Curie, who was as idealistic and determined as herself. Their story is one of patient work, tragic setbacks, and remarkable achievements. Captivated by the mysterious rays that had just been detected in uranium, Marie and Pierre discovered two far more powerful radioactive elements – polonium and radium. After Pierre's accidental death in 1906, Marie worked on alone, bringing up their two daughters and overcoming the difficulties of being



Early X-ray, 1896

a woman working in a man's world. Not only was Marie Curie the first woman to win a Nobel prize, but she was also the first person ever to receive two Nobel prizes.

#### A NEW KIND OF RAYS

In 1895, German professor, William Röntgen (1845–1923), took the first X-ray photograph – of his wife's hand. While he was using a piece of electrical apparatus called a cathode-ray tube (p.44), he was astonished to discover rays that could pass through flesh, but not bone or metal. Röntgen called these rays X (X meaning unknown). They later proved to be the same type of waves as light (electromagnetic). Rays of light travel in waves, but X-rays have shorter wavelengths, which gives them higher energy and enables them to penetrate softer substances.

Bones look darker because X-rays do not pass through

#### RADIOACTIVE ROCKS

Some substances send out invisible rays and particles that affect a photographic plate even in the dark. French physicist, Henri Becquerel (1852–1908) was the first to notice this effect using uranium salts in 1896. His student, Marie Curie, used the term "radioactivity" to describe how energy is released when atoms disintegrate into a different form. Most atomic nuclei are stable, always having the same number of protons (positively charged particles) and neutrons (particles with no charge), but unstable ones decay, giving off alpha and beta particles, and gamma rays (high-energy light), until it loses its radioactivity, which can take millions of years.

Uranium-rich pitchblende



#### RADIOACTIVE NOTEBOOKS

Curie's radioactive substances glowed in their tubes like "faint, fairy lights". Both she and Pierre recorded their observations in notebooks such as this one. They were unaware of the danger that radiation posed to their health, although they did suffer from tiredness, cracked fingers, and burns. Marie and her daughter eventually died from cancer brought on by exposure to radiation. Marie Curie's notebooks in the Bibliothèque Nationale, Paris, are still radioactive and they carry a health warning to anyone wanting to view them.



THE CURIES' QUEST In 1898, the Curies' discovery of polonium and radium made headline news. They worked alongside each other in a small uncomfortable shed patiently searching large quantities of the uranium ore, pitchblende, for radioactive salts. The pitchblende was broken down into different substances that were separated until pure crystals emerged, and their properties were carefully measured. "We passed the best and happiest days of our lives", Marie wrote, "devoting our entire days to our work...". Terminal links to galvanometer

Door to seal chamber.

Substance placed . on metal plate


### "A new world opened to me, the world of science."

MARIE CURIE on her studies in Paris, from her autobiographical notes, 1923


> , Tracks of radioactive particles emitted by radium

#### IONIZATION CHAMBER

The Curies used this sensitive piece of equipment to test radioactivity levels in different substances. The chamber contains two metal plates, and has a power supply that maintains an electric field between them. When a radioactive substance is placed on the lower metal plate, the radiation knocks out some of the electrons from the atoms, leaving charged atoms called ions. The movement of these ions forms a tiny current that can be measured with a device called a galvanometer, which detects and measures electric currrent.








#### SOLVAY CONFERENCE

In 1911, the first world conference for the revolutionary science of physics was held in Brussels, Belgium. Among those attending with Marie Curie were Albert Einstein (pp.46–47) and Ernest Rutherford (pp.44–45). Marie was the only woman present. This was a year of despair, when she was savagely attacked in the press about changes in her personal life, but also triumph, as she was awarded her second Nobel Prize.

Dramatic coloured photograph of radium salt

43




BARON RUTHERFORD (1871–1937) When things were going well in Rutherford's experiments, he marched about the laboratory singing "Onward Christian soldiers". He approached his work with gusto and liked simple methods that produced impressive results.

1871	August 30, born at Spring Grove near Nelson, South Island, New Zealand, the fourth of 12 children.
1894	Graduates from Canterbury College, Christchurch.
1895	Becomes first research student at Cambridge University, England, not to have graduated there. Invents an electromagnetic wave detector.
1898	Reports the existence of alpha and beta rays in uranium radiation. Becomes Professor of Physics at McGill University, Canada.
1903	Elected Fellow of the Royal Society.
1907	Becomes Professor of Physics at University of Manchester, England.
1908	Awarded Nobel Prize in Chemistry for his work with radioactivity.
1910	Starts investigating the inner structure of the atom, and in 1911 announces discovery of its nucleus.
1914	Knighted. Works on submarine detection during World War I.
1919	Becomes Director of Cavendish Laboratory. Carries out the first artificially induced nuclear reaction.
1920	Predicts existence of the neutron.
1925	President of the Royal Society.
1931	Becomes President of the Institute of Physics for two years.
1932	Atomic nucleus split by John Cockcroft (1897–1967) and Ernest Walton (1903–1995).
1937	October 19, dies in Cambridge. Ashes are in Westminster Abbey.

# Ernest Rutherford

**O**N A WALL NEAR THE old Cavendish Laboratory at Cambridge University is an engraving of a crocodile by the artist Eric Gill, which commemorates the forceful personality of Ernest Rutherford. He left his rural home in New Zealand to take up a research scholarship at Cambridge in 1895. Already interested in radio waves, he

became absorbed in the study of radioactivity. With chemist Frederick Soddy (1877–1956), he discovered that the atoms of some elements decay into different lighter atoms, and received a Nobel Prize for this in 1908. He designed brilliant experiments that probed the inner structure of the atom and produced the first nuclear reaction. By 1931, he was Baron Rutherford of Nelson, world-class scientist and motivating force in the dynamic field of nuclear physics.



#### CAVENDISH LABORATORY

Scale measure

angle of beam

Rutherford's room in Cambridge in 1926 looks very different to a modern high-tech laboratory, but it was home to some of the greatest discoveries in atomic science. In 1895 Rutherford came to the Cavendish Laboratory as a research student under Professor J. J. Thomson (1856–1940). He returned in 1919 to become an inspirational Director, who encouraged and supported younger colleagues.

High voltage Cathode ray passes between plates through lowpressure gas Heated cathode (negative pole) produces the electrons

> Electrons pass through slits (postive pole)


Coils create magnetic field

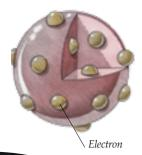
Cathode-ray apparatus

### ratus

#### DISCOVERY OF SUBATOMIC PARTICLES

This apparatus has metal terminals that produce a flow of cathode rays containing electrons (particles with an negative electrical charge). It was used in 1897 by Thomson to prove atoms are not the smallest units of matter. He measured by how much a beam of rays in an electric field and then in a magnetic field were pushed to one side. The beam bent towards the positive pole so he stated it must be negatively charged and the particles must be smaller and lighter than atoms.





THE FIRST ATOM MODEL Professor Thomson tried his particle experiments with different gases and different metals in the tube terminals that produced the cathode rays. He concluded that there are electrons in all types of matter. In 1904, he produced this model of the atom showing a number of electrons with a negative charge held together in a sphere of positive charge.

Gold foil atom's \_ nucleus has positive charge



A few alpha particles hit foil nucleus and bounce back

Nucleus made of protons (red) and neutrons (green)

> "It was almost as incredible as if you fired a 15-inch shell at a piece of tissue paper and it came back and hit you."

> > ERNEST RUTHERFORD describing his particle-scattering experiment, 1909

 Electron moves around nucleus Screw terminal > attaches to power supply

Cooling

towers

#### INSIDE THE ATOM

The structure of the atom was gradually pieced together to produce this model, with a central nucleus orbited (circled) by fast-moving electrons. No one could explain why electrons were not dragged to the centre by the nucleus, until Danish physicist Niels Bohr (1895–1962) discovered that all electrons have different energy levels, which keeps them in fixed orbits. Within the nucleus are positively charged protons, identified by Rutherford in 1919, and neutrons, which have no charge.

Nucleus has split in two

Neutrons \_\_\_\_ produced by fission

#### HOW THE ATOM WAS SPLIT

When Rutherford bombarded nitrogen atoms with alpha particles of radium to release protons, he converted the nitrogen into oxygen. This was the first time one element was changed into another through a process called nuclear fission. In the 1930s,

physicists discovered that the heavy nuclei of radioactive uranium atoms, shown here, could be split releasing huge amounts of energy. When the nucleus splits (or fissions) into two smaller nuclei, it releases neutrons, which hit and fission further nuclei in a chain reaction. Most particles go straight through foil

Some particles are deflected at , an angle

Connecter

FINDING THE NUCLEUS In 1911, Rutherford published

results of an experiment at McGill University, Canada. Using apparatus called a disperser, positively charged alpha particles were fired at a piece of gold foil. Most particles passed directly through, a few were deflected at a slight angle, and a very few bounced almost directly back, pushed by a powerful force inside the gold atoms. The experiment showed that atoms are mostly empty space, but at the centre there is an area of positive charge – the nucleus.

> Wire carries current through cylinder

> > Particles enter window

Copper cylinder / contains lowpressure gas

#### GEIGER COUNTER

Rutherford and the German physicist Hans Geiger (1882–1945) worked together at Manchester University, England, looking at the rays produced by radioactive materials. This counter is one of a number of devices Geiger designed to detect radiation. When an alpha or beta particle enters the window, it stimulates an electric current between the copper casing and a wire in its gas-filled centre.

Experimental advanced gas-cooled reactor produced electricity

Sellafield, England Nuclear reactor
 called a pile
 produced fuel
 for weapons


#### NUCLEAR POWER

The energy produced by nuclear fission was first harnessed to produce atomic weapons but, after World War II, reactors were built for electricity. Neutrons in fuel rods inside the reactor's core start to split in a chain reaction. The heat they produce is absorbed by water, creating steam that turns turbines to generate power. Here at Sellafield, there are two early types of reactor, both now decommissioned.

1879	March 14, born in Ulm, Germany.
1900	Awarded teaching diploma from Federal Polytechnic institute, Zurich, Switzerland.
1902	Employed in Swiss Patent Office. In 1905 publishes articles that lay the foundations for modern physics, including Special Theory of Relativity. Formulates famous equation E=mc <sup>2</sup> .
1911	Becomes Professor at Germany University, Prague, Czechoslovakia.
1912	Becomes Professor of Theoretical Physics in Zurich.
1914	Becomes Director of Kaiser Wilhelm Institute and Professor of Theoretical Physics, Berlin.
1916	Publishes General Theory of Relativity. In 1919 observation of an eclipse confirms his theory.
1921	Awarded Nobel Prize for explanation of photoelectric effect.
1933	Emigrates to the USA.
1945 1933	August 6, first atomic bomb dropped on Hiroshima.
1955	April 18, Einstein dies. His brain is saved to be examined by scientists.

# Albert Einstein

When German physicist Albert Einstein died in 1955, his brain was removed by a pathologist and examined. Contrary to expectations, it was the same size as that of an average person. Einstein was a mathematical genius, with a unique ability to look at the existing laws of physics and extend them in a new and revolutionary way. His ideas continue to be tested by other scientists long after he wrote them down. He predicted the energy contained within the atom and changed our understanding of how the Universe works. Although Einstein was reluctant to see the atom's power harnessed in an atomic bomb, during World War II, he supported the Allies' nuclear weapons programme, because he was afraid that Nazi Germany would develop its own.



ALBERT EINSTEIN (1879–1955) Einstein sticks out his tongue for photographers on his 72nd birthday. His theories made him a scientific superstar, travelling with his wife on world tours, and pursued by the media. A brilliant scientist in adulthood, he had a slow start, and only learned to speak fluently when he was nine. He also had a strong social conscience and campaigned vigorously for social justice and world peace.



#### ANNUS MIRABILIS

In 1905, when Einstein was still a junior clerk in a patent office in Bern, Switzerland, he wrote articles in his spare time with little reference to other scientific work, and sent them to the top scientific journal. The year became known as Einstein's *annus mirabilis* (Latin for wonderful year), because these ideas later transformed the world of physics. Among the papers published was his *Special Theory of Relativity*, which expanded previous knowledge about space, time, light, and matter, taking it into new, uncharted, realms.

Blackboard used by Einstein to deliver lecture, December 1934 ALBERT EINSTEIN Special Theory of Relativity, published September 1905

" $E = mc^{2}$ "

#### EINSTEIN'S THEORIES

As a theoretical physicist, Einstein needed little in the way of equipment. He worked with ideas, expressing them as equations written on a blackboard or on the back of an envelope. An equation is a statement, in numbers and symbols, saying that two things are the same. Einstein's most famous equation is  $E=mc^2$ , which states that the energy of an object is the same as its mass times the speed of light, squared.

#### EINSTEIN'S GRAVITY

For skydivers in free fall, the acceleration (increasing speed) of their fall is equal to the gravity that pulls them down to the ground. The weightlessness that they feel is similar to that of an astronaut in space. Observing this effect, which he called the equivalence principle, Einstein was able to complete his *General Theory of Relativity*. Newton (pp.22–23) had described gravity as a force between two objects. Einstein showed that gravity is not a force as such, but is the effect of objects such as the Sun and planets, on space. Like a person sitting on a trampoline, the bulk of these large bodies curves space, causing them to fall towards each other.

Viewpoint from Earth

Viewpoint from spacecraft

#### SPECIAL THEORY OF RELATIVITY

Isaac Newton (pp.22–23) believed that space and time are fixed. Einstein saw that they interlinked in what he called space-time, which is related to the mass and energy of an object. The laws of physics are the same in space and on Earth and nothing can travel faster than light – a speed that does not change. How time, length, and mass are measured, however, will depend on the position and speed of movement of the person making the measurement. At ordinary speeds, on Earth for example, differences wouldn't be detectable. But if someone on Earth could see a spacecraft move through space almost the speed of light, the craft would look shorter than normal, its mass greater, and its clocks would be slower. Likewise to a spacecraft's crew, the Earth would seem contracted, and its mass larger.

Spacecraft seems contracted when

viewed from Earth

Earth seems contracted viewed from spacecraft

#### SUPER ENERGY

The Allies' Manhattan Project tested the first atomic bomb, code named the Trinity Test at a desert site in New Mexico, USA, on 16 July 1945. They used a small quantity of plutonium to generate a huge amount of destructive energy. This was Einstein's equation, E=mc<sup>2</sup>, in action. His equation states that the mass of an object is a measure of the energy within it. This means that mass can be converted into energy, and energy can be changed into mass. An example of this process is nuclear fission, where the energy locked up in a single atom is released in a chain reaction (p.45).

> . Massive energy released by the atomic chain reaction in the Trinity Test



Fat Man atomic bomb

Bomb carried just I over 1 kg (2lb 3 oz) of plutonium

#### THE MANHATTAN PROJECT

A skydiver in

free fall feels

weightless

Three nuclear weapons were built during World War II by the Manhattan Project – an international team of physicists. The team was based at a secret laboratory at Los Alamos, New Mexico, USA. The first was launched at the test site, and the second on Hiroshima, Japan, Germany's ally, to force a surrender at the end of the war. The Fat Man bomb was detonated above Nagasaki, Japan, on 9 August 1945, killing 40,000. Einstein supported the nuclear programme, but he was a pacifist so was not asked to join the team.



#### LISA MEITNER

Talented Jewish physicist Lisa Meitner (1878–1968) fled to Sweden in 1938, when Nazi Germany took control of her native Austria. As a pioneer of nuclear fission, she realized that it could power a devastating explosive device. European scientists in the USA were afraid that Hitler would be the first to create an atomic bomb. When World War II broke out in 1939 they urged Einstein to write a letter to President Franklin D. Roosevelt warning of the danger, which he did.

47

# Alfred Wegener

**ONE OF THE MOST FUNDAMENTAL** theories about the Earth came not from a geologist, but from Alfred Wegener, a German meteorologist, who studied weather patterns. In his theory of continental drift, introduced in 1915, Wegener proposed that the Earth's landmasses were once joined in a vast supercontinent, called Pangaea, until they broke free about 300 million years ago. Many scientists ridiculed this idea, but by the 1960s he was proved right. Discoveries about the ocean floor and the nature of the

mantle (the hot layer around the Earth's core) provided invaluable evidence. Wegener's theory developed into the theory of plate tectonics, which explains the forces within the Earth that cause earthquakes and volcanoes, create mountain chains, and continue to move continents.



Launching a weather balloon



ALFRED LOTHAR WEGENER (1880–1930) Wegener made four expeditions to Greenland. Fieldwork in the Arctic was risky, and it eventually claimed his life. After delivering supplies to a remote camp and celebrating his

birthday, he died on the way back.

1880	November 1, Wegener born in Berlin, Germany.
1904	Awarded PhD in astronomy, Berlin University, Germany.
1906	Joins an expedition to Greenland to study polar air circulation.
1909	Starts teaching at the Marburg University, Germany.
1910	Notices that coastlines of South America and West Africa look as if they may once have been joined.
1911	Discovers fossil evidence to support his joined coastline idea.
1912	<i>First introduces</i> Theory of Continental Drift.
1914	Released from German army after being wounded in World War I.
1915	The Origin of Continents and Oceans <i>is published, claiming the continents were once a single mass.</i>
1924	Becomes Professor of Meteorology and Geophysics at the University of Graz, Austria.
1930	Leads a fourth expedition to Greenland, but freezes to death, November 2 or 3.

ARCTIC SLEDGING

Thick coat protects dog from the cold

Hauling sledges is backbreaking work, but tough husky dogs harnessed together in teams can pull heavy loads swiftly across the ice. When the propeller-driven sledges on Wegener's expedition foundered in deep snow, he used dog sleds to travel on a 400-km (250-mile) journey taking vital supplies to a remote inland station.

Spade to

clear snow

track the circulation of air. In 1906 he and his brother, Kurt, established a 52-hour world record for travelling in a hot-air balloon over Germany, testing weather equipment. In 1930, members of an expedition to Greenland led by Wegener launched a balloon to check air temperature and humidity

Wegener was the first to use weather balloons to

Load protected by canvas and rope,

Ice pick

Husky dogs

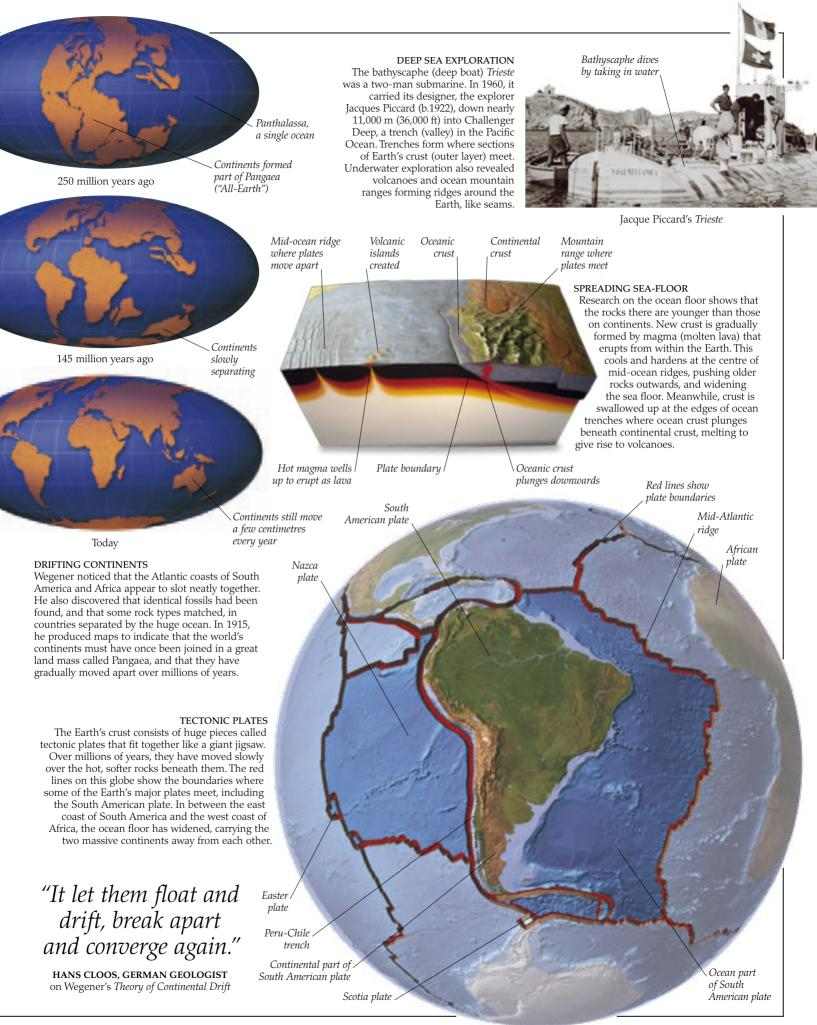
Tent poles

Lightweight wooden frame

over the ice.

WEATHER BALLOONS

Arctic sledge



# Edwin Hubble

**DURING THE EARLY YEARS** of the 20th century, there was a huge step forward in people's understanding of the Universe. It was a time of exciting new ideas in physics, and hightech observatories were being built, with much larger, more powerful telescopes. In 1919, a keen, young astronomer, Edwin Hubble, joined the staff at Mount Wilson Observatory, near Los Angeles, USA. He began making careful studies of variable stars in the spiral arms of the Andromeda nebula. Nebulae are sets of stars that look like hazy clouds. Within ten years, he had discovered that there are star systems far beyond our own system, the Milky Way, and that the Universe is rapidly expanding outwards.

1889	November 20, born in Marshfield, Missouri, USA. Family later moves to Chicago.
1910	Receives a BSc in mathematics and astronomy from the University of Chicago. Moves to Oxford University, England, as a Rhodes Scholar, spends three years studying for an MA in law.
1917	Receives a PhD from the University of Chicago's Yerkes Observatory.
1919	Joins the Mount Wilson Observatory, Los Angeles with its recently completed 2.5-m (100-in) Hooker reflecting telescope, the world's largest.
1924	Announces his discovery that there are other galaxies outside our Milky Way.
1929	Establishes that the Universe is expanding. With Milton Humanson, formulates Hubble's Law, which helps astronomers to begin to determine the age of the Universe.
1931	Albert Einstein visits Hubble at Mount Wilson to congratulate him on his discoveries.
1942	Leaves Mount Wilson to join the army during World War II, returning again after the war.
1953	September 28, dies of a heart attack in San Marino, California.

EDWIN HUBBLE (1889–1953) Hubble helped design the powerful reflector for the 5.1-m (200-in) Hale telescope at the Mount Palomar Observatory, California, USA. He is seen here sitting inside it. The telescope became operational in 1948 and was named after the astronomer George Hale (1868–1938), founder of the Yerkes Observatory, Wisconsin, and the Mount Wilson Observatory.



#### VARIABLE STARS

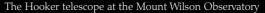
American astronomer Henrietta Swan Leavitt (1868–1921) worked as a "computer" at Harvard College Observatory, searching photographic plates for evidence of variable stars. In 1912 she picked out Cepheid variables – stars that brighten and fade in a regular way. By examining the period over which a star's brightness varies, she devised a way of measuring distances to Cepheids. This became an invaluable tool for other astronomers, including Edwin Hubble.

Nucleus /

Satellite galaxy /

#### DISCOVERING ANDROMEDA

When Hubble was offered a job at the prestigious Mount Wilson Observatory, he jumped at the chance. Perched at 1,742 m (5,715 ft) up in the San Gabriel Mountains in Southern California, it was home to the world's two largest telescopes. In 1923, using the 2.5-m (100-in) Hooker reflector, he detected a Cepheid variable in the Andromeda nebula's spiral arms. He used this star to calculate that Andromeda was nearly a million light years away (a figure that has since increased). Hubble also concluded that it was not just a cloud of gas, but a galaxy as vast as the Milky Way.





Spiral galaxy



Elliptical galaxy

Antenna

Main

computers

beams images

back to Earth



Irregular galaxy

Sun shade protects

telescope from

extreme sunlight

#### CLASSIFYING GALAXIES

As more galaxies were discovered, Hubble produced a system for classifying them. He divided them into broad categories based on their shapes, and arranged them in a tuning-fork pattern. Spiral galaxies (S) can be tightly wound or widely spaced. Elliptical galaxies (E) appear smooth and round, in contrast to Irregular galaxies, which have no particular shape. There are also Barred Spirals (SB), not shown, in which the arms radiate out from a central starry band around the central nucleus.

#### THE HUBBLE TELESCOPE

Named after Hubble, this telescope was launched in 1990 by the space shuttle *Discovery*, and it orbits the Earth every 97 minutes, beaming back revealing images of distant galaxies. It continues Hubble's search for variable stars to determine the age of the Universe. Equipped with highly sensitive equipment, the telescope is able to analyze individual wavelengths of light far more accurately than any observatory on Earth.

### "The history of astronomy is a history of receding horizons."

DW Schiama, 1959

provide power EDWIN HUBBLE in The Unity of the Universe,

Universe expanding, moving galaxies further apart .

Insulating

Solar panels

material

Galaxy in early Universe

Andromeda Galaxy

Cameras and spectrographs housed here

> Early Universe soon . after Big Bang

Receding star Earth Light waves appear to lengthen as star recedes Light waves travelling towards Earth

Line used to calculate shift <

Star's light spectrum with spectral lines

#### HUBBLE'S LAW

As a star moves away from Earth, the visible light it emits shifts towards the red end of the colour spectrum (known as redshift) as it gets nearer to the Earth. This is because the light waves are stretched out into longer wavelengths by the expansion of space. In 1929, Hubble and fellow astronomer Milton Humanson (1891–1972) formulated a law stating that the redshift of a galaxy is in proportion to its distance from the Earth. The farther a galaxy is from the Earth, the faster it is moving away from it.

#### THE UNIVERSE INFLATES

Hubble drew a graph with the speed of a galaxy along one axis (side), and the distance from Earth along the other. This enabled him to draw a line called a "constant" that indicated that the universe is expanding at a uniform rate. The galaxies are not moving through space, but with space itself, like the galaxies drawn on these balloons. And space itself has no edge. Astronomers began to realize that not only was space expanding, but that it must have had a beginning, an event that became known as the "Big Bang".

# Francis Crick and James Watson

**T** HE NAME OF THE CHEMICAL DNA, which stands for deoxyribonucleic acid, has become a household word. In the early 1950s scientists were struggling to understand its role in the cells of living organisms. Linus Pauling (1901–94) in the USA and a team in King's College, London were close to a solution, when two outsiders, Francis Crick and James Watson, joined the field. They gathered information and built large models of the molecules (tiny chemical units) that make up DNA, until they pinpointed its

FRANCIS CRICK (1916–2004), LEFT, AND JAMES D. WATSON (b.1928) RIGHT Extrovert Englishman Francis Crick and impetuous young American James Watson pose for a lighthearted photograph beside their model of the DNA molecule. They described their first encounter in Cambridge, England, in September 1951 as a "meeting of minds", and together they made a dynamic team working in the Cavendish Laboratory in Cambridge. DNA was not their original area of expertise, but by using unconventional methods they overtook specialists in genetics, the study of heredity. exact shape. On 4 March 1953, they started assembling a spiral structure (a double helix); by March 7 it was finished; and by April 25 it was in print. They had discovered "the secret of life".

#### A COPYING CODE

A molecule of DNA is long and double-stranded, coiling like a spiral staircase in a double helix. DNA contains the chemical code that controls the way cells work and duplicate. Before a cell divides, its DNA reproduces itself so that each new cell will carry a copy of the code. First the two strands of the "ladder" uncoil and pull apart, splitting the rungs of paired chemical bases (T, A, C, G, shown in the key) in two. Then the chemical bases on each separate strand "zip" together with the bases of a new one forming two new, identical molecules wrapped in a package called a chromosome. The cell is then ready to divide.

Model of section of the DNA double helix

Phosphate
 (white section)

Bases bond to sugar backbone , of the double helix

Fine strand of DNA coiled inside chromosome

Chromosomes are linked by a centromere after division \_

Cell nucleus,

chromosomes

before cell division

Each chromosome divides into two identical parts

containing

MONASTERY GARDENING

from each parent.

Austrian monk Gregor Mendel (1822–84) carried out painstaking work on thousands of pea plants to discover how they inherit

characteristics, such as colour, from their parents. He found that living things carry

pairs of "factors" that determine the form of their offspring - his theory was later

explained by genes. Darwin believed that characteristics from both parents merge in

their offspring, but Mendel discovered that

Nucleotide (three

part unit with sugar, phosphates,

and base)

they remain separate and some are taken

Chromosome arm after division Cross section of a human cell

#### BLUEPRINT FOR LIFE

Each human cell has a round nucleus at its centre, containing 46 chromosomes – everyone gets 23 from each of their parents. Tightly coiled around inside each chromosome is a long ladder-like string of DNA, which is unique to each individual. That is why people can be identified by their DNA. Crick and Watson realized that DNA's unusual structure could function as a copying mechanism for a cell. DNA works like a blueprint, or master plan, telling a cell what to do. Every molecule of DNA contains coded instructions for the many different processes carried out by cells. These codes are inherited (passed down from one generation to another). Genes are the sections of the DNA molecule that control the characteristics a person inherits from his or her parents.

"We think we have found the basic copying mechanism by which life


A gene is a

Magnified view of human

chromosome

section of DNA

THE DARK LADY Two scientists, Rosalind Franklin (1920-58) and Maurice Wilkins (1916–2004), worked on DNA taking X-ray photographs of its crystals, at King's College, London, but they did not get on well together. Without her Franklin's X-ray photograph of DNA was shown to Crick and Watson. The X-ray confirmed that the structure of its molecule was a double helix, and proved vital to their success. Recognition for Franklin did not come until many years after she died, because Crick, Watson, and Wilkins, who shared the Nobel Prize in 1962, did not properly acknowledge her contribution.



Cambridge, England, in September 1951 as a "meeting of minds", and together they made a dynamic team working in the Cavendish Labci in Cambridge. DNA was not their original are expertise, but by using unconventional method overtook specialists in genetics, the study of he *Thymine (T) Adenine (A) Cytosine (C) Guanine (G)* Key to base colours

> Alternating sugars \_\_\_\_ and phosphates form strong backbone

Cytosine base always \_\_\_\_\_ pairs with guanine

Thymine pairs \_\_\_\_\_ with adenine

Crick graduates from University College, London.

Watson graduates from Chicago University, USA.

University.

53

 150
 arrives at Cavendish Laboratory, Cambridge University. He and Crick begin to work on DNA.

 150
 Crick and Watson see Rosalind Franklin's photograph of DNA, and complete their DNA model.

 150
 Crick elected Fellow of the Royal Society.

 150
 Jointly awarded Nobel Prize with Maurice Wilkins.

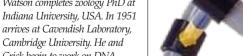
 150
 Watson writes book The Double Helix about their discovery.

Crick moves to the Salk Institute, California to work on neuroscience.

 Watson appointed Head of the Human Genome Project.
 Watson awarded the US National

Medal of Science.

July 28, Crick dies in USA.



### comes from life

FRANCIS CRICK Letter to his son Michael, 17 March 1953

> HUMAN GENOME PROJECT In 1988, Watson became the first head of the Human Genome Project at the National Institute of Health, USA. The objective of this international research programme was to identify the 30,000 genes that make up human DNA, and work out the sequences (exact order in a segment) of the 3 billion base pairs. All genes are made up of sections of these bases, arranged in different ways. The coloured bands on this computer screen represent the bases that make up a tiny part of a sequence of DNA. By 2003 the team announced that much of the work was completed, 50 years after Crick and Watson's discovery of DNA's double helix.

Part of a DNA sequence from Human Genome Project

# Alan Turing

During World War II, British codebreakers working at a country house called Bletchley Park, near London, decoded secret radio messages intercepted from the German army and navy. Among them was a brilliant mathematician, Alan Turing, who developed a machine that cracked the German Enigma Code. Turing's ideas about computing were well in advance of his time. He was interested in the idea of a machine, which was more flexible than a calculator, and capable of working like the human mind to handle a variety of tasks. After the war, Turing worked on several largescale computer projects, including a design for



ALAN TURING (1912-54) Nicknamed "The Prof" at Bletchley Park, Turing was humorous, hardworking, and excelled at cross-country running. His team in Hut Eight successfully decoded German naval messages, saving many British ships from being sunk by German U-boats.

the Automated Computer Engine (ACE), Britain's first storedprogram computer. By the end of the 20th century, his idea of an

1912	June 23, born in London, England, the son of a member of the Indian Civil Service.
1934	Receives BA in mathematics from Cambridge University, England.
1936	Goes to Princeton University, USA. Publishes ideas for the Turing Machine – a machine that would be able to read and execute programs.
1939	September, starts at Bletchley Park the day after Britain declares war on Germany. Designs the Bombe machine with Gordon Welchman (1906–85).
1940	Solves the German naval Enigma coding system.
1945	Awarded OBE for his wartime work. Joins National Physical Laboratory, London.
1946	Presents paper on the first design for Automated Computer Engine.
1947	Moves to Manchester University, working on software for the Manchester Mark I computer.
1950	Devises the Turing Test to assess capability of a machine to carry out an intelligent conversation.
1951	Elected Fellow of the Royal Society.
1954	June 7 dies from cyanide poisoning, probably suicide.

intelligent machine able to assist us in almost any aspect of life had become a reality – the modern computer.


3. Current received Enigma rotors loaded on to spindles 1. Letter THE BOMBE CODE BREAKER pressed on This took its name from the original Polish keyboard design, which dropped a part to the floor with sends current a bang when it came up with a solution. to plugboard Turing's version, was 2.1 m (7 ft) wide, 2 m (6 ft 6 in) tall, and weighed about a tonne. Enigma machine rotors were put into the machine to find weaknesses in the code. They were turned 2. Current through different positions by electronic signals received by carried along coiled wires. plugboard, which makes one change GERMAN ENIGMA MACHINE to the letter

This machine encrypted (coded) and decoded German military messages. It was compact and portable. As words were keyed in, they were mixed up electronically. But the use of short repeated words or phrases gave British codebreakers using the Bombe machine a way of guessing at parts of the message. By mid-1945, over 200 Bombe machines and a staff of 2,000 operators raced to keep pace with Enigma settings that were changed on a daily basis.

by rotors (wheels), which spin twice changing each letter six times

4. Lampboard receives final signal and coded letter lights up

Wooden case







Supporting frame

The Electronic Numerical Integrator and Computer

Using an early transistor

PIONEER PROGRAMMER American Rear Admiral Grace Hopper (1906–92) joined the US Navy in 1943. She was immediately set to work on the large-scale computer Mark I. She quickly learned to programme the machine and produced an operating manual. During her exceptional career, Hopper developed programs and software to make computers easier to use, including one of the first computer languages.

Block holding two pointed , wire probes

> Germanium , crystal

THE FIRST TRANSISTOR A transistor controls flow of electricity. This early transistor is 10 cm (4 in) high and was developed in 1947 by the American Bell Laboratory team. They had discovered that when two electrical contacts were placed on a crystal made from the element germanium, which had a current flowing through it, the current was amplified (became larger). Small transistors were essential to the development of smaller computers.



Replica of the first working transistor

#### HOME COMPUTERS

Bill Gates, founder of the computer company Microsoft®, demonstrates the storage capacity of a CD, by suspending himself above 330,000 sheets of paper. By the 1970s, an electrical component, a microprocessor, made it possible to produce compact, cheap, easy-to-use computers. When Gates and fellow Harvard University student Paul Allen saw an advertisement for the MITS Altair 8800, an inexpensive selfassembly microcomputer, they saw its potential for everyday use. In 1975, they gave up university to work on software for it, founding Microsoft®.

<page-header>

WORLD WIDE WEB The Internet links us to a body of information

that would astound early computer pioneers. Founded by Tim Berners-Lee, the Internet's World Wide Web was first devised for the particle physics laboratory at CERN, to help teams of scientists working in different places.

#### BIG THINKERS

Projects to develop huge electronic digital machines (processing information as numbers) gathered pace in Britain and the USA in the 1940s. The Electronic Numerical Integrator and Computer (ENIAC) was completed in 1946 at the University of Pennsylvania, USA. It was a massive 27 tonnes (30 tons), 2.4 m (8 ft) high, and 30.5 m (100 ft) long. Engineered by John Mauchly and J. Presper Eckert to calculate the paths of artillery shells, ENIAC punched its calculations on to cards, to be converted into printed data. Its circuits were so big it had 18,000 vacuum tubes (which regulated the flow of electrical current) and needed 80 air blowers to cool them.

### James Lovelock

**EARTH SYSTEMS SCIENCE** is the study of the whole Earth, including its biosphere (the planet's shell of land and water in which life appears), atmosphere, and geology. This way of looking at our planet as one interconnected unit owes much to

writer and environmentalist James Lovelock. As a freelance scientist, he forged a career as a medical researcher, NASA space scientist, meteorologist, and geologist. A skilled inventor, he devised instruments for detecting chemicals in Earth's atmosphere, and traces of life forms on Mars.

In the 1960s Lovelock developed a theory that describes Earth as a living organism regulated by processes that maintain its suitability for life. He named this theory Gaia, after the Greek goddess of the Earth.

JAMES LOVELOCK (b.1919) This photograph shows Lovelock at University of Houston, USA, where he worked in the 1960s with scientists in NASA's Jet Propulsion Laboratory. Data collected by his instruments contributed to important discoveries about the environment



Rachel Carson

ELECTRON CAPTURE DETECTOR In 1957, Lovelock designed a handheld piece of equipment called the electron capture detector (ECD) to detect minute amounts of chemical pollutants in water, soil, and air. Conducting his own research, he found contamination in plants and animals, even in Antarctica. In the 1970s, research showed that some chemicals, called CFCs (chlorofluorocarbons), could destroy the ozone layer, a layer of the upper atmosphere that protects against ultraviolet rays.

"We should be the heart and mind of the Earth, not its malady."

> JAMES LOVELOCK Independent newspaper, 16 January 2006

Emperor penguin

	1 des
1919	July 26, Lovelock born in Letchworth Garden City, Hertfordshire, England.
1941	Graduates in chemistry at Manchester University, works for Medical Research Council. In 1948, awarded PhD in medicine.
1954	Receives Rockefeller Travelling Fellowship.
1957	Invents the electron capture detector (ECD).
1961-64	Works with Jet Propulsion Laboratory, on devices for analyzing lunar soils and finding traces of life on Mars.
1964	Begins to work as freelance scientist and writer.
1970	Monitors air over coast of western Ireland, finding CFCs. Funds himself to travel to Antarctic and back by ship to continue research.
1974	Made a fellow of the Royal Society of London.
1979	Gaia: A New Look at Life on Earth <i>is published and becomes</i> <i>instant classic.</i>
1997	Receives the Japanese Blue Planet award.
2006	Publishes Revenge of Gaia sending out a rousing alarm call – the planet is sick and in danger.




concerned about the use of DDT, the world's most powerful pesticide, that she spent four years collecting evidence about its dangerous effects. She used data collected with Lovelock's ECD in her research. Her book *The Silent Spring*, published in 1962, gave a compelling account of how chemicals enter the food chain. DDT was banned in the USA in 1972.

In the 1950s American biologist, Rachel Carson (1907–64), became so

SILENT SPRING

56





#### MELTING ICE SHEET

Satellite studies of the North Pole from 1979 to 2003 reveal that large areas of the ice sheet have melted. There is widespread agreement that this has been brought about by global warming (the increase in the average temperature of the atmosphere). Lovelock was among the first scientists to express concern about the effects of human activity on the planet. His Gaia theory became an inspiration for the environmental movement.

First satellite image of Earth

#### THE LIVING PLANET

"The first sight of the Earth from space as a dappled white and blue sphere filled our minds with wonder and delight", wrote Lovelock about the historic image from 1967, above. Comparing Earth's dynamic atmosphere with that of Mars, he found the differences astonishing. Earth's atmosphere, land, oceans, and living things appeared to interact to maintain conditions suitable for life. Working with the American microbiologist Lynn Margulis (b.1938), he developed the Gaia theory, which describes the Earth as a single biological organism.



CONTROVERSY Environmental protesters campaign in Cherbourg, France, against nuclear power, but their views are not shared by Lovelock. Convinced that it is world energy consumption that has put the Earth in grave danger, he sees nuclear energy as the solution – a view that has caused consternation among his "green" supporters.

#### THE GREENHOUSE EFFECT

Viking

Orbiter I

The atmosphere wrapped around the Earth is composed of a mixture of gases, including nitrogen, carbon dioxide, water vapour, and oxygen. Some of these gases trap heat from the Sun in what is known as the greenhouse effect. Pollution caused by industry, agriculture, transport, and housing produces additional carbon dioxide. This has modified the greenhouse effect, causing the extra rise in temperature that we call global warming.

Upper atmosphere containing greenhouse gases \_

Warmed Earth gives off heat, which rises

Atmosphere deflects some heat from Sun back to space

> Sun's heat enters atmosphere, warming Earth

Viking Lander *digs* trench for samples

#### NO LIFE ON MARS

On 20 July 1976, *Viking Lander I* was released on to Mars from its orbiting spacecraft. Using a sampling arm, it scooped up soil to search for evidence of life. Lovelock was not surprised to discover that there was none. He had studied atmospheric evidence from Mars and found that it was so inhospitable that it was unlikely to support living organisms.

Surface of Mars

As greenhouse gases increase, less heat from the Earth escapes

Earth gives off more heat

Greenhouse gases in atmosphere absorb heat, which is deflected back to Earth again

> Some heat from Earth escapes

Global temperature rises further



#### DOROTHY CROWFOOT HODGKIN (1910-94)

This photograph was taken in the 1940s, when Dorothy Hodgkin was working on penicillin. This task took many years and she spent many hours at a laboratory bench and her computer. She had a warm personality, and inspired great affection in students and friends.

# Dorothy Hodgkin

ENGLISH SCULPTOR HENRY MOORE met Dorothy Hodgkin in 1965 and was inspired to draw a portrait of her remarkable hands. Despite being crippled by rheumatoid arthritis (a disease that affects joints), they skilfully handled tiny crystals for many years. When Hodgkin began her career as a chemist in the 1930s, crystallography (the study of how atoms are arranged in crystals) was a new science. She trained in the technique of using X-rays to analyze crystals of important biological materials, and became a leader in her field. In 1964, she was the third woman ever to win the Nobel Prize for chemistry. Hodgkin was a committed socialist and pacifist, and she also gave enormous Spodumene support to scientists around the globe.

#### INSIDE CRYSTALS

A crystal is a solid made up of atoms or molecules. It has a definite shape and volume, unlike a liquid or a gas. Crystals consist of a repeated pattern of unit cells, with ions linked together in threedimensional shapes, such as a cube or hexagon. They are found in solids, such as the minerals shown here, which occur naturally in rocks. Hodgkin loved crystals as a child, and had an analysis kit for testing stones from the garden stream

of her childhood home in Khartoum, Sudan.



Rose quartz

Chrysoberyl

Azurite and malachite

### "I was captured for life by chemistry and by crystals."

Almandine

garnet

DOROTHY HODGKIN Dorothy Hodgkin: A Life, Georgina Ferry 1998

Pattern of spots indicates crystal

structure

X-ray of copper sulphate crystal

Camera made of brass tubing

Copper sulphate crystals in a shallow dish

#### BOUNCING RAYS

The atomic structure of crystals cannot be seen with an ordinary microscope, but in 1912 German physicist Max von Laue (1879-1960) produced an X-ray photograph of one. He fired the rays at a single copper sulphate crystal from different angles, causing them to diffract (scatter) as they bounced off the atoms inside. Hodgkin's tutor John Bernal improvized this early diffraction camera from an alarm clock, brass tubing, and bicycle clips. Bernal and Hodgkin were the first to produce a diffraction pattern from a crystal of biological material.

Bernal's X-ray diffraction camera, 1920s

Clock face supports and turns crystal

#### PENICILLIN

The *penicillium* mould (shown here magnified many thousands of times) is often found on bread. In 1928, Scottish scientist Alexander Fleming noticed that it could stop the growth of bacteria (micro-organisms that cause disease), and by the 1940s penicillin was being used as an antibiotic to treat bacterial infections. However, to make and use it successfully, knowledge of its chemical structure was needed, so penicillin crystals made in the USA were flown to Hodgkin in Oxford for analysis. Penicillin was the largest molecule to have been analyzed.

Model of vitamin

B<sub>12</sub> made for

Brussels Universal

exhibition, 1958

Spore produced by // fruiting body

Hypha supporting spore >

Penicillium mould fruiting body

#### VITAL VITAMIN

Vitamins are essential chemicals that help control body processes. Vitamin B<sub>12</sub> is found in meat and eggs, and only needed in minute amounts. Lack of B<sub>12</sub> can cause a serious disease called pernicious anaemia, which affects red blood cells, and results in tiredness, headaches, and nerve damage. When scientists found vitamin B<sub>12</sub> in raw liver, they isolated it in the form of red crystals, which they gave to Hodgkin and her team. It took seven years to work out the pattern of atoms and chemical bonds (forces of attraction linking atoms) that make up the vitamin's molecule. It was completed in 1956. Only then could scientists begin to try to manufacture it. This model was based on data from X-ray photographs.

May 12, born in Cairo, Egypt, eldest daughter of an archaeologist and an art and textiles expert. Returns to England and attends Sir John Leman School, Suffolk. Enters Somerville College, Oxford, (women only) studying physics and chemistry. Spends fourth year doing crystallography. Receives PhD from Cambridge. Marries Thomas Hodgkin, an authority on African history. Begins research on penicillin, part of a US/UK programme to manufacture the drug. Elected Fellow of the Royal Society 1947 after publishing the structure of penicillin, completed in 1946. Denied US visa to go to conference, due to membership of Science for Peace (finally granted visa in 1990). Awarded Nobel Prize for Chemistry 1964 for Vitamin B<sub>12</sub> structure. Receives the Order of Merit, an honour limited only to the British sovereign and 24 other members. Completes model of structure of 1969 insulin, the hormone needed to stabilize blood sugar levels. Becomes Chancellor of Bristol University, England. Receives the Royal Society's 1976 prestigious Copley Medal. July 29, dies after a stroke, in Shipston-on-Stour, England.

> New needle used for each injection

> > Replaceable cartridge containing insulin

s INSULIN BREAKTHROUGH Insulin is a hormone (chemical messenger) that controls blood sugar in the body. Lack of insulin produces the illness diabetes, for which the treatment is to be given insulin. To understand how it works in the body, a complete model of its crystal structure was needed. In 1969, after 35 years work, Hodgkin completed the model.

#### Pattern designs based on insulin molecules (by Festival Design Group, 1940s)

Festival of Britain poster, 1951 (artist Robin Day)

damaged lives, businesses, and cities. New

exhibitions and displays, and Hodgkin's

ball and stick models for parts of insulin were celebrated on designs

Modern insulin

injector

for fabrics and wallpapers.

scientific discoveries featured prominently in

During World War II, rapid advances were made in the understanding of the atom and how X-rays worked. The Festival of Britain, held in 1951, was a national exhibition of science and culture, designed to foster a spirit of post-war optimism as people set about rebuilding their

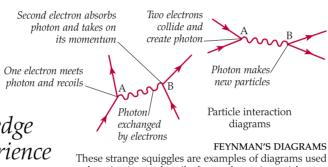
FESTIVE MOLECULES



RICHARD FEYNMAN (1918–88) Witty and inspirational, Feynman was a brilliant scientist with a gift for communication and getting to the heart of a problem. He called his area of research the "Strange Theory of Light and Matter". He was a Nobel Prize winner, popular writer and lecturer, keen practical joker, accomplished lock-picker, and he played the bongo drums.

# Richard Feynman

THE FEYNMAN FAMILY CAR in the 1970s Was a yellow camper van covered with squiggly drawings, and the number plate read "Quantum". Physicist Richard Feynman's area of research was quantum electrodynamics. This looks at how particles and tiny "packets" of energy (quanta), interact within the atom to produce electromagnetic radiation. Feynman's diagrams (used to decorate his car) were a code to show the interactions between these particles.



by scientists to describe how subatomic particles can interact. Every line represents a particle. The right diagram could represent an electron (straight lines) at A kicking an electron at B out of an atom by exchanging a photon (wiggly line). The left diagram describes electrons destroying each other at A, producing a photon, and rematerializing at B as a new form of matter.

1918	May 11, born in Far Rockaway, New York, USA, the son of Russian-Jewish immigrant.
1939	Receives BSc in mathematics from Massachusetts Institute of Technology (MIT). Becomes interested in theoretical physics and quantum mechanics (behaviour of subatomic particles).
1942	Receives a PhD from Princeton, where he works on an atomic bomb project. Einstein attends Feynman's first seminar.
1943	Joins the Manhattan Project, the team working on the atomic bomb.
1945	Appointed Professor of Theoretical Physics at Cornell University.
1945	Moves to California Institute of Technology.
1965	Awarded Nobel Prize for Physics with Julian Schwinger (1918–94) and Sin-Itiro Tomonaga (1906–79).
1985	<i>Publishes</i> Surely You're Joking Mr Feynman, <i>the first of his bestsellers</i> .
1986	Appointed to team investigating the Challenger accident.
1988	February 15, dies of stomach cancer.

"All scientific knowledge is uncertain. This experience with doubt and uncertainty is important."

> **RICHARD FEYNMAN** *The Meaning of It All,* published 1998

> > CHALLENGER ACCIDENT On 28 January 1986, the space shuttle Challenger lifted off from the Kennedy Space Center, Florida, USA, and exploded seconds later, killing all seven astronauts on board. A team of experts, including Feynman, was appointed to look into the causes of the disaster. In an impromptu experiment, he revealed that joints called O-rings, on the shuttle's booster, had failed. These had been found to be eroded on inspection before the launch. Feynman accused NASA of "playing Russian roulette" with astronaut's lives by taking shortcuts with safety.

> > > Electrical , sparks from particle beam



#### ACCELERATING PARTICLES

Inside the atom, tiny subatomic particles dart about inside and around the nucleus. Particle physicists such as Feynman study how they interact with each other. Subatomic particles have to be released from their atoms in special chambers that smash the atoms altogther. Giant electrical sparks flash through this Particle Beam Fusion Accelerator II, in Albuquerque, New Mexico, USA, when a particle beam of trillions of watts of power strikes its small target of gold and other elements, breaking particles away from their atoms.



#### STEPHEN HAWKING (b.1942)

When Hawking was 21, he was diagnosed with motor neurone disease, which attacks nerve cells and causes paralysis. Against the odds, he survived. To communicate, he uses a computer that changes signals into speech with a muscle in his cheek.

1942	January 8, born in Oxford, England.
1962	Gains BA from University College, Oxford, specializing in physics. Transfers to Trinity Hall, Cambridge, to study cosmology.
1963	Motor neurone disease diagnosed.
1965	Begins work on singularities (gravitational features of space- time) in Einstein's General Theory of Relativity, working for many years with Roger Penrose (b.1931).
1966	Awarded a fellowship at Gonville and Caius College, Cambridge.
1970	Shows that black holes can emit radiation.
1974	Elected Fellow of the Royal Society, one of the youngest ever.
1977	Becomes Professor of Gravitational Physics, Cambridge, and in 1979 appointed Lucasian Professor of Mathematics.
1988	Publishes A Brief History of Time.
2006	Receives the Royal Society's prestigious Copley Medal.

# Stephen Hawking

 ${
m T}_{
m HE}$  FRAIL FIGURE OF Stephen Hawking in his wheelchair has come to symbolize the triumph of a highly intelligent mind over matter. Despite a crippling illness, he has had an exceptional career as an astrophysicist and science communicator, exploring big ideas about black holes and how the Universe began. His book A Brief History of Time remained in the bestseller lists Universe for over four years. A popular science celebrity, expansion First he gives public lectures, comments on slows galaxies form current issues, and has even appeared in Star Trek and

The Simpsons.

Almost 400,000 electrons combine with atomic nuclei to form heavier atoms

Temperature drops gradually – protons and neutrons collide forming nuclei of heavier elements within a few minutes

The Universe expands as particles and antiparticles that wipe each other out, at trillions of degrees Celsius

In a miniscule fraction

of a second, protons

and neutrons appear

From a singularity, the Universe starts, tiny, dense, hot, and full of energy, about 14 billion years ago

#### BIG BANG THEORY

This theory attempts to explain how the Universe began. Hawking, with other physicists, looked at Einstein's *General Theory of Relativity*, and calculated that time, space, mass, and energy must have begun together. From a tiny, dense point of energy (a singularity), the Universe emerged and expanded in seconds, producing particles of matter as the temperature cooled. From particles came atoms and from atoms elements came together and galaxies were formed.

#### BLACK HOLES

Streams of gas and dust are sucked from a large star into a glowing spiral of material around a black hole. A black hole is a small and incredibly dense body, produced by the collapse of a massive star. It has a gravitational pull so strong that light cannot escape. Until 1974 scientists believed that anything that passes the entering a black hole is destroyed. Then Hawking showed that black holes do radiate some energy in the form of particles.

> Black hole surrounded by accretion disk of swirling material

THE BLACK HOLE BET At a conference in 2004, Hawking admitted defeat in a famous bet with American scientist John Preskill. In 1974, Hawking believed that once something had been swallowed up by a black hole, no trace remained. He now agrees that information about the object leaks back into the Universe. The prize was a baseball encyclopedia.



# Science and the future

WHO WILL BE THE GREAT scientists of the future? Today, science embraces many different subjects, with teams of scientists working on specialist topics, using technology that would have astounded researchers just a century ago. Funding provided by governments and large organizations guides the direction of their research. In years to come, scientists will be busy seeking solutions to the problems of the world's changing climate, hunger, and disease. Discoveries are the result of the efforts of generations of scientists who have built on each other's ideas, but there is always a chance that another individual, like Einstein or Newton, will come up with an extraordinary discovery.



#### HOW DID LIFE BEGIN?

In the warm, shallow waters of Shark Bay, West Australia, colonies of single-celled cyanobacteria (micro-organisms) form rocky mounds, called stromatolites. They trap light to make energy, in a process called photosynthesis, releasing bubbles of oxygen. Fossil stromatolites found in some of the Earth's oldest rocks indicate that they gave life-giving oxygen to the early atmosphere. Scientists studying bacteria hope to find out more about the origins of life.



#### FUTURE CLIMATE

One of the biggest challenges facing scientists today is global warming. Here, a glaciologist uses a long portable drill to take a sample, called a core, from deep inside a polar ice sheet. Ice cores help to measure the speed at which polar ice is forming and melting, and deep samples contain dust and bubbles that provide data about the climate long ago. Knowledge about past and present climates is used to predict what might happen in the future.

ETs linked together to form wheel

Hub for docking

Solar panel

#### FUTURE HOLIDAYS

Imagine a visit to a luxury hotel in space, with artificial gravity, air conditioning, and views that are out of this world. Commercial companies have been designing space hotels for years, but cost has been an obstacle to creating them. This model proposes to recycle the external tanks (ETs) of the space shuttle to form a ring of units. With advances in technology, people could soon start taking holidays in space. Maize kernels store energy as starch

> FUELS FROM PLANTS In the USA, maize is processed to make billions of gallons of ethanol, a grain-based alcohol that can be blended with petrol as a more environmentally friendly fuel. Governments around the world are funding more research into biofuels (fuels made from plants) as an alternative to oil. Countries with grain surpluses, such as parts of Africa, could benefit from this renewable fuel source.

FIGHTING DISEASES The bird flu virus H5N1 is carefully monitored because, if passed to humans, it could cause a massive global pandemic (disease affecting a very large number of people), that could kill millions. Governments and teams of medical experts are working closely together to tackle this global threat. Medical science is under constant pressure to keep ahead by developing anti-viral drugs (that treat viruses), and find new ways of combating diseases such as malaria and Aids.

> Spikes infect cells / of victim

> > Outer shell of , virus (capsid)

Blood vessel

H5N1 bird flu virus

#### INVISIBLE TECHNOLOGY

Operated by remote control from outside the body, a nanobot works its way along a blood vessel furred up with harmful deposits (plaque) and scrapes it clean. This might look like science fiction, but new technology is developing that manipulates individual atoms and molecules to produce tiny new machines and materials. Its unit of measurement is the nanometre, which is one millionth of a millimetre.

Red blood cells

Nanobot controlled from outside body

\_ Layer of plaque in blood vessel

Hose vacuums up plaque

\_ Rotary saw scrapes plaque free

#### ARTIFICIAL INTELLIGENCE

A humanoid robot in the sciencefiction film *I Robot* combines a computerized brain with an artificial body. In fact a walking, talking robot has already been developed in Japan, robotic machines are at work in industry, and mechanical devices and implants can replace damaged body parts. Computer scientists and engineers will continue to design machines that can carry out more human tasks.

### Milestones in science

At its most fundamental, science is simply understanding how the universe works. As such, science is as old as humankind itself. Our early ancestors tried to explain the world around them, although the explanations they produced, often spiritual, religious, or magical, would not be considered scientific today. Since those early beginnings remarkable progress has been made, and listed here are just a few of the key discoveries and inventions in the continuing story of science.

Astrolabe C.550 CE

**781** BCE Chinese astronomers make the first recorded observation of a solar eclipse.

**C.470–370** BCE Greek philosopher Democritus puts forward an early atomic theory, according to which everything consists of atoms.

**384–322** BCE Greek philosopher Aristotle (p.6) introduces the idea of systematic observation and deductive reasoning as cornerstones of scientific investigation.

**c.300** BCE Greek mathematician Euclid produces his book *Elements*, which sets out the fundamentals of the branch of mathematics called geometry.

**287** BCE Sicilian mathematician Archimedes (p.8) discovers the hydrostatic principle now named after him.

**C.250** BCE Greek astronomer and mathematician Eratosthenes makes the first accurate calculation of the Earth's circumference.

**132** CE Chinese astronomer and mathematician Zhang Heng (p.10) invents the seismometer (a device that detects earthquakes).

**C.550** CE Arab astronomers develop the astrolabe, which shows the position of the Sun and stars and tells the time.

**C.965-C.1040** CE Persian philosopher Alhazen (p.12) makes fundamental contributions to physics, mathematics, medicine, and particularly the study of optics.

**1267** CE English Franciscan friar Roger Bacon (p.14) compiles his great book *Opus Majus* setting out his thoughts on physics, mathematics, grammar, and philosophy.

**1543** CE Polish astronomer Nicolaus Copernicus (p.16) publishes his theory that the Sun is the centre of the Solar System. The Italian anatomist Andreas Vesalius (p.18) publishes detailed, accurate illustrations of human anatomy.

C.1595 CE Dutch optician Zacharias Janssen and his father Hans Janssen produce the first

compound microscope (one that consists of more than one lens).

**1600** English physician William Gilbert establishes that the Earth acts like a giant magnet.

**1604** Italian mathematician Galileo Galilei (p.16) develops his law of falling bodies, which proves that all objects fall at the same speed, irrespective of size.

**1608** Dutch optician Hans Lippershey patents a type of refracting telescope (one that only uses a lens, not mirrors).

**1609** German astronomer Johannes Kepler (p.23) puts forward first two laws of planetary motion. He formulates his third law in 1619.

**1616** English physician William Harvey (p.18) announces his discovery of blood circulation.

**1644** Italian physicist Evangelista Torricelli invents the mercury barometer (an instrument to measure pressure).

**1662** Irish chemist Robert Boyle (p.20) discovers a fundamental gas law, which became known as Boyle's Law.

**1674** Dutch microscopist Antoni van Leeuwenhoek is the first to observe red blood cells and micro-organisms.

**1678** English inventor and architect Robert Hooke (p.20) establishes the relationship between tension and stretch, now called Hooke's law.

**1680** English astronomer Edmond Halley correctly predicts the return of the comet that is now named after him.

**1687** English mathematician and experimenter Isaac Newton (p.22) publishes his great book on gravity and mechanics, *Principia Mathematica*.

**1690** Dutch physicist Christiaan Huygens publishes his wave theory of light.

**1714** German physicist Gabriel Daniel Fahrenheit produces the first accurate mercury thermometer.

**1735** Swedish naturalist Carl Linnaeus (p.28) publishes his system for classifying living things, which is still used today; his naming system is published in 1749.

**1738** Swiss mathematician Daniel Bernoulli establishes the basic law of moving fluids that is now named after him.

**1752** American philosopher and inventor Benjamin Franklin (p.26) demonstrates that lightning is a natural form of electricity.

1771 English botanist Joseph Banks (p.28) returns from a three-year voyage as botanist on HMB *Endeavour* with information on plants and animals unknown in Europe.

Red blood cells

**1774** English chemist Joseph Priestley (p.25) discovers oxygen but calls it phlogiston.

**1778** French chemist Antoine-Laurent Lavoisier (p.24) names oxygen.

**1781** English astronomer William Herschel discovers the planet Uranus.

**1785** Scottish geologist James Hutton publishes *A Theory of the Earth*. His ideas form the basis of modern geology. The French physicist Charles Augustin de Coulomb discovers the law of electrostatics named after him.

**1796** French naturalist Georges Cuvier (p.30) publishes a paper comparing teeth of a fossil mammoth and modern elephant. Announces that mammoths are extinct.

**c.1796** English physician Edward Jenner performs the first successful vaccination, against smallpox.

**1798** English man of science Henry Cavendish makes the first accurate calculation of average density of Earth.

**1800** Italian physicist Alessandro Volta (p.27) invents the first battery, known as the voltaic pile.

**1801** German physicist Johann Ritter discovers ultraviolet radiation.

**1805** French chemist Joseph Louis Gay-Lussac discovers the chemical composition of water.

**1808** English chemist John Dalton outlines the modern atomic theory of chemistry.

**1811** Italian scientist Amedeo Avogadro formulates a fundamental law of physics now known as Avogadro's Law, which states that volumes (amounts) of gas at the same pressure and temperature will always have the same number of molecules.

**1820** Danish physicist Hans Christian Oersted showed that electric currents affect magnets. The French physicist André Ampère develops

Oersted's work to establish electrodynamics.

**1827** Scottish biologist Robert Brown discovers the motion of particles in a liquid, later called Brownian motion. The German physicist Georg Simon Ohm discovers a basic law of electricity now known as Ohm's Law.

**1830** Scottish geologist Charles Lyell (p.33) publishes *Principles of Geology*, which helped establish uniformitarianism (that the present is the key to the past) as a geological concept.

**1831** English scientist Michael Faraday (p.36) discovered electromagnetic induction – the principle on which electric motors and dynamos work.

**1833** English mathematician Charles Babbage (p.34) produces his design for a programmable mechanical computer, the Analytical Engine. Wires being connected to a voltaic pile – the earliest form of battery

**1837** Swiss-American scientist Louis Agassiz develops the theory of ice ages.

**1839** German physiologist Theodor Schwann establishes the cell theory of organisms.

**1843** English physicist James Joule proves that heat is a form of energy. The term joule used as a SI (Standard Internationale) unit of energy is named after him.

**1846** German astronomer Johann Galle discovers the planet Neptune.

**1847** German scientist Hermann von Helmholtz formulates the conservation of energy law – that energy can neither be created nor destroyed.

**1848** Scottish physicist William Thomson (Lord Kelvin) proposes the temperature scale now known as the Kelvin Scale.

**1849** French physicist Armand Fizeau first measures the speed of light.

**1850** German physicist Rudolf Clausius establishes the laws of thermodynamics.

**1851** French physicist Jean Leon Foucault proves that the Earth rotates.

**1856** French chemist Louis Pasteur (p.38) proves fermentation (changing of substance into alcohol) is caused by micro-organisms.

**1859** English naturalist Charles Darwin (p.32) publishes his book *The Origin of Species by Means of Natural Selection,* which forms the basis of modern evolutionary theory.

> **1864** Scottish physicist James Clerk Maxwell publishes the basic equations of electromagnetism.

**1865** Austrian monk Gregor Mendel (p.52) puts forward the basic laws of biological inheritance, later explained by genes.

Louis Pasteur (p.38) patents the method of heat treatment to preserve foods, now known as pasteurization.

Neptune, discovered in 1846

**1867** English surgeon Joseph Lister introduces antiseptic surgery.

**1869** Russian chemist Dmitry Mendeleyev (p.40) produces the first effective version of the modern Periodic Table of Elements.

**1873** Scottish physicist James Clerk Maxwell proves that light consists of electromagnetic waves.

**1876** German bacteriologist Robert Koch (p.39) proves that bacillus (rod-shaped type of bacteria) causes anthrax. Scottish-American inventor Alexander Graham Bell invents the telephone.

**1879** US inventor and entrepeneur Thomas Edison (p.37) and his research team develop the commercial electric light bulb.

**1884** French chemist Henri Louis Le Châtelier identifies a key principle of equilibrium reactions (chemical changes that are reversible).

**1887** German physicist Heinrich Hertz sends first radio waves.

**1891** German bacteriologist Paul Ehrlrich shows that antibodies help to provide immunity from disease.

**1895** German physicist Wilhelm Röntgen (p.42) discovers X-rays.



X-rays were first discovered in 1895

**1896** French physicist Antoine Henri Becquerel (p.42) discovers radioactivity.

**1897** English physicist Professor J.J. Thomson (p.44) discovers the electron.

**1898** Polish chemist Marie Curie (p.42) and her husband Pierre (a French physicist) announce their discovery of the radioactive elements radium and polonium. New Zealand physicist Ernest Rutherford (p.44) identifies alpha rays and beta rays.

Timeline continues on page 66

**1905** German-born physicist Albert Einstein (p.46) publishes his *Special Theory of Relativity*. He also formulates his famous equation E=mc<sup>2</sup> (that the energy of an object is equal to its mass times the speed of light squared).

**1907** US geneticist Thomas Hunt Morgan proves that genes are carried on chromosomes and are the physical basis of inheritance, then begins many years work.

**1911** New Zealand physicist Ernest Rutherford (p.44) produces his "Solar System" theory of atomic structure. Dutch physicist Heike Kamerlingh Onnes discovers superconductivity (an electrical circuit with no resistance).

**1912** German meteorologist Alfred Wegener (p.48) first introduces his continental drift theory (that the Earth's continents are slowly moving on giant tectonic plates).

**1913** English chemist Frederick Soddy discovers isotopes (molecules of the same element that can have different weights). The Danish physicist Neils Bohr (p.45) produces a different theory of atomic structure, now known as the quantum model.

**1916** German-born physicist Albert Einstein (p.46) publishes his *General Theory of Relativity*. Einstein renounces his German nationality.

**1919** New Zealand physicist Ernest Rutherford (p.44) first splits the atom.

**1924** Austrian-Swiss physicist Wolfgang Pauli formulates his exclusion principle – that no two electrons in an atom can exist in exactly the same quantum state.

**1927** German physicist Werner Heisenberg develops his uncertainty principle – that it is never possible to know both the exact position and the exact momentum of a subatomic particle.

**1928** Scottish bacteriologist Alexander Fleming discovers penicillin, later used to develop antibiotic medicines.

DNA model first made in 1953 **1929** US astronomer Edwin Hubble (p.50) develops Hubble's Law, which describes the expansion of the universe.

**1931** US chemist Linus Pauling puts forward a new theory of chemical bonding (how chemical elements are linked).

**1932** English physicist James Chadwick discovers the neutron (one of two particles that make up the nucleus of an atom, the other being the proton).

**1935** US scientists Charles Richter and Beno Gutenberg produce the scale of earthquake severity now known as the Richter scale.

The Austrian physicist Erwin Schrödinger puts forward his equation describing the wavelike properties of subatomic particles. In 1933 he developed his "Schrödinger's cat" thoughtexperiment to illustrate his equation.

**1936** English mathematician Alan Turing (p.54) publishes his idea for Turing machine. His theories provided an important basis for modern computing.

**1940–53** US geneticist Barbara McClintock (p.69) develops her theories about gene movements and regulation – before the DNA model that explained genes was completed by Crick and Watson.

1949US particle physicistdestroyedRichard Feynman (p.60)st used on<br/>e 1940sintroduces "Feynman<br/>diagrams" to illustrate<br/>interactions that take placebetween subatomic particles.

**1950** English physicist Paul Dirac proposes string theory – that subatomic particles are assumed to be one dimensional "strings" rather than zero dimensional points, or dots.

Bacteria being destroyed

by penicillin, first used on

patients in the 1940s


**1953** English biologist Francis Crick and US biologist James Watson (p.52) complete the double-helix DNA (deoxyribonucleic acid) model and publish it.

**1956** English crystallographer Dorothy Hodgkin (p.58) discovers the structure of vitamin  $B_{12}$  using computer-aided X-ray crystallography.

**1958** US electrical engineer Jack St. Clair Kilby invents the microchip.

**1960** US physicist Theodore Maiman constructs the first laser.

**1964** US physicists George Zweig Murray Gell-Mann propose existence of quarks (elementary subatomic particles).



Microchips invented in 1958

**1967** English astronomers Jocelyn Bell and Antony Hewish discover pulsars (pulsating stars).

**1968** US biochemists Har Gobind Khorana, Robert Holley, and Marshall Nirenberg receive a Nobel prize for interpreting the genetic code of living matter that has DNA.

**1974** English astrophysicist Stephen Hawking (p.61) calculates that black holes do radiate some energy in the form of subatomic particles.

**1979** English scientist James Lovelock (p.56) publishes his book on the Gaia theory, *Gaia A New Look at Life on Earth.* 

**1995** Scientists at CERN in Switzerland, the world's largest particle physics laboratory prove the existence of antimatter (identical particles to particles in matter with an opposite electric charge).

**1996** A team led by the English scientist Ian Wilmut produces the first successful clone of a mammal from an adult cell: Dolly the sheep.

**1998** US scientists Andrew Fire and Craig Mello publish their discovery of RNA (ribonucleic acid) interference (that messages sent from a cell in the creation of a protein by DNA can be disrupted, or changed).

**2003** The completion of the Human Genome Project is announced – identifying all the genes in human DNA.



# Find out more

Scientists are continually making exciting new discoveries and so there is always more to learn. Television, science magazines, science websites, museums, and exhibitions can all help you find out about the latest advances - what they are, how they might change our lives, and the people and stories behind them. But science is not just something professional scientists do. You can also do it yourself

by, for instance, observing the night sky or studying nature; you might even make a new discovery yourself.

Refracting telescope

#### **USEFUL WEBSITES**

The following are general or museum websites to help you find out more about scientists.

- Information about scientists and their discoveries
- www.wikipedia.orgInformation about Nobel prizes and the prizewinners nobelprize.org
- Explanations of scientific principles and inventions www.howstuffworks.com
- Children's website for information space science kids.msfc.nasa.gov
- Useful source of information about Earth sciences www.nationalgeographic.com
- The Science Museum, London, UK www.sciencemuseum.org.uk
- The Natural History Museum, London, UK www.nhm.ac.uk
- The Royal Observatory, Greenwich, UK
- www.rog.nmm.ac.uk • The Museum of the History of Science, Oxford, UK www.mhs.ox.ac.uk
- Whipple Museum of the History of Science, University of Cambridge, UK.
- www.hps.cam.ac.uk
- The American Museum of Natural History, New York City, USA
- www.amnh.org The Smithsonian Museums, Washington DC, USA www.si.edu
- The Museum of Science and Industry, Chicago, USA www.msichicago.org

#### LOOKING AT THE NIGHT SKY

Fossil of Coelosaurus, State Museum of Nature, Stuttgar

With a telescope, binoculars, or even just your own eyes, you can see a huge variety of celestial objects, such as stars and constellations, planets, the Moon, meteors, and comets. The telescope that Galileo used to discover four of Jupiter's moons was small and primitive. With a modern amateur telescope you should be able to see what he saw and more. Also, professional astronomers cannot observe the entire sky and it is still possible to make an original discovery yourself - many comets for example, were first spotted by amateur astronomers.



Walk-through heart, Museum of Science and Industry, Chicago

#### INTERACTIVE EXHIBITS

Many museums have exciting interactive exhibits, such as this giant walk-through model of the human heart (left). Some museums also have interactive computer activities as well as working reconstructions of original inventions and scientific experiments. These are a good way of finding out how scientists made their discoveries and how science is actually done.

#### VISITING MUSEUMS

There are many museums specializing in science, technology, or natural history, and visiting them is a good way to find out more about the subjects themselves and about the scientists who made important contributions. Most museums have their own websites, which usually give information about their permanent exhibits and any special exhibitions. It is a good idea to look at the website first to plan your visit.

# The Nobel Prize

THIS PRIZE IS THE MOST FAMOUS of the international science awards. There are three science prizes, for physics, chemistry, and physiology or medicine, awarded every year to people who have made outstanding contributions in these fields. They were instituted by Swedish chemist and industrialist Alfred Nobel (1833–96), who made a fortune from his invention of dynamite and left much of his wealth to fund them. Nobel prizes

are also given for literature, peace, and economics, although the economics prize was not stipulated by Nobel. The prizes were first awarded in 1901, since then 513 people have won science prizes.



#### PAVLOVIAN CONDITIONING


The Russian physiologist Ivan Pavlov (1849–1936) was awarded the 1904 Nobel for Physiology or Medicine, for his work on digestion. However, he is best known for his experiments on automatic reflexes (actions without thinking). In his experiments, he showed that if a bell is rung whenever a dog is fed, eventually the dog starts to drool at the sound of the bell alone. Pavlov called this response a conditioned, or acquired, reflex.



Nobel medal for physics and chemistry, back

#### THE PRIZES

Those who win a Nobel prize receive a gold medal, a Nobel diploma, and a sum of money. The medals all have a portrait of Alfred Nobel on the front, but different designs on the back, depending on what the prize is for. The prize money is given in Swedish Kronor. The amount for an unshared prize in 2006 was 10 million Kronor (about \$1.4 million, or £740,000).



#### THE CEREMONY

Nobel prizes are awarded annually at ceremonies held on 10 December – the anniversary of Alfred Nobel's death. The Nobel Peace Prize ceremony is held in Oslo, and is awarded by the Chairman of the Norwegian Nobel Committee in the presence of the King of Norway. The other prizes are presented by the King of Sweden in the Stockholm Concert Hall. Each prizewinner (known as a Nobel Laureate) also delivers a lecture, usually several days before the award ceremony.

### NOBEL RECORDS

#### YOUNGEST MAN

British physicist William Lawrence Bragg (1890–1971) became the youngest man to receive a Nobel prize when, at the age of 25, he was awarded the 1915 Physics Prize for work on analyzing crystal structures, with his father, W. Henry Bragg (1862–1942).

#### YOUNGEST WOMAN

Marie Curie (pp.42–43) was the youngest woman to receive a Nobel prize when, aged 36, she was awarded the 1903 Physics Prize with her husband Pierre Curie and Antoine Henri Becquerel. She was also the first woman to win a prize, and is the only woman ever to have won more than one.

#### OLDEST PERSON

At 87 US physicist Raymond Davis Jr. (1914–2006) is the oldest to receive an award – the 2002 Physics Prize.

#### MOST AWARDED FAMILY

The Curies and Joliots have together won three Nobel prizes. Marie Curie and her husband Pierre shared the 1903 Physics Prize (with Becquerel); Marie Curie won the 1911 Chemistry Prize; and her daughter Irène (1897–1956) and her husband Frédéric Joliot (1900–58) were awarded the 1935 Chemistry Prize.

#### FIRST NON-WESTERN SCIENTIST

Indian physicist Chandrasekhara Venkata Raman (1888–1970) was the first non-Western scientist to be awarded a Nobel prize.

#### MULTIPLE AWARDS

US chemist Linus Pauling (1901–94) is the only person to have won two unshared Nobel prizes.



Chandrasekhara Venkata Raman won the 1930 Nobel for Physics

#### TRANSISTOR REVOLUTION

Almost all electronic devices now use transistors to control the flow of electricity. The first practical transistor was made in 1947 by US Bell Laboratory physicists William Shockley (1910–89), John Bardeen (1908–91), and Walter Brattain (1902–87). They shared the 1956 Nobel Physics Prize for their work on transistors and semiconductors. Transistors are now so small that thousands can be packed on to one microchip.

Early transistor used in a high-frequency analogue circuit

#### (1902–92) discovered that the variegated colour of multicoloured corn cobs is caused by genetic (inherited)

**JUMPING GENES** 

elements that move between or within their chromosomes. This was a remarkable discovery because she made it between 1940 and 1953, before the genetic code and structure of DNA were made by Crick and Watson (pp.52–53). McClintock was awarded the 1983 Nobel for Physiology or Medicine for her discovery. Since then movable genes (as these genetic elements are now known to be) have been found in many organisms.

The US geneticist Barbara McClintock

Red hot iron

HOT RODS

When a metal rod is heated, it

glows red, then gradually changes colour as it gets hotter, eventually

becoming white hot. This happens because

rod gets hotter, the quanta become more energetic and their frequency increases, which is

the heat causes atoms in the rod to emit quanta

("packets") of electromagnetic radiation. As the

why the colour of the glowing rod changes. This

way of looking at energy as quanta was put

forward by the German physicist Max Planck (1858–1947). It revolutionized physics and won him the 1918 Nobel Prize.

#### PRIZE-WINNING PARTICLES

The French physicist Georges Charpak (b.1924) won the 1992 Nobel Physics Prize for his invention and development of particle detectors, and in particular for his invention of the multiwire chamber in 1968. This chamber was significantly more sensitive than previous detectors and was used to discover new types of subatomic particles, such as the charm quark in 1974, the discovery of which resulted in the awarding of the 1976 Nobel for Physics to US physicists Burton Richter (b.1931) and Samuel Chao Chung Ting (b.1936).

Multicoloured corn cob Particle drift chamber, CERN laboratory, Switzerland

69

### Glossary

**ALCHEMY** An early type of chemistry. Its main aims were to find a way of changing metals into gold, discovering a cure for all diseases, and the secret of living forever.

**ALPHA RAYS** A type of radiation consisting of a stream of alpha particles, each of which is made up of two protons joined to two neutrons. Alpha particles are given off by some radioactive substances.

**ASTROLABE** An early astronomical instrument used to show the positions of planets and bright stars.

**ATOM** The smallest particle of an element that can exist on its own and take part in a chemical reaction; it is the basic unit of matter. An atom consists of a central nucleus (itself made up of protons and neutrons) surrounded by electrons.

**ATOMIC BOMB** A nuclear weapon that uses nuclear fission (splitting of atomic nuclei) to provide power. The other main type of nuclear weapon is the hydrogen bomb, or thermonuclear bomb, which works by nuclear fusion (joining together of atomic nuclei).

**BACTERIA** Microscopic single-celled organisms, probably best known for causing diseases, but also important for helping decomposition and recycling of substances.

**BLACK HOLE** An area of space that is so dense and has such strong gravity that nothing can escape, not even light.

**CEPHEID STAR** Also called a Cepheid variable, this is a type of star that pulsates and changes in brightness with precise regularity.

**CHAIN REACTION** A chemical or nuclear reaction that keeps itself going because the products of the reaction cause further reactions.

**CHEMICAL EQUATION** A shorthand way of describing a chemical reaction, using symbols to represent the substances involved.

**CHEMICAL REACTION** Any process in which the atoms of substances rearrange themselves to form different substances.

**CHROMOSOME** A thread- or rod-like structure in the nucleus of a cell that carries the cell's genes. Each species of plant and animal has a constant number; humans have 46 chromosomes (23 from each parent).

**CIRCUIT** A closed loop of electrical or electronic components linked so that electric current can flow around the loop.

**CIRCULATION** The orderly movement of fluid around a closed circuit or in an enclosed space. It is most often used to refer to the movement of blood around the body.

**COMPOUND** A substance that consists of two or more elements chemically linked together. For example, salt (sodium chloride) is a compound made up of sodium and chlorine.

**CONDUCTOR** A material that allows electricity or heat to flow through it easily. Most materials that conduct electricity well are also good conductors of heat.

**ELECTRIC CHARGE** The property of some particles that makes them attracted to or repelled by others. There are two types of electric charge, negative and positive. Each atom has the same number of negatively charged electrons and positively charged protons. If the atoms gain electrons, the object is negatively charged; if the atom loses electrons, it then becomes positively charged.

**ELECTRIC CURRENT** The flow of electric charge through a substance or around an electrical circuit.

**ELECTROCHEMICAL** A word used to describe a process that involves both electrical and chemical changes. For example, a battery is an electrochemical device because it uses a chemical reaction to produce electricity.

Chemical reaction

Dinosaurs are the best known example of extinction

**ELECTROMAGNETISM** Equivalence of electricity and magnetism. An electric current can induce magnetism, conversely a moving magnet can generate electricity. An electromagnet consists of wire coiled around a piece of iron.

**ELECTRON** A tiny particle that moves outside the nucleus of an atom. Each electron has a single negative electric charge.

**ELEMENT** A substance made up of atoms of the same type. It cannot be chemically broken down into simpler substances, but it can be combined with different elements to make compounds.

**EVOLUTION** Gradual changes in a species that occur over time and may result in new species.

**EXPERIMENT** A controlled test carried out to provide evidence for or against a scientific idea or theory.

**EXTINCTION** The dying out of a species or group of species.

**FORCE** A push or pull that can make an object move, turn, or stop it moving, or change its speed or direction of movement.

**FOSSIL** The trace or remains of a plant or animal preserved in rock, amber, peat, or ice.

Force of gravity

**GALAXY** A collection of stars, planets, gas, and dust. Galaxies are classified by their shape into four main types: elliptical, spiral, barred spiral, and irregular. Our Galaxy (the Milky Way) is spiral shaped.

**GAMMA RAYS** A stream of very highenergy electromagnetic radiation similar to X-rays but with more energy and a shorter wavelength. Gamma rays are given off by some radioactive substances.

**GENE** The basic unit of inheritance. A gene is a section of a chromosome that is responsible for producing a particular substance in a cell.

**GLOBAL WARMING** The increase in the average temperature of the Earth's atmosphere.

**GRAVITY** The force that pulls objects together because of their masses. The weight of an object is equal to the force of gravity acting on it.

**MAGNETISM** The properties of attraction and repulsion that are shown by magnets. Every magnetic object has two poles, north and south. Two poles of the same type (northnorth and south-south) repel each other whereas different poles (north-south) attract.

**MASS** The amount of matter in something. Mass is a basic property of an object, which stays the same even if gravity changes (unlike its weight, which changes according to gravity).

**MICRO-ORGANISM** Also called a microbe, any organism that is so small it can be seen only with the aid of a microscope.

**MOLECULE** A group of atoms held together by chemical bonds. For example, a molecule of salt (sodium chloride) is made up of one sodium atom bonded to one chlorine atom.

NANOTECHNOLOGY The branch of

technology concerned with making and manipulating objects and devices that are microscopically small (or even smaller). A nano is onemillionth of a millimetre.

**NATURAL SELECTION** The process by which organisms best adapted to their environment survive and those less well adapted are eliminated.

**NEBULA** A cloud of dust and gas in a galaxy. It is also used to describe any object in the night sky that appears as a fuzzy haze through a telescope.

**NEUTRON** A tiny particle that forms part of the nucleus of an atom; the other type

Water-filled glass acting as a prism

of particle in the nucleus is the proton. A neutron has no electric charge.

#### NUCLEAR FISSION The

splitting of the nucleus of a large, heavy atom into smaller, lighter atoms. This process can produce large amounts of energy and radiation.

NUCLEUS In chemistry and physics this is the central part of an atom. It consists of one or more protons and one or more neutrons (except in hydrogen, which has only one proton and no neutrons). In biology, this is the central part of a cell that contains chromosomes.

**ORBIT** In astronomy, the path of one celestial object (or artificial satellite) around another; for example, the Moon's orbit is the path it follows circling the Earth. In physics, it is used to refer to the path of electrons around the nucleus of an atom.

**OXYGEN** A colourless odourless gas that is essential for the life of most organisms. It makes up about one fifth of the air in the Earth's atmosphere.

**OZONE** A form of oxygen. The ozone layer in the atmosphere helps block harmful ultraviolet light from the sun.

**PARTICLE** A minute bit of matter. The word "particle" is often used to mean a subatomic particle such as an electron or neutron.

**PASTEURIZATION** The process of heating foods or liquids to destroy disease-causing organisms such as bacteria.

**PLATE TECTONICS** The theory that the Earth's crust is divided into large plates that move slowly.

**PRISM** An optical prism is a transparent object that can split light into its colours.



**PROTON** A tiny particle that forms part of the nucleus of an atom; the other type of particle in the nucleus is the neutron. A

**PULLEY** A simple machine consisting of a rope and one or more pulley wheels.

proton has a single positive charge.

**RADIATION** Energy that travels in the form of electromagnetic waves, such as visible light, radio waves, ultraviolet light, infra-red radiation, X-rays, and gamma rays. The word "radiation" is also used to refer to particles and rays given off during radioactive decay.

**RADIOACTIVITY** The emission (giving off) of particles or gamma rays that occurs when the nuclei of some heavy elements (such as uranium and plutonium) break down. Hole in the ozone layer over the South Pole

**REFRACTION** The bending of light when it passes through transparent material.

**SCIENTIFIC LAW** A statement about an event or phenomenon in nature that aims to describe what happens.

**SEISMOMETER** An instrument for measuring earthquakes.

**SOLAR SYSTEM** The sun and the astronomical bodies that move around it. The solar system includes not only the major planets (such as the Earth) but also their moons and the asteroids, comets, and meteors.

**SPECTRUM** The array of colours produced when white light is split into its constituent wavelengths. A rainbow is an example of a natural spectrum produced when sunlight is split by raindrops. Can also refer to invisible emission of radiation, for example X-rays.

**STATISTICS** The branch of mathematics that deals with the collection and analysis of numerical information.

**THEORY** An idea or principle put forward as a possible explanation for a set of facts or observations. A theory is tested by experiments to determine whether or not it is valid.

**VACCINE** A substance providing immunity to a disease-causing micro-organism.

**VERTEBRATE** Any animal that has a spine (including humans and other mammals, birds, reptiles, and fish).

**VIRUS** A minute disease-causing agent that only reproduces inside living cells.

**WAVELENGTH** The distance between the crest of one wave and the crest of the next one. Used to describe frequency of light, electricity, magnetism, and sound.

**X-RAYS** High-energy electromagnetic radiation with a short wavelength. X-rays are widely used in medicine to produce images of the body's internal structures, especially bones.

Index A

alchemy, 15, 23 alcohol, 38 Alexandria, 8 Alhazen, 12–13, 15 almanacs, 26 anatomy, 18 animals, 19, 30–31, 32–33 anthrax, 39 Archimedes, 8–9, 16 Arctic sledging, 48 Aristotle, 13, 14, 16, 40 armillary sphere, 10 artificial intelligence, 63 astrolabe, 12 astronomy, 10-11, 12, 50-51, 67 atomic weapons, 45, 46, 47 atoms, 40, 41, 44-45, 60-1

### В

Babbage, Charles, 34-35 Bacon, Sir Francis, 20 Bacon, Roger, 14-15 bacteria, 38-39, 62 Banks, Joseph, 28-29 Bardeen, John, 69 bathyscaphes, 49 Beagle, HMS, 32-33 Becquerel, Henri, 42, 69 Bernal, John, 58 Berners-Lee, Tim, 55 Big Bang theory, 51, 61 black holes, 61 blood, circulation, 18-19 Bohr, Niels, 45 botany, 28–29 Bounty, HMS, 29 Boyle, Robert, 20 Bragg,W Lawrence and W Henry 69 Brattain, Walter, 69 buoyancy, 8



Cai Lun, 10 calculators, 34–35 calendars, 11, 15 cathode-ray tubes, 42, 44 Cavendish Laboratory, 44, 52 cells, DNA, 52-53 CERN, 55, 69 Charpak, 69 chemical elements, 24, 40-41.61 chromosomes, 53, 69 Clement, Joseph, 34 climate change, 57, 62 clocks, 15, 17 code breaking, 54 combustion, 25 computers, 35, 54-55 continental drift, 48-49 Cook, Captain James, 28, 29 Copernicus, Nicolaus, 16, 17 Córdoba, 13 Crick, Francis, 52-53, 69 crystallography, 58-59 Curie, Marie and Pierre, 42-43,69 Cuvier, Georges, 30-31

Carson, Rachel, 56

### DE

Dalton, John, 41 Darwin, Charles, 32-33, 52 Davis, Raymond Jr., 69 Davy, Sir Humphry, 36, 41 deep sea exploration, 49 diseases, 38, 39, 63 DNA, 52-53, 69 Earth, continental drift, 48-49 Earth systems science, 56 earthquakes, 11, 48 Edison, Thomas Alva, 37 Einstein, Albert, 22, 43, 46-47, 61 electricity, 26-27, 37 electromagnetism, 36 electrons, 45 elements, 24, 40-41, 61 Endeavour, HMB, 29 Enigma Code, 54 equations, 46, 47 Euclid, 8 evolution, 31, 32-33 eyesight, 13

### FGH

Fabricius, Hieronymous, 19

falling bodies, law of, 16 Faraday, Michael, 36 Feynman, Richard, 60 Fleming, Alexander, 59 fossils, 30–31, 33, 49, 62 Franciscans, 14 Franklin, Benjamin, 26–27 Franklin, Rosalind, 53 fuel, from plants, 63 future scientists, 62-63 Gaia theory, 56, 57 galaxies, 50-51, 61 Galen, Claudius, 18, 19 Galileo Galilei, 16-17, 67 Galvani, Luigi, 27 Gates, Bill, 55 Geiger, Hans, 45 genetics, 52-53, 69 geology, 30, 33, 48-49 global warming, 57, 62 gravity, 22, 23, 47, 61 greenhouse effect, 57 Grosseteste, Robert, 15 gunpowder, 11 Hale, George, 50 Halley, Edmond, 22 Harvey, William, 18-19 Hawking, Stephen, 61 heart, circulation of blood, 18 - 19Hodgkin, Dorothy, 58-59 Hollerith, Herman, 35 Hooke, Robert, 20-21 Hopper, Rear Admiral Grace, 55 Hubble, Edwin, 50-51 Hubble Telescope, 51 Human Genome Project, 53 hydraulic screw, 9

### IJK

Ibn Rushd (Averroes), 13 Ibn Sina (Avicenna), 12 insulin, 59 Internet, 55 Jacquard, Joseph-Marie, 35 Jupiter, moons, 17, 67 Kepler, Johannes, 23 Koch, Robert, 39

Ι Lamarck, Jean Baptiste de, 31 Laue, Max von, 58 laughing gas, 25 Lavoisier, Antoine-Laurent 24-25 Leavitt, Henrietta Swan, 50 Leibniz, Gottfried von, 34 lenses, 15, 16, 20 Leonardo da Vinci, 9 Leyden jars, 26 life, origins of, 62 light, 12-13, 15, 23, 51 light bulbs, 37 lightning, 26-27 Linnaeus, Carl, 28 London, Great Fire of, 21 Lovelace, Ada, 35 Lovelock, James, 56-57 lunar calendar, 11 Lyell, Charles, 33

### М

McClintock, Barbara, 69 magnetism, 36 mammals, 19, 30–31 Manhattan Project, 47 Margulis, Lynn, 57 Mars, 57 mathematics, 22 matter, law of conservation of mass, 24 medicine, 12, 18-19, 63 Meitner, Lisa, 47 Mendel, Gregor, 52 Mendeleyev, Dmitry, 40-41 meteorology, 48 microscopes, 20-21, 39 milk, pasteurization, 38 moon, lunar calendar, 11 motion pictures, 37 motors, electric, 36 museums, 67 Muybridge, Eadweard, 37

N O P

nanotechnology, 63 natural selection, 33 Newton, Isaac, 20, 22-23, 47 Nobel Prize, 42, 44, 53, 58, 68-69 nuclear physics, 44-45, 47 nuclear power, 45, 57 nuclear weapons, 46, 47 ocean floor, 49 optics, 12, 15, 23 oxygen, 25 palaeontology, 30-31 Pangaea, 48, 49 papermaking, 10 Parkinson, Sydney, 28, 29 particle physics, 44, 60, 69 Pascal, Blaise, 34 Pasteur, Louis, 38-39 Pauling, Linus, 52, 69 Pavlov, Ivan, 68 pendulums, 11, 17 penicillin, 59 Periodic Table, 40, 41 Piccard, Jacques, 49 planets, 16–17, 23 plant collectors, 28-29 plate tectonics, 48-49 pollution, 56, 57 Polo, Marco, 11 potassium, 41 prehistoric mammals, 30-31 Priestley, Joseph, 25 pulleys, 9

### QRST

quantum physics, 60 rabies, 39 radioactivity, 42-43, 44-45 Raman, Chandrasekhara Venkata, 69 reflexes, 68 relativity, theories of, 46, 47 reproduction, 19 Richard of Wallingford, 15 Richter, Burton, 69 robots, 63 Röntgen, Wilhelm, 42 Royal Society, 20, 28 Rutherford, Ernest, 44-45 Shockley, William, 69 Silk Road, 11 silkworms, 39 sledges, 48 Soddy, Frederick, 44

Solander, Daniel, 28 Solar System, 16-17 space-time. 47 space travel, 60, 62 springs, 21 stars, 50-51, 61 subatomic particles, 44, 60, 69 Sun, twilight, 13 surgery, 19 tectonic plates, 48-49 telescopes, 16, 23, 50, 51, 67 thermometers, 17 Thomson, Professor J.J., 44, 45 time, 15, 47 Ting, Samuel Chao Chung, 69 Toledo, 14 Tompion, Thomas, 21 transistors, 55, 69 Trieste, 49 Turing, Alan, 54–55

### UVW

Universe, 50-51, 61 uranium, 42, 43, 45 vaccines, 38, 39 vacuums, 20 Vesalius, Andreas, 18 viruses, 39 vitamins, 59 Volta, Alessandro, 27 Wallace, Alfred, 32 Wardian plant cases, 29 warfare, 9, 46, 47 watches, 21 water, lifting, 9 Watson, James, 52-53, 69 weapons, 11, 46, 47 weather, 48 Wegener, Alfred, 48–49 Wilkins, Maurice, 53 World Wide Web, 55 Wren, Sir Christopher, 20, 21

XYZ

X-rays, 42, 43, 58, 59 yeasts, 38 Zhang Heng, 10–11

### Acknowledgements

The publishers would like to thank: Hilary Bird for the index; Dawn Bates for proofreading; Claire Bowers, David Ekholm-JAlhum, Sunita Gahir, Marie Greenwood, Joanne Little, Susan St Louis, Steve Setford, and Bulent Yusef for help with the clip art; David Ball, Kathy Fahey, Neville Graham, Rose Horridge, Joanne Little, and Sue Nicholson for the wallchart.

The publishers would also like to thank the following for their kind permission to reproduce their photographs:

(Key: a-above; b-below/bottom; c-centre; f-far; l-left; r-right; t-top)

akg-images: 22cl, 26bl, 48cl, 52tc; Bibliothèque Nationale 14t; Bibliothèque Nationale / VISIOARS 10c; Erich Lessing 16t; Gerhard Ruf 14tr; Schütze / Rodemann 14clb; Alamy Images: archivberlin Fotoagentur GmbH 11cr; Sandra Bake 26-27bc; Scott Camazine 39cl, 46–47b; Nick Cobbling 62cl; Dennis Cox 10bc; Mary Evans Picture Library 1, 7br; 24tl, 34tl, 36bl, 42c, 42tl, 43tl, 69cra; eye35.com 15br; David R. Frazier Photolibrary, Inc. 56bl; Stephen Harrison 26–27cc (Lightning); ImageState 60b]; INTERFOTO Pressebildagentur 33cr; Martin Jenkinson 45br; kolvenbach 63br; Steve Mansfield-Devine 57bl; North Wind Picture Archives 37tr; PCL 6c; Popperfoto 32tl, 43cr; The Print Collector 7c, 9tl, 13cr, 41tr; QCumber 38cl; Ruby 61tl; Trip 12tl; Visual Arts Libary (London) 18tr; Visual Arts Library Arts Grenoble / Dagli Ort! Ala; Mirz, 61th, 24cr; Musée des Beau Arts Grenoble / Dagli Ort! Aca; Musée du Louvre Paris / Dagil Orti 13br; Private Collection / Marc Charmet 25tc; University Library 39bl; British Museum, London 35cr; Down House, Kent 33br; Institut de Radium, Paris / Archives Charmet 43tr; Louvre, Paris, France / Peter Will 17tr; Musée Conde, Chantilly, France/ Lauros / Giraudon 15c; Musée Pasteur, Institut Pasteur, Paris / Archives Charmet 39tc; Private Collection 9c, 28c, Private Collection / The Stapleton Collection 9c, 28c, Private Collection, O Agnev5, London 28tr; Private Collection / Philip Mould, Historical Portraits Ltd, London 22t!, Warner Fabrics plc, Braintree, Essex Spelb; O CERN, Geneva: 69br; Corbis: 27br, 37l, 55tc; Theo Allofs / Zefa 62tr; Archivo Iconografico, SA, 9br, 15tr; Cheo Allofs / Zefa 62tr; Archivo Iconografico, SA, 9br, 15tr; Cheo Allofs / Zefa 62tr; Archivo Iconografico, SA, 9br, 15tr; Cheo Allofs / Zefa 62tr; Archivo Iconografico, SA, 9br, 15tr; Cheo Allofs / Zefa 62tr; Archivo Iconografico, SA, 9br, 15tr; Cheo Allofs / Zefa 62tr; Archivo Iconografico, SA, 9br, 15tr; Cheo Allofs / Zefa 62tr; Archivo Iconografico, SA, 9br, 15tr; Heo Allofs / Zefa 62tr; Archivo Iconografico, SA, 9tr, 15tr; Betrish Museum of Sbc; Bettmann 8c, 31tr, 44.4, 46tr, 47cr, 49tr, 55cla; epa 47cra; Shelley Gazin 60t; Historical Picture Archiva 36tt; Hulton-Deutsch Collection 40sr, 44c; Matthias Kulka 63tr; Danny Lehman 60br; William Perlman / Star Ledger 33ca; Louie Psihoyos 55b; Steve Raymer 40br; Roger Ressmeyer 50bc; Visuals Unlimited 59tv; DK Images: The British Museum 64tr; Ina Chambers / Courtesy of the Rotioal Martime Museum, London 27br; Andy Crawford / Courtesy of David Ward 40crb; Andy Crawford / Courtesy of the Royal Museum of Scotland, Edinburgh 20b, 12cr; Andy Crawford / Courtesy of the Royal Tyrrell Museum of Palaeontology, Alberta, Canada 71tl; Andy Crawford / Courtesy of Bariet, Canada 71tl; Andy Crawford / Courtesy of the State Museum of Nature, Stutgat 67br; Geoff Dann / Courtesy of the Imperial War Museum, London 57cla; Courtesy of Darwin Collection, The Home of Charles Darwin, Down House (English Heritage) 32cb; David Staton / The Science Museum, London 19cb; Neil Fletcher / Oxford University Muse Natural History Museum, London 2br, 32ca, 32cr, 32c, 33bl, 33bc; Dave King / Courtesy of the Booth Museum of Natural History, Brighton 4cJ, 31tr, Dave King / Courtesy of the Science Museum, London 3bc, 1bc, 20br, 21cla, 23t, 23cJ, 34ca, 37cJ, 37c, John Lepine / The Science Museum, London 10tl, 10–11c, 11ca; Andrew Leyerle / Courtesy of the Museum of Science and Industry, Chicago 67bJ; NASA 111, 47tJ; NASA / Finley Holiday Films 17br, 65bJ; Courtesy of the National Maritime Museum, London 2bp; Andrew Nelmern / Courtesy of the Royal British Columbia Museum, Victoria, Ganada 31bJ; Liberto Perugi / Courtesy of the Museum of Natural History of the University of Florence, Zoolgy section 1:a Specola' 18b; The Science Museum, London 2tJ, 34–35bc; James Stevenson / Courtesy of the National Maritime Museum, London 47t, 9tr, 17tl, 21cra, 22bJ, 24cb, 25cb, Jaces Coley 12b; This – Modelmaker 51br; Harry Taylor / Courtesy of the Natural History Museum, London 20ch, 31bc, 41cJ; Francesar Xorke / Courtesy of the Bradbury Science Museum, London 4tr, 9tr, 17tl, 21cra, 00 Francis: 31br; Getty Images: Alfred Eisenstaedt / Time Life Pictures 56cb; J.R. Eyerman / Time Life Pictures 50c; Hulton Archive 56cdb; J.R. Eyerman / Time Life Pictures 50c; Hulton Archive 56cdb; J.R. Eyerman / Time Life Pictures 50c; Hulton Archive 56cdb; J.R. Eyerman / Time Life Pictures 50c; Hulton Archive 56cdb; J.R. Eyerman / Strick J. Surtesy 10, 28–29c, 33d; NOAO/AURA/NSF: 51tl, 51tl; NSDC 57c; The Natural History Museum, London: 201, 28–29c, 33d; NOAO/AURA/NSF: 51tl, 51tl; NoSDC 57c; The Natural History Museum, London: 201, 28–29c, 33d; NAthy 54stl, 35tl; 35tl; Shole Foundation: 68cla; Science & Society Picture Library: 17cla, 19c, 21ca, 25cra, 34ch, 35tl, 35tl, 35tl; 35tl; NoBel Foundation: 68cla; NATH, 54c; NMPFT Associated Press 46b}; NMPFT Daiy

Photo Library: 20cl, 35br, 53cr, 58clb; A. Barrington Brown 52cl; Harvard College Observatory 50clb; Anthony Howarth 56c; Ptert Menzel 35bc; NASA 57tc, 57tr, C. Powell, P. Fowler & D. Perkins 43b1; Space Island Group: 62b1; Still Pictures: PHONE Labat Jean-Michel 7tr; The Wellcome Institute Library, London: 39br, 42bc; Wikipedia, The Free Encyclopedia: 20bl.

#### Wallchart

akg-images: Erich Lessing (Galileo). Alamy Images: Mary Evans Picture Library (Babbage) (X-Ray); Mary Evans Picture Libary (Curie): North Wind Picture Archives (Edison); Popperfoto (Darwin); Visual Arts Library (London) (Aristotle) (Harvey) (Pasteur). The Bridgeman Art Library: Musée Pasteur, Institute Pasteur, Paris / Archives Charmet (Pasteur Miscoscope); Private Collection / Philip Mould, Historical Portraits Ltd, London (Newton). Corbis: (Kinetograph); Bettmann (Einstein); Historical Picture Archive (Faraday). DK Images: Courtesy of Down House / Natural History Museum, London (Darwin Notebook) (Darwin Beetles); Courtesy of The Science Museum, London (Telescope) (Babbage Engine) (Faraday Experiment) (Periodic Table). European Space Agency: R. Gendler (Andromeda). Getty Images: Time Life Pictures / J.R. Eyerman (Hubble). Science Photo Library: A. Barrington Brown (Crick & Watson). Science & Society Picture Library: NMPT Associated Press (Blackboard); Science Museum Archive (Mendeleyev).

All other images © Dorling Kindersley For further information see: www.dkimages.com

"The most beautiful and enticing information books ever seen" – *Guardian* 

### Find out

how the secret building blocks of life were unravelled

# Eyewitness GREAT SCIENTISTS JACQUELINE FORTEY

Be an interactive eyewitness to the achievements of history's most famous scientists: who they were, what they did and the impact they have had on all our lives.

### See

Newton's revolutionary reflecting telescope





Explore even more with your clipart CD, giant wallchart and dedicated website

£7.99



Discover more at

www.dk.com

Supports curriculum teaching



Discover

what's happening to the Universe

sauer (NASVAmes) t (Saurru); Science Photo Library: Chris Butler t (Universe); David Chris Butler crb: David Mack tl: Still Pictures: Fred Bruemmer bl. *Front Flatr.* Corbis.